2017-18 UNIVERSITY OF VIRGINIA MEN'S BASKETBALL • GAME 18 AT GEORGIA TECH, ATLANTA, GA. (MCCAMISH PAVILION)

RGIN

VIRGINIA ATHLETICS MEDIA RELATIONS 295 Massie Road, Room 154 Charlottesville, VA 22904 Men's Basketball Contact: Erich Bacher OFFICE: (434) 982-5530 · CELL: (720) 318-5538 E-mail: bacher@virginia.edu **ON THE WEB:** VirginiaSports.com ON TWITTER: @UVAMensHoops, @ErichJBacher

21 NCAA TOURNAMENT APPEARANCES • 2 NCAA FINAL FOUR BERTHS • 13 NIT APPEARANCES • 9 ALL-AMERICANS • 23 ALL-ACC FIRST TEAM SELECTIONS

GAME INFORMATION

Date / Time: Thursday, Jan. 18, 2018 / 8 p.m. ET Site: Atlanta, Ga. / McCamish Pavilion (8,600) TV/Online: ACC Network/ACC Network Extra

Bob Rathbun (pxp), Cory Alexander (analyst) Radio: Virginia Sports Radio Network

Dave Koehn (pxp), Jimmy Miller (analyst) Satellite Radio: Sirius (84), XM (84), Internet (84) Live Stats/Twitter: VirginiaSports.com/@UVAMensHoops Virginia vs. Georgia Tech: 39-40 Charlottesville: 22-11 (6-1 John Paul Jones Arena) Atlanta: 12-24 (1-2 McCamish Pavilion); Neutral: 5-5 First Meeting: Dec. 20, 1947 (L, 50-48 in Atlanta)

Last Meeting: Jan. 21, 2017 (W, 62-59 in Charlottesville) Winning Streak: Virginia, 2 games

2017-18 SCHEDULE/RESULTS 16-1, 5-0 ACC Date Opponent **TV** Time/Result [RV/RV] UNC GREENSBORO ACCNE W, 60-48 Nov. 10 [RV/RV] AUSTIN PEAY ^ ACCNE W. 93-49 Nov. 13 [RV/RV] at VCU CBSSN W, 76-67 Nov. 17 Nov. 19 [RV/RV] MONMOUTH ^ RSN W, 73-53 Nov. 23 [RV/25] vs. Vanderbilt ^ ESPNU W, 68-42 Nov. 24 [RV/25] vs. Rhode Island ^ ESPNU W, 70-55 ESPN2 W, 49-37 Nov. 27 [18/15] WISCONSIN % Dec. 2 [18/15] LEHIGH ACCNE W, 75-54 L, 68-61 [15/12] at West Virginia [18/16] ESPNU Dec. 5 Dec. 16 [16/16] DAVIDSON ACCNE W, 80-60 Dec. 19 [13/14] SAVANNAH STATE ACCNE W, 78-47 Dec. 22 [13/14] HAMPTON ACCNE W, 82-48 Dec. 30 [9/9] BOSTON COLLEGE * RSN W, 59-58 W, 78-52 Jan. 3 [8/8] at Virginia Tech * [-/RV] ACCN [8/8] NO. CAROLINA * [12/11] ESPN W, 61-49 Jan. 6 [3/3] SYRACUSE * W, 68-61 Jan. 9 ACCN Jan. 14 [3/3] NC STATE * ESPNU W, 68-51 Jan. 18 [2/2] at Georgia Tech * ACCN 8 p.m. Jan. 21 [2/2] at Wake Forest * **ESPNU** 6 p.m. CLEMSON [20/18] * RSN Jan. 23 7 p.m. Jan. 27 at Duke [5/5] * CBS 2 p.m. Jan. 31 LOUISVILLE [RV/-] * ESPN2 7 p.m. Feb. 3 at Syracuse * ACCN 4 p.m. Feh 7 at Florida State [RV/RV] * RSN 7 p.m. Feb. 10 **VIRGINIA TECH *** ESPN/2 6 p.m. Feb. 13 at Miami [25/23] * ESPN2 9 p.m. ESPN2 Feb. 21 **GEORGIA TECH *** 7 p.m. Feb. 24 at Pitt * ESPNU 4 p.m. at Louisville [RV/-] * Mar. 1 ACCN 8 p.m. NOTRE DAME [-/RV] * ACCN 4 p.m. Mar. 3 Mar. 6-10 at ACC Tournament TBA TBA HOME GAMES IN BOLD CAPS ^ - NIT Season Tip-Off % - Big Ten/ACC Challenge * - ACC game; All Times Eastern

PRONUNCIATION GUIDE

FRANCESCO BADOCCHI	Fran-CHESS-co Bah-Dokey
MAMADI DIAKITE	Mama-DEE, Dee-ah-KEE-tay
TREVON Gross Jr.	TRAY-von
DEVON Hall	Devin



[2/2] VIRGINIA CAVALIERS (16-1, 5-0 ACC)

Head Coach: Tony Bennett (Green Bay, 1992)

Record at UVA: 204-84 (9th season), Career Record: 273-117 (12th season)

GEORGIA TECH YELLOW JACKETS (10-7, 3-1 ACC)

Head Coach: Josh Pastner (Arizona, 1997)

Record at Georgia Tech: 31-23 (2nd season), Career Record: 198-96 (9th season)

FOR OPENERS

• Virginia has a two-game winning streak vs. Georgia Tech.

- UVA is first in the ACC at 5-0 and Georgia Tech is third at 3-1.
- The Cavaliers are riding an eight-game winning streak and are 5-0 in the ACC for the first time since starting 7-0 in 2014-15.

 As of Jan. 16, UVA ranks first nationally in scoring defense (52.9 ppg), second in turnovers per game (9.4) and field goal percentage defense (36.4%), fifth in fouls per game (14.2), eighth in turnover margin (4.9) and scoring margin (17.6), ninth in 3-point field goal percentage defense (29.4%) and 11th in assist-to-turnover ratio (1.54).

UVA IN KEN POM EFFICIENCY RATINGS

 As of Jan. 17, UVA ranks Nos. 1, 3 and 30 in the KenPom.com adjusted defense, overall and adjusted offense efficiency ratings. • UVA is shooting 47.4 percent, 39.9 percent from 3-point range (2nd best in school history) and 76.7 percent from the free throw line (best in school history).

• UVA has shot 50 percent or better in eight games (one ACC contest) and limited its opponents to less than 50 percent shooting in all 17 games.

ALL-TIME AGAINST GEORGIA TECH

 Virginia is 39-40 all-time vs. Georgia Tech, including a 12-24 road record, in the series that dates back to 1947-48.

• The Cavaliers are 4-2 in their last six games against the Yellow

Jackets in Atlanta, but have dropped two of the last three games at McCamish Pavilion.

- Virginia is 9-2 in its last 11 games against Georgia Tech.
- Head coach Tony Bennett is 9-2 all-time vs. Georgia Tech.

LAST TIME AGAINST THE YELLOW JACKETS

 Marial Shayok scored 19 points to lead then-No. 16 Virginia to a 62-49 win over Georgia Tech on Jan. 21, 2017.

• London Perrantes added 11 points and Devon Hall had 10.

 Jack Salt held Georgia Tech leading scorer Ben Lammers to seven points on 3 of 12 shooting.

 Salt and Perrantes each tallied six rebounds as UVA held a 32-24 advantage on the glass.

G

24

 Josh Okogie led the Yellow Jackets with 14 points and Quinton Stephens snared a game-high 13 rebounds.

VIRGINIA'S PROBABLE STARTING LINEUP Pos. No. Plaver (Homet

POS.	NO.	Player (Hometown)	Yr.	Ht.	wt.	PPG	KPG	NULES
G	0	Devon Hall (Virginia Beach, Va.)	R-Sr.	6-5	211	12.7	4.1	Leads ACC in FT% (91.8%) and A/TO Ratio (3.17)
G	5	Kyle Guy (Indianapolis, Ind.)	So.	6-2	175	15.5	2.4	Three 20-point games; 17-game 3FG streak
G	11	Ty Jerome (New Rochelle, N.Y.)	So.	6-5	200	9.6	3.1a	Averaging 13.8 pts & 4.9 assts in ACC; Career-high 31 vs. BC
F	21	Isaiah Wilkins (Lilburn, Ga.)	Sr.	6-7	227	6.9	7.3	CH 19 pts vs. URI; 8.2 rebs, 2.4 blks per game in ACC
С	33	Jack Salt (Auckland, New Zealand)	R-Jr.	6-10	250	3.6	3.9	Averaging 1.4 blocks in last 5 games
OFF	THE	BENCH						
G	23	Nigel Johnson (Ashburn, Va.)	Gs.	6-1	182	6.1	2.1	Grad transfer had 5 assists & 0 turnovers vs. NC State
F	5	Mamadi Diakite (Guinea, Africa)	R-So.	6-9	228	5.6	3.5	Shooting 60% (6 of 10) the past four games
G	12	De'Andre Hunter (Philadelphia, Pa.)	R-Fr.	6-7	222	7.3	2.5	Averaging 10.2 points on 51.7% shooting in last 4 games
F	30	Jay Huff (Durham, N.C.)	R-Fr.	7-1	230	3.7	2.2	Has 11 blocked shots in 10 games

- **UVA RANKED NO. 2 IN LATEST NATIONAL POLLS**
- UVA is ranked a season-high No. 2 in the latest national polls.
- The No. 2 ranking is UVA's highest since March 2, 2015 (No. 2). • UVA has been ranked in the AP poll for eight straight weeks and has
- been ranked in the top 10 in each of the past four polls.
- Virginia is the fifth team in ACC history to move from unranked in preseason to the top 3, joining Miami (2012-13), Georgia Tech (2003-04), Wake Forest (1980-81) and North Carolina (1972-73).
- UVA is the lone ACC team to be ranked in the top 3 in four of the past five seasons.
- The Cavaliers received votes in the first three AP polls, snapping a streak of 64 consecutive weeks in the AP rankings since Feb. 3, 2014.
- UVA was ranked in the top 10 in the preseason polls from 2014-16.

LAST TIME OUT

 Devon Hall scored a career-best 25 points and No. 3 UVA pushed its winning streak to eight with a 68-51 victory over NC State on Jan. 14.

- Kyle Guy added 17 points for the Cavaliers (16-1, 5-0 ACC)
- Virginia has won 11 straight regular-season meetings against the Wolfpack.
- Torin Dorn scored 16 points to lead N.C. State (12-6, 2-3), which arrived with a 3-0 record against ranked teams.

• N.C. State scoring leader Allerik Freeman (15.2 points per game) did not score in 29 minutes, missing all five of his shots from the field. • Virginia led 30-20 at the break and quickly built its margin to 37-20 in the opening minutes after halftime. The lead grew as high as 21.

• Virginia will play five of its next seven ACC contests on the road.

GUY, HALL AND WILKINS AMONG ACC LEADERS

• As of Jan. 17, Kyle Guy ranks first in the ACC in 3-pointers per game (2.88), fourth in 3-point percentage (44.5%) and 12th in scoring (15.5 ppg).

• Devon Hall leads the ACC in free throw percentage (91.8%) and assist-to-turnover ratio (3.17).

• Isaiah Wilkins ranks 11th in the ACC in rebounding (7.3 rpg).

- **ON THE ROAD AGAIN**
 - The Cavaliers are 2-1 in true road games, posting wins at VCU (76-67) and Virginia Tech (78-52) and a loss at West Virginia (68-61). • UVA's 27-19 (.587) ACC road record over the past six seasons ranks first ahead of North Carolina (28-20, .583) and Duke (26-23, .531).

Marco Anthony (San Antonio, Texas) Fr. 6-4 228 1.1 1.2 Back-up guard had 5 points & 2 assists vs. Savannah State

2017-18 UNIVERSITY OF VIRGINIA MEN'S BASKETBALL NOTES

VIRGINIA HEAD COACH TONY BENNETT

Head coach Tony Bennett has a 204-84 (.708) mark in nine seasons at Virginia and 273-117 (.700) career mark in 12 seasons overall.
Bennett has guided UVA to four straight NCAA Tournament appearances and has led UVA to a school-record five straight seasons with 23 or more wins.

• Bennett has led UVA to a school-record five straight seasons with 11 or more ACC wins.

• Bennett guided UVA to a school-record 89 wins over three seasons from 2014-16, eclipsing 88 wins from 1981-83.

Bennett has led the Cavaliers to six consecutive postseason tournaments (NCAA in 2012, 2014, 2015, 2016, 2017 and NIT in 2013).
In 2015-16, Bennett led UVA to its third consecutive NCAA Tournament and first NCAA Elite Eight appearance since 1995 with 29 wins.
Bennett was named 2015 USBWA National Coach of the Year and ACC Coach of the Year after leading Virginia to a school-record tying 30 wins and its second consecutive ACC regular-season title.

• Bennett led the Cavaliers to 30 wins in back-to-back seasons (2014-2015) for the first time in school history.

In 2013-14, Bennett guided UVA to its first ACC regular season and tournament championship (first since 1976) in the same season.
Bennett is one of 28 current Division I head coaches who played in the NBA.

• UVA is 111-34 (.765) in non-conference action, 93-50 (.646) in ACC play and 124-24 (.837) at home under Tony Bennett.

ABOUT THE CAVALIERS

UVA is led by tri-captains Devon Hall, Isaiah Wilkins and Jack Salt.
The announcement of Hall, Wilkins and Salt marked the first time in Bennett's 12-year head coaching career where he officially named team captains.

• UVA has averaged 70.5 points per game (second most under Bennett) on offense, while yielding a nation-leading 52.9 ppg (second lowest in school history) on defense.

• UVA has started Ty Jerome, Kyle Guy, Hall, Wilkins and Salt in each of its 17 games.

• Guy leads the team in scoring at 15.5 points per game and has reached double figures in 14 games, including a career-high 29 points at VCU (11/17/17), 22 vs. Syracuse (1/9/18) and 21 vs. Lehigh (12/2/17)

• Hall has averaged 12.7 points, which is 4.3 points higher than last year's average of 8.4 points.

• Wilkins is averaging 6.9 points and team-highs in rebounds (7.3), blocked shots (1.5) and steals (1.4).

• Jerome is averaging 9.6 points and Salt has chipped in 3.9 rebounds per game and 15 blocked shots.

• Redshirt freshman De'Andre Hunter (7 ppg) has reached double figures in three of the last four games, including a team-high 14 points at Virginia Tech (1/3/18).

• Graduate transfer Nigel Johnson is averaging 5.9 points and Mamadi Diakite has added 5.6 ppg & 3.5 rpg.

• Jay Huff (3.7 ppg) and Marco Anthony provide depth and fellow rookie Francesco Badocchi is expected to redshirt the 2017-18 season.

GETTING DEFENSIVE

• UVA has limited its foes to 52.9 points per game (2nd best in school history) and has held seven opponents to fewer than 50 points (UNCG, Austin Peay, Vanderbilt, Wisconsin, Savannah State, Hampton and North Carolina).

• UVA has held 14 opponents to 60 or fewer points.

• UVA has held 14 foes to less than 43 percent shooting.
• The Cavaliers have held 10 opponents to less than 30 percent shoot-

Ing from 3-point range.
The Cavaliers are 71-2 when limiting their opponents to fewer than

50 points under head coach Tony Bennett (7-0 in 2017-18).

• Bennett-coached teams are 96-3 when holding opponents to fewer than 50 points during his 12-year coaching career.

• In 2016-17, Virginia led the nation in scoring defense (56.4 ppg) for the third time under Bennett.

• Bennett-coached teams have led the nation in scoring defense four times (2008-09, 2013-14, 2014-15, 2016-17) and finished in the top-five nationally in eight of 11 seasons.

NATIONAL DEFENSIVE POINTS PER GAME
RANKINGS UNDER TONY BENNETT

Year	School	Pts/Gm	Rank
leal	501001	r ts/ dill	nalik
2006-07	Washington State	59.5	17th
2007-08	Washington State	56.4	3rd
2008-09	Washington State	55.4	1st
2009-10	Virginia	63.6	54th
2010-11	Virginia	62.4	36th
2011-12	Virginia	54.2	2nd
2012-13	Virginia	55.6	5th
2013-14	Virginia	55.7	1st
2014-15	Virginia	51.5	1st
2015-16	Virginia	60.1	2nd
2016-17	Virginia	56.4	1st
2017-18	Virginia	52.9	1st

ZAY PAVES THE WAY

• Senior forward Isaiah Wilkins is one of the top utility players in college basketball.

• Wilkins has averaged 6.9 points, 7.3 rebounds, 1.8 assists, 1.5 blocked shots and 1.4 steals in 2017-18.

Wilkins was named the MVP of the NIT Season Tip-Off after scoring a career-high 19 points against Rhode Island (11/24/17) and blocking four shots and scoring eight points against Vanderbilt (11/23/17).
He took a team-high three charges at VCU (11/17/17) and tallied a career-high 14 rebounds vs. Boston College (12/30/17).

• Wilkins, who has blocked three or more shots in four games this season, ranks fifth at UVA with 118 career blocked shots.

• In 2016-17, the All-ACC Defensive team honoree led the team in rebounding (6.0 rpg), blocked shots (43) and steals (33), becoming the first Cavalier since Travis Watson in 2002-03 to lead the team in those three categories. He leads UVA in all three categories this season.

HALL OF A PLAYER

• Redshirt senior Devon Hall is averaging a career-best 12.7 points, 4.1 rebounds and 3.4 assists.

• Hall is shooting 47.5 percent from the floor, 47.5 percent from 3-point range and ACC leading 91.8 percent from the free throw line.

• Hall also leads the ACC with a 3.17 assist-to-turnover ratio.

• He scored a career-high 25 poinst vs. NC State (1/14/18), 20 vs. Davidson (12/16/17) and 19 points against UNCG (11/10/17) and West Virginia (12/5/17).

• Hall, who has started 71 consecutive games dating back to 2015-

- 16, has scored in double figures in 30 career games.
- In 2016-17, Hall averaged 8.4 points and 4.4 rebounds.

• He was named to the 2016-17 All-ACC Academic Team after earning his degree in media studies and is currently enrolled in the Professional Development Program at the Curry School of Education.

THIS GUY GETS BUCKETS

- Sophomore Kyle Guy is having a breakout season for Virginia.
- Guy leads UVA in scoring (15.5 ppg) and 3FG per game (2.88).
- Guy has scored 20 or more points in five career games (3 in 2017-
- 18), inlcluding a career-high 29 points at VCU (11/17/17).
- Guy has led the Cavaliers in scoring in eight contests.
- Guy has made at least one 3-pointer in all 17 games in 2017-18,
- most since Malcolm Brogdon's 20-game streak in 2015-16.

Guy has scored 11 or more points in 14 games this season.
Guy is shooting 46.9 percent (100 of 213) from 3-point range dur-

ing his career and has made five or more 3-pointers in seven games. • Guy holds UVA's career 3-point percentage record, topping Keith Freel's (2000-01) record of 42.1 percent.

• Guy has scored 10+ points in 24 of 51 career games.

THE ELECTRIC 70s AND AWESOME 80s

• Virginia has scored 70 or more points in nine games (9-0) and is 104-6 when scoring at least 70 points under Tony Bennett and 100-78 when scoring under 70 points under Bennett.

• UVA has scored 80 or more points in three games and is 26-1 under Bennett when scoring 80 or more.

• UVA's lone loss under Bennett when scoring 80 or more was a 93-81 loss at UNC in 2012-13.



TONY BENNETT 9TH SEASON PERSONAL

HEAD COACH

Birthdate: June 1, 1969 Birthplace: Clintonville, Wis.

Family: wife, Laurel; daughter, Anna; son, Eli

EDUCATION

College: Green Bay, 1992

COACHING EXPERIENCE

1999-00	Wisconsin	(staff volunteer)
---------	-----------	-------------------

- 2000-03 Wisconsin (assistant coach)
- 2003-04 Washington State (assistant coach)
- 2004-06 Washington State (associate head coach)
- 2006-09 Washington State (head coach)
- 2009- Virginia (head coach)

THE BENNETT RECORD

Year	School	Record (Conf)	Postseason
2006-07	Washington St.	26-8 (13-5)	NCAA 2nd Round
2007-08	Washington St.	26-9 (11-7)	NCAA Sweet 16
2008-09	Washington St.	17-16 (8-10)	NIT 1st Round
2009-10	Virginia	15-16 (5-11)	
2010-11	Virginia	16-15 (7-9)	
2011-12	Virginia	22-10 (9-7)	NCAA 2nd Round
2012-13	Virginia	23-12 (11-7)	NIT Quarterfinals
2013-14	Virginia	30-7 (16-2)	NCAA Sweet 16
2014-15	Virginia	30-4 (16-2)	NCAA Third Round
2015-16	Virginia	29-8 (13-5)	NCAA Elite Eight
2016-17	Virginia	23-11 (11-7)	NCAA 2nd Round
2017-18	Virginia	16-1 (5-0)	
Total	12 seasons	273-117	
Virginia	9th season	204-84	

BENNETT VS. 2017-18 OPPONENTS			
Opponent	Career	Virginia	
Austin Peay	1-0	1-0	
Boston College	8-4	8-4	
Clemson	8-3	8-3	
Davidson	3-0	3-0	
Duke	2-9	2-9	
Florida State	6-7	6-7	
Georgia Tech	9-2	9-2	
Hampton	4-0	4-0	
Lehigh	2-0	2-0	
Louisville	5-1	5-1	
Miami	6-6	6-6	
Monmouth	0-0	0-0	
North Carolina	7-8	7-7	
UNC Greensboro	2-0	2-0	
NC State	11-2	11-2	
Notre Dame	6-1	5-1	
Pitt	6-2	6-1	
Rhode Island	1-0	1-0	
Savannah State	1-0	1-0	
Seton Hall	0-0	0-0	
Syracuse	4-2	4-2	
Vanderbilt	1-1	1-0	
VCU	2-1	2-1	
Virginia Tech	12-5	12-5	
Wake Forest	6-4	6-4	
West Virginia	1-2	1-2	
Wisconsin	2-1	2-1	

PAGE 2

NATIONAL RANKINGS

ASSOCIATED PRESS (Monday, Jan. 15)

ASSOCIATED PRESS (Motiluay, Jail. 15)				
1	Villanova (63)	16-1	1,623	
2	Virginia (1)	16-1	1,527	
3	Purdue (1)	17-2	1,411	
4	Oklahoma	14-2	1,371	
5	Duke	15-2	1,319	
6	West Virginia	15-2	1,304	
7	Wichita State	15-2	1,283	
8	Texas Tech	15-2	1,276	
9	Michigan State	16-3	1,062	
10	Kansas	14-3	1,032	
11	Xavier	16-3	928	
12	Cincinnati	15-2	858	
13	Gonzaga	16-3	829	
14	Arizona	14-4	723	
15	North Carolina	14-4	666	
16	Arizona State	14-3	639	
17	Auburn	16-1	523	
18	Kentucky	14-3	487	
19	Seton Hall	15-3	455	
20	Clemson	15-2	444	
21	Tennessee	12-4	358	
22	Ohio State	15-4	276	
23	Michigan	15-4	233	
24	TCU	13-4	196	
25	Miami	13-3	143	
Others reco	iving votos: Croigh	ton 56 Dhada Icla	nd 20	

Others receiving votes: Creighton 56, **Rhode Island 39**, **Florida State 25**, Nevada 23, Saint Mary's 19, New Mexico State 4, **Louisville 2**, Florida 1

USA TODAY COACHES (Monday, Jan. 15)

osa robar coaches (monday, san: 15)			
1	Villanova (31)	16-1	798
2	Virginia	16-1	757
3	Purdue (1)	17-2	678
4	Wichita State	15-2	664
5	Duke	15-2	638
6	Oklahoma	14-2	632
7	West Virginia	15-2	624
8	Texas Tech	15-2	607
9	Michigan State	16-3	513
10	Kansas	14-3	501
11	Cincinnati	15-2	446
12	Xavier	16-3	442
13	Gonzaga	16-3	414
14	North Carolina	14-4	298
14	Arizona State	14-3	298
16	Kentucky	14-3	272
17	Arizona	14-4	271
18	Clemson	15-2	242
19	Seton Hall	15-3	239
20	Auburn	16-1	213
21	Tennessee	12-4	187
22	Ohio State	15-4	109
23	Miami	13-3	108
24	Michigan	15-4	107
25	TCU	13-4	103

Others receiving votes: Creighton 77, Saint Mary's 43, Florida State 34, Nevada 23, Notre Dame 18, Rhode Island 16, Boise State 7, UCLA 5, Florida 5, Baylor 4, New Mexico State 2, Oklahoma State 2, Middle Tennessee 2, Louisiana 1

2017-18 Opponents in Bold

HOLDING FOES UNDER 50

• Virginia is 71-2 when holding opponents under 50 points in the Tony Bennett era (7-0 in 2017-18).

• Bennett-coached teams are 96-3 when holding opponents to fewer than 50 points (25-1 in three years at Washington State).

- UVA held Wisconsin under 40 points and is 19-0 under Bennett
- when limiting foes to 40 or fewer points.

ABOUT THE 2017-18 SCHEDULE

 Five of Virginia's opponents are ranked in the latest AP Top-25 poll (Duke, West Virginia, North Carolina, Clemson and Miami), while Rhode Island. Florida State and Louisville received votes.

• The Cavaliers will play 17 games against 2017 NCAA Tournament teams: home games against North Carolina, Notre Dame, Louisville, Virginia Tech and Wisconsin; road contests at Duke, North Carolina, West Virginia, Louisville, Florida State, Wake Forest and VCU; and neutral-site tilts against Vanderbilt and either Seton Hall or Rhode Island in the NIT Season Tip-Off in Brooklyn, N.Y.

 Four opponents (Clemson, Georgia Tech, Monmouth, UNC Greensboro and Syracuse) participated in the 2017 National Invitation Tournament.

RECORDS WATCH

• Senior forward Isaiah Wilkins ranks fifth on UVA's career blocked shots list with 118.

• Wilkins needs nine blocked shots to pass Kris Hunter (126 blocks, 1997-99) for fourth on the list.

UVA VS. RANKED OPPONENTS

• UVA is 27-31 against ranked opponents in the Tony Bennett era, including a 1-1 record this season (61-49 win vs. No. 12 North Carolina and 68-61 loss at then-No. 18 West Virginia).

The Cavaliers are 142-327 vs. ranked opponents since 1953-54.
UVA is 1-29 all-time vs. No. 1-ranked opponents (86-73 win vs. No. 1 North Carolina on Jan. 30, 1986).

VIRGINIA PICKED 6TH IN THE ACC

• Virginia was picked to finish sixth in the ACC preseason poll.

• The Cavaliers, who were picked third and finished tied for fifth last season, have finished at or higher than their predicted finish in eight of the last nine seasons.

 Duke was the preseason favorite, followed by North Carolina, Notre Dame, Miami, Louisville, Virginia, Virginia Tech, Florida State, Georgia Tech, Syracuse, Wake Forest, NC State, Clemson, Boston College and Pittsburgh.

2017-18 UNIVERSITY OF VIRGINIA CAVALIERS

2017			.AVALILINJ		
No.	Name	Pos.	Ht.	Wt.	
0	Devon Hall ***	G	6-5	211	
1	Francesco Badocchi	F	6-7	185	
2	Justice Bartley **	G	6-5	212	
5	Kyle Guy *	G	6-2	175	
10	Trevon Gross Jr. *	G	6-3	202	
11	Ty Jerome *	G	6-5	200	
12	De'Andre Hunter	G	6-7	222	
21	Isaiah Wilkins ***	F	6-7	227	
23	Nigel Johnson	G	6-1	182	
25	Mamadi Diakite *	F	6-9	228	
30	Jay Huff	F	7-1	230	
33	Jack Salt **	С	6-10	250	
45	Austin Katstra	F	6-6	214	
* - Letters earned					

Head Coach: Tony Bennett (Green Bay '92/ninth season)

Associate Head Coach: Ron Sanchez (SUNY-Oneonta '97/ninth season)

Assistant Coaches: Jason Williford (Virginia '95/ninth season); Brad Soderberg (UW-Stevens Point '85/third season) Director of Recruiting/Player Development: Orlando Vandross (American International College '92/third season) Director of Scouting/Recruiting: Larry Mangino (Montclair State '83 /second season) Technology Assistant: Johnny Carpenter (Virginia '13/third season) Acceptate Athlatic Director & Mark Packetball, Paonja Wideman (Wachington State '06 (einth season)

Associate Athletics Director for Men's Basketball: Ronnie Wideman (Washington State '06/ninth season) Strength and Conditioning Coach: Mike Curtis (Virginia '98/ninth season)

Athletic Trainer: Ethan Saliba (Kansas '79/35th season)

THERE'S NO PLACE LIKE HOME

- Virginia is 162-40 (.802), including a 12-0 mark in 2017-18, in 12 seasons at John Paul Jones Arena.
- UVA has a 14-game home win streak dating back to last year.
- The Cavaliers finished undefeated at home (15-0) in 2015-16.
- UVA is 124-24 (.837), including an 88-9 (.906) mark the past six seasons, at home under head coach Tony Bennett.
- Virginia is an ACC-leading 45-4 in league home games over the past six seasons. Duke is second at 42-5.
- UVA has won 11 or more home games for nine straight seasons.

CAVALIERS IN THE NBA

• Justin Anderson (Philadelphia), Malcolm Brogdon (Milwaukee), Joe Harris (Brooklyn), Mike Scott (Washington) and London Perrantes (Cleveland) are former Cavaliers playing in the NBA this season.

Brodgon earned 2017 NBA Rookie of the Year honors .

• Scott is in his sixth season (first with Washington) and Harris is in his fourth NBA season (second with Brooklyn), while Anderson is in his third season (second with Philadelphia).

• Perrantes signed a two-way contract with Cleveland and made his NBA debut vs. Atlanta on Dec. 12.

• In addition, Dallas head coach Rick Carlisle is a Virginia alum who helped the Cavaliers to their last NCAA Final Four in 1984. Carlisle gained his 700th NBA victory on Dec. 2, 2017.

CAVALIERS INK CLARK AND STATTMANN

Virginia signed guards Kihei Clark (Woodland Hills, Calif,/Taft Charter High School) and Kody Stattmann (Bentley Park, Queensland, Australia/St. Augustine's College) to National Letters of Intent.
The 5-9, 155-pound Clark averaged 18.9 points, 7.1 assists and 4.2 rebounds for Taft Charter High School as a junior in 2016-17.
The 6-7, 178-pound Stattmann averaged 31 points to lead the Australian U17 Emus Men's Basketball Team to a gold medal at the FIBA Oceania Championships in Guam.

ON THE HORIZON

• No. 2 Virginia travels to Wake Forest on Sunday, Jan. 21. Tipoff at the Joel Coliseum is set for 6 p.m. The game will be televised on ESPNU.

Yr.	Hometown/High School [Previous College]
R-Sr.	Virginia Beach, Va./Cape Henry Collegiate
Fr.	Milan, Italy/Bishop Miege
Jr.	Lilburn, Ga./Montrose Christian School (Md.)
So.	Indianapolis, Ind./Lawrence Central
Jr.	Jackson, N.J./St.Benedict's Prep
So.	New Rochelle, N.Y./Iona Prep
R-Fr.	Philadelphia, Pa./Friends' Central School
Sr.	Lilburn, Ga./Greater Atlanta Christian
Gs.	Ashburn, Va./Riverdale (Md.) [Rutgers]
R-So.	Conakry, Guinea, Africa/Blue Ridge School (Va.)
R-Fr.	Durham, N.Y./Voyager Academy
R-Jr.	Auckland, New Zealand/Westlake
Fr.	Charlottesville, Va./Albemarle

MEDIA INFORMATION

VIRGINIA MEDIA RELATIONS OFFICE

The UVA athletics media relations office is located in John Paul Jones Arena. Regular business hours are 9 a.m. to 5 p.m., Monday through Friday.

PRESS CREDENTIALS

Media members interested in obtaining season or game credentials should apply online at www.sportssystems.com/virginia. Credential requests should be submitted no later than seven (7) days prior to the game. Credentials that can't be mailed will be held for pickup at the will call window at John Paul Jones Arena. You must have a press pass to be admitted to the media area and the press room.

PHOTO CREDENTIALS

All photographers and camera operators must wear a visible credential issued by the Virginia athletics media relations office. Photographers work from the baselines at both ends of the court at John Paul Jones Arena. Live television is given top priority for courtside space.

PRESS PARKING

Press parking passes are provided upon request on a limited basis. Please request your parking pass during the online credential application process.

INTERVIEWS

All requests for interviews with Virginia basketball coaches and players should be made through Erich Bacher in the athletics media relations office. It is requested you allow the athletics media relations staff at least one day to arrange an interview.

POSTGAME INTERVIEWS

Virginia head coach Tony Bennett, two Virginia student-athletes and the visiting head coach will meet with media representatives in the press room after each game at John Paul Jones Arena. Coach Bennett will be available in the press room approximately 10 minutes after the conclusion of the game, followed by two Virginia student-athletes or the visiting coach. Other Virginia players will be available upon request in the Courtside Club after the Virginia student-athletes press conference.

UVA ATHLETICS iPHONE APP

The University of Virginia Gameday Live Athletics iPhone App is available for download by searching for "Virginia Athletics" or "University of Virginia Athletics." The App features features news, live stats, schedules, results and news information for each of UVA sports programs, articles from Jeff White, audio and video content and more.

RADIO

Each visiting school is allowed one radio broadcast from John Paul Jones Arena. The Virginia athletics media relations office provides two ISDN lines and three business touchtone lines for use by the visiting broadcast crew. Radio network crews work from a courtside location at the scorer's table. Three seats are available at the table for visiting radio crews.

GAME SERVICES

Information packets are available before each game at John Paul Jones Arena, and a full statistical summary and play-byplay sheets are distributed at halftime and after the game. Head coach and player quotes will be available after postgame interviews. A pregame meal is served for working members of the media in the press room on the event level of John Paul Jones Arena.

TELEPHONES/WIRELESS

Should you require your own telephone for game coverage, please contact Erich Bacher in the Virginia athletics media relations office. A wireless network is available at John Paul Jones Arena for media. A UVA media relations representative will provide login directions.

ACC COACHES TELECONFERENCE

The 2018 ACC Men's Basketball Weekly Teleconference begins Monday, Jan. 8, 2018, and continues each Monday through Feb. 26. Each coach will have 10 minutes to make an opening statement and answer questions. There will be an instant replay of each teleconference on the Conference's internet site TheACC.com each Monday afternoon. Coaches whose teams play on Monday evening will not participate in that day's teleconference.

Here is head coach Tony Bennett's (and Virginia's ACC weekly opposing coach) 2018 ACC Teleconference schedule:

<u>Monday, Jan. 8</u> 11:10 a.m. (Keatts 10:50 a.m., Boeheim 12 p.m.)

<u>Monday, Jan. 15</u> 11:10 a.m. (Pastner 10:40 a.m., Manning 11:20 a.m.)

<u>Monday, Jan. 22</u> 11:10 a.m. (Brownell 10:30 a.m., Krzyzewski 12:20 p.m.)

<u>Monday, Jan. 29</u> 11:10 a.m. (Padgett 11:50 a.m., Boeheim 12 p.m.)

<u>Monday, Feb. 5</u> 11:10 a.m. (Hamilton 11:40 a.m., B. Williams 12:10 p.m.)

<u>Monday, Feb. 12</u> 11:10 a.m. (Larranaga 11:50 a.m.)

<u>Monday, Feb. 19</u> 11:10 a.m. (Pastner 10:40 a.m., Stallings 11 a.m.)

<u>Monday, Feb. 26</u> 11:10 a.m. (Padgett 11:50 a.m., Brey 12:30 p.m.)

VIRGINIA RECORD BOOK

CAREER BLOCKED SHOTS

<u>NO.</u>	NAME	BLOCKED SHOTS
1.	Ralph Sampson (1980-83)	462
2.	Chris Alexander (1993-96)	148
3.	Travis Watson (2000-03)	130
4.	Kris Hunter (1997-99)	126
5.	Isaiah Wilkins (2015-)	118
6.	Jason Clark (2002-05)	112
7.	Steve Castellan (1976-79)	108
	Assane Sene (2009-12)	108
9.	Darion Atkins (2012-15)	102
	Mike Tobey (2013-16)	101

VIRGINIA'S 2017-18 RECORD WHEN..

	All	ACC
Leading at the half:	16-0	5-0
Trailing at the half:	0-1	0-0
Tied at the half:	0-0	0-0
Playing Overtime	0-0	0-0
Shooting 50% or better	8-0	1-0
Shooting between 40-49.9%	5-1	2-0
Shooting less than 40%	3-0	2-0
Opponents shoot 50% or better	0-0	0-0
Opponents shoot less than 50%	16-1	5-0
UVA outrebounds its opponent	9-0	0-0
Opponent outrebounds UVA	7-1	5-0
Teams are tied in rebounds	0-0	0-0
UVA has 10 or more steals	1-0	0-0
UVA shoots 70% FT or better	10-1	2-0
UVA shoots less than 70% FT	5-0	3-0
Scoring less than 50 points	1-0	0-0
Scoring 50-59 points	1-0	0-0
Scoring 60-69 points	5-1	3-0
Scoring 70-79 points	6-0	1-0
Scoring 80-89 points	2-0	0-0
Scoring more than 90 points	1-0	0-0
Allowing fewer than 50 points	7-0	1-0
Allowing 30-39 points	1-0	0-0
Allowing 40-49 points	6-0	1-0
Allowing 50-59 points	6-0	3-0
Allowing 60-69 points	3-1	1-0
Allowing 70-79 points	0-0	0-0
Allowing 80-89 points	0-0	0-0
Allowing 90 or more points	0-0	0-0
Playing in John Paul Jones Arena	12-0	4-0
Playing on the road	2-1	1-0
Playing on a neutral court	2-0	0-0
Game decided by 1-4 points	1-0	1-0
Game decided by 5-10 points	2-1	1-0
Game decided by 11+ points	13-0	3-0
Playing at night	10-1	3-0
Playing in the afternoon	6-0	2-0
Playing on Monday	2-0	0-0
Playing on Tuesday	2-1	1-0
Playing on Wednesday	1-0	1-0
Playing on Thursday	1-0	0-0
Playing on Friday	4-0	0-0
Playing on Saturday	3-0	2-0
Playing on Sunday	3-0	1-0
Playing in November	6-0	0-0
Playing in December	5-1	1-0
Playing in January	4-0	4-0
Playing in February	0-0	0-0
Playing in March	0-0	0-0

VIRGINIA IN THE POLLS

Date	AP	USA Today	Date	AP	USA Today
Preseason	RV	RV	Jan. 8	3	3
Nov. 13	RV	RV	Jan. 15	2	2
Nov. 20	RV	25			
Nov. 27	18	15			
Dec. 4	15	12			
Dec. 11	16	16			
Dec. 18	13	14			
Dec. 25	9	9			
Jan. 1	8	8			

Official Basketball Box Score -- Game Totals -- Final Statistics UNC Greensboro vs Virginia 11/10/17 7 p.m. at Charlottesville, Va.

UNC Greensboro 48 • 0-1

 ## Player Marvin Smith James Dickey Jordy Kuiper 		Total FG-FGA	3-Ptr		Rebour						
01 Marvin Smith 21 James Dickey		U-LOA			Off Dof	Tot! I		>	TΟ	BIL	Stll Min
21 James Dickey		2-12	2-8	6-6	Off Def 4 5	Tot F	PF TF 4 12		то 0	Bik 0	Stl Min 0 29
,	f	3-5	0-0	0-0	4 4	8	4 6		1	2	0 29
	f	1-4	1-3	2-2	1 2	3	3 5		4	0	2 29
10 Francis Alonso	g	3-12	0-6	3-4	2 1	3	1 9		5	0	1 31
11 Demetrius Troy	g	2-9	0-5	0-2	0 0	0	1 4		4	Ő	1 27
00 Kylia Sykes	9	1-1	0-0	0-0	2 2	4	1 2		1	Ő	0 14
2 Malik Masey		0-1	0-1	1-2	0 0	0	0 1		2	0	0 11
Justin Jordan		0-0	0-0	0-0	0 0	0	1 (0	0	0 2
4 Kyrin Galloway		2-3	1-2	2-2	0 3	3	2 7		0	0	0 21
5 Garrett Collins		0-1	0-1	0-0	0 0	0	0 0		0	0	0 0+
4 Isaiah Miller		1-3	0-0	0-0	0 0	0	3 2	2 0	0	0	1 7
Team					3 3	6					
Totals		15-51	4-26	14-18	16 20	36 2	20 48	3 9	17	2	5 200
FG % 1st Half: 6-23 26.1 3FG % 1st Half: 0-12 0.0 FT % 1st Half: 8-8 100)% 2nd	half: 4-	-28 32.1 -14 28.6 -10 60.0	5% Gan	ne: 15-5 ne: 4-26 ne: 14-1	15.4	1%				Deadball Rebounds 1
Virginia 60 • 1-0	2.0 2110	indii. O	10 00.0	770 Gai	ne. 14-10	5 77.0	570				-
## Player		Total FG-FGA	3-Ptr FG-FGA	FT-FTA	Rebour Off Def	1	PF TF	A	то	Blk	Stl Min
21 Isaiah Wilkins	f	3-6	0-0	3-4	1 7	8	2 9	-	0	3	2 36
Jack Salt	c	1-3	0-0	4-4	2 2	4	3 6		1	0	0 29
0 Devon Hall	g	4-5	1-1	4-4	1 5	6	4 13	3 2	4	0	0 29
5 Kyle Guy	g	3-8	2-4	8-10	0 0	0	1 16	5 3	0	0	3 34
11 Ty Jerome	g	3-10	1-7	0-0	0 2	2	3 7	7 1	3	0	2 28
2 De'Andre Hunter		0-2	0-1	0-0	0 0	0	1 (1	0	1 10
23 Nigel Johnson		3-6	0-3	1-2	06	6	1 7		2	1	0 20
25 Mamadi Diakite		1-2	0-0	0-0	3 1	4	2 2	2 0	2	0	0 14
Team		10.12	4.15	20.24	0 0	0			10	,	0 202
Totals		18-42	4-16	20-24	7 23	30 1	17 60) 8	13	4	8 200
FG % 1st Half: 8-23 34.8 FG % 1st Half: 2-9 22.2 FT % 1st Half: 11-14 78.6	2% 2nd		-19 52.6 -7 28.6 -10 90.0	5% Gan	ne: 18-4 ne: 4-16 ne: 20-24	25.0)%				Deadball Rebounds 1
officials: Mike Eades, Justin Po	orterfiel	d, Patrick	Harwood	J-70 Gai	ne. 20-2-	+ 05.5	570				-
echnical fouls: UNC Greensbo ttendance: 13855	oro-Non	e. Virginia	-None.								
Score by periods	1st	2nd To	otal				In	Off	2nd	Fa	st
JNC Greensboro	20		18		Poir	its F	Paint 1	Г/О (Chanc	e Bre	ak Bench
	29	31 6	50		UNC VA			11 16	9 12	0	
		51									
Virginia .ast FG - UNCG 2nd-00:11, VA 21	nd-02:16		4.74					tied -			
Virginia ast FG - UNCG 2nd-00:11, VA 2 argest lead - UNCG by 2 1st-19: INCG led for 01:38. VA led for 3 Official Basketball Box /irginia vs VCU	nd-02:16 48, VA b 3:54. Gar K Scor	y 19 2nd-1 ne was tie e Gar	ed for 04:2	als Fi		tistic	Lead	tied - change			
Virginia ast FG - UNCG 2nd-00:11, VA 2r argest lead - UNCG by 2 1st-19: INCG led for 01:38. VA led for 3 Official Basketball Boo Virginia vs VCU L1/17/17 4 p.m. at Ri	nd-02:16 48, VA b 3:54. Gar K Scor	y 19 2nd-1 me was tie e Gar nd, Va.	ne Tota (Siege	als Fi	r)		Lead				
Virginia ast FG - UNCG 2nd-00:11, VA 2 argest lead - UNCG by 2 1st-19: NCG led for 01:38. VA led for 33 Official Basketball Box /irginia vs VCU 11/17/17 4 p.m. at Ri Virginia 76 • 3-0	nd-02:16 48, VA b 3:54. Gar K Scor	y 19 2nd-1 me was tie e Gar nd, Va.	ed for 04:2	als Fi I Cente	r) Rebour	nds	Lead	change		time.	Stl Min
/irginia ast FG - UNCG 2nd-00:11, VA 2i argest lead - UNCG by 2 1st-19: NCG led for 01:38. VA led for 3: Official Basketball Boo /irginia vs VCU 11/17/17 4 p.m. at Ri Virginia 76 ● 3-0 page Player	nd-02:16 48, VA b 3:54. Gar K Scor	y 19 2nd-1 me was tie e Gar nd, Va. Total FG-FGA 4-5	me Tota (Siege 3-Ptr	als Fi I Cente	Rebour Off Def 3 5	nds Tot F 8	Lead (S <u>PF TF</u> 2 E	A A 3 2	to 1	BIk 0	1 32
/irginia ast FG - UNCG 2nd-00:11, VA 2i argest lead - UNCG by 2 1st-19: NCG led for 01:38. VA led for 33 Difficial Basketball Boo /irginia vs VCU 11/17/17 4 p.m. at Ri Virginia 76 ● 3-0 ## Player 21 Isaiah Wilkins 33 Jack Salt	nd-02:16 48, VA b 3:54. Gar c Scor	y 19 2nd-1 me was tie e Gar nd, Va. Total FG-FGA 4-5 2-5	ed for 04:2 me Tota (Siege 3-Ptr FG-FGA 0-0 0-0	FT-FTA 0-1 0-0	Rebour Off Def 3 5 1 3	nds Tot F 8 4	Lead (s <u>PF TF</u> 2 & 8 3 4	 A A A A C A A C A A A C A A	TO 1 0	BIk 0 0	1 32 0 26
/irginia ast FG - UNCG 2nd-00:11, VA 2i argest lead - UNCG by 2 1st-19: NCG led for 01:38. VA led for 3 Difficial Basketball Boo /irginia vs VCU 1.1/17/17 4 p.m. at Ri Virginia 76 • 3-0 ## Player 21. Isaiah Wilkins 33. Jack Salt 0 Devon Hall	nd-02:16 48, VA b 3:54. Gar c Scor chmo	y 19 2nd-1 me was tie e Gar nd, Va. Total FG-FGA 4-5 2-5 3-10	ad for 04:2 me Tota (Siege 3-Ptr FG-FGA 0-0 0-0 2-6	FT-FTA 0-1 0-0 0-0	Rebour Off Def 3 5 1 3 0 3	nds Tot F 8 4 3	Lead 0 S PF TF 2 E 3 4 0 E	 A A A A C A A	TO 1 0 1	Blk 0 0	1 32 0 26 1 31
Virginia ast FG - UNCG 2nd-00:11, VA 2r argest lead - UNCG by 2 1st-19: INCG led for 01:38. VA led for 32 Official Basketball Boo /irginia vs VCU L1/17/17 4 p.m. at Ri Virginia 76 • 3-0 Payer 21 Isaiah Wilkins 33 Jack Salt 36 Devon Hall 35 Kyle Guy	nd-02:16 48, VA b 3:54. Gar c Scor cchmo f f	y 19 2nd-1 me was tie e Gar nd, Va. Total FG-FGA 4-5 2-5 3-10 11-20	ed for 04:2 me Tota (Siege 3-Ptr FG-FGA 0-0 0-0 2-6 5-9	FT-FTA 0-1 0-0 2-2	Rebour Off Def 3 5 1 3 0 3 0 1	nds Tot F 8 4 3 1	Lead (s 2 (2) 2 (2) 2 (2) 2 (2)	A A A A A A A A A A A A A A	TO 1 0 1 2	BIk 0 0 0	1 32 0 26 1 31 4 35
Virginia ast FG - UNCG 2nd-00:11, VA 2i argest lead - UNCG by 2 1st-19: INCG led for 01:38. VA led for 31 Official Basketball Boo /irginia vs VCU L1/17/17 4 p.m. at Ri Virginia 76 • 3-0 ## Player 21 Isaiah Wilkins 33 Jack Salt 30 Devon Hall 35 Kyle Guy 11 Ty Jerome	nd-02:16 48, VA b 3:54. Gar c Score cchmo f f g	y 19 2nd-1 me was tie e Gar nd, Va. Total FG-FGA 4-5 2-5 3-10 11-20 5-10	**************************************	Hals Fi Center FT-FTA 0-1 0-0 0-0 2-2 0-0	Rebour Off Def 3 5 1 3 0 3 0 1 0 2	nds Tot 8 4 3 1 2	Lead 0 S PF TF 2 8 3 4 0 8 2 29 3 13	 A A B A C A A	TO 1 0 1 2 0	Blk 0 0 0 0	1 32 0 26 1 31 4 35 1 34
Virginia ast FG - UNCG 2nd-00:11, VA 2i argest lead - UNCG by 2 1st-19: NCG led for 01:38. VA led for 3 Difficial Basketball Boo /irginia vs VCU 11/17/17 4 p.m. at Ri Virginia 76 • 3-0 ## Player 21. Isaiah Wilkins 33. Jack Salt 0 Devon Hall 55. Kyle Guy 11. Ty Jerome 12. De'Andre Hunter	nd-02:16 48, VA b 3:54. Gar c Score cchmo f f f g g	y 19 2nd-1 me was tie e Gar nd, Va. Total FG-FGA 4-5 2-5 3-10 11-20 5-10 0-1	*d for 04:2 me Tota (Siege 3-Ptr FG-FGA 0-0 0-2-6 5-9 3-6 0-1	FT-FTA 0-1 0-0 0-0 2-2 0-0 2-2	Rebour Off Def 3 5 1 3 0 3 0 1 0 2 0 0	nds Tot 4 8 4 3 1 2 0	Lead of s PF TF 2 8 3 4 0 8 2 29 3 13 1 2 2	 A A B A C A A C A A A C A A	TO 1 0 1 2 0 1	Blk 0 0 0 0 0 0 0	1 32 0 26 1 31 4 35 1 34 0 7
Virginia ast FG - UNCG 2nd-00:11, VA 2i argest lead - UNCG by 2 1st-19: UNCG led for 01:38. VA led for 3 Difficial Basketball Boo Virginia vs VCU L1/17/17 4 p.m. at Ri Virginia 76 • 3-0 ## Player 21 Isaiah Wilkins 33 Jack Salt 30 Devon Hall 55 Kyle Guy 11 Ty Jerome 12 De'Andre Hunter 23 Nigel Johnson	nd-02:16 48, VA b 3:54. Gar c Score cchmo f f f g g	y 19 2nd-1 ne was tie e Gar nd, Va. Total FG-FGA 4-5 2-5 3-10 11-20 5-10 0-1 3-7	3-Ptr FG-FGA 0-0 2-6 5-9 3-6 0-1 0-1	FT-FTA 0-1 0-0 0-0 2-2 0-0 2-2 0-0	Rebour Off Def 3 5 1 3 0 3 0 1 0 2 0 0 0 0 4	nds Tot 8 8 4 3 1 2 0 4	Lead of S PF TF 2 & 8 3 & 4 0 & 8 2 & 29 3 & 13 1 & 2 1 & 6	b A b B	TO 1 0 1 2 0 1 0	Blk 0 0 0 0 0 0 0 0 0 0 0 0 0 0	1 32 0 26 1 31 4 35 1 34 0 7 1 16
Virginia ast FG - UNCG 2nd-00:11, VA 2r argest lead - UNCG by 2 1st-19: INCG led for 01:38. VA led for 33 Difficial Basketball Boo /irginia vs VCU L1/17/17 4 p.m. at Ri Virginia 76 • 3-0	nd-02:16 48, VA b 3:54. Gar c Score cchmo f f f g g	y 19 2nd-1 me was tie e Gar nd, Va. Total FG-FGA 4-5 2-5 3-10 11-20 5-10 0-1	*d for 04:2 me Tota (Siege 3-Ptr FG-FGA 0-0 0-2-6 5-9 3-6 0-1	FT-FTA 0-1 0-0 0-0 2-2 0-0 2-2	Rebour Off Def 3 5 1 3 0 3 0 1 0 2 0 0	nds Tot 4 8 4 3 1 2 0	Lead of s PF TF 2 8 3 4 0 8 2 29 3 13 1 2 2	b A 3 2 4 0 3 3 4 7 2 1 5 2 4 0	TO 1 0 1 2 0 1	Blk 0 0 0 0 0 0 0	1 32 0 26 1 31 4 35 1 34 0 7
/irginia ast FG - UNCG 2nd-00:11, VA 2i argest lead - UNCG by 2 1st-19: NCG led for 01:38. VA led for 31 /irginia vs VCU L1/17/17 4 p.m. at Ri Virginia 76 • 3-0 ** Player 1 Isaiah Wilkins 3 Jack Salt 10 Devon Hall 15 Kyle Guy 11 Ty Jerome 12 De'Andre Hunter 23 Nigel Johnson 55 Mamadi Diakite	nd-02:16 48, VA b 3:54. Gar c Score cchmo f f f g g	y 19 2nd-1 me was tie e Gar nd, Va. Total FG-FGA 4-5 2-5 3-10 11-20 5-10 0-1 3-7 2-2 1-1	**************************************	FT-FTA 0-1 0-0 0-0 2-2 0-0 2-2 0-0 2-2 0-0 0-0	Rebour Off Def 3 51 3 0 3 0 1 0 2 0 0 0 4 1 1 0 1	nds <u>Tot</u> <u>1</u> 3 1 2 0 4 2 1 1 1	Lead 0 S PF TF 2 & 8 3 4 0 & 8 2 29 3 13 1 2 1 & 2 1 & 4 0 & 2 2 & 29 3 13 1 & 2 1 & 2 1 & 4 0 & 2 2 & 4 3 & 4 0 & 2 1 & 4 0 & 2 1 & 4 0 &	A A B 2 H 0 B 3 H 0 C 1 C 2 H 0 C 2 C 0	TO 1 0 1 2 0 1 0 0 0 0 0	Blk 0 0 0 0 0 0 0 0 1 0	1 32 0 26 1 31 4 35 1 34 0 7 1 16 0 11 0 8
/irginia ast FG - UNCG 2nd-00:11, VA 2i argest lead - UNCG by 2 1st-19: NCG led for 01:38. VA led for 33 Official Basketball Boo /irginia vs VCU 1.1/17/17 4 p.m. at Ri Virginia 76 ● 3-0 ## Player Player Player Player Player La Isaiah Wilkins 33 Jack Salt 00 Devon Hall 15 Kyle Guy 11 Ty Jerome 12 De'Andre Hunter 13 Mardin Diakite 10 Jay Huff	nd-02:16 48, VA b 3:54. Gar c Score cchmo f f f g g	y 19 2nd-1 me was tie e Gar nd, Va. Total FG-FGA 4-5 2-5 3-10 11-20 5-10 0-1 3-7 2-2	**************************************	FT-FTA 0-1 0-0 0-0 2-2 0-0 2-2 0-0 2-2 0-0 0-0	Rebour Off Def 3 5 1 3 0 3 0 1 0 2 0 0 0 0 4 1 1 0 1	nds Tot 8 4 3 1 2 0 4 2 1 1 1	Lead of PF TF 2 & 8 3 & 4 0 & 8 2 & 29 3 & 13 1 & 2 1 & 2 3 & 4 3 & 4 2 & 3 1 & 2 1 & 2 3 & 4 3 & 4 3 & 4 4 & 4 5 & 4 5 & 4 5 & 4 6 & 4 7 & 7 & 4 7 & 7 & 7 & 7 7 & 7 & 7 & 7 & 7 & 7 & 7 & 7 & 7 & 7 &	A A B 2 H 0 B 3 H 0 C 1 C 2 H 0 C 2 C 0	TO 1 0 1 2 0 1 0 0 1 0 0	Blk 0 0 0 0 0 0 0 0 1	1 32 0 26 1 31 4 35 1 34 0 7 1 16 0 11
/irginia ast FG - UNCG 2nd-00:11, VA 2i argest lead - UNCG by 2 1st-19: NCG led for 01:38. VA led for 33 /irginia Vs VCU 11/17/17 4 p.m. at Ri Virginia 76 • 3-0 per Player 21 Isaiah Wilkins 33 Jack Salt 10 Devon Hall 15 Kyle Guy 11 Ty Jerome 12 De'Andre Hunter 13 Nigel Johnson 25 Mamadi Diakite 30 Jay Huff Team Totals FG % 1st Half: 15-32 46.5	<pre>close close c</pre>	y 19 2nd-1 me was tie e Gar nd, Va. Total FG-FGA 4-5 2-5 3-10 0-1 3-7 2-2 1-1 31-61 half: 16	ad for 04:2 me Tota (Siege 3-Ptr FG-FGA 0-0 0-0 2-6 5-9 3-6 0-1 0-1 0-0 0-0 10-23 -29 55.2	FT-FTA 0-1 0-0 0-0 2-2 0-0 0-0 2-2 0-0 0-0 0-0 0-0	Rebour Off Def 3 5 1 3 0 3 0 1 0 2 0 0 0 4 1 1 0 1 5 21 me: 31-6	nds Tot I 8 4 1 2 0 4 2 1 1 26 1 1 50.8	Lead of PF TF 2 & 8 3 & 4 0 & 8 2 & 29 3 & 13 1 & 2 1 & 6 3 & 4 0 & 2 1 & 6 3 & 4 0 & 2 1 & 7 6 3%	A A B 2 H 0 B 3 H 0 C 1 C 2 H 0 C 2 C 0	TO 1 0 1 2 0 1 0 0 0 0 0	Blk 0 0 0 0 0 0 0 0 1 0	1 32 0 26 1 31 4 35 1 34 0 7 1 16 0 11 0 8 8 200 Deadball
Virginia ast FG - UNCG 2nd-00:11, VA 2i argest lead - UNCG by 2 1st-19; INCG led for 01:38. VA led for 32 Difficial Basketball Box /irginia vs VCU 11/17/17 4 p.m. at Ri Virginia 76 ● 3-0 ## Player 21 21 23 32 Ack Salt 30 32 Ack Salt 33 34 Ck Salt 35 36 Ck Salt 37 38 39 30 31 32 34 34 39 31 31 32 34 34 31 31 32 34 34 35 36 36 37 38 39 310 310 <tr< td=""><td>48, VA b 48, VA b 3:54. Gai c Scorr f f f g g g g g g g g g g g g g g g g</td><td>y 19 2nd-1 me was tie e Gar nd, Va. Total FG-FGA 4-5 2-5 3-10 11-20 5-10 0-1 3-7 2-2 1-1 31-61 half: 16 half: 16</td><td>add for 04:2 me Tota (Siege) 3-Ptr FG-FGA 0-0 0-0 2-6 5-9 3-6 0-1 0-0 0-0 10-1 0-0 10-23</td><td>FT-FTA 0-1 0-0 0-0 2-2 0-0 2-2 0-0 2-2 0-0 0-0 0-0</td><td>Rebour Off Def 3 5 1 3 0 3 0 1 0 2 0 0 0 4 1 1 0 1 0 1 5 21 me: 31-66 me: 10-221</td><td>nds Tot I 8 4 1 2 0 4 2 1 1 26 1 1 50.8</td><td>Lead of S PF TF 2 2 3 4 0 8 2 29 3 1 2 29 3 1 2 29 3 1 2 29 3 1 2 29 3 1 2 29 3 1 2 29 3 1 2 29 3 1 2 29 3 1 2 1 6 3 4 0 8 2 29 3 1 2 1 6 3 4 0 6 3 1 7 6 3 1 5 7 6 3 6 5 7 6 3 6 7 6 3 6 7 6 3 6 7 6 3 6 7 6 3 6 7 6 3 6 7 6 3 6 7 6 3 6 7 6 5 7 6 5 7 6 5 7 6 5 7 6 5 7 6 5 7 6 5 7 6 5 7 6 5 7 6 5 7 6 5 7 6 5 7 6 5 7 6 5 7 6 5 6 5 6 6 7 6 7 6 7 6 7 7 6 7 7 7 7 7 7 7 7 7 7</td><td>A A B 2 H 0 B 3 H 0 C 1 C 2 H 0 C 2 C 0</td><td>TO 1 0 1 2 0 1 0 0 0 0 0</td><td>Blk 0 0 0 0 0 0 0 0 1 0</td><td>1 32 0 26 1 31 4 35 1 34 0 7 1 16 0 11 0 8 8 200 Deadball</td></tr<>	48, VA b 48, VA b 3:54. Gai c Scorr f f f g g g g g g g g g g g g g g g g	y 19 2nd-1 me was tie e Gar nd, Va. Total FG-FGA 4-5 2-5 3-10 11-20 5-10 0-1 3-7 2-2 1-1 31-61 half: 16 half: 16	add for 04:2 me Tota (Siege) 3-Ptr FG-FGA 0-0 0-0 2-6 5-9 3-6 0-1 0-0 0-0 10-1 0-0 10-23	FT-FTA 0-1 0-0 0-0 2-2 0-0 2-2 0-0 2-2 0-0 0-0 0-0	Rebour Off Def 3 5 1 3 0 3 0 1 0 2 0 0 0 4 1 1 0 1 0 1 5 21 me: 31-66 me: 10-221	nds Tot I 8 4 1 2 0 4 2 1 1 26 1 1 50.8	Lead of S PF TF 2 2 3 4 0 8 2 29 3 1 2 29 3 1 2 29 3 1 2 29 3 1 2 29 3 1 2 29 3 1 2 29 3 1 2 29 3 1 2 29 3 1 2 1 6 3 4 0 8 2 29 3 1 2 1 6 3 4 0 6 3 1 7 6 3 1 5 7 6 3 6 5 7 6 3 6 7 6 3 6 7 6 3 6 7 6 3 6 7 6 3 6 7 6 3 6 7 6 3 6 7 6 3 6 7 6 5 7 6 5 7 6 5 7 6 5 7 6 5 7 6 5 7 6 5 7 6 5 7 6 5 7 6 5 7 6 5 7 6 5 7 6 5 7 6 5 7 6 5 6 5 6 6 7 6 7 6 7 6 7 7 6 7 7 7 7 7 7 7 7 7 7	A A B 2 H 0 B 3 H 0 C 1 C 2 H 0 C 2 C 0	TO 1 0 1 2 0 1 0 0 0 0 0	Blk 0 0 0 0 0 0 0 0 1 0	1 32 0 26 1 31 4 35 1 34 0 7 1 16 0 11 0 8 8 200 Deadball
/irginia ast FG - UNCG 2nd-00:11, VA 2i argest lead - UNCG by 2 1st-19; INGG led for 01:38. VA led for 31 Official Basketball Box /irginia vs VCU 1.1/17/17 4 p.m. at Ri Virginia 76 • 3-0 *** Player 21 Isaiah Wilkins 33 Jack Salt >00 Devon Hall >05 Kyle Guy 112 De'Andre Hunter 23 Nigel Johnson 25 Mamadi Diakite 30 Jay Huff Team Totals FG % 1st Half: 15-32 46.5 SFG % 1st Half: 6-12 50.0 FT % 1st Half: 2-3 66.7 VCU 67 • 2-1	48, VA b 48, VA b 3:54. Gai c Scorr f f f g g g g g g g g g g g g g g g g	y 19 2nd-1 me was tie e Gar nd, Va. Total FG-FGA 4-5 2-5 3-10 0-1 3-7 2-2 1-1 31-61 thalf: 16 thalf: 4 thalf: 2	d for 04:2 me Tota (Siege 3-Ptr FG-FGA 0-0 2-6 0-1 0-2 0-1 0-1 0-0 2-6 0-1 0-1 0-2 10-23 -29 55.2 -11 36-4 -2 10-2	FT-FTA 0-1 0-0 2-2 0-0 2-2 0-0 2-2 0-0 2-2 0-0 2-2 0-0 2-2 0-0 2-2 0-0 2-2 0-0 2-2 0-0 2-2 0-0 2-2 0-0 2-2 0-0 3-0 Gar 0.0 Gar	Rebour Off Def 3 5 1 3 0 3 0 1 0 2 0 0 0 4 1 1 0 1 5 21 ne: 31-6 ne: 10-22 ne: 4-5 Rebour	nds Tot 1 8 4 3 1 2 0 4 2 1 1 2 6 1 1 50.8 3 43.5 80.0 nds	PF TF 3 4 0 8 2 29 1 2 1 6 3 13 1 2 1 6 3 13 1 2 1 6 3 13 1 2 1 6 3 13 1 2 1 7 6 8% 8%	b A B 2 B 3 B 1 B 7 2 1 5 2 2 1 5 16	TO 1 0 1 2 0 0 1 0 0 0 5	Blk 0 0 0 0 0 0 0 1 0	1 32 0 26 1 31 4 35 1 34 0 7 1 16 0 11 0 8 B Deadball Rebaunds 0
/irginia ast FG - UNCG 2nd-00:11, VA 2i argest lead - UNCG by 2 1st-19: NCG led for 01:38. VA led for 3: Difficial Basketball Boo /irginia vs VCU 1.1/17/17 4 p.m. at Ri Virginia 76 • 3-0 ## Player Player Player Player 1. Isaiah Wilkins 3. Jack Salt 0. Devon Hall 1. Ty Jerome 12. De'Andre Hunter 13. Migel Johnson 25. Mamadi Diakite 30. Jay Huff Team Totals FG % 1st Half: 15-32 46.5 3FG % 1st Half: 2-3 66.7 VCU 67 • 2-1 ## Player	nd-02:164 48, VA b 3:54. Gau c Scor ichmo f f f f f f f f f g g g g g g g g g g	y 19 2nd-1 me was tie e Gar nd, Va. Total FG-FGA 4-5 2-5 3-10 11-20 5-10 0-1 3-7 2-2 1-1 31-61 i half: 16 i half: 16 i half: 2 Total FG-FGA	ed for 04:2 me Tota (Siege 3-Ptr FG-FGA 0-0 2-6 0-1 0-1 0-0 10-23 -29 55.2 -11 36.4 -2 100 3-Ptr FG-FGA	FT-FTA 0-1 0-0 0-2-2 0-0 2-2 0-0 2-2 0-0 2-2 0-0 2-2 0-0 2-2 0-0 2-2 0-0 2-2 0-0 2-2 0-0	Rebour Off Def 3 5 1 3 0 3 0 1 0 2 0 0 0 4 1 1 0 1 0 1 0 1 5 21 ne: 31-6 ne: 10-2 ne: 4-5 Rebour Off Def	nds Tot F 8 4 3 1 2 0 4 2 1 1 2 6 1 1 5 0 8 3 4 3 3 4 3 5 8 0 0 4 2 1 1 1 1 1 1 1 1 1 1 1 1 1	PF TF 2 8 3 4 0 2 3 1 1 2 3 4 0 2 3 1 1 6 3 4 0 2 15 76 3% % PF TH	A A 3 2 4 0 3 7 2 1 5 2 4 0 5 16	TO 1 0 1 2 0 0 1 1 0 0 0 1 5 5	Blk 0 0 0 0 0 0 0 1 1 0 1 1 8 Ik	1 32 0 26 1 31 4 35 1 34 0 7 1 16 0 11 0 8 200 Deadball Rebounds 0 Stl Min
/irginia ast FG - UNCG 2nd-00:11, VA 2i argest lead - UNCG by 2 1st-19; NCG led for 01:38. VA led for 33 Difficial Basketball Box /irginia vs VCU 1.1/17/17 4 p.m. at Ri Virginia 76 • 3-0 ** Player 21 12. Isaiah Wilkins 33 Jack Salt 00 11 17 20 Andre Hunter 21 21 21 22 24 20 25 33 340k Salt 0 20 24 25 31 26 31 27 21 28 29 29 29 20 30 33 33 34 35 36 37	nd-02:161 48, VA b 3:54. Gar c Scorn f f f g g g g g g g g g g g g g g g f g f	y 19 2nd-1 me was tie e Gar nd, Va. Total FG-FGA 4-5 2-5 3-10 11-20 5-10 0-1 3-7 2-2 1-1 31-61 i half: 16 i half: 16 i half: 2 Total FG-FGA 2-9	ad for 04:2 me Tota (Siege 3-Ptr FG-FGA 0-0 2-6 0-1 0-0 0-1 0-0 10-23 -29 11 36-4 -2 100 3-Ptr FG-FGA 0-0	FT-FTA 0-1 0-0 2-2 0-0 2-2 0-0 2-2 0-0 2-2 0-0 2-2 0-0 2-2 0-0 2-2 0-0 2-2 0-0 4-5 2% Garn 0.0 4-5 2% Garn 0.0 FT-FTA 0-0	Rebour Off Def 3 5 1 3 0 3 0 1 0 2 0 0 0 4 1 1 0 1 5 21 ne: 31-6 ne: 10-2 ne: 4-5 Rebour Off Def 1 7	nds Tot I 8 4 3 1 2 0 4 2 1 1 2 6 1 1 2 6 1 1 2 6 1 1 2 0 4 3 4 3 4 3 4 5 8 8 9 9 9 9 9 9 9 9 9 9 9 9 9	Lead of S S S S S S S S S S S S S	b A b A b A c A c C c <td>TO 1 1 0 1 2 0 1 0 0 1 0 0 0 5 5</td> <td>Blk 0 0 0 0 0 0 0 1 1 0 1 1 8 1 8 1 2</td> <td>1 32 0 26 1 31 4 35 1 34 0 7 1 16 0 11 0 8 8 200 Deadball Rebounds 0 Stl Min 0 37</td>	TO 1 1 0 1 2 0 1 0 0 1 0 0 0 5 5	Blk 0 0 0 0 0 0 0 1 1 0 1 1 8 1 8 1 2	1 32 0 26 1 31 4 35 1 34 0 7 1 16 0 11 0 8 8 200 Deadball Rebounds 0 Stl Min 0 37
Virginia ast FG - UNCG 2nd-00:11, VA 2i argest lead - UNCG by 2 1st-19; INCG led for 01:38. VA led for 31 Difficial Basketball Box Virginia vs VCU 1.1/17/17 4 p.m. at Ri Virginia 76 • 3-0 *** Player 21 1.5aiah Wilkins 33 Jack Salt 00 00 25 Virginal 76 • 3-0 *** Player 21 1.5aiah Wilkins 33 Jack Salt 00 10 25 Maradi Diakite 30 30 21 22 24 25 40 20 21 22 24 25 30 32 33 33 34 35 36 37 <t< td=""><td>nd-02:161 48, VA b 3:54. Gar c Scorr f f f g g g g g g g g g g g g g g g f f f 2ncc r f f f f f f f f f f f f f f f f f f g g g g</td><td>y 19 2nd-1 me was tie e Gar nd, Va. Total FG-FGA 4-5 2-5 3-10 0-1 3-7 2-2 1-1 31-61 5 half: 16 5 half: 16 5 half: 2 Total FG-FGA 2-9 5-8</td><td>ed for 04:2 me Tota (Siege 3-Ptr FG-FGA 0-0 2-6 0-1 0-1 0-0 0-0 10-23 -29 55.2 11 36.4 -2 10 -2 10 -2 10 -2 10 -2 -2 10 -2 -2 -2 -2 -2 -2 -2 -2 -2 -2</td><td>FT-FTA 0-1 0-0 0-2-2 0-0 2-2 0-0 2-2 0-0 2-2 0-0 2-2 0-0 2-2 0-0 2-2 0-0 2-2 0-0 2-2 0-0 2-2 0-0 3-0 6an 30 30 30</td><td>Rebour Off Def 3 5 1 3 0 3 0 1 0 2 0 0 0 4 1 1 0 1 0 1 0 1 0 1 0 5 21 me: 31-6 me: 10-2; me: 4-5 Rebour Off Def 1 7 1 4</td><td>nds Tot I 8 4 3 1 2 0 4 2 1 1 2 6 1 1 2 6 1 1 1 2 0 4 3 3 4 3 4 3 5 8 0 0 4 5 8 8 8 9 9 9 9 9 9 9 9 9 9 9 9 9</td><td>PPF TIF 2 62 3 42 2 29 3 12 1 62 3 40 0 2 15 76 PF TIF 1 4 0 2 15 76 PF TIF 1 4 3 12</td><td>A A B 2 4 0 3 3 4 0 5 16</td><td>TO 1 0 1 0 0 1 2 0 0 1 0 0 0 0 5 5</td><td>Blk 0 0 0 0 0 0 1 0 1 1 8 1 8 1 2 0</td><td>1 32 0 26 1 31 4 35 1 34 0 7 1 16 0 11 0 8 200 Deadball Rebounds 0 Sttl Min 0 37 0 21</td></t<>	nd-02:161 48, VA b 3:54. Gar c Scorr f f f g g g g g g g g g g g g g g g f f f 2ncc r f f f f f f f f f f f f f f f f f f g g g g	y 19 2nd-1 me was tie e Gar nd, Va. Total FG-FGA 4-5 2-5 3-10 0-1 3-7 2-2 1-1 31-61 5 half: 16 5 half: 16 5 half: 2 Total FG-FGA 2-9 5-8	ed for 04:2 me Tota (Siege 3-Ptr FG-FGA 0-0 2-6 0-1 0-1 0-0 0-0 10-23 -29 55.2 11 36.4 -2 10 -2 10 -2 10 -2 10 -2 -2 10 -2 -2 -2 -2 -2 -2 -2 -2 -2 -2	FT-FTA 0-1 0-0 0-2-2 0-0 2-2 0-0 2-2 0-0 2-2 0-0 2-2 0-0 2-2 0-0 2-2 0-0 2-2 0-0 2-2 0-0 2-2 0-0 3-0 6an 30 30 30	Rebour Off Def 3 5 1 3 0 3 0 1 0 2 0 0 0 4 1 1 0 1 0 1 0 1 0 1 0 5 21 me: 31-6 me: 10-2; me: 4-5 Rebour Off Def 1 7 1 4	nds Tot I 8 4 3 1 2 0 4 2 1 1 2 6 1 1 2 6 1 1 1 2 0 4 3 3 4 3 4 3 5 8 0 0 4 5 8 8 8 9 9 9 9 9 9 9 9 9 9 9 9 9	PPF TIF 2 62 3 42 2 29 3 12 1 62 3 40 0 2 15 76 PF TIF 1 4 0 2 15 76 PF TIF 1 4 3 12	A A B 2 4 0 3 3 4 0 5 16	TO 1 0 1 0 0 1 2 0 0 1 0 0 0 0 5 5	Blk 0 0 0 0 0 0 1 0 1 1 8 1 8 1 2 0	1 32 0 26 1 31 4 35 1 34 0 7 1 16 0 11 0 8 200 Deadball Rebounds 0 Sttl Min 0 37 0 21
/irginia ast FG - UNCG 2nd-00:11, VA 2i argest lead - UNCG by 2 1st-19: NCG led for 01:38. VA led for 3: Difficial Basketball Boo /irginia vs VCU 1.1/17/17 4 p.m. at Ri Virginia 76 • 3-0 ## Player 21. Isaiah Wilkins 33. Jack Salt 30. Devon Hall 35. Kyle Guy 11. Ty Jerome 12. De'Andre Hunter 13. Nigel Johnson 15. Kyle Guy 11. Ty Jerome 12. De'Andre Hunter 13. Nigel Johnson 15. Kyle Guy 11. Ty Jerome 12. De'Andre Hunter 13. Nigel Johnson 15. Kyle Guy 15. Kyle Guy 16. Totals FG % 1st Half: 15-32 46.5 37. G% 1st Half: 15-32 46.5 37. G% 1st Half: 2-3 66.7 VCU 67 • 2-1 ## Player 14. TLLMAN, Justin 15. LANE, Khriss 16. JENKINS, De'Riante	nd-02:16(48, VA b 48, VA b 3:54. Gar c Scorr ichmo f f g g g g g g g g g g g g g f f f f f	y 19 2nd-1 me was tie e Gar nd, Va. Total FG-FGA 4-5 2-5 3-10 0-1 3-7 2-2 1-1 31-61 5-10 0-1 3-7 2-2 1-1 31-61 5-10 1-20 5-10 0-1 3-7 5-8 3-7	ed for 04:2 me Tota (Siege 3-Ptr FG-FGA 0-0 2-6 5-9 3-6 0-1 0-0 2-6 0-1 0-0 10-23 -29 55.2 -11 36.4 -2 100 3-Ptr FG-FGA 0-0 0-0 10-23 -29 55.2 -100 -100 -29 55.2 -100 -100 -29 55.2 -100 -100 -29 55.2 -100 -100 -29 -29 55.2 -100 -100 -29 -29 55.2 -100 -100 -29 -29 55.2 -100 -100 -29 -29 55.2 -100 -100 -29 -29 55.2 -100 -100 -29 -29 -29 -29 -29 -29 -100 -00 -29 -29 -29 -29 -20 -100 -00 -29 -29 -29 -29 -29 -29 -29 -20 -100 -20 -29 -29 -20 -20 -20 -29 -29 -20 -100 -20 -29 -29 -20 -20 -20 -20 -20 -20 -20 -20	FT-FTA 0-1 0-0 2-2 0-0 2-2 0-0 2-2 0-0 2-2 0-0 2-2 0-0 2-2 0-0 2-2 0-0 4-5 9% Gara .0 Gara .0 6-0 0-0 1-1	Rebour Off Def 3 5 1 3 0 3 0 1 0 2 0 0 0 4 1 1 0 1 5 21 ne: 31-66 ne: 10-2: ne: 4-5 Rebour Off Def 1 7 1 4 2 3	nds Tot 8 8 4 3 1 2 0 4 2 1 1 2 1 1 2 6 1 1 5 5 5	PF TF 2 2 3 1 2 2 3 1 1 2 3 4 PF TF 1 4	A A 3 2 4 0 3 3 4 0 5 2 4 0 5 16	TO 1 0 1 2 0 0 1 2 0 0 5 5	Blk 0 0 0 0 0 0 1 1 1 8 1 8 1 2 0 1	1 32 0 26 1 31 4 35 1 34 0 7 1 16 0 11 0 8 8 200 Deadball Rebounds 0 5tl Min 0 37 0 21 2 26
//irginia ast FG - UNCG 2nd-00:11, VA 2i argest lead - UNCG by 2 1st-19; NCG led for 01:38. VA led for 33 Difficial Basketball Box /irginia vs VCU 1.1/17/17 4 p.m. at Ri Virginia 76 • 3-0 ** Player 21 21. Isaiah Wilkins 33 34 Ck Salt 00 10 21. Vjerome 12 22 Vingel Johnson 25 Maradi Diakite 0 0 25 76 % 1st Half: 15-32 26, FG % 1st Half: 15-32 76 % 1st Half: 2-3 70 (Cl 67 • 2-1 ** ** Player ** ** Player ** ** ** ** ** ** ** ** ** ** <td>nd-02:161 48, VA b 3:54. Gar c Scorn f f g g g g g g g g g g g g g g g g g g</td> <td>y 19 2nd-1 me was tie e Gar nd, Va. Total FG-FGA 4-5 2-5 3-10 0-1 3-7 2-2 1-1 31-61 5 half: 16 5 half: 16 5 half: 2 Total FG-FGA 2-9 5-8</td> <td>ed for 04:2 me Tota (Siege 3-Ptr FG-FGA 0-0 2-6 0-1 0-1 0-0 0-0 10-23 -29 55.2 11 36.4 -2 10 -2 10 -2 10 -2 10 -2 -2 10 -2 -2 -2 -2 -2 -2 -2 -2 -2 -2</td> <td>FT-FTA 0-1 0-0 0-2-2 0-0 2-2 0-0 2-2 0-0 2-2 0-0 2-2 0-0 2-2 0-0 2-2 0-0 2-2 0-0 2-2 0-0 2-2 0-0 3-0 6an 30 30 30</td> <td>Rebour Off Def 3 5 1 3 0 3 0 1 0 2 0 0 0 4 1 1 0 1 0 1 0 1 0 1 0 5 21 me: 31-6 me: 10-2; me: 4-5 Rebour Off Def 1 7 1 4</td> <td>nds Tot I 8 4 3 1 2 0 4 2 1 1 2 6 1 1 2 6 1 1 1 2 0 4 3 3 4 3 4 3 5 8 0 0 4 5 8 8 8 9 9 9 9 9 9 9 9 9 9 9 9 9</td> <td>PPF TIF 2 62 3 42 2 29 3 12 1 62 3 40 0 2 15 76 PF TIF 1 4 0 2 15 76 PF TIF 1 4 3 12</td> <td>b A b A b A b 1 b 7 c 1 b 2 c 0 c 1 c 0 c 1 c 1 c 1 c 1 c 1 c 1 c 1 c 1 c 1 c 1</td> <td>TO 1 0 1 0 0 1 2 0 0 1 0 0 0 0 5 5</td> <td>Blk 0 0 0 0 0 0 1 0 1 1 8 1 8 1 2 0</td> <td>1 32 0 26 1 31 4 35 1 34 0 7 1 16 0 11 0 8 200 Deadball Rebounds 0 Sttl Min 0 37 0 21</td>	nd-02:161 48, VA b 3:54. Gar c Scorn f f g g g g g g g g g g g g g g g g g g	y 19 2nd-1 me was tie e Gar nd, Va. Total FG-FGA 4-5 2-5 3-10 0-1 3-7 2-2 1-1 31-61 5 half: 16 5 half: 16 5 half: 2 Total FG-FGA 2-9 5-8	ed for 04:2 me Tota (Siege 3-Ptr FG-FGA 0-0 2-6 0-1 0-1 0-0 0-0 10-23 -29 55.2 11 36.4 -2 10 -2 10 -2 10 -2 10 -2 -2 10 -2 -2 -2 -2 -2 -2 -2 -2 -2 -2	FT-FTA 0-1 0-0 0-2-2 0-0 2-2 0-0 2-2 0-0 2-2 0-0 2-2 0-0 2-2 0-0 2-2 0-0 2-2 0-0 2-2 0-0 2-2 0-0 3-0 6an 30 30 30	Rebour Off Def 3 5 1 3 0 3 0 1 0 2 0 0 0 4 1 1 0 1 0 1 0 1 0 1 0 5 21 me: 31-6 me: 10-2; me: 4-5 Rebour Off Def 1 7 1 4	nds Tot I 8 4 3 1 2 0 4 2 1 1 2 6 1 1 2 6 1 1 1 2 0 4 3 3 4 3 4 3 5 8 0 0 4 5 8 8 8 9 9 9 9 9 9 9 9 9 9 9 9 9	PPF TIF 2 62 3 42 2 29 3 12 1 62 3 40 0 2 15 76 PF TIF 1 4 0 2 15 76 PF TIF 1 4 3 12	b A b A b A b 1 b 7 c 1 b 2 c 0 c 1 c 0 c 1 c 1 c 1 c 1 c 1 c 1 c 1 c 1 c 1 c 1	TO 1 0 1 0 0 1 2 0 0 1 0 0 0 0 5 5	Blk 0 0 0 0 0 0 1 0 1 1 8 1 8 1 2 0	1 32 0 26 1 31 4 35 1 34 0 7 1 16 0 11 0 8 200 Deadball Rebounds 0 Sttl Min 0 37 0 21
Virginia ast FG - UNCG 2nd-00:11, VA 2i argest lead - UNCG by 2 1st-19: NIGG led for 01:38. VA led for 33 Difficial Basketball Boo Xirginia vs VCU L1/17/17 4 p.m. at Ri Virginia 76 • 3-0 ** Player 21 Isaiah Wilkins 33 Jack Salt 30 Devon Hall 35 Kyle Guy 11 Ty Jerome 12 De'Andre Hunter 23 Nigel Johnson 25 Mamadi Diakite 30 Jay Huff Team Totals FG % 1st Half: 5-12 46.5 FG % 1st Half: 5-12 46.7 VCU 67 • 2-1 ** Player 34 TILLMAN, Justin 35 LANE, Khris 36 JENKINS, De'Riante 36 WYIELD, Malik	nd-02:16(48, VA b 48, VA b 3:54. Gar c Scorr ichmo f f g g g g g g g g g g g g g f f f f f	y 19 2nd-1 me was tie e Gar nd, Va. Total FG-FGA 4-5 2-5 3-10 11-20 5-10 0-1 3-7 2-2 1-1 31-61 5alf: 16 16alf: 16 16alf: 16 16alf: 16 16alf: 29 5-8 3-7 4-11	add for 04:2 me Tota (Siege 3-Ptr FG-FGA 0-0 0-2 0-1 0-0 0-1 0-0 10-23 -29 3-Ptr FG-FGA 0-0 0-1 0-2 11 36-(c-2) 3-Ptr FG-FGA 0-4 2-3 1-2	FT-FTA 0-1 0-0 2-2 0-0 2-2 0-0 2-2 0-0 2-2 0-0 2-2 0-0 2-2 0-0 2-2 0-0 4-5 2% Garn 0.0 4-5 2% Garn 0.0 0-0 1.1 0-0 0-0 0-1 5-6	Rebour Off Def 3 5 1 3 0 3 0 1 0 2 0 0 0 4 1 1 1 0 1 5 21 ne: 31-6 ne: 10-2 ne: 4-5 Rebour Off Def 1 7 1 4 2 3 1 0	Image: model Image: model<	Lead of s 3 4 2 2 3 4 2 1 6 3 4 76 3% %	b A b	TO 1 0 1 0 0 1 2 0 0 1 0 0 0 5 5	Blk 0 0 0 0 0 0 0 1 1 0 1 1 0 1 0	1 32 0 26 1 31 4 35 1 34 0 7 1 16 0 11 0 8 8 200 Deadball Rebadball Rebadball Rebadball Rebadball 2 26 0 37 0 37 0 21 2 26 1 33
//irginia ast FG - UNCG 2nd-00:11, VA 2i argest lead - UNCG by 2 1st-19; NCG led for 01:38. VA led for 33 Difficial Basketball Box /irginia vs VCU 1.1/17/17 4 p.m. at Ri Virginia 76 • 3-0 ** Player 21. 12. 13. 32. 33. 34. 30. 20. 21. 15. 21. 22. 24. 20. 21. 21. 22. 24. 21. 22. 24. 21. 25. 31. 21. 21. 24. 22. 24. 21. 25. 26. 26. 21. 27. 26. 27. <	nd-02:161 48, VA b 3:54. Gar c Scorn f f g g g g g g g g g g g g g g g g g g	y 19 2nd-1 me was tie e Gar nd, Va. Total FG-FGA 4-5 2-5 3-10 11-20 5-10 0-1 3-7 2-2 1-1 31-61 i half: 16 i half: 16 i half: 16 i half: 16 i half: 16 i half: 2 Total FG-FGA 2-9 5-8 3-7 4-11 1-5 1-2 0-3	ad for 04:2 me Tota (Siege 3-Ptr FG-FGA 0-0 0-2 0-1 0-0 0-1 0-0 10-23 -29 3-Ptr FG-FGA 0-4 2-3 1-2 10-3	FT-FTA 0-1 0-0 2-2 0-0 2-2 0-0 2-2 0-0 2-2 0-0 2-2 0-0 2-2 0-0 2-2 0-0 2-2 0-0 4-5 2% Garn 0-0 4-5 0-0 1-1 5-6 0-2 0-0 0-0	Rebour Off Def 3 5 1 3 0 3 0 1 0 2 0 0 0 4 1 1 0 1 5 21 ne: 31-6 ne: 10-2 ne: 4-5 Rebour Off Def 1 7 1 4 2 3 1 0 0 2 0 0 0 4 1 1 0 1 0 1 0 1 0 2 0 0 0 4 1 1 0 1 0 1 0 1 0 1 0 1 0 1 0 1	nds Tot I 4 3 1 2 0 4 2 1 1 2 2 1 1 5 8 0 0 4 5 8 0 0 4 5 8 0 0 4 5 8 0 0 4 2 2 1 1 1 5 8 8 0 0 4 5 8 8 0 0 4 5 8 8 0 0 4 5 8 8 0 0 4 5 8 8 0 0 4 5 8 8 0 0 4 5 8 8 0 0 4 5 8 8 0 0 4 5 8 8 0 0 4 5 8 8 0 0 1 1 1 1 5 8 8 0 0 1 1 1 1 5 8 8 0 0 1 1 1 1 5 8 8 0 0 1 1 1 1 5 8 8 0 0 1 1 1 1 1 1 1 1 1 1 1 1 1	Lead of s 3 4 2 2 3 4 2 1 4 2 1 4 2 1 1 2 1 2 1 2 1 2 1 2 1 3 1 1 2 1 2 1 2 1 1 1	b A b A b A c 1 c 2 c 1 c 2 c 1	TO 1 0 1 2 0 1 1 0 0 1 1 0 0 0 5 5 1 1 1 1 1 1 0 5 1 1 0 0 0 0	Blk 0 0 0 0 0 0 0 0 0 0 0 1 0 0 1 0 0 0 1 0	1 32 0 26 1 31 4 35 1 34 0 7 1 16 0 11 0 8 200 Deadball Rebounds 0 Stl Min 0 37 0 21 2 26 1 33 0 27 0 5 0
Virginia ast FG - UNCG 2nd-00:11, VA 2i argest lead - UNCG by 2 1st-19: INCG led for 01:38. VA led for 33 Difficial Basketball Box/ /irginia vs VCU 11/17/17 4 p.m. at Ri Virginia 76 • 3-0 *** Player 21 Isaiah Wilkins 33 Jack Salt 00 Devon Hall 05 Kyle Guy 11 Ty Jerome 12 De'Andre Hunter 23 Nigel Johnson 25 Mamadi Diakite 30 Jay Huff Team Totals FG % 1st Half: 15-32 46.5 Sift Shathift 10 Jay Huff Team Totals FG % 1st Half: 15-32 46.5 91 St Half: 2-3 66.7 VCU 67 • 2-1 *** *** Player 04 TILLMAN, Justin 12 LANE, Khris 05 JENKINS, De'Riante 07 WULLAMS, Jonathar 10 COWFIELD, Malike' 12 KANKS, Mike'I 12 KANKS, Mike'I 13 CROWFISELD, Sean	nd-02:16 48, VA b 3:54. Gar c Scorr f f f g g g g g g g g g g g g g g g g g	y 19 2nd-1 me was tie e Gar nd, Va. Total FG-FGA 4-5 2-5 3-10 0-1 3-7 2-2 1-1 31-61 1 half: 16 1 half: 2 7 otal FG-FGA 2-9 5-8 3-7 4-11 1-5 1-5 1-2 3-10 3-7 4-11 1-5 1-5 1-2 3-10	ed for 04:2 me Tota (Siege 3-Ptr FG-FGA 0-0 2-6 5-9 3-6 0-1 0-0 2-6 5-9 3-6 0-1 0-0 10-23 -29 55.2 -11 36.4 -2 10-2 3Ptr FG-FGA 0-0 0-0 10-23 32 10-2 10-2 32 10-2 10-2 34 10-2 34 10-2 32 10-2 34 10-2 34 10-2 34 10-2 34 10-2 34 10-2 34 10-2 34 10-2 34 10-2 34 10-2 34 10-2 34 10-2 34 10-2 34 10-2 34 10-2 10	FT-FTA 0-1 0-0 2-2 0-0 2-2 0-0 2-2 0-0 2-2 0-0 2-2 0-0 2-2 0-0 2-2 0-0 2-2 0-0 2-2 0-0 0-0 100 6-0 0-0 1-1 5-6 0-2 0-0 0-1 1-1 5-6 0-2 0-0 0-0	Rebour Off Def 3 5 1 3 0 3 0 1 0 2 0 0 0 4 1 1 0 1 0 1 0 1 0 1 0 1 0 1 0 1	nds <u>Tot i</u> 4 3 1 2 0 4 2 2 1 1 2 2 1 1 5 5 5 5 5 1 3 0 2 5 5 5 5 5 5 5 5 5 5 5 5 5	PF TF 2 2 3 4 2 2 3 12 1 1 3 4 0 2 15 76 3% 4 1 3 4 1 3 12 4 1 3 12 4 1 3 12 1 3 0 1	A A A A A A A B B 2 B 3 B 3 B 1 B 2 C 1 B 2 C 0 B 0 B 0 C 0 C 0 C 0 C 0 C 0 C 0 C 0	TO 1 0 1 2 0 0 1 1 0 0 1 2 0 0 1 1 0 0 0 0	Blk 0 0 0 0 0 0 0 0 0 0 1 0 0 0 0 0 0 0 0	1 32 0 26 1 31 4 35 1 34 0 7 1 16 0 11 0 8 8 200 Deadball Rebounds 0 5ttl Min 0 37 0 21 2 26 1 337 0 27 0 5 0 9 1 28
/irginia ast FG - UNCG 2nd-00:11, VA 2i argest lead - UNCG by 2 1st-19: NCG led for 01:38. VA led for 33 Difficial Basketball Box /irginia vs VCU 1.1/17/17 4 p.m. at Ri Virginia 76 • 3-0 ** Player 21 21 23 24 25 26 27 28 29 29 20 20 21 20 21 21 21 21 21 21 21 21 21 21 21 21 21 21 21 21 21 22 21 21 22 21 21 21 21 21	nd-02:16 48, VA b 3:54. Gar c Scorr f f f g g g g g g g g g g g g g g g g g	y 19 2nd-1 me was tie e Gar nd, Va. Total FG-FGA 4-5 2-5 3-10 11-20 5-10 0-1 3-7 2-2 1-1 31-61 1 half: 16 1 half: 16 1 half: 2 Total FG-FGA 2-9 5-8 3-7 4-11 1-5 2-5 3-7 4-11 1-2 0-3 8-10 2-2	ad for 04:2 me Tota (Siege 3-Ptr FG-FGA 0-0 2-6 5-9 3-6 0-1 0-0 2-6 9 3-6 0-1 0-0 10-23 -29 55.2 11 36.4 -2 100 3-Ptr FG-FGA 0-4 2-3 1-2 1-2 1-2 0-3 3-0	FT-FTA 0-1 0-0 0-2 0-0 2-2 0-0 2-2 0-0 2-2 0-0 2-2 0-0 2-2 0-0 4-5 2% Gara 9% Gara 0-0 1-1 5-6 0-2 0-0 0-0 0-0 0-0	Rebour Off Def 3 5 1 3 0 3 0 1 0 2 0 0 0 4 1 1 0 1 5 21 ne: 31-65 Rebour Off Def 1 7 1 4 2 3 1 0 0 2 1 7 1 4 2 3 0 0 2 1 0 0 2 1 0 0 2 1 0 0 2 2 1 7 1 7 1 4 2 3 1 0 2 2 1 7 1 7 1 7 1 7 1 7 1 7 1 7 1 7	nds Tot I 4 4 1 2 0 4 2 1 1 2 0 4 2 1 1 5 8 0 0 4 3 3 4 3 5 5 1 3 0 0 4 5 5 1 1 2 2 0 4 5 8 0 0 4 5 8 0 0 4 5 8 0 0 4 5 8 0 0 4 5 8 0 0 4 5 8 0 0 4 5 8 0 0 4 5 8 0 0 4 5 8 0 0 4 5 8 0 0 4 5 8 0 0 4 5 8 0 0 4 5 8 0 0 4 5 8 0 0 0 4 5 8 0 0 1 1 1 5 8 0 0 1 1 5 8 0 0 1 1 5 8 0 0 1 1 5 8 0 0 1 1 5 8 0 0 1 1 5 8 0 0 1 1 5 8 0 0 1 1 5 8 0 0 1 5 8 5 5 1 3 2 5 5 2 2 2 2 2 2 2 2 2 2 2 2 2	PF TF 2 2 2 3 4 2 2 1 2 3 4 2 15 76 76 9% 1 4 2 1.4 4 2 1.4 1 3 1.2 1.4 1 1.4 2 1 1.4 1.4 1 1.3 1.1 1 1.3 1.1 1 1.3 1.1 1 1.3 1.4 1 1.3 1.4 1 1.3 1.4	b A b A b A b A c 1 c 1 c 1 c 1 c 2 c 1 c 2 c 0 c 1 c 1 c 1 c 1 c 1 c 1 c 1 c 1 c 1 c 1 c 1 c 1 c 1 c 0 c 0	TO 1 1 0 1 2 0 0 1 0 0 0 0 0 5 5 1 1 1 0 0 0 5 5	Blk 0 0 0 0 0 0 0 0 0 0 0 0 1 0 0 0 0 0 0	1 32 0 26 1 31 4 35 1 34 0 7 1 16 0 7 8 200 Beadball Rebounds 0 Stl Min 0 37 0 21 2 26 1 33 0 27 0 27 0 27 0 9 1 28 0 11
/irginia ast FG - UNCG 2nd-00:11, VA 2i argest lead - UNCG by 2 1st-19: NCG led for 01:38. VA led for 33 Difficial Basketball Box /irginia vs VCU 1.1/17/17 4 p.m. at Ri Virginia 76 • 3-0 ** Player 21. Isaiah Wilkins 33. Jack Salt 00 Devon Hall 25. Kyle Guy 11. Ty Jerome 12. De'Andre Hunter 23. Nigel Johnson 25. Mamadi Diakite 30. Jay Huff Team Totals FG % 1st Half: 15-32 FG % 1st Half: 2-3 66.7 VCU 67 • 2-1 ** ** Player 0.1 0.1 11. LANE, Khris 12. CCOWFIELD, Malik 13. SIMS, Mike'l 14. SANTOS-SILVA, Mark 15. MOBLEY, Sean 11. VANN, Issac 14. SANTOS-SILVA, Mark	nd-02:16 48, VA b 3:54. Gar c Scorr f f f g g g g g g g g g g g g g g g g g	y 19 2nd-1 me was tie e Gar nd, Va. Total FG-FGA 4-5 2-5 3-10 0-1 3-7 2-2 1-1 31-61 1 half: 16 1 half: 2 7 otal FG-FGA 2-9 5-8 3-7 4-11 1-5 1-5 1-2 3-10 3-7 4-11 1-5 1-5 1-2 3-10	ed for 04:2 me Tota (Siege 3-Ptr FG-FGA 0-0 2-6 5-9 3-6 0-1 0-0 2-6 5-9 3-6 0-1 0-0 10-23 -29 55.2 -11 36.4 -2 10-2 3Ptr FG-FGA 0-0 0-0 10-23 32 10-2 10-2 32 10-2 10-2 34 10-2 34 10-2 32 10-2 34 10-2 34 10-2 34 10-2 34 10-2 34 10-2 34 10-2 34 10-2 34 10-2 34 10-2 34 10-2 34 10-2 34 10-2 34 10-2 34 10-2 10	FT-FTA 0-1 0-0 2-2 0-0 2-2 0-0 2-2 0-0 2-2 0-0 2-2 0-0 2-2 0-0 2-2 0-0 2-2 0-0 2-2 0-0 0-0 100 6-0 0-0 1-1 5-6 0-2 0-0 0-1 1-1 5-6 0-2 0-0 0-0	Rebour Off Def 3 5 1 3 0 3 0 1 0 2 0 0 0 4 1 1 1 0 1 5 21 ne: 31-6 ne: 10-2 ne: 4-5 Rebour Off Def 1 7 1 4 2 3 1 0 0 2 2 3 0 2 0 1 0 2 0 3 0 2 0 4 1 1 0 1 0 1 0 1 0 1 0 1 0 1 0 1	nds Tot I 8 4 3 1 2 0 4 2 1 1 2 6 1 1 5 80.0 0 4 3 4 3 4 3 80.0 0 4 5 5 1 3 0 0 4 2 1 1 2 0 4 4 2 2 1 1 2 0 4 4 3 4 3 5 8 0 0 4 4 5 8 0 0 4 4 5 8 0 0 4 4 5 8 0 0 4 4 5 8 0 0 4 4 5 8 0 0 4 4 5 8 0 0 4 4 5 8 0 0 4 4 5 8 0 0 4 5 8 0 0 1 1 1 1 5 8 0 0 1 1 1 5 8 0 0 1 1 1 5 8 0 0 1 1 1 5 8 0 0 1 1 1 5 8 0 0 1 1 1 5 8 0 0 1 1 5 8 0 0 1 1 1 5 8 0 0 1 1 1 5 8 0 0 1 1 1 5 8 0 0 2 1 1 3 1 3 1 3 2 5 1 1 3 1 3 1 3 1 5 8 0 0 2 1 1 1 1 3 1 1 3 1 1 3 1 1 3 1 1 3 1 1 3 1 1 3 1 1 1 1 1 1 1 1 1 1 1 1 1	PF TF 2 2 3 4 2 2 3 12 1 1 3 4 0 2 15 76 3% 4 1 3 4 1 3 12 4 1 3 12 4 1 3 12 1 3 0 1	b A b A b A b A c 1 c 1 c 1 c 1 c 2 c 1 c 2 c 0 c 1 c 1 c 1 c 1 c 1 c 1 c 1 c 1 c 1 c 1 c 1 c 1 c 1 c 1 c 0 c 0	TO 1 0 1 2 0 0 1 1 0 0 1 2 0 0 1 1 0 0 0 0	Blk 0 0 0 0 0 0 0 0 0 0 1 0 0 0 0 0 0 0 0	1 32 0 26 1 31 4 35 1 34 0 7 1 16 0 11 0 8 8 200 Deadball Rebounds 0 5ttl Min 0 37 0 21 2 26 1 337 0 27 0 5 0 9 1 28
/irginia ast FG - UNCG 2nd-00:11, VA 2i argest lead - UNCG by 2 1st-19: NKCG led for 01:38. VA led for 33 Official Basketball Box//irginia vs VCU 11/17/17 4 p.m. at Ri Virginia 76 • 3-0 *** Player 21 Isaiah Wilkins 33 Jack Salt 100 Devon Hall 105 Kyle Guy 11 Ty Jerome 12 De/Andre Hunter 23 Nigel Johnson 25 Mamadi Diakite 103 Jack Salt 105 Kyle Guy 11 Ty Jerome 12 De/Andre Hunter 23 Nigel Johnson 25 Mamadi Diakite 103 Jay Huff Team Totals FG % 1st Half: 15-32 46.5 FG % 1st Half: 2-3 66.7 VCU 67 • 2-1 *** Player 104 TILLMAN, Justin 121 LANE, Khris 121 ENKINS, De'Riante 132 CROWFIELD, Malik 143 SANTOS-SILVA, Mar 15 MOBLEY, Sean 14 VAN, Issac 14 XAN, Issac 14 SANTOS-SILVA, Mar 15 MAYE, Tyler	nd-02:16 48, VA b 3:54. Gar c Scorr f f f g g g g g g g g g g g g g g g g g	y 19 2nd-1 me was tie e Gar nd, Va. Total FG-FGA 4-5 2-5 3-10 0-1 3-7 2-2 1-1 31-61 thalf: 16 thalf: 16 thalf: 2-9 5-8 3-7 4-11 1-5 1-2 5-8 3-7 4-11 1-5 1-2 0-0	ad for 04:2 me Tota (Siege 3-Ptr FG-FGA 0-0 2-6 0-1 0-2 0-1 0-1 0-1 0-1 0-1 0-1 0-1 0-1 0-1 0-1 0-1 0-1 0-1 0-1 0-2 3-Ptr FG-FGA 0-4 2-3 1-2 1-2 1-2 1-2 1-2 1-2 1-2 1-2 1-2 1-2 1-2 1-2 1-2 1-2 1-2 1-2 1-2 1-2 0-3 3-4 0-0	FT-FTA 0-1 0-0 2-2 0-0 2-2 0-0 2-2 0-0 2-2 0-0 2-2 0-0 2-2 0-0 2-2 0-0 2-2 0-0 4-5 2% Gan 5.0 0-0 1-1 5-6 0-2 0-0 1-1 5-6 0-2 0-0 0-0 0-0 0-0 0-0	Rebour Off Def 3 5 1 3 0 1 0 2 0 0 0 4 1 1 0 1 0 1 0 1 0 1 0 1 0 1 0 1	nds Tot F 4 3 1 2 0 4 2 1 1 2 0 4 2 1 1 5 8 8 0 0 4 3 3 4 3 5 5 5 1 1 2 1 1 5 8 8 1 1 2 1 1 2 1 1 5 8 8 1 1 2 1 1 1 5 8 8 1 1 1 2 1 1 1 5 8 8 1 1 1 1 5 8 8 1 1 1 1 1 1 5 8 8 1 1 1 1 1 5 8 8 1 1 1 5 8 1 1 1 5 8 1 1 1 5 8 1 1 1 5 8 1 1 1 5 8 1 1 1 5 5 5 5 1 1 1 5 5 5 5 5 1 1 1 1 5 5 5 5 5 1 1 1 1 5 5 5 5 1 1 1 2 1 1 1 5 5 5 5 1 1 3 3 5 5 5 1 1 3 4 5 5 5 1 1 1 3 4 5 5 5 1 1 1 3 4 5 5 5 1 1 1 2 2 1 1 1 1 1 1 1 1 1 1 1 1 1	PF TF 2 2 3 4 2 2 3 1 1 1 3 4 0 2 15 76 3% 4 1 3 2 2 15 76 3% 4 1 3 2 2 1 4 1 3 1 2 1 3 1 2 1 3 1 2 1 3 2 1 3 12 1 3 0 1 2 1 3 2 2 1 3 2 2 2 3 2 4 0 0	b A 3 2 4 0 3 3 7 2 1 3 8 7 2 1 5 16 5 16 4 1 2 1 4 8 0 0 4 0 0 0	TO 1 0 1 2 0 0 0 0 0 0 0 0 0 0 0 0 0 0 0 0	Blk 0 0 0 0 0 0 0 0 0 0 0 1 1 0 0 0 0 1 0 0 0 0 1 0	1 32 0 26 1 31 4 35 1 34 0 7 1 16 0 11 0 8 8 200 Deadball Rebounds 0 37 0 21 2 26 0 37 0 21 2 23 0 27 0 5 9 1 28 0 11 0 2 2
Virginia ast FG - UNCG 2nd-00:11, VA 2i argest lead - UNCG by 2 1st-19: INCG led for 01:38. VA led for 33 Difficial Basketball Box//irginia vs VCU L11/17/17 4 p.m. at Ri Virginia 76 • 3-0 ## Player 21 21 23 32 Ack Salt 00 00 21 21 22 23 33 34ck Salt 00 00 21 23 24 25 26 27 28 30 29 20 21 22 23 24 25 21 23 24 25 20 20 21 24 25 <td>10-02:161 48, VA b 3:54. Gan c Scorr ichmo f f g g g g g g g g g g g g g g g g g g</td> <td>y 19 2nd-1 me was tie e Gar nd, Va. Total FG-FGA 4-5 2-5 3-10 11-20 5-10 0-1 3-7 2-2 1-1 31-61 5 half: 14 5 half: 2 Total FG-FGA 2-9 5-8 3-7 4-11 1-5 2-5 3-7 4-11 1-5 2-5 3-7 4-11 1-5 2-5 3-7 4-11 1-5 2-5 3-7 4-11 1-5 2-5 3-7 4-11 1-5 2-5 3-7 4-11 1-5 2-5 3-7 4-11 1-2 0-3 8-10 2-2 2-5 3-7 4-11 1-5 2-5 3-7 10 1-2 2-5 3-7 10 1-2 2-5 3-7 10 1-2 2-5 3-7 10 1-2 2-5 3-7 2-2 1-1 31-61 1-2 10 1-2 1-2 1-2 1-2 1-2 1-2 1-2 1-2 1-2 1-2</td> <td>ad for 04:2 me Tota (Siege 3-Ptr FG-FGA 0-0 0-20 5-9 3-6 0-1 0-0 10-13 0-11 36-42-2 10-3 3-Ptr FG-FGA 0-4 2-3 1-2 1-2 1-2 0-3 3-4 0-0 9-25</td> <td>FT-FTA 0-1 0-0 2-2 0-0 2-2 0-0 2-2 0-0 2-2 0-0 2-2 0-0 2-2 0-0 4-5 9% Gara 0-0 1-1 5-6 0-0 0-1 5-6 0-0 0-0 0-0<td>Rebour Off Def 3 5 1 3 0 3 0 1 0 2 0 0 0 4 1 1 0 1 5 21 ne: 31-6 ne: 10-2 ne: 4-5 Rebour Off Def 1 7 1 4 2 3 1 0 0 2 0 1 0 1 0 1 0 1 0 2 0 0 0 4 1 1 0 1 5 21 ne: 10-2 2 2 0 0 0 4 1 1 0 1 0 1 0 1 0 1 0 1 0 1 0 1</td><td>Image Image <th< td=""><td>Lead of PF TF 2 2 3 4 2 1 3 4 0 2 15 76 3%% 4 2 14 2 14 2 14 1 14 2 14 1 15 76 14 1 14 1 15 1 10 1 14 1 14 1 14 1 14 1 14 1 14 1 14 1 14 1 15 13 16 13 16</td><td>b A 3 2 4 0 3 3 7 2 1 3 8 7 2 1 5 16 5 16 4 1 2 1 4 8 0 0 4 0 0 0</td><td>TO 1 1 0 1 2 0 0 1 0 0 0 0 0 5 5 1 1 1 0 0 0 5 5</td><td>Blk 0 0 0 0 0 0 0 0 0 0 0 0 1 0 0 0 0 0 0</td><td>1 32 0 26 1 31 4 35 1 34 0 7 1 16 0 7 1 16 0 8 200 Deadball Rebounds 0 37 0 37 0 37 0 37 0 37 0 21 2 26 0 5 0 9 1 28 0 0 1 1 33 0 27 0 5 0 9 1 28 0 0 1 2 4 199 Deadball</td></th<></td></td>	10-02:161 48, VA b 3:54. Gan c Scorr ichmo f f g g g g g g g g g g g g g g g g g g	y 19 2nd-1 me was tie e Gar nd, Va. Total FG-FGA 4-5 2-5 3-10 11-20 5-10 0-1 3-7 2-2 1-1 31-61 5 half: 14 5 half: 2 Total FG-FGA 2-9 5-8 3-7 4-11 1-5 2-5 3-7 4-11 1-5 2-5 3-7 4-11 1-5 2-5 3-7 4-11 1-5 2-5 3-7 4-11 1-5 2-5 3-7 4-11 1-5 2-5 3-7 4-11 1-5 2-5 3-7 4-11 1-2 0-3 8-10 2-2 2-5 3-7 4-11 1-5 2-5 3-7 10 1-2 2-5 3-7 10 1-2 2-5 3-7 10 1-2 2-5 3-7 10 1-2 2-5 3-7 2-2 1-1 31-61 1-2 10 1-2 1-2 1-2 1-2 1-2 1-2 1-2 1-2 1-2 1-2	ad for 04:2 me Tota (Siege 3-Ptr FG-FGA 0-0 0-20 5-9 3-6 0-1 0-0 10-13 0-11 36-42-2 10-3 3-Ptr FG-FGA 0-4 2-3 1-2 1-2 1-2 0-3 3-4 0-0 9-25	FT-FTA 0-1 0-0 2-2 0-0 2-2 0-0 2-2 0-0 2-2 0-0 2-2 0-0 2-2 0-0 4-5 9% Gara 0-0 1-1 5-6 0-0 0-1 5-6 0-0 0-0 0-0 <td>Rebour Off Def 3 5 1 3 0 3 0 1 0 2 0 0 0 4 1 1 0 1 5 21 ne: 31-6 ne: 10-2 ne: 4-5 Rebour Off Def 1 7 1 4 2 3 1 0 0 2 0 1 0 1 0 1 0 1 0 2 0 0 0 4 1 1 0 1 5 21 ne: 10-2 2 2 0 0 0 4 1 1 0 1 0 1 0 1 0 1 0 1 0 1 0 1</td> <td>Image Image <th< td=""><td>Lead of PF TF 2 2 3 4 2 1 3 4 0 2 15 76 3%% 4 2 14 2 14 2 14 1 14 2 14 1 15 76 14 1 14 1 15 1 10 1 14 1 14 1 14 1 14 1 14 1 14 1 14 1 14 1 15 13 16 13 16</td><td>b A 3 2 4 0 3 3 7 2 1 3 8 7 2 1 5 16 5 16 4 1 2 1 4 8 0 0 4 0 0 0</td><td>TO 1 1 0 1 2 0 0 1 0 0 0 0 0 5 5 1 1 1 0 0 0 5 5</td><td>Blk 0 0 0 0 0 0 0 0 0 0 0 0 1 0 0 0 0 0 0</td><td>1 32 0 26 1 31 4 35 1 34 0 7 1 16 0 7 1 16 0 8 200 Deadball Rebounds 0 37 0 37 0 37 0 37 0 37 0 21 2 26 0 5 0 9 1 28 0 0 1 1 33 0 27 0 5 0 9 1 28 0 0 1 2 4 199 Deadball</td></th<></td>	Rebour Off Def 3 5 1 3 0 3 0 1 0 2 0 0 0 4 1 1 0 1 5 21 ne: 31-6 ne: 10-2 ne: 4-5 Rebour Off Def 1 7 1 4 2 3 1 0 0 2 0 1 0 1 0 1 0 1 0 2 0 0 0 4 1 1 0 1 5 21 ne: 10-2 2 2 0 0 0 4 1 1 0 1 0 1 0 1 0 1 0 1 0 1 0 1	Image Image <th< td=""><td>Lead of PF TF 2 2 3 4 2 1 3 4 0 2 15 76 3%% 4 2 14 2 14 2 14 1 14 2 14 1 15 76 14 1 14 1 15 1 10 1 14 1 14 1 14 1 14 1 14 1 14 1 14 1 14 1 15 13 16 13 16</td><td>b A 3 2 4 0 3 3 7 2 1 3 8 7 2 1 5 16 5 16 4 1 2 1 4 8 0 0 4 0 0 0</td><td>TO 1 1 0 1 2 0 0 1 0 0 0 0 0 5 5 1 1 1 0 0 0 5 5</td><td>Blk 0 0 0 0 0 0 0 0 0 0 0 0 1 0 0 0 0 0 0</td><td>1 32 0 26 1 31 4 35 1 34 0 7 1 16 0 7 1 16 0 8 200 Deadball Rebounds 0 37 0 37 0 37 0 37 0 37 0 21 2 26 0 5 0 9 1 28 0 0 1 1 33 0 27 0 5 0 9 1 28 0 0 1 2 4 199 Deadball</td></th<>	Lead of PF TF 2 2 3 4 2 1 3 4 0 2 15 76 3%% 4 2 14 2 14 2 14 1 14 2 14 1 15 76 14 1 14 1 15 1 10 1 14 1 14 1 14 1 14 1 14 1 14 1 14 1 14 1 15 13 16 13 16	b A 3 2 4 0 3 3 7 2 1 3 8 7 2 1 5 16 5 16 4 1 2 1 4 8 0 0 4 0 0 0	TO 1 1 0 1 2 0 0 1 0 0 0 0 0 5 5 1 1 1 0 0 0 5 5	Blk 0 0 0 0 0 0 0 0 0 0 0 0 1 0 0 0 0 0 0	1 32 0 26 1 31 4 35 1 34 0 7 1 16 0 7 1 16 0 8 200 Deadball Rebounds 0 37 0 37 0 37 0 37 0 37 0 21 2 26 0 5 0 9 1 28 0 0 1 1 33 0 27 0 5 0 9 1 28 0 0 1 2 4 199 Deadball
Virginia ast FG - UNCG 2nd-00:11, VA 2; argest lead - UNCG by 2 1st-19; INCG led for 01:38. VA led for 33 Difficial Basketball Boo Virginia vs VCU L1/17/17 4 p.m. at Ri Virginia As VA led for 33 Jack Salt 0 21 Isaiah Wilkins 33 Jack Salt 00 00 21 Jaack Salt 00 01 21 Salack Salt 00 11 17 Jack Salt 01 02 Vandre Hunter 23 13 14 7 15 15 16 16 17 18 18 13 13 14 17 15 16 <td< td=""><td>1402:1616 448, VA b 3:554. Gar c Scorr ichmo f f f g g g g g g g g g g g g g g g g g</td><td>r 19 2nd-1 me was tie e Gar nd, Va. Total FG-FGA 4-5 2-5 3-10 11-20 5-10 0-1 3-7 2-2 1-1 31-61 5-10 1-120 5-10 0-1 3-7 2-2 1-1 31-61 5-16 1-16 5-8 5-8 3-7 2-2 1-1 31-61 5-8 5-8 3-7 2-2 1-1 5-8 5-8 3-7 2-2 1-1 5-8 5-8 3-7 2-2 1-1 5-10 5-10 0-1 5-10 0-1 5-10 0-1 1-20 5-7 5-8 5-8 3-7 0-0 2-2 5-8 3-7 10 1-120 5-8 3-7 2-2 1-1 5-10 1-120 5-10 0-1 1-120 5-7 5-8 3-7 2-2 1-1 5-10 1-120 5-7 5-8 3-7 2-2 1-1 5-8 5-8 3-7 2-2 1-1 5-8 5-8 3-7 2-2 1-1 5-8 5-8 5-8 5-8 5-8 5-8 5-8 5-8 5-8 5-8</td><td>ad for 04:2 me Tota (Siege 3-Ptr FG-FGA 0-0 2-6 0-1 0-2 0-1 0-0 10-23 -29 55: 11 36: 0-1 0-0 10-23 -29 55: 11 3-Ptr FG-FGA 0-2 0-3 10-23 -21 100 3-Ptr FG-FGA 0-3 1-2 10-3 3-4 0-0 9-25 -29 11 5-29 -11 -29 12 -11 -29 -29 -29 -29 -29 -20 -</td><td>FT-FTA 0-1 0-0 2-2 0-0 2-2 0-0 2-2 0-0 2-2 0-0 2-2 0-0 2-2 0-0 4-5 2% Garr 1% 0-0 0-0 1% 0-0</td><td>Rebour Off Def 3 5 1 3 0 3 0 1 0 2 0 0 4 1 1 0 1 5 21 ne: 31-6 ne: 10-2 ne: 4-5 Rebour Off Def 1 7 1 4 2 3 1 0 0 2 1 0 0 0 2 1 3 1 0 2 ne: 3-25 ne: 9-25 ne: 9-25</td><td>Image Image <th< td=""><td>Lead of s 3 4 15 76 9% 11 2 12 13 14 1 2 11 2 12 13 13 67 5% 9%</td><td>b A 3 2 4 0 3 3 7 2 1 3 8 7 2 1 5 16 5 16 4 1 2 1 4 8 0 0 4 0 0 0</td><td>TO 1 0 1 2 0 0 0 0 0 0 0 0 0 0 0 0 0 0 0 0</td><td>Blk 0 0 0 0 0 0 0 0 0 0 0 1 1 0 0 0 0 1 0 0 0 0 1 0</td><td>1 32 0 26 1 31 4 35 1 34 0 7 1 16 0 11 0 8 8 200 Deadball Reboonds 0 5tl Min 0 37 0 21 2 26 0 1 33 0 27 0 5 0 5 0 1 2 8 0 27 0 5 0 1 2 8 0 27 0 5 0 1 2 8 0 27 0 5 0 21 2 8 0 27 0 21 1 28 0 27 0 2 1 28 0 27 0 2 1 28 0 27 0 27 0 2 1 28 0 27 0 27 0 21 1 28 0 27 0 27 0 27 0 27 0 27 0 27 0 27 0 27</td></th<></td></td<>	1402:1616 448, VA b 3:554. Gar c Scorr ichmo f f f g g g g g g g g g g g g g g g g g	r 19 2nd-1 me was tie e Gar nd, Va. Total FG-FGA 4-5 2-5 3-10 11-20 5-10 0-1 3-7 2-2 1-1 31-61 5-10 1-120 5-10 0-1 3-7 2-2 1-1 31-61 5-16 1-16 5-8 5-8 3-7 2-2 1-1 31-61 5-8 5-8 3-7 2-2 1-1 5-8 5-8 3-7 2-2 1-1 5-8 5-8 3-7 2-2 1-1 5-10 5-10 0-1 5-10 0-1 5-10 0-1 1-20 5-7 5-8 5-8 3-7 0-0 2-2 5-8 3-7 10 1-120 5-8 3-7 2-2 1-1 5-10 1-120 5-10 0-1 1-120 5-7 5-8 3-7 2-2 1-1 5-10 1-120 5-7 5-8 3-7 2-2 1-1 5-8 5-8 3-7 2-2 1-1 5-8 5-8 3-7 2-2 1-1 5-8 5-8 5-8 5-8 5-8 5-8 5-8 5-8 5-8 5-8	ad for 04:2 me Tota (Siege 3-Ptr FG-FGA 0-0 2-6 0-1 0-2 0-1 0-0 10-23 -29 55: 11 36: 0-1 0-0 10-23 -29 55: 11 3-Ptr FG-FGA 0-2 0-3 10-23 -21 100 3-Ptr FG-FGA 0-3 1-2 10-3 3-4 0-0 9-25 -29 11 5-29 -11 -29 12 -11 -29 -29 -29 -29 -29 -20 -	FT-FTA 0-1 0-0 2-2 0-0 2-2 0-0 2-2 0-0 2-2 0-0 2-2 0-0 2-2 0-0 4-5 2% Garr 1% 0-0 0-0 1% 0-0	Rebour Off Def 3 5 1 3 0 3 0 1 0 2 0 0 4 1 1 0 1 5 21 ne: 31-6 ne: 10-2 ne: 4-5 Rebour Off Def 1 7 1 4 2 3 1 0 0 2 1 0 0 0 2 1 3 1 0 2 ne: 3-25 ne: 9-25 ne: 9-25	Image Image <th< td=""><td>Lead of s 3 4 15 76 9% 11 2 12 13 14 1 2 11 2 12 13 13 67 5% 9%</td><td>b A 3 2 4 0 3 3 7 2 1 3 8 7 2 1 5 16 5 16 4 1 2 1 4 8 0 0 4 0 0 0</td><td>TO 1 0 1 2 0 0 0 0 0 0 0 0 0 0 0 0 0 0 0 0</td><td>Blk 0 0 0 0 0 0 0 0 0 0 0 1 1 0 0 0 0 1 0 0 0 0 1 0</td><td>1 32 0 26 1 31 4 35 1 34 0 7 1 16 0 11 0 8 8 200 Deadball Reboonds 0 5tl Min 0 37 0 21 2 26 0 1 33 0 27 0 5 0 5 0 1 2 8 0 27 0 5 0 1 2 8 0 27 0 5 0 1 2 8 0 27 0 5 0 21 2 8 0 27 0 21 1 28 0 27 0 2 1 28 0 27 0 2 1 28 0 27 0 27 0 2 1 28 0 27 0 27 0 21 1 28 0 27 0 27 0 27 0 27 0 27 0 27 0 27 0 27</td></th<>	Lead of s 3 4 15 76 9% 11 2 12 13 14 1 2 11 2 12 13 13 67 5% 9%	b A 3 2 4 0 3 3 7 2 1 3 8 7 2 1 5 16 5 16 4 1 2 1 4 8 0 0 4 0 0 0	TO 1 0 1 2 0 0 0 0 0 0 0 0 0 0 0 0 0 0 0 0	Blk 0 0 0 0 0 0 0 0 0 0 0 1 1 0 0 0 0 1 0 0 0 0 1 0	1 32 0 26 1 31 4 35 1 34 0 7 1 16 0 11 0 8 8 200 Deadball Reboonds 0 5tl Min 0 37 0 21 2 26 0 1 33 0 27 0 5 0 5 0 1 2 8 0 27 0 5 0 1 2 8 0 27 0 5 0 1 2 8 0 27 0 5 0 21 2 8 0 27 0 21 1 28 0 27 0 2 1 28 0 27 0 2 1 28 0 27 0 27 0 2 1 28 0 27 0 27 0 21 1 28 0 27 0 27 0 27 0 27 0 27 0 27 0 27 0 27
Virginia ast FG - UNCG 2nd-00:11, VA 2i argest lead - UNCG by 2 1st-19: INCG led for 01:38. VA led for 33 Difficial Basketball Boo /irginia vs VCU 11/17/17 4 p.m. at Ri Virginia 76 • 3-0 *** Player 21 Isaiah Wilkins 33 Jack Salt 00 Devon Hall 05 Kyle Guy 11 Ty Jerome 12 De'Andre Hunter 23 Nigel Johnson 25 Mamadi Diakite 30 Jay Huff Team Totals FG % 1st Half: 15-32 46.5 76 % 1st Half: 2-3 66.7 VCU 67 • 2-1 *** Player 10 LANE, Khris 10 ENKINS, De'Riante 10 SUMN, Justin 12 LANE, Khris 11 Ty Jescan 12 COWFIELD, Malik 13 CROWFIELD, Malik 13 SCMS, Mike'I 15 MOBLEY, Sean 11 VANN, Issac 14 SANTOS-SILVA, Mar 25 MAYE, Tyler Team Totals FG % 1st Half: 13-28	44, VA b 448, VA b 43:54. Gan c Scorr ichmo f f f g g g g g g g g g g g g g g g g g	y 19 2nd-1 me was tie e Gar nd, Va. Total FG-FGA 4-5 2-5 3-10 11-20 5-10 0-1 3-7 2-2 1-1 31-61 1 half: 16 1 half: 2 Total FG-FGA 2-9 5-8 3-7 4-11 1-5 5-7 4-11 1-2 0-3 8-10 2-2 0-0 26-57 5 half: 13 1 half: 13 1 half: 13 1 half: 12 0-3 8-10 2-2 0-0	ad for 04:2 me Tota (Siege 3-Ptr FG-FGA 0-0 2-6 0-1 0-2 0-1 0-0 10-23 -29 55: 11 36: 0-1 0-0 10-23 -29 55: 11 3-Ptr FG-FGA 0-2 0-3 10-23 -21 100 3-Ptr FG-FGA 0-3 1-2 10-3 3-4 0-0 9-25 -29 11 5-29 -11 -29 12 -11 -29 -29 -29 -29 -29 -20 -	FT-FTA 0-1 0-0 2-2 0-0 2-2 0-0 2-2 0-0 2-2 0-0 2-2 0-0 2-2 0-0 4-5 2% Garr 1% 0-0 0-0 1% 0-0	Rebour Off Def 3 5 1 3 0 3 0 1 0 2 0 0 4 1 1 0 1 5 21 ne: 31-6 ne: 10-2 ne: 4-5 Rebour Off Def 1 7 1 4 2 3 1 0 0 2 1 0 0 0 2 1 3 1 0 2 ne: 3-25 ne: 9-25 ne: 9-25	nds Tot I 8 4 3 1 2 0 4 2 0 4 2 1 1 5 8 8 0 4 4 2 1 1 5 8 8 0 4 4 5 5 5 5 1 1 3 8 0 0 4 4 5 8 8 0 0 4 4 5 8 8 0 0 4 4 5 5 5 5 1 1 7 1 1 1 5 8 8 0 0 4 4 5 5 5 5 1 1 1 7 1 1 5 8 8 0 0 4 5 5 5 5 5 1 1 1 7 1 1 5 8 8 0 0 1 1 7 1 1 5 8 8 0 0 1 1 7 1 1 5 8 0 0 1 1 7 7 1 1 7 1 7 1 7 1 7 1 7 1 7 1 7 1 7 1 7 1 7 1 7 1 7 1 7 1 7 7 7 7 7 7 7 7 7 7 7 7 7	Lead of s 3 4 15 76 9% 11 2 12 13 14 1 2 11 2 12 13 13 67 5% 9%	b A 3 2 4 0 3 3 7 2 1 3 8 7 2 1 5 16 5 16 4 1 2 1 4 8 0 0 4 0 0 0	TO 1 0 1 2 0 0 0 0 0 0 0 0 0 0 0 0 0 0 0 0	Blk 0 0 0 0 0 0 0 0 0 0 0 1 1 0 0 0 0 1 0 0 0 0 1 0	1 32 0 26 1 31 4 35 1 34 0 7 1 16 0 11 0 8 8 200 Deadball Rebounds 0 37 0 21 2 26 1 33 0 27 0 5 0 5 0 1 2 8 0 27 0 5 0 5 0 1 2 8 0 27 0 5 0 5 0 5 0 5 0 5 0 5 0 5 0 5 0 5 0 5
Virginia ast FG - UNCG 2nd-00:11, VA 2i argest lead - UNCG by 2 1st-19; INCG led for 01:38. VA led for 33 Difficial Basketball Box /irginia vs VCU L1/17/17 4 p.m. at Ri Virginia 76 • 3-0 ** Player 21 21 23 32 Ack Salt 33 34 Ck Salt 35 36 Ck Salt 36 37 38 39 30 31 32 32 33 32 33 32 33 32 33 34 34 31 32 33 34 34 34 34 35 36 37 38 39 <	14-02:166 14-02:164 15:54-Gal 15:54-Gal 15:54-Gal 15:54-Gal 16:54-Gal	7 19 2nd-1 me was tie e Gar nd, Va. Total FG-FGA 4-5 2-5 3-10 0-1 3-7 2-2 1-1 31-61 1 half: 16 1 half: 2 7 0-1 3-7 2-2 1-1 31-61 1 half: 4 1 half: 2 9 5-8 3-7 4-11 1-5 1-5 1-5 1-5 1-5 1-5 1 half: 13 1 half: 13 1 half: 14 1 half: 14 1 half: 15 1-5 1 half: 3 7 1 half: 13 1 half: 14 1 half: 14 1 half: 15 1 half: 15 1 half: 14 1 half: 14 1 half: 15 1 half: 15 1 half: 15 1 half: 14 1 half: 14 1 half: 14 1 half: 15 1 half: 14 1 half: 16 1 half: 15 1 half: 13 1 half: 14 1 half: 14 1 half: 14 1 half: 15 1 half: 14 1 half: 14 1 half: 15 1 half: 14 1 half: 14 1 half: 15 1 half: 14 1 half: 14 1 half: 14 1 half: 14 1 half: 14 1 half: 14 1 half: 15 1 half: 15 1 half: 15 1 half: 15 1 half: 15 1 half: 14 1 half: 16 1 half: 16 ha	ad for 04:2 me Tot: (Siege 3-Ptr FG-FGA 0-0 2-6 5-7 3-6 0-1 0-0 2-6 5-7 3-6 0-1 0-0 10-23 -29 3-Ptr FG-FGA 0-4 2-3 1-2 1-3 3-Ptr FG-FGA 0-0 9-25 -29 -29 9-25 -29 -29 9-25 -29 -29 9-25 -29 -20 9-25 -29 -29 -27 9 -25 -29 -20 -30 -4 -7 -7 -7	FT-FTA 0-1 0-0 2-2 0-0 2-2 0-0 2-2 0-0 2-2 0-0 2-2 0-0 2-2 0-0 4-5 2% Garr 1% 0-0 0-0 1% 0-0	Rebour Off Def 3 5 1 3 0 1 0 2 0 0 0 4 1 1 0 1 0 1 0 1 0 1 0 1 0 1 0 1	Image Image <th< td=""><td>PF TH 2 2 3 4 2 2 3 4 0 2 15 76 76 74 1 4 2 14 2 14 1 4 2 14 1 14 1 14 1 14 1 14 1 14 1 14 1 14 1 14 1 14 1 14 1 14 1 14 1 14 1 15 13 167 13 167 13 167 13 167 13 167 13 167 14 167 157 167 <</td><td>b A 3 2 4 3 5 2 6 2 7 12</td><td>TO 1 0 0 1 2 0 0 0 1 0 0 0 0 5 1 1 1 0 0 0 0 1 2 1 2 1 0 0 0 0 1 2 1 0 0 0 1 2 0 0 0 1 1 0 0 0 1 1 0 0 0 1 1 0 0 0 1 1 0 0 0 1 1 0 0 0 1 1 0 0 1 1 0 0 0 1 1 0 0 0 1 1 0 0 0 1 1 0 0 0 1 1 0 0 0 1 1 0 0 0 1 1 0 0 0 1 1 0 0 0 1 1 0 0 0 0 1 1 0 0 0 0 1 1 0 0 0 0 0 1 0</td><td>Blk 0 0 0 0 0 0 0 0 0 0 0 0 1 0 0 0 1 0 0 0 0 1 0 0 0 0 1 0</td><td>1 32 0 26 1 31 4 35 1 34 0 7 1 16 0 11 0 8 8 200 Deadball Rebounds 0 37 0 21 2 26 1 33 0 27 0 5 1 28 0 27 0 5 9 1 28 0 11 0 2 4 199 Deadball Rebounds 3 3</td></th<>	PF TH 2 2 3 4 2 2 3 4 0 2 15 76 76 74 1 4 2 14 2 14 1 4 2 14 1 14 1 14 1 14 1 14 1 14 1 14 1 14 1 14 1 14 1 14 1 14 1 14 1 14 1 15 13 167 13 167 13 167 13 167 13 167 13 167 14 167 157 167 <	b A 3 2 4 3 5 2 6 2 7 12	TO 1 0 0 1 2 0 0 0 1 0 0 0 0 5 1 1 1 0 0 0 0 1 2 1 2 1 0 0 0 0 1 2 1 0 0 0 1 2 0 0 0 1 1 0 0 0 1 1 0 0 0 1 1 0 0 0 1 1 0 0 0 1 1 0 0 0 1 1 0 0 1 1 0 0 0 1 1 0 0 0 1 1 0 0 0 1 1 0 0 0 1 1 0 0 0 1 1 0 0 0 1 1 0 0 0 1 1 0 0 0 1 1 0 0 0 0 1 1 0 0 0 0 1 1 0 0 0 0 0 1 0	Blk 0 0 0 0 0 0 0 0 0 0 0 0 1 0 0 0 1 0 0 0 0 1 0 0 0 0 1 0	1 32 0 26 1 31 4 35 1 34 0 7 1 16 0 11 0 8 8 200 Deadball Rebounds 0 37 0 21 2 26 1 33 0 27 0 5 1 28 0 27 0 5 9 1 28 0 11 0 2 4 199 Deadball Rebounds 3 3
Virginia ast FG - UNCG 2nd-00:11, VA 2i argest lead - UNCG by 2 1st-19; INCG led for 01:38. VA led for 33 Difficial Basketball Box /irginia vs VCU L1/17/17 4 p.m. at Ri Virginia 76 • 3-0 ** ** Player 21 23 Jack Salt 30 32 Kyle Guy 11 12 24. Kyle Guy 11 33 Jack Salt 00 11 17 Jerome 12 24. Maradi Diakite 30 35 Kyle Guy 11 12 24. Andre Hunter 23 31 32 31 32 33 34 35 36 31 32 33 34 34 31 35 <td>nd-02:161 48, VA b 3:54. Gar s:54. Gar s:54. Gar s:54. Gar s:54. Gar s:54. Gar s:54. Gar s:54. Gar g g g g g g g g g g g g g g g g g g g</td> <td>$\begin{array}{c} & & & \\ & & & \\$</td> <td>ad for 04:2 me Tota (Siege 3-Ptr FG-FGA 0-0 2-6 0-1 0-2 0-1 0-0 10-23 -29 55.2 11 36.4 0-0 3-Ptr FG-FGA 0-4 2-3 1-2 1-3 3-Ptr FG-FGA 0-4 2-3 1-5 1-2 1-3 3-4 0-0 9-25 -29 -27 -7 -7 -7</td> <td>FT-FTA 0-1 0-0 2-2 0-0 2-2 0-0 2-2 0-0 2-2 0-0 2-2 0-0 4-5 2% Gara 0.0 4-5 0.0 4-5 0.0 4-5 0.0 0-0 0-1 5-6 0-2 0-0 0-0 0-0 0-0 0-0 0-0 0-0 0-0 0-0 0-0 0-0 0-0 0-0 0-0 0-0 0-0 0-0 0-0 0-0 0-0 0-0 0-0 0-0 0-0</td> <td>Rebour Off Def 3 5 1 3 0 3 0 1 0 2 0 0 4 1 1 0 1 5 21 ne: 31-6 ne: 10-2 ne: 4-5 Rebour Off Def 1 7 1 4 2 3 1 0 0 2 1 0 0 0 2 1 3 1 0 2 ne: 3-25 ne: 9-25 ne: 9-25</td> <td>nds Tot I 8 4 3 1 2 0 4 2 0 4 2 0 4 2 1 1 2 2 1 1 2 2 1 1 5 3 8 0 0 4 2 2 1 1 2 2 1 1 5 5 5 5 5 5 1 1 2 2 1 1 5 8 8 0 0 0 0 0 0 0 0 0 0 0 0 0</td> <td>PF TF 2 2 3 4 2 2 3 1 1 2 15 76 3% 4 1 1 2 1.4 1 1.4 1 1.4 1 1.4 1 1.4 1 1.4 1 1.4 1 1.4 1 1.4 1 1.4 1 1.4 1 1.4 1 1.4 1 1.4 1 1.4 1 1.4 1 1.4 1.5 76 1.5 76 1.5 76 1.5 76 1.5 76 1.5 76 1.5 76 1.5 76 1.5 7</td> <td>b A 3 2 4 3 5 2 6 2 0 16 2 0 5 16 6 2 7 12 0 0 0 0 0 0 0 0 0 0</td> <td>TO 1 0 1 0 1 2 0 0 1 0 0 0 0 0 0 0 0 0 0 0 0 0</td> <td>Blk 0 0 0 0 0 0 0 0 0 0 0 0 1 0 0 0 1 0 0 0 0 1 0 0 0 0 1 0</td> <td>1 32 0 26 1 31 4 35 1 34 0 7 1 16 0 11 0 8 8 200 Deadball Rebounds 0 37 0 37 0 21 2 16 1 33 0 37 0 21 2 13 2 12 1 33 0 27 0 9 1 28 0 0 2 4 199 Deadball Rebounds 3</td>	nd-02:161 48, VA b 3:54. Gar s:54. Gar s:54. Gar s:54. Gar s:54. Gar s:54. Gar s:54. Gar s:54. Gar g g g g g g g g g g g g g g g g g g g	$\begin{array}{c} & & & \\$	ad for 04:2 me Tota (Siege 3-Ptr FG-FGA 0-0 2-6 0-1 0-2 0-1 0-0 10-23 -29 55.2 11 36.4 0-0 3-Ptr FG-FGA 0-4 2-3 1-2 1-3 3-Ptr FG-FGA 0-4 2-3 1-5 1-2 1-3 3-4 0-0 9-25 -29 -27 -7 -7 -7	FT-FTA 0-1 0-0 2-2 0-0 2-2 0-0 2-2 0-0 2-2 0-0 2-2 0-0 4-5 2% Gara 0.0 4-5 0.0 4-5 0.0 4-5 0.0 0-0 0-1 5-6 0-2 0-0 0-0 0-0 0-0 0-0 0-0 0-0 0-0 0-0 0-0 0-0 0-0 0-0 0-0 0-0 0-0 0-0 0-0 0-0 0-0 0-0 0-0 0-0 0-0	Rebour Off Def 3 5 1 3 0 3 0 1 0 2 0 0 4 1 1 0 1 5 21 ne: 31-6 ne: 10-2 ne: 4-5 Rebour Off Def 1 7 1 4 2 3 1 0 0 2 1 0 0 0 2 1 3 1 0 2 ne: 3-25 ne: 9-25 ne: 9-25	nds Tot I 8 4 3 1 2 0 4 2 0 4 2 0 4 2 1 1 2 2 1 1 2 2 1 1 5 3 8 0 0 4 2 2 1 1 2 2 1 1 5 5 5 5 5 5 1 1 2 2 1 1 5 8 8 0 0 0 0 0 0 0 0 0 0 0 0 0	PF TF 2 2 3 4 2 2 3 1 1 2 15 76 3% 4 1 1 2 1.4 1 1.4 1 1.4 1 1.4 1 1.4 1 1.4 1 1.4 1 1.4 1 1.4 1 1.4 1 1.4 1 1.4 1 1.4 1 1.4 1 1.4 1 1.4 1 1.4 1.5 76 1.5 76 1.5 76 1.5 76 1.5 76 1.5 76 1.5 76 1.5 76 1.5 7	b A 3 2 4 3 5 2 6 2 0 16 2 0 5 16 6 2 7 12 0 0 0 0 0 0 0 0 0 0	TO 1 0 1 0 1 2 0 0 1 0 0 0 0 0 0 0 0 0 0 0 0 0	Blk 0 0 0 0 0 0 0 0 0 0 0 0 1 0 0 0 1 0 0 0 0 1 0 0 0 0 1 0	1 32 0 26 1 31 4 35 1 34 0 7 1 16 0 11 0 8 8 200 Deadball Rebounds 0 37 0 37 0 21 2 16 1 33 0 37 0 21 2 13 2 12 1 33 0 27 0 9 1 28 0 0 2 4 199 Deadball Rebounds 3

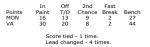


Official Basketball Box Score -- Game Totals -- Final Statistics Austin Peay vs Virginia 11/13/17 7 p.m. at Charlottesville, Va.

Austin Peay 49 • 0-2													
		Total	3-Ptr		1	ounds						1	
## Player 03 Chris Porter-Bunton		FG-FGA 0-2	FG-FGA 0-0	FT-FTA 0-0	Off D	Def To 2 3		TP 0	A 0	то 0	Blk 0	Stl 0	Min
 O3 Chris Porter-Bunton 21 Terry Taylor 	f	1-1	0-0	2-4	1	3 4		4	0	0	0	0	16 22
24 Averyl Ugba	f	3-9	1-1	3-5	1	2 3		10	2	3	0	1	26
01 Tre' Ivory 25 Zach Glotta	g	4-6 1-5	1-2 1-4	1-4 0-0	0	1 1		10 3	1 0	5 1	0 0	0	26 17
00 Acoydan Mccarthy	÷	0-1	0-0	0-0	0	0 0		0	1	0	0	0	14
04 Dayton Gumm 10 Ferran Bernacer		6-12 0-1	0-4	1-2 0-0	0	2 2		13 0	0	3	0	1 1	24 10
15 Ivan Cucak		0-0	0-0	0-0	0	0 0		0	1	3	0	0	10
22 Richard Henderson23 Steve Harris		3-4 0-3	0-0	1-2 2-2	2	1 3		7	0	3 1	0	0	17 18
23 Steve Harris Team		0-3	0-0	2-2	1	0 1		2	U	1	0	0	10
Totals		18-44	3-12	10-19	7	13 20	24	49	6	20	0	3	200
FG % 1st Half: 8-20 40. 3FG % 1st Half: 2-6 33.	3% 2nd		-6 16.7	7% Gar		-12 2	0.9% 5.0%						Deadball ebounds
FT % 1st Half: 4-7 57.	1% 2nd	i half: 6	-12 50.0)% Gar	ne: 10	0-19 5	2.6%						4,1
## Player		Total FG-FGA	3-Ptr FG-FGA	FT-FTA		ounds Def To	t PF	TP	А	то	Blk	Stl	Min
21 Isaiah Wilkins	f	2-3	0-0	0-0	2	68	3 2	4	2	2	0	1	18
33 Jack Salt 00 Devon Hall	с	1-1 6-9	0-0	0-0 6-6	1	1 2		2 19	0	3	0	0	14 25
05 Kyle Guy	g	5-9	1-2	3-3	0	1 1		14	2	0	0	2	20
11 Ty Jerome	g	2-3	1-1	0-0	0	0 0		5	1	1	0	0	15
02 Justice Bartley10 Trevon Gross Jr.		0-1	0-1	0-0 0-2	0	1 1		0	0 1	0	0	0	4
12 De'Andre Hunter		3-3	1-1	6-7	0	2 2		13	1	0	0	0	21
23 Nigel Johnson 24 Marco Anthony		3-7	1-3 0-1	3-4 0-0	0	0 0		10 2	1	1	0 0	2 0	17 19
25 Mamadi Diakite		2-3	0-0	1-2	2	1 3	3 2	5	0	2	0	0	15
30 Jay Huff		7-8	2-2 1-2	0-0 0-0	2	2 4		16 3	2 0	0	5 0	0	24 4
45 Austin Katstra Team		1-2	1-2	0-0	1	2 3		J	0	0	0	1	4
Totals		33-52	8-17	19-24		24 32	2 19	93	17	9	5	8	200
FG % 1st Half: 19-27 70.4 3FG % 1st Half: 3-7 42.9 FT % 1st Half: 10-12 83.3	9% 2nd		-25 56.0 -10 50.0 -12 75.0	0% Gar	ne: 33 ne: 8 ne: 19	-17 4	3.5% 7.1% 9.2%						Deadball ebounds 2
Officials: Les Jones (R), Dway Technical fouls: Austin Peay-N Attendance: 12995				trong									
Score by periods	1st		otal			Points	In Paint	Of t T/0		2nd hance	Fa Bre		Bench
Austin Peay Virginia	22 51		19 93			APSU VA	26 38	6		7 10	2	2	22 49
Last FG - APSU 2nd-00:52, VA 2n Largest lead - APSU None, VA by APSU led for 00:00. VA led for 39	44 2nd-0	0:29.	d for 00:56	5.				core ti ead ch					
Largest lead - APSU None, VA by	44 2nd-0 9:04. Gan)0:29. ne was tie			Totals	Final	L	ead ch			imes.	_	7
Largest lead - APSU None, VA by APSU led for 00:00. VA led for 39	• 44 2nd-(9:04. Gan Official	00:29. ne was tie Basketball Mo	Box Scor	e Game th vs Vi	rgini	а	L	ead ch			imes.	_	<u>.</u>
Largest lead - APSU None, VA by APSU led for 00:00. VA led for 39	• 44 2nd-(9:04. Gan Official	00:29. ne was tie Basketball Mo	Box Scor	e Game	rgini	а	L	ead ch			imes.	_	<u>.</u>
Largest lead - APSU None, VA by APSU led for 00:00. VA led for 39	• 44 2nd-(9:04. Gan Official	00:29. ne was tie Basketball Mo	Box Scor	e Game th vs Vi	rgini tesvi	а	L	ead ch			imes.	_	<u>.</u>
Largest lead - APSU None, VA by APSU led for 00:00. VA led for 30 Monmouth 53 • 2-2 se Player	044 2nd-(9:04. Gan Official	10:29. ne was tie Basketball Mo /17 1 p Total FG-FGA	Box Scor onmout o.m. at o 3-Ptr FG-FGA	e Game th vs Vi Charlot FT-FTA	rgini tesvi Rebo	a Ile, V ounds Def To	L Statisti a. (JF	ead ch cs PJ)	A	1-0t	Blk	Stl	Min
Largest lead - AFSU None, VA by AFSU led for 00:00. VA led for 35 Monmouth 53 • 2-2	44 2nd-(9:04. Gan Official 11/19 f c	00:29. ne was tie Basketball Md /17 1 p Total FG-FGA 0-2 0-4	Box Scor onmout o.m. at o 3-Ptr FG-FGA 0-0 0-0	e Game th vs Vi Charlot FT-FTA 1-2 0-0	Rebo Off D 3	a IIe, V ounds Def Tot 3 6 4 6	Statisti a. (JF t PF 5 3 5 3	ead ch cs PJ) TP 1 0	A 1 1	TO 2	BIk 0 0	Stl 0 0	Min 17 21
Largest lead - AFSU None, VA by AFSU led for 00:00. VA led for 35 Monmouth 53 • 2-2 ## Player 04 Mustapha Traore 32 Diago Quinn 10 Micah Seaborn 23 Austin Tilghman	44 2nd-(9:04. Gan Official 1 11/19	00:29. me was tie Basketball M4 /17 1 p Total FG-FGA 0-2 0-4 1-5 2-8	Box Scor onmout o.m. at o 3-Ptr FG-FGA 0-0	e Game th vs Vi Charlot FT-FTA 1-2 0-0 0-0 4-6	Rebo Rebo	a ille, V ounds <u>Def Tol</u> 3 6 4 6 0 (0 3 2	L Statisti a. (JF 5 3 5 3 5 3 2 2 3 2	ead ch cs PJ) TP 1 0 2 9	A 1 1 2	1 - 0 t TO 0	BIk 0 0 0	Stl 0 1 0	Min 17 21 17 27
Largest lead - APSU None, VA by APSU led for 00:00. VA led for 33 Monmouth 53 • 2-2 ## Player 04 Mustapha Traore 32 Diago Quinn 10 Micah Seaborn 13 Austin Tilghman 24 Louie Pillari	44 2nd-(9:04. Gam Official 11/19 f c g	00:29. ne was tie Basketball Mid /17 1 p Total FG-FGA 0-2 0-4 1-5	Box Scor onmout o.m. at o 3-Ptr FG-FGA 0-0 0-0 0-4	e Game th vs Vi Charlot FT-FTA 1-2 0-0 0-0	Rebo Off D 3 2 0	a Ile, V ounds Def Tol 3 6 4 6 0 0	Statisti a. (JF 5 5 3 2 2	ead ch cs PJ) TP 1 0 2	A 1 1 1	TO 2 1	BIk 0 0	Stl 0 1	Min 17 21 17
Largest lead - APSU None, VA by APSU led for 00:00. VA led for 33 Monmouth 53 • 2-2 ## Player 04 Mustapha Traore 32 Diago Quinn 10 Micah Seaborn 23 Austin Tilghman 24 Louie Pillari 00 Ray Salnave 01 Pierre Sarr	44 2nd-(9:04. Gam Official 11/19 f c g g	00:29. ne was tie Basketball Md /17 1 p Total FG-FGA 0-2 0-4 1-5 2-8 4-5 1-2 0-0	Box Scor Donmout .m. at 0 .m. at 0 FG-FGA 0-0 0-0 0-4 1-2 3-4 0-0 0-0	e Game th vs Vi Charlot 1-2 0-0 4-6 3-3 5-8 0-0	Rebo Off D 3 2 0 1 0 0	a Ile, V ounds Def Toi 3 (6 4 (6 0 (0 3 (3 1 (2 0 (0 0 (0))))))))))))))))))))))))))))))	t PF 5 3 5 3 5 3 2 2 2 0 0 2 0 1	Ead ch	A 1 1 1 2 0 1 0	TO 0 2 1 4 2 2 0	Blk 0 0 0 0 0 0 0	Stl 0 0 1 0 0 0 0 0	Min 17 21 17 27 19 11 0+
Largest lead - APSU None, VA by APSU led for 00:00. VA led for 33 Monmouth 53 • 2-2 ## Player 04 Mustapha Traore 20 Diago Quínn 10 Micah Seaborn 23 Austin Tilghman 24 Louie Pillari 00 Ray Salnave 10 Pierre Sarr 02 Melik Martin 03 Deion Hammond	44 2nd-(9:04. Gam Official 11/19 f c g g	00:29. ne was tie Basketball Md /17 1 p Total FG-FGA 0-2 0-4 1-5 2-8 4-5 1-2 0-0 0-2 4-9	Box Scor onmout o.m. at 0 	e Game th vs Vi Charlot FT-FTA 1-2 0-0 0-0 4-6 3-3 5-8 0-0 0-0 0-0 2-3	Rebo Off D 3 2 0 0 1 0 0 0 0 0 0 0 0 0 0 0 0 0 0 0 0	a ille, V bef To 3 6 4 6 0 0 3 2 1 2 0 0 0 0 0 0 1 1 3 2	t PF 5 3 5 3 0 2 2 0 0 2 2 0 1 1 1 3 0	TP TP 1 0 2 9 14 7 0 0 12	A 1 1 1 1 2 0 1 0 0 0 0 0	TO 0 2 1 4 2 2 0 0 2	Blk 0 0 0 0 0 0 0 0 0 0 0 0 0 0	Stl 0 0 0 0 0 0 0 0 0	Min 17 21 17 27 19 11 0+ 14 22
Largest lead - APSU None, VA by APSU led for 00:00. VA led for 33 Monmouth 53 • 2-2 ## Player 04 Mustapha Traore 25 Diago Quinn 10 Micah Seaborn 23 Austin Tilghman 24 Louie Pillari 00 Ray Salnave 01 Pierre Sarr 02 Melik Martin 03 Deion Hammond 11 George Papas 13 Marcus McClary	44 2nd-(9:04. Gam Official 11/19 f c g g	00:29. ne was tie Basketball Mu /17 1 p Total FG-FGA 0-2 0-4 1-5 2-8 4-5 1-2 0-2 4-9 0-4 0-1	Box Scor onmoul .m. at (FG-FGA 0-0 0-0 0-4 1-2 3-4 0-0 0-1 2-7 0-3 0-0	e Game th vs Vi Charlot FT-FTA 1-2 0-0 0-0 4-6 3-3 5-8 0-0 2-3 0-0 2-3 0-0 0-0	Rebo Off C 3 0 1 0 0 0 0 0 0 0 0 0 0 0 0 0 0 0 0 0 0	a lle, V ounds Def Tor 3 6 4 6 0 0 1 2 0 0 1 1 3 3 0 0 1 1 3 3 0 0 1 1 1 1 1 1 1 1 1 1 1 1 1 1	t PF 5 3 6 3 7 2 8 2 0 2 0 1 1 1 3 0 0 2 1 1 2 0 0 0 1 1 2 1 2 1 2 0 2 0 2 0 2 0 2 0 2 0 2 0 2 0 2 0 2 0	TP 1 0 2 9 9 14 7 0 0 0 12 0 0 0	A 1 1 1 1 2 0 1 0 0 0 0 0 0 0 0	TO 0 2 1 4 2 2 0 0 2 0 0 0 0 0	Blk 0 0 0 0 0 0 0 0 0 0 0 0 0 0 0 0 0 0 0	Stl 0 0 0 0 0 0 0 0 0 0 0 0 0 0 0 0	Min 17 21 17 27 19 11 0+ 14 22 13 13
Largest lead - APSU None, VA by APSU led for 00:00. VA led for 33 Monmouth 53 • 2-2 ## Player 04 Mustapha Traore 25 Diago Quinn 10 Micah Seaborn 24 Louie Pillari 10 Ray Salnave 01 Pierre Sarr 02 Melik Martin 03 Deion Hammond 11 George Papas 13 Marcus McClary 15 Dan Pillari 33 Zac Tillman	44 2nd-(9:04. Gam Official 11/19 f c g g	00:29. ne was tie Basketball Mu /17 1 p Total FG-FGA 0-2 0-2 0-2 0-2 1-5 2-8 4-5 1-2 0-0 0-2 4-9 0-2 4-9 0-1 0-1	Box Scor onmout .m. at 0 .m. at 0 .m. at 0 .m. at 0 0-0 0-0 0-4 1-2 3-4 0-0 0-1 2-7 0-0 0-1 2-7 0-3 0-0 0-3 0-0 0-0 0-0 0-0	e Game th vs Vi Charlot 1-2 0-0 0-0 4-6 3-3 5-8 0-0 0-0 0-0 0-0 2-3 0-0	Rebo Off E 3 2 0 1 0	a ille, V ounds Def To 3 (6) 4 (6) 3 (2) 1 (2) 0 (0) 1 (1) 3 (2) 0 (0) 1 (1) 3 (2) 0 (0) 1 (1) 1 (1) 0 (0) 0 (0) 1 (1) 0 (0) 0 (0) 1 (1) 0 (0) 0 (0) 1 (1) 0 (0) 0 (t PF 5 3 5 3 5 3 2 0 2 0 1 1 3 0 2 0 1 2 0 2 0 1 3 0 0 0 0 0 0 0 0 0 0 0	TP 1 0 2 9 9 14 7 0 12 0 0 0 0 0 0 0 0	A 1 1 1 1 2 0 1 0 0 0 0 0 0 0 0 0 0 1	TO 0 2 1 4 2 2 0 0 2 0 0	Blk 0 0 0 0 0 0 0 0 0 0 0 0 0 0 0 0 0 0 0	Stl 0 0 0 0 0 0 0 0 0 0 0 0 0 0 0 0 0	Min 17 21 17 27 19 11 0+ 14 22 13 13 11
Largest lead - APSU None, VA by APSU led for 00:00. VA led for 33 APSU led for 00:00. VA led for 33 Monmouth 53 • 2-2 ## Player 04 Mustapha Traore 32 Diago Quinn 10 Micab Seaborn 23 Austin Tilghman 24 Louie Pillari 06 Ray Salnave 01 Pierre Sarr 06 Ray Salnave 01 Pierre Sarr 07 Melik Martin 03 Deion Hammond 11 George Papas 13 Marcus McClary 15 Dan Illari	44 2nd-(9:04. Gam Official 11/19 f c g g	00:29. ne was tie Basketball Mu /17 1 p Total FG-FGA 0-2 0-4 1-5 2-8 4-5 1-2 0-0 0-2 4-9 0-4 0-1 0-0	Box Scor onmout .m. at 0 FG-FGA 0-0 0-4 1-2 3-4 0-0 0-1 2-7 0-3 0-0 0-1 0-3 0-0 0-0 0-0 0-0 0-0	e Game th vs Vi Charlot 1-2 0-0 4-6 3-3 5-8 0-0 4-6 3-3 5-8 0-0 0-0 2-3 0-0 0-0 0-0	Rebo Off E 3 2 0 1 0 0 0 0 0 0 0 0 0 0 0 0 0 0 0 0 0 0 0	a ille, V ounds <u>Def Tor</u> 3 (e 4 (e) 0 (c) 1 1 3 (c) 1 1 0 (c) 1 1 0 (c) 1 1 0 (c) 1 0	L PF 5 3 5 3 5 3 2 0 2 0 2 0 2 0 2 0 2 0 2 0 2 0 2 0 0 0 1 2 0 0 1 3	TP 1 0 2 9 9 14 7 0 0 12 0 0 12 0 0 0 0 0 0 0	A 1 1 1 2 0 1 0 0 0 0 0 0 0 0 0 0	TO 0 2 1 4 2 2 0 0 2 0 0 0 0 0 0 0	Blk 0 0 0 0 0 0 0 0 0 0 0 0 0 0 0 0 0 0 0	Stl 0 0 0 0 0 0 0 0 0 0 0 0 0 0 0 0	Min 17 21 17 27 19 11 0+ 14 22 13 13 13
Largest lead - APSU None, VA by APSU led for 00:00. VA led for 33 Monmouth 53 • 2-2	44 2nd-(9:04. Gan 0fficial 11/19 f c g g g g g g	00:29. ne was tie Basketball Mu /17 1 p Total FG-FGA 0-2 0-4 1-2 0-0 0-2 4-5 1-2 0-2 4-9 0-1 0-1 4-5 16-48	Box Scor onmout .m. at 0 .m. a	e Game th vs Vi Charlot FT-FTA 1-2 0-0 4-6 3-3 5-8 0-0 2-3 0-0 0-0 0-0 0-0 0-0 0-1 15-23	Rebo Off E 3 2 0 1 0<	a ille, V ounds Def Too 3 6 4 6 0 0 0 0 0 0 1 1 0 0 0 0 1 1 1 2 1 2 1 2 1 2 1 2 1 2 1 2	t PF 5 3 5 3 0 2 0 2 0 2 0 2 0 2 0 1 1 3 1 3	TP 1 0 2 9 9 14 7 0 12 0 0 0 0 0 0 0 0	A 1 1 1 1 2 0 1 0 0 0 0 0 0 0 0 0 0 1	TO 0 2 1 4 2 2 0 0 2 0 0 0 1	BIk 0 0 0 0 0 0 0 0 0 0 0 0 0 0 0 0 0 0 0	Stl 0 0 0 0 0 0 0 0 0 0 0 0 0 0 0 0 0 2	Min 17 21 17 27 19 11 0+ 14 22 13 13 1 1 11 14 200
Largest lead - APSU None, VA by APSU led for 00:00. VA led for 33 Monmouth 53 • 2-2	44 2nd-(- 9:04. Gam Official 1 11/19 f c g g g g g g 3% 2nc 3% 2nc	00:29. ne was tie Basketball Mi /17 1 p Total FG-FGA 0-2 0-4 1-5 2-8 4-5 1-5 2-8 4-5 1-5 2-8 4-5 1-5 1-5 2-8 4-5 1-5 1-5 1-5 1-5 1-5 1-5 1-5 1	Box Scor onmout .m. at 0 .m. at 0 .m. at 0 .m. at 0 .m. at 0 0-0 0-4 1-2 3-4 0-0 0-1 2-7 0-0 0-0 0-1 2-7 0-0 0-0 0-0 0-0 0-1 2-7 0-0 0-0 0-0 0-1 2-7 0-0 0-0 0-1 2-7 0-0 0-1 2-7 0-0 0-1 2-7 0-0 0-1 2-7 0-0 0-1 0-1 2-7 0-0 0-1 0-1 2-7 0-0 0-1 0-1 2-7 0-0 0-1 0-1 2-7 0-0 0-1 0-1 0-1 0-1 0-1 0-1 0-1 0-1 0-1	e Game th vs Vi Charlot FT-FTA 1-2 0-0 4-6 3-3 5-8 0-0 0-0 4-6 3-3 5-8 0-0 0-0 0-0 0-0 0-0 0-1 15-23 3% Gar	rgini tesvi Off C 3 2 0 0 0 0 0 0 0 0 0 0 0 0 0 0 0 0 0 0	a ile, V ounds Def To 3 6 4 6 0 0 1 2 0 0 0 0 1 1 3 3 0 0 0 0 1 1 2 0 0 0 0 1 1 1 2 0 0 0 0 1 1 1 2 0 0 0 0 0 1 1 2 0 0 0 0 0 1 1 2 0 0 0 0 0 1 1 2 0 0 0 0 0 0 0 0 0 0 0 0 0 0 0	t PF b PF c	TP 1 0 2 9 14 7 0 12 0 0 0 0 0 0 0 0 0 0 0 0 0	A 1 1 1 1 2 0 0 0 0 0 0 0 0 0 0 0 0 0 0 0	TO 0 2 1 4 2 2 0 0 0 2 0 0 0 0 0 0 0 0	BIK 0 0 0 0 0 0 0 0 0 0 0 0 0 0 0 0 0 0 0	Stl 0 0 0 1 1 0 0 0 0 0 0 0 0 0 0 0 0 0 0	Min 17 21 17 27 19 11 0+ 14 22 13 1 11 14 200 Deadball
Largest lead - APSU None, VA by APSU led for 00:00. VA led for 33 Monmouth 53 • 2-2 ## Player 04 Mustapha Traore 20 Diago Quinn 10 Micah Seaborn 23 Austin Tilghman 24 Louie Pillari 00 Ray Salnave 01 Pierre Sarr 02 Melik Martin 01 Ray Salnave 01 Pierre Sarr 02 Melik Martin 03 Deion Hammond 11 George Papas 13 Marcus McClary 15 Dan Pillari 13 Marcus McClary 15 Dan Pillari 13 Zac Tillman 44 Sam Ibiezugbe Team Totals FG % 1st Half: 7-21 33. 3FG % 1st Half: 7-21 33.	44 2nd-(- 9:04. Gam Official 1 11/19 f c g g g g g g 3% 2nc 3% 2nc	00:29. ne was tie Basketball Mu /17 1 p Total FG-FGA 0-2 0-4 1-5 2-8 4-5 1-5 2-8 4-5 1-5 0-2 0-2 0-4 0-1 0-1 0-1 16-1 4-5 16-48 1 half: 9	Box Scor onmout .m. at 0 .m. at 0 .m. at 0 .m. at 0 .m. at 0 0-0 0-4 1-2 3-4 0-0 0-1 2-7 0-0 0-0 0-1 2-7 0-0 0-0 0-0 0-0 0-1 2-7 0-0 0-0 0-0 0-1 2-7 0-0 0-0 0-1 2-7 0-0 0-1 2-7 0-0 0-1 2-7 0-0 0-1 2-7 0-0 0-1 0-1 2-7 0-0 0-1 0-1 2-7 0-0 0-1 0-1 2-7 0-0 0-1 0-1 2-7 0-0 0-1 0-1 0-1 0-1 0-1 0-1 0-1 0-1 0-1	e Game th vs Vi Charlot FT-FTA 1-2 0-0 4-6 3-3 5-8 0-0 0-0 4-6 3-3 5-8 0-0 0-0 0-0 0-0 0-0 0-1 15-23 3% Gar	rgini tesvi Off C 3 2 0 0 0 0 0 0 0 0 0 0 0 0 0 0 0 0 0 0	a ille, V ounds Def To 3 6 4 6 0 0 1 1 3 3 0 0 0 0 1 1 3 3 0 0 0 0 1 1 3 3 0 0 0 0 1 1 3 3 0 0 0 0 1 1 1 1 0 0 0 0 1 1 3 5 0 0 0 0 0 0 0 0 0 0 0 0 0 0 0	t PF 5 3 3 5 3 1 5 3 1 5 3 1 5 3 5 3 1 5 3 1 5 3 1 5 3 5 3 1 5 3 1 5 3 5 3 5 3 5 3 5 4 5 4 5 4 5 4 5 4 5 4 5 4 5 4	TP 1 0 2 9 14 7 0 12 0 0 0 0 0 0 0 0 0 0 0 0 0	A 1 1 1 1 2 0 0 0 0 0 0 0 0 0 0 0 0 0 0 0	TO 0 2 1 4 2 2 0 0 0 2 0 0 0 0 0 0 0 0	BIK 0 0 0 0 0 0 0 0 0 0 0 0 0 0 0 0 0 0 0	Stl 0 0 0 1 1 0 0 0 0 0 0 0 0 0 0 0 0 0 0	Min 17 21 17 27 19 11 0+ 14 22 13 1 11 11 14 200 Deadball
Largest lead - APSU None, VA by APSU led for 00:00. VA led for 33 Monmouth 53 • 2-2	44 2nd-(- 9:04. Gam Official 1 11/19 f c g g g g g g 3% 2nc 3% 2nc	00:29. ne was tie Basketball Mi /17 1 p Total FG-FGA 0-2 0-2 0-2 0-2 0-2 1-5 2-8 4-5 1-5 2-8 4-5 1-5 1-5 2-8 4-5 1-5 1-5 1-5 1-5 2-8 4-5 1-5 1-5 1-5 1-5 1-5 1-5 1-5 1	Box Scor p.m. at 0 3-Ptr FG-FGA 0-0 0-0 0-4 1-2 3-4 0-0 0-0 0-1 2-7 0-3 0-0 0-0 0-0 0-1 2-7 0-3 0-0 0-0 0-0 0-1 2-7 0-3 0-0 0-0 0-1 2-7 0-3 0-0 0-0 0-1 2-7 0-0 0-0 0-1 2-7 0-0 0-0 0-1 2-7 0-0 0-0 0-1 2-7 0-0 0-0 0-1 2-7 0-0 0-0 0-1 2-7 0-0 0-0 0-1 2-7 0-0 0-0 0-1 2-7 0-0 0-0 0-1 2-7 0-0 0-0 0-1 2-7 0-0 0-0 0-1 2-7 0-0 0-0 0-0 0-1 2-7 0-0 0-0 0-0 0-1 2-7 0-0 0-0 0-0 0-1 2-7 0-0 0-0 0-0 0-0 0-1 2-7 0-0 0-0 0-0 0-0 0-0 0-0 0-0 0	e Game th vs Vi Charlot 1-2 0-0 4-6 3-3 5-8 0-0 2-3 0-0 2-3 0-0 0-2-3 0-0 0-2-3 0-0 0-0 0-1 15-23 3% Gar 3% Gar	rgini tesvi 0	a Sum of the second se	L PF 5 3 3 6 2 2 6 3 3 7 2 3 7 3 1 7 4 7 4 7 4 7 4 7 4 7 4 7 4 7 4	TP 1 1 0 2 9 144 7 0 0 0 0 0 0 53 53	A 1 1 1 1 1 2 0 0 0 0 0 0 0 0 0 0 1 0 0 7	TO 0 2 1 4 2 2 0 0 0 0 1 0 1 1 4	BIK 0 0 0 0 0 0 0 0 0 0 0 0 0 0 0 0 0 0 0	Stl 0 0 0 0 0 0 0 0 0 0 0 0 0 0 0 0 0 0 0	Min 17 21 17 27 19 11 0+ 14 22 13 13 1 11 14 200 Deadball ebounds 2,1
Largest lead - AFSU None, VA by AFSU led for 00:00. VA led for 33 Monmouth 53 • 2-2 ## Player 04 Mustapha Traore 32 Diago Quinn 10 Micah Seaborn 23 Austin Tilghman 14 Louie Pillari 10 Ray Salnave 10 Ray Salnave 10 Ray Salnave 10 Ray Salnave 10 Ray Salnave 10 Ray Salnave 11 George Papas 13 Marcus McClary 15 Dan Pillari 13 Marcus McClary 15 Dan Pillari 13 Zac Tillman 44 Sam Ibiezugbe Team Totals FG % 1st Half: 7-21 33. 3FG % 1st Half: 4-7 57. Virginia 73 • 4-0 ## Player	44 2acl, Gan Official 1 11/19 f c g g g g g g g g g g g g y 2nc	00:29. ne was tie Basketball Mi /17 1 p Total FG-FGA 0-2 0-4 1-5 2-8 4-5 1-5 2-8 4-5 1-5 2-8 4-5 1-5 1-5 2-8 4-5 1-5 1-5 2-8 4-5 1-5 1-5 1-5 2-8 4-5 1-5 1-5 1-5 1-5 1-5 1-5 1-5 1	Box Scor pm. at 0 3-Ptr FG-FGA 0-0 0-4 1-2 1-2 3-4 0-0 0-1 2-7 0-3 0-0 0-0 0-0 0-0 0-0 0-0 0-0	e Game th vs Vi Charlot 1-2 0-0 0-0 4-6 3-3 5-8 0-0 0-0 0-0 0-0 0-0 0-1 15-23 3% Gar 3% Gar 3% Gar	rgini tesvi 0ff [3 2 0 0 0 1 0 0 0 0 0 0 0 0 0 0 0 0 0 0 0	a lle, V ounds Def To' 3 @ 4 @ 0 @ 0 @ 0 @ 0 @ 0 @ 0 @ 0 @ 0	t PF b PF c	TP 1 0 2 9 14 7 0 12 0 0 0 0 0 0 0 0 0 0 0 0 0	A 1 1 1 1 1 2 0 0 0 0 0 0 0 0 0 0 0 7 7	TO 0 2 1 4 2 2 0 0 2 0 0 1 1 0 1 1 4 7 0 0 1 1 1 7 0 0 1 1 1 7 0 0 1 1 1 7 0 0 1 1 1 1	BIk 0 0 0 0 0 0 0 0 0 0 0 0 0 0 0 0 0 0 0	Stl 0 0 0 0 0 0 0 0 0 0 0 0 0 0 0 0 0 0 0	Min 17 21 17 17 17 19 10+ 14 200 Deadball 2,1 Min
Largest lead - APSU None, VA by APSU led for 00:00. VA led for 33 Monmouth 53 • 2-2	44 2nd-14 :04. Gan Official 1 11/19 f c c 9 9 9 9 9 9 9 9 9 9 9 9 9 7 7 6 2nc 6 7 7 7 8 7 8 7 8 7 8 7 8 7 8 7 8 7 8 7	00:29. ne was tie Basketball Mi /17 1 p Total FG-FGA 0-2 0-4 1-5 2-8 4-5 0-2 0-2 0-4 1-5 2-8 4-5 1-5 16-48 16-48 16-48 16-48 16-48 16-48 16-48 16-48 16-48 16-48 16-48 16-48 16-48 16-5 16-48 16-5 16-48 16-5 16-48 16-5 16-48 16-5 16-48 16-5 16-48 16-5 16-48 16-5 16-48 16-5 16-48 16-5 16-48 16-5 16-48 16-5 16-48 16-5 16-48 16-5 16-7 16-7 16-48 16-7 16-	Box Scor Damouf James and the Box Score Box Score	e Game th vs Vi Charlot 1-2 0-0 0-0 4-6 3-3 5-8 0-0 0-0 0-0 0-0 0-0 0-1 15-23 3% Gar 3% Gar 5 5 8 5 6 3% Gar 3%	rgini tesvi 0ff E 3 2 0	a lile, V ounds 0 ef Tor 3 d 4 d 0 0 0 1 1 1 3 d 0 0 0 1 1 1 3 d 0 0 0 0 1 1 1 2 0 0 0 0 0 1 1 1 3 d 0 0 0 0 0 0 0 0 0 1 1 2 1 0 0 0 0 0 0 0 0 0 0 0 0 0 0 0	L PF 5 3 2 0 2 2 0 2 2 0 1 1 3 1 3 1 3 1 3 1 3 1 3 1 3 1	TP 1 1 0 2 9 14 7 0 0 0 0 0 0 0 0 0 0 0 0 0	A 1 1 1 1 2 0 1 0 0 0 0 0 0 0 0 0 0 0 0 0	TO 0 2 1 4 2 2 2 0 0 0 0 0 1 1 4 1 4 1 7 0 0 1	BIK 0 0 0 0 0 0 0 0 0 0 0 0 0 0 0 0 0 0 0	Stl 0 0 0 0 0 0 0 0 0 0 0 0 0 0 0 0 0 0 0	Min 17 21 17 17 19 10+ 14 220 13 11 11 14 200 Deadball 2,1 Min 23 13 13
Largest lead - AFSU None, VA by AFSU led for 00:00. VA led for 33 AFSU led for 00:00. VA led for 33 Monmouth 53 • 2-2 ** Player 04 Mustapha Traore 32 Diago Quinn 10 Micah Seaborn 23 Austin Tilghman 14 Louie Pillari 10 Ray Salnave 11 George Papas 13 Marcus McClary 15 Dan Pillari 10 George Papas 13 Marcus McClary 15 Dan Pillari 13 Marcus McClary 15 Dan Pillari 13 Tact Illman 44 Sam Ibiezugbe Team Totals FG % 1st Half: 7-21 33. 37G % 1st Half: 3-7 57. Virginia 73 • 4-0 ** Player 21 Isaiah Wilkins 33 Jack Salt 00 Evon Hall 05 Kyle Guy	44 44 2nd-44 2nd-40 0fficial 1 11/19 f c c 9 9 9 9 9 9 9 9 9 9 9 9 9 9 9 9 9 9	00:29. ne was tie Basketball Mi /17 1 p Total FG-FGA 0-2 0-4 1-5 2-8 4-5 1-2 0-0 0-2 4-9 0-4 0-1 0-2 4-9 0-4 0-1 0-2 16-48 9 16-48 9 16-48 9 16-48 9 16-48 9 16-48 9 16-48 9 16-48 9 16-48 9 16-48 9 16-48 16-48 9 16-48 16-58 16-58 16-788 16-7888 16-7888 16-7888 16-78888 16-788888 16-7888888888888888888888888888888888888	Box Scor pmmoul pm. at 0 3-Ptr FG-FGA 0-0 0-0 0-4 1-2 3-4 0-0 0-1 2-7 0-3 0-0 0-0 0-0 0-1 2-7 0-3 0-0 0-0 0-0 0-0 0-0 0-0 0-0	e Game th vs Vi Charlot 1-2 0-0 0-0 4-6 3-3 5-8 0-0 0-0 2-3 0-0 0-0 0-1 15-23 3% Gar 3% Gar 3% Gar 5-23 3% Gar 3% Gar	Rebo Off E 3 2 0 1 0	a lle, V. bef To' 3 ef 4 ef 3 e 4 ef 0 0 c 1 1 3 2 1 2 0 0 c 0 1 1 1 3 2 5 -48 3 2 -21 2 2 5 -23 6 ounds bef To' 4 e 4 e 4 0 0 0 1 1 1 2 5 -48 3 2 2 2 2 2	L PF b 3 b 3 b 3 b 3 c 2 c 2 c 2 c 2 c 2 c 2 c 2 c 2	TP 1 0 2 9 14 7 0 0 0 0 0 0 0 0 0 0 0 0 0	A 11 11 12 0 0 0 0 0 0 0 0 0 0 0 0 0 0 0	TO 0 2 1 1 4 2 2 0 0 0 0 1 1 4 2 0 0 0 1 1 4 1 4 0 0 0 1 1 4 0 0 1 1 4 0 0 1 1 4 0 1 1 4 0 1 1 1 1	BIK 0 0 0 0 0 0 0 0 0 0 0 0 0 0 0 0 0 0 0	Stl 0 0 0 0 0 0 0 0 0 0 0 0 0 0 0 0 0 0 0	Min 17 21 17 17 19 10+ 14 22 13 11 11 14 200 Deadball 2,1 Min 23 13 13 19 29
Largest lead - APSU None, VA by APSU led for 00:00. VA led for 33 APSU led for 00:00. VA led for 33 Monmouth 53 • 2-2 ** Player 04 Mustapha Traore 32 Diago Quinn 10 Micah Seaborn 23 Austin Tilghman 14 Louie Pillari 10 Ray Salnave 10 Pierre Sarr 10 Meik Martin 10 Deion Hammond 11 George Papas 13 Marcus McClary 15 Dan Pillari 13 Zac Tilman 44 Sam Ibiezugbe Team Totals FG % 1st Half: 3-11 27. FT % 1st Half: 4-7 57. Virginia 73 • 4-0 ** Player 21 Isaiah Wilkins 33 Jack Salt 00 Evon Hall 00 Evon Hall	44 2nd-14 00fficial 1 11/19 f c g g g 9 g 9 g 9 g 9 g 9 g 9 g 9	00:29. ne was tie Basketball Mi /17 1 p Total FG-FGA 0-2 0-2 0-2 0-2 0-2 1-5 2-8 4-5 1-2 2-8 4-5 1-5 2-8 4-5 1-2 0-2 0-2 0-2 0-2 0-2 0-2 0-2 0	Box Scor Damouf Jam. at 0 3-Ptr FG-FGA 0-0 0-0 0-4 1-2 3-4 0-0 0-0 0-1 2-7 0-3 0-0 0-0 0-0 0-0 0-0 0-0 0-0	e Game th vs Vi Charlot 1-2 0-0 4-6 3-3 5-3 5-3 0-0 0-0 0-0 0-0 0-0 0-0 0-0 0-0 0-1 15-23 3% Gar 3% Gar	rgini tesvi 0ff E 3 2 0 10 0	a lle, V bef To' 3 e 4 e 0 c 1 1 2 0 c 0 c 1 1 2 0 c 1 1 2 0 c 1 1 2 0 c 0 c 1 1 2 0 c 1 1 2 0 c 0 c 1 1 2 0 c 0 c 1 1 2 0 c 0 c 1 1 2 0 c 0 c 1 1 2 0 c 0 c 0 c 1 1 2 0 c 0 c 0 c 0 c 0 c 0 c 0 c 0 c	L PF 5 3 3 5 3 5 5 3 3 5 3 3 5 3 2 2 2 0 0 2 2 1 1 1 8 3 2 0 0 2 2 1 1 1 1 8 3 3 8 18 8 3 3 8 8 3 3 9 2 0 0 2 2 1 0 1 1 1 1 8 3 3 1 8 1 8 1 8 1 8 1 8 1 8 1 8 1 8	TP TP 1 0 2 9 14 7 0 0 12 0 0 0 0 0 0 8 53 TP 5 0 6 13 5 0	A 1 1 1 1 1 1 1 0 0 0 0 0 0 0 0 0 0 0 0	TO 0 2 1 1 4 4 2 2 0 0 2 2 0 0 0 1 1 1 1 1 0 0	BIK 0 0 0 0 0 0 0 0 0 0 0 0 0 0 0 0 0 0 0	Stl 0 0 0 0 0 0 0 0 0 0 0 0 0	Min 17 21 17 17 19 10+ 14 200 Deadball 11 14 200 Deadball 13 11 14 200 Deadball 13 11 14 200 Deadball 2,1 15 17 19 19 10+ 14 22 13 11 14 20 12 15 15 15 15 15 15 15 15 15 15
Largest lead - APSU None, VA by APSU led for 00:00. VA led for 3 APSU led for 00:00. VA led for 3 Monmouth 53 • 2-2	44 44 2nd-44 2nd-40 0fficial 1 11/19 f c c 9 9 9 9 9 9 9 9 9 9 9 9 9 9 9 9 9 9	00:29. ne was tie Basketball Md /17 1 p Total FG-FGA 0-2 0-4 1-5 2-8 4-5 1-2 0-0 0-2 4-9 0-4 1-5 1-5 1-5 1-2 0-1 0-1 0-1 0-1 0-1 1-5 1-5 1-5 1-5 1-5 1-5 1-5 1	Box Scor Drimout 3-Ptr FG-FGA 0-0 0-4 1-2 3-4 0-0 0-1 0-3 0-0 0-1 0-3 0-0 0-0 0-0 0-0 0-0 0-0 0-0	e Game th vs Vi Charlot 1-2 0-0 0-0 4-6 3-3 5-8 0-0 0-0 0-0 0-0 0-0 0-0 0-0 0-0 0-0 0	Rebuild Off E 3 2 0 1 0	a lle, V ounds Def To 4 4 4 0 0 0 1 1 3 3 1 2 0 0 1 1 1 2 0 0 1 1 3 3 2 1 2 0 0 0 1 1 2 0 0 0 0 0 1 0 2 0 0 0 0 0 0 0 0 0 0 0 0 0	L PF 5 3 3 5 2 2 2 0 2 2 0 2 1 1 3 1 5 2 2 0 2 0 2 1 1 3 1 3 1 3 1 3 3 3 3 4 0 2 2 0 0 2 1 1 3 1 5 2% 1 3 3 3 3 0 2 2 0 0 2 1 1 1 0 1 0 1 0 1 0 1 0 1 0 1 0	TP 1 0 2 9 14 7 0 0 0 0 0 0 0 0 0 0 0 0 0	A 1 1 1 1 1 2 0 0 0 0 0 0 0 0 0 0 0 0 0 0	TO 0 2 1 4 2 2 0 0 2 1 4 2 2 0 0 0 1 1 0 1 1	Blk 0 0 0 0 0 0 0 0 0 0 0 0 0 0 0 0 0 0 0	Stl 0 0 0 0 0 0 0 0 0 0 0 0 0	Min 17 21 17 27 11 17 27 11 0+ 14 2200 Deadball ebounds 2,1 Min 23 13 19 29 25
Largest lead - APSU None, VA by APSU led for 00:00. VA led for 3 APSU led for 00:00. VA led for 3 Monmouth 53 • 2-2 ## Player 04 Mustapha Traore 32 Diago Quinn 10 Micah Seaborn 23 Austin Tilghman 24 Louie Pillari 10 Ray Salnave 01 Pierre Sarr 03 Deion Hammond 11 George Papas 13 Marcus McClary 15 Dan Pillari 33 Zac Tillman 14 Sam Diezugbe Totals FG % 1st Half: 7-21 33. 3FG % 1st Half: 7-21 37. Virginia 73 • 4-0 ## Player 21 Isaiah Wilkins 33 Jack Salt 00 Devon Hall 05 Kyle Guy 11 Ty Jerome 02 Justice Bartley 10 Trevon Gross Jr. 12 De/Andre Hunter 23 Nigel Johnson	44 44 2nd-44 2nd-40 0fficial 1 11/19 f c c 9 9 9 9 9 9 9 9 9 9 9 9 9 9 9 9 9 9	00:29. ne was tie Basketball Md /17 1 p Total FG-FGA 0-2 0-4 1-5 2-8 4-5 2-8 4-5 2-8 4-5 2-8 4-5 1-2 0-0 0-2 4-9 0-4 0-1 0-0 0-4 1-5 16-48 16-47 16-48 16-48 16-48 16-48 16-48 16-48 16-47 16-48 16-27 10-0 1-3 15-77 0-0 1-3 15-77 0-0 1-3 15-77 0-0 15-77 16-78 16-77 16-77 16-78 16-77 16-78 16-77 17-77 16-78 16-77 16-77 16-77 16-77 16-77 16-77 17-77 16-777 16-777 16-777 16-777 16-777 16-777 16-777 16-777 16-777 16-7777 16-7777 16-77777 16-777777777777777777777777777777777777	Box Scor Drimout 3-Ptr FG-FGA 0-0 0-4 0-4 0-0 0-4 1-2 3-4 0-0 0-1 0-3 0-0 0-0 0-0 0-0 0-0 0-0 0-0	e Game th vs Vi Charlot 1-2 0-0 0-0 4-6 3-3 5-8 0-0 0-0 0-0 0-0 0-0 0-0 0-0 0-0 0-0 0	rgini. tesvi 0ff [3 2 0 0 0 0 0 0 0 0 0 0 0 0 0	a lle, V ounds Def To' 4 4 0 0 0 0 0 1 1 3 2 1 1 0 0 0 0 1 1 1 1 0 0 0 0 1 1 1 1 0 0 0 0 0 0 0 0 0 0 0 0 0	L PF 5 3 3 5 2 2 2 0 2 2 1 3 1 3 1 3 3.3% () () () () () () () () () () () () () (TP 1 0 2 9 9 4 17 7 0 0 0 0 0 0 0 0 0 0 0 0 0 0 0 0 0	A 1 1 1 1 1 2 0 0 0 0 0 0 0 0 0 0 0 0 0 0	TO 0 2 1 1 4 2 2 2 0 0 2 2 0 0 0 1 1 4 1 4 1 4 1 1 1 1 0 0 1 1 1 1 0 0 2 0	BIK 0 0 0 0 0 0 0 0 0 0 0 0 0 0 0 0 0 0 0	Stl 0 0 0 0 0 0 0 0 0 0 0 0 0	Min 17 21 17 27 19 11 0+ 14 2200 beadball 2,1 Min 23 13 13 13 14 200 beadball 2,1 Min 25 15 24 17 25 24 19 11 25 25 11 25 25 25 24 17 27 27 27 27 27 27 27 27 27 2
Largest lead - APSU None, VA by APSU led for 00:00. VA led for 3 APSU led for 00:00. VA led for 3 Monmouth 53 • 2-2	44 44 2nd-44 2nd-40 0fficial 1 11/19 f c c 9 9 9 9 9 9 9 9 9 9 9 9 9 9 9 9 9 9	00:29. ne was tie Basketball Md /17 1 p Total FG-FGA 0-2 0-4 1-5 2-8 4-5 1-2 0-0 0-4 0-1 0-0 0-4 1-5 16-48 1 half: 9 1 half: 11 Total FG-FGA 1-2 0-0 0-1 0-2 1-3 5-10 0-2 1-3 5-10 0-2 1-3 5-7 0-0 8-7 1-2 0-0 8-10 1-3 1-2 0-0 8-17 1-2 0-2 1-3 1-2 0-0 8-17 1-2 0-2 1-3 1-2 0-0 1-3 1-3 1-2 0-0 0-2 1-3 1-2 0-0 0-2 1-3 1-2 0-0 0-2 1-3 1-3 1-4 1-4 1-4 1-4 1-4 1-2 0-0 0-0 1-3 1-3 1-4 1-4 1-4 1-4 1-2 0-0 0-0 1-3 1-4 1-4 1-4 1-4 1-4 1-4 1-4 1-4	Box Scor pm. at 0 3-Ptr FG-FGA 0-0 0-4 3-4 0-0 0-1 1-2 3-4 0-0 0-1 2-7 0-3 0-0 0-0 0-0 0-0 0-0 0-0 0-0	e Game th vs Vi Charlot 1-2 0-0 0-0 4-3 3-3 5-8 0-0 0-0 0-0 0-0 0-1 15-23 3% Gar 3% Gar 3% Gar 3% Gar 3-4 0-0 0-0 0-1 15-23 3% Gar 3% Gar 3% Gar 3-4 0-0 0-0 0-0 0-1 15-23 3% Gar 3% Gar 3-4 0-0 0-0 0-0 0-0 0-0 0-0 0-0 0-0 0-0 0	rgini. tesvi Off C 3 2 0 0 0 0 0 0 0 0 0 0 0 0 0 0 0 0 0 0	a lile, V ounds ounds obef To' of a () () () () () () () () () (L PF 3 3 2 2 1 1 3 0 0 1 3 1 3 1 3 1 3 1 3 1 3 1 3 1 3 1 3 2 0 1 3 1 3 3 3 1 3 2 0 1 3 1 3 3 3 3 3 3 3 3 3 3 3 3 3 3 4 1 5 5	TP 1 0 2 9 14 7 0 0 2 9 14 7 0 0 0 0 0 0 0 0 0 0 0 0 0	A 11 11 12 00 00 00 00 00 00 00 00 00 00 00 00 00	TO 0 2 1 1 4 2 2 2 0 0 0 2 2 0 0 0 2 2 0 0 0 0 1 1 1 1 1 0 0 0 1 1 1 1 1 0 0 0 2 1 1 1 1 1 0 0 0 0 1 1	Blk 0 0 0 0 0 0 0 0 0 0 0 0 0 0 0 0 0 0 0	Stl 0 0 0 0 0 0 0 0 0 0 0 0 0 0 0 0 0 0 0	Min 17 21 17 17 17 17 17 19 10+ 14 220 beadball 2,1 Min 23 19 29 25 1 5 24 17 8 22
Largest lead - APSU None, VA by APSU led for 00:00. VA led for 33 APSU led for 00:00. VA led for 33 Monmouth 53 • 2-2	44 44 2nd-44 2nd-40 0fficial 1 11/19 f c c 9 9 9 9 9 9 9 9 9 9 9 9 9 9 9 9 9 9	00:29. ne was tie Basketball Mi /17 1 p Total FG-FGA 0-2 0-2 0-2 0-2 0-2 16-48 4-5 1-5 2-8 4-5 1-5 1-5 1-5 1-5 1-5 1-5 1-5 1	Box Scor D-moul -m. at 0 3-Ptr FG-FGA 0-0 0-4 1-2 3-4 0-0 0-0 0-4 1-2 3-4 0-0 0-0 0-0 0-1 2-7 0-3 0-0 0-0 0-0 0-0 0-0 0-0 0-0	e Game th vs Vi Charlot 1-2 0-0 4-6 3-3 5-8 0-0 0-0 2-3 0-0 0-0 2-3 0-0 0-0 0-1 15-23 3% Gar 15-23 3% Gar	rgini. tesvi Off C 3 2 0 0 0 0 0 0 0 0 0 0 0 0 0 0 0 0 0 0	a lile, V ounds ound	L PF 5 3 5 3 5 3 6 3 7 2 0 2 2 0 2 0 2 0 1 18 3 18 8 3 3 3 3 3 4 PF 7 3 8 3 9 2 1 3 1 3 2 0 0 1 2 0 0 0 1 3 2 0 0 0 0 0 0 0 0 0 0 0 0 0 0 0 0 0 0 0 <td>TP 1 1 0 2 9 14 7 7 0 0 0 0 0 0 0 0 0 0 0 0 0 0 0 0 0</td> <td>A 1 1 1 1 1 2 0 0 0 0 0 0 0 0 0 0 0 0 0 0</td> <td>TO 0 2 1 1 4 2 2 0 0 0 1 1 4 2 2 0 0 0 1 1 4 2 2 0 0 0 1 1 4 2 2 0 0 0 0 1 1 1 1 1 0 0 0 0 0 0 0 0 0 0 0 0 0</td> <td>BIk 0 0 0 0 0 0 0 0 0 0 0 0 0 0 0 0 0 0 0</td> <td>Stl 0 0 0 0 0 0 0 0 0 0 0 0 0 0 0 0 0 0 0</td> <td>Min 17 21 17 19 0+ 12 13 11 14 200 Deedaball bebounds 2,1 Min 23 13 19 20 21 23 13 19 25 1 5 24 17 8</td>	TP 1 1 0 2 9 14 7 7 0 0 0 0 0 0 0 0 0 0 0 0 0 0 0 0 0	A 1 1 1 1 1 2 0 0 0 0 0 0 0 0 0 0 0 0 0 0	TO 0 2 1 1 4 2 2 0 0 0 1 1 4 2 2 0 0 0 1 1 4 2 2 0 0 0 1 1 4 2 2 0 0 0 0 1 1 1 1 1 0 0 0 0 0 0 0 0 0 0 0 0 0	BIk 0 0 0 0 0 0 0 0 0 0 0 0 0 0 0 0 0 0 0	Stl 0 0 0 0 0 0 0 0 0 0 0 0 0 0 0 0 0 0 0	Min 17 21 17 19 0+ 12 13 11 14 200 Deedaball bebounds 2,1 Min 23 13 19 20 21 23 13 19 25 1 5 24 17 8
Largest lead - APSU None, VA by APSU led for 00:00. VA led for 3 APSU led for 00:00. VA led for 3 Monmouth 53 • 2-2	44 44 2nd-44 2nd-40 0fficial 1 11/19 f c c 9 9 9 9 9 9 9 9 9 9 9 9 9 9 9 9 9 9	00:29. ne was tie Basketball Mi /17 1 p Total FG-FGA 0-2 0-2 0-2 0-2 0-2 0-2 0-2 0-2	Box Scor pmmoul -m. at 0 3-Ptr FG-FGA 0-0 0-4 1-2 3-4 0-0 0-0 0-1 1-2 3-4 0-0 0-0 0-0 0-0 0-0 0-0 0-0 0	e Game th vs Vi Charlot 1-2 0-0 0-0 4-6 3-3 5-8 0-0 0-0 0-0 0-0 0-0 0-0 0-0 0-1 15-23 3% Gar 3% Gar 9% Gar 3% Gar 9% Gar 3% Gar 9% Gar 2-2 0-0 0-0 4-4 2-2 0-0 0-0 4-4 2-2 0-0 0-0 4-4 2-2 0-0 0-0 0-0 0-0 0-0 0-0 0-0 0-0 0-0	rgini. tesvi Rebu Off L 0 0 0 0 0 0 0 0 0 0 0 0 0	a a lile, V ounds ounds ounds sheft To' 3 0 0 1 1 0 0 1 1 0 0 1 1 0 0 1 1 0 0 1 1 0 0 0 0 0 0 0 0 0 0 0 0 0 0 0 0 0 0 0 0 0 0 0 0 0 0 0 0 0 0 0 0 0 0 0 0 0 0 0 1 0 1	L PF a. (JI b 3 b 3 b 2 c 0 c 1 c 1 c 1 c 1 c 1 c 1 c 1 c 1 i 0 <td< td=""><td>TP 1 1 0 2 9 9 14 7 7 0 0 0 0 0 0 0 0 0 0 0 0 0 0 0 0 0</td><td>A 11 11 12 0 0 0 0 0 0 0 0 0 0 0 0 0 0 0</td><td>TO 0 2 1 4 2 2 0 0 0 2 0 0 0 1 4 4 2 2 0 0 0 1 1 4 1 4 0 0 2 0 0 0 1 1 0 0 1 1 0 1 1 4 1 2 0 0 0 1 1 1 1 1 1 1 1 1 1 1 1 1 1 1</td><td>BIK 0 0 0 0 0 0 0 0 0 0 0 0 0 0 0 0 0 0 0</td><td>Stl 0 0 0 0 0 0 0 0 0 0 0 0 0 0 0 0 0 0 0</td><td>Min 17 21 17 19 0+ 12 13 11 14 200 Deebounds 2,1 Seedadball 29 25 1 5 24 17 8 21 13 1</td></td<>	TP 1 1 0 2 9 9 14 7 7 0 0 0 0 0 0 0 0 0 0 0 0 0 0 0 0 0	A 11 11 12 0 0 0 0 0 0 0 0 0 0 0 0 0 0 0	TO 0 2 1 4 2 2 0 0 0 2 0 0 0 1 4 4 2 2 0 0 0 1 1 4 1 4 0 0 2 0 0 0 1 1 0 0 1 1 0 1 1 4 1 2 0 0 0 1 1 1 1 1 1 1 1 1 1 1 1 1 1 1	BIK 0 0 0 0 0 0 0 0 0 0 0 0 0 0 0 0 0 0 0	Stl 0 0 0 0 0 0 0 0 0 0 0 0 0 0 0 0 0 0 0	Min 17 21 17 19 0+ 12 13 11 14 200 Deebounds 2,1 Seedadball 29 25 1 5 24 17 8 21 13 1
Largest lead - APSU None, VA by APSU led for 00:00. VA led for 3 APSU led for 00:00. VA led for 3 Monmouth 53 • 2-2	44 2nd-14 204. Gan Official I 11/19 7 f c g g g g g g g g g g g g g g g g g g	00:29. ne was tie Basketball FG-FGA 0-2 0-4 1-5 1-2 0-0 0-4 0-2 4-9 0-4 0-1 0-2 4-9 0-4 0-1 0-2 4-9 1-2 0-0 0-4 0-1 0-2 4-9 1-2 16-48 1 half: 9 1 half: 3 1 half: 3 1 half: 3 1 half: 12 0-0 0-2 1-2 0-2 0-4 0-1 0-2 1-2 0-2 1-2 0-2 1-2 0-2 1-2 0-2 1-2 0-2 1-2 0-2 1-2 0-2 1-2 0-2 1-2 0-2 0-4 0-1 0-2 1-2 0-2 1-2 0-2 0-4 0-1 0-2 1-2 0-2 1-2 0-0 0-4 1-2 0-0 0-4 1-2 0-0 0-3 1-2 0-0 0-3 1-2 0-0 0-2 1-2 0-0 1-2 0-2 1-2 0-0 0-1 1-2 0-0 0-1 1-2 0-0 0-1 1-2 0-0 0-1 1-2 0-0 0-1 1-2 0-0 0-1 1-2 0-0 0-1 1-2 0-0 0-1 1-2 0-0 0-1 1-1 1-1 1-1 1-1 1-1 1-1	Box Scor Domotion 3-Ptr FG-FGA 0-0 0-4 1-2 3-4 0-0 0-0 0-1 1-2 3-0 0-0 0-0 0-1 1-2 3-0 0-0 0-0 0-0 0-0 0-0 0-0 0-0	e - Game th vs Vi Charlot 1-2 0-0 0-0 0-0 3-3 5-8 0-0 0-0 0-0 0-0 0-0 0-0 0-0 0-0 0-0 0	rgini. tesvi Rebu 3 2 0 0 0 1 0 0 0 0 0 0 0 0 0 0 0 0 0 0 0	a lile, V ounds bef To'o' 3 6 4 6 0 0 1 1 3 2 0 0 0 0 1 1 3 2 0 0 0 0 0 1 1 2 0 0 0 0 1 1 2 0 5-28 3 2 2 2 6 1 1 0 0 0 0 0 0 0 0 0 0 0 0 0 0	L PF a. (J) t PF 3 3 2 0 2 0 2 0 3 0 2 0 1 1 3 0 0 1 3 0 0 1 3 1 3 3 2 0 3 1 3 0 2 0 0 1 3 3 3 1 3 1 3 1 3 1 3 1	TP 1 1 0 2 9 9 9 14 7 7 0 0 12 0 0 0 12 0 0 0 0 8 8 53 5 5 5 0 0 0 0 2 3 5 5 1 2 1 2 1 2 1 2 9 1 2 9 1 2 9 1 2 9 1 2 9 1 2 9 1 2 9 1 2 9 1 2 9 1 1 1 1	A 1 1 1 1 1 2 0 0 0 0 0 0 0 0 0 0 0 0 0 0	TO 0 2 1 4 2 2 0 0 0 2 0 0 0 1 1 4 2 2 0 0 0 1 1 1 1 0 0 1 1 1 0 0 1 1 0 0 1 1 0 0 1 0	BIk 0 0 0 0 0 0 0 0 0 0 0 0 0 0 0 0 0 0 0	Stl 0 0 0 0 0 0 0 0 0 0 0 0 0 0 0 0 0 0 0	Min 17 21 17 27 11 17 27 11 0+ 14 220 beadball 23 13 11 14 200 beadball 25 15 24 17 8 22 13 13 11 14 200 beadball 200 200 200 200 200 200 200 2
Largest lead - APSU None, VA by APSU led for 00:00. VA led for 33 APSU led for 00:00. VA led for 33 Monmouth 53 • 2-2	44 42 and -44 2 and -4 2004. Gan Official I 11/19 f c g g g g g g g g g g g g g g g g g g g	00:29. ne was tie Basketball Mi /17 1 p Total FG-FGA 0-2 0-2 0-2 0-2 0-2 16-48 4-5 1-5 2-8 4-5 1-2 0-2 0-2 0-2 0-2 0-2 0-2 0-2 0	Box Scor D-mould -m. at 0 3-Ptr FG-FGA 0-0 0-0 0-2 3-4 0-0 0-0 0-2 3-4 0-0 0-0 0-0 0-0 0-0 0-0 0-0 0	e Game th vs Vi Charlot 1-2 0-0 4-6 3-3 5-8 0-0 0-0 4-6 3-3 5-8 0-0 0-0 0-0 0-0 0-0 0-0 0-0 0-0 0-0 0	rgini. tesvi Rebu 0ff L 3 2 0 0 1 0 0 0 0 0 0 0 0 0 0 0 0 0	a lile, V ounds bef To'o' 3 6 4 6 0 0 1 1 3 2 0 0 0 0 1 1 3 2 0 0 0 0 0 1 1 2 0 0 0 0 1 1 2 0 5-28 3 2 2 2 6 1 1 0 0 0 0 0 0 0 0 0 0 0 0 0 0	L PF 5 3 5 3 5 2 0 2 2 0 2 0 2 0 3 18 0 1 3 13 3 3 3 3 3 13 3 13 3 13 3 13 4 PF 5 5 0 0 0 0 0 0 0 0 0 0 0 0 0 0 0 0 0 0 0 1 0 0 0 1 0 1 0 0 0 1 0 1 0 1	TP 1 1 0 2 9 9 14 7 7 0 0 0 0 0 0 0 0 0 0 0 0 0 0 0 0 0	A 11 11 12 0 0 0 0 0 0 0 0 0 0 0 0 0 0 0	TO 0 2 1 4 2 2 0 0 0 2 0 0 0 1 1 4 2 2 0 0 0 1 1 1 1 0 0 1 1 1 0 0 1 1 0 0 1 1 0 0 1 0	BIK 0 0 0 0 0 0 0 0 0 0 0 0 0 0 0 0 0 0 0	Stl 0 0 0 0 0 0 0 0 0 0 0 0 0 0 0 0 0 0 0	Min 17 21 17 19 0+ 14 200 beadball 2,1 13 11 14 200 beadball 2,1 13 13 19 23 13 19 29 25 1 5 24 17 8 22 13 1 200
Largest lead - APSU None, VA by APSU led for 00:00. VA led for 33 APSU led for 00:00. VA led for 33 Monmouth 53 • 2-2	44 2nd-14 2014. Gan Official I 11/19 f c g g g g g g g g g g g g g	00:29. ne was tie Basketball Mi /17 1 p Total FG-FGA 0-2 0-4 1-5 2-8 4-5 1-2 0-0 0-2 4-9 0-2 4-9 0-2 4-9 0-2 4-9 1-2 0-0 0-2 4-9 1-5 1-5 1-5 1-5 1-5 1-5 1-5 1-5	Box Scor phmout 3-Ptr FG-FGA 0-0 0-4 1-2 3-4 0-0 0-0 0-2 1-2 3-4 0-0 0-0 0-0 0-0 0-0 0-0 0-0 0	e Game th vs Vi Charlot 1-2 0-0 4-6 3-3 5-8 0-0 0-0 4-6 3-3 5-8 0-0 0-0 0-0 0-0 0-0 0-0 0-0 0-0 0-0 0	rgini. tesvi Rebu 0ff L 3 2 0 0 1 0 0 0 0 0 0 0 0 0 0 0 0 0	a iiie, V ounds bef To' 3 6 0 0 3 6 0 0 1 1 0 0 1 1 0 0 1 1 0 0 1 1 0 0 1 1 0 0 0 0 1 1 0 0 0 0 0 0 0 0 0 0 0 0 0 0 0 0 0 0 0 0 0 0 0 0 0 0 0 0 0 0 0 1 1 2 2	L PF 5 3 5 3 5 2 0 2 2 0 2 0 2 0 3 18 0 1 3 13 3 3 3 3 3 13 3 13 3 13 3 13 4 PF 5 5 0 0 0 0 0 0 0 0 0 0 0 0 0 0 0 0 0 0 0 1 0 0 0 1 0 1 0 0 0 1 0 1 0 1	TP 1 1 0 2 9 9 14 7 7 0 0 0 0 0 0 0 0 0 0 0 0 0 0 0 0 0	A 11 11 12 0 0 0 0 0 0 0 0 0 0 0 0 0 0 0	TO 0 2 1 4 2 2 0 0 0 2 0 0 0 1 1 4 2 2 0 0 0 1 1 1 1 0 0 1 1 1 0 0 1 1 0 0 1 1 0 0 1 0	BIK 0 0 0 0 0 0 0 0 0 0 0 0 0 0 0 0 0 0 0	Stl 0 0 0 0 0 0 0 0 0 0 0 0 0 0 0 0 0 0 0	Min 17 21 17 17 19 10+ 14 200 beadball 2,1 Min 23 13 11 200 beadball 2,1 Min 23 13 19 29 25 1 5 24 17 8 22 13 1 200 beadball 200 beadball
Largest lead - APSU None, VA by APSU led for 00:00. VA led for 3 APSU led for 00:00. VA led for 3 Monmouth 53 • 2-2	44 2nd-14 04ficial 1 11/19 f c g g g g g g g g g g g g g g g	00:29. ne was tie Basketball Mi /17 1 p Total FG-FGA 0-2 0-4 1-5 2-8 4-5 1-2 0-0 0-2 4-9 0-2 4-9 0-2 4-9 0-2 4-9 1-2 0-0 0-2 4-9 1-5 1-5 1-5 1-5 1-5 1-5 1-5 1-5	Box Scor phmout 3-Ptr FG-FGA 0-0 0-4 1-2 3-4 0-0 0-0 0-2 1-2 3-4 0-0 0-0 0-0 0-0 0-0 0-0 0-0 0	e Game th vs Vi Charlot 1-2 0-0 4-6 3-3 5-8 0-0 0-0 4-6 3-3 5-8 0-0 0-0 0-0 0-0 0-0 0-0 0-0 0-0 0-0 0	rgini. tesvi Rebu 0ff L 3 2 0 0 1 0 0 0 0 0 0 0 0 0 0 0 0 0	a iiie, V ounds bef To' 3 6 0 0 3 6 0 0 1 1 0 0 1 1 0 0 1 1 0 0 1 1 0 0 1 1 0 0 0 0 1 1 0 0 0 0 0 0 0 0 0 0 0 0 0 0 0 0 0 0 0 0 0 0 0 0 0 0 0 0 0 0 0 1 1 2 2	L PF 5 3 5 3 5 2 0 2 2 0 2 0 2 0 3 18 0 1 3 13 3 3 3 3 3 13 3 13 3 13 3 13 4 PF 5 5 0 0 0 0 0 0 0 0 0 0 0 0 0 0 0 0 0 0 0 1 0 0 0 1 0 1 0 0 0 1 0 1 0 1	TP 1 1 2 9 14 7 0 0 2 9 9 14 7 0 0 0 0 0 0 0 0 0 0 0 0 0	A 11 11 12 0 0 0 0 0 0 0 0 0 0 0 0 0 0 0	TO 0 2 1 4 2 2 0 0 0 2 0 0 0 1 1 4 2 2 0 0 0 1 1 1 1 0 0 1 1 1 0 0 1 1 0 0 1 1 0 0 1 0	BIK 0 0 0 0 0 0 0 0 0 0 0 0 0 0 0 0 0 0 0	Stl 0 0 0 0 0 0 0 0 0 0 0 0 0 0 0 0 0 0 0	Min 17 21 17 17 19 10+ 14 200 beadball 2,1 Min 23 13 11 200 beadball 2,1 Min 23 13 19 29 25 1 5 24 17 8 22 13 1 200 beadball 200 beadball

Score by periods	1st	2nd	Total
Monmouth	21	32	53
Virginia	39	34	73

Last FG - MON 2nd-00:22, VA 2nd-00:42. Largest lead - MON by 7 1st-12:03, VA by 26 2nd-07:41. MON led for 03:52. VA led for 33:49. Game was tied for 02:19.





Official Basketball Box Score -- Game Totals -- Final Statistics Virginia vs Vanderbilt 11/23/17 4:00 pm at Barclays Center (Brooklyn, N.Y.)

,,		.,			,	.,								
Virginia 68 • 5-0														
		Total	3-Ptr		1	ounds	÷ .		-		-		<u></u>	
## Player			-	FT-FTA		Def T	-	PF	TP	<u>A</u>	TO		Stl	Min
21 WILKINS, Isaiah	f	4-6	0-0	0-0	1	2	3	2	8	3	0	4	1	25
33 SALT, Jack	c	1-2	0-0	0-0	3		9	2	2	0	0	1	0	21
00 HALL, Devon	g	1-4	1-1	0-0	0	5	5	3	3	3	0	0	0	19
05 GUY, Kyle	g	7-16	4-7	0-0	1	3	4	1	18	3	2	0	0	26
11 JEROME, Ty	g	5-9 0-0	4-7 0-0	0-0	0	1	1	0	14 0	5 0	0	0	1 0	25 2
02 BARTLEY, Justice 10 GROSS JR, Trevon		0-0	0-0	0-0	0	0	0	0	0	0	0	0	0	2
10 GROSS JR, Hevoli 12 HUNTER, De'Andre		1-6	0-0	2-2	0	2	2	4	4	2	3	2	0	16
23 JOHNSON, Nigel		2-7	1-3	0-1	0	5	5	1	5	4	1	0	1	23
24 ANTHONY, Marco		0-1	0-0	0-0	0	1	1	0	0	0	1	0	0	7
25 DIAKITE, Mamadi		5-7	0-0	2-3	0	5	5	3	12	0	0	1	0	25
30 HUFF, Jay		0-1	0-1	0-0	0	1	1	1	0	1	0	0	0	7
45 KATSTRA, Austin		1-1	0-0	0-0	0	1	1	0	2	0	0	0	0	2
Team		11	00	00	2	3	5	0	2	0	0	0	0	2
Totals		27-60	10-21	4-6	7		12	17	68	21	7	8	3	200
									001	21	'	0	5	200
FG % 1st Half: 17-32 53.1% 3FG % 1st Half: 7-12 58.3% FT % 1st Half: 2-3 66.7%	5 2no		0-28 35. 3-9 33. 2-3 66.	3% Gar	ne: 2 ne: 1 ne:	0-21	47.							Deadball ebounds 0
Vanderbilt 42 • 2-3														
		Total	3-Ptr		1	ounds	1.1							
## Player			FG-FGA			Def T	-	PF	TP	Α	TO		Stl	Min
05 FISHER-DAVIS, M.	f	3-9	2-4	3-6	1	2	3	4	11	1	0	0	0	24
11 ROBERSON, Jeff	f	1-7	0-4	4-4	0	3	3	0	6	1	2	0	0	24
50 OBINNA, Ejike	с	1-4	0-0	3-3	1	6	7	2	5	0	1	0	0	20
00 LEE, Saben	g	0-7	0-2	0-0	1	0	1	0	0	0	1	1	1	20
13 LACHANCE, Riley	g	0-3	0-1	0-0	0	1	1	1	0	0	0	0	0	22
01 WILLIS, Payton		0-2	0-2	0-0	0	1	1	1	0	1	1	0	0	12
02 TOYE, Joe		1-6	0-1	0-0	0	2	2	0	2	1	0	0	1	12
03 AUSTIN, JR., Larry		2-6	0-0	1-2	2	3	5	2	5	0	1	0	1	21
10 EVANS, Maxwell		2-4	1-2	0-0	1	3	4	1	5	2	2	0	1	13
12 BAPTISTE, Djery		1-1	0-0	3-4	1	5	6	1	5	0	0	1	0	20
15 BROWN, Clevon		1-3	1-2	0-0	0	2	2	1	3	1	0	0	0	12
Team		10.50	4.10	14.10	1	0	1	10	42		1		-	200
Totals		12-52	4-18	14-19	8	28 3	86	13	42	7	9	2	4	200
FG % 1st Half: 6-23 26.1% 3FG % 1st Half: 2-6 33.3% FT % 1st Half: 3-5 60.0%	2no 2no	d half: 1	-29 20. -12 16. L-14 78.0	7% Gar	ne: 1 ne: 4 ne: 1	-18	22.	.2%						Deadball ebounds 2
Officials: Ed Corbett, Don Daily, Technical fouls: Virginia-None. V Attendance:			2.											
Score by periods	1st		otal			Points		In Paint	0 T/		2nd hance		ast	Bench
Virginia	43		68			VA		18	1	0	7		6	23
Vanderbilt	17	25	42			VU		12	e	i	2		4	20
Last FG - VA 2nd-00:42, VU 2nd-01 Largest lead - VA by 39 2nd-08:47, VA led for 39:13. VU led for 00:00.	VU No		for 00:47.						core ti ead ch					
Of	ficial I			e Game in vs Vi			al St	atistic	s		-	4	10	
11	/27	/179p	.m. at (Charlot	tesvi	lle, \	Va.	(JP	J)					
Wisconsin 37 • 3-4		_			_									
		Total	3-Ptr			ounds							,	
## Player			FG-FGA		-	Def To	-	PF	TP	Α	TO		Stl	Min
02 Aleem Ford	f	2-5	2-5	0-0	0	4	4	2	6	0	4	0	0	28
as Ethen Llenn		6 10	0.0	2.2	1	4	0	2	14	0	2	0	1	21

22 Ethan Happ 6-10 0-0 2-2 2-2 0 2 1 0 0 4 0 0 1 4 8 2 1 0 14 2 2 0 0 1 31 f 0-5 0-0 1-5 0-2 00 D'Mitrik Trice 4-12 1 1 10 34 0 2 0 0 1 1 g 0-2 0-1 1 2 3 Khalil Iverson Brad Davison 0-0 2-10 1 2 4 5 0 11 33 21 g 0 5 1 0 1 0 1 1 34 g 01 Brevin Pritzl 0-3 0-0 0 0 22 0-1 1-3 0-1 0-1 0-0 0-0 1 4 0 0 0 2 0 1 0 5 21 15 Charles Thomas 1 3 1 0 Kobe Kina 23 Nate Reuvers 0-4 0-1 0-0 2 1 3 0 0 0 3 0 15 35 Team Totals 15-48 3-20 5 200 4-7 21 30 10 37 6 14 9 1
 FG % 1st Half:
 9-27
 33.3%
 2nd half:
 6-21
 28.6%

 3FG % 1st Half:
 2-11
 18.2%
 2nd half:
 1-9
 11.1%

 FT % 1st Half:
 0-2
 0.0%
 2nd half:
 4-5
 80.0%
 Deadball Rebounds 1,2 Game: 15-48 31.3% Game: Game: 3-20 4-7 15.0% 57.1%

Virginia 49 • 7-0

			Total	3-Ptr		Reb	oun	ds							
##	Player		FG-FGA	FG-FGA	FT-FTA	Off	Def	Tot	PF	TP	Α	то	Blk	Stl	Min
21	Isaiah Wilkins	f	1-3	0-0	0-0	3	7	10	3	2	1	1	0	1	24
33	Jack Salt	с	2-2	0-0	0-0	3	5	8	4	4	0	1	1	1	30
00	Devon Hall	g	7-10	2-3	0-0	0	1	1	3	16	2	1	0	0	20
05	Kyle Guy	g	8-17	1-6	0-0	0	2	2	1	17	2	2	0	0	34
11	Ty Jerome	g	2-11	0-4	0-0	0	5	5	2	4	1	3	0	1	30
12	De'Andre Hunter		1-6	0-0	0-0	1	1	2	0	2	1	0	0	1	18
23	Nigel Johnson		0-6	0-1	0-0	1	2	3	0	0	0	0	0	2	20
25	Mamadi Diakite		2-5	0-0	0-0	4	1	5	1	4	0	4	1	0	24
	Team					2	1	3							
	Totals		23-60	3-14	0-0	14	25	39	14	49	7	12	2	6	200
3F0	5 % 1st Half: 11-29 37.9% 5 % 1st Half: 2-7 28.6% T % 1st Half: 0-0 0.0%	2nc		-31 38.7 -7 14.3 -0 0.0	% Gan		3-60 3-14 0-0	21	.3% .4% .0%						Deadball ebounds 0,1
Tec	cials: Mike Eades, Roger Ayers hnical fouls: Wisconsin-None. ' endance: 13911														

ore by periods	1st	2nd	Total		In	Off	2nd	Fast	
sconsin	20	17	37	Points	Paint	T/0	Chance		I
rginia	24	25	49	WIS VA	18 34	10 4	6 6	0	
st FG - WIS 2nd-00:29, rgest lead - WIS None, V							l - 1 time. Iaed - 0 ti	mes	

Official Basketball Box Score -- Game Totals -- Final Statistics Virginia vs Rhode Island

11/24/17 7:30 PM at Barclays Center - Brooklyn, N.Y.

	ginia 70 • 6-0		Tata	3-Ptr		Del		da							
	Diaver		Total				ooun Def		DE	тр		то	DII	اير	M
#	Player				FT-FTA				PF		<u>A</u>		Blk	_	Mi
1	WILKINS, Isaiah	f	7-9	0-1	5-6	2	4	6	4	19	0	2	1	0	2:
3	SALT, Jack	C	1-3	0-0	1-2	1	7	8	2	3	0	0	1	1	20
0	HALL, Devon	g	5-9	2-2	6-7	0	4	4	1	18	1	1	0	0	38
5	GUY, Kyle	g	2-8	1-4	0-0	0	0	0	0	5	3	4	0	0	3
L	JEROME, Ty	g	1-3	0-1	4-4	1	6	7	2	6	1	2	0	2	3
	HUNTER, De'Andre		0-1	0-0	0-0	0	1	1	4	0	0	1	0	1	
3	JOHNSON, Nigel		4-8	2-4	2-2	0	3	3	0	12	3	1	0	0	2
5	DIAKITE, Mamadi		3-5	0-0	1-1	0	2	2	2	7	1	0	0	1	19
	Team					1	1	2							
	Totals		23-46	5-12	19-22	5	28	33	15	70	9	11	2	5	20
F	6 % 1st Half: 2-5 40.0% 7 % 1st Half: 4-6 66.7% ode Island 55 3-2		d half: 15			ne: 1 ne: 1	9-22	86						R	ebou 2
			Total	3-Ptr			ooun								
#	Player		FG-FGA	FG-FGA	FT-FTA	Off	Def	Tot	PF	TP	Α	TO	Blk	Stl	Mi
4	BERRY, Andre	f	5-9	0-0	2-7	1	6	7	1	12	0	1	0	0	28
L	GARRETT, Jarvis	g	4-8	1-3	2-2	1	3	4	0	11	0	1	0	0	3
1	DOWTIN, Jeff	g	3-9	1-3	0-0	0	2	2	4	7	4	0	0	1	3!
3	ROBINSON, Stanford	g	4-4	0-0	0-2	0	1	1	5	8	0	4	1	3	20
2	TERRELL, Jared	q	4-11	2-2	1-1	0	1	1	4	11	6	2	0	2	38
2	RUSSELL, Fatts		0-4	0-2	2-2	0	3	3	1	2	0	0	0	0	20
5	PRESTON, Ryan		1-1	0-0	0-0	0	1	1	1	2	0	1	1	0	8
5	AKELE, Nicola		1-4	0-0	0-0	1	1	2	4	2	1	0	2	0	1
	Team					1	0	1							
	Totals		22-50	4-10	7-14	4	18	22	20	55	11	9	4	6	200
FC Fi fi ccl (te)1	5 % 1st Half: 10-23 43.5% 9% 1st Half: 4-6 66.7% 7% 1st Half: 3-4 75.0% cials: Ed Corbett, Bill Coving nical fouls: Virginia-DIAKIT ndance: 7 NIT Season Tip-Off - Chan rnament MVP: Isaiah Wilkins	o 2n o 2n ton, F E, Ma npion:	d half: 4 Pat Driscol madi. Rho ship Game	-4 0.0 -10 40.0 I de Island)% Gan)% Gan	ne: 2 ne: ne: , Jare	4-10 7-14	40	.0% .0% .0%						Deadb ebou 3,1
-	re by periods	1st	2nd T	otal					In	0	ff	2nd	E	ast	
_	jinia	30		70			Poin	ts	Paint	T/	0 0	Chanc	e Br	eak	Benc
_	ide Island	27		55			VA		30	7		6 5		5 2	19
		/					URI		34	1	/	С		2	6
	FG - VA 2nd-01:09, URI 2nd-0 est lead - VA by 15 2nd-01:08,		v 3 1st-18:	:05.						core ti ead ch					

Lehigh 54 • 4-4

			Total	3-Ptr		Ret	ooun	ds							
##	Player		FG-FGA	FG-FGA	FT-FTA	Off	Def	Tot	PF	TP	Α	то	Blk	Stl	Min
31	Andree, Pat	f	3-9	2-8	0-0	0	8	8	2	8	0	1	0	0	32
13	Karnik, James	с	2-5	0-0	1-2	2	2	4	4	5	0	2	0	0	27
01	Ross, Kahron	g	3-8	1-3	2-2	0	2	2	2	9	3	2	0	0	33
02	Leufroy, Kyle	g	0-1	0-0	0-0	0	1	1	0	0	2	3	0	0	20
05	Tejada, Lance	g	8-14	5-9	1-1	0	0	0	2	22	1	2	0	0	35
04	Bennett, Caleb		2-3	1-1	0-0	0	1	1	2	5	0	3	0	1	16
10	Porter, Ed		0-1	0-0	2-2	0	1	1	1	2	0	2	0	0	15
11	Cohen, Jordan		1-6	1-3	0-0	1	6	7	2	3	1	1	0	0	20
20	Wilson, Marques		0-0	0-0	0-0	0	0	0	0	0	0	0	0	0	2
	Team					2	2	4				1			
	Totals		19-47	10-24	6-7	5	23	28	15	54	7	17	0	1	200
3FC	5 % 1st Half: 7-20 35.0 5 % 1st Half: 5-13 38.5 7 % 1st Half: 4-4 100	% 2nd		-27 44.4 11 45.5 -3 66.7	% Gan	ne: 1 ne: 1 ne:		41	.4% .7% .7%						Deadball Lebounds 1

Virginia 75 • 8-0

• • •	gina / 5 V 0-0														
			Total	3-Ptr		Reb	oun	ds							
##	Player		FG-FGA	FG-FGA	FT-FTA	Off	Def	Tot	PF	TP	Α	то	Blk	Stl	Min
21	Isaiah Wilkins	f	5-8	1-1	3-3	2	4	6	0	14	2	1	1	3	28
33	Jack Salt	с	2-2	0-0	0-2	0	2	2	0	4	1	0	1	0	20
00	Devon Hall	g	5-13	1-5	0-0	2	3	5	0	11	2	0	0	0	29
05	Kyle Guy	g	7-12	5-9	2-4	0	2	2	2	21	0	1	0	3	24
11	Ty Jerome	g	1-3	1-3	0-0	0	1	1	2	3	4	0	0	0	23
12	De'Andre Hunter		3-6	0-3	0-0	1	2	3	0	6	4	2	1	2	22
23	Nigel Johnson		2-4	1-2	0-0	0	2	2	0	5	8	1	0	0	23
24	Marco Anthony		0-0	0-0	0-0	0	1	1	0	0	0	1	0	0	2
25	Mamadi Diakite		3-6	0-0	0-1	2	3	5	2	6	0	0	0	2	17
30	Jay Huff		2-4	0-2	1-1	0	3	3	1	5	0	0	0	1	12
	Team					1	0	1							
	Totals		30-58	9-25	6-11	8	23	31	7	75	21	6	3	11	200
3FG	6 % 1st Half: 17-31 54.8% 6 % 1st Half: 4-11 36.4% 7 % 1st Half: 1-3 33.3%	2nd		-27 48.1 -14 35.7 -8 62.5	% Gan		0-58 9-25 5-11	36	.7% .0% .5%						Deadball ebounds 2

Officials: Bill Covington, Jr., Raymond E Jr Styons, Tim Nestor Technical fouls: Lehigh-None. Virginia-None. Attendance: 13594

Score by periods	1st	2nd	Total
Lehigh	23	31	54
Virginia	39	36	75

Score tied - 2 times. Lead changed - 0 times.

Paint 10 36

Points LEHIGH VA

 Off
 2nd
 Fast

 T/O
 Chance
 Break

 5
 3
 2

 24
 6
 12

Bench 10 22

Last FG - LEHIGH 2nd-00:47, VA 2nd-01:48. Largest lead - LEHIGH None, VA by 23 2nd-07:58. LEHIGH led for 00:00. VA led for 36:37. Game was tied for 03:23.

Official Basketball Box Score -- Game Totals -- Final Statistics Virginia vs West Virginia

| Vir
 | ginia 61 • 8-1 | |
 |
 | |
 | | | |
 | | | Davidson 6 | 50 • J
 |
|---
---|---|--
--
--
---|--
--
--|--|--|--|--|---|--
--|--|
|
 | | | Total
 | 3-Ptr
 | | Rebou
 | 1 | _ 1 | |
 | | .I | | -
 |
| ##
 | Player | |
 |
 | FT-FTA | Off Def
 | | TP | | TO B
 | | | ## Player |
 |
| 21
33
 | Isaiah Wilkins
Jack Salt | f | 0-2
 | 0-1
0-0
 | 2-3
0-1 | 2 3
0 2
 | | 2
0 | 2
0 |
 | 2 (| | 15 MICHEL
23 ALDRID |
 |
|
 | Devon Hall | с | 7-12
 |
 | 3-4 | 0 2
 | | 19 | |
 | | | 03 GUDMU |
 |
| 00
 | Kyle Guy | g |
 | 2-5
 | | 0 4
 | | 19 | 6 |
 | 0 1 | | 20 PRITCH |
 |
| 05
 | , , | g | 6-17
 | 6-14
 | 0-0 |
 | | 18 | 0 |
 | | | 31 GRADY, |
 |
| 11
 | Ty Jerome | g | 3-4
 | 1-1
 | 2-2 |
 | | 3 | 0 |
 | | _ | 22 MAGAR | ΤΥ, ۱
 |
| 12
 | De'Andre Hunter | | 0-2
 | 0-1
0-1
 | 3-4 | 1 1 0 1
 | | | |
 | 0 0 | | 24 COLLIN |
 |
| 23
 | Nigel Johnson | |
 |
 | 1-2 |
 | | 1 | 0 |
 | 0 1 | | 25 JONES, |
 |
| 25
 | Mamadi Diakite | | 3-5
 | 0-0
 | 3-3 | 2 3
1 3
 | | 9 | 0 | 0
2
 | 2 2 | 2 29 | 32 REIGEL, | Rus
 |
|
 | Team | | 10.40
 | 0.22
 | 14.10 | -
 | | 61 | 11 |
 | 4 [| 200 | Team
Totals |
 |
|
 | Totals | | 19-46
 | 9-23
 | 14-19 | 6 21
 | 27 17 | 61 | 11 | 14
 | 4 5 | 5 200 | |
 |
| 3FG
 | 6 % 1st Half: 6-21 28.6
6 % 1st Half: 2-11 18.2 | 2% 2nd | d half: 13
d half: 7-
 | -12 58.3
 | 3% Gan | ne: 19-4
ne: 9-23
 | 3 39.1% | | |
 | | Deadbal
Rebound | FG % 1st Ha
3FG % 1st Ha
FT % 1st Ha | f: 5-
 |
|
 | [™] % 1st Half: 12-16 75.0 | | d half: 2
 | -3 66.7
 | 7% Gan | ne: 14-1
 | 9 73.7% | | |
 | | 1,1 | Virginia 80 |
 |
|
 | - | | Total
 | 3-Ptr
 | FT-FTA | Rebou
Off Def
 | 1 | TP | Δ | то в
 | Ik St | I Min | ## Player | lillein
 |
| ##
15
 | Player
West, Lamont | f | 7-13
 | 4-9
 | 4-4 | 2 2
 | | 22 | 0 |
 | 0 (| <u> </u> | 21 Isaiah V
33 Jack Sa |
 |
| 21
 | Harris, Wesley | f | 2-2
 | 1-1
 | 0-0 | 1 2
 | | 5 | 0 |
 | 1 1 | | 00 Devon H |
 |
| 21
50
 | Konate, Sagaba | f | 0-4
 | 0-0
 | 0-0 | 1 7
 | | 0 | 1 |
 | 2 (| | 05 Kyle Gu |
 |
| 50
02
 | Carter, Jevon | g | 6-12
 | 2-4
 | 9-10 | 1 9
 | | 23 | 7 |
 | 0 2 | | 11 Ty Jeron | ne
 |
| 02
 | Miles Jr., Daxter | g | 4-13
 | 1-6
 | 3-4 | 1 1
 | | 12 | 4 |
 | 0 2 | | 02 Justice |
 |
| 04
 | Bolden, James | y | 2-3
 | 2-3
 | 0-0 | 0 1
 | | 6 | 0 |
 | 0 1 | | 10 Trevon |
 |
|
 | Allen, Teddy | | 0-0
 | 0-0
 | 0-0 | 0 1
 | | 0 | 0 |
 | 0 0 | | 12 De'Andr
23 Nigel Jo |
 |
| 13
 | Harler, Chase | | 0-3
 | 0-2
 | 0-0 | 0 1
 | | 0 | 0 |
 | 0 0 | | 23 Niger Jo
24 Marco A |
 |
| 25
 | Bender, Maciej | | 0-0
 | 0-0
 | 0-0 | 0 0
 | | 0 | 0 |
 | 0 0 | | 25 Mamadi |
 |
| -5
 | Team | |
 | 5.0
 | | 1 1
 | | Ŭ | 5 | 5
 | 5 (| | 30 Jay Huf |
 |
| -
 | Totals | | 21-50
 | 10-25
 | 16-18 | 7 25
 | | 68 | 12 | 10
 | 3 6 | 5 200 | 45 Austin k |
 |
| -
 | | |
 | •
 | |
 | | 50 | |
 | - ` | | Team |
 |
|
 | 6 % 1st Half: 11-29 37.9
6 % 1st Half: 4-14 28.6 | | d half: 10
d half: 6-
 |
 | |
 | 0 42.0%
5 40.0% | | |
 | | Deadbal
Rebound | Totals |
 |
|
 | | | 1 hair: 6-
1 haif: 13
 |
 | |
 | .5 40.0%
.8 88.9% | | |
 | | 2 | FG % 1st Ha |
 |
|
 | | |
 |
 | oun |
 | | | |
 | | | 3FG % 1st Ha
FT % 1st Ha |
 |
| Tech
 | cials: Roger Ayers, Ron Gro
nnical fouls: Virginia-None. | |
 |
 | |
 | | | |
 | | | Officials: Ron (|
 |
|
 | ndance: 12816 | |
 | <u> </u>
 | |
 | | | | _
 | _ | | Technical fouls
Attendance: 13 | : Davi
 |
|
 | re by periods | 1st |
 | otal
 | | Poir
 | In
nts Pair | | | 2nd
nance
 | Fast
Break | Bench | Score by per | ods
 |
| _
 | jinia
at Virginia | 26 |
 | 51
 | | VA
 | 14 | 1 | 2 | 5
 | 0 | 13 | Davidson |
 |
| we
 | st Virginia | 29 | 39 G
 | 58
 | | WV
 | 'U 8 | 1 | 7 | 7
 | 0 | 6 | Virginia |
 |
| lact
 | | 1 02 50 |
 |
 | |
 | | Score ti | ied - 4 | times
 | | | |
 |
| Lasi
 | FG - VA 2nd-00:16. WVU 2nd | D-UZ:59 |
 |
 | |
 | | | |
 | | | |
 |
| Larg
 | FG - VA 2nd-00:16, WVU 2nd
est lead - VA by 3 1st-07:18,
ed for 02:57. WVU led for 35: | WVU by |
 |
 | |
 | | Lead ch | |
 | nes. | | Last FG - DAV 2
Largest lead - D
DAV led for 11:5 | AV by i
 |
| Larg
VA le
 | est lead - VA by 3 1st-07:18,
ed for 02:57. WVU led for 35: | WVU by
27. Gam | ne was tied
 | l for 01:35
 | |
 | | | |
 | nes. | |
Largest lead - DAV led for 11:5 | AV by 8
4. VA
 |
| Larg
VA le
Off
Sav
 | est lead - VA by 3 1st-07:18,
ed for 02:57. WVU led for 35:
icial Basketball Box
vannah State vs Virg | WVU by
27. Gam
Scor
ginia | e Gar
 | i for 01:35
 | als Fi | nal Sta
 | | | |
 | nes. | | Largest lead - DA
DAV led for 11:5
Official Bas
Hampton V | AV by 8
4. VA
sketi
s Vii
 |
| Larg
VA le
Off
Sav
12,
 | est lead - VA by 3 1st-07:18,
ad for 02:57. WVU led for 35:
icial Basketball Box
vannah State vs Virg
/19/17 7 p.m. at Ch | WVU by
27. Gam
Scor
ginia
harlott | e Gar
 | i for 01:35
 | als Fi | nal Sta
 | | | |
 | nes. | | Largest lead - DAV
DAV led for 11:5
Official Bas
Hampton v
12/22/17 | sketi
sketi
sVi
7 p.1
 |
| Larg
VA le
Off
Sav
12,
Sa
 | est lead - VA by 3 1st-07:18,
ed for 02:57. WVU led for 35:
icial Basketball Box
/annah State vs Virg
/19/17 7 p.m. at Ch
vannah State 47 • 3 | WVU by
27. Gam
Scor
ginia
harlott | e Gar
tesville,
Total
 | i for 01:35
me Tota
, Va. (J
3-Ptr
 | als Fi
PJ) | Rebou
 | ntistics | Lead ch | nanged | - 8 tin
 | | 1 | Largest lead - D.
DAV led for 11:5
Official Ba:
Hampton v
12/22/17
Hampton 4 | sketi
sketi
sVi
7 p.1
 |
| Larg
VA le
Off
Sav
12,
Sa
 | est lead - VA by 3 1st-07:18,
ed for 02:57. WVU led for 35:
icial Basketball Box
vannah State vs Viry
/19/17 7 p.m. at Ch
vannah State 47 • 3
Player | WVU by
27. Gam
Scor
ginia
1arlot
3-11 | e Gar
tesville,
Total
 | ne Tota
, Va. (J
^{3-Ptr}
FG-FGA
 | als Fi
PJ)
 FT-FTA | Rebou
Off Def
 | nds
Tot PF | Lead ch | A | - 8 tin
 | lk St | | Largest lead - D.
DAV led for 11:5
Official Bas
Hampton v
12/22/17
Hampton 4
Player | 4. vA
4. vA
sketl
vs Vin
7 p.n
18 ●
 |
| Larg
VA le
Off
Sav
12,
Sa
**
 | est lead - VA by 3 1st-07:18,
ed for 02:57. WVU led for 35:
icial Basketball Box
vannah State vs Virg
19/17 7 p.m. at Ch
vannah State 47 • 3
Player
JENKINS,Javaris | WVU by
27. Gam
sc Score
ginia
narlott
3-11 | e Gar
tesville,
Total
FG-FGA
1-8
 | i for 01:35
me Tota
, Va. (J
3-Ptr
FG-FGA
0-7
 | als Fi
PJ)
FT-FTA
0-0 | Rebou
Off Def
1 2
 | nds
Tot PF
3 3 | Lead ch | A
0 | - 8 tin
<u>TO B</u>
2
 | <u>lk St</u> | 21 | Largest lead - D.
DAV led for 11:5
Official Bas
Hampton v
12/22/17
Hampton 4
Player
22 BARNES | 4. vA
4. vA
sketl
vs Vin
7 p.1
18 ●
 |
| Larg
VA le
Offf
Sav
12,
Sa
##
05
10
 | est lead - VA by 3 1st-07:18,
ed for 02:57. WVU led for 35:
icial Basketball Box
vannah State vs Viry
/19/17 7 p.m. at Ch
vannah State 47 • 3
Player | WVU by
27. Gam
G Scorr
ginia
narlott
3-11 | e Gar
tesville,
Total
 | ne Tota
, Va. (J
^{3-Ptr}
FG-FGA
 | als Fi
PJ)
 FT-FTA | Rebou
Off Def
 | nds
Tot PF
3 3
4 2 | Lead ch | A | - 8 tin
TO B
2
1
 | lk St |) 21
. 17 | Largest lead - D.
DAV led for 11:5
Official Bas
Hampton v
12/22/17
Hampton 4
Player
22 BARNES
02 MARROV
04 HECKST | AV by 8
4. VA
sketl
's Vin
7 p.1
18 •
, Trev
V, Jer
ALL, (
 |
| Larg
VA le
Offf
Sav
12,
Sa
^{##}
05
10
01
03
 | est lead - VA by 3 1st-07:18,
ad for 02:57. WVU led for 35:
icial Basketball Box
rannah State vs Virg
/19/17 7 p.m. at Ch
vannah State 47 • 3
Player
JENKINS,Javaris
GLENN,Maricus
DASENT,Austin
SELLERS,Zach | WVU by
27. Gam
ginia
narlott
3-11
f
c
g
g | e vas tied
e Gar
tesville,
Total
FG-FGA
1-8
0-0
1-5
1-6
 | i for 01:35
me Tota
, Va. (J
3-Ptr
FG-FGA
0-7
0-0
0-3
1-2
 | FT-FTA
0-0
1-2
0-0
0-0 | Rebou
Off Def
1 2
1 3
0 1
0 2
 | nds
Tot PF
3 3
4 2
1 0
2 3 | TP
2
1
2
3 | A
0
0
2
2 | - 8 tin
TO B
2
1
1
2
 | Ik St
0 0
0 1
0 1
0 0 |) 21
17
21
21
25 | Largest lead - D.
DAV led for 11:5
Official Ba:
Hampton v
12/22/17
Hampton 4
Player
22 BARNES
02 MARROV
04 HECKST
23 FISHER, | AV by 8
4. VA
sketl
s Vin
7 p.1
18 •
, Trev
V, Jer
ALL, (
Kalin
 |
| Larg
VA le
Offf
Sav
12,
Sa
##
05
10
01
03
22
 | est lead - VA by 3 1st-07:18,
ed for 02:57. WVU led for 35:
icial Basketball Box
/annah State vs Virg
/19/17 7 p.m. at Ch
vannah State 47 • 3
Player
JENKINS,Javaris
GLENN,Maricus
DASENT,Austin
SELLERS,Zach
MCCLANAHAN,Dexte | WVU by
27. Gam
ginia
narlott
3-11
f
c
g
g | e Gar
tesville,
FG-FGA
1-8
0-0
1-5
1-6
2-9
 | i for 01:35
me Tota
, Va. (J
3-Ptr
FG-FGA
0-7
0-7
0-3
1-2
2-5
 | FT-FTA
0-0
1-2
0-0
0-0
2-2 | Rebour
Off Def
1 2
1 3
0 1
0 2
2 0
 | nds
Tot PF
3 3
4 2
1 2
2 3
2 1 | TP
2
1
2
3
8 | A
0
0
2
2
0 | - 8 tin
2
1
2
1
2
1
 | Ik St
0 0
0 1
0 1
0 0 |) 21
17
21
21
25
25
24 | Largest lead - D.
DAV led for 11:5
Official Bas
Hampton v
12/22/17
Hampton 4
Player
22 BARNES
20 MARQ0
04 HECKST
23 FISHER,
25 MITCHEI | AV by 8
4. VA
sketl
s Vin
7 p.1
18 •
, Trev
V, Jer
ALL, (k
Kalin
L, Ak
 |
| Larg
VA le
Off
Sav
12,
Sa
^{##}
05
10
01
03
22
02
 | est lead - VA by 3 1st-07:18,
ed for 02:57. WVU led for 35:
icial Basketball Box
vannah State vs Viry
/19/17 7 p.m. at Ch
vannah State 47 • 3
Player
JENKINS, Javaris
GLENN, Maricus
DASENT, Austin
SELLERS, Zach
MCCLANAHAN, Dexte
ORIZU, Ralueke | WVU by
27. Gam
ginia
narlott
3-11
f
c
g
g | e Gar
tesville,
Total
FG-FGA
1-8
0-0
1-5
1-6
2-9
1-3
 | i for 01:35
me Tota
, Va. (J
<u>3-Ptr</u>
<u>FG-FGA</u>
0-7
0-0
0-3
1-2
2-5
0-0
 | FT-FTA
0-0
1-2
0-0
0-0
2-2
0-0 | Rebour
Off Def
1 2
1 3
0 1
0 2
2 0
2 5
 | nds
Tot PF
3 3
4 2
1 0
2 3
2 1
7 3 | TP
2
1
2
3
8
2 | A
0
0
2
2
0
0 | - 8 tin
TO B
2
1
1
2
1
1
1
1
 | lk St
0 0
0 1
0 1
0 0
1
0 0
0 0
1 2 |) 21
17
21
25
25
24
2 21 | Largest lead - D.
DAV led for 11:5
Official Ba:
Hampton v
12/22/17
Hampton 4
Player
22 BARNES
20 MARC0
04 HECKST
23 FISHER,
25 MITCHEI
00 CARLIYU
01 TRENT-5 | AV by 8
4. VA
sketl
rs Vin
7 p.1
18 •
, Trev
V, Jer
ALL, Q
Kalin
L, Ak
E, Jae
 |
| Larg
VA le
Off
Sav
12,
Sa
10
01
03
22
02
04
 | est lead - VA by 3 1st-07:18,
ed for 02:57. WVU led for 35:
icial Basketball Box
/annah State vs Virg
/19/17 7 p.m. at Ch
vannah State 47 • 3
Player
JENKINS,Javaris
GLENN,Maricus
DASENT,Austin
SELLERS,Zach
MCCLANAHAN,Dexte | WVU by
27. Gam
ginia
narlott
3-11
f
c
g
g | e Gar
tesville,
FG-FGA
1-8
0-0
1-5
1-6
2-9
 | i for 01:35
me Tota
, Va. (J
3-Ptr
FG-FGA
0-7
0-7
0-3
1-2
2-5
 | FT-FTA
0-0
1-2
0-0
0-0
2-2 | Rebour
Off Def
1 2
1 3
0 1
0 2
2 0
 | nds
Tot PF
3 3
4 2
1 0
2 3
4 2
1 0
2 1
7 3
2 2 | TP
2
1
2
3
8 | A
0
0
2
2
0 | - 8 tin
TO B
2
1
1
2
1
1
3
 | Ik St
0 0
0 1
0 1
0 0 | 21
17
21
25
24
221
19 | Largest lead - D.
DAV led for 11:5
Official Ba:
Hampton V
12/22/17
Hampton 4
Player
22 BARNES
02 MARROV
04 HECKST
23 FISHER,
25 MITCHE
00 CARLIYL
01 TRENT-5
03 CARVER | AV by 8
4. VA
sketl
's Vin
7 p.1
18 •
, Trev
V, Jer
ALL, OK
E, Jae
STREE
, Trey
 |
| Larg
VA le
Off
Sav
12,
Sa
10
01
03
22
02
04
 | est lead - VA by 3 1st-07:18,
ad for 02:57. WVU led for 35:
icial Basketball Box
rannah State vs Virg
19/17 7 p.m. at Ch
vannah State 47 • 3
<u>Player</u>
JENKINS,Javaris
GLENN,Maricus
DASENT,Austin
SELLERS,Zach
MCCLANAHAN,Dexte
GRANT,John
FENNER,Alante
CABEZA,Jahir | WVU by
27. Gam
ginia
narlott
3-11
f
c
g
g | rotal
FG-FGA
1-8
0-0
1-5
1-6
2-9
1-3
7-12
1-6
0-1
 | i for 01:35
me Tota
, Va. (J
FG-FGA
0-7
0-0
0-3
1-2
2-5
0-0
7-12
0-2
0-2
0-1
 | FT-FTA
0-0
1-2
0-0
0-0
2-2
0-0
1-1
0-0
0-0
0-0
0-0
0-0 | Rebou
Off Def
1 2
1 3
0 1
0 2
2 0
2 5
0 2
0 1
0 1
0 1
 | nds
Tot PF
3 3 2
1 0
2 1
7 3
2 2
1 1
7 3
2 2
1 1
1 1 | TP
2
1
2
3
8
2
2
2
2
0 | A
0
0
2
2
0
0
0
2
3 | - 8 tin
TO B
2
1
1
2
1
1
3
2
2
2
 | Ik St 0 1 0 1 1 0 1 1 1 1 |) 21
17
21
25
24
221
19
29
19
14 | Largest lead - D.
DAV led for 11:5
Official Ba:
Hampton v
12/22/17
Hampton 4
Player
22 BARNES
20 MARC0
04 HECKST
23 FISHER,
25 MITCHEI
00 CARLIYU
01 TRENT-5 | AV by 3
4.
VA
sketl
sketl
sketl
sketl
sketl
sketl
sketl
sketl
sketl
sketl
sketl
sketl
sketl
sketl
sketl
sketl
sketl
sketl
sketl
sketl
sketl
sketl
sketl
sketl
sketl
sketl
sketl
sketl
sketl
sketl
sketl
sketl
sketl
sketl
sketl
sketl
sketl
sketl
sketl
sketl
sketl
sketl
sketl
sketl
sketl
sketl
sketl
sketl
sketl
sketl
sketl
sketl
sketl
sketl
sketl
sketl
sketl
sketl
sketl
sketl
sketl
sketl
sketl
sketl
sketl
sketl
sketl
sketl
sketl
sketl
sketl
sketl
sketl
sketl
sketl
sketl
sketl
sketl
sketl
sketl
sketl
sketl
sketl
sketl
sketl
sketl
sketl
sketl
sketl
sketl
sketl
sketl
sketl
sketl
sketl
sketl
sketl
sketl
sketl
sketl
sketl
sketl
sketl
sketl
sketl
sketl
sketl
sketl
sketl
sketl
sketl
sketl
sketl
sketl
sketl
sketl
sketl
sketl
sketl
sketl
sketl
sketl
sketl
sketl
sketl
sketl
sketl
sketl
sketl
sketl
sketl
sketl
sketl
sketl
sketl
sketl
sketl
sketl
sketl
sketl
sketl
sketl
sketl
sketl
sketl
sketl
sketl
sketl
sketl
sketl
sketl
sketl
sketl
sketl
sketl
sketl
sketl
sketl
sketl
sketl
sketl
sketl
sketl
sketl
sketl
sketl
sketl
sketl
sketl
sketl
sketl
sketl
sketl
sketl
sketl
sketl
sketl
sketl
sketl
sketl
sketl
sketl
sketl
sketl
sketl
sketl
sketl
sketl
sketl
sketl
sketl
sketl
sketl
sketl
sketl
sketl
sketl
sketl
sketl
sketl
sketl
sketl
sketl
sketl
sketl
sketl
sketl
sketl
sketl
sketl
sketl
sketl
sketl
sketl
sketl
sketl
sketl
sketl
sketl
sketl
sketl
sketl
sketl
sketl
sketl
sketl |
| Larg
VA le
Offf
Sav
12,
Sa
*#
05
10
01
03
22
02
04
14
30
32
 | est lead - VA by 3 1st-07:18,
ed for 02:57. WVU led for 35:
icial Basketball Box
yannah State vs Virg
/19/17 7 p.m. at Ch
vannah State 47 • 3
Player
JENKINS,Javaris
GLENN,Maricus
DASENT,Austin
SELLERS,Zach
MCCLANAHAN,Dexte
ORIZU,Ralueke
GRANT,John
FENNER,Alante
CABEZA,Jahir
DUBOSE,Chris | WVU by
27. Gam
ginia
narlott
3-11
f
c
g
g | e Gar
tesville,
FG-FGA
1-8
0-0
1-5
1-6
2-9
1-3
7-12
1-6
0-1
1-3
 | i for 01:35
me Tota
, Va. (J
3-Ptr
FG-FGA
0-7
0-0
0-3
1-2
2-5
0-0
7-12
0-2
0-1
1-3
 | FT-FTA
0-0
1-2
0-0
0-0
2-2
0-0
1-1
0-0
0-0
0-0 | Rebout Off Def 1 2 1 3 0 1 2 0 2 0 2 5 0 2 0 1 0 1 0 1 0 1 0 1 0 1 0 0
 | nds
Tot PF
3 3
4 2
1 0
2 3
4 2
1 0
2 3
2 1
7 3
2 2
1 1
0
0 0
0 0 | TP
2
1
2
3
8
2
2
2
2
2
2
0
3 | A
0
0
2
2
0
0
0
0
2
3
0
0 | - 8 tin
TO
B
2
1
1
2
1
1
3
2
1
1
3
2
1 | Ik St 0 0 0 1 0 0 1 0 0 2 1 1 0 0 | 21
17
21
25
24
221
19
19
19
14
0 6 | Largest lead - D.
DAV led for 11:5
Official Bas
Hampton 4
12/22/17
Hampton 4
Player
22 BARNE5
02 MARROV
04 HECKST
23 FISHER,
25 MITCHE
00 CARLIYL
01 TRENT-5
03 CARVER
11 HOUSTC
24 COLBER
31 WILSON | AV by 4
4. VA
sketl
s Vin
7 p.1
18 •
, Trey
V, Jer
ALL, (
Kalin
L, Ak
E, Jaa
E, Jaa
STREE
, Trey
N, Tr
T, Au:
-FISH
 |
| Larg
VA le
Off
Sav
12,
Sa
##
05
10
01
03
22
02
04
14
30
32
 | est lead - VA by 3 1st-07:18,
ed for 02:57. WVU led for 35:
icial Basketball Box
vannah State vs Virg
/19/17 7 p.m. at Ch
vannah State 47 • 3
Player
JENKINS,Javaris
GLENN,Maricus
DASENT,Austin
SELLERS,Zach
MCCLANAHAN,Dexte
ORIZU,Ralueke
GRANT,John
FENNER,Alante
CABEZA,Jahir
DUBOSE,Chris
EVANS,Tyrlik | WVU by
27. Gam
ginia
narlott
3-11
f
c
g
g | rotal
FG-FGA
1-8
0-0
1-5
1-6
2-9
1-3
7-12
1-6
0-1
 | i for 01:35
me Tota
, Va. (J
FG-FGA
0-7
0-0
0-3
1-2
2-5
0-0
7-12
0-2
0-2
0-1
 | FT-FTA
0-0
1-2
0-0
0-0
2-2
0-0
1-1
0-0
0-0
0-0
0-0
0-0 | Rebou
Off Def
1 2
1 3
0 1
0 2
2 0
2 5
0 2
0 1
0 1
0 1
0 0
0 3
 | ntistics | TP
2
1
2
3
8
2
2
2
2
0 | A
0
0
2
2
0
0
0
2
3 | - 8 tin
TO
B
2
1
1
2
1
3
2
1
2
1
2
1
2
1
2
1
2
1
2
1
2
1
2
1
2
1
2
1
2
1
2
1
2
1
2
1
2
1
2
2
1
2
2
1
2
2
1
2
2
1
2
2
1
2
2
1
2
2
2
1
2
2
2
1
2
2
2
2
2
2
2
2
2
2
2
2
2 | Ik St 0 1 0 1 1 0 1 1 1 1 | 21
17
21
25
24
221
19
19
19
19
14
0 6 | Largest lead - D:
DAV led for 11:5
Official Bas:
Hampton v
12/22/17
Hampton v
22 BARNES
22 BARNES
20 MARROU
44 HECKST
23 FISHER,
25 MITCHE
00 CARLIY,
01 TRENT-5
03 CARVER
11 HOUSTO
4 COLBER
31 WILSON
33 BRACEY | AV by 3
44. VA
sketl
s Vin
7 p.1
18 •
, Trever
ALL, (A
Kalin
LL, Ak
E, Jac
TREE
, Treyer
N, Tr
-FISH
, Lysa
 |
| arg
VA le
Off
Sav
12,
Sav
##
05
10
01
03
22
02
04
14
30
32
 | est lead - VA by 3 1st-07:18,
ad for 02:57. WVU led for 35:
icial Basketball Box
yannah State vs Virg
/19/17 7 p.m. at Ch
vannah State 47 • 3
Player
JENKINS,Javaris
GLENN,Maricus
DASENT,Austin
SELLERS,Zach
MCCLANAHAN,Dexte
ORIZU,Ralueke
GRANT,John
FENNER,Alante
CABEZA,Jahir
DUBOSE,Chris
EVANS,Ty'lik
Team | WVU by
27. Gam
ginia
narlott
3-11
f
c
g
g | e Gar
tesville,
FG-FGA
1-8
0-0
1-5
1-6
2-9
1-3
7-12
1-6
0-1
1-3
1-4
 | i for 01:35
ne Tota
, Va. (J
3-Ptr
FG-FGA
0-7
0-0
0-3
1-2
2-5
0-0
7-12
0-2
0-1
1-3
0-2
 | FT-FTA
0-0
1-2
0-0
2-2
0-0
1-1
0-0
0-0
0-0
0-0
0-0
0-0 | Rebou
Off Def
1 2
1 3
0 1
2 0 2
2 0
2 5
0 2
0 1
0 1
0 1
0 3
0 3
4 1
 | nds
Tot PF
3 3
4 2
1 0
2 3
2 2
1 1
7 3
2 2
1 1
1 1
1 0
0 0
3 3
5 | TP
2
1
2
2
2
2
2
2
2
0
3
3
2
2
2
2
0
3
2 | A
0
0
2
2
0
0
0
2
3
0
0
2
3
0
2 | - 8 tin
TO
B
2
1
1
2
1
1
3
2
2
1
2
1
2
1
2
1
2 | Ik St 0 0 0 1 0 0 1 1 0 2 1 1 0 0 0 1 0 0 1 1 0 0 0 1 |) 21
17
21
25
24
22
19
19
19
14
0 6
13 | Largest lead - D.
DAV led for 11:5
Official Bas
Hampton 4
12/22/17
Hampton 4
Player
22 BARNE5
02 MARROV
04 HECKST
23 FISHER,
25 MITCHE
00 CARLIYL
01 TRENT-5
03 CARVER
11 HOUSTC
24 COLBER
31 WILSON | AV by 3
44. VA
sketl
s Vin
7 p.1
18 •
, Trever
ALL, (A
Kalin
LL, Ak
E, Jac
TREE
, Treyer
N, Tr
-FISH
, Lysa
 |
| arg
/A le
Off
Sav
12,
Sa
##
05
10
01
03
22
04
14
30
32
55
FC
 | est lead - VA by 3 1st-07:18,
ed for 02:57. WVU led for 35:
icial Basketball Box
yannah State vs Virg
/19/17 7 p.m. at Ch
vannah State 47 • 3
Player
JENKINS, Javaris
GLENN, Maricus
DASENT, Austin
SELLERS, Zach
MCCLANAHAN, Dexte
ORIZU, Ralueke
GRANT, John
FENNER, Alante
CABEZA, Jahir
DUBOSE, Chris
EVANS, Ty'lik
Team
Totals | WVU by
227. Gam
ginia
harlott
3-11
f
f
g
g
g
g
g
r
g
g
m
g
g
2r
g | rotal
FG-FGA
1-8
0-0
1-5
1-6
2-9
1-3
7-12
1-6
0-1
1-3
1-4
16-57
16alf: 9
 | i for 01:35
me Tota
, Va. (J
3-Ptr
FG-FGA
0-7
0-0
0-3
1-2
2-5
0-0
7-12
0-2
0-1
1-3
0-2
11-37
30 30.0
 | FT-FTA 0-0 1-2 0-0 2-2 0-0 1-1 0-0 1-1 0-0 1-4 0-0 1-5 0% Gan | Rebout
Off Def
1 2
1 3
0 1
0 2
2 0
2 5
0 2
0 1
0 1
0 0
0 3
4 1
10 21
ne: 16-5
 | nds
Tot PF
3 3 3
4 2
1 0
2 1
7 3
2 1
1 1
0 0
0 0
0 0
3 3
5
31 18
7 28.1% | TP
2
1
2
3
8
2
2
2
2
2
2
0
3 | A
0
0
2
2
0
0
0
2
3
0
0
2
3
0
2 | - 8 tin
TO
B
2
1
1
2
1
1
3
2
2
1
2
1
2
1
2
1 | Ik St 0 0 0 1 0 0 1 1 0 1 1 0 0 1 1 0 0 1 |) 21
17
21
25
24
221
19
219
19
219
14
0 6
13
3 200
Deadbal | Largest lead - D.
DAV led for 11:5
Official Bas
Hampton v
12/22/17
Hampton 4
Player
22 BARNES
02 MARROV
44 HCKST
23 FISHER,
25 MITCHE
03 CARVER
11 HOUSTO
24 COLBER
31 WILSON
33 BRACEY
45 MARSH4
Team
Totals | AV by 8
4. VA
sketl
s Vin
7 p.1
48 •
, Trev
V, Jer
ALL, C
Kalin
LL, Ak
E, Jae
GTREE
T, Tev
T, Tau
-FISH
, Lysa
LL III
 |
| Larg
VA le
Offf
Sav
12,
Sar
**
05
10
01
03
22
02
04
14
30
32
55
FG
3FG
FG
 | est lead - VA by 3 1st-07:18,
ed for 02:57. WVU led for 35:
icial Basketball Box
yannah State vs Virg
/19/17 7 p.m. at Ch
vannah State 47 • 3
Player
JENKINS, Javaris
GLENN, Maricus
DASENT, Austin
SELLERS, Zach
MCCLANAHAN, Dexte
ORIZU, Ralueke
GRANT, John
FENNER, Alante
CABEZA, Jahir
DUBOSE, Chris
EVANS, Ty'lik
Team
Totals
% 1st Half: 7-27 25.9
% 1st Half: 7-27 25.9 | WVU by
227. Garr
c Scorr
c Scorr
ararlott
3-11
f
f
c
g
g
g
g
g
g
g
g
g
g
g
g
g
g
g
g
g | e Gar
tesville,
Total
FG-FGA
1-8
0-0
1-3
7-12
1-6
0-1
1-3
1-4
16-57
half: 7-
 | i for 01:35
me Tota
, Va. (J
3-Ptr
FG-FGA
0-7
0-0
0-3
1-2
2-5
0-0
7-12
0-2
0-1
1-3
0-2
11-37
30 30.0
 | FT-FTA 0-0 1-2 0-0 2-2 0-0 2-2 0-0 0-0 0-0 2-2 0-0 0.0% Gan 3% 100 | Rebou
Off Def
1 2
1 3
0 1
0 2
2 0
2 0
2 0
2 0
1 0
2 0
1 0
2 1
3 1
4 1
1 0
2 1
3 1
1 0
2 1
3 1
1 0
2 1
3 1
1 0
1 0
2 1
3 1
1 0
2 1
0 1
1 0
1 0
2 1
0 1
1 0
1 0
2 0
0 1
1 0
1 0
1 0
1 0
1 0
1 0
1
 | nds
T T PF
T T PF
3 4 2
1 0
2 3
2 2
1 1
7 3
2 2
1 1
1 0
0 0
3 3
5
3 1
1 18
7 28.1%
7 29.7% | TP
2
1
2
2
2
2
2
2
2
0
3
3
2
2
2
2
0
3
2 | A
0
0
2
2
0
0
0
2
3
0
0
2
3
0
2 | - 8 tin
TO B
2
1
1
2
1
1
3
2
2
1
2
1
2
1
2
1
2
 | Ik St 0 0 0 1 0 0 1 1 0 2 1 1 0 0 0 1 0 0 1 1 0 0 0 1 |) 21
17
21
25
24
21
19
29
19
14
6
13
8 200 | Largest lead - D
DAV led for 11:5
Official Bas
Hampton v
12/22/17
Hampton v
Player
22 BARNES
20 MARROV
44 HECKST
23 FISHER,
25 MITCHE
00 CARLINY
11 TRENT-5
3 CARVER
11 HOUSTC
4 COLBER
31 WILSON
33 BRACEY
45 MARSH4
Team | AV by 4
4. VA
4. VA
sket1
7 p.1
7 p.1
18 •
7 p.1
18 •
18 • |
| arg
/A le
Off
Sav
12,
Sav
##
05
10
01
03
22
04
14
30
32
55
FG
3FG
FG
 | est lead - VA by 3 1st-07:18,
ed for 02:57. WVU led for 35:
icial Basketball Box
yannah State vs Virg
/19/17 7 p.m. at Ch
vannah State 47 • 3
Player
JENKINS, Javaris
GLENN, Maricus
DASENT, Austin
SELLERS, Zach
MCCLANAHAN, Dexte
ORIZU, Ralueke
GRANT, John
FENNER, Alante
CABEZA, Jahir
DUBOSE, Chris
EVANS, Ty lik
Team
Totals
% 1st Half: 7-27 25.9
% 1st Half: 7-27 25.9 | WVU by
227. Garr
c Scorr
c Scorr
ararlott
3-11
f
f
c
g
g
g
g
g
g
g
g
g
g
g
g
g
g
g
g
g | e Gar
tesville,
Total
FG-FGA
1-8
0-0
1-3
7-12
1-6
0-1
1-3
1-4
16-57
half: 7-
 | af for 01:35
me Tota
, Va. (J
3-Ptr
FG-FGA
0-7
0-0
0-3
1-2
0-2
0-2
0-2
0-1
1-3
0-2
0-1
1-37
-30
30.6
-22
31.6
 | FT-FTA 0-0 1-2 0-0 2-2 0-0 2-2 0-0 0-0 2-2 0-0 0-0 2-2 0-0 0.0% Gan 3% Gan 3% Gan 1000000000000000000000000000000000000 | Rebou
Off Def
1 2
1 3
0 1
0 2
2 0
2 0
2 0
2 0
2 0
0 1
0 1
0 1
0 1
0 1
0 1
0 1
0
 | nds
Tot PF
3 3
4 2
1 0
2 3
2 1
7 3
2 2
1 1
7 3
2 2
1 1
1 0
3 3
2 2
1 1
1 0
3 3
3 3
2 2
1 1
1 0
3 3
4 3
5 7
3 1
2 1
1 0
3 3
4 3
5 7
5 8
8 9
8 9
8 9
8 9
8 9
8 9
8 9
8 | TP
2
1
2
2
2
2
2
2
2
0
3
3
2
2
2
2
0
3
2 | A
0
0
2
2
0
0
0
2
3
0
0
2
3
0
2 | - 8 tin
TO
B
2
1
1
2
1
1
3
2
2
1
2
1
2
1
2
1
2 | Ik St 0 0 0 1 0 0 1 1 0 2 1 1 0 0 0 1 0 0 1 1 0 0 0 1 |) 21
17
21
25
24
221
19
219
19
19
19
6
13
8 200
Deadbal
Rebound | Largest lead - D
DAV led for 11:5
Official Bas
Hampton v
12/22/17
Hampton 4
Player
22 BARNES
02 MARROV
44 HCKST
23 FISHER,
25 MITCHE
03 CARVER
11 HOUSTO
44 COLBER
31 WILSON
33 BRACEY
45 MARSH4
Team
Totals
FG % 1st Ha | AV by y
44. VA
44. VA
45. Viii
7 p.1
48 •
7 p.1
48 |
| Larg
VA le
Offf
Sav
12,
Sav
12,
Sav
12,
05
10
01
03
22
02
04
14
30
32
55
55
FC
3FC
3FC
FC
 | est lead - VA by 3 1st-07:18,
ed for 02:57. WVU led for 35:
icial Basketball Box
yannah State vs Virg
/19/17 7 p.m. at Ch
vannah State 47 • 3
Player
JENKINS, Javaris
GLENN, Maricus
DASENT, Austin
SELLERS, Zach
MCCLANAHAN, Dexte
ORIZU, Ralueke
GRANT, John
FENNER, Alante
CABEZA, Jahir
DUBOSE, Chris
EVANS, Ty'lik
Team
Totals
% 1st Half: 7-27 25.9
% 1st Half: 7-27 25.9 | WVU by
227. Garr
c Scorr
c Scorr
ararlott
3-11
f
f
c
g
g
g
g
g
g
g
g
g
g
g
g
g
g
g
g
g | tesville,
Total
FG-FGA
1-8
0-0
1-5
1-6
2-9
1-3
7-12
1-3
7-12
1-3
7-12
1-4
16-57
1 half: 9-
1 half: 1
16-57
 | i for 01:35
me Tota
, Va. (J
3-Ptr
FG-FGA
0-7
0-0
0-3
1-2
2-5
0-0
7-12
0-1
1-3
0-2
11-37
-30
30.0.2
23.16
-1
100
-2
-1
100
-2
-1
100
-2
-1
100
-2
-1
100
-2
-1
100
-2
-1
100
-2
-1
100
-2
-1
100
-2
-1
100
-2
-1
100
-2
-1
100
-2
-1
100
-2
-1
-2
-2
-2
-2
-2
-2
-2
-2
-2
-2
 | FT-FTA 0-0 1-2 0-0 2-2 0-0 2-2 0-0 0-0 2-2 0-0 0-0 2-2 0-0 0.0% Gan 3% Gan 3% Gan 1000000000000000000000000000000000000 | Rebout
Off Def
1 2
1 3
0 1
0 2
2 0
2 5
0 2
0 1
0 1
0 0
0 3
4 1
10 21
ne: 16-5
ne: 1-3
ne: 4-5
Rebout
 | nds
Tot PF
3 3
4 2
1 2 3
2 2 1
1 0
2 2 3
2 2 1
1 7 3
2 2 2
1 1
1 0
0 0 0
3 3
5
31 18
7 28,1%
7 29,7%
80.0%
nds | TP
2
1
2
2
2
2
2
2
2
0
3
3
2
2
2
2
0
3
2 | A
0
0
2
2
0
0
0
2
3
0
0
2
1
1 | - 8 tin
TO
B
2
1
1
2
1
1
3
2
2
1
2
1
2
1
2
1
2 | lk St 0 1 0 1 0 1 1 1 0 0 1 1 3 8 | 21
17
21
25
24
21
19
24
21
19
219
19
19
14
6
13
8
200
Deadbal
Rebound | Largest lead - D
DAV led for 11:5
Official Bas
Hampton 4
12/22/17
Hampton 4
Player
22 BARNES
02 MARROV
04 HECKST
23 FISHER,
25 MITCHE
00 CARLIN
01 TRENT-5
03 CARVER
11 HOUSTC
24 COLBER
11 HOUSTC
24 COLBER
11 HOUSTC
24 COLBER
11 HOUSTC
24 COLBER
11 HOUSTC
24 SARSH
26 W 15t Ha
35 G % 15t Ha
FG % 15t Ha
FT % 15t Ha | AV by y
44. VA
44. VA
45. Viii
7 p.1
48 •
7 p.1
48 |
| Larg
VA le
Off
Sav
12,
05
10
01
03
22
02
04
14
30
32
55
55
FC
3FC
55
FC
3FC
FC
3FC
FC
3FC
75
FC
3FC
75
75 | est lead - VA by 3 1st-07:18,
ed for 02:57. WVU led for 35:
icial Basketball Box
yannah State vs Virg
/19/17 7 p.m. at Ch
vannah State 47 • 3
Player
JENKINS,Javaris
GLENN,Maricus
DASENT,Austin
SELLERS,Zach
MCCLANAHAN,Dexte
ORIZU,Ralueke
GRANT,John
FENNER,Alante
CABEZA,Jahir
DUBOSE,Chris
EVANS,Ty'lik
Team
Totals
% 1st Half: 7-27 25.9
% 1st Half: 7-27 25.9
% 1st Half: 4-15 26.7
% 1st Half: 4-15 26.7 % 1st Half: 4-15 | WWU by:
227. Gam
c Scorr
ginia
narlott
3-11
f c c
g
g
g
g
g
g
er g
er g | e Gar
tesville,
Total
FG-FGA
1-8
0-0
1-5
1-6
0-1
1-5
1-6
0-1
1-3
1-4
16-57
6 half: 9-
6 half: 9-
6 half: 7-
6 half: 9-
7 half: 9- | if for 01:35 me Tota Jane Tota <t< td=""><td>FT-FTA 0-0 1-2 0-0 0-2 0-0 1-1 0-0 0-0 1-1 0-0 0-0 1-1 0-0 0-0 0-0 0-0 0-0 14-5 3% Gan FT-FTA 0-0</td><td>Rebou
Off Def
1 2
1 3
0 1
2 0
2 5
0 2
0 1
0 1
0 0
0 3
4 1
10 21
ne: 16-5
ne: 11-3
ne: 4-5
Rebou
Off Def
2 5</td><td>nds
Tot PF
3 3
4 2
1 0
2 3
2 1
0 2
2 3
1 1
7 2
1 1
1 0
0 0
3 3
3 3
3 3
3 1
1 8
7 28.1%
7 29.7%
5 80.0%
nds
Tot PF
7 0
7 0</td><td>TP
2
1
2
2
2
2
2
2
2
2
0
0
3
2
2
2
0
0
3
2
2
2
0
0
3
2
2
2
0
0
3
2
2
2
2</td><td>A
0
0
2
2
0
0
0
2
3
0
0
2
3
0
2
1
11</td><td>- 8 tin
TO B
2
1
1
2
1
1
2
1
1
2
1
1
2
1
1
1
2
1
1
1
2
1
1
1
2
1
1
1
2
1
1
1
2
1
1
1
2
1
1
1
2
1
1
1
2
1
1
1
2
1
1
1
2
1
1
1
2
1
1
1
1
2
1
1
1
1
1
1
1
1
1
1
1
1
1</td><td>Ik St 0 1 0 1 0 1 1 1 0 1 1 1 0 1 3 8 Ik St</td><td>2 21
17
21
25
24
2 21
19
19
19
19
19
19
19
10
6
13
Beadbal
Rebound
0
15</td><td>Largest lead - D
DAV led for 11:5
Official Bas:
Hampton v
12/22/17
Hampton v
12/22/17
Hampton v
22 BARNES
02 MARROV
44 HCKST
23 FISHER,
25 MITCHE
03 CARLYU,
01 TRENT-5
03 CARVER
11 HOUSTO
44 COLBER
31 WILSON
33 BRACEY
45 MARSH4
Team
Totals
FG % 1st Ha
SFG % 1st Ha
FF % 1st Ha</td><td>AV by y
4. VA
4. VA
5. Vi
7 p.1
48 •
7 p.1
49 •
7 p.1
7
7 •
7 •
7 •
7 •
7 •
7 •
7 •
7 •
7 •
7</td></t<> | FT-FTA 0-0 1-2 0-0 0-2 0-0 1-1 0-0 0-0 1-1 0-0 0-0 1-1 0-0 0-0 0-0 0-0 0-0 14-5 3% Gan FT-FTA 0-0 | Rebou
Off Def
1 2
1 3
0 1
2 0
2 5
0 2
0 1
0 1
0 0
0 3
4 1
10 21
ne: 16-5
ne: 11-3
ne: 4-5
Rebou
Off Def
2 5 | nds
Tot PF
3 3
4 2
1 0
2 3
2 1
0 2
2 3
1 1
7 2
1 1
1 0
0 0
3 3
3 3
3 3
3 1
1 8
7 28.1%
7 29.7%
5 80.0%
nds
Tot PF
7 0
7 0 | TP
2
1
2
2
2
2
2
2
2
2
0
0
3
2
2
2
0
0
3
2
2
2
0
0
3
2
2
2
0
0
3
2
2
2
2 | A
0
0
2
2
0
0
0
2
3
0
0
2
3
0
2
1
11 | - 8 tin
TO B
2
1
1
2
1
1
2
1
1
2
1
1
2
1
1
1
2
1
1
1
2
1
1
1
2
1
1
1
2
1
1
1
2
1
1
1
2
1
1
1
2
1
1
1
2
1
1
1
2
1
1
1
2
1
1
1
2
1
1
1
1
2
1
1
1
1
1
1
1
1
1
1
1
1
1 | Ik St 0 1 0 1 0 1 1 1 0 1 1 1 0 1 3 8 Ik St | 2 21
17
21
25
24
2 21
19
19
19
19
19
19
19
10
6
13
Beadbal
Rebound
0
15 | Largest lead - D
DAV led for 11:5
Official Bas:
Hampton v
12/22/17
Hampton v
12/22/17
Hampton v
22 BARNES
02 MARROV
44 HCKST
23 FISHER,
25 MITCHE
03 CARLYU,
01 TRENT-5
03 CARVER
11 HOUSTO
44 COLBER
31 WILSON
33 BRACEY
45 MARSH4
Team
Totals
FG % 1st Ha
SFG % 1st Ha
FF % 1st Ha | AV by y
4. VA
4. VA
5. Vi
7 p.1
48 •
7 p.1
49 •
7 p.1
7
7 •
7 •
7 •
7 •
7 •
7 •
7 •
7 •
7 •
7 |
| Larg
VA le
Offf
Sav
12,
Sa
4#
05
10
01
03
22
02
04
14
30
32
55
FC
3FC
55
Vir
##
21
33
 | est lead - VA by 3 1st-07:18,
ed for 02:57. WVU led for 35:
icial Basketball Box
rannah State vs Virg
/19/17 7 p.m. at Ch
vannah State 47 • 3
Player
JENKINS,Javaris
GLENN,Maricus
DASENT,Austin
SELLERS,Zach
MCCLANAHAN,Dexte
GRANT,John
FENNER,Alante
CABEZA,Jahir
DUBOSE,Chris
EVANS,Ty'lik
Team
Totals
3% 1st Half: 7-27 25.9
% 1st Half: 3-4 75.0
"gina 78 • 10-1
Player
Isalah Wilkins
Jack Sait | WWU by 227. Gam
c Scorr
ginia
nariott
3-11
f c
g
g
g
g
g
g
g
g
g
g
g
g
g
g
g
g
g
g
g | e Gar
tesville,
Total
FG-FGA
1-8
0-0
1-5
1-6
2-9
1-3
7-12
1-6
0-1
1-3
7-12
1-6
0-1
1-3
1-4
16-57
1 half: 9-
1 half: 9-
1 half: 1
Total
FG-FGA
1-2
4-4
 | if for 01:35 me Tota 3-Ptr FG-FGA 0-7 0-0 1-2 2-5 0-0 7-12 0-1 1-37 -30 30.0.2 2-1 100 3-Ptr FG-FGA 0-0
 | FT-FTA
0-0
1-2
0-0
1-2
0-0
2-2
0-0
1-1
0-0
0-0
0-0
0-0
0-0
0-0 | Rebou
0ff Def
1 2
1 3
0 1
2 0
2 5
0 2
0 1
0 2
5
0 2
0 1
0 0
2 5
0 1
0 2
1 0
2 5
0 1
0 2
2 5
0 1
2 0
0 1
0 2
2 5
0 1
2 1
0 1
2 0
0 2
5
0 1
0 1
2 1
0 2
2 5
0 1
0 1
0 1
0 2
2 5
0 1
0 1
0 1
0 2
2 5
0 1
0 1
0 1
0 1
0 1
0 1
0 1
0 1
 | nds
Tot PF
3 3
4 2
1 0
2 3
2 1
1 0
2 3
2 2
1 1
1 0
0 0
3 5
31 18
7 29.7%
80.0%
nds
Tot PF
7 0
5 0
5 0 | TP
2
1
2
2
2
2
2
2
2
2
0
3
3
2
2
2
0
3
2
2
2
0
3
2
2
2
0
3
2
2
2
2 | A
0
0
2
2
0
0
0
2
2
3
0
0
2
2
1
1 | - 8 tin
TO
B
2
1
1
2
1
1
2
1
2
1
2
1
2
1
1
2
1
1
9
0
0 | Ik St 0 1 0 1 0 1 0 1 0 1 0 1 0 1 0 1 0 1 0 1 0 1 0 1 0 1 0 1 0 1 0 1 3 8 | 21
17
21
25
25
24
21
19
2
19
2
19
2
19
2
19
2
19
2
19 | Largest lead - D
DAV led for 11:5
Official Bas
Hampton 4
12/22/17
Hampton 4
Player
22 BARNES
02 MARROV
04 HECKST
23 FISHER,
25 MITCHE
00 CARLIN
01 TRENT-5
03 CARVER
11 HOUSTC
24 COLBER
11 HOUSTC
24 COLBER
11 HOUSTC
24 COLBER
11 HOUSTC
24 COLBER
11 HOUSTC
24 SARSH
26 W 15t Ha
35 G % 15t Ha
FG % 15t Ha
FT % 15t Ha | AV by y
4. VA
sketi
s Vii
7 p.1
48 •
7 rrev
7 y. Jer
48 •
7 rrev
7 p.1
48 •
7 rrev
7 p.1
48 •
7 rrev
7 p.1
48 •
7 p.1
40 ·
15 ·
16 ·
20 • 1
7 /
7 /
7 /
7 ·
7 ·
7 ·
7 ·
7 ·
7 ·
7 ·
7 · |
| Larg
VA la
Off
Sav
12,
Sa
4#
05
10
01
03
22
02
04
14
30
32
55
FC
3FC
FT
Vir
##
21
33
00
 | est lead - VA by 3 1st-07:18,
ed for 02:57. WVU led for 35:
icial Basketball Box
rannah State vs Virg
/19/17 7 p.m. at Ch
vannah State 47 • 3
Player
JENKINS,Javaris
GLENN,Maricus
DASENT,Austin
SELLERS,Zach
MCCLANAHAN,Dexte
ORIZU,Ralueke
GRANT,John
FENNER,Alante
CABEZA,Jahir
DUBOSE,Chris
EVANS,Ty'lik
Team
Totals
% Ist Half: 7-27 25.9
% Ist Half: 4-15 26.7
% Ist Half: 4-15 26.7
% Ist Half: 4-15 26.7
% Ist Half: 3-4 75.0
rginia 78 • 10-1
Player
Isaiah Wilkins
Jack Salt
Devon Hall | WVU by
227. Gam
c Scorr
ginia
arlott
f c
c
g
g
g
9
?r
g
?
?
?
?
?
?
?
?
?
?
?
?
?
?
?
?
? | e Gar
tesville,
Total
FG-FGA
1-8
0-1
-5
1-6
2-9
1-3
7-12
1-6
0-1
1-3
1-4
16-57
1-61
0-1
1-3
1-4
16-57
d half: 9-
d half: 9-
d half: 1
Total
FG-FGA
1-2
d half: 2
4-4
3-6
 | i for 01:35
me Tota
, Va. (J
3-Ptr
FG-FGA
0-7
0-7
0-3
1-2
2-5
0-0
7-12
0-2
0-1
1-3
0-2
11-37
3-0-2
11-37
3-0-2
3-0-1
1-37
-100
-2
-110
-2
-2
-110
-2
-110
-2
-2
-110
-2
-2
-110
-2
-110
-2
-2
-110
-2
-2
-2
-2
-2
-2
-2
-2
-2
-2
 | FT-FTA 0-0 1-2 0-0 2-2 0-0 1-1 0-0 1-1 0-0 4-5 9% 6ana 0.0 4-5 9% 6ana 0.0 6-0 2-4 0-0 0-0 | Rebou Off Def 1 2 1 3 1 2 2 0 2 0 1 0 2 0 1 0 1 0 2 0 1 0 3 4 1 10 10 0 3 4 1 10 1 10 10 1 0 3 4 1 0 3
 | nds
Tot PF
3 3 4 2
1 0
2 3
4 2
1 0
2 3
2 2
1 1
7 3
2 2
1 1
1 0
0 0
0 0
3 3
3
5
31 18
7 29.7%
80.0%
nds
Tot PF
7 0
5 0
5 0
5 0
5 0
5 0
5 0
5 0
5 | TP
2
1
2
2
2
2
2
2
2
2
2
2
2
2
2
2
2
2
2 | A
0
0
2
2
0
0
0
2
2
3
0
0
2
2
3
0
0
2
2
1
1 | - 8 tin
TO
B
2
1
1
2
1
2
1
2
1
2
1
2
1
1
2
1
1
2
1
1
2
1
1
2
1
1
2
1
1
5
2
1
1
5
2
1
1
5
2
1
1
5
2
1
1
5
2
1
1
5
2
1
1
5
2
1
1
5
5
5
5
5
5
5
5
5
5
5
5
5 | Ik St 0 0 0 0 0 1 0 0 0 0 1 1 0 0 1 3 8 1 1 1 1 1 | 21 17 21 17 21 221 221 19 19 19 14 6 13 Deadbal Rebound 0 1 15 17 20 | Largest lead - D
DAV led for 11:5
DAV led for 11:5
DAV led for 11:5
Official Ba:
Hampton 4
Player
22 BARNES
02 MARROV
04 HECKST
23 FISHER,
25 MITCHE
00 CARLINL
01 TRENT-5
03 CARVER
11 HOUSTOC
24 COLBER
31 WILSON
33 BRACEY
45 MARSHA
Team
Totals
FG % 1st Ha
3FG % 1st Ha
3F | AV by 4. VA
4. VA
4. VA
4. VA
5. Ketl
7. Jan
7. |
| Larg
VA k
Offf
Sav
12,
05
10
01
03
22
02
04
14
30
32
55
FC
3FC
5FC
FT
Vir
##
21
33
00
05
 | est lead - VA by 3 1st-07:18,
ad for 02:57. WVU led for 35:
icial Basketball Box
rannah State vS Virg
19/17 7 pm. at CM
vannah State 47 • 3
Player
JENKINS,Javaris
GLENN,Maricus
DASENT,Austin
SELLERS,Zach
MCCLANAHAN,Dexte
ORIZU,Ralueke
GRANT,John
FENNER,Alauke
GRANT,John
FENNER,Alauke
GRANT,John
FENNER,Alauke
GRANT,John
FENNER,Alauke
GRANT,John
FENNER,Alauke
GRANT,John
FENNER,Alauke
GRANT,John
FENNER,Alauke
GRANT,John
FENNER,Alauke
GRANT,John
FENNER,Alauke
GRANT,John
FENNER,Alauke
GRANT,John
FENNER,Alauke
GRANT,John
FENNER,Alauke
GRANT,John
FENNER,Alauke
GRANT,John
FENNER,Alauke
GRANT,John
FENNER,Alauke
GRANT,John
FENNER,Alauke
GRANT,John
FENNER,Alauke
GRANT,John
FENNER,Alauke
GRANT,John
FENNER,Alauke
GRANT,John
FENNER,Alauke
GRANT,JOH
FENNER,ALAUKE
GRANT,JOH
FENNER,ALAUKE
GRANT,JOH
FENNER,ALAUKE
GRANT,JOH
FENNER,ALAUKE
GRANT,JOH
FENNER,ALAUKE
GRANT,JOH
FENNER,ALAUKE
GRANT,JOH
FENNER,ALAUKE
GRANT,JOH
FENNER,ALAUKE
GRANT,JOH
FENNER,ALAUKE
GRANT,JOH
FENNER,ALAUKE
GRANT,JOH
FENNER,ALAUKE
GRANT,JOH
FENNER,ALAUKE
GRANT,JOH
FENNER,ALAUKE
GRANT,JOH
FENNER,ALAUKE
GRANT,JOH
FENNER,ALAUKE
GRANT,JOH
FENNER,ALAUKE
GRANT,JOH
FENNER,ALAUKE
GRANT,JOH
FENNER,ALAUKE
GRANT,JOH
FENNER,ALAUKE
GRANT,JOH
FENNER,ALAUKE
GRANT,JOH
FENNER,ALAUKE
GRANT,JOH
FENNER,ALAUKE
GRANT,JOH
FENNER,ALAUKE
GRANT,JOH
FENNER,ALAUKE
GRANT,JOH
FENNER,ALAUKE
GRANT,JOH
FENNER,ALAUKE
GRANT,JOH
FENNER,ALAUKE
GRANT,JOH
FENNER,ALAUKE
GRANT,JOH
FENNER,ALAUKE
GRANT,JOH
FENNER,ALAUKE
GRANT,JOH
FENNER,ALAUKE
GRANT,JOH
FENNER,ALAUKE
GRANT,JOH
FENNER,ALAUKE
GRANT,JOH
FENNER,ALAUKE
GRANT,JOH
FENNER,ALAUKE
GRANT,JOH
FENNER,ALAUKE
GRANT,JOH
FENNER,ALAUKE
GRANT,JOH
FENNER,ALAUKE
GRANT,JOH
FENNER,ALAUKE
GRANT,JOH
FENNER,ALAUKE
GRANT,JOH
FENNER,ALAUKE
GRANT,JOH
FENNER,ALAUKE
GRANT,JOH
FENNER,ALAUKE
GRANT,JOH
FENNER,GRANT,JOH
FENNER,ALAUKE
GRANT,JOH
FENNER,GRANT,JOH
FENNER,GRANT,JOH
FENNER,GRANT,JOH
FENNER,GRANT,JOH
FENNER,GRANT,JOH
FENNER,GRANT,JOH
FENNER,GRANT,JOH
FENNER,GRANT,JOH
FENNER,GRANT,JOH
FENNER,GRANT,JOH
FENNER,GRANT,JOH
FENNER,GRANT,JOH
FENNER,GRANT,JOH
FENNER, | WWU by
227. Gam
c Scorr
ginia
aarlott
f c
g
g
g
2r
g
g
2r
g
g
f
c 2nc
g
g
g
g
g
g
g
g
g
g
g
g
g | e Gar
tesville,
Total
F <u>G-FGA</u>
1-8
0-0
1-5
1-6
2-9
1-3
7-12
1-6
0-1
1-3
7-12
1-6
0-1
1-3
1-4
16-57
1-4
16-57
1-4
16-57
1-4
16-57
1-4
16-57
1-4
16-57
1-4
16-57
1-4
16-57
1-4
16-57
1-4
16-57
1-4
16-57
1-4
16-57
1-4
16-57
1-4
16-57
1-4
16-57
1-4
16-57
1-4
16-57
1-4
16-57
1-4
16-57
1-4
16-57
1-5
1-6
16-7
1-5
1-6
1-5
1-6
1-5
1-6
1-5
1-6
1-5
1-6
1-5
1-6
1-5
1-6
1-5
1-6
1-5
1-6
1-5
1-6
1-7
1-7
1-7
1-7
1-7
1-7
1-7
1-7
1-7
1-7
 | if for 01:35 me Tota: Jane Tota: Va. (J 3-Ptr FG-FGA 0-7 0-0 1-2 2-5 0-0 7-12 0-2 11-37 -30 3-Ptr FG-FGA 0-1 1-37 -30 30-22 11-37 -30 3-Ptr FG-FGA 0-0 1-1 00 3-Ptr G-GO 0-0 1-2
 | FT-FTA
PJ)
FT-FTA
0-0
1-2
0-0
0-0
2-2
0-0
1-1
0-0
0-0
0-0
0-0
1-1
0-0
0-0 | Rebou Off Def 1 2 1 3 0 1 0 2 2 5 0 2 2 5 0 2 0 0 0 0 0 0 0 0 0 0 0 0 0 0 0 0 0 3 4 1 0 1
 | nds
Tot PF
3 3
4 2
1 2 3
2 2 1
1 0
2 3
2 2 1
1 7 3
2 2 2
1 1
1 0
0 0 0
3 3
5
31 1
1 7
28.1%
7 28.1%
7 28.9%
80.0%
1 7
7 28.1%
7 3
3 5
5
7 3
3 5
1 1
1 5
0 5
0
3 1
1 1
1 1
1 1
1 1
1 1
1 1
1 1 | TP
2
1
2
2
2
2
2
2
2
2
2
0
3
3
2
2
2
0
3
2
2
2
0
3
3
2
2
0
3
3
2
2
0
3
3
2
2
0
3
3
2
2
0
3
3
2
2
2
0
0
3
3
2
2
0
0
1
0
1
0
1
0
1
0
1
0
1
0
1
0
1
0 | A
0
0
2
2
0
0
0
2
3
0
0
2
2
1
1
1
1
1 | TO B
TO
B
1
1
2
1
1
2
1
2
1
2
1
2
1
2
1
1
2
1
1
2
1
1
2
1
1
2
0
0
0
0 | Ik St 0 0 0 0 0 1 0 0 1 0 0 1 1 0 0 1 1 0 0 1 1 0 0 1 1 0 0 1 1 0 1 1 1 0 1 1 1 0 1 1 1 0 1 | 21
17
21
25
25
24
21
19
29
19
219
19
20
19
20
20
20
0
0
0
0
0
0
0
0
0
0
0
0
0
0
0 | Largest lead - D
DAV led for 11:5
DAV led for 11:5
DAV led for 11:5
DAV led for 11:5
DAV led for 11:5
Hampton 4
Player
22 BARNES
22 BARNES
22 BARNES
22 BARNES
22 BARNES
22 BARNES
24 COLBER
31 WILSON
33 BRACEY
45 MARSH4
Totals
FG % 1st Ha
Ff % 1st Ha Ha
Ff % 1st Ha Ha | AV by 4. VA
4. VA
4. VA
4. VA
4. VA
5. Vill
7 p.1
48 •
7, Trev
7, Jer
7, Jer
7, ALL, C
7, ALL, C |
| Larg
VA la
Off
Sav
12,
Sav
05
10
01
03
22
04
14
30
32
55
FC
3FC
3FC
12
13
30
00
05
11
 | est lead - VA by 3 1st-07:18,
ed for 02:57. WVU led for 35:
icial Basketball Box
rannah State vs Virg
/19/17 7 p.m. at Ch
vannah State 47 • 3
Player
JENKINS, Javaris
GLENN, Maricus
DASENT, Austin
SELLERS, Zach
MCCLANAHAN, Dexte
ORIZU, Ralueke
GRANT, John
FENNER, Alante
CABEZA, Jahir
DUBOSE, Chris
EVANS, Ty'lik
Team
Totals
% Ist Half: 7-27 25.9
% Ist Half: 4-15 26.7
% Ist Half: 4-15 26.7
% Ist Half: 4-15 26.7
% Ist Half: 3-4 75.0
rginia 78 • 10-1
Player
Isaiah Wilkins
Jack Salt
Devon Hall | WVU by
227. Gam
c Scorr
ginia
arlott
f c
c
g
g
g
9
?r
g
?
?
?
?
?
?
?
?
?
?
?
?
?
?
?
?
? | e Gar
tesville,
Total
FG-FGA
1-8
0-1
-5
1-6
2-9
1-3
7-12
1-6
0-1
1-3
1-4
16-57
1-61
0-1
1-3
1-4
16-57
d half: 9-
d half: 9-
d half: 1
Total
FG-FGA
1-2
d half: 2
4-4
3-6
 | i for 01:35
me Tota
, Va. (J
3-Ptr
FG-FGA
0-7
0-7
0-3
1-2
2-5
0-0
7-12
0-2
0-1
1-3
0-2
11-37
3-0-2
11-37
3-0-2
3-0-1
1-37
-100
-2
-1100
-2
-1100
-2
-2
-1100
-2
-1100
-2
-2
-2
-1100
-2
-1100
-2
-2
-2
-2
-2
-2
-2
-2
-2
-2
 | FT-FTA 0-0 1-2 0-0 2-2 0-0 1-1 0-0 1-1 0-0 4-5 9% 6ana 0.0 4-5 9% 6ana 0.0 6-0 2-4 0-0 0-0 | Rebou Off Def 1 2 1 3 0 1 0 2 2 5 0 2 2 5 0 2 0 0 0 0 0 0 0 0 0 0 0 0 0 0 0 0 0 3 4 1 0 1
 | nds
Tot PF
Tot 2
1
2
3
4
2
1
0
2
3
2
1
1
0
0
0
0
0
3
3
2
2
1
1
1
0
0
0
0
0
0
3
3
2
2
1
1
1
1
1
1
1
1
1
1
1
1
1 | TP
2
1
2
2
2
2
2
2
2
2
2
2
2
2
2
2
2
2
2 | A
0
0
2
2
0
0
0
2
2
3
0
0
2
2
3
0
0
2
2
1
1 | - 8 tin
TO
B
1
1
1
2
1
1
2
1
1
2
1
1
2
1
1
2
1
1
1
2
1
1
1
0
0
0
0
1
1 | Ik St 0 0 0 0 0 1 0 0 0 0 1 1 0 0 1 3 8 1 1 1 1 1 | 21 17 21 17 21 25 24 21 19 19 14 06 13 Deadbal Rebound 0 1 15 17 20 19 19 113 200 117 20 19 19 | Largest lead - D
DAV led for 11:5
DAV led for 11:5
DAV led for 11:5
Official Ba:
Hampton 4
Player
22 BARNES
02 MARROV
04 HECKST
23 FISHER,
25 MITCHE
00 CARLINL
01 TRENT-5
03 CARVER
11 HOUSTOC
24 COLBER
31 WILSON
33 BRACEY
45 MARSHA
Team
Totals
FG % 1st Ha
3FG % 1st Ha
3F | AV by i
4. VA
4. VA
sketl
rs Vin
7 p.1
48 •
, Trevy
7 p.1
48 •
, Trevy
8 p.1
48 •
40 (1)
()
()
10 (1)
10 (|
| Larg
VA le
Off
Sav
12,
Sa
10
01
03
22
02
04
14
30
32
55
FC
3FC
3FC
7
FT
21
33
00
05
11
02
10 | est lead - VA by 3 1st-07:18,
ed for 02:57. WVU led for 35:
icial Basketball Box
rannah State vs Virg
/19/17 7 p.m. at Ch
vannah State 47 • 3
Player
JENKINS,Javaris
GLENN,Maricus
DASENT,Austin
SELLERS,Zach
MCCLANAHAN,Dexte
GRANT,John
FENNER,Alante
CABEZA,Jahir
DUBOSE,Chris
EVANS,Ty'lik
Team
Totals
% 1st Half: 7-27 25.9
% 1st Half: 3-4 75.0
rgina 78 • 10-1
Player
Isaiah Wilkins
Jack Salt
Devon Hall
Kyle Guy
Try Jerome
Justice Bartley
Trevon Gross Jr. | WWU by
227. Gam
c Scorr
ginia
aarlott
f c
g
g
g
2r
g
g
2r
g
g
f
c 2nc
g
g
g
g
g
g
g
g
g
g
g
g
g | e Gar
tesville,
Total
F <u>G-FGA</u>
1-8
0-0
1-5
1-6
2-9
1-3
7-12
1-6
0-1
1-3
7-12
1-6
0-1
1-3
1-4
16-57
1-4
16-57
1-4
16-57
1-4
16-57
1-4
16-57
1-4
16-57
1-4
16-57
1-4
16-57
1-4
16-57
1-4
1-4
16-57
1-4
1-4
16-57
1-4
1-4
16-57
1-4
1-4
1-4
1-4
16-57
1-4
1-4
1-4
1-4
1-4
1-4
1-4
1-4
1-4
1-4 | if for 01:35 me Tota Jane Tota <t< td=""><td>FT-FTA
0-0
1-2
0-0
1-2
0-0
2-2
0-0
1-1
0-0
0-0
0-0
0-0
0-0
0-0</td><td>Rebou Off Def 1 2 3 1 2 0 2 0 2 0 2 0 2 0 2 0 1 0 0 1 0 1 0 1 1 0 0 1 0 1 0 1 0 4 0 0 0 0</td><td>nds
Tot PF
3 3
4 2
1 0
2 3
2 1
1 0
2 2
1 1
3 2
2 2
1 1
1 0
0 0
3 3
5
31 18
7 29.7%
80.0%
7 29.7%
80.0%
7 3 1
1 1
4 0
0 0
3 3
3 5
31 18
7 7
80.0%
7 81.0%
7 81.0%
7 81.0%
7 9 F
7 0
3 1
1 1
1 1
1 1
1 1
1 1
1 1
1 1</td><td>TP
2
1
2
2
2
2
2
2
2
2
2
2
2
2
2
2
3
3
8
2
2
2
0
3
2
2
47
7
7
8
17
7
7
8
17
7
7
8
7
7
7
8
7
7
7
7</td><td>A
0
0
2
2
0
0
0
2
2
3
0
0
2
2
11</td><td>- 8 tin
2
1
2
1
1
2
1
1
2
1
1
2
1
1
2
1
1
2
1
1
2
1
1
2
1
1
2
1
1
2
1
1
2
1
1
2
1
1
2
1
1
2
1
1
2
1
1
2
1
1
2
1
1
2
1
1
2
1
1
2
1
1
2
1
1
2
1
1
2
1
1
2
1
1
2
1
1
2
1
1
2
1
1
2
1
1
2
1
1
2
1
1
2
1
1
2
1
1
1
2
1
1
1
2
1
1
1
2
1
1
1
2
1
1
1
2
1
1
1
2
1
1
1
2
1
1
1
2
1
1
1
2
1
1
1
2
1
1
1
2
1
1
1
2
1
1
1
2
1
1
1
2
1
1
1
2
1
1
1
2
1
1
1
2
1
1
1
1
2
1
1
1
1
2
1
1
1
2
1
1
1
1
1
2
1
1
1
1
2
1
1
1
1
1
1
1
1
1
1
1
1
1</td><td>Ik St 0 0 0 0 0 1 0 1 1 0 0 1 1 0 0 1 1 0 0 1 1 0 1 1 0 1 1 1 1 0 1</td><td>1 Min 0 21 17 21 12 21 25 24 21 19 21 19 21 19 32 200 Deadball Rebound 0 21 15 17 17 20 21 19 4 4</td><td>Largest lead - D
DAV led for 11:5
DAV led for 11:5
DAV led for 11:5
Hampton v
12/22/17
Hampton 4
Player
22 BARNES
02 MARROV
04 HECKST
23 FISHER
06 CARLIYL
01 TRENT-5
03 CARVER
11 HOUSTOC
24 COLBER
31 WILSON
33 BRACEY
45 MARSH4
Team
Totals
FG % 1st Ha
3FG % 1st Ha
3FG % 1st Ha
3FG % 1st Ha
FG % 1st Ha
FFG % 1st Ha H</td><td>AV by i
4. VA
4. VA
sketl
ss Vin
7 p.1
18 •
7 p.1
19 •
7
19 •
7
19 •
7
19 •
7
19 •
7
19</td></t<> | FT-FTA
0-0
1-2
0-0
1-2
0-0
2-2
0-0
1-1
0-0
0-0
0-0
0-0
0-0
0-0 | Rebou Off Def 1 2 3 1 2 0 2 0 2 0 2 0 2 0 2 0 1 0 0 1 0 1 0 1 1 0 0 1 0 1 0 1 0 4 0 0 0 0 | nds
Tot PF
3 3
4 2
1 0
2 3
2 1
1 0
2 2
1 1
3 2
2 2
1 1
1 0
0 0
3 3
5
31 18
7 29.7%
80.0%
7 29.7%
80.0%
7 3 1
1 1
4 0
0 0
3 3
3 5
31 18
7 7
80.0%
7 81.0%
7 81.0%
7 81.0%
7 9 F
7 0
3 1
1 1
1 1
1 1
1 1
1 1
1 1
1 1 | TP
2
1
2
2
2
2
2
2
2
2
2
2
2
2
2
2
3
3
8
2
2
2
0
3
2
2
47
7
7
8
17
7
7
8
17
7
7
8
7
7
7
8
7
7
7
7 | A
0
0
2
2
0
0
0
2
2
3
0
0
2
2
11 | - 8 tin
2
1
2
1
1
2
1
1
2
1
1
2
1
1
2
1
1
2
1
1
2
1
1
2
1
1
2
1
1
2
1
1
2
1
1
2
1
1
2
1
1
2
1
1
2
1
1
2
1
1
2
1
1
2
1
1
2
1
1
2
1
1
2
1
1
2
1
1
2
1
1
2
1
1
2
1
1
2
1
1
2
1
1
2
1
1
2
1
1
2
1
1
2
1
1
2
1
1
1
2
1
1
1
2
1
1
1
2
1
1
1
2
1
1
1
2
1
1
1
2
1
1
1
2
1
1
1
2
1
1
1
2
1
1
1
2
1
1
1
2
1
1
1
2
1
1
1
2
1
1
1
2
1
1
1
2
1
1
1
2
1
1
1
2
1
1
1
1
2
1
1
1
1
2
1
1
1
2
1
1
1
1
1
2
1
1
1
1
2
1
1
1
1
1
1
1
1
1
1
1
1
1 | Ik St 0 0 0 0 0 1 0 1 1 0 0 1 1 0 0 1 1 0 0 1 1 0 1 1 0 1 1 1 1 0 1 | 1 Min 0 21 17 21 12 21 25 24 21 19 21 19 21 19 32 200 Deadball Rebound 0 21 15 17 17 20 21 19 4 4 | Largest lead - D
DAV led for 11:5
DAV led for 11:5
DAV led for 11:5
Hampton v
12/22/17
Hampton 4
Player
22 BARNES
02 MARROV
04 HECKST
23 FISHER
06 CARLIYL
01 TRENT-5
03 CARVER
11 HOUSTOC
24 COLBER
31 WILSON
33 BRACEY
45 MARSH4
Team
Totals
FG % 1st Ha
3FG % 1st Ha
3FG % 1st Ha
3FG % 1st Ha
FG % 1st Ha
FFG % 1st Ha H | AV by i
4. VA
4. VA
sketl
ss Vin
7 p.1
18 •
7 p.1
19 •
7
19 •
7
19 •
7
19 •
7
19 •
7
19 |
| Larg
VA le
Off
Sav
12,
Sav
10
01
03
22
02
04
14
30
32
55
FI
Vir
##
21
33
00
05
11
02
10
21
02
04
14
30
3FG
55
FI
12,
12,
12,
12,
12,
12,
12,
12,
12,
12,
 | est lead - VA by 3 1st-07:18,
ed for 02:57. WVU led for 35:
icial Basketball Box
rannah State vs Virg
/19/17 7 p.m. at Ch
vannah State 47 • 3
Player
JENKINS, Javaris
GLENN, Maricus
DASENT, Austin
SELLERS, Zach
MCCLANAHAN, Dexte
ORIZU, Ralueke
GRANT, John
FENNER, Alante
CABEZA, Jahir
DUBOSE, Chris
EVANS, Ty'lik
Team
Totals
% 1st Half: 7-27 25.9
% 1st Half: 4-15 26.7
% 1st Half: 4-15 26.7
% 1st Half: 4-15 26.7
% 1st Half: 3-4 75.0
ginia 78 • 10-1
Player
Isaiah Wilkins
Jack Salt
Devon Hall
Kyle Guy
Trevone
Justice Bartley
Trevon Gross Jr.
De'Andre Hunter | WWU by
227. Gam
c Scorr
ginia
aarlott
f c
g
g
g
2r
g
g
2r
g
g
f
c 2nc
g
g
g
g
g
g
g
g
g
g
g
g
g | e Gar
tesville,
Total
FG-FGA
1-8
0-1
-5
1-6
2-9
1-3
7-12
1-6
0-1
1-3
1-4
16-57
1-61
0-1
1-3
1-4
16-57
1-61
0-1
1-3
1-4
16-57
1-61
0-1
1-3
1-4
16-57
1-8
0-1
1-3
1-4
1-8
0-1
1-5
1-6
0-1
1-3
1-4
1-8
0-1
1-5
1-6
0-1
1-3
1-4
1-8
0-1
1-5
1-6
0-1
1-3
1-7
1-7
1-7
1-7
1-7
1-7
1-7
1-7
1-7
1-7
 | i for 01:35
me Tota
, Va. (J
3-Ptr
FG-FGA
0-7
0-7
0-2
2-5
0-0
7-12
0-2
0-1
1-3
0-2
11-37
-30
30.0
-2
2-5
11-37
-30
3-Ptr
FG-FGA
0-7
0-1
1-3
0-2
11-37
-30
-2
2-5
0-1
100
-2
-1
100
-2
-1
100
-2
-1
100
-2
-1
100
-2
-1
100
-2
-1
100
-2
-1
100
-2
-1
100
-2
-1
100
-2
-1
100
-2
-1
100
-2
-1
100
-2
-1
100
-2
-1
100
-2
-1
100
-2
-2
-3
100
-2
-2
-3
100
-2
-3
-1
100
-2
-3
-1
100
-2
-3
-1
100
-2
-3
-1
-1
100
-2
-3
-1
-2
-3
-1
-2
-3
-2
-3
-2
-3
-2
-2
-3
-2
-2
-3
-2
-3
-2
-2
-3
-2
-3
-2
-2
-3
-2
-3
-2
-2
-3
-1
-2
-3
-2
-3
-2
-3
-2
-3
-2
-2
-3
-2
-3
-2
-2
-3
-2
-2
-3
-2
-3
-2
-2
-3
-2
-2
-3
-2
-2
-3
-2
-2
-3
-2
-2
-3
-2
-2
-3
-2
-2
-2
-2
-2
-2
-2
-2
-2
-2
 | FT-FTA 0-0 1-2 0-0 1-2 0-0 1-1 0-0 1-1 0-0 0-1 0-0 1-1 0-0 0-0 0-0 4-5 3% 6an 0.0 4-5 3% 0-0 2-2 0-0 2-2 0-0 2-2 0-0 2-2 0-0 2-2 0-0 2-2 0-0 2-2 0-0 0-0 0-0 0-0 0-0 0-0 0-0 0-0 0-0 0-0 0-0 0-0 0-0 0-0 0-0 | Rebou Off Def 1 2 0 1 2 0 2 0 2 0 2 0 1 0 2 0 1 0 0 0 1 0 0 0 1 0 0 1 0 0 0 1 0 3 1 0 0 4 1 1 2 5 4 1 0 3 1 0 0 4 0 0 0 0 0 3
 | nds
Tot PF
3 3 4 2
1 0
2 3
4 2
1 0
2 3
2 2
1 1
7 3
2 2
1 1
1 0
0 0
3 3
3
3 1
1 1
1 0
0 0
3 3
3
3
1 18
7 28.1%
7 29.7%
80.0%
1 1
1 1
1 0
0 0
0 0
3 3
5
3
1 1
1 1
1 1
1 1
1 1
1 1
1 2
0 0
0 0
3 3
5
3
1 1
1 1
1 1
1 1
1 1
1 1
1 0
0 0
0 | TP
2
1
1
2
2
2
2
2
2
2
2
2
2
2
2
2
2
2
2 | A
0
0
2
2
0
0
2
3
0
0
2
2
1
11
11
3
0
0
3
0
0
2
2 | - 8
tin
2
1
2
1
2
1
2
1
2
1
2
1
1
2
1
1
2
1
1
2
1
1
2
1
1
2
1
1
0
0
0
0
0
0
0
0
0
0
0
0
0 | Ik St 0 0 0 0 1 2 1 1 0 0 1 1 0 0 3 8 1 1 0 0 0 0 0 3 8 0 0 0 0 0 0 0 0 0 0 0 0 0 0 0 0 | 1 21 1 721 2 12 1 25 2 24 1 19 2 21 19 14 0 6 - 13 0 0 0 0 1 Min 0 17 200 21 0 21 1 17 200 21 1 17 200 21 17 20 19 4 23 23 | Largest lead - D
DAV led for 11:5
DAV led for 11:5
DAV led for 11:5
DAV led for 11:5
DAV led for 11:5
Hampton 4
Player
22 BARNE5
23 FISHER,
25 MTICHE
00 CARLIN,
01 HECKST
23 FISHER,
25 MTICHE
00 CARLIN,
01 TRENT-5
30 CARVER
11 HOUSTO
24 COLBER
31 WILSON
33 BRACEY
25 MARSHA
Totals
FG % 1st Ha
3FG % 1st Ha
3Jack Sal
00 Devon H
05 Kyle Gu
11 Ty Jeron
02 Justice E
10 Trevon 0
21 DevAndr | 44. vA
44. vA
44. vA
44. vA
45. viii
48. e
7 p.1
48. e
48. e
48. e
48. e
48. e
48. e
48. e
48. e
48. e
48. e
48 |
| Larg
VA le
Off
Sav
(12,
5
00
01
03
22
02
04
14
30
32
55
(11
22
04
14
30
35
(12)
(12)
12
23
 | est lead - VA by 3 1st-07:18,
ad for 02:57. WVU led for 35:
icial Basketball Box
rannah State vS Virg
19/17 7 pm. at CM
vannah State 47 • 3
Player
JBENKINS,Javaris
GLENN,Maricus
DASENT,Austin
SELLERS,Zach
MCCLANAHAN,Dexte
ORIZU,Ralueke
GRANT,John
FENNER,Alauke
GRANT,John
FENNER,Alauke
GRANT,John
FENNER,Alauke
GRANT,John
FENNER,Alauke
GRANT,John
FENNER,Alauke
GRANT,John
FENNER,Alauke
GRANT,John
FENNER,Alauke
GRANT,John
FENNER,Alauke
GRANT,John
FENNER,Alauke
GRANT,John
FENNER,Alauke
GRANT,John
FENNER,Alauke
GRANT,John
FENNER,Alauke
GRANT,John
FENNER,Alauke
GRANT,John
FENNER,Alauke
GRANT,John
FENNER,Alauke
GRANT,John
FENNER,Alauke
GRANT,John
FENNER,Alauke
GRANT,John
FENNER,Alauke
GRANT,John
FENNER,Alauke
GRANT,John
FENNER,Alauke
GRANT,John
FENNER,Alauke
GRANT,John
FENNER,Alauke
GRANT,John
FENNER,Alauke
GRANT,John
FENNER,Alauke
GRANT,John
FENNER,Alauke
GRANT,John
FENNER,Alauke
GRANT,John
FENNER,Alauke
GRANT,John
FENNER,ALAUKE
GRANT,JOH
FENNER,ALAUKE
GRANT,JOH
FENNER,ALAUKE
GRANT,JOH
FENNER,ALAUKE
GRANT,JOH
FENNER,ALAUKE
GRANT,JOH
FENNER,ALAUKE
GRANT,JOH
FENNER,ALAUKE
GRANT,JOH
FENNER,ALAUKE
GRANT,JOH
FENNER,ALAUKE
GRANT,JOH
FENNER,ALAUKE
GRANT,JOH
FENNER,ALAUKE
GRANT,JOH
FENNER,ALAUKE
GRANT,JOH
FENNER,ALAUKE
GRANT,JOH
FENNER,ALAUKE
GRANT,JOH
FENNER,ALAUKE
GRANT,JOH
FENNER,ALAUKE
GRANT,JOH
FENNER,ALAUKE
GRANT,JOH
FENNER,ALAUKE
GRANT,JOH
FENNER,ALAUKE
GRANT,JOH
FENNER,ALAUKE
GRANT,JOH
FENNER,ALAUKE
GRANT,JOH
FENNER,ALAUKE
GRANT,JOH
FENNER,ALAUKE
GRANT,JOH
FENNER,ALAUKE
GRANT,JOH
FENNER,ALAUKE
GRANT,JOH
FENNER,ALAUKE
GRANT,JOH
FENNER,ALAUKE
GRANT,JOH
FENNER,ALAUKE
GRANT,JOH
FENNER,ALAUKE
GRANT,JOH
FENNER,ALAUKE
GRANT,JOH
FENNER,ALAUKE
GRANT,JOH
FENNER,ALAUKE
GRANT,JOH
FENNER,ALAUKE
GRANT,JOH
FENNER,ALAUKE
GRANT,JOH
FENNER,ALAUKE
GRANT,JOH
FENNER,ALAUKE
GRANT,JOH
FENNER,GRANT
GRANT
GRANT
GRANT,JOH
FENNER
GRANT,JOH
FENNER,JOH
FENNER,GRANT
GRANT,JOH
FENNER,GRANT
GRANT,JOH
FENNER,GRANT,JOH
FENNER,JOH
FENNER,GRANT,JOH
FENNER,JOH
FENNER,JOH
FENNER,JOH
FENNER,JOH
FENNER,JOH
FENNER,JOH
FENNER,JOH
FENNER,JOH
FENNER,JOH
FENNER, | WWU by
227. Gam
c Scorr
ginia
aarlott
f c
g
g
g
2r
g
g
2r
g
g
f
c 2nc
g
g
g
g
g
g
g
g
g
g
g
g
g | $\begin{array}{c} \text{e was tied} \\ \hline \\ e \ Gar \\ \hline \\ \hline \\ FG-FGA \\ \hline \\ f 1 \\ f - 3 \\ f - 1 \\ \hline \\ f - 1 \\ f - 3 \\ \hline \\ f - 1 \\ f - 3 \\ \hline \\ f - 1 \\ f - 3 \\ \hline \\ f - 5 \\ f - 1 \\ \hline \\ f - 5 \\ f - 1 \\ \hline \\ f - 5 \\ f - 1 \\ \hline \\ f - 5 \\ f - 1 \\ \hline \\ f - 5 \\ f - 1 \\ \hline \\ f - 5 \\ f - 1 \\ \hline \\ f - 5 \\ f - 1 \\ \hline \\ f - 5 \\ f - 1 \\ \hline \\ f - 5 \\ f - 1 \\ \hline \\ f - 5 \\ f - 1 \\ \hline \\ f - 5 \\ f - 5 \\ f - 1 \\ \hline \\ f - 5 $ | i for 01:35
me Tota
, Va. (J
3-Ptr
FG-FGA
0-7
0-0
0-3
1-2
2-5
0-0
7-12
0-2
0-1
1-3
0-2
11-37
-30
30.6
-2
31.6
-1
100
3-Ptr
FG-FGA
0-7
0-2
0-2
0-2
0-2
0-2
0-2
0-2
0-2

 | FT-FTA
0-0
1-2
0-0
1-2
0-0
2-2
0-0
1-1
0-0
0-0
0-0
0-0
0-0
0-0 | Rebound Off Def 1 2 1 3 0 1 0 2 0 2 0 2 0 2 0 2 0 2 0 2 0 2 0 2 0 2 0 2 0 3 4 1 0 3 1 0 0 3 1 0 0 3 1 0 0 0 0 0 0 0 0 3
 | nds
Tot PF
3 3
4 2
1 3
2 3
2 1
7 3
2 2
1 1
1 0
0 0
3 3
5
7
3 1
1 1
1 1
7 28.1%
7 28.9%
80.0%
1 1
1 1
4 0
5 0
3 1
1 4
0 0
3 3
3
5
7
28.1%
7 28.9%
7 3
3
1 1
4 0
0 0
3 3
5
7
28.1%
7 28.1%
7 28.1%
7 28.1%
7 28.1%
7 28.1%
7 28.1%
7 3
3 5
1 1
1 1
1 1
1 1
1 1
1 1
1 1
1 | TP
2
1
2
2
3
8
2
2
2
2
0
3
2
2
2
0
3
2
2
2
0
3
2
2
2
0
3
2
2
2
0
3
2
2
2
0
3
2
2
2
0
3
2
2
2
0
3
2
2
2
0
3
2
2
2
0
3
2
2
2
0
3
2
2
2
0
3
2
2
2
0
3
2
2
2
0
3
2
2
2
0
3
2
2
2
0
3
3
2
2
2
0
3
3
2
2
2
2 | A
0
0
2
2
0
0
2
2
3
0
0
2
2
1
1
1
1
1
1
1
3
0
0
3
3
0
0
2
5
5 | - 8 tin
TO B
2
1
1
2
1
1
2
1
1
2
1
1
2
1
1
2
1
1
2
1
1
2
1
1
2
1
1
0
0
0
0
0
1
0
0
0
1
0
0
0
0
0
0
0
0
0
0
0
0
0
 | Ik St 0 1 0 1 1 1 0 1 3 8 Ik 51 0 1 1 1 0 1 3 8 0 0 0 0 0 0 0 0 0 0 0 0 0 1 | 21
21
21
21
21
22
24
24
19
24
19
24
19
24
19
24
19
24
19
24
19
24
19
24
19
24
19
24
19
24
19
24
19
24
19
24
10
19
24
10
19
24
10
19
24
10
19
24
10
19
24
10
19
24
10
19
24
10
19
24
10
10
10
10
10
10
10
10
10
10 | Largest lead - D
DAV led for 11:5
DAV led for 11:5
DAV led for 11:5
Hampton v
12/22/17
Hampton 4
Player
22 BARNES
02 MARROV
04 HECKST
23 FISHER,
25 MITCHE
00 CARLIVI,
01 TRENT-5
03 CARVER
11 HOUSTO
24 COLBER
31 WILSON
33 BRACEY
45 MARSH4
Team
Totals
FG % 1st Ha
FG % 1st Ha
FG % 1st Ha
FT % | AV by i
4. VA
4. VA
5. Kell
7. J.
7. J. | | | | | | | | | | | |
| Larg
VA le
Off
Sav
12,
Sav
10
01
03
22
02
04
14
30
32
55
FI
Vir
##
21
33
00
05
11
02
10
21
02
04
14
30
3FG
55
FI
12,
12,
12,
12,
12,
12,
12,
12,
12,
12, | est lead - VA by 3 1st-07:18,
ed for 02:57. WVU led for 35:
icial Basketball Box
rannah State vs Virg
/19/17 7 p.m. at Ch
vannah State 47 • 3
Player
JENKINS, Javaris
GLENN, Maricus
DASENT, Austin
SELLERS, Zach
MCCLANAHAN, Dexte
ORIZU, Ralueke
GRANT, John
FENNER, Alante
CABEZA, Jahir
DUBOSE, Chris
EVANS, Ty'lik
Team
Totals
3 % 1st Half: 3-4 75.0
ginia 78 • 10-1
Player
Isaiah Wilkins
Jack Salt
Devon Hall
Kyle Guy
Ty Jerome
Justice Bartley
Trevon Gross Jr.
De'Andre Hunter
Nigel Johnson
Marco Anthony | WWU by
227. Gam
c Scorr
ginia
aarlott
f c
g
g
g
2r
g
g
2r
g
g
f
c 2nc
g
g
g
g
g
g
g
g
g
g
g
g
g | e Gar
tesville,
Total
FG-FGA
1-8
0-1
-5
1-6
2-9
1-3
7-12
1-6
0-1
1-3
1-4
16-57
1-61
0-1
1-3
1-4
16-57
1-61
0-1
1-3
1-4
16-57
1-61
0-1
1-3
1-4
16-57
1-8
0-1
1-3
1-4
1-8
0-1
1-5
1-6
0-1
1-3
1-4
1-8
0-1
1-5
1-6
0-1
1-3
1-4
1-8
0-1
1-5
1-6
0-1
1-3
1-7
1-7
1-7
1-7
1-7
1-7
1-7
1-7
1-7
1-7 | i for 01:35
me Tota
, Va. (J
3-Ptr
FG-FGA
0-7
0-7
0-2
2-5
0-0
7-12
0-2
0-1
1-3
0-2
11-37
-30
30.0
-2
2-5
11-37
-30
3-Ptr
FG-FGA
0-7
0-1
1-3
0-2
11-37
-30
-2
2-5
0-1
100
-2
-1
100
-2
-1
100
-2
-1
100
-2
-1
100
-2
-1
100
-2
-1
100
-2
-1
100
-2
-1
100
-2
-1
100
-2
-1
100
-2
-1
100
-2
-1
100
-2
-1
100
-2
-1
100
-2
-1
100
-2
-2
-3
100
-2
-2
-3
100
-2
-3
-1
100
-2
-3
-1
100
-2
-3
-1
100
-2
-3
-1
-1
100
-2
-3
-1
-2
-3
-1
-2
-3
-2
-3
-2
-3
-2
-2
-3
-2
-2
-3
-2
-3
-2
-2
-3
-2
-3
-2
-2
-3
-2
-3
-2
-2
-3
-1
-2
-3
-2
-3
-2
-3
-2
-3
-2
-2
-3
-2
-3
-2
-2
-3
-2
-2
-3
-2
-3
-2
-2
-3
-2
-2
-3
-2
-2
-3
-2
-2
-3
-2
-2
-3
-2
-2
-3
-2
-2
-2
-2
-2
-2
-2
-2
-2
-2 | FT-FTA 0-0 1-2 0-0 1-2 0-0 1-1 0-0 2-2 0-0 1-1 0-0 4-5 0% 3% 3% 6aa 0.0 6aa 0.0 2-2 0.0 2-4 0-0 2-2 0-0 2-2 0-0 2-2 0-0 2-2 0-0 2-2 0-0 2-2 0-0 2-2 0-0 7-8 0-0 | Rebou Off Def 1 2 1 2 0 1 2 0 2 0 2 0 2 0 1 0 2 0 1 0 0 1 0 0 0 1 0 1 0 1 0 4 0 0 0 4 1 0 0 4 0 0 0 4 0 0 0 4 0 0 0 4 0 0 0 3 0 3 0 3 0 3 0 3 0 3 0 3 <td< td=""><td>nds
Tot PF
3 3 4 2
1 0
2 3
4 2
1 0
2 3
2 2
1 1
1 0
0 0
3 3
2 2
3 3
2 2
1 1
1 0
0 0
3 3
5
3 1
1 8
0 0
0 0
3 3
5
7 28.1%
7 29.7%
80.0%
nds
Tot PF
7 0
5 0
3 1
1 1
1 1
1 1
1 2
2 3
3 1
2 2
3 3
5
5
7 2 9.7%
80.0%
nds
1 1
1 1
1 1
1 1
1 2
2 3
3 1
1 1
1 1
1 1
1 1
1 1
1 1
1</td><td>TP
2
2
1
2
2
2
2
2
2
2
2
2
2
2
3
2
2
2
2
2</td><td>A
0
0
2
2
0
0
0
2
3
0
0
2
3
0
0
2
3
0
0
2
1
1
1
3
0
0
2
5
2</td><td>- 8 tin
TO B
2
1
1
2
1
1
2
1
1
2
1
1
2
1
1
2
1
1
2
1
1
2
1
1
2
1
1
1
2
1
1
1
2
1
1
1
2
1
1
1
2
1
1
1
2
1
1
1
2
1
1
1
2
1
1
1
2
1
1
1
2
1
1
1
2
1
1
1
2
1
1
1
2
1
1
1
2
1
1
1
2
1
1
1
2
1
1
1
2
1
1
1
2
1
1
1
2
1
1
1
2
1
1
1
2
1
1
1
2
1
1
1
2
1
1
1
2
1
1
2
1
1
2
1
1
2
1
1
2
1
1
2
1
1
2
1
1
2
1
1
2
1
1
2
1
1
2
1
1
2
1
1
2
1
1
2
1
1
2
1
1
2
1
1
2
1
1
2
1
1
2
1
1
2
2
1
1
2
2
1
1
2
2
1
1
2
2
1
1
2
2
1
1
2
2
1
1
2
2
1
1
2
2
1
1
2
2
1
1
2
2
1
2
2
1
2
2
1
2
2
1
2
2
1
2
2
1
2
2
1
2
2
1
2
2
1
2
2
1
2
2
1
2
2
1
2
2
1
2
2
1
2
2
1
2
2
1
2
2
1
2
2
1
2
2
1
2
2
1
2
2
1
2
2
1
2
2
1
2
2
1
2
2
1
2
2
1
2
2
2
1
2
2
1
2
2
2
2
2
2
2
2
2
2
2
2
2</td><td>Ik St 0 1 0 1 0 1 1 1 3 8 Ik 51 3 6 0 1 0 1 0 1 1 1 3 6 0 1 0 0 0 1 0 1 0 1 0 1 0 1</td><td>1 21 17 21 17 21 1 25 24 21 2 21 19 24 19 19 19 19 10 6 13 3 200 Decedball 0 0 1 15 1 77 2 21 1 19 4 23 19 4 2 3 19 4 2 3 19 4 2 3 19 4 2 3 19 4 2 3 19 4 2 3 19 4 2 3 19 4 2 3 19 4</td><td>Largest lead - D
DAV led for 11:5
DAV led for 11:5
DAV led for 11:5
Hampton 4
Player
22 BARNES
02 MARROU
44 HECKST
23 FISHER,
25 MITCHE
03 CARVER
11 HOUSTO
44 COLBER
31 WILSON
33 BRACEY
45 MARSH4
Team
Totals
FG % 1st Ha
FF % 1st Ha HA
FF % 1st Ha HA
FF % 1st Ha HA HA HA HA HA HA</td><td><pre>Av by i
4. VA
4. VA
4. VA
5. VA
5. VA
7 p.1
48 •
7 p.1
49 •
7
10 •
7
10 •
7
10 •
7
10 •
7
10 •
7
10 •
7
10 •
7
10 •</pre></td></td<> | nds
Tot PF
3 3 4 2
1 0
2 3
4 2
1 0
2 3
2 2
1 1
1 0
0 0
3 3
2 2
3 3
2 2
1 1
1 0
0 0
3 3
5
3 1
1 8
0 0
0 0
3 3
5
7 28.1%
7 29.7%
80.0%
nds
Tot PF
7 0
5 0
3 1
1 1
1 1
1 1
1 2
2 3
3 1
2 2
3 3
5
5
7 2 9.7%
80.0%
nds
1 1
1 1
1 1
1 1
1 2
2 3
3 1
1 1
1 1
1 1
1 1
1 1
1 1
1 | TP
2
2
1
2
2
2
2
2
2
2
2
2
2
2
3
2
2
2
2
2 | A
0
0
2
2
0
0
0
2
3
0
0
2
3
0
0
2
3
0
0
2
1
1
1
3
0
0
2
5
2 | - 8 tin
TO B
2
1
1
2
1
1
2
1
1
2
1
1
2
1
1
2
1
1
2
1
1
2
1
1
2
1
1
1
2
1
1
1
2
1
1
1
2
1
1
1
2
1
1
1
2
1
1
1
2
1
1
1
2
1
1
1
2
1
1
1
2
1
1
1
2
1
1
1
2
1
1
1
2
1
1
1
2
1
1
1
2
1
1
1
2
1
1
1
2
1
1
1
2
1
1
1
2
1
1
1
2
1
1
1
2
1
1
1
2
1
1
1
2
1
1
1
2
1
1
2
1
1
2
1
1
2
1
1
2
1
1
2
1
1
2
1
1
2
1
1
2
1
1
2
1
1
2
1
1
2
1
1
2
1
1
2
1
1
2
1
1
2
1
1
2
1
1
2
1
1
2
1
1
2
2
1
1
2
2
1
1
2
2
1
1
2
2
1
1
2
2
1
1
2
2
1
1
2
2
1
1
2
2
1
1
2
2
1
1
2
2
1
2
2
1
2
2
1
2
2
1
2
2
1
2
2
1
2
2
1
2
2
1
2
2
1
2
2
1
2
2
1
2
2
1
2
2
1
2
2
1
2
2
1
2
2
1
2
2
1
2
2
1
2
2
1
2
2
1
2
2
1
2
2
1
2
2
1
2
2
1
2
2
1
2
2
1
2
2
2
1
2
2
1
2
2
2
2
2
2
2
2
2
2
2
2
2 | Ik St 0 1 0 1 0 1 1 1 3 8 Ik 51 3 6 0 1 0 1 0 1 1 1 3 6 0 1 0 0 0 1 0 1 0 1 0 1 0 1 | 1 21 17 21 17 21 1 25 24 21 2 21 19 24 19 19 19 19 10 6 13 3 200 Decedball 0 0 1 15 1 77 2 21 1 19 4 23 19 4 2 3 19 4 2 3 19 4 2 3 19 4 2 3 19 4 2 3 19 4 2 3 19 4 2 3 19 4 2 3 19 4 | Largest lead - D
DAV led for 11:5
DAV led for 11:5
DAV led for 11:5
Hampton 4
Player
22 BARNES
02 MARROU
44 HECKST
23 FISHER,
25 MITCHE
03 CARVER
11 HOUSTO
44 COLBER
31 WILSON
33 BRACEY
45 MARSH4
Team
Totals
FG % 1st Ha
FF % 1st Ha HA
FF % 1st Ha HA
FF % 1st Ha HA HA HA HA HA HA | <pre>Av by i
4. VA
4. VA
4. VA
5. VA
5. VA
7 p.1
48 •
7 p.1
49 •
7
10 •
7
10 •
7
10 •
7
10 •
7
10 •
7
10 •
7
10 •
7
10 •</pre> |
| Larg VA le
Office of the second seco | est lead - VA by 3 1st-07:18,
ad for 02:57. WVU led for 35:
icial Basketball Box
rannah State vS Virg
19/17 7 pm. at CM
vannah State 47 • 3
Player
JBENKINS,Javaris
GLENN,Maricus
DASENT,Austin
SELLERS,Zach
MCCLANAHAN,Dexte
ORIZU,Ralueke
GRANT,John
FENNER,Alauke
GRANT,John
FENNER,Alauke
GRANT,John
FENNER,Alauke
GRANT,John
FENNER,Alauke
GRANT,John
FENNER,Alauke
GRANT,John
FENNER,Alauke
GRANT,John
FENNER,Alauke
GRANT,John
FENNER,Alauke
GRANT,John
FENNER,Alauke
GRANT,John
FENNER,Alauke
GRANT,John
FENNER,Alauke
GRANT,John
FENNER,Alauke
GRANT,John
FENNER,Alauke
GRANT,John
FENNER,Alauke
GRANT,John
FENNER,Alauke
GRANT,John
FENNER,Alauke
GRANT,John
FENNER,Alauke
GRANT,John
FENNER,Alauke
GRANT,John
FENNER,Alauke
GRANT,John
FENNER,Alauke
GRANT,John
FENNER,Alauke
GRANT,John
FENNER,Alauke
GRANT,John
FENNER,Alauke
GRANT,John
FENNER,Alauke
GRANT,John
FENNER,Alauke
GRANT,John
FENNER,Alauke
GRANT,John
FENNER,Alauke
GRANT,John
FENNER,ALAUKE
GRANT,JOH
FENNER,ALAUKE
GRANT,JOH
FENNER,ALAUKE
GRANT,JOH
FENNER,ALAUKE
GRANT,JOH
FENNER,ALAUKE
GRANT,JOH
FENNER,ALAUKE
GRANT,JOH
FENNER,ALAUKE
GRANT,JOH
FENNER,ALAUKE
GRANT,JOH
FENNER,ALAUKE
GRANT,JOH
FENNER,ALAUKE
GRANT,JOH
FENNER,ALAUKE
GRANT,JOH
FENNER,ALAUKE
GRANT,JOH
FENNER,ALAUKE
GRANT,JOH
FENNER,ALAUKE
GRANT,JOH
FENNER,ALAUKE
GRANT,JOH
FENNER,ALAUKE
GRANT,JOH
FENNER,ALAUKE
GRANT,JOH
FENNER,ALAUKE
GRANT,JOH
FENNER,ALAUKE
GRANT,JOH
FENNER,ALAUKE
GRANT,JOH
FENNER,ALAUKE
GRANT,JOH
FENNER,ALAUKE
GRANT,JOH
FENNER,ALAUKE
GRANT,JOH
FENNER,ALAUKE
GRANT,JOH
FENNER,ALAUKE
GRANT,JOH
FENNER,ALAUKE
GRANT,JOH
FENNER,ALAUKE
GRANT,JOH
FENNER,ALAUKE
GRANT,JOH
FENNER,ALAUKE
GRANT,JOH
FENNER,ALAUKE
GRANT,JOH
FENNER,ALAUKE
GRANT,JOH
FENNER,ALAUKE
GRANT,JOH
FENNER,ALAUKE
GRANT,JOH
FENNER,ALAUKE
GRANT,JOH
FENNER,ALAUKE
GRANT,JOH
FENNER,ALAUKE
GRANT,JOH
FENNER,GRANT
GRANT
GRANT
GRANT,JOH
FENNER
GRANT,JOH
FENNER,JOH
FENNER,GRANT
GRANT,JOH
FENNER,GRANT
GRANT,JOH
FENNER,GRANT,JOH
FENNER,JOH
FENNER,GRANT,JOH
FENNER,JOH
FENNER,JOH
FENNER,JOH
FENNER,JOH
FENNER,JOH
FENNER,JOH
FENNER,JOH
FENNER,JOH
FENNER,JOH
FENNER, | WWU by
227. Gam
c Scorr
ginia
aarlott
f c
g
g
g
2r
g
g
2r
g
g
f
c 2nc
g
g
g
g
g
g
g
g
g
g
g
g
g | $\begin{array}{c} \text{re was tied} \\ \hline \\ \textbf{e} \ \textbf{Gar} \\ \textbf{f} \\ \textbf{G} - \ \textbf{F} \\ \textbf{G} \\ \textbf{F} \\ \textbf{G} - \ \textbf{F} \\ \textbf{G} \\ $ | i for 01:35
me Tota
, Va. (J
3-Ptr
FG-FGA
0-7
0-7
0-2
2-5
0-0
7-12
0-2
0-1
1-3
0-2
11-37
-30
30.6
-2
2-5
11-37
-30
30.6
-2
2-5
11-37
-30
0-2
11-37
-30
-30
-2
2-5
-1
100
-2
-1
100
-2
-1
100
-2
-1
-2
-1
-1
-2
-1
-1
-2
-1
-2
-1
-2
-1
-2
-1
-2
-1
-2
-1
-2
-1
-1
-2
-1
-1
-2
-1
-1
-2
-1
-1
-2
-1
-1
-2
-1
-2
-1
-2
-2
-2
-2
-2
-2
-2
-2
-2
-2 | FT-FTA
0-0
1-2
0-0
1-2
0-0
2-2
0-0
1-1
0-0
0-0
0-0
0-0
0-0
0-0 | Rebou Off Def 1 2 1 2 0 1 2 0 2 0 2 0 2 0 1 0 2 0 1 0 0 1 0 0 0 1 0 1 0 1 0 4 0 0 0 4 1 0 0 4 0 0 0 4 0 0 0 4 0 0 0 4 0 0 0 3 0 3 0 3 0 3 0 3 0 3 0 3 <td< td=""><td>nds
Tot PF
3 3
4 2
1 0
2 3
4 2
1 0
2 3
2 1
1 0
0 0
3 3
3
5
7 28.1%
7 28.1%
7 28.1%
7 29.7%
80.0%
31 18
7 29.7%
80.0%
1 1
1 1
4 0
0 0
3 3 1
1 1
4 0
0 0
3 3 1
1 1
4 0
0 0
3 3 1
1 2
3 1
1 2
3 1
1 2
3 1
1 2
3 1
1 2
3 1
3 1
3 1
3 1
4 0
0 0
3 3 1
1 1
4 0
0 0
3 3 2
3 1
1 2
4 0
0 0
3 3 1
1 1
4 0
0 0
0 0
3 3 1
1 1
4 0
0 0
0 3 3 2
3 1
1 1
4 0
0 0
0 0
0 3 3 2
3 1
1 1
4 0
0 0
0 0
0 0
0 3 3 1
1 1
4 0
0 0
0 0
0 0
0 3 3 1
1 1
4 0
0 0
0 0
0 0
0 0
3 3 1
1 1
4 0
0 0
0 0
0 0
0 0
0 0
0 0
0 0</td><td>TP
2
1
2
2
3
8
2
2
2
2
0
3
2
2
2
0
3
2
2
2
0
3
2
2
2
0
3
2
2
2
0
3
2
2
2
0
3
2
2
2
0
3
2
2
2
0
3
2
2
2
0
3
2
2
2
0
3
2
2
2
0
3
2
2
2
0
3
2
2
2
0
3
2
2
2
0
3
2
2
2
0
3
2
2
2
0
3
3
2
2
2
0
3
3
2
2
2
2</td><td>A
0
0
2
2
0
0
2
2
3
0
0
2
2
1
1
1
1
1
1
1
3
0
0
3
3
0
0
2
5
5</td><td>- 8 tin
TO B
2
1
1
2
1
1
2
1
1
2
1
1
2
1
1
2
1
1
2
1
1
2
1
1
2
1
1
2
1
1
2
1
1
2
1
1
2
1
1
2
1
1
2
1
1
2
1
1
2
1
1
2
1
1
2
1
1
2
1
1
2
1
1
2
1
1
2
1
1
2
1
1
2
1
1
2
1
1
2
1
2
1
2
1
2
1
2
1
2
1
2
1
2
1
2
1
2
1
2
1
2
1
2
1
2
1
2
1
2
1
2
1
2
1
2
1
2
1
2
1
2
1
2
1
2
1
2
1
2
1
2
1
2
1
2
1
2
1
2
1
2
1
2
1
2
1
2
1
2
1
2
1
2
1
2
1
2
1
2
1
2
1
2
1
2
1
2
1
2
1
2
1
2
1
2
1
2
1
2
1
2
1
2
1
2
1
2
1
2
1
2
1
2
1
2
1
2
1
2
1
2
1
2
1
2
1
2
1
2
1
2
1
2
1
2
1
2
1
2
1
2
1
2
1
2
1
2
1
1
2
1
1
1
2
2
1
2
1
1
2
1
2
1
2
1
1
1
1
1
1
1
1
1
1
1
1
1</td><td>Ik St 0 1 0 1 0 1 1 1 3 8 Ik 51 3 6 0 1 0 1 0 1 1 1 3 6 0 1 0 0 0 1 0 1 0 1 0 1 0 1</td><td>211
17
21
21
21
21
22
24
22
21
19
22
24
29
19
20
24
29
19
20
24
20
21
19
20
24
20
21
19
20
24
20
20
20
20
20
20
20
20
20
20</td><td>Largest lead - D
DAV led for 11:5
Official Ba:
Hampton 4
Player
22 BARNES
02 MARROV
04 HECKST
23 FISHER,
25 MITCHEI
00 CARLIYL
01 TRENT-5
03 CARVER
11 HOUSTC
44 COLBER
31 WILSON
33 BRACEY
45 MARSHA
Team
Totals
FG % 1st Ha
37G % 1st Ha
3</td><td>AV by i
44. VA
44. VA
55ketlin
7 p.i
18 •
7 p.i
18 •
18 •
19 •
19 •
19 •
19 •
19 •
19 •
19 •
19</td></td<> | nds
Tot PF
3 3
4 2
1 0
2 3
4 2
1 0
2 3
2 1
1 0
0 0
3 3
3
5
7 28.1%
7 28.1%
7 28.1%
7 29.7%
80.0%
31 18
7 29.7%
80.0%
1 1
1 1
4 0
0 0
3 3 1
1 1
4 0
0 0
3 3 1
1 1
4 0
0 0
3 3 1
1 2
3 1
1 2
3 1
1 2
3 1
1 2
3 1
1 2
3 1
3 1
3 1
3 1
4 0
0 0
3 3 1
1 1
4 0
0 0
3 3 2
3 1
1 2
4 0
0 0
3 3 1
1 1
4 0
0 0
0 0
3 3 1
1 1
4 0
0 0
0 3 3 2
3 1
1 1
4 0
0 0
0 0
0 3 3 2
3 1
1 1
4 0
0 0
0 0
0 0
0 3 3 1
1 1
4 0
0 0
0 0
0 0
0 3 3 1
1 1
4 0
0 0
0 0
0 0
0 0
3 3 1
1 1
4 0
0 0
0 0
0 0
0 0
0 0
0 0
0 0 | TP
2
1
2
2
3
8
2
2
2
2
0
3
2
2
2
0
3
2
2
2
0
3
2
2
2
0
3
2
2
2
0
3
2
2
2
0
3
2
2
2
0
3
2
2
2
0
3
2
2
2
0
3
2
2
2
0
3
2
2
2
0
3
2
2
2
0
3
2
2
2
0
3
2
2
2
0
3
2
2
2
0
3
2
2
2
0
3
3
2
2
2
0
3
3
2
2
2
2 | A
0
0
2
2
0
0
2
2
3
0
0
2
2
1
1
1
1
1
1
1
3
0
0
3
3
0
0
2
5
5 | - 8 tin
TO B
2
1
1
2
1
1
2
1
1
2
1
1
2
1
1
2
1
1
2
1
1
2
1
1
2
1
1
2
1
1
2
1
1
2
1
1
2
1
1
2
1
1
2
1
1
2
1
1
2
1
1
2
1
1
2
1
1
2
1
1
2
1
1
2
1
1
2
1
1
2
1
1
2
1
1
2
1
1
2
1
2
1
2
1
2
1
2
1
2
1
2
1
2
1
2
1
2
1
2
1
2
1
2
1
2
1
2
1
2
1
2
1
2
1
2
1
2
1
2
1
2
1
2
1
2
1
2
1
2
1
2
1
2
1
2
1
2
1
2
1
2
1
2
1
2
1
2
1
2
1
2
1
2
1
2
1
2
1
2
1
2
1
2
1
2
1
2
1
2
1
2
1
2
1
2
1
2
1
2
1
2
1
2
1
2
1
2
1
2
1
2
1
2
1
2
1
2
1
2
1
2
1
2
1
2
1
2
1
2
1
2
1
2
1
2
1
2
1
2
1
2
1
2
1
2
1
2
1
1
2
1
1
1
2
2
1
2
1
1
2
1
2
1
2
1
1
1
1
1
1
1
1
1
1
1
1
1 | Ik St 0 1 0 1 0 1 1 1 3 8 Ik 51 3 6 0 1 0 1 0 1 1 1 3 6 0 1 0 0 0 1 0 1 0 1 0 1 0 1 | 211
17
21
21
21
21
22
24
22
21
19
22
24
29
19
20
24
29
19
20
24
20
21
19
20
24
20
21
19
20
24
20
20
20
20
20
20
20
20
20
20 | Largest lead - D
DAV led for 11:5
Official Ba:
Hampton 4
Player
22 BARNES
02 MARROV
04 HECKST
23 FISHER,
25 MITCHEI
00 CARLIYL
01 TRENT-5
03 CARVER
11 HOUSTC
44 COLBER
31 WILSON
33 BRACEY
45 MARSHA
Team
Totals
FG % 1st Ha
37G % 1st Ha
3 | AV by i
44. VA
44. VA
55ketlin
7 p.i
18 •
7 p.i
18 •
18 •
19 •
19 •
19 •
19 •
19 •
19 •
19 •
19 |
| Larg VA le
Off
Sav
##
05
10
01
03
22
02
04
14
30
32
55
FC
3FC
FT
Vir
##
21
33
00
05
11
02
21
04
12
23
24
 | est lead - VA by 3 1st-07:18,
ed for 02:57. WVU led for 35:
icial Basketball Box
rannah State vs Virg
/19/17 7 p.m. at Ch
vannah State 47 • 3
Player
JENKINS, Javaris
GLENN, Maricus
DASENT, Austin
SELLERS, Zach
MCCLANAHAN, Dexte
ORIZU, Ralueke
GRANT, John
FENNER, Alante
CABEZA, Jahir
DUBOSE, Chris
EVANS, Ty'lik
Team
Totals
% Ist Half: 7-27 25.9
% Ist Half: 4-15 26.7
% Ist Half: 4-15 26.7
% Ist Half: 4-15 26.7
% Ist Half: 3-4 75.0
rginia 78 • 10-1
Player
Isaiah Wilkins
Jack Salt
Devon Hall
Kyle Guy
Trevon Gross Jr.
De'Andre Hunter
Nigel Johnson
Marco Anthony
Mamadi Diakite | WWU by
227. Gam
c Scorr
ginia
aarlott
f c
g
g
g
2r
g
g
2r
g
g
f
c 2nc
g
g
g
g
g
g
g
g
g
g
g
g
g | $\begin{array}{c} \text{re was tied} \\ \hline \\ \textbf{e} \ \textbf{Gar} \\ \textbf{c} \\ \textbf{c}$ | i for 01:35
me Tota
, Va. (J
3-Ptr
FG-FGA
0-7
0-0
0-3
1-2
2-5
0-0
7-12
0-2
0-1
1-3
0-2
11-37
-30
0-2
11-37
-30
0-2
11-37
-30
0-2
11-37
-30
0-2
0-1
1-37
-1
10-7
0-2
0-1
1-37
-1
10-7
0-2
0-1
1-37
-1
10-7
0-2
0-1
1-37
-1
10-7
0-2
0-1
1-37
-1
10-2
0-2
0-1
1-37
-1
10-2
0-2
0-1
1-37
-1
10-2
0-2
0-1
1-37
-1
10-2
0-2
0-1
1-37
-1
10-2
0-2
0-1
1-37
-1
10-2
0-2
0-1
1-37
-1
10-2
0-2
0-1
1-37
-1
10-2
0-2
0-1
1-37
-1
10-2
0-2
0-1
1-37
-1
0-0
0-0
0-2
0-1
0-2
0-1
1-37
-1
0-0
0-0
0-2
0-1
1-37
0-0
0-2
0-1
0-2
0-1
0-2
0-1
0-2
0-1
0-2
0-2
0-1
0-2
0-2
0-2
0-2
0-2
0-2
0-2
0-2
 | FT-FTA 0-0 1-2 0-0 1-2 0-0 1-1 0-0 1-1 0-0 0-0 1-1 0-0 0-0 0-0 0-0 0-0 0-0 0-0 0-0 0-0 0-0 0-0 0-0 0-0 2-2
 | Rebou Off Def 1 2 0 1 2 0 2 0 2 0 2 0 2 0 10 2 0 1 0 0 0 1 0 0 0 1 10 2 10 1 10 2 5 4 2 5 4 1 0 3 1 0 0 3 1 0 0 0 0 3 0 3 0 3 0 2 1 2 1 2 1 3 1 2 1 2 1 2
 | nds
Tot PF
3 4 2
1 0
2 3
4 2
1 0
2 3
2 1
7 3
2 2 1
1 0
2 3
3 2
1 1
1 0
0 0
3 3
5
31
1 1
1 0
0 0
0 0
3 3
5
31
1 1
1 0
0 0
0 0
3 3
5
31
1 1
1 0
0 0
0 0
3 3
5
31
1 1
1 1
1 1
1 0
0 0
0 0
3 3
5
31
1 1
1 1
1 1
1 1
1 1
1 0
0 0
0 | TP
2
1
2
2
1
2
2
2
2
2
2
2
2
3
2
2
2
2
3
2
2
2
3
2
2
2
1
0
0
3
2
2
2
2
0
0
3
2
2
2
2
2
0
0
3
2
2
2
2 | A
0
0
2
2
0
0
0
2
3
0
0
2
3
3
0
0
2
2
1
1
1
1
3
0
0
2
5
2
0 | - 8 tin
TO B
2
1
1
2
1
1
2
2
1
1
2
2
1
1
2
2
1
1
2
2
1
1
2
2
1
1
2
2
1
1
1
2
2
1
1
1
2
2
1
1
1
2
2
1
1
1
2
2
1
1
1
2
2
1
1
1
2
2
1
1
1
2
2
1
1
1
2
2
1
1
1
2
2
1
1
1
2
2
1
1
1
2
2
1
1
1
2
2
1
1
1
2
2
1
1
1
2
2
1
1
1
2
2
1
1
1
2
2
1
1
1
2
2
1
1
1
2
2
1
1
2
2
1
1
2
2
1
1
2
2
1
1
2
2
1
1
2
2
1
1
2
2
1
1
2
2
1
1
2
2
1
1
2
2
1
1
2
2
1
1
2
2
1
1
2
2
1
1
2
2
1
1
2
2
1
1
2
2
1
1
2
2
1
1
2
2
1
1
2
2
1
1
2
2
1
1
2
2
1
1
2
2
1
1
2
2
1
1
2
2
1
1
2
2
1
1
2
2
1
1
2
2
1
1
2
2
1
1
1
2
2
1
1
2
2
1
1
2
2
1
1
2
2
1
1
2
2
1
1
2
2
1
1
2
2
1
1
2
2
1
1
2
2
1
1
2
2
1
1
2
2
1
1
2
2
1
1
2
2
1
1
2
2
1
1
2
2
1
1
2
2
1
1
2
2
1
1
2
2
1
1
2
2
1
1
2
2
1
1
2
2
1
1
2
2
1
1
2
2
1
1
2
2
1
1
2
2
1
1
2
2
1
1
2
2
1
1
2
2
1
1
2
2
1
1
2
2
1
1
2
2
1
1
2
2
1
1
2
2
1
1
2
2
1
1
2
2
1
1
2
2
1
1
1
2
2
1
1
1
1
1
2
2
1
1
1
1
1
1
1
1
1
1
1
1
1 | Ik St 0 1 0 1 0 1 1 1 0 1 3 8 Ik St 0 1 0 1 0 1 0 0 0 1 0 0 0 1 0 1 1 1 0 1 1 1 | 1 21 17 21 17 21 12 24 125 24 2 21 19 29 19 19 19 19 13 3 2000 Deceball 0 0 1 15 17 20 21 15 17 20 21 19 4 23 21 19 22 11 19 21 19 21 19 21 19 21 19 21 19 24 23 19 24 23 25 16 | Largest lead - D
DAV led for 11:5
DAV led for 11:5
Hampton 4
Player
22 BARNES
23 HARNO 4
HECKST
23 FISHER,
24 COLBER
31 WILSON
33 BRACEY
45 MARSH4
Totals
FG % 1st Ha
FT %
1st Ha Ha
FT % 1 | AV by V
AV by V
4. VA
4. VA
4. VA
5. VA |
| Larg VA le
Offf S12,
53
10
01
02
02
04
14
30
32
55
Vir
*#
21
33
00
05
11
02
23
24
25
30
 | est lead - VA by 3 1st-07:18,
ed for 02:57. WVU led for 35:
icial Basketball Box
rannah State vS Virg
19/17 7 pm. at CM
vannah State 47 • 3
Player
JBENKINS,Javaris
GLENN,Maricus
DASENT,Austin
SELLERS,Zach
MCCLANAHAN,Dexte
ORIZU,Ralueke
GRANT,John
FENNER,Alauke
GRANT,John
FENNER,Alauke
GRANT,John
FENNER,Alauke
GRANT,John
FENNER,Alauke
GRANT,John
FENNER,Alauke
GRANT,John
FENNER,Alauke
GRANT,John
FENNER,Alauke
GRANT,John
FENNER,Alauke
GRANT,John
FENNER,Alauke
GRANT,John
FENNER,Alauke
GRANT,John
FENNER,Alauke
GRANT,John
FENNER,Alauke
GRANT,John
FENNER,Alauke
GRANT,John
FENNER,Alauke
GRANT,John
FENNER,Alauke
GRANT,John
FENNER,Alauke
GRANT,John
FENNER,Alauke
GRANT,John
FENNER,Alauke
GRANT,John
FENNER,Alauke
GRANT,John
FENNER,Alauke
GRANT,John
FENNER,Alauke
GRANT,John
FENNER,Alauke
GRANT,John
FENNER,Alauke
GRANT,John
FENNER,Alauke
GRANT,John
FENNER,Alauke
GRANT,John
FENNER,Alauke
GRANT,John
FENNER,Alauke
GRANT,John
FENNER,Alauke
GRANT,John
FENNER,Alauke
GRANT,John
FENNER,Alauke
GRANT,John
FENNER,Alauke
GRANT,John
FENNER,Alauke
GRANT,John
FENNER,Alauke
GRANT,John
FENNER,Alauke
GRANT,John
FENNER,Alauke
GRANT,John
FENNER,Alauke
GRANT,John
FENNER,Alauke
GRANT,John
FENNER,Alauke
GRANT,John
FENNER,Alauke
GRANT,John
FENNER,Alauke
GRANT,John
FENNER,Alauke
GRANT,John
FENNER,Alauke
GRANT,John
FENNER,Alauke
GRANT,John
FENNER,Alauke
GRANT,JOH
State
GRANT,John
FENNER,Alauke
GRANT,John
FENNER,Alauke
GRANT,John
FENNER,Alauke
GRANT,John
FUNNER,Alauke
GRANT,John
FUNNER,Alauke
GRANT,John
FUNNER,Alauke
GRANT,John
FUNNER,Alauke
GRANT,John
FUNNER,Alauke
GRANT,Joh
FUNNER,Alauke
GRANT,Joh
FUNNER,ALAUKE
GRANT,JOH
FUNNER,
JAKK
GRANT,JOH
FUNNER,
JAK
GRANT,JOH
FUNNER,
JAK
GRANT,
JAK
GRANT,JAK
GRANT,JAK
GRANT,
JAK
GRANT,
JAK
GRANT,
JAK
GRANT,
JAK
GRANT,
JAK
GRANT,
JAK
GRANT,
JAK
GRANT,
JAK
GRANT,
JAK
GRANT,
JAK
GRANT,
JAK
GRANT,
JAK
GRANT,
JAK
GRANT,
JAK
GRANT,
JAK
GRANT,
JAK
GRANT,
JAK
GRANT,
JAK
GRANT,
JAK
GRANT,
JAK
GRANT,
JAK
GRANT,
JAK
GRANT,
JAK
GRANT,
JAK
GRANT,
JAK
GRANT,
JAK
GRANT,
JAK
GRANT,
JAK
GRANT,
JAK
GRANT,
JAK
GRANT,
JAK
GRANT, | WWU by
227. Gam
c Scorr
ginia
aarlott
f c
g
g
g
2r
g
g
2r
g
g
f
c 2nc
g
g
g
g
g
g
g
g
g
g
g
g
g | $\begin{array}{c} \text{e was tied} \\ \hline \\ e \ Gar \\ e \ Gar \\ \hline \\ e \ Gar \\ e \ Gar \\ \hline \\ e \ Gar \\ e \ Gar \\ \hline \\ e \ Gar \\ e \ Gar \\ \hline \\ $
 | if for 01:35 me Tot: Jane Tot: Va. (J 3-Ptr FG-FGA 0-7 0-0 1-2 2-5 0-0 7-12 0-2 0-1 1-30 30.62 11-37 30 30.12 22.31.8 -1 100 3-Ptr FG-FGA 0-0 0-1 12 2-7 3-3 0-0 0-2 0-3 1-1 0-0 0-2 0-3 0-2 0-3 0-2 0-3 0-2 0-3 0-4 0-5 0-6 0-7 0-8 0-9 0-10
 | FT-FTA
0-0
1-2
0-0
1-2
0-0
2-2
0-0
1-1
0-0
0-0
0-0
0-0
0-0
0-0 | Rebou Off Def 1 2 3 0 1 0 2 2 0 1 0 2 2 0 2 0 0 0 2 0 1 0 0 2 2 0 1 0 0 3 1 0 0 3 1 0 0 0 3 1 0 0 3 1 0 0 0 3 3 0 0 3 0 0 3 1 0 2 1 3 1
 | nds
Tot PF
3 3
4 2
1 3
2 3
4 2
2 3
2 1
7 3
2 2
3 2
2 1
1 0
0 0
3 3
5
1 1
1 0
0 0
3 3
5
1
7 28.1%
7 28.7%
80.0%
1 1
1 1
4 0
0 0
3 3
1
1
4 0
0 0
3 3
5
1
7
28.1%
7 28.1%
7 28.1%
7 28.1%
7 28.1%
7 28.1%
7 28.1%
7 28.1%
7 3
3 1
1 0
0 0
3 1
1 1
1 0
0 0
3 3
1 1
1 0
0 0
3 3
1 1
1 1
0 0
0 0
3 3
3 1
1 1
4 0
0 0
3 3
1 1
1 1
0 0
0 0
3 3
3 1
1 1
4 0
0 0
3 3
1 1
1 1
4 0
0 0
0 3
3 1
1 1
4 0
0 0
0 3
3 1
1 1
4 0
0 0
0 0
3 1
1 1
1 1
4 0
0 0
0 0
3 1
1 1
1 1
4 0
0 0
0 0
3 1
1 1
1 0
1 0
1 0
1 1
1 1
1 0
1 0 | TP
2
1
1
2
3
8
8
2
2
2
2
2
0
3
2
2
2
2
0
3
2
2
2
2
0
3
2
2
2
2 | A
0
0
2
2
0
0
0
2
2
3
0
0
2
2
3
0
0
2
2
1
1
1
1
1
1
3
0
0
2
2
5
2
0
0
0
0
2
2
0
0
0
0
2
2
0
0
0
0 | - 8 tin
TO
B
2
1
1
2
1
1
2
2
1
1
2
2
1
1
2
2
1
1
2
2
1
1
2
2
1
1
2
2
1
1
2
2
1
1
2
2
1
1
2
2
1
1
2
2
1
1
2
2
1
1
2
2
1
1
2
2
1
1
2
2
1
1
2
2
1
1
2
2
1
1
2
2
1
1
2
2
1
1
2
2
1
1
2
2
1
1
2
2
1
1
2
2
1
1
2
2
1
1
2
2
1
1
2
2
1
1
2
2
1
1
2
2
1
1
2
2
1
1
2
2
1
1
2
2
1
1
2
2
1
1
2
2
1
1
2
2
1
1
2
2
1
1
2
2
1
1
2
2
1
1
2
2
1
1
2
2
1
1
2
2
1
1
2
2
1
1
2
2
1
1
2
2
1
1
2
2
1
1
2
2
1
1
2
2
1
1
2
2
1
1
2
2
1
1
2
2
1
1
2
2
1
1
2
2
1
1
1
2
2
1
1
1
2
2
1
1
1
2
2
1
1
1
2
2
1
1
1
2
2
1
1
1
1
1
1
1
1
1
1
1
1
1 | Ik St 0 0 0 1 0 0 1 1 0 1 0 1 0 1 0 1 0 1 0 1 0 1 0 1 0 1 0 1 0 1 0 1 0 1 0 1 0 1 0 1 0 1 0 1 0 1 1 1 0 1 1 1 0 1 1 1 1 1 1 1 1 1 1 1 1 1 1 1 1 1 | 1 21 17 21 17 21 19 25 2 21 19 14 2 13 3 200 Deadbal 6 13 3 200 Deadbal 0 6 13 3 0 0 1 Min 15 17 17 20 19 4 2 19 4 2 19 14 2 16 2 16 4 4 | Largest lead - D
DAV led for 11:5
DAV led for 11:5
DAV led for 11:5
DAV led for 11:5
DAV led for 11:5
Hampton 4
Player
22 BARNES
22 MARROV
04 HECKST
23 FISHER,
25 MITCHE
00 CARLIN
01 TRENT-5
03 CARVER
11 HOUSTOC
24 COLBER
31 WILSON
33 BRACEY
45 MARSHA
Totals
FG % 1st Ha
37G % 1st Ha
77G | AV by 4. VA
4. VA
4. VA
5ketin
7 p-1
18 •
, Treve
V, Jer
ALL, 0
Kalin
T, TAL, 0
Kalin
T, Treve
V, Jer
ALL, 0
Kalin
T, Treve
V, Jer
16: 5
2 • 1
(ilkins
thomson
thomson
thomson
thomson
thomson
thomson
thomson
thomson
thomson
thomson
thomson
thomson
thomson
thomson
thomson
thomson
thomson
thomson
thomson
thomson
thomson
thomson
thomson
thomson
thomson
thomson
thomson
thomson
thomson
thomson
thomson
thomson
thomson
thomson
thomson
thomson
thomson
thomson
thomson
thomson
thomson
thomson
thomson
thomson
thomson
thomson
thomson
thomson
thomson
thomson
thomson
thomson
thomson
thomson
thomson
thomson
thomson
thomson
thomson
thomson
thomson
thomson
thomson
thomson
thomson
thomson
thomson
thomson
thomson
thomson
thomson
thomson
thomson
thomson
thomson
thomson
thomson
thomson
thomson
thomson
thomson
thomson
thomson
thomson
thomson
thomson
thomson
thomson
thomson
thomson
thomson
thomson
thomson
thomson
thomson
thomson
thomson
thomson
thomson
thomson
thomson
thomson
thomson
thomson
thomson
thomson
thomson
thomson
thomson
thomson
thomson
thomson
thomson
thomson
thomson
thomson
thomson
thomson
thomson
thomson
thomson
thomson
thomson
thomson
thomson
thomson
thomson
thomson
thomson
thomson
thomson
thomson
thomson
thomson
thomson
thomson
thomson
thomson
thomson
thomson
thomson
thomson
thomson
thomson
thomson
thomson
thomson
thomson
thomson
thomson
thomson
thomson
thomson
thomson
thomson
thomson
thomson
thomson
thomson
thomson
thomson
thomson
thomson
thomson
thomson
thomson
thomson
thomson
thomson
thomson
thomson
thomson
thomson
thomson
thomson
thomson
thomson
thomson
thomson
thomson
thomson
thomson
thomson
thomson
thomson
thomson
thomson
thomson
thomson
thomson
thomson
thomson
thomson
thomson
thomson
thomson
thomson
thomson
thomson
thomson
thomson
thomson
thomson
thomson
thomson
thomson
thomson
thomson
th |
| Larg
VA le
Off
Sav
35
00
01
00
02
02
04
12
00
02
04
30
32
55
00
05
11
02
02
04
12
33
00
05
11
02
23
34
10
22
10
23
10
10
12
23
24
25
30
10
22
10
24
25
37
10
22
10
24
25
37
10
22
10
24
25
37
10
22
10
24
25
37
10
22
10
22
10
20
20
20
20
20
20
20
20
20
20
20
20
20
 | est lead - VA by 3 1st-07:18,
ed for 02:57. WVU led for 35:
icial Basketball Box
yannah State vs Virg
/19/17 7 p.m. at Ch
vannah State 47 • 3
Player
JBENKINS, Javaris
GLENN, Maricus
DASENT, Austin
SELLERS, Zach
MCCLANAHAN, Dexte
ORIZU, Ralueke
GRANT, John
FENNER, Alante
CABEZA, Jahir
DUBOSE, Chris
EVANS, Ty'lik
Team
Totals
% 1st Half: 7-27 25.9
% 1st Half: 4-15 26.7
% 1st Half: 4-15 26.7
% 1st Half: 4-15 26.7
% 1st Half: 3-4 75.0
ginia 78 • 10-1
Player
Isaiah Wilkins
Jack Salt
Devon Hall
Kyle Guy
Ty Jerome
Justice Bartley
Trevon Gross Jr.
De'Andre Hunter
Nigel Johnson
Marco Anthony
Mamadi Diakite
Jay Huff
Austin Katstra
Team
Totals | WVU by
227. Gam
c Scorr
ginia
arlot
f c
g
g
g
g
g
er
g
g
er
g
g
g
g
g
g
g
g
g
g | tesville,
Total
FG-FGA
1-8
0-1-5
1-6
0-1
1-5
1-6
0-1
1-3
1-4
16-57
1-6
0-1
1-3
1-4
16-57
1-6
0-1
1-3
1-4
16-57
1-8
0-1
1-3
1-4
1-8
0-1
1-5
1-6
0-1
1-5
1-6
0-1
1-3
1-4
1-8
0-1
1-3
1-4
1-8
0-1
1-3
1-4
1-8
0-1
1-3
1-4
1-8
0-1
1-5
1-6
0-1
1-3
1-4
1-8
0-1
1-3
1-4
1-8
0-1
1-3
1-4
1-3
1-4
1-2
1-4
1-3
1-4
1-2
1-4
1-5
1-6
0-1
1-3
1-4
1-5
1-6
0-1
1-3
1-4
1-2
1-4
1-2
1-4
1-2
1-4
1-2
1-4
1-2
1-4
1-2
1-4
1-2
1-4
1-2
1-4
1-2
1-4
1-2
1-4
1-2
1-4
1-2
1-4
1-2
1-4
1-2
1-4
1-2
1-4
1-2
1-4
1-2
1-4
1-2
1-4
1-2
1-4
1-2
1-4
1-2
1-4
1-2
1-4
1-2
1-4
1-2
1-4
1-2
1-4
1-2
1-4
1-2
1-4
1-2
1-4
1-2
1-2
4-4
3-6
3-10
6-9
0-0
1-5
1-5
1-5
1-5
1-5
1-5
1-5
1-5
 | i for 01:35 The Tota 3-Ptr FG-FGA 0-7 0-3 1-2 0-2 0-1 1-3 0-2 11-37 -0-2 11-37 -0-2 11-37 -0-2 11-37 -0-2 11-37 -0-2 -1 100 3-Ptr FG-FGA 0-0 1-2 2-31 0-0 0-0 1-2 2-7 3-0 0-0 0-2 0-2 1-3 0-0 0-0 -2 -2 -2 -2 -2 -2 -2
 | FT-FTA 0-0 1-2 0-0 1-2 0-0 2-2 0-0 1-1 0-0 2-2 0-0 1-1 0-0 2-4 0-0 2-3% Gan 0-0 2-4 0-0 2-4 0-0 2-2 0-0 2-2 0-0 2-2 0-0 2-2 0-0 2-2 0-0 2-2 0-0 2-2 0-0 2-2 0-0 13-18 | Rebou Off Def 1 2 0 1 2 0 0 2 0 1 0 2 0 1 0 2 0 1 0 0 0 1 0 0 0 1 0 0 0 3 1 0 0 4 1 0 0 3 1 0 0 4 0 0 0 3 1 0 0 3 0 3 0 1 1 3 1 0 1 1 3 1 0 1 1 3 0 1 <td< td=""><td>nds
Tot PF
Tot 2
1
2
1
2
2
1
2
2
1
2
2
1
1
0
2
2
1
1
1
0
0
0
0
1
1
1
1
0
0
0
0
0
1
1
1
1
0
0
0
0
0
1
1
1
1
0
0
0
0
0
0
0
1
1
1
1
1
0
0
0
0
0
0
0
0
0
0
0
0
0</td><td>TP
2
1
1
2
3
8
8
2
2
2
2
2
0
3
2
2
2
2
0
3
2
2
2
2
0
3
2
2
2
2</td><td>A
0
0
2
2
2
0
0
0
2
2
0
0
0
2
2
2
0
0
0
2
2
3
0
0
2
2
1
1
1
1
1
1
1
1
1
1
1
1
1
1
1
1</td><td>- 8 tin
TO B
2
1
1
2
1
1
2
2
1
1
2
2
1
1
2
2
1
1
2
2
1
1
2
2
1
1
2
2
1
1
2
2
1
1
2
2
1
1
2
2
1
1
2
2
1
1
2
2
1
1
2
2
1
1
2
2
1
1
2
2
1
1
2
2
1
1
2
2
1
1
2
2
1
1
2
2
1
1
2
2
1
1
2
2
1
1
2
2
1
1
2
2
1
1
2
2
1
1
2
2
1
1
2
2
1
1
2
2
1
1
2
2
1
1
2
2
1
1
2
2
1
1
2
2
1
1
2
2
1
1
2
2
1
1
2
2
1
1
2
2
1
1
2
2
1
1
2
2
1
1
2
2
1
1
2
2
1
1
2
2
1
1
2
2
1
1
2
2
1
1
2
2
1
1
2
2
1
1
2
2
1
1
2
2
1
1
2
2
1
1
2
2
1
1
2
2
1
1
2
2
1
1
2
2
1
1
1
2
2
1
1
1
2
2
1
1
1
2
2
1
1
1
2
2
1
1
1
2
2
1
1
1
1
1
1
1
1
1
1
1
1
1</td><td>Ik St 0 0 0 1 0 0 1 1 0 1 0 1 0 1 0 1 0 1 0 1 0 1 0 1 0 1 0 1 0 1 0 1 0 1 0 1 0 1 0 1 0 1 0 1 0 1 1 1 0 1 1 1 0 1 1 1 1 1 1 1 1 1 1 1 1 1 1 1 1 1</td><td>1 21 17 21 17 21 17 21 12 21 2 21 19 29 14 6 13 3 200 Decedball 0 21 19 19 14 6 15 17 200 24 19 19 24 3 19 19 24 4 22 16 22 16 24 2 16 4 7 200</td><td>Largest lead - D
DAV led for 11:5
DAV le</td><td>AV by AV by</td></td<>
 | nds
Tot PF
Tot 2
1
2
1
2
2
1
2
2
1
2
2
1
1
0
2
2
1
1
1
0
0
0
0
1
1
1
1
0
0
0
0
0
1
1
1
1
0
0
0
0
0
1
1
1
1
0
0
0
0
0
0
0
1
1
1
1
1
0
0
0
0
0
0
0
0
0
0
0
0
0 | TP
2
1
1
2
3
8
8
2
2
2
2
2
0
3
2
2
2
2
0
3
2
2
2
2
0
3
2
2
2
2 | A
0
0
2
2
2
0
0
0
2
2
0
0
0
2
2
2
0
0
0
2
2
3
0
0
2
2
1
1
1
1
1
1
1
1
1
1
1
1
1
1
1
1 | - 8 tin
TO B
2
1
1
2
1
1
2
2
1
1
2
2
1
1
2
2
1
1
2
2
1
1
2
2
1
1
2
2
1
1
2
2
1
1
2
2
1
1
2
2
1
1
2
2
1
1
2
2
1
1
2
2
1
1
2
2
1
1
2
2
1
1
2
2
1
1
2
2
1
1
2
2
1
1
2
2
1
1
2
2
1
1
2
2
1
1
2
2
1
1
2
2
1
1
2
2
1
1
2
2
1
1
2
2
1
1
2
2
1
1
2
2
1
1
2
2
1
1
2
2
1
1
2
2
1
1
2
2
1
1
2
2
1
1
2
2
1
1
2
2
1
1
2
2
1
1
2
2
1
1
2
2
1
1
2
2
1
1
2
2
1
1
2
2
1
1
2
2
1
1
2
2
1
1
2
2
1
1
2
2
1
1
2
2
1
1
2
2
1
1
2
2
1
1
2
2
1
1
2
2
1
1
2
2
1
1
1
2
2
1
1
1
2
2
1
1
1
2
2
1
1
1
2
2
1
1
1
2
2
1
1
1
1
1
1
1
1
1
1
1
1
1 | Ik St 0 0 0 1 0 0 1 1 0 1 0 1 0 1 0 1 0 1 0 1 0 1 0 1 0 1 0 1 0 1 0 1 0 1 0 1 0 1 0 1 0 1 0 1 0 1 1 1 0 1 1 1 0 1 1 1 1 1 1 1 1 1 1 1 1 1 1 1 1 1 | 1 21 17 21 17 21 17 21 12 21 2 21 19 29 14 6 13 3 200 Decedball 0 21 19 19 14 6 15 17 200 24 19 19 24 3 19 19 24 4 22 16 22 16 24 2 16 4 7 200 | Largest lead - D
DAV led for 11:5
DAV le | AV by
 |
| Larg VA le
Off Sav
05
12,
05
10
01
03
22
04
14
30
32
55
FC
31FC
21
33
00
05
11
02
24
21
33
00
55
11
22
23
24
21
23
24
25
55
10
05
10
12,
05
12,
05
12,
05
12,
05
12,
05
12,
05
12,
05
12,
05
12,
05
12,
05
12,
05
12,
05
12,
05
10,
03
22,
04
14,
14,
14,
14,
14,
14,
14,
14
 | est lead - VA by 3 1st-07:18,
ed for 02:57. WVU led for 35:
icial Basketball Box
rannah State v5 Virg
/19/17 7 pm. at Ch
vannah State 47 • 3
Player
JENKINS,Javaris
GLENN,Maricus
DASENT,Austin
SELLERS,Zach
MCCLANAHAN,Dexte
ORIZU,Ralueke
GRANT,John
FENNER,Alante
CABEZA,Jahir
DUBOSE,Chris
EVANS,Ty'lik
Team
Totals
9% 1st Half: 7-27 25.9
9% 1st Half: 3-4 75.0
ginia 78 • 10-1
Player
Isaiah Wilkins
Jack Salt
Devon Hall
Kyle Guy
Try Jerome
Justice Bartley
Trevon Gross Jr.
De'Andre Hunter
Nigel Johnson
Marco Anthony
Mamadi Diakite
Jay Huff
Austin Katstra
Team
Totals | WVU by
227. Gam
c Scorr
ginia
ariott
3-11
f c
g
g
g
g
Pr g
%
2nc
f c
c
g
g
g
9
%
2nc
f
f c
c
g
g
g
g
%
2nc
f
h
i
h
ariot
t
s
-
10
h
i
h
ariot
t
s
-
10
h
i
h
a
i
ariot
t
s
-
10
h
i
h
a
i
ariot
t
s
-
10
h
i
h
a
i
ariot
t
s
-
10
h
i
h
a
i
ariot
t
s
-
10
h
i
h
a
i
ariot
t
s
-
10
h
i
h
ariot
t
s
-
10
h
i
h
i
h
i
h
i
h
i
h
i
h
i
h
i
h
i
h | rotal
FG-FGA
1-8
0-0
1-5
1-6
2-9
1-3
7-12
1-6
0-1
1-3
7-12
1-6
0-1
1-3
1-4
16-57
1-6
0-1
1-3
1-4
16-57
1-6
0-1
1-3
1-4
16-57
1-6
0-1
1-3
1-4
16-57
1-6
0-1
1-3
1-4
16-57
1-6
0-1
1-3
1-4
16-57
1-6
0-1
1-3
1-4
16-57
1-6
0-1
1-3
1-4
16-57
1-6
0-1
1-3
1-4
16-57
1-6
0-1
1-3
1-4
16-57
1-6
0-1
1-3
1-4
16-57
1-6
0-1
1-3
1-4
16-57
1-6
0-1
1-3
1-4
16-57
1-6
0-1
1-3
1-4
16-57
1-6
1-7
1-4
1-2
4-4
3-10
6-9
0-0
1-1
1-2
4-4
3-10
6-9
0-0
1-1
1-4
3-4
3-10
6-9
0-0
1-1
1-4
3-4
3-10
6-9
0-0
1-1
1-4
3-4
3-10
6-9
0-0
1-1
1-5
1-4
3-10
6-9
0-0
1-1
1-5
1-4
3-10
6-9
0-0
1-1
1-5
1-4
3-10
6-9
0-0
1-1
1-5
1-4
1-5
1-4
1-2
4-4
3-4
0-0
1-1
1-5
1-4
1-2
4-4
3-4
0-0
1-2
1-4
1-4
3-4
1-2
4-4
3-4
0-0
1-1
1-5
1-4
1-2
4-4
3-4
0-0
1-2
1-4
1-4
1-4
1-5
1-4
1-4
1-5
1-4
1-5
1-4
1-5
1-4
1-5
1-4
1-5
1-4
1-5
1-4
1-5
1-4
1-5
1-4
1-5
1-4
1-4
1-5
1-4
1-4
1-5
1-4
1-4
1-4
1-5
1-4
1-4
1-4
1-4
1-5
1-4
1-4
1-4
1-4
1-4
1-4
1-4
1-4
 | if for 01:35 me Tot: yva. (J 3-Ptr FG-FGA 0-7 0-0 1:2 2-5 0-0 7-12 0-2 0-1 1-37 30 -22 11-37 30 30-22 11-37 30 30-22 31-1 00 10-2 3-Ptr FG-FGA 0-7 30 30 31-1 30 3-Ptr FG-FGA 0-0 0-2 1-33 0-0 0-2 1-33 0-0 0-2 1-33 0-0 0-0 0-0 0-0 0-0 0-0 0-1
 | FT-FTA
0-0
1-2
0-0
1-2
0-0
2-2
0-0
1-1
0-0
0-0
0-0
0-0
0-0
0-0 | Rebou Off Def 1 2 3 0 1 3 0 2 2 2 0 2 0 2 0 2 0 2 0 2 0 2 0 2 0 2 0 2 0 2 0 3 1 0 0 3 1 0 0 3 1 0 0 3 1 0 0 3 1 3 1 3 1 3 1 3 1 3 1 3 1 3 1 3 1 3 1 3 <t<< td=""><td>nds
Tot PF
3 3
4 2
1 3
2 3
2 1
7 3
2 2
1 1
0 0
3 3
2 2
1 1
1 0
3 3
5
3 1
1 1
1 1
1 0
0 0
3 3
5
7 28.1%
7 28.7%
80.0%
1 1
1 1
4 0
0 0
3 1
1 1
4 0
0 0
3 1
1 1
4 0
0 0
3 1
1 1
1 1
4 0
0 0
3 1
1 1
1 1
4 0
0 0
3 3
1 1
1 1
4 0
0 0
3 3
1 1
1 1
4 0
0 0
3 3
1 1
4 0
0 0
3 3
1 1
1 1
4 0
0 0
3 3
1 1
4 0
0 0
3 3
1 1
4 0
0 0
3 3
1 1
1 1
4 0
0 0
3 3
1 1
4 0
0 0
3 3
1 1
1 1
4 0
0 0
3 3
1 1
1 1
4 0
0 0
3 3
1 1
4 0
0
0 3
3 1
1 2
2 2
6 5
1 1
0
4 0
4 0
9 5
1 0
1 0
1 0
1 0
1 0
1 0
1 0
1 0</td><td>TP
2
1
1
2
3
8
8
2
2
2
2
2
0
3
2
2
2
2
0
3
2
2
2
2
0
3
2
2
2
2</td><td>A
0
0
2
2
0
0
0
2
2
3
0
0
2
2
3
0
0
2
2
1
1
1
1
1
1
3
0
0
2
2
5
2
0
0
0
0
2
2
0
0
0
0
2
2
0
0
0
0</td><td>- 8 tin
TO B
2
1
1
2
1
1
2
2
1
1
2
2
1
1
2
2
1
1
2
2
1
1
2
2
1
1
2
2
1
1
2
2
1
1
2
2
1
1
2
2
1
1
2
2
1
1
2
2
1
1
2
2
1
1
2
2
1
1
2
2
1
1
2
2
1
1
2
2
1
1
2
2
1
1
2
2
1
1
2
2
1
1
2
2
1
1
2
2
1
1
2
2
1
1
2
2
1
1
2
2
1
1
2
2
1
1
2
2
1
1
2
2
1
1
2
2
1
1
2
2
1
1
2
2
1
1
2
2
1
1
2
2
1
1
2
2
1
1
2
2
1
1
2
2
1
1
2
2
1
1
2
2
1
1
2
2
1
1
2
2
1
1
2
2
1
1
2
2
1
1
2
2
1
1
2
2
1
1
2
2
1
1
2
2
1
1
2
2
1
1
2
2
1
1
2
2
1
1
2
2
1
1
2
2
1
1
1
2
2
1
1
1
2
2
1
1
1
2
2
1
1
1
2
2
1
1
1
2
2
1
1
1
1
1
1
1
1
1
1
1
1
1</td><td>Ik St 0 0 0 1 0 0 1 1 0 1 0 1 0 1 0 1 0 1 0 1 0 1 0 1 0 1 0 1 0 1 0 1 0 1 0 1 0 1 0 1 0 1 0 1 0 1 1 1 0 1 1 1 0 1 1 1 1 1 1 1 1 1 1 1 1 1 1 1 1 1</td><td>1 21 17 21 17 21 17 21 19 22 19 19 14 6 13 3200 Deadbal 8 0 0 1 Min 15 17 21 19 21 19 21 14 200 21 15 170 21 19 21 16 22 16 22 16 24 23 25 16 24 200</td><td>Largest lead - D
DAV led for 11:5
DAV led for 11:5
Hampton 4
Player
22 BARNES
02 MARROU
44 HCKST
23 FISHER,
25 MITCHE
00 CARLIVI
01 TRENT-5
03 CARVER
11 HOUSTO
44 COLBER
31 WILSON
33 BRACEY
45 MARSH4
Totals
FG % 1st Ha
FG % 1st Ha
FG % 1st Ha
FT % 1st Ha</td><td>AV by AV by</td></t<<>
 | nds
Tot PF
3 3
4 2
1 3
2 3
2 1
7 3
2 2
1 1
0 0
3 3
2 2
1 1
1 0
3 3
5
3 1
1 1
1 1
1 0
0 0
3 3
5
7 28.1%
7 28.7%
80.0%
1 1
1 1
4 0
0 0
3 1
1 1
4 0
0 0
3 1
1 1
4 0
0 0
3 1
1 1
1 1
4 0
0 0
3 1
1 1
1 1
4 0
0 0
3 3
1 1
1 1
4 0
0 0
3 3
1 1
1 1
4 0
0 0
3 3
1 1
4 0
0 0
3 3
1 1
1 1
4 0
0 0
3 3
1 1
4 0
0 0
3 3
1 1
4 0
0 0
3 3
1 1
1 1
4 0
0 0
3 3
1 1
4 0
0 0
3 3
1 1
1 1
4 0
0 0
3 3
1 1
1 1
4 0
0 0
3 3
1 1
4 0
0
0 3
3 1
1 2
2 2
6 5
1 1
0
4 0
4 0
9 5
1 0
1 0
1 0
1 0
1 0
1 0
1 0
1 0 | TP
2
1
1
2
3
8
8
2
2
2
2
2
0
3
2
2
2
2
0
3
2
2
2
2
0
3
2
2
2
2 | A
0
0
2
2
0
0
0
2
2
3
0
0
2
2
3
0
0
2
2
1
1
1
1
1
1
3
0
0
2
2
5
2
0
0
0
0
2
2
0
0
0
0
2
2
0
0
0
0 | - 8 tin
TO B
2
1
1
2
1
1
2
2
1
1
2
2
1
1
2
2
1
1
2
2
1
1
2
2
1
1
2
2
1
1
2
2
1
1
2
2
1
1
2
2
1
1
2
2
1
1
2
2
1
1
2
2
1
1
2
2
1
1
2
2
1
1
2
2
1
1
2
2
1
1
2
2
1
1
2
2
1
1
2
2
1
1
2
2
1
1
2
2
1
1
2
2
1
1
2
2
1
1
2
2
1
1
2
2
1
1
2
2
1
1
2
2
1
1
2
2
1
1
2
2
1
1
2
2
1
1
2
2
1
1
2
2
1
1
2
2
1
1
2
2
1
1
2
2
1
1
2
2
1
1
2
2
1
1
2
2
1
1
2
2
1
1
2
2
1
1
2
2
1
1
2
2
1
1
2
2
1
1
2
2
1
1
2
2
1
1
2
2
1
1
2
2
1
1
2
2
1
1
2
2
1
1
2
2
1
1
1
2
2
1
1
1
2
2
1
1
1
2
2
1
1
1
2
2
1
1
1
2
2
1
1
1
1
1
1
1
1
1
1
1
1
1 | Ik St 0 0 0 1 0 0 1 1 0 1 0 1 0 1 0 1 0 1 0 1 0 1 0 1 0 1 0 1 0 1 0 1 0 1 0 1 0 1 0 1 0 1 0 1 0 1 1 1 0 1 1 1 0 1 1 1 1 1 1 1 1 1 1 1 1 1 1 1 1 1 | 1 21 17 21 17 21 17 21 19 22 19 19 14 6 13 3200 Deadbal 8 0 0 1 Min 15 17 21 19 21 19 21 14 200 21 15 170 21 19 21 16 22 16 22 16 24 23 25 16 24 200 | Largest lead - D
DAV led for 11:5
DAV led for 11:5
Hampton 4
Player
22 BARNES
02 MARROU
44 HCKST
23 FISHER,
25 MITCHE
00 CARLIVI
01 TRENT-5
03 CARVER
11 HOUSTO
44 COLBER
31 WILSON
33 BRACEY
45 MARSH4
Totals
FG % 1st Ha
FG % 1st Ha
FG % 1st Ha
FT % 1st Ha | AV by
 |
| Larg HAVA lk
AVA | est lead - VA by 3 1st-07:18,
ed for 02:57. WVU led for 35:
icial Basketball Box
rannah State vs Virg
/19/17 7 p.m. at Ch
vannah State 47 • 3
Player
JENKINS,Javaris
GLENN,Maricus
DASENT,Austin
SELLERS,Zach
MCCLANAHAN,Dexte
ORIZU,Ralueke
GRANT,John
FENNER,Alante
CABEZA,Jahir
DUBOSE,Chris
EVANS,Ty'lik
Team
Totals
9% 1st Half: 7-27 25.9
9% 1st Half: 3-4 75.0
rginia 78 • 10-1
Player
Isaiah Wilkins
Jack Salt
Devon Hall
Kyle Guy
Ty Jerome
Justice Bartley
Trevon Gross Jr.
De'Andre Hunter
Nigel Johnson
Marco Anthony
Mamadi Diakite
Jay Hulf: 6-12 51.0
9% 1st Half: 16-31 51.6
9% 1st Half: 16-31 51.6
9% 1st Half: 16-31 51.6 | WVU by
227. Gam
c Scorr
ginia
ariott
3-11
f c
g g
g
g
g
g
g
g
r g
g
m
g
g
g
g
g
g
g
g
g
g
g
g
g
g
g
g
g | $\begin{array}{c} \text{e was tied} \\ \hline \\ e \ Gar \\ \hline \\ $ | if for 01:35 me Tot: yva. (J 3-Ptr FG-FGA 0-7 0-0 1:2 2-5 0-0 7-12 0-2 0-1 1-37 30 -22 11-37 30 30-22 11-37 30 30-22 31-1 00 10-2 3-Ptr FG-FGA 0-7 30 30 31-1 30 3-Ptr FG-FGA 0-0 0-2 1-33 0-0 0-2 1-33 0-0 0-2 1-33 0-0 0-0 0-0 0-0 0-0 0-0 0-1 | FT-FTA
0-0
1-2
0-0
1-2
0-0
2-2
0-0
1-1
0-0
0-0
0-0
0-0
0-0
0-0 | Rebou Off Def 1 2 3 0 1 3 0 2 2 2 0 2 0 2 0 2 0 2 0 2 0 2 0 2 0 2 0 2 0 2 0 3 1 0 0 3 1 0 0 3 1 0 0 3 1 0 0 3 1 3 1 3 1 3 1 3 1 3 1 3 1 3 1 3 1 3 1 3 <t<< td=""><td>nds
Tot PF
Tot 2
1
2
1
2
2
1
2
2
1
2
2
1
1
0
2
2
1
1
1
0
0
0
0
1
1
1
1
0
0
0
0
0
1
1
1
1
0
0
0
0
0
1
1
1
1
0
0
0
0
0
0
0
1
1
1
1
1
0
0
0
0
0
0
0
0
0
0
0
0
0</td><td>TP
2
1
1
2
3
8
8
2
2
2
2
2
0
3
2
2
2
2
0
3
2
2
2
2
0
3
2
2
2
2</td><td>A
0
0
2
2
0
0
0
2
2
3
0
0
2
2
3
0
0
2
2
1
1
1
1
1
1
3
0
0
2
2
5
2
0
0
0
0
2
2
0
0
0
0
2
2
0
0
0
0</td><td>- 8 tin
TO B
2
1
1
2
1
1
2
2
1
1
2
2
1
1
2
2
1
1
2
2
1
1
2
2
1
1
2
2
1
1
2
2
1
1
2
2
1
1
2
2
1
1
2
2
1
1
2
2
1
1
2
2
1
1
2
2
1
1
2
2
1
1
2
2
1
1
2
2
1
1
2
2
1
1
2
2
1
1
2
2
1
1
2
2
1
1
2
2
1
1
2
2
1
1
2
2
1
1
2
2
1
1
2
2
1
1
2
2
1
1
2
2
1
1
2
2
1
1
2
2
1
1
2
2
1
1
2
2
1
1
2
2
1
1
2
2
1
1
2
2
1
1
2
2
1
1
2
2
1
1
2
2
1
1
2
2
1
1
2
2
1
1
2
2
1
1
2
2
1
1
2
2
1
1
2
2
1
1
2
2
1
1
2
2
1
1
2
2
1
1
2
2
1
1
2
2
1
1
2
2
1
1
2
2
1
1
1
2
2
1
1
1
2
2
1
1
1
2
2
1
1
1
2
2
1
1
1
2
2
1
1
1
1
1
1
1
1
1
1
1
1
1</td><td>Ik St 0 0 0 1 0 0 1 1 0 1 0 1 0 1 0 1 0 1 0 1 0 1 0 1 0 1 0 1 0 1 0 1 0 1 0 1 0 1 0 1 0 1 0 1 0 1 1 1 0 1 1 1 0 1 1 1 1 1 1 1 1 1 1 1 1 1 1 1 1 1</td><td>1 21 17 21 17 21 17 21 10 25 2 21 19 24 2 21 19 19 14 13 3 2000 Deadbal 21 15 17 201 21 21 16 22 16 23 2000 Deadbal 20 16 22 20 16 20 16 24 200</td><td>Largest lead - D
DAV led for 11:5
DAV led for 11:5
DAV led for 11:5
Hampton 4
Player
22 BARNES
02 MARROU
44 HECKST
23 FISHER,
25 MITCHE
00 CARLIV,
01 TRENT-5
03 CARVER
11 HOUSTO
44 COLBER
31 WILSON
33 BRACEY
45 MARSH4
Totals
FG % 1st Ha
FG % 1st Ha
FF % 1</td><td>AV by AV 4. VA
AV 4. VA
skett
s Viii
s Viii</td></t<<> | nds
Tot PF
Tot 2
1
2
1
2
2
1
2
2
1
2
2
1
1
0
2
2
1
1
1
0
0
0
0
1
1
1
1
0
0
0
0
0
1
1
1
1
0
0
0
0
0
1
1
1
1
0
0
0
0
0
0
0
1
1
1
1
1
0
0
0
0
0
0
0
0
0
0
0
0
0 | TP
2
1
1
2
3
8
8
2
2
2
2
2
0
3
2
2
2
2
0
3
2
2
2
2
0
3
2
2
2
2 | A
0
0
2
2
0
0
0
2
2
3
0
0
2
2
3
0
0
2
2
1
1
1
1
1
1
3
0
0
2
2
5
2
0
0
0
0
2
2
0
0
0
0
2
2
0
0
0
0 | - 8 tin
TO B
2
1
1
2
1
1
2
2
1
1
2
2
1
1
2
2
1
1
2
2
1
1
2
2
1
1
2
2
1
1
2
2
1
1
2
2
1
1
2
2
1
1
2
2
1
1
2
2
1
1
2
2
1
1
2
2
1
1
2
2
1
1
2
2
1
1
2
2
1
1
2
2
1
1
2
2
1
1
2
2
1
1
2
2
1
1
2
2
1
1
2
2
1
1
2
2
1
1
2
2
1
1
2
2
1
1
2
2
1
1
2
2
1
1
2
2
1
1
2
2
1
1
2
2
1
1
2
2
1
1
2
2
1
1
2
2
1
1
2
2
1
1
2
2
1
1
2
2
1
1
2
2
1
1
2
2
1
1
2
2
1
1
2
2
1
1
2
2
1
1
2
2
1
1
2
2
1
1
2
2
1
1
2
2
1
1
2
2
1
1
2
2
1
1
2
2
1
1
2
2
1
1
2
2
1
1
1
2
2
1
1
1
2
2
1
1
1
2
2
1
1
1
2
2
1
1
1
2
2
1
1
1
1
1
1
1
1
1
1
1
1
1 | Ik St 0 0 0 1 0 0 1 1 0 1 0 1 0 1 0 1 0 1 0 1 0 1 0 1 0 1 0 1 0 1 0 1 0 1 0 1 0 1 0 1 0 1 0 1 0 1 1 1 0 1 1 1 0 1 1 1 1 1 1 1 1 1 1 1 1 1 1 1 1 1 | 1 21 17 21 17 21 17 21 10 25 2 21 19 24 2 21 19 19 14 13 3 2000 Deadbal 21 15 17 201 21 21 16 22 16 23 2000 Deadbal 20 16 22 20 16 20 16 24 200 | Largest lead - D
DAV led for 11:5
DAV led for 11:5
DAV led for 11:5
Hampton 4
Player
22 BARNES
02 MARROU
44 HECKST
23 FISHER,
25 MITCHE
00 CARLIV,
01 TRENT-5
03 CARVER
11 HOUSTO
44 COLBER
31 WILSON
33 BRACEY
45 MARSH4
Totals
FG % 1st Ha
FG % 1st Ha
FF % 1 | AV by AV 4. VA
AV 4. VA
skett
s Viii
s Viii |
| arg(A) Ik Arg(A) Ik OFF Saa Brain Color Col
 | est lead - VA by 3 1st-07:18,
ed for 02:57. WVU led for 35:
icial Basketball Box
rannah State vs Virg
/19/17 7 p.m. at Ch
vannah State 47 • 3
Player
JENKINS,Javaris
GLENN,Maricus
DASENT,Austin
SELLERS,Zach
MCCLANAHAN,Dexte
ORIZU,Ralueke
GRANT,John
FENNER,Alante
CABEZA,Jahir
DUBOSE,Chris
EVANS,Ty'lik
Team
Totals
'% 1st Half: 7-27 25.9
'% 1st Half: 7-27 25.9
'% 1st Half: 3-4 75.0
'ginia 78 • 10-1
Player
Isaiah Wilkins
Jack Salt
Devon Hall
Kyle Guy
Ty Jerome
Justice Bartley
Trevon Gross Jr.
De'Andre Hunter
Nigel Johnson
Marco Anthony
Mamadi Diakite
Jay Hulf: 6-12 50.0
'% 1st Half: 6-12 51.0
'% 1st Half: 6-12 50.0
'% | WVU by
227. Gam
ginia
aarlott
f c
c
g
g
g
g
g
g
g
g
g
g
g
g
g
g
g
g
g
g | e was tiec
e Gar
tesville,
Total
FG-FGA
1-8
0-0
1-5
1-6
0-1
1-3
7-12
1-6
0-1
1-3
1-4
16-57
1-6
0-1
1-3
1-4
16-57
1-6
0-1
1-3
1-4
16-57
1-8
0-1
1-3
1-4
1-6
0-1
1-3
1-4
1-6
0-1
1-3
1-4
1-4
1-2
4-4
3-6
3-10
6-9
0-0
1-1
1-2
4-4
3-6
3-10
6-9
1-1
1-2
4-4
3-6
3-10
6-9
1-1
1-2
4-4
3-6
3-10
6-9
1-2
4-4
1-2
4-4
3-6
3-10
6-9
1-1
1-2
4-4
3-6
3-10
6-9
1-1
1-2
4-4
3-6
3-10
6-9
1-1
1-2
4-4
3-6
3-10
6-9
1-1
1-2
4-4
3-6
3-10
6-9
1-1
1-2
4-4
3-6
3-10
6-9
1-1
1-2
4-4
3-6
3-10
6-9
1-2
4-4
3-6
3-10
6-9
1-1
1-2
4-4
3-6
3-10
6-9
1-1
1-2
4-4
3-6
3-10
6-9
1-2
1-2
4-4
3-6
3-10
6-9
1-2
1-2
4-4
3-6
3-10
6-9
1-2
1-2
4-4
3-6
3-10
6-9
1-2
1-2
4-4
3-6
3-10
6-9
1-2
1-2
4-4
3-6
3-10
6-9
1-2
1-2
4-4
3-6
3-10
6-9
3-10
1-2
1-2
1-2
1-2
1-2
1-2
1-2
1-2 | i for 01:35 The Tota 3-Ptr FG-FGA 0-7 0-0 0-3 1-2 2-5 0-0 7-12 0-2 0-1 1-3 0-2 0-1 1-3 0-2 11-37 0-2 11-37 0-2 11-37 3-Ptr FG-FGA 0-0 0-0 1-2 2-7 3-3 0-0 0-0 0-2 0-2 1-3 0-0 0-0 0-2 0-2 1-3 -7 14.

 | FT-FTA 0-0 1-2 0-0 1-2 0-0 2-2 0-0 1-1 0-0 2-2 0-0 1-1 0-0 3% Gan 0.0 4-5 3% 0-0 2-4 0-0 2-4 0-0 2-2 0-0 2-2 0-0 2-2 0-0 2-2 0-0 2-2 0-0 2-2 0-0 13-18 1% Gan 3% Gan 3% Gan 3% Gan 3% | Rebou Off Def 1 2 3 0 1 3 0 2 2 2 0 2 0 2 0 2 0 2 0 2 0 2 0 2 0 2 0 2 0 2 0 3 1 0 0 3 1 0 0 3 1 0 0 3 1 0 0 3 1 3 1 3 1 3 1 3 1 3 1 3 1 3 1 3 1 3 1 3 <t<< td=""><td>nds
Tot PF
3 3
4 2
1 3
2 3
2 1
7 3
2 2
1 1
0 0
3 3
2 2
1 1
1 0
3 3
5
3 1
1 1
1 1
1 0
0 0
3 3
5
7 28.1%
7 28.7%
80.0%
1 1
1 1
4 0
0 0
3 1
1 1
4 0
0 0
3 1
1 1
4 0
0 0
3 1
1 1
1 1
4 0
0 0
3 1
1 1
1 1
4 0
0 0
3 3
1 1
1 1
4 0
0 0
3 3
1 1
1 1
4 0
0 0
3 3
1 1
4 0
0 0
3 3
1 1
1 1
4 0
0 0
3 3
1 1
4 0
0 0
3 3
1 1
4 0
0 0
3 3
1 1
1 1
4 0
0 0
3 3
1 1
4 0
0 0
3 3
1 1
1 1
4 0
0 0
3 3
1 1
1 1
4 0
0 0
3 3
1 1
4 0
0
0 3
3 1
1 2
2 2
6 5
1 1
0
4 0
4 0
9 5
1 0
1 0
1 0
1 0
1 0
1 0
1 0
1 0</td><td>TP
2
1
1
2
3
8
8
2
2
2
2
2
0
3
2
2
2
2
0
3
2
2
2
2
0
3
2
2
2
2</td><td>A
0
0
2
2
0
0
0
2
2
3
0
0
2
2
3
0
0
2
2
1
1
1
1
1
1
3
0
0
2
2
5
2
0
0
0
0
2
2
0
0
0
0
2
2
0
0
0
0</td><td>- 8 tin
TO B
2
1
1
2
1
1
2
2
1
1
2
2
1
1
2
2
1
1
2
2
1
1
2
2
1
1
2
2
1
1
2
2
1
1
2
2
1
1
2
2
1
1
2
2
1
1
2
2
1
1
2
2
1
1
2
2
1
1
2
2
1
1
2
2
1
1
2
2
1
1
2
2
1
1
2
2
1
1
2
2
1
1
2
2
1
1
2
2
1
1
2
2
1
1
2
2
1
1
2
2
1
1
2
2
1
1
2
2
1
1
2
2
1
1
2
2
1
1
2
2
1
1
2
2
1
1
2
2
1
1
2
2
1
1
2
2
1
1
2
2
1
1
2
2
1
1
2
2
1
1
2
2
1
1
2
2
1
1
2
2
1
1
2
2
1
1
2
2
1
1
2
2
1
1
2
2
1
1
2
2
1
1
2
2
1
1
2
2
1
1
2
2
1
1
2
2
1
1
2
2
1
1
2
2
1
1
1
2
2
1
1
1
2
2
1
1
1
2
2
1
1
1
2
2
1
1
1
2
2
1
1
1
1
1
1
1
1
1
1
1
1
1</td><td>Ik St 0 0 0 1 0 0 1 1 0 1 0 1 0 1 0 1 0 1 0 1 0 1 0 1 0 1 0 1 0 1 0 1 0 1 0 1 0 1 0 1 0 1 0 1 0 1 1 1 0 1 1 1 0 1 1 1 1 1 1 1 1 1 1 1 1 1 1 1 1 1</td><td>1 21 17 21 17 21 17 21 10 25 2 21 19 24 2 21 19 19 14 13 3 2000 Deadbal 21 15 17 201 21 21 16 22 16 23 2000 Deadbal 20 16 22 20 16 20 16 24 200</td><td>Largest lead - D
DAV led for 11:5
DAV led for 11:5
Hampton 4
Player
22 BARNES
02 MARROU
44 HCKST
23 FISHER,
25 MITCHE
00 CARLIVI
01 TRENT-5
03 CARVER
11 HOUSTO
24 COLBER
31 WILSON
33 BRACEY
45 MARSH4
Team
Totals
FG % 1st Ha
FG % 1st Ha</td><td>AV by AV by</td></t<<>
 | nds
Tot PF
3 3
4 2
1 3
2 3
2 1
7 3
2 2
1 1
0 0
3 3
2 2
1 1
1 0
3 3
5
3 1
1 1
1 1
1 0
0 0
3 3
5
7 28.1%
7 28.7%
80.0%
1 1
1 1
4 0
0 0
3 1
1 1
4 0
0 0
3 1
1 1
4 0
0 0
3 1
1 1
1 1
4 0
0 0
3 1
1 1
1 1
4 0
0 0
3 3
1 1
1 1
4 0
0 0
3 3
1 1
1 1
4 0
0 0
3 3
1 1
4 0
0 0
3 3
1 1
1 1
4 0
0 0
3 3
1 1
4 0
0 0
3 3
1 1
4 0
0 0
3 3
1 1
1 1
4 0
0 0
3 3
1 1
4 0
0 0
3 3
1 1
1 1
4 0
0 0
3 3
1 1
1 1
4 0
0 0
3 3
1 1
4 0
0
0 3
3 1
1 2
2 2
6 5
1 1
0
4 0
4 0
9 5
1 0
1 0
1 0
1 0
1 0
1 0
1 0
1 0 | TP
2
1
1
2
3
8
8
2
2
2
2
2
0
3
2
2
2
2
0
3
2
2
2
2
0
3
2
2
2
2 | A
0
0
2
2
0
0
0
2
2
3
0
0
2
2
3
0
0
2
2
1
1
1
1
1
1
3
0
0
2
2
5
2
0
0
0
0
2
2
0
0
0
0
2
2
0
0
0
0 | - 8 tin
TO B
2
1
1
2
1
1
2
2
1
1
2
2
1
1
2
2
1
1
2
2
1
1
2
2
1
1
2
2
1
1
2
2
1
1
2
2
1
1
2
2
1
1
2
2
1
1
2
2
1
1
2
2
1
1
2
2
1
1
2
2
1
1
2
2
1
1
2
2
1
1
2
2
1
1
2
2
1
1
2
2
1
1
2
2
1
1
2
2
1
1
2
2
1
1
2
2
1
1
2
2
1
1
2
2
1
1
2
2
1
1
2
2
1
1
2
2
1
1
2
2
1
1
2
2
1
1
2
2
1
1
2
2
1
1
2
2
1
1
2
2
1
1
2
2
1
1
2
2
1
1
2
2
1
1
2
2
1
1
2
2
1
1
2
2
1
1
2
2
1
1
2
2
1
1
2
2
1
1
2
2
1
1
2
2
1
1
2
2
1
1
2
2
1
1
2
2
1
1
2
2
1
1
2
2
1
1
1
2
2
1
1
1
2
2
1
1
1
2
2
1
1
1
2
2
1
1
1
2
2
1
1
1
1
1
1
1
1
1
1
1
1
1 | Ik St 0 0 0 1 0 0 1 1 0 1 0 1 0 1 0 1 0 1 0 1 0 1 0 1 0 1 0 1 0 1 0 1 0 1 0 1 0 1 0 1 0 1 0 1 0 1 1 1 0 1 1 1 0 1 1 1 1 1 1 1 1 1 1 1 1 1 1 1 1 1 | 1 21 17 21 17 21 17 21 10 25 2 21 19 24 2 21 19 19 14 13 3 2000 Deadbal 21 15 17 201 21 21 16 22 16 23 2000 Deadbal 20 16 22 20 16 20 16 24 200 | Largest lead - D
DAV led for 11:5
DAV led for 11:5
Hampton 4
Player
22 BARNES
02 MARROU
44 HCKST
23 FISHER,
25 MITCHE
00 CARLIVI
01 TRENT-5
03 CARVER
11 HOUSTO
24 COLBER
31 WILSON
33 BRACEY
45 MARSH4
Team
Totals
FG % 1st Ha
FG % 1st Ha
 | AV by |
| arg(A) Ik Arg(A) Ik OFF Saa Brain Color Col | est lead - VA by 3 1st-07:18,
ed for 02:57. WVU led for 35:
icial Basketball Box
yannah State vs Virg
/19/17 7 p.m. at Ch
vannah State 47 • 3
Player
JENKINS, Javaris
GLENN, Maricus
DASENT, Austin
SELLERS, Zach
MCCLANAHAN, Dexte
ORIZU, Ralueke
GRANT, John
FENNER, Alante
CABEZA, Jahir
DUBOSE, Chris
EVANS, Ty'lik
Team
Totals
9% Ist Half: 7-27 25.9
9% Ist Half: 7-27 25.9
100 Ist Half: 7-27 25.9
9% Ist Half: 7-27 25.9
100 Ist Half: 100 Ist 100 Ist Half: 100 Ist | WVU by
227. Gam
ginia
aarlott
f c
c
g
g
g
g
g
g
g
g
g
g
g
g
g
g
g
g
g
g | e was tiec
e Gar
tesville,
Total
FG-FGA
1-8
0-0
1-5
1-6
0-1
1-3
7-12
1-6
0-1
1-3
1-4
16-57
1-6
0-1
1-3
1-4
16-57
1-6
0-1
1-3
1-4
16-57
1-8
0-1
1-3
1-4
1-6
0-1
1-3
1-4
1-6
0-1
1-3
1-4
1-4
1-2
4-4
3-6
3-10
6-9
0-0
1-1
1-2
4-4
3-6
3-10
6-9
1-1
1-2
4-4
3-6
3-10
6-9
1-1
1-2
4-4
3-6
3-10
6-9
1-2
4-4
1-2
4-4
3-6
3-10
6-9
1-1
1-2
4-4
3-6
3-10
6-9
1-1
1-2
4-4
3-6
3-10
6-9
1-1
1-2
4-4
3-6
3-10
6-9
1-1
1-2
4-4
3-6
3-10
6-9
1-1
1-2
4-4
3-6
3-10
6-9
1-1
1-2
4-4
3-6
3-10
6-9
1-2
4-4
3-6
3-10
6-9
1-1
1-2
4-4
3-6
3-10
6-9
1-1
1-2
4-4
3-6
3-10
6-9
1-2
1-2
4-4
3-6
3-10
6-9
1-2
1-2
4-4
3-6
3-10
6-9
1-2
1-2
4-4
3-6
3-10
6-9
1-2
1-2
4-4
3-6
3-10
6-9
1-2
1-2
4-4
3-6
3-10
6-9
1-2
1-2
4-4
3-6
3-10
6-9
3-10
1-2
1-2
1-2
1-2
1-2
1-2
1-2
1-2 | i for 01:35 The Tota 3-Ptr FG-FGA 0-7 0-0 0-3 1-2 2-5 0-0 7-12 0-2 0-1 1-3 0-2 0-1 1-3 0-2 11-37 0-2 11-37 0-2 11-37 3-Ptr FG-FGA 0-0 0-0 1-2 2-7 3-3 0-0 0-0 0-2 0-2 1-3 0-0 0-0 0-2 0-2 1-3 -7 14. | FT-FTA 0-0 1-2 0-0 1-2 0-0 2-2 0-0 1-1 0-0 2-2 0-0 1-1 0-0 3% Gan 0.0 4-5 3% 0-0 2-4 0-0 2-4 0-0 2-2 0-0 2-2 0-0 2-2 0-0 2-2 0-0 2-2 0-0 2-2 0-0 13-18 1% Gan 3% Gan 3% Gan 3% Gan 3% | Rebou Off Def 1 2 3 0 1 3 0 2 2 2 0 2 0 2 0 2 0 2 0 2 0 2 0 2 0 2 0 2 0 2 0 3 1 0 0 3 1 0 0 3 1 0 0 3 1 0 0 3 1 3 1 3 1 3 1 3 1 3 1 3 1 3 1 3 1 3 1 3 <t<< td=""><td>nds
Tot PF
3 3
4 2
1 3
2 3
2 1
7 3
2 2
1 1
0 0
3 3
2 2
1 1
1 0
3 3
5
3 1
1 1
1 1
1 0
0 0
3 3
5
7 28.1%
7 28.7%
80.0%
1 1
1 1
4 0
0 0
3 1
1 1
4 0
0 0
3 1
1 1
4 0
0 0
3 1
1 1
1 1
4 0
0 0
3 1
1 1
1 1
4 0
0 0
3 3
1 1
1 1
4 0
0 0
3 3
1 1
1 1
4 0
0 0
3 3
1 1
4 0
0 0
3 3
1 1
1 1
4 0
0 0
3 3
1 1
4 0
0 0
3 3
1 1
4 0
0 0
3 3
1 1
1 1
4 0
0 0
3 3
1 1
4 0
0 0
3 3
1 1
1 1
4 0
0 0
3 3
1 1
1 1
4 0
0 0
3 3
1 1
4 0
0
0 3
3 1
1 2
2 2
6 5
1 1
0
4 0
4 0
9 5
1 0
1 0
1 0
1 0
1 0
1 0
1 0
1 0</td><td>TP
2
1
1
2
3
8
8
2
2
2
2
2
0
3
2
2
2
2
0
3
2
2
2
2
0
3
2
2
2
2</td><td>A
0
0
2
2
0
0
0
2
2
3
0
0
2
2
3
0
0
2
2
1
1
1
1
1
1
3
0
0
2
2
5
2
0
0
0
0
2
2
0
0
0
0
2
2
0
0
0
0</td><td>- 8 tin
TO B
2
1
1
2
1
1
2
2
1
1
2
2
1
1
2
2
1
1
2
2
1
1
2
2
1
1
2
2
1
1
2
2
1
1
2
2
1
1
2
2
1
1
2
2
1
1
2
2
1
1
2
2
1
1
2
2
1
1
2
2
1
1
2
2
1
1
2
2
1
1
2
2
1
1
2
2
1
1
2
2
1
1
2
2
1
1
2
2
1
1
2
2
1
1
2
2
1
1
2
2
1
1
2
2
1
1
2
2
1
1
2
2
1
1
2
2
1
1
2
2
1
1
2
2
1
1
2
2
1
1
2
2
1
1
2
2
1
1
2
2
1
1
2
2
1
1
2
2
1
1
2
2
1
1
2
2
1
1
2
2
1
1
2
2
1
1
2
2
1
1
2
2
1
1
2
2
1
1
2
2
1
1
2
2
1
1
2
2
1
1
2
2
1
1
2
2
1
1
2
2
1
1
2
2
1
1
1
2
2
1
1
1
2
2
1
1
1
2
2
1
1
1
2
2
1
1
1
2
2
1
1
1
1
1
1
1
1
1
1
1
1
1</td><td>Ik St 0 0 0 1 0 0 1 1 0 1 0 1 0 1 0 1 0 1 0 1 0 1 0 1 0 1 0 1 0 1 0 1 0 1 0 1 0 1 0 1 0 1 0 1 0 1 1 1 0 1 1 1 0 1 1 1 0 1 1 1 1 1 1 1 1 1 1 1 1 1</td><td>1 21 17 21 17 21 17 21 10 25 2 21 19 24 2 21 19 19 14 13 3 2000 Deadbal 21 15 17 201 21 21 16 22 16 23 2000 Deadbal 20 16 22 20 16 20 16 24 200</td><td>Largest lead - D
DAV led for 11:5
DAV le</td><td>AV by AV by</td></t<<> | nds
Tot PF
3 3
4 2
1 3
2 3
2 1
7 3
2 2
1 1
0 0
3 3
2 2
1 1
1 0
3 3
5
3 1
1 1
1 1
1 0
0 0
3 3
5
7 28.1%
7 28.7%
80.0%
1 1
1 1
4 0
0 0
3 1
1 1
4 0
0 0
3 1
1 1
4 0
0 0
3 1
1 1
1 1
4 0
0 0
3 1
1 1
1 1
4 0
0 0
3 3
1 1
1 1
4 0
0 0
3 3
1 1
1 1
4 0
0 0
3 3
1 1
4 0
0 0
3 3
1 1
1 1
4 0
0 0
3 3
1 1
4 0
0 0
3 3
1 1
4 0
0 0
3 3
1 1
1 1
4 0
0 0
3 3
1 1
4 0
0 0
3 3
1 1
1 1
4 0
0 0
3 3
1 1
1 1
4 0
0 0
3 3
1 1
4 0
0
0 3
3 1
1 2
2 2
6 5
1 1
0
4 0
4 0
9 5
1 0
1 0
1 0
1 0
1 0
1 0
1 0
1 0 | TP
2
1
1
2
3
8
8
2
2
2
2
2
0
3
2
2
2
2
0
3
2
2
2
2
0
3
2
2
2
2 | A
0
0
2
2
0
0
0
2
2
3
0
0
2
2
3
0
0
2
2
1
1
1
1
1
1
3
0
0
2
2
5
2
0
0
0
0
2
2
0
0
0
0
2
2
0
0
0
0 | - 8 tin
TO B
2
1
1
2
1
1
2
2
1
1
2
2
1
1
2
2
1
1
2
2
1
1
2
2
1
1
2
2
1
1
2
2
1
1
2
2
1
1
2
2
1
1
2
2
1
1
2
2
1
1
2
2
1
1
2
2
1
1
2
2
1
1
2
2
1
1
2
2
1
1
2
2
1
1
2
2
1
1
2
2
1
1
2
2
1
1
2
2
1
1
2
2
1
1
2
2
1
1
2
2
1
1
2
2
1
1
2
2
1
1
2
2
1
1
2
2
1
1
2
2
1
1
2
2
1
1
2
2
1
1
2
2
1
1
2
2
1
1
2
2
1
1
2
2
1
1
2
2
1
1
2
2
1
1
2
2
1
1
2
2
1
1
2
2
1
1
2
2
1
1
2
2
1
1
2
2
1
1
2
2
1
1
2
2
1
1
2
2
1
1
2
2
1
1
2
2
1
1
2
2
1
1
2
2
1
1
1
2
2
1
1
1
2
2
1
1
1
2
2
1
1
1
2
2
1
1
1
2
2
1
1
1
1
1
1
1
1
1
1
1
1
1 | Ik St 0 0 0 1 0 0 1 1 0 1 0 1 0 1 0 1 0 1 0 1 0 1 0 1 0 1 0 1 0 1 0 1 0 1 0 1 0 1 0 1 0 1 0 1 0 1 1 1 0 1 1 1 0 1 1 1 0 1 1 1 1 1 1 1 1 1 1 1 1 1 | 1 21 17 21 17 21 17 21 10 25 2 21 19 24 2 21 19 19 14 13 3 2000 Deadbal 21 15 17 201 21 21 16 22 16 23 2000 Deadbal 20 16 22 20 16 20 16 24 200 | Largest lead - D
DAV led for 11:5
DAV le | AV by |
| arg (A) Ic arg (A) Ic Arg (A) Ic arg (A) Ic <t< td=""><td>est lead - VA by 3 1st-07:18,
ed for 02:57. WVU led for 35:
icial Basketball Box
yannah State vs Virg
/19/17 7 p.m. at Ch
vannah State 47 • 3
Player
JENKINS,Javaris
GLENN,Maricus
DASENT,Austin
SELLERS,Zach
MCCLANAHAN,Dexte
ORIZU,Ralueke
GRANT,John
FENNER,Alante
CABEZA,Jahir
DUBOSE,Chris
EVANS,Ty'lik
Team
Totals
9% 1st Half: 7-27 25.9
9% 1st Half: 3-4 75.0
ginia 78 • 10-1
Player
Isaiah Wilkins
Jack Salt
Devon Hall
Kyle Guy
Ty Jerome
Justice Bartley
Trevon Gross Jr.
De'Andre Hunter
Nigel Johnson
Marco Anthony
Marco Anthony
Marco Anthony
Marco Anthony
Marco Anthony Est Half: 4-6 152 50.0
% 1st Half: 16-31 51.6
9% 1st Half: 16-31 51.6
9% 1st Half: 4-6 152 50.0
% 1st Half: 4-6 153 50.0</td><td>WWU by
227. Gam
ginia
aniott
3-11
f c
g
g
g
g
g
g
g
g
g
g
g
g
g
g
g
g
g
g
g</td><td>e Gar
tesville,
Total
FG-FGA
1-8
00
1-5
1-6
0-1
1-3
1-4
16-57
1-6
0-1
1-3
1-4
16-57
1-6
0-1
1-3
1-4
16-57
1-6
0-1
1-3
1-4
1-5
1-6
0-1
1-3
1-4
1-5
1-6
0-1
1-3
1-4
1-5
1-6
0-1
1-3
1-4
1-5
1-6
0-1
1-3
1-4
1-2
4-4
3-6
3-10
6-9
0-0
1-5
1-4
1-2
4-4
3-6
3-10
6-9
0-0
1-5
1-5
1-6
0-1
1-3
1-4
1-2
4-4
3-6
3-10
6-9
0-0
1-5
1-5
1-6
0-1
1-3
1-4
1-2
4-4
3-6
3-10
6-9
0-0
1-5
1-5
1-6
0-1
1-3
1-4
1-2
4-4
3-6
3-10
6-9
0-0
1-5
1-5
1-5
1-5
1-6
0-1
1-2
4-4
3-6
3-10
6-9
0-0
1-5
1-5
1-5
1-5
1-5
1-5
1-6
0-1
1-3
1-4
1-2
4-4
3-6
3-10
6-9
0-0
1-5
1-5
1-5
1-5
1-5
1-5
1-5
1-5</td><td>i for 01:35 The Tota 3-Ptr FG-FGA 0-7 0-7 0-3 1-2 2-5 0-0 7-12 7-1 1-3 0-2 11-37 0-2 11-37 0-2 11-37 0-2 11-37 0-2 11-37 0-2 11-37 0-2 11-37 0-2 11-37 0-0 0-0 0-2 0-2 1-3 0-0 0-0 0-2 0-2 1-3 0-0 0-0 0-2 0-2 1-3 0-0 0-0 0-2 0-2 1-3 0-0 0-0 0-2 0-2 1-3 0-0 0-0 0-2 0-2 0-2 1-3 0-0 0-0 0-0 0-2 0-2 0-2 1-3 0-0 0-0 0-0 0-2 0-2 0-2 0-2 0-2 0-2 0-2</td><td>FT-FTA 0-0 1-2 0-0 1-2 0-0 2-2 0-0 1-1 0-0 2-2 0-0 1-1 0-0 3% Gan 0.0 4-5 3% 0-0 2-4 0-0 2-4 0-0 2-2 0-0 2-2 0-0 2-2 0-0 2-2 0-0 2-2 0-0 2-2 0-0 13-18 1% Gan 3% Gan 3% Gan 3% Gan 3%</td><td>Rebou Off Def 1 2 0 2 0 2 0 2 0 2 0 2 0 2 0 2 0 1 0 2 0 1 0 0 10 2 10 2 10 2 5 4 1 0 0 3 10 0 0 0 0 0 0 0 0 0 0 3 10 32 10 32 10 32 11 3 10 32 10 32 10 32 10 32 10 32 10 32 </td></t<> <td>nds
Tot PF
3 4 2
1 0
2 3
4 2
1 0
2 3
2 1
7 3
2 2 1
1 0
2 3
3 2 1
1 0
0 0
3 3
5
3 1 18
7 28.1%
7 29.7%
80.0%
nds
Tot PF
7 3
3 1
1 1
1 0
0 0
3 3
5
3 1
1 1
1 0
0 0
0 0
3 3
5
3 1
1 1
1 1
1 1
1 0
0 0
0 0
3 3
1 1
1 1
1 1
1 1
1 0
0 0
0 0
3 3
2 2
3 1
1 1
1 1
1 1
1 1
1 1
1 1
1 1</td> <td>TP
2
2
1
2
2
2
2
2
2
2
2
3
3
2
2
2
2
2
3
2
2
2
2
3
2
2
2
2
3
2
2
2
2
3
2
2
2
2
3
2
2
2
2
3
2
2
2
2
3
2
2
2
2
3
2
2
2
2
2
3
3
2
2
2
2
2
2
3
3
2
2
2
2
2
3
3
2
2
2
2
2
2
3
3
2
2
2
2
2
2
3
3
2
2
2
2
2
2
2
3
3
2
2
2
2
2
2
2
3
3
2
2
2
2
2
2
2
2
3
3
2
2
2
2
2
2
2
2
3
3
2
2
2
2
2
2
2
2
2
2
2
2
3
3
2
2
2
2
2
2
2
2
2
2
2
2
2
2
2
2
2
2
2
2</td> <td>A
0
0
2
2
0
0
0
2
3
0
0
2
3
0
0
2
3
0
0
2
2
3
0
0
2
2
3
0
0
2
2
3
0
0
2
2
3
0
0
2
2
3
0
0
0
0</td> <td>- 8 tin
TO B
2
1
1
2
1
1
2
1
1
2
1
1
2
1
1
2
2
1
1
2
2
1
1
2
2
1
1
2
2
1
1
2
2
1
1
2
2
1
1
2
2
1
1
2
2
1
1
2
2
1
1
2
2
1
1
2
2
1
1
2
2
1
1
2
2
1
1
2
2
1
1
2
2
1
1
2
2
1
1
2
2
1
1
2
2
1
1
2
2
1
1
2
2
1
1
2
2
1
1
2
2
1
1
2
2
1
1
2
2
1
1
2
2
1
1
2
2
1
1
2
2
1
1
2
2
1
1
2
2
1
1
2
2
1
1
2
2
1
1
2
2
1
1
2
2
1
1
2
2
1
1
2
2
1
1
2
2
1
1
1
2
2
1
1
1
2
2
1
1
1
2
2
1
1
1
2
2
1
1
1
2
2
1
1
1
2
2
1
1
1
2
2
1
1
1
2
2
1
1
1
1
2
2
2
1
1
1
1
2
2
2
1
1
1
1
2
2
2
1
1
1
1
2
2
2
1
1
1
1
2
2
2
1
1
1
1
2
2
2
2
1
1
1
2
2
2
2
1
1
1
2
2
2
2
2
2
2
2
2
2
2
2
2</td> <td>Ik St 0 0 0 1 0 1 1 1 0 1 3 8 0 1 3 1 0 0 0 1 1 1 0 0 1 1 1 1 0 0 0 0 1 1 2 0 7 7</td> <td>1 21 17 21 17 21 17 21 2 21 2 21 2 24 19 19 14 6 13 3 200 Deadbala 0 Deadbala 1 19 1 19 2 20 4 2 16 4 2 200 4 2 2 2 16 4 2 2 16 4 2 2 2 2 3 3</td> <td>Largest lead - D
DAV led for 11:5
DAV led for 11:5
Hampton 4
Player
22 BARNES
02 MARROV
44 HECKST
23 FISHER,
25 MITCHE
00 CARLIYL
01 TRENT-5
03 CARVER
11 HOUSTC
44 COLBER
31 WILSON
33 BRACEY
45 MARSHA
Team
Totals
FG % 1st Ha
FG % 1st Ha</td> <td>AV by AV by</td> | est lead - VA by 3 1st-07:18,
ed for 02:57. WVU led for 35:
icial Basketball Box
yannah State vs Virg
/19/17 7 p.m. at Ch
vannah State 47 • 3
Player
JENKINS,Javaris
GLENN,Maricus
DASENT,Austin
SELLERS,Zach
MCCLANAHAN,Dexte
ORIZU,Ralueke
GRANT,John
FENNER,Alante
CABEZA,Jahir
DUBOSE,Chris
EVANS,Ty'lik
Team
Totals
9% 1st Half: 7-27 25.9
9% 1st Half: 3-4 75.0
ginia 78 • 10-1
Player
Isaiah Wilkins
Jack Salt
Devon Hall
Kyle Guy
Ty Jerome
Justice Bartley
Trevon Gross Jr.
De'Andre Hunter
Nigel Johnson
Marco Anthony
Marco Anthony
Marco Anthony
Marco Anthony
Marco Anthony Est Half: 4-6 152 50.0
% 1st Half: 16-31 51.6
9% 1st Half: 16-31 51.6
9% 1st Half: 4-6 152 50.0
% 1st Half: 4-6 153 50.0
 | WWU by
227. Gam
ginia
aniott
3-11
f c
g
g
g
g
g
g
g
g
g
g
g
g
g
g
g
g
g
g
g | e Gar
tesville,
Total
FG-FGA
1-8
00
1-5
1-6
0-1
1-3
1-4
16-57
1-6
0-1
1-3
1-4
16-57
1-6
0-1
1-3
1-4
16-57
1-6
0-1
1-3
1-4
1-5
1-6
0-1
1-3
1-4
1-5
1-6
0-1
1-3
1-4
1-5
1-6
0-1
1-3
1-4
1-5
1-6
0-1
1-3
1-4
1-2
4-4
3-6
3-10
6-9
0-0
1-5
1-4
1-2
4-4
3-6
3-10
6-9
0-0
1-5
1-5
1-6
0-1
1-3
1-4
1-2
4-4
3-6
3-10
6-9
0-0
1-5
1-5
1-6
0-1
1-3
1-4
1-2
4-4
3-6
3-10
6-9
0-0
1-5
1-5
1-6
0-1
1-3
1-4
1-2
4-4
3-6
3-10
6-9
0-0
1-5
1-5
1-5
1-5
1-6
0-1
1-2
4-4
3-6
3-10
6-9
0-0
1-5
1-5
1-5
1-5
1-5
1-5
1-6
0-1
1-3
1-4
1-2
4-4
3-6
3-10
6-9
0-0
1-5
1-5
1-5
1-5
1-5
1-5
1-5
1-5 | i for 01:35 The Tota 3-Ptr FG-FGA 0-7 0-7 0-3 1-2 2-5 0-0 7-12 7-1 1-3 0-2 11-37 0-2 11-37 0-2 11-37 0-2 11-37 0-2 11-37 0-2 11-37 0-2 11-37 0-2 11-37 0-0 0-0 0-2 0-2 1-3 0-0 0-0 0-2 0-2 1-3 0-0 0-0 0-2 0-2 1-3 0-0 0-0 0-2 0-2 1-3 0-0 0-0 0-2 0-2 1-3 0-0 0-0 0-2 0-2 0-2 1-3 0-0 0-0 0-0 0-2 0-2 0-2 1-3 0-0 0-0 0-0 0-2 0-2 0-2 0-2 0-2 0-2 0-2
 | FT-FTA 0-0 1-2 0-0 1-2 0-0 2-2 0-0 1-1 0-0 2-2 0-0 1-1 0-0 3% Gan 0.0 4-5 3% 0-0 2-4 0-0 2-4 0-0 2-2 0-0 2-2 0-0 2-2 0-0 2-2 0-0 2-2 0-0 2-2 0-0 13-18 1% Gan 3% Gan 3% Gan 3%
Gan 3% | Rebou Off Def 1 2 0 2 0 2 0 2 0 2 0 2 0 2 0 2 0 1 0 2 0 1 0 0 10 2 10 2 10 2 5 4 1 0 0 3 10 0 0 0 0 0 0 0 0 0 0 3 10 32 10 32 10 32 11 3 10 32 10 32 10 32 10 32 10 32 10 32
 | nds
Tot PF
3 4 2
1 0
2 3
4 2
1 0
2 3
2 1
7 3
2 2 1
1 0
2 3
3 2 1
1 0
0 0
3 3
5
3 1 18
7 28.1%
7 29.7%
80.0%
nds
Tot PF
7 3
3 1
1 1
1 0
0 0
3 3
5
3 1
1 1
1 0
0 0
0 0
3 3
5
3 1
1 1
1 1
1 1
1 0
0 0
0 0
3 3
1 1
1 1
1 1
1 1
1 0
0 0
0 0
3 3
2 2
3 1
1 1
1 1
1 1
1 1
1 1
1 1
1 1 | TP
2
2
1
2
2
2
2
2
2
2
2
3
3
2
2
2
2
2
3
2
2
2
2
3
2
2
2
2
3
2
2
2
2
3
2
2
2
2
3
2
2
2
2
3
2
2
2
2
3
2
2
2
2
3
2
2
2
2
2
3
3
2
2
2
2
2
2
3
3
2
2
2
2
2
3
3
2
2
2
2
2
2
3
3
2
2
2
2
2
2
3
3
2
2
2
2
2
2
2
3
3
2
2
2
2
2
2
2
3
3
2
2
2
2
2
2
2
2
3
3
2
2
2
2
2
2
2
2
3
3
2
2
2
2
2
2
2
2
2
2
2
2
3
3
2
2
2
2
2
2
2
2
2
2
2
2
2
2
2
2
2
2
2
2 | A
0
0
2
2
0
0
0
2
3
0
0
2
3
0
0
2
3
0
0
2
2
3
0
0
2
2
3
0
0
2
2
3
0
0
2
2
3
0
0
2
2
3
0
0
0
0 | - 8 tin
TO B
2
1
1
2
1
1
2
1
1
2
1
1
2
1
1
2
2
1
1
2
2
1
1
2
2
1
1
2
2
1
1
2
2
1
1
2
2
1
1
2
2
1
1
2
2
1
1
2
2
1
1
2
2
1
1
2
2
1
1
2
2
1
1
2
2
1
1
2
2
1
1
2
2
1
1
2
2
1
1
2
2
1
1
2
2
1
1
2
2
1
1
2
2
1
1
2
2
1
1
2
2
1
1
2
2
1
1
2
2
1
1
2
2
1
1
2
2
1
1
2
2
1
1
2
2
1
1
2
2
1
1
2
2
1
1
2
2
1
1
2
2
1
1
2
2
1
1
2
2
1
1
2
2
1
1
2
2
1
1
1
2
2
1
1
1
2
2
1
1
1
2
2
1
1
1
2
2
1
1
1
2
2
1
1
1
2
2
1
1
1
2
2
1
1
1
2
2
1
1
1
1
2
2
2
1
1
1
1
2
2
2
1
1
1
1
2
2
2
1
1
1
1
2
2
2
1
1
1
1
2
2
2
1
1
1
1
2
2
2
2
1
1
1
2
2
2
2
1
1
1
2
2
2
2
2
2
2
2
2
2
2
2
2 | Ik St 0 0 0 1 0 1 1 1 0 1 3 8 0 1 3 1 0 0 0 1 1 1 0 0 1 1 1 1 0 0 0 0 1 1 2 0 7 7 | 1 21 17 21 17 21 17 21 2 21 2 21 2 24 19 19 14 6 13 3 200 Deadbala 0 Deadbala 1 19 1 19 2 20 4 2 16 4 2 200 4 2 2 2 16 4 2 2 16 4 2 2 2 2 3 3 | Largest lead - D
DAV led for 11:5
DAV led for 11:5
Hampton 4
Player
22 BARNES
02 MARROV
44 HECKST
23 FISHER,
25
MITCHE
00 CARLIYL
01 TRENT-5
03 CARVER
11 HOUSTC
44 COLBER
31 WILSON
33 BRACEY
45 MARSHA
Team
Totals
FG % 1st Ha
FG % 1st Ha | AV by |
| Larg Larg VA la Larg VA la Larg VA la VA l
 | est lead - VA by 3 1st-07:18,
ed for 02:57. WVU led for 35:
icial Basketball Box
rannah State vs Virg
/19/17 7 p.m. at Ch
vannah State 47 • 3
Player
JENKINS,Javaris
GLENN,Maricus
DASENT,Austin
SELLERS,Zach
MCCLANAHAN,Dexte
ORIZU,Ralueke
GRANT,John
FENNER,Alante
CABEZA,Jahir
DUBOSE,Chris
EVANS,Ty'lik
Team
Totals
'% 1st Half: 7-27 25.9
'% 1st Half: 7-27 25.9
'% 1st Half: 3-4 75.0
'ginia 78 • 10-1
Player
Isaiah Wilkins
Jack Salt
Devon Hall
Kyle Guy
Ty Jerome
Justice Bartley
Trevon Gross Jr.
De'Andre Hunter
Nigel Johnson
Marco Anthony
Mamadi Diakite
Jay Hulf: 6-12 50.0
'% 1st Half: 6-12 50.0
'% | WVU by
227. Gam
ariott
3-11
f
c
c
g
g
g
er
g
g
er
g
g
er
g
g
g
er
g
g
g
g | Total FG-FGA 1-8 0-0 1-5 1-6 0-1 1-3 7-12 1-6 0-1 1-3 1-4 16-57 1 1-4 16-57 1 1-4 16-57 1 1-4 16-57 1 1-1 1-3 1-4 16-57 1 1-4 16-57 1 1-17 1-3 1-4 -70 1-11 1-5 1-4 2-9 3-4 0-0 1-1 1-5 1-6 2-9-58 5 2-16 2-26 | if for 01:35 me Tota: y Va. (J 3-Ptr FG-FGA 0-7 0-0 1-2 2-5 0-0 7-12 0-2 0-1 1-37 30 -1 00-0 2-7 3-30 30-2 11-37 -30 30-2 11-37 30 -1 00 2-7 3-30 0-0 0-0 0-1 1-2 2-7 3-3 0-0 0-2 1-3 0-0 0-2 1-3 0-0 0-0 0-10 0-2 1-3 12 12 12 12
 | FT-FTA 0-0 1-2 0-0 1-2 0-0 2-2 0-0 1-1 0-0 2-2 0-0 1-1 0-0 3% Gan 0.0 4-5 3% 0-0 2-4 0-0
 2-4 0-0 2-2 0-0 2-2 0-0 2-2 0-0 2-2 0-0 2-2 0-0 2-2 0-0 13-18 1% Gan 3% Gan 3% Gan 3% Gan 3% | Rebou Off Def 1 2 0 1 2 0 2 0 2 0 2 0 2 0 10 1 0 1 0 1 0 0 10 1 10 2 5 4 1 0 0 3 1 0 0 0 0 3 1 0 0 3 1 0 0 3 1 3 0 3 1 3 0 1 1 3 1 3 1 3 1 3 1 3 1 3 1 3
 | nds
Tot PF
3 3
4 2
1 0
2 3
4 2
2 1
1 0
2 2
3 2 2
1 1 0
0 0
3 3
5 7
7 28.1%
7 29.7%
80.0%
7 29.7%
80.0%
7 29.7%
80.0%
7 3 11
4 0
0 0 0
3 3 1
1 1
4 0
0 0 0
3 3 2
3 1
1 1
4 0
0 0 0
3 3 2
3 1
1 1
4 0
0 0 0
3 3 2
3 1
1 1
4 0
0 0
0 0
3 3 2
3 1
1 1
1 1
1 1
1 1
1 1
1 1
1 1 | TP
2
1
1
2
3
8
8
2
2
2
2
0
3
3
2
2
2
2
0
3
3
2
2
2
2
0
3
2
2
2
2 | A
0
0
2
2
0
0
0
2
2
0
0
0
2
2
1
1
1
3
0
0
2
2
1
1
1
3
0
0
2
2
1
1
1
3
0
0
2
2
0
0
0
2
2
0
0
0
2
2
0
0
0
2
2
0
0
0
0
2
2
0
0
0
2
2
0
0
0
2
2
0
0
0
0
2
2
0
0
0
2
2
0
0
0
2
2
0
0
0
2
2
0
0
0
2
2
0
0
0
2
2
0
0
0
2
2
0
0
0
2
2
0
0
0
2
2
0
0
0
2
2
0
0
0
2
2
0
0
0
2
2
0
0
0
2
2
0
0
0
2
2
0
0
0
2
2
0
0
0
2
2
0
0
0
2
2
0
0
0
2
2
0
0
0
2
2
0
0
0
2
2
0
0
0
2
2
0
0
0
2
2
0
0
0
2
2
0
0
0
2
2
0
0
0
2
2
0
0
0
2
2
0
0
0
2
2
0
0
0
2
2
0
0
0
2
2
0
0
0
2
2
0
0
0
2
2
0
0
0
2
2
0
0
0
2
2
0
0
0
2
2
0
0
0
2
2
0
0
0
2
2
0
0
0
2
2
0
0
0
2
2
0
0
0
2
2
0
0
0
2
2
0
0
0
2
2
0
0
0
2
2
0
0
0
2
2
0
0
0
2
2
0
0
0
2
2
0
0
0
2
2
0
0
0
2
2
0
0
0
2
2
0
0
0
2
2
0
0
0
2
2
0
0
2
2
0
0
2
2
0
0
2
2
0
0
2
2
0
0
2
2
0
0
0
2
2
0
0
0
2
2
0
0
0
2
2
0
0
0
2
2
0
0
0
2
2
0
0
0
2
2
0
0
2
2
0
0
0
2
2
0
0
0
0
0
2
2
0
0
0
0
0
0
2
2
0
0
0
2
2
0
0
0
2
2
0
0
0
0
0
2
2
0
0
0
2
2
0
0
2
0
0
0
0
0
0
0
0
0
0
0
0
0
0
0
0
0
0
0
0 | - 8 tin
TO B
2
1
1
2
1
1
2
1
1
2
1
1
2
1
1
2
1
1
2
1
1
2
1
1
2
1
1
2
1
1
2
1
1
2
1
1
2
1
1
2
1
2
1
1
2
1
2
1
2
1
2
1
2
1
2
1
2
1
2
1
2
1
2
1
2
1
2
1
2
1
2
1
2
1
2
1
2
1
2
1
2
1
2
1
2
1
2
1
2
1
2
1
2
1
2
1
2
1
2
1
2
1
2
1
2
1
2
1
2
1
2
1
2
1
2
1
2
1
2
1
2
1
2
1
2
1
2
1
2
1
2
1
2
1
2
1
2
1
2
1
2
1
2
1
2
1
2
1
2
1
2
1
2
1
2
1
2
1
2
1
2
1
2
1
2
1
2
1
2
1
2
1
2
1
2
1
2
1
2
1
2
1
2
1
1
2
1
2
1
1
2
1
2
1
1
2
1
1
1
2
1
1
1
2
1
2
1
1
1
1
2
1
2
1
1
1
1
2
2
1
1
1
1
2
2
1
1
1
1
2
2
1
1
1
1
2
2
1
1
1
2
2
1
1
1
2
2
1
1
1
2
2
1
1
1
2
2
1
1
1
2
2
1
1
1
2
2
1
1
1
2
2
1
1
1
2
1
2
1
2
1
1
2
1
2
1
2
1
2
1
2
1
2
1
2
1
2
1
2
1
2
1
2
1
2
1
2
1
2
1
2
1
2
1
2
1
2
1
2
1
2
1
2
1
2
1
2
1
2
1
2
1
2
1
2
1
2
1
2
1
2
1
2
1
2
1
2
1
2
1
2
1
2
1
2
1
2
1
2
1
2
1
2
1
2
1
2
1
2
1
2
1
2
1
2
1
1
2
2
1
1
2
1
2
1
2
1
2
1
2
1
2
1
2
1
2
1
1
2
2
1
1
2
1
1
2
1
2
1
1
2
1
1
2
1
1
2
1
1
2
1
1
1
2
1
1
1
1
1
2
1
1
1
1
1
1
1
1
1
1
1
1
1 | Ik St 0 0 0 1 0 1 0 1 1 1 0 1 3 8 Ik 5 0 1 1 1 0 0 0 1 1 1 2 0 0 1 1 1 2 0 7 7 | 21
17
21
21
21
21
221
221
221
2 | Largest lead - D
DAV led for 11:5
DAV led for 11:5
DAV led for
11:5
Hampton 4
Player
22 BARNES
02 MARROU
44 HECKST
23 FISHER,
25 MITCHE
00 CARLIV,
01 TRENT-5
03 CARVER
11 HOUSTO
44 COLBER
31 WILSON
33 BRACEY
45 MARSH4
Team
Totals
FG % 1st Ha
FG % 1st Ha
FG % 1st Ha
FF % 1st Ha | AV by 4
AV |
| arg (A) k (A) | est lead - VA by 3 1st-07:18,
ed for 02:57. WVU led for 35:
icial Basketball Box
rannah State vV fref
/19/17 7 pm. at Ch
vannah State 47 • 3
Player
JBURKINS,Javaris
GLENN,Maricus
DASENT,Austin
SELLERS,Zach
MCCLANAHAN,Dexte
ORIZU,Ralueke
GRANT,John
FENNER,Alauke
GRANT,John
FENNER,Alauke
GRANT,John
FENNER,Alauke
GRANT,John
FENNER,Alauke
GRANT,John
FENNER,Alauke
GRANT,John
FENNER,Alauke
GRANT,John
FENNER,Alauke
GRANT,John
FENNER,Alauke
GRANT,John
FENNER,Alauke
GRANT,John
FENNER,Alauke
GRANT,John
FENNER,Alauke
GRANT,John
FENNER,Alauke
GRANT,John
FENNER,Alauke
GRANT,John
Sellers, Zent
GRANT,John
FENNER,Alauke
GRANT,John
FENNER,Alauke
GRANT,John
FENNER,Alauke
GRANT,John
FENNER,Alauke
GRANT,John
FENNER,Alauke
GRANT,John
FENNER,Alauke
GRANT,John
FENNER,Alauke
GRANT,John
FENNER,Alauke
GRANT,John
FENNER,Alauke
GRANT,John
FENNER,Alauke
GRANT,John
FENNER,Alauke
GRANT,John
FENNER,Alauke
GRANT,John
FENNER,ALAUKE
GRANT,JOH
FENNER,ALAUKE
GRANT,JOH
FENNER,ALAUKE
GRANT,JOH
FENNER,ALAUKE
GRANT,JOH
FENNER,ALAUKE
GRANT,JOH
FENNER,ALAUKE
GRANT,JOH
FENNER,ALAUKE
GRANT,JOH
FENNER,ALAUKE
GRANT,JOH
FENNER,JOH
FENNER,JOH
FENNER,JOH
FENNER,JOH
GRANT,JOH
FENNER,JOH
GRANT,JOH
FENNER,JOH
GRANT,JOH
FENNER,JOH
GRANT,JOH
FENNER,JOH
GRANT,JOH
FENNER,JOH
GRANT,JOH
FENNER,JOH
GRANT,JOH
FENNER,JOH
GRANT,JOH
FENNER,JOH
GRANT,JOH
FENNER,JOH
GRANT,JOH
FENNER,JOH
GRANT,JOH
FENNER,JOH
GRANT,JOH
FENNER,JOH
GRANT,JOH
FENNER,JOH
GRANT,JOH
FENNER,JOH
GRANT,JOH
FENNER,JOH
GRANT,JOH
FENNER,JOH
FENNER,JOH
GRANT,JOH
FENNER,JOH
FENNER,JOH
FENNER,JOH
FENNER,JOH
GRANT,JOH
FENNER,JOH
FENNER,JOH
FENNER,JOH
FENNER,JOH
FENNER,JOH
FENNER,JOH
FENNER,JOH
FENNER,JOH
FENNER,JOH
FENNER,JOH
FENNER,JOH
FENNER,JOH
FENNER,JOH
FENNER,JOH
FENNER,JOH
FENNER,JOH
FENNER,JOH
FENNER,JOH
FENNER,JOH
FENNER,JOH
FENNER,JOH
FENNER,JOH
FENNER,JOH
FENNER,JOH
FENNER,JOH
FENNER,JOH
FENNER,JOH
FENNER,JOH
FENNER,JOH
FENNER,JOH
FENNER,JOH
FENNER,JOH
FENNER,JOH
FENNER,JOH
FENNER,JOH
FENNER,JOH
FENNER,JOH
FENNER,JOH
FENNER,JOH
FENNER,JOH
FENNER,JOH
FENNER,JOH
FENNER,JOH
FENNER,JOH
FENNER,JOH
FENNER | WWU by
227. Gam
c Scoor
ginia
araiott
3-11
f
c c
g
g
g
g
g
g
g
g
g
g
g
g
g | Total FG-FGA 1-8 0-0 1-5 1-6 0-1 1-5 1-6 0-1 1-3 1-4 16-57 1-6 0-1 1-3 1-4 16-57 1-6 0-1 1-3 1-4 16-57 1-6 0-1 1-3 1-4 9 1-6 0-1 1-3 1-4 3-6 0-0 1-1 3-4 3-10 6-9 0-0 1-1 1-4 2-4 4-9 3-4 29-58 9 1-4 2-6 2-758 9 1-1 | if for 01:35 me Tota ne Tota Jane Tota <td>FT-FTA 0-0 1-2 0-0 1-2 0-0 2-2 0-0 1-1 0-0 2-2 0-0 1-1 0-0 3% Gan 0.0 4-5 3% 0-0 2-4 0-0 2-4 0-0 2-2 0-0 2-2 0-0 2-2 0-0 2-2 0-0 2-2 0-0 2-2 0-0 13-18 1% Gan 3% Gan 3% Gan 3% Gan 3%</td> <td>Rebou Off Def 1 2 1 2 0 1 2 0 2 0 2 0 2 0 1 0 0 1 0 1 0 0 0 3 4 1 0 4 0 0 0 4 0 0 0 4 0 0 0 4 0 0 0 4 0 0 0 3 1 0 1 0 1 3 1 3 1 3 1 3 1 3 1 3 1 3 1 3 <td< td=""><td>nds
Tot PF
3 3
4 2
1 3
2 3
2 1
7 3
2 2
1 1
0 0
2 3
2 1
1 7
3 2
2 2
1 1
1 0
0 0
3 3
5
7 3
3
5
7 3
3
5
7 3
3
5
7 3
3
5
7 3
3
5
7 3
3
5
7
28.1%
7 3
3
5
7
29.7%
80.0%
7 3
3
1 1
1 0
0 0
3 3
3
1 1
1 0
0 0
3 3
3
1 1
1 1
1 0
0 0
3 3
3
1 1
1 1
1 0
0 0
3 3
3
1 1
1 0
0 0
3 3
3
1 1
1 0
0 0
3 3
3
1 1
4 0
0 0
3 3
3
1 1
4 0
0 0
3 3
3
1 1
4 0
0 0
3 3
3
1 1
4 0
0 0
3 3
2
1 1
4 0
0 0
3 3
2
1 1
4 0
0 0
0 3
3 1
1 1
4 0
0 0
0 3
3 2
3 1
1 1
4 0
0 0
0 0
3 2
3 1
1 1
4 0
0 0
0 0
0 3
3 2
2
3 1
1
4 0
0
0 0
0
3 2
1
1
2
2
2
6
6
5
0
8
8
8
8
8
8
8
8
8
8
8
8
8</td><td>TP
2
1
1
2
3
8
8
2
2
2
2
0
3
3
2
2
2
2
0
3
3
2
2
2
2
0
3
2
2
2
2</td><td>A
0
0
2
2
0
0
0
2
2
0
0
0
2
2
0
0
0
2
2
0
0
0
2
2
11
1
3
0
0
2
2
11
1
3
0
0
2
2
0
0
0
2
2
0
0
0
2
2
0
0
0
2
2
0
0
0
2
2
0
0
0
2
2
0
0
0
0
2
2
0
0
0
0
2
2
0
0
0
2
2
0
0
0
2
2
0
0
0
0
2
2
0
0
0
0
2
2
0
0
0
0
2
2
0
0
0
0
2
2
0
0
0
2
2
0
0
0
0
2
2
0
0
0
0
2
2
0
0
0
0
2
2
0
0
0
0
2
2
0
0
0
0
2
2
0
0
0
0
2
2
0
0
0
0
2
2
0
0
0
0
2
2
0
0
0
0
2
2
0
0
0
0
2
2
0
0
0
0
2
2
0
0
0
2
2
0
0
0
2
2
0
0
0
2
2
0
0
0
2
2
0
0
0
0
2
2
0
0
0
0
2
2
0
0
0
2
2
0
0
0
0
2
2
0
0
0
0
2
2
0
0
0
0
2
2
0
0
0
2
2
0
0
0
0
2
2
0
0
0
0
2
2
0
0
0
2
2
0
0
0
2
2
0
0
0
2
2
0
0
0
0
2
2
0
0
0
0
2
2
0
0
0
0
2
2
0
0
0
0
2
2
0
0
0
0
2
2
0
0
0
0
2
2
0
0
0
0
2
2
0
0
0
2
2
0
0
0
0
2
2
0
0
0
2
2
0
0
0
0
0
2
2
0
0
0
0
0
0
2
2
0
0
0
0
0
0
0
0
0
0
0
0
0
0
0
0
0
0
0
0</td><td>- 8 tin
TO B
1
1
2
1
1
2
1
1
2
1
1
2
1
1
2
1
1
2
1
1
2
1
1
2
1
1
2
1
1
2
1
1
2
1
1
2
1
1
2
1
1
2
1
1
2
1
1
2
1
1
2
1
2
1
1
2
1
1
2
1
1
1
2
1
2
1
1
1
2
1
1
1
2
1
2
1
2
1
2
1
2
1
2
1
2
1
2
1
2
1
2
1
2
1
2
1
2
1
2
1
2
1
2
1
2
1
2
1
2
1
2
1
2
1
2
1
2
1
2
1
2
1
2
1
2
1
2
1
2
1
2
1
2
1
2
1
2
1
2
1
1
2
1
2
1
2
1
2
1
1
2
1
2
1
2
1
2
1
1
2
1
2
1
1
1
2
1
2
1
1
1
2
1
1
1
2
1
2
1
1
1
1
2
1
1
1
1
2
1
1
1
1
2
1
1
1
1
1
1
1
1
1
1
1
1
1</td><td>Ik St 0 0 0 1 0 1 1 1 0 0 1 1 0 0 3 8 Ik St 0 0 0 0 <</td><td>2 21
17
21
21
21
21
22
22
22
22
22
22</td><td>Largest lead - D
DAV led for 11:5
DAV led for 11:5
DAV led for 11:5
Hampton v
12/22/17
Hampton v
12/22/17
Hampton v
22 BARNES
20 MARROV
04 HECKST
23 FISHER,
24 COLBER
31 WILSON
33 BRACEY
45 MARSH4
Team
Totals
FG % 1st Ha
FT % 1st HA
F</td><td>AV by AV by</td></td<></td> | FT-FTA 0-0 1-2 0-0 1-2 0-0 2-2 0-0 1-1 0-0 2-2 0-0 1-1 0-0 3% Gan 0.0 4-5 3% 0-0 2-4 0-0 2-4 0-0 2-2 0-0 2-2 0-0 2-2 0-0 2-2 0-0 2-2 0-0 2-2 0-0 13-18 1% Gan 3% Gan 3% Gan 3% Gan 3% | Rebou Off Def 1 2 1 2 0 1 2 0 2 0 2 0 2 0 1 0 0 1 0 1 0 0 0 3 4 1 0 4 0 0 0 4 0 0 0 4 0 0 0 4 0 0 0 4 0 0 0 3 1 0 1 0 1 3 1 3 1 3 1 3 1 3 1 3 1 3 1 3 <td< td=""><td>nds
Tot PF
3 3
4 2
1 3
2 3
2 1
7 3
2 2
1 1
0 0
2 3
2 1
1 7
3 2
2 2
1 1
1 0
0 0
3 3
5
7 3
3
5
7 3
3
5
7 3
3
5
7 3
3
5
7 3
3
5
7 3
3
5
7
28.1%
7 3
3
5
7
29.7%
80.0%
7 3
3
1 1
1 0
0 0
3 3
3
1 1
1 0
0 0
3 3
3
1 1
1 1
1 0
0 0
3 3
3
1 1
1 1
1 0
0 0
3 3
3
1 1
1 0
0 0
3 3
3
1 1
1 0
0 0
3 3
3
1 1
4 0
0 0
3 3
3
1 1
4 0
0 0
3 3
3
1 1
4 0
0 0
3 3
3
1 1
4 0
0 0
3 3
2
1 1
4 0
0 0
3 3
2
1 1
4 0
0 0
0 3
3 1
1 1
4 0
0 0
0 3
3 2
3 1
1 1
4 0
0 0
0 0
3 2
3 1
1 1
4 0
0 0
0 0
0 3
3 2
2
3 1
1
4 0
0
0 0
0
3 2
1
1
2
2
2
6
6
5
0
8
8
8
8
8
8
8
8
8
8
8
8
8</td><td>TP
2
1
1
2
3
8
8
2
2
2
2
0
3
3
2
2
2
2
0
3
3
2
2
2
2
0
3
2
2
2
2</td><td>A
0
0
2
2
0
0
0
2
2
0
0
0
2
2
0
0
0
2
2
0
0
0
2
2
11
1
3
0
0
2
2
11
1
3
0
0
2
2
0
0
0
2
2
0
0
0
2
2
0
0
0
2
2
0
0
0
2
2
0
0
0
2
2
0
0
0
0
2
2
0
0
0
0
2
2
0
0
0
2
2
0
0
0
2
2
0
0
0
0
2
2
0
0
0
0
2
2
0
0
0
0
2
2
0
0
0
0
2
2
0
0
0
2
2
0
0
0
0
2
2
0
0
0
0
2
2
0
0
0
0
2
2
0
0
0
0
2
2
0
0
0
0
2
2
0
0
0
0
2
2
0
0
0
0
2
2
0
0
0
0
2
2
0
0
0
0
2
2
0
0
0
0
2
2
0
0
0
0
2
2
0
0
0
2
2
0
0
0
2
2
0
0
0
2
2
0
0
0
2
2
0
0
0
0
2
2
0
0
0
0
2
2
0
0
0
2
2
0
0
0
0
2
2
0
0
0
0
2
2
0
0
0
0
2
2
0
0
0
2
2
0
0
0
0
2
2
0
0
0
0
2
2
0
0
0
2
2
0
0
0
2
2
0
0
0
2
2
0
0
0
0
2
2
0
0
0
0
2
2
0
0
0
0
2
2
0
0
0
0
2
2
0
0
0
0
2
2
0
0
0
0
2
2
0
0
0
0
2
2
0
0
0
2
2
0
0
0
0
2
2
0
0
0
2
2
0
0
0
0
0
2
2
0
0
0
0
0
0
2
2
0
0
0
0
0
0
0
0
0
0
0
0
0
0
0
0
0
0
0
0</td><td>- 8 tin
TO B
1
1
2
1
1
2
1
1
2
1
1
2
1
1
2
1
1
2
1
1
2
1
1
2
1
1
2
1
1
2
1
1
2
1
1
2
1
1
2
1
1
2
1
1
2
1
1
2
1
1
2
1
2
1
1
2
1
1
2
1
1
1
2
1
2
1
1
1
2
1
1
1
2
1
2
1
2
1
2
1
2
1
2
1
2
1
2
1
2
1
2
1
2
1
2
1
2
1
2
1
2
1
2
1
2
1
2
1
2
1
2
1
2
1
2
1
2
1
2
1
2
1
2
1
2
1
2
1
2
1
2
1
2
1
2
1
2
1
2
1
1
2
1
2
1
2
1
2
1
1
2
1
2
1
2
1
2
1
1
2
1
2
1
1
1
2
1
2
1
1
1
2
1
1
1
2
1
2
1
1
1
1
2
1
1
1
1
2
1
1
1
1
2
1
1
1
1
1
1
1
1
1
1
1
1
1</td><td>Ik St 0 0 0 1 0 1 1 1 0 0 1 1 0 0 3 8 Ik St 0 0 0 0 <</td><td>2 21
17
21
21
21
21
22
22
22
22
22
22</td><td>Largest lead - D
DAV led for 11:5
DAV led for 11:5
DAV led for 11:5
Hampton v
12/22/17
Hampton v
12/22/17
Hampton v
22 BARNES
20 MARROV
04 HECKST
23 FISHER,
24 COLBER
31 WILSON
33 BRACEY
45 MARSH4
Team
Totals
FG % 1st Ha
FT % 1st HA
F</td><td>AV by AV by</td></td<> | nds
Tot PF
3 3
4 2
1 3
2 3
2 1
7 3
2 2
1 1
0 0
2 3
2 1
1 7
3 2
2 2
1 1
1 0
0 0
3 3
5
7 3
3
5
7 3
3
5
7 3
3
5
7 3
3
5
7 3
3
5
7 3
3
5
7
28.1%
7 3
3
5
7
29.7%
80.0%
7 3
3
1 1
1 0
0 0
3 3
3
1 1
1 0
0 0
3 3
3
1 1
1 1
1 0
0 0
3 3
3
1 1
1 1
1 0
0 0
3 3
3
1 1
1 0
0 0
3 3
3
1 1
1 0
0 0
3 3
3
1 1
4 0
0 0
3 3
3
1 1
4 0
0 0
3 3
3
1 1
4 0
0 0
3 3
3
1 1
4 0
0 0
3 3
2
1 1
4 0
0 0
3 3
2
1 1
4 0
0 0
0 3
3 1
1 1
4 0
0 0
0 3
3 2
3 1
1 1
4 0
0 0
0 0
3 2
3 1
1 1
4 0
0 0
0 0
0 3
3 2
2
3 1
1
4 0
0
0 0
0
3 2
1
1
2
2
2
6
6
5
0
8
8
8
8
8
8
8
8
8
8
8
8
8 | TP
2
1
1
2
3
8
8
2
2
2
2
0
3
3
2
2
2
2
0
3
3
2
2
2
2
0
3
2
2
2
2 | A
0
0
2
2
0
0
0
2
2
0
0
0
2
2
0
0
0
2
2
0
0
0
2
2
11
1
3
0
0
2
2
11
1
3
0
0
2
2
0
0
0
2
2
0
0
0
2
2
0
0
0
2
2
0
0
0
2
2
0
0
0
2
2
0
0
0
0
2
2
0
0
0
0
2
2
0
0
0
2
2
0
0
0
2
2
0
0
0
0
2
2
0
0
0
0
2
2
0
0
0
0
2
2
0
0
0
0
2
2
0
0
0
2
2
0
0
0
0
2
2
0
0
0
0
2
2
0
0
0
0
2
2
0
0
0
0
2
2
0
0
0
0
2
2
0
0
0
0
2
2
0
0
0
0
2
2
0
0
0
0
2
2
0
0
0
0
2
2
0
0
0
0
2
2
0
0
0
0
2
2
0
0
0
2
2
0
0
0
2
2
0
0
0
2
2
0
0
0
2
2
0
0
0
0
2
2
0
0
0
0
2
2
0
0
0
2
2
0
0
0
0
2
2
0
0
0
0
2
2
0
0
0
0
2
2
0
0
0
2
2
0
0
0
0
2
2
0
0
0
0
2
2
0
0
0
2
2
0
0
0
2
2
0
0
0
2
2
0
0
0
0
2
2
0
0
0
0
2
2
0
0
0
0
2
2
0
0
0
0
2
2
0
0
0
0
2
2
0
0
0
0
2
2
0
0
0
0
2
2
0
0
0
2
2
0
0
0
0
2
2
0
0
0
2
2
0
0
0
0
0
2
2
0
0
0
0
0
0
2
2
0
0
0
0
0
0
0
0
0
0
0
0
0
0
0
0
0
0
0
0 | - 8 tin
TO B
1
1
2
1
1
2
1
1
2
1
1
2
1
1
2
1
1
2
1
1
2
1
1
2
1
1
2
1
1
2
1
1
2
1
1
2
1
1
2
1
1
2
1
1
2
1
1
2
1
1
2
1
2
1
1
2
1
1
2
1
1
1
2
1
2
1
1
1
2
1
1
1
2
1
2
1
2
1
2
1
2
1
2
1
2
1
2
1
2
1
2
1
2
1
2
1
2
1
2
1
2
1
2
1
2
1
2
1
2
1
2
1
2
1
2
1
2
1
2
1
2
1
2
1
2
1
2
1
2
1
2
1
2
1
2
1
2
1
2
1
1
2
1
2
1
2
1
2
1
1
2
1
2
1
2
1
2
1
1
2
1
2
1
1
1
2
1
2
1
1
1
2
1
1
1
2
1
2
1
1
1
1
2
1
1
1
1
2
1
1
1
1
2
1
1
1
1
1
1
1
1
1
1
1
1
1 | Ik St 0 0 0 1 0 1 1 1 0 0 1 1 0 0 3 8 Ik St 0 0 0 0 < | 2 21
17
21
21
21
21
22
22
22
22
22
22 | Largest lead - D
DAV led for 11:5
DAV led for 11:5
DAV led for 11:5
Hampton v
12/22/17
Hampton v
12/22/17
Hampton v
22 BARNES
20 MARROV
04 HECKST
23 FISHER,
24 COLBER
31 WILSON
33 BRACEY
45 MARSH4
Team
Totals
FG % 1st Ha
FT % 1st HA
F | AV by |

Score tied - 0 times. Lead changed - 0 times.

Last FG - SSUM 2nd-01:39, VA 2nd-00:33. Largest lead - SSUM None, VA by 43 2nd-04:38. SSUM led for 00:00. VA led for 39:36. Game was tied for 00:24.



Official Basketball Box Score – Game Totals – Final Statistics Davidson vs Virginia 12/16/17 2 p.m. at Charlottesville, Va. (JPJ)

PAGE 7

ACC

Davidson 60 • 4-4												
	Total	3-Ptr		1	ounds							
## Player		FG-FGA				PF	TP			Blk		Min
15 MICHELSEN, Oskar f 23 ALDRIDGE, Peyton f	5-8 7-15	2-5 3-7	0-0 3-4	1	3 4 4 5	1	12 20	1 2	0 5	0 0	0	23 38
GUDMUNDSSON, Jon A g	5-10	1-6	0-1	0	2 2	2	11	6	4	0	1	35
20 PRITCHETT, KiShawn g	2-5	0-1	0-0	0	1 1	1	4	2	2	3	0	18
GRADY, Kellan g	1-5	1-4	0-0	0	5 5	1	3	2	1	1	1	34
22 MAGARITY, Will	1-3	0-1	0-0	0	2 2	1	2	0	1	1	0	18
24 COLLINS, Carter	1-2	0-1	0-0	1	0 1	4	2	0	0	0	0	11
25 JONES, Bates	0-0	0-0	0-0	0	1 1 2 3	1	0	0	0	0	0	1
32 REIGEL, Rusty Team	2-2	1-1	1-2	1	4 4	4	6	1	0	0	0	22
Totals	24-50	8-26	4-7		24 28	18	60	14	13	5	3	200
FG % 1st Half: 11-22 50.0% 2nd	d half: 13	-28 46 4	% Gan	ne: 24		8.0%						Deadball
3FG % 1st Half: 5-13 38.5% 2nd	d half: 3-	13 23.1	% Gan	ne: 8	-26 30	.8%						ebounds
FT % 1st Half: 2-2 100.0 2nd	d half: 2	-5 40.0	% Gan	ne: 4	4-7 57	.1%						1
Virginia 80 • 9-1												
	Total	3-Ptr			ounds							
## Player		FG-FGA			Def Tot	PF	TP		TO		Stl	Min
21 Isaiah Wilkins f	3-7	0-1 0-0	2-2	3	5 8	2	8	1	1	0	2	34
33 Jack Salt c 00 Devon Hall q	1-1 7-12	0-0 4-6	0-2 2-2	0	3 3 5 5	2	2 20	2 5	0 2	0	0	27 33
5 Kyle Guy g	6-13	3-4	4-4	1	2 3	0	19	1	0	0	0	35
11 Ty Jerome g	1-5	0-1	0-0	0	1 1	3	2	1	0	0	1	17
Justice Bartley	0-0	0-0	1-2	1	0 1	0	1	0	1	0	0	1
10 Trevon Gross Jr.	0-0	0-0	0-0	0	1 1	0	0	0	0	0	0	1
12 De'Andre Hunter	1-3 7-10	0-1 3-4	0-0 5-6	1 0	0 1 3 3	0	2 22	1	0 2	0	0 4	7 26
23 Nigel Johnson 24 Marco Anthony	0-0	0-0	0-0	0	0 0	0	0	0	0	0	0	1
25 Mamadi Diakite	2-3	0-0	0-1	Ő	4 4	3	4	0	0	0	0	15
30 Jay Huff	0-1	0-1	0-0	0	0 0	0	0	0	0	0	0	2
45 Austin Katstra	0-1	0-1	0-0	0	0 0	1	0	0	0	0	0	1
Team Totals	20 56	10-19	14-19	2	0 2 24 32	14	80	14	6	1	7	200
											R	
Officials: Ron Groover, Bill Covington, echnical fouls: Davidson-None. Virgin	Jr., Jeren	-14 71.4 ny Mosier	% Gan	ne: 14	4-19 73	8.7%						1
Officials: Ron Groover, Bill Covington, echnical fouls: Davidson-None. Virgin tttendance: 13910	Jr., Jeren nia-None.	ny Mosier	% Gan	ne: 14	4-19 73							1
Officials: Ron Groover, Bill Covington, echnical fouls: Davidson-None. Virgin ttendance: 13910 Score by periods 1st	Jr., Jeren nia-None. 2nd To	ny Mosier Stal	% Gan		4-19 73 Points	In Paint	Of t T/0		2nd hance	Fa e Bre	st	I Bench
Officials: Ron Groover, Bill Covington, rechnical fouls: Davidson-None. Virgi tttendance: 13910 13910 Score by periods 1st Davidson 29	Jr., Jeren nia-None. 2nd To 31 6	ny Mosier	% Gan		Points DAV	In Paint 32	t T/ 6	o c	hance 7	e Bre	st ak	Bench 10
Officials: Ron Groover, Bill Covington, rechnical fouls: Davidson-None. Virgi tttendance: 13910 Score by periods 1st Davidson 29 Virginia 37	Jr., Jeren nia-None. 2nd To 31 6	ny Mosier D tal	% Gan		Points	In Paint 32 34	t T/0 6 15	о с 5	hance 7 10	e Bre	st ak	Bench
Officials: Ron Groover, Bill Covington, iechnical fouls: Davidson-None. Virgi ttendance: 13910 Score by periods 1st Davidson 29 Virginia 37 ast FG - DAV 2nd-00:36, VA 2nd-01:41. argest lead - DAV by 8 1st-11:54, VA by	Jr., Jeren nia-None. 2nd Tc 31 6 43 8 21 2nd-05	ny Mosier Dial 10 10 10	% Gan		Points DAV	In Paint 32 34	t T/ 6	0 C 5 ed - 4	hance 7 10 time	e Bre	st ak 1	Bench 10
Officials: Ron Groover, Bill Covington, 'echnical fouls: Davidson-None. Virgi Ittendance: 13910 Score by periods 1st Davidson 29	Jr., Jeren nia-None. 2nd Tc 31 6 43 8 21 2nd-05: e was tied e Gan	ny Mosier 1 1 1 1 1 1 1 1	als Fi	nal S	Points DAV VA	In Paint 32 34 S	t T/ 6 1! Score ti	0 C 5 ed - 4	hance 7 10 time	e Bre	st ak 1	Bench 10
Officials: Ron Groover, Bill Covington, 'echnical fouls: Davidson-None. Virgin Score by periods 1st Davidson 29 Virginia 37 ast: FG - DAV 2nd-00:36, VA 2nd-01:41, argest lead - DAV by 8 1st-11:54, VA by DAV led for 11:54. VA led for 23:47. Gam Official Basketball Box Scor Hampton vs Virginia 12/22/17 7 p.m. at Charlot Hampton 48 • 5-9 ## Player	Jr., Jeren nia-None. 2nd Tc 31 € 43 € 21 2nd-05: e was tied e Gan tesville, Total FG-FGA	ny Mosier <u>stal</u> <u>50</u> <u>50</u> <u>50</u> <u>50</u> <u>50</u> <u>50</u> <u>50</u> <u>50</u> <u>50</u> <u>50</u> <u>50</u> <u>50</u> <u>50</u> <u>50</u> <u>50</u> <u>50</u> <u>50</u> <u>50</u> <u>50</u> <u>50</u> <u>50</u> <u>50</u> <u>50</u> <u>50</u> <u>50</u> <u>50</u> <u>50</u> <u>50</u> <u>50</u> <u>50</u> <u>50</u> <u>50</u> <u>50</u> <u>50</u> <u>50</u> <u>50</u> <u>50</u> <u>50</u> <u>50</u> <u>50</u> <u>50</u> <u>50</u> <u>50</u> <u>50</u> <u>50</u> <u>50</u> <u>50</u> <u>50</u> <u>50</u> <u>50</u> <u>50</u> <u>50</u> <u>50</u> <u>50</u> <u>50</u> <u>50</u> <u>50</u> <u>50</u> <u>50</u> <u>50</u> <u>50</u> <u>50</u> <u>50</u> <u>50</u> <u>50</u> <u>50</u> <u>50</u> <u>50</u> <u>50</u> <u>50</u> <u>50</u> <u>50</u> <u>50</u> <u>50</u> <u>50</u> <u>50</u> <u>50</u> <u>50</u> <u>50</u> <u>50</u> <u>50</u> <u>50</u> <u>50</u> <u>50</u> <u>50</u> <u>50</u> <u>50</u> <u>50</u> <u>50</u> <u>50</u> <u>50</u> <u>50</u> <u>50</u> <u>50</u> <u>50</u> <u>50</u> <u>50</u> <u>50</u> <u>50</u> <u>50</u> <u>50</u> <u>50</u> <u>50</u> <u>50</u> <u>50</u> <u>50</u> <u>50</u> <u>50</u> <u>50</u> <u>50</u> <u>50</u> <u>50</u> <u>50</u> <u>50</u> <u>50</u> <u>50</u> <u>50</u> <u>50</u> <u>50</u> <u>50</u> <u>50</u> <u>50</u> <u>50</u> <u>50</u> <u>50</u> <u>50</u> <u>50</u> <u>50</u> <u>50</u> <u>50</u> <u>50</u> <u>50</u> <u>50</u> <u>50</u> <u>50</u> <u>50</u> <u>50</u> <u>50</u> <u>50</u> <u>50</u> <u>50</u> <u>50</u> <u>50</u> <u>50</u> <u>50</u> <u>50</u> <u>50</u> <u>50</u> <u>50</u> <u>50</u> <u>50</u> <u>50</u> <u>50</u> <u>50</u> <u>50</u> <u>50</u> <u>50</u> <u>50</u> <u>50</u> <u>50</u> <u>50</u> <u>50</u> <u>50</u> <u>50</u> <u>50</u> <u>50</u> <u>50</u> <u>50</u> <u>50</u> <u>50</u> <u>50</u> <u>50</u> <u>50</u> <u>50</u> <u>50</u> <u>50</u> <u>50</u> <u>50</u> <u>50</u> <u>50</u> <u>50</u> <u>50</u> <u>50</u> <u>50</u> <u>50</u> <u>50</u> <u>50</u> <u>50</u> <u>50</u> <u>50</u> <u>50</u> <u>50</u> <u>50</u> <u>50</u> <u>50</u> <u>50</u> <u>50</u> <u>50</u> <u>50</u> <u>50</u> <u>50</u> <u>50</u> <u>50</u> <u>50</u> <u>50</u> <u>50</u> <u>50</u> <u>50</u> <u>50</u> <u>50</u> <u>50</u> <u>50</u> <u>50</u> <u>50</u> <u>50</u> <u>50</u> <u>50</u> <u>50</u> <u>50</u> <u>50</u> <u>50</u> <u>50</u> <u>50</u> <u>50</u> <u>50</u> <u>50</u> <u>50</u> <u>50</u> <u>50</u> <u>50</u> <u>50</u> <u>50</u> <u>50</u> <u>50</u> <u>50</u> <u>50</u> <u>50</u> <u>50</u> <u>50</u> <u>50</u> <u>50</u> <u>50</u> <u>50</u> <u>50</u> <u>50</u> <u>50</u> <u>50</u> <u>50</u> <u>50</u> <u>50</u> <u>50</u> <u>50</u> <u>50</u> <u>50</u> <u>50</u> <u>50</u> <u>50</u> <u>50</u> <u>50</u> <u>50</u> <u>50</u> <u>50</u> <u>50</u> <u>50</u> <u>50</u> <u>50</u> <u>50</u> <u>50</u> <u>50</u> <u>50</u> <u>50</u> <u>50</u> <u>50</u> <u>50</u> <u>50</u> <u>50</u> <u>50</u> <u>50</u> <u>50</u> <u>50</u> <u>50</u> <u>50</u> <u>50</u> <u>50</u> <u>50</u> <u>50</u> <u>50</u> <u>50</u> <u>50</u> <u>50</u> <u>50</u> <u>50</u> <u>50</u> <u>50</u> <u>50</u> <u>50</u> <u>50</u> <u>50</u> <u>50</u> <u>50</u> <u>50</u> <u>50</u> <u>50</u> <u>50</u> <u>50</u> <u>50</u> <u>50</u> <u>50</u> <u>50</u> <u>50</u> <u>50</u> <u>50</u> <u>50</u> <u>50</u> <u>50</u> <u>50</u> <u>50</u> <u>50</u> <u>50</u> <u>50</u> <u>50</u> <u>50</u> <u>50</u> <u>50</u> <u>50</u> <u>50</u> <u>50</u> <u>50</u> <u>50</u> <u>50</u> <u>50</u> <u>50</u> <u>50</u> <u>50</u> <u>50</u> <u>50</u> <u>50</u> <u>50</u>	nis Fi PJ)	nal S Reb Off I	Points DAV VA Statist	In Paint 32 34 L ics	t T/4 6 15 Score ti ead ch	D C 5 ed - 4 angeo	hance 7 10 1 time 1 - 3 1	e Bre 22 es. times Blk	st ak Stl	Bench 10 29 Min
Officials: Ron Groover, Bill Covington, rechnical fouls: Davidson-None. Virginite Score by periods 1st Davidson 29 Virginia 37 ast FG - DAV 2nd-00:36, VA 2nd-01:41. argest lead - DAV by 8 1st-11:54, VA by Alve Id for 11:54. VA led for 23:47. Gam Conficial Basketball Box Scord Official Basketball Box Scord Hampton 48 • 5-9 ## Player 2 22 BARNES, Trevond f	Jr., Jeren nia-None. 2nd Tc 31 6 43 8 21 2nd-05: e was tied e was tied FG-FGA 1-2	108. 108. 107. 108. 107.	nis Fi PJ) FT-FTA 1-2	Reb Off I	Points DAV VA Statist	In Paint 32 34 ccs	t T/4 6 1! Gcore ti ead ch	D C C 5 ed - 4 angeo	hance 7 10 1 time 1 - 3 1 1 - 3 1	Blk	st ak Stl	Bench 10 29 <u>Min</u> 19
Officials: Ron Groover, Bill Covington, 'echnical fouls: Davidson-None. Virgin Score by periods 1st Davidson 29 Winginia 37 ast: FG - DAV 2nd-00:36, VA 2nd-01:41. argest lead - DAV by 8 1st-11:54, VA by Avd Id for 11:54. VA led for 23:47. Gam Official Basketball Box Scor Official Basketball Box Scor Hampton vs Virginia 12/22/17 7 p.m. at Charlot Hampton 48 • 5-9 ## Player 20 ANRNES, Trevond for 20 MARROW, Jermaine g	Jr., Jeren nia-None. 2nd Tc 31 € 43 € 21 2nd-05: e was tied e Gan tesville, Total FG-FGA	ny Mosier <u>stal</u> <u>50</u> <u>50</u> <u>50</u> <u>50</u> <u>50</u> <u>50</u> <u>50</u> <u>50</u> <u>50</u> <u>50</u> <u>50</u> <u>50</u> <u>50</u> <u>50</u> <u>50</u> <u>50</u> <u>50</u> <u>50</u> <u>50</u> <u>50</u> <u>50</u> <u>50</u> <u>50</u> <u>50</u> <u>50</u> <u>50</u> <u>50</u> <u>50</u> <u>50</u> <u>50</u> <u>50</u> <u>50</u> <u>50</u> <u>50</u> <u>50</u> <u>50</u> <u>50</u> <u>50</u> <u>50</u> <u>50</u> <u>50</u> <u>50</u> <u>50</u> <u>50</u> <u>50</u> <u>50</u> <u>50</u> <u>50</u> <u>50</u> <u>50</u> <u>50</u> <u>50</u> <u>50</u> <u>50</u> <u>50</u> <u>50</u> <u>50</u> <u>50</u> <u>50</u> <u>50</u> <u>50</u> <u>50</u> <u>50</u> <u>50</u> <u>50</u> <u>50</u> <u>50</u> <u>50</u> <u>50</u> <u>50</u> <u>50</u> <u>50</u> <u>50</u> <u>50</u> <u>50</u> <u>50</u> <u>50</u> <u>50</u> <u>50</u> <u>50</u> <u>50</u> <u>50</u> <u>50</u> <u>50</u> <u>50</u> <u>50</u> <u>50</u> <u>50</u> <u>50</u> <u>50</u> <u>50</u> <u>50</u> <u>50</u> <u>50</u> <u>50</u> <u>50</u> <u>50</u> <u>50</u> <u>50</u> <u>50</u> <u>50</u> <u>50</u> <u>50</u> <u>50</u> <u>50</u> <u>50</u> <u>50</u> <u>50</u> <u>50</u> <u>50</u> <u>50</u> <u>50</u> <u>50</u> <u>50</u> <u>50</u> <u>50</u> <u>50</u> <u>50</u> <u>50</u> <u>50</u> <u>50</u> <u>50</u> <u>50</u> <u>50</u> <u>50</u> <u>50</u> <u>50</u> <u>50</u> <u>50</u> <u>50</u> <u>50</u> <u>50</u> <u>50</u> <u>50</u> <u>50</u> <u>50</u> <u>50</u> <u>50</u> <u>50</u> <u>50</u> <u>50</u> <u>50</u> <u>50</u> <u>50</u> <u>50</u> <u>50</u> <u>50</u> <u>50</u> <u>50</u> <u>50</u> <u>50</u> <u>50</u> <u>50</u> <u>50</u> <u>50</u> <u>50</u> <u>50</u> <u>50</u> <u>50</u> <u>50</u> <u>50</u> <u>50</u> <u>50</u> <u>50</u> <u>50</u> <u>50</u> <u>50</u> <u>50</u> <u>50</u> <u>50</u> <u>50</u> <u>50</u> <u>50</u> <u>50</u> <u>50</u> <u>50</u> <u>50</u> <u>50</u> <u>50</u> <u>50</u> <u>50</u> <u>50</u> <u>50</u> <u>50</u> <u>50</u> <u>50</u> <u>50</u> <u>50</u> <u>50</u> <u>50</u> <u>50</u> <u>50</u> <u>50</u> <u>50</u> <u>50</u> <u>50</u> <u>50</u> <u>50</u> <u>50</u> <u>50</u> <u>50</u> <u>50</u> <u>50</u> <u>50</u> <u>50</u> <u>50</u> <u>50</u> <u>50</u> <u>50</u> <u>50</u> <u>50</u> <u>50</u> <u>50</u> <u>50</u> <u>50</u> <u>50</u> <u>50</u> <u>50</u> <u>50</u> <u>50</u> <u>50</u> <u>50</u> <u>50</u> <u>50</u> <u>50</u> <u>50</u> <u>50</u> <u>50</u> <u>50</u> <u>50</u> <u>50</u> <u>50</u> <u>50</u> <u>50</u> <u>50</u> <u>50</u> <u>50</u> <u>50</u> <u>50</u> <u>50</u> <u>50</u> <u>50</u> <u>50</u> <u>50</u> <u>50</u> <u>50</u> <u>50</u> <u>50</u> <u>50</u> <u>50</u> <u>50</u> <u>50</u> <u>50</u> <u>50</u> <u>50</u> <u>50</u> <u>50</u> <u>50</u> <u>50</u> <u>50</u> <u>50</u> <u>50</u> <u>50</u> <u>50</u> <u>50</u> <u>50</u> <u>50</u> <u>50</u> <u>50</u> <u>50</u> <u>50</u> <u>50</u> <u>50</u> <u>50</u> <u>50</u> <u>50</u> <u>50</u> <u>50</u> <u>50</u> <u>50</u> <u>50</u> <u>50</u> <u>50</u> <u>50</u> <u>50</u> <u>50</u> <u>50</u> <u>50</u> <u>50</u> <u>50</u> <u>50</u> <u>50</u> <u>50</u> <u>50</u> <u>50</u> <u>50</u> <u>50</u> <u>50</u> <u>50</u> <u>50</u> <u>50</u> <u>50</u> <u>50</u> <u>50</u> <u>50</u> <u>50</u> <u>50</u> <u>50</u> <u>50</u> <u>50</u> <u>50</u> <u>50</u> <u>50</u> <u>50</u> <u>50</u> <u>50</u> <u>50</u> <u>50</u> <u>50</u> <u>50</u> <u>50</u> <u>50</u> <u>50</u> <u>50</u> <u>50</u> <u>50</u> <u>50</u> <u>50</u> <u>50</u> <u>50</u> <u>50</u> <u>50</u> <u>50</u> <u>50</u> <u>50</u> <u>50</u> <u>50</u> <u>50</u>	nis Fi PJ)	nal S Reb Off I	Points DAV VA Statist	In Paint 32 34 L ics	t T/4 6 15 Score ti ead ch	D C 6 ed - 4 angeo	hance 7 10 1 time 1 - 3 1	e Bre 22 es. times Blk	st ak Stl	Bench 10 29 Min
Approximation Approximation Approximation	Jr., Jeren nia-None. 2nd Tc 31 C 43 E 21 2nd-05: e was tied e Gan tesville, Total FG-FGA 1-2 4-10 3-11 1-7	ny Mosier ital i0 i0 i0 i0 i0 i0 i0 i0 i0 i0 i0 i0 i0 i0 i0 i0 i0 i0 i0 i0 i0 i0 i0 i0 i0 i0 i0 i0 i0 i0 i0 i0 i0 i0 i0 i0 i0 i0 i0 i0 i0 i1 i i i i i i i i	HIS Fi PJ) FT-FTA 1-2 2-2 0-0 2-2	Reb Off I 1 0 1 0	Points DAV VA Statisti Statisti 3 4 1 1 8 9 1 1	In Paintin 32 34 5 1 5 5 5 7 7 7 7 7 7 7 7 7 7 7 7 7 7 7	t T// 6 15 Score ti ead ch TP 4 11 8 5	A 0 1 1 1	Hance 7 10 1 time 1 - 3 t 1 - 3 t 0 6 0 0 0	Blk Blk 0 0	st ak 2 1 1 0 0 0 0 0 0	Min 19 33 27 33
Approximate Score by periods 1st Score by periods 1st Score by periods 1st Score by periods 1st Solvidson 29 Virginia 37 ast FG - DAV 2nd-00:36, VA 2nd-01:41. argest lead - DAV by 8 1st-11:54, VA by Val lef or 11:54, VA by Val lef or 11:54, VA by Val lef or 11:54, VA bit More than the solution of t	Jr., Jeren ia-None. 2nd Tc 31 € 43 € 21 2nd-05: e was tied e Gan tesville, Total FG-FGA 1-2 4-10 3-11	11 10 10 10 10 10 10 10 10 10	nis Fi PJ) 1-2 2-2 0-0	Reb Off I 0 1	Points DAV VA Statisti ounds Def Tot 3 4 1 1 8 9	In Paining 32 34 5 L	t T// 6 15 Score ti ead ch TP 4 11 8	0 C 5 ed - 4 anged 1 1	hance 7 10 4 time 1 - 3 1 1 - 3 1 0 6 0	Blk 1 0 0	st ak Stl 0 0	Min 19 33 227
Applicials: Ron Groover, Bill Covington, rechnical fouls: Davidson-None. Virgin technical fouls: Davidson-None. Virgin Davidson 29 Davidson 29 Virginia 37 ast FG - DAV 2nd-00:36, VA 2nd-01:41, argest lead - DAV by 8 1st-11:54, VA by Vied for 11:54, VA led for 23:47. Gam Official Basketball Box Scorn Hampton vs Virginia 12/22/17 7 p.m. at Charlot Hampton 48 • 5-9 ** Player 20 MARROW, Jermaine 9 04 HECKSTALL, Greg 9 25 MICTHLL, Aklin 9 05 CARLIYLE, Jaekwon 0 01 TRENT-STREET, Maliaue 1	Jr., Jerennia-None. 2nd Tc 31 € 43 8 21 2nd-05; e was tied e Gar tesville, FG-FGA 1-2 4-10 3-11 1-7 1-5 0-4 0-7	ny Mosier ital i0 i0 i0 i08 . for 04:10. me Tota , Va. (J) 3 -Ptr FG-FGA 1 -1 1 -3 2 -4 1 -2 1 -2 0 -1 0 -1	HS Fi PJ) FT-FTA 1-2 2-2 0-0 2-2 2-2 1-2 0-0	Reb Off I 1 0 1 0 2 1 1	Points DAV VA itatisti Def Tot 3 4 1 1 8 9 1 1 1 3 2 3 2 3 2 3 2 3 2 3	In Paintaina 32 34 ics PF 1 2 3 2 3 1 1	t T//(6 1! Score ti Lead ch TP 4 11 8 5 5 1 0	A 0 1 1 1 1 0 0	TO 0 6 0 1 2	Blk 1 0 0 0 0 1	st ak 5 1 0 0 0 0 0 0 0 0 0 0 0 0 0	Min 19 29 Min 19 33 27 33 17 12 21
opticials: Ron Groover, Bill Covington, rechnical fouls: Davidson-None. Virginitendance: 13910 Score by periods 1st Davidson 29 Virginia 37 ast FG - DAV 2nd-00:36, VA 2nd-01:41. argest lead - DAV by 8 1st-11:54, VA by Avid I for 11:54. VA led for 23:47. Gam Official Basketball Box Scort Official Basketball Box Scort Hampton 48 • 5-9 ## Player 22 BARNES, Trevond f 04 HARKOW, Jerngang g 05 MITCHELL, Akim g 05 CARLIYLE, Jaekwon 01 TAENT-STREET, Malique 02 CARLIYLE, TREY, Malique	Jr., Jeren nia-None. 2nd Tc 31 € 43 € 21 2nd-05: e was tied e Gar tesville, FG-FGA 1-2 4-10 3-11 1-7 1-5 0-4 0-7 0-1	xtal i0 i1 i2 i3	FT-FTA 1-2 2-2 0-0 2-2 1-2 0-0 4-4	Reb Off I 1 0 2 1 1 1	Points DAV VA Statisti Solef Tot 3 4 1 1 8 9 1 1 1 3 2 3 1 2 2 1 2 1 2 1 2 1 2 1 2 1 2 1 2 1 2 1	In Paintain 32 34 5 L 1 2 3 2 3 1 1 1 2	t T// 6 19 Score ti Lead ch TP 4 11 8 5 5 5 1 0 0 4	A 0 1 1 1 1 0 0 0 0	TO 0 6 0 3 1 2 0	Blk 1 0 0 0 0 0 1 0	st ak 2 1 0 0 0 0 0 0 0 0 1 1	Min 10 29 19 30 31 19 32 33 17 12 21 8
opticials: Ron Groover, Bill Covington, rechnical fouls: Davidson-None. Virginitendance: 13910 Score by periods 1st Davidson 29 Davidson 29 Virginia 37 ast FG - DAV 2nd-00:36, VA 2nd-01:41. argest lead - DAV by 8 1st-11:54, VA by Availed for 11:54. VA led for 23:47. Gam Games Control Official Basketball Box Scord Hampton vs Virginia 12/22/17 7 p.m. at Charlot Hampton 48 • 5-9 ## Player 20 BARNES, Trevond f 0 MARCOW, Jernging g 41 HECKST, Kalin g 01 TRENT-STREET, Malique 02 CARLIYLE, Jaekwon 01 CARLER, Trey 11< HOUSTON, Trey	Jr., Jeren nia-None. 2nd Tc 31 € 43 & 21 2nd-05: e was tied e was tied e was tied FG-FGA 1-2 4-10 3-10 1-7 1-7 1-7 0-4 0-7 0-1 0-0 0-0	ny Mosier (08. for 04:10. The Tota 3-Ptr FG-FGA 1-1 1-3 2-4 1-2 0-1 0-1 0-0 0-0 0-0	FT-FTA 1-2 2-2 1-2 2-2 1-2 0-0 2-2 1-2 0-0 4-4 0-0	Reb Off I 1 0 2 1 1 1 1 0 0 0	Points DAV VA Bitatisti Statisti 3 4 1 1 3 4 1 1 3 4 1 1 3 2 3 2 1 3 2 1 2 0 0 0 0 1 1	In Painl 32 34 5 L 12 3 2 3 1 1 2 2 3 1 1 2 0 1	TP 4 11 8 55 1 0 4 0 0 0 0	A 0 1 1 1 1 0 0 0 0 0 0 0 0	hance 7 10 4 time 5 - 3 1 5 - 3 1 5 - 3 1 5 - 3 1 6 - 3 1 7 3 1 7 - 3 1 - 3 1 7 - 3 1 - 3 1 - 3 1 - 3 1 - 3 1 - 3 1 - 3 1 - 3 1 -	Blk Blk 0 0 0 0 0 0 0 0 0 0 0 0 0 0 0 0 0 0 0	st sak 5 5 5 7 7 7 7 7 7 7 7 7 7 7 7 7 7 7 7	Min 10 29 Min 19 33 27 33 17 12 21 8 1 9
Applicials: Ron Groover, Bill Covington, rechnical fouls: Davidson-None. Virgin Score by periods 1st Davidson 29 virginia 37 ast FG - DAV 2nd-00:36, VA 2nd-01:41. argest lead - DAV by 8 1st-11:54, VA by Avail ed or 11:54. VA led for 23:47. Gam Control 11:54. Official Basketball Box Scor Hampton vs Virginia 12/22/17 7 p.m. at Charlot Hampton 48 • 5-9 ## Player 2 28 DARNES, Trevond f 02 ARANES, Trevond g 03 CARLFLE, Jaekwon 00 04 THECKSTALL, Greg g 05 CARLFLE, Jaekwon 00 01 TRENT-STREET, Malique 03 03 CARVER, Trey 11 14 MOUSTON, Trey 24 20 LOBERT, Austin 9 WILSON-FISHER, C. 10	Jr., Jeren nia-None. 2nd Tc 31 € 43 € 21 2nd-05 e was tied e was tied e Gar tesville, Total FG-FGA 1-2 4-10 3-11 1-7 0-4 0-7 0-7 0-0 0-0 0-0 0-0 0-5	108. 108. 109.	FT-FTA 1-2 2-2 0-0 2-2 2-2 2-2 0-0 4-4 0-0 0-0 0-1 1-1	Reb Off I 1 0 2 1 1 1 1 0 0 0 1	Points DAV VA Statisti Statisti 3 4 1 1 1 3 1 2 1 2 0 0 1 1 1 2 0 0	In Paint 32 34 5 L 1 2 3 3 1 1 2 0 0 1 4	TP 4 11 5 5 5 5 1 1 0 4 0 0 4 0 0 7	A 0 1 1 1 0 0 0 0 0 0 0 0 0	hance 7 10 1 time 1 - 3 t 1 - 2 0 0 0 0 0 0 0 0 0 1 - 1 0 0 0 0 0 0 0 0 0 0 0 0 0 0 0 0 0 0 0	Blk 1 0 0 0 0 0 0 0 0 0 0 0 0 0 0 0 0 0 0	st sak 5 5 1 0 0 0 0 0 0 0 1 1 1 0 0 0 0 0 0 0	Bench 10 29 Min 19 33 27 33 17 12 21 8 1 9 12
opticials: Ron Groover, Bill Covington, rechnical fouls: Davidson-None. Virginitendance: 13910 Score by periods 1st Davidson 29 Davidson 29 Virginia 37 ast FG - DAV 2nd-00:36, VA 2nd-01:41. argest lead - DAV by 8 1st-11:54, VA by Availed for 11:54. VA led for 23:47. Gam Games Control Official Basketball Box Scord Hampton vs Virginia 12/22/17 7 p.m. at Charlot Hampton 48 • 5-9 ## Player 20 BARNES, Trevond f 0 MARCOW, Jernging g 41 HECKST, Kalin g 01 TRENT-STREET, Malique 02 CARLIYLE, Jaekwon 01 CARLER, Trey 11< HOUSTON, Trey	Jr., Jeren nia-None. 2nd Tc 31 € 43 & 21 2nd-05: e was tied e was tied e was tied FG-FGA 1-2 4-10 3-10 1-7 1-7 1-7 0-4 0-7 0-1 0-0 0-0	ny Mosier (08. for 04:10. The Tota 3-Ptr FG-FGA 1-1 1-3 2-4 1-2 0-1 0-1 0-0 0-0 0-0	FT-FTA 1-2 2-2 1-2 2-2 1-2 0-0 2-2 1-2 0-0 4-4 0-0	Reb Off I 1 0 2 1 1 1 1 0 0 0	Points DAV VA Bitatisti Statisti 3 4 1 1 3 4 1 1 3 4 1 1 3 2 3 2 1 3 2 1 2 0 0 0 0 1 1	In Painl 32 34 5 L 12 3 2 3 1 1 2 2 3 1 1 2 0 1	TP 4 11 8 55 1 0 4 0 0 0 0	A 0 1 1 1 1 0 0 0 0 0 0 0 0	hance 7 10 4 time 5 - 3 1 5 - 3 1 5 - 3 1 5 - 3 1 6 - 3 1 7 3 1 7 - 3 1 - 3 1 7 - 3 1 - 3 1 - 3 1 - 3 1 - 3 1 - 3 1 - 3 1 - 3 1 -	Blk Blk 0 0 0 0 0 0 0 0 0 0 0 0 0 0 0 0 0 0 0	st sak 5 5 5 7 7 7 7 7 7 7 7 7 7 7 7 7 7 7 7	Min 10 29 Min 19 33 27 33 17 12 21 8 1 9
Arright Service Servic	Jr., Jeren nia-None. 2nd Tc 31 € 43 € 21 2nd-05; e was tied e was tied FG-FGA 1-2 4-10 3-11 1-7 0-4 0-7 0-1 0-7 0-0 0-0 3-5 0-0 1-2	ny Mosier (1) (1) (1) (1) (1) (1) (1) (1)	FT-FTA 1-2 2-2 1-2 2-2 1-2 2-2 1-2 0-0 4-4 0-0 0-0 0-0 0-0 0-0 0-0	Reb Off I 1 0 1 1 1 1 1 1 0 0 0 1 1 0 0 0 3	Points DAV VA itatisti Def Tot 3 4 1 1 8 9 1 1 1 3 2 3 1 2 1 2 2 1 2 1 2 0 0 0 1 1 0 1 1 0 1 0 0 0 0 0 0 2 5	In Painting 32 34 E L E C PF 1 2 3 2 3 1 1 1 2 0 0 1 1 4 0 0	TP 4 11 5 5 5 5 1 0 4 0 0 4 0 0 7 0 3 	A 0 1 1 1 0 0 0 0 0 0 0 0 0 0 0 0 0	hance 7 10 4 time d - 3 1 - 3	Blk 1 0 0 0 0 0 0 0 0 0 0 0 0 0 0 0 0 0 0	st aak Stl 0 0 0 0 0 0 0 0 0 0 0 0 0 0 0 0 0 0 0	Min 10 29 Min 19 33 27 33 17 12 21 8 1 9 12 7 1
opticials: Ron Groover, Bill Covington, echnical fouls: Davidson-None. Virgiu ttendance: 13910 Score by periods 1st Javidson 29 Javidson 29 Jirginia 37 ast FG - DAV 2nd-00:36, VA 2nd-01:41. argest lead - DAV by 8 1st-11:54, VA by Avile df or 11:54, VA led for 23:47. Gam Virginia 137 Tampton vs Virginia 12/22/17 7 p.m. at Charlot Hampton 48 • 5-9 ## Player 2 20 BARNES, Trevond f 21 SARNES, Trevond f 22 FBHER, Kalin g 23 FISHER, Kalin g 24 COLBERT, Austin 3 25 CARLIYLE, Jaekwon 1 26 CARLERT, Frey 1 11 HOUSTON, Trey 2 24 COLBERT, Austin 3 31 WILSON-FISHER, C. 33 BRACEY, Lysander 45 MARSHALL III, Eugene Team Team Totals Team	Jr., Jeren nia-None. 2nd Tc 31 € 43 € 21 2nd-05: e was tied e was tied e was tied FG-FGA 1-2 4-10 3-16 -7 0-7 0-7 0-7 0-7 0-7 1-2 14-54	stal i0 i1 1-3 2-4 1-2 0-1 0-0 0-0 0-0 0-0 0-0 1-2 7-16	FT-FTA 1-2 2-2 1-2 2-2 1-2 -0 0-0 1-1 0-0 0-0 13-15	Reb Off I 1 0 1 1 1 1 1 1 1 0 0 0 1 1 0 0 1 1 0 0 1 1 0 0 1 1 0 0 1 1 1 0 0 2 1 1 1 0 0 0 1 1 1 1	Points DAV VA Bitatisti Counds Def Tot 3 4 1 1 3 2 3 4 1 3 2 3 4 1 3 2 1 2 0 0 0 1 1 1 0 1 0 1 1 0 1 0 0 0 0 0 2 5 21 32	In Painting 32 34	TP TP 4 11 5 5 1 0 4 0 0 7 0	A 0 1 1 1 0 0 0 0 0 0 0 0 0 0 0 0 0	hance 7 10 1 time 1 - 3 t 1 - 2 0 0 0 0 0 0 0 1 - 2 0 0 0 0 1 - 2 0 0 0 0 0 1 - 2 0 0 0 0 0 0 0 0 0 0 0 0 0 0 0 0 0 0 0	Blk 1 0 0 0 0 0 0 0 0 0 0 0 0 0 0 0 0 0 0	st ak 2 5 1 0 0 0 0 0 0 0 0 0 0 0 0 0 0 0 0 0 0	Min 10 29 Min 19 33 27 33 17 12 21 8 1 9 12 7 1 200
Anticipality Score by periods 1st Score by periods 1st Davidson 29 Syridson 29 Virginia 37 ast FG - DAV 2nd-00:36, VA 2nd-01:41, vA by argest lead - DAV by 8 1st-11:54, VA by Avy led for 11:54, VA led for 23:47, Gam Official Basketball Box Scor Hampton 48 e 5-9 ## Player 20 BARNES, Trevond 7 MARROW, Jermaine 95 MITCHELL, Akim 92 93 94 95 96 97 98 99 90 91 92 93 94 94 95 91 92 93 94 94 95 95 96 97 98 99 99 <	Jr., Jeren nia-None. 2nd Tc 31 € 43 € 21 2nd-05: e was tied e was tied e was tied FG-FGA FG-FGA 1-2 4-10 3-11 1-7 0-4 0-7 0-1 0-0 3-5 0-0 1-2 14-54 d half: 2-	stal i0 i1 1-3 2-4 1-2 0-1 0-0 0-0 0-0 0-0 0-0 1-2 7-16	FT-FTA 1-2 2-2 1-2 2-2 1-2 2-2 1-2 2-2 1-2 2-2 1-2 2-2 1-2 0-0 1-1 0-0 1-1 0-0 1-1 0-0 1-1 0-0 1-1 0-0 1-1 0-0 1-1 0-0 1-1 0-0 1-1 0-0 0-0 1-1-15 5% Gara % Gara	Reb Off I 1 0 1 1 1 1 1 1 1 0 0 0 1 1 0 0 0 1 1 0 0 0 1 1 0 0 0 1 1 0 0 0 1 1 1 1 1 0 0 1	Points DAV VA itatisti ounds <u>bef Tot</u> 3 4 4 1 1 8 9 1 1 3 2 3 1 2 1 3 2 1 2 1 2 1 2 0 1 1 0 1 0 1 0 1 0 0 0 2 5 21 32 2 4 5 4 5 4 5 4 5 4 5 4 5 4 5 4 5 4 5 4 5	In Paintain 32 34 5 L 1 1 2 3 3 1 1 1 2 0 1 1 1 2 3 3 1 1 1 2 0 1 1 1 1 2 3 3 1 1 1 2 0 0 1 1 4 0 0 1 1 4 0 0 0 1 2 0 0 5 .9% 8.8%	TP 4 11 5 5 5 5 1 0 4 0 0 4 0 0 7 0 3 	A 0 1 1 1 0 0 0 0 0 0 0 0 0 0 0 0 0	hance 7 10 4 time d - 3 1 - 3	Blk 1 0 0 0 0 0 0 0 0 0 0 0 0 0 0 0 0 0 0	st sak 2 5 5 5 7 7 7 7 7 7 7 7 7 7 7 7 7 7 7 7	Min 10 29 Min 19 33 27 33 17 12 21 8 1 9 12 7 1

				Total	3-Ptr		Reb	ooun	ds .							
##	Player			FG-FGA	FG-FGA	FT-FTA	Off	Def	Tot	PF	TP	Α	то	Blk	Stl	Min
21	Isaiah Wilkins		f	2-4	0-1	2-2	4	5	9	0	6	3	1	3	2	27
33	Jack Salt		с	1-2	0-0	2-3	1	1	2	3	4	0	2	0	0	12
00	Devon Hall		g	2-11	1-2	4-4	1	3	4	0	9	2	0	0	1	25
05	Kyle Guy		g	6-13	3-6	0-0	1	2	3	2	15	1	1	0	1	25
11	Ty Jerome		g	4-9	2-4	0-0	0	0	0	2	10	3	1	0	2	24
02	Justice Bartley			1-2	0-0	0-0	1	0	1	0	2	0	0	0	0	3
10	Trevon Gross Jr.			0-0	0-0	0-0	0	0	0	1	0	0	0	0	0	3
12	De'Andre Hunter			6-8	1-1	1-2	1	2	3	0	14	1	1	1	0	19
23	Nigel Johnson			3-5	1-2	2-5	1	1	2	1	9	4	0	0	1	21
24	Marco Anthony			0-2	0-1	0-0	0	3	3	0	0	0	1	1	0	7
25	Mamadi Diakite			2-4	0-0	2-2	1	4	5	3	6	0	0	0	0	22
30	Jay Huff			2-3	0-1	2-2	1	3	4	1	6	0	1	1	0	10
45	Austin Katstra			0-1	0-1	1-2	0	1	1	0	1	0	0	0	0	2
	Team						5	4	9							
	Totals			29-64	8-19	16-22	17	29	46	13	82	14	8	6	7	200
3FC	6 % 1st Half: 12-31 6 % 1st Half: 4-9 7 % 1st Half: 12-14	38.7% 44.4% 85.7%	2nc		-33 51.5 10 40.0 -8 50.0	% Gan	ne: 2 ne: 3 ne: 1	8-19	42	.3% .1% .7%						Deadball ebounds 3

Officials: Raymond E Jr. Styons, Michael Stephens, James Breeding Technical fouls: Hampton-HECKSTALL, Greg; CARVER, Trey. Virginia-Mamadi Diakite. Attendance: 13328

Score by periods	1st	2nd	Total
Hampton	25	23	48
Virginia	40	42	82

	In	Off	2nd	Fast	
Points	Paint	T/O	Chance	Break	Bench
HAM-M	10	6	6	0	15
VA	34	19	20	6	38
	-				
			- 4 times		
	Lea	id chan	qed - 4 tii	mes.	

Last FG - HAM-M 2nd-00:28, VA 2nd-01:26. Largest lead - HAM-M by 5 1st-12:13, VA by 39 2nd-01:26. HAM-M led for 07:02. VA led for 30:08. Game was tied for 02:50.

Official Basketball Box Score -- Game Totals -- Final Statistics Boston College vs Virginia 12/30/17 2 p.m. at Charlottesville, Va. (JPJ)

Boston College 58 • 10-4, 1-1

unds	Rebounds		3-Ptr	Total		-	
ef Tot PF TP A TO Blk Stl Min	Off Def Tot	FT-FTA	FG-FGA	FG-FGA		Player	##
5 6 2 4 0 4 0 0 28	156	0-0	0-3	2-8	f	Nik Popovic	21
8 8 3 0 1 0 1 1 38	088	0-0	0-0	0-1	f	Steffon Mitchell	41
9 9 2 5 1 5 1 0 40	099	0-0	1-5	2-10	g	Ky Bowman	00
5 6 2 29 1 3 1 0 40	1 5 6	3-3	2-7	12-22	g	Jerome Robinson	01
0 1 1 18 1 1 0 1 40	1 0 1	4-4	4-5	5-7	g	Jordan Chatman	25
0 0 1 2 0 0 0 0 14	0 0 0	0-0	0-2	1-4		Luka Kraljevic	13
0 4	4 0 4					Team	
7 34 11 58 4 13 3 2 200	7 27 34	7-7	7-22	22-52		Totals	
22 31.8% Rebounds		% Gam		d half: 12 d half: 5 d half: 4	2nc	G % 1st Half: 10-25 40.0% G % 1st Half: 2-10 20.0% ⊤ % 1st Half: 3-3 100.0	3FG FT
22 31.8% Re	ne: 7-22 31	% Gam	-12 41.7	d half: 5	2nc	G % 1st Half: 2-10 20.0%	3FG FT

Virginia 59 • 12-1, 1-0

	J ,														
			Total	3-Ptr		Rel	ooun	ds							
##	Player		FG-FG	A FG-FG	A FT-FTA	Off	Def	Tot	PF	TP	Α	T0	Blk	Stl	Min
21	Isaiah Wilkins	f	4-7	0-1	0-0	5	9	14	4	8	2	0	4	1	30
33	Jack Salt	с	3-3	0-0	0-0	3	1	4	0	6	1	0	2	1	31
00	Devon Hall	g	0-6	0-3	1-3	0	3	3	1	1	3	1	0	0	37
05	Kyle Guy	g	4-14	3-6	0-0	0	4	4	3	11	2	2	0	1	29
11	Ty Jerome	g	11-17	7 6-9	3-3	1	4	5	3	31	2	4	0	2	37
12	De'Andre Hunter		0-2	0-2	0-0	0	0	0	0	0	0	2	0	1	6
23	Nigel Johnson		1-7	0-2	0-0	0	1	1	0	2	0	0	0	1	14
25	Mamadi Diakite		0-2	0-0	0-0	1	1	2	1	0	0	0	0	0	16
	Team					0	0	0							
	Totals		23-58	3 9-23	4-6	10	23	33	12	59	10	9	6	7	200
3Fi F	G % 1st Half: 13-30 43.3% G % 1st Half: 4-13 30.8% T % 1st Half: 0-0 0.0%	6 2n 6 2n	d half:	5-10 50 4-6 66	.0% Gar .7% Gar		23-58 9-23 4-6	39	0.7% 0.1% 6.7%						Deadball Lebound: 0
Tec Atte	cials: James Luckie, Bill Covi hnical fouls: Boston College- endance: 14538	None	. Virginia	-None.	ns				_				_		
	ore by periods	1st		Total			Poin	te	In Paint	01 T/		2nd Chanc		ast eak	Bench
-	ston College	25	33	58			BC		16	14		10		0 0	2

X		N	lorth Ca	rolina vs	Totals Final Virginia tesville, V			_	A (-(
Last FG - BC 2nd-00:44, Largest lead - BC by 2 1 BC led for 01:38. VA led	st-08:22, VA by)5.				- 3 times ged - 4 ti		
Virginia	30	29	59		VA	16 20	14 7	10 9	2	2

ACC

Bench 9 20

North Carolina 49 • 12-4, 1-2 Total 3-Ptr

	rth Carolina 49 • 12-	-, -	_ Total	3-Ptr		Reb	oun	ds							
##	Player				FT-FTA				PF	TP	А	то	Blk	Stl	Min
15	Garrison Brooks	f	1-2	0-0	0-0	2	0	2	3	2	1	3	0	0	17
32	Luke Maye	f	2-10	1-2	1-3	3	5	8	0	6	0	2	1	0	32
01	Theo Pinson	g	0-3	0-1	4-4	0	2	2	0	4	1	2	0	2	27
02	Joel Berry II	g	7-17	3-8	0-0	2	6	8	2	17	2	2	0	2	34
24	Kenny Williams	g	4-9	3-6	0-0	1	3	4	0	11	3	0	0	1	32
03	Andrew Platek		0-0	0-0	0-0	1	1	2	1	0	0	1	0	0	3
04	Brandon Robinson		0-1	0-0	0-0	3	0	3	1	0	0	0	0	0	7
05	Jalek Felton		0-2	0-1	0-0	0	1	1	1	0	0	2	0	1	8
11	Shea Rush		0-0	0-0	0-0	0	1	1	0	0	0	1	0	0	1
13	Cameron Johnson		2-8	1-5	0-0	2	1	3	3	5	0	1	0	0	23
14	Kane Ma		0-0	0-0	0-0	0	0	0	0	0	0	0	0	0	1
21	Sterling Manley		0-2	0-0	4-4	4	3	7	1	4	0	3	0	0	12
22	Walker Miller		0-0	0-0	0-0	0	0	0	0	0	0	0	0	0	1
25	Aaron Rohlman		0-0	0-0	0-0	0	0	0	0	0	0	0	0	0	1
42	Brandon Huffman		0-0	0-0	0-0	0	0	0	0	0	0	0	0	0	1
	Team					1	0	1				2			
	Totals		16-54	8-23	9-11	19	23	42	12	49	7	19	1	6	200
3FG	6 % 1st Half: 9-28 32.1% 6 % 1st Half: 4-12 33.3% 7 % 1st Half: 6-7 85.7%	2nd	half: 4-	-26 26.9 -11 36.4 -4 75.0	% Gan		6-54 3-23 9-11	34	.6% .8% .8%						Deadball ebounds 1

Virginia 61 • 14-1, 3-0

	giilla 01 • 14-1, 5-0	,													
			Total	3-Ptr		Reb	oun	ds							
##	Player		FG-FGA	FG-FGA	FT-FTA	Off I	Def	Tot	PF	TP	А	то	Blk	Stl	Min
21	Isaiah Wilkins	f	3-7	0-2	0-0	1	5	6	2	6	1	2	3	0	34
33	Jack Salt	с	2-4	0-0	0-1	3	0	3	1	4	0	1	1	1	17
00	Devon Hall	g	6-8	4-4	0-0	0	2	2	0	16	7	2	1	2	35
05	Kyle Guy	g	2-10	1-6	2-2	0	3	3	1	7	2	1	0	0	33
11	Ty Jerome	g	3-9	2-6	0-0	1	2	3	2	8	5	2	0	1	35
02	Justice Bartley		0-0	0-0	0-0	0	0	0	0	0	0	0	0	0	1
10	Trevon Gross Jr.		0-1	0-1	0-0	0	0	0	0	0	0	0	0	1	1
12	De'Andre Hunter		4-8	0-2	2-4	3	4	7	1	10	0	0	0	0	18
23	Nigel Johnson		2-3	1-1	1-2	0	0	0	0	6	0	1	0	1	14
24	Marco Anthony		0-0	0-0	0-0	0	0	0	0	0	0	0	0	0	1
25	Mamadi Diakite		2-3	0-0	0-0	1	1	2	4	4	1	2	1	1	9
30	Jay Huff		0-0	0-0	0-0	0	0	0	0	0	0	0	0	0	1
45	Austin Katstra		0-0	0-0	0-0	0	0	0	0	0	0	0	0	0	1
	Team					1	3	4							
	Totals		24-53	8-22	5-9	10	20	30	11	61	16	11	6	7	200
3FC	5 % 1st Half: 14-30 46.7 5 % 1st Half: 4-10 40.0 F % 1st Half: 3-5 60.0	% 2nd		-23 43.5 -12 33.3 -4 50.0	3% Gan		4-53 3-22 5-9	36	.3% .4% .6%						Deadball ebounds 0

Officials: Roger Ayers, Les Jones, Pat Driscoll Technical fouls: North Carolina-None. Virginia-None. Attendance: 14401

Score by periods	1st	2nd	Total		In	Off	2nd
North Carolina	28	21	49	Points	Paint	T/O	Chance
Virginia	35	26	61	NC VA	14 18	25	12 7
Last FG - NC 2nd-07:11, VA Largest lead - NC by 5 1st- NC led for 05:55, VA led for	15:50, VA by :						- 3 time ged - 3 t



Official Basketball Box Score -- Game Totals -- Final Statistics Virginia vs Virginia Tech

4CC

PAGE 8

$\vee L$		01/03		<mark>ginia vs</mark> PM at Cass				urg, Va						
Virginia	a 78 • 13-1, 2-0													
			Total	3-Ptr	I		ound						اربع	
## Playe				FG-FGA		-	Def T	_				Blk	Stl	Mi
	on Hall	*	5-13 5-10	2-7 3-6	0-0 0-0	2	5 7	7 0		-		0	2	34
	e Guy erome	*	5-10	3-5	0-0	0	3	3 0				0	2	3
	ah Wilkins	*	1-6	0-1	0-0	1	5	6 4				2	3	24
	Salt	*	2-2	0-0	2-2	Ō	1	1 4				2	0	1
	ice Bartley		1-2	1-1	0-0	0	0	0 1				0	0	
	on Gross Jr.	-	0-0	0-0	0-0	0	0	0 0				0	0	
	Andre Hunter		5-8	2-4	2-3	1	3	4 2			0	0	0	24
23 Nige	el Johnson		2-4	1-1	1-2	0	0	0 1	. (5 2	2 2	0	0	1
24 Mare	co Anthony		0-0	0-0	0-0	0	0	0 1) ()	0	0	
25 Man	nadi Diakite		4-5	0-0	1-2	0	2	2 4	1 9	9 I	0	0	1	1
30 Jay			0-1	0-0	0-0	0	1	1 1				0	0	
	tin Katstra	_	0-0	0-0	0-0	0	0	0 0) (0 0	0 (0	0	
Tear			20.61	10.05	6.0	0	0	0			<u> </u>	4		201
Tota	115		30-61	12-25	6-9	4	27 3	31 18	5 70	3 18	36	4	9	20
3FG % 1s		2nd		-11 63.6	5% Gar	ne: 30	2-25	49.2%	D					eadt bou 3
FT % 1s	at Half: 2-4 50.0% • Tech 52 ● 11-4,			1-5 80.0)% Gar	ne: i	6-9	66.7%	D					5
VII GIIIIG	a rech 52 • 11-4,	, 0-2	Total	3-Ptr		Reb	ound	s						
## Playe			FG-FGA	FG-FGA		-	Def T	_		_		Blk	Stl	Mi
	lexander-Walker	*	1-1	0-0	1-2	0	3	3 2		3 (0	0	1
	in Robinson	*	3-9	1-3	5-6	0	4	4 1				0	0	2
	in Bibbs	*	2-8	0-3	0-0	0	3	3 1		-		0	0	3
	ned Hill	*	1-6	0-1	2-2	2	1	3 1				0	0	2
	y Blackshear Jr.	*	5-9	1-2	3-5	2	3	5 2				2	0	34
	e Jackson bissa Bede		1-3 0-1	0-1 0-0	2-2 0-0	0	1	1 0				0	0	-
	in Wilson		0-0	0-0	2-2	1	1	2 0		2 0		0	0	1
	Horne		1-2	0-0	0-0	Ō	2	2 0				Ő	ŏ	1
15 Chri	s Clarke		3-8	0-2	1-4	0	6	6 2		7 3		0	1	2
Tear	m					1	3	4						
Tota	als		17-47	2-12	16-23	6	27 3	33 10) 52	2 6	5 16	2	2	20
FG % 1s	t Half: 8-23 34.8%	2nd	I half: 9	-24 37.5	5% Gar	ne: 1	7-47	36.2%					De	adł
Technical 1 Attendanc Commonw	ealth Clash game.	irginia	a Tech-No					69.6%						
Technical 1 Attendanc Commonw Virginia is Score by	fouls: Virginia-None. Vi e: 5945 realth Clash game. ranked #8 in both the	AP ar	a Tech-No nd Coache 2nd Te	es Polls. otal				I	n	Off	2nd	Fa		
Technical I Attendanc Commonw Virginia is Score by Virginia	fouls: Virginia-None. Vi e: 5945 realth Clash game. ranked #8 in both the periods	AP ar 1st 37	a Tech-No nd Coache <u>2nd Te</u> 41 7	es Polls. otal 78			Points VA	I Pa 2	n int	T/O 23	Chanc 4	e Bre	eak B	32
Technical 1 Attendanc Commonw Virginia is Score by	fouls: Virginia-None. Vi e: 5945 realth Clash game. ranked #8 in both the periods	AP ar	a Tech-No nd Coache <u>2nd Te</u> 41 7	es Polls. otal				I Pa	n int	T/O	Chanc	e Bre	eak B	
Technical 1 Attendanc Commonw Virginia is <u>Score by</u> Virginia Virginia To Last FG - V. Largest lead	fouls: Virginia-None. Vi e: 5945 evalth Clash game. ranked #8 in both the periods ech A 2nd-00:28, VT 2nd-00: A VA by 33 2nd-03:55, '	AP ar AP ar 1st 37 25 10. VT Nor	a Tech-No nd Coache <u>2nd Te</u> 41 7 27 5 ne.	es Polls. otal 78 52			VA	I Pa 2	n int 6 6 Score	T/O 23 4 tied	Chanc 4	e Bre	eak E 2 3	32
Technical 1 Attendanc Commonw Virginia is Score by Virginia Virginia To Last FG - V. Largest lead	fouls: Virginia-None. Vi e: 5945 realth Clash game. ranked #8 in both the periods ech	AP ar AP ar 1st 37 25 10. VT Nor	a Tech-No nd Coache <u>2nd Te</u> 41 7 27 5 ne.	es Polls. otal 78 52			VA	I Pa 2	n int 6 6 Score	T/O 23 4 tied	Chanc 4 1 • 0 tim	e Bre	eak E 2 3	32
Technical 1 Attendanc Commonw Virginia is Score by Virginia Virginia To Last FG - V. Largest lead	fouls: Virginia-None. V e: 5945 realth Clash game. ranked #8 in both the periods ech a 2nd-00:28, VT 2nd-00:4 virginia-X 2nd-03:55, 93-20-355, 99:39. VT led for 00:00. G	AP ar AP ar 1st 37 25 10. VT Nor Same	a Tech-No nd Coache <u>2nd Te</u> 41 <u>2</u> 27 <u>5</u> ne. was tied f	es Polls. 78 52 for 00:21.		Totals	va vt Fin	I Pa 2 2	n int 6 6 Score Lead	T/O 23 4 tied	Chanc 4 1 • 0 tim	e Bre	eak E 2 3	32
Technical 1 Attendanc Commonw Virginia is Score by Virginia Virginia To Last FG - V. Largest lead	fouls: Virginia-None. V e: 5945 evalth Clash game. ranked #8 in both the periods ech A 2nd-00:28, VT 2nd-00: d - VA by 33 2nd-03:55, 99:39. VT led for 00:00. C	AP ar AP ar 1st 37 25 10. VT Nor Same ficial f	a Tech-No nd Coache <u>2nd Te</u> 41 <u>7</u> 27 <u>5</u> ne. was tied f Basketball	es Polls. otal 78 52 or 00:21.	e vs Vir	Totals	va vt Fina	I Pa 2 2 2 al Stati	n int 6 Score Lead	T/O 23 4 tied	Chanc 4 1 • 0 tim	e Bre	eak E 2 3	32
Technical I Attendanc Commonwy Virginia is Score by Virginia Virginia Virginia Virginia Virginia Valed for 3	fouls: Virginia-None. V e: 5945 evalth Clash game. ranked #8 in both the periods ech A 2nd-00:28, VT 2nd-00: d - VA by 33 2nd-03:55, 99:39. VT led for 00:00. C	AP ar 1st 37 25 10. VT Noro Same ficial I	a Tech-No nd Coache <u>2nd Te</u> 41 <u>7</u> 27 <u>5</u> ne. was tied f Basketball	es Polls. otal 78 52 or 00:21. I Box Scorr yracuse	e vs Vir	Totals	va vt Fina	I Pa 2 2 2 al Stati	n int 6 Score Lead	T/O 23 4 tied	Chanc 4 1 • 0 tim	e Bre	eak E 2 3	32
Technical I Attendanc Commonwy Virginia is Score by Virginia Virginia Virginia Last FG - V, Largest lead VA led for 3 Syracus	fouls: Virginia-None. V e: 5945 realth Clash game. ranked #8 in both the periods ech A 2nd-00:28, VT 2nd-00: d - VA by 33 2nd-03:55, g9:39. VT led for 00:00. C Off 01, see 61 • 12-5, 1-3	AP ar 1st 37 25 10. VT Noro Same ficial I	a Tech-No nd Coache <u>2nd To</u> 41 <u>7</u> 27 <u>2</u> ne. was tied f Sasketball S /18 8 p	es Polls. 78 52 or 00:21. I Box Scorr yracuse b.m. at (e vs Vir Charlot	Totals ginia tesvi	Fina ille,	I Pa 2 2 2 al Stati	n int 6 5 Score Lead	T/O 23 4 tied chang	Chanc 4 1 - 0 tim ed - 0	es. times	eak E	32
Technical I Attendance Commonw Virginia is Score by Virginia Virginia Virginia Tirginia Virginia Last FG - V. Last FG - V. Syracus ## Playe	fouls: Virginia-None. V e: 5945 realth Clash game. ranked #8 in both the periods ech A 2nd-00:28, VT 2nd-00: d - VA by 33 2nd-03:55, 99:39. VT led for 00:00. C Off 01, see 61 • 12-5, 1-3 er	AP an AP an 1st 37 25 10. VT Noio Same ficial I / 09,	a Tech-No and Coache <u>2nd To</u> 41 <u>7</u> 27 <u>2</u> ne. was tied f Basketball S /18 8 p Total FG-FGA	es Polls. or 00:21. Box Scorr yracuse J.m. at (3-Ptr FG-FGA	e vs Vir Charlot	Totals ginia tesvi Reb	va vT Fina ille, ound Def T	I Paa 2 2 2 al Stati Va. (, S ot PI	n 6 6 Score Lead stics JPJ)	T/O 23 4 tied chang	Chanc 4 1 - 0 tim ed - 0	es. times	stl	32 15
Technical I Attendanc. Commonw Virginia Is Virginia Is Virginia Tu Virginia Tu Last FG - V. Largest leac VA led for 3 Syracus # Play(02 Matt	fouls: Virginia-None. V e: 5945 realth Clash game. ranked #8 in both the periods ech A 2nd-00:28, VT 2nd-00: A 2nd-00:28, VT 2nd-00: 4 - VA by 33 - VT led for 00:00. C Off 01, see 61 • 12-5, 1-3 er thew Moyer	AP ar AP ar 1st 37 25 10. VT Noro Same ficial E / 09, f	a Tech-Nc nd Coache <u>2nd Tr</u> 41 2 27 <u>2</u> ne. was tied f Basketball S /18 8 p Total FG-FGA 2-3	es Polls. otal 78 52 or 00:21. Box Scorr yracuse J. Ptr FG-FGA 0-1	e vs Vir Charlot FT-FTA 2-2	Totals ginia tesvi Reb Off I 3	va vT ille, ound Def T 2	I Paa 2 2 2 2 al Stati Va. (.	n 6 6 Score Lead Stics JPJ)	T/O 23 4 tied chang	Chanc 4 1 - 0 tim ed - 0	es. times Blk 1	Stl	32 15
Technical I Attendanc. Commonw Virginia is Score by Virginia I Virginia Ti Largest lead VA led for 3 Syracus ## Playe 02 Matti 11 Osh	fouls: Virginia-None. V e: 5945 realth Clash game. ranked #8 in both the periods ech A 2nd-00:28, VT 2nd-00:5 d - VA by 33 2nd-03:55, 9;:39. VT led for 00:00. C Off 01, see 61 • 12-5, 1-3 er thew Moyer ae Brissett	AP an AP an 1st 37 25 10. VT Noor Same ficial E / 09, f f f	a Tech-No and Coache 2nd Tr 41 7 27 8 me. was tied f Basketball Sasketball FG-FGA FG-FGA 2-3 5-15	es Polls.	FT-FTA 2-2 4-5	Totals rginia tesvi Reb Off I 3 2	va vT Fina ille, ' ound Def T 2 6	al Stati 5 5 8 2 2 2 2 2 2 2 2 2 2 2 2 2 2 2 2 2	n int - 6 6 5 stics JPJ)	T/O 23 4 tied chang 5 6 6	Chance 4 1 - 0 tim ed - 0 - 0 - 0 - 0 - 0 - 0 - 0 - 0	Blk 1	Stl 1 2	32 15 Mi 3 3
Supersonal and the second seco	fouls: Virginia-None. V e: 5945 realth Clash game. ranked #8 in both the periods ech A 2nd-00:28, VT 2nd-00: d - VA by 33 2nd-03:55, 99:39. VT led for 00:00. C Off 01, see 61 • 12-5, 1-3 er thew Moyer ae Brissett chal Chukwu	AP an 1st 37 25 10. VT Noisame ficial E / 09, f f f c	a Tech-No nd Coache 41 7 27 8 was tied f Basketball S/18 8 p Total FG-FGA 2-3 5-15 4-6	es Polls.	FT-FTA 2-2 4-5 1-2	Totals rginia tesvi Off I 3 2 10	Fina iille, ' oound Def T 2 6 6	al Stati 5 5 3 8 2 5 3 16 2	n int 6 6 Score Lead	T/O 23 4 tied d chang	Chance 4 1 - 0 tim ed - 0 - 0 - 0 - 0 - 0 - 0 - 0 - 0	Blk 1 2	Stl 2 5 5 1 2 0	32 15 Mi 3 3
Second Se	fouls: Virginia-None. V e: 5945 realth Clash game. ranked #8 in both the periods ech A 2nd-00:28, VT 2nd-00: 4 VA by 33 Znd-03:55, 19:39. VT led for 00:00. C Off 01, see 61 • 12-5, 1-3 er thew Moyer ae Brissett chal Chukwu k Howard	AP an 1st 37 25 10. VT Noisame ficial I f f f f f c g	a Tech-Nc and Coache <u>2nd</u> Tr 41 <u>5</u> 27 <u>5</u> ne. was tied f Basketball Sasketball FG-FGA 2-3 5-15 4-6 6-20	es Polls. otal 78 52 or 00:21. Box Scon yracuss b.m. at (3-Ptr FG-FGA 0-1 2-4 0-1 2-4 0-1 2-4 0-1 2-4	FT-FTA 2-2 4-5 1-2 2-2	Totals ginia tesvi Off I 3 2 10 1	Fina ound Def T 2 6 6 2	al Stati Va. (, 5 5 16 2 3 1	n int 6 6 Score Lead stics JPJ)	T/O 23 4 tied change 5 6 6 7	Chance 4 1 - 0 tim ed - 0 - 0 - 0 - 0 - 0 - 0 - 0 - 0	Blk Blk 1 1 2 1	Stl 2 3 5 1 2 0 0	32 15 Mi 3 3 3 3 3
Supersonal and the second seco	fouls: Virginia-None. V e:: 5945 eraith clash game. ranked #8 in both the periods ech 4 2nd-00:28, VT 2nd-00 - VA by 33 2nd-03:55, 9::39. VT led for 00:00. C Off 01, see 61 • 12-5, 1-3 er thew Moyer ae Brissett chal Chukwu k Howard s Battle	AP an 1st 37 25 10. VT Noisame ficial E / 09, f f f c	a Tech-No nd Coache 41 7 27 2 27 2 me. was tied f Basketball S /18 8 p Total FG-FGA 2-3 5-15 4-6 6-20 6-16	es Polls.	FT-FTA 2-2 4-5 1-2 2-2 0-0	Totals ginia tesvi Off I 3 2 10 1 1	VA VT ound Def T 2 6 6 2 4	I I Pa 2 2 2 2 2 2 2 2 2 2 2 2 2 2 2 2 2 2	n int 6 6 Score Lead stics JPJ) (2 1 (2 1 (2 1 (2 1 (2 1 (2 1 1 2 5 1 2	P A 5 (6) 7	Chance 4 1 - 0 tim ed - 0 0 1 0 0 1 0 0 1 0 0 1 0 0 1 0 0 1 0 0 1 0 0 1 0 0 0 0 0 0 0 0 0 0 0 0 0	Blk Blk 1 2 1 0	Stl 1 2 0 0 2	32 15 Mi 3 3 3 3 3 3
Supersonal and the second seco	fouls: Virginia-None. V e: 5945 realth Clash game. ranked #8 in both the periods ech A 2nd-00:28, VT 2nd-00: d - VA by 33 2nd-03:55, gr:39. VT led for 00:00. C for 01, see 61 • 12-5, 1-3 er thew Moyer ae Brissett chal Chukwu k Battule rard Washington	AP an 1st 37 25 10. VT Noisame ficial I f f f f f c g	a Tech-NG and Coache 2nd Te 41 T 27 E ne. was tied f Basketball S /18 8 p Total FG-FGA 2-3 5-15 4-6 6-20 6-16 0-0	es Polls. or 00:21. Box Scorr yracuse .m. at (3-Ptr FG-FGA 0-1 2-4 0-0 4-9 0-0 4-9 0-0	E vs Vir Charlot 2-2 4-5 1-2 2-2 0-0 0-0	Totals ginia tesvi Off I 3 2 10 1 1 1 0	vA vT oound Def T 2 6 6 2 4 0	I Pa Pa 2 2 2 2 2 2 2 2 2 2 2 2 2 2 2 2 2 2 2	n 66 Score Lead	T/O 23 4 titled chang 5 6 6 6 6 7 1 3 3 1 2 1 0 0 0	Chance 4 1 - 0 tim ed - 0 0 1 0 1 0 1 0 1 0 1 0 1 0 1 0 0 1 0 0 1 0 0 0 0 0 0 0 0 0 0 0 0 0	Blk Blk 1 1 2 1 0 0	Stl 1 2 0 0 2 1 1	32 15 Mi 3 3 3 3 3 3
Sore by Signal States Signal States Signal States Syracus Syracus # Playu 02 Matt 11 Osh 13 Pasc 23 Fran 25 Tyus 10 How 21 Mart	fouls: Virginia-None. V e: 5945 realth Clash game. ranked #8 in both the periods ech A 2nd-00:28, VT 2nd-00: 4 - VA by 33 2nd-03:55, 3 99:39. VT led for 00:00. C Off 01, see 61 • 12-5, 1-3 er thew Moyer ae Brissett chal Chukwu ik Howard s Battle rard Washington ek Dolezaj	AP an 1st 37 25 10. VT Noisame ficial I f f f f f c g	Total FG-FGA 2-3 5-15 4-6 6-20 6-16 0-0	es Polls.	FT-FTA 2-2 4-5 1-2 2-2 0-0 0-0 0-0	Totals ginia tesvi Off I 3 2 10 1 1 1 0 0	Fin: a iille, ' ound Def T 2 6 6 2 2 4 0 0	I Para 2 2 2 2 2 2 2 2 2 2 2 2 2 2 2 2 2 2	n int	T/O 23 4 titled chang 5 6 6 6 7 1 3 1 2 1 1 0 0 0 0 0 0 0 0 0 0 0 0 0 0 0 0	Chance 4 1 - 0 tim ed - 0 - 0 - 0 - 0 - 0 - 0 - 0 - 0	Blk Blk 1 1 2 1 0 0 0	Stl 1 2 0 0 2 1 0	32 15 Mi 3 3 3 3 3 1
Syracus ## Playt 02 Mattin Syracus ## Playt 02 Mattin 11 Oshi 13 Pasc 23 Fran 25 Tyus 10 How 21 Martin 25 Tyus 10 How 21 Martin 25 Syracus 21 Fran 25 Tyus 21 Martin 25 Syracus 21 Fran 25 Tyus 21 Martin 25 Syracus 21 Fran 23 Fran 25 Tyus 21 Martin 25 Syracus 21 Fran 25 Tyus 21 Martin 25 Syracus 25 Syracus 26 Syracus 27 Syracus 27 Syracus 28 Syracus 28 Syracus 28 Syracus 29 Syracus 29 Syracus 29 Syracus 20 Syracus 2	fouls: Virginia-None. V e:: 5945 eraith Clash game. ranked #8 in both the periods ech A 2md-00-28, VT 2md-00. d - VA by 33 2nd-03:55, 9::39. VT led for 00:00. c 0ff 01, se 61 • 12-5, 1-3 er thew Moyer ae Brissett chal Chukwu k Howard s Battle rard Washington ek Dolezaj rama Sidibe	AP an 1st 37 25 10. VT Noisame ficial I f f f f f c g	a Tech-NG and Coache 2nd Te 41 T 27 E ne. was tied f Basketball S /18 8 p Total FG-FGA 2-3 5-15 4-6 6-20 6-16 0-0	es Polls. or 00:21. Box Scorr yracuse .m. at (3-Ptr FG-FGA 0-1 2-4 0-0 4-9 0-0 4-9 0-0	E vs Vir Charlot 2-2 4-5 1-2 2-2 0-0 0-0	Totals ginia tesvi Off I 3 2 10 1 1 1 0 0 0 0	Fin: a iille, ' ound Def T 2 6 6 2 2 4 0 0 0	I Pa Pa 2 2 2 2 2 2 2 2 2 2 2 2 2 2 2 2 2 2 2	n int	T/O 23 4 titled chang 5 6 6 6 6 7 1 3 3 1 2 1 0 0 0	Chance 4 1 - 0 tim ed - 0 - 0 - 0 - 0 - 0 - 0 - 0 - 0	Blk Blk 1 1 2 1 0 0	Stl 1 2 0 0 2 1 1	32 15 Mi 3 3 3 3 3 1
Sore by Signal States Signal States Signal States Syracus Syracus # Playu 02 Matt 11 Osh 13 Pasc 23 Fran 25 Tyus 10 How 21 Mart	fouls: Virginia-None. V e: 5945 realth Clash game. ranked #8 in both the periods ech A 2nd-00:28, VT 2nd-00:6 d - VA by 33 2nd-03:55, g:g:39. VT led for 00:00. C fig: 39:39. VT led for 00:00. C fig: 30. C fig: 30	AP an 1st 37 25 10. VT Noisame ficial I f f f f f c g	a Tech-No and Coache 41 T 27 S 7 S 7 S 7 S 7 S 7 S 7 S 7 S 7 S 7 S	es Polls. or 00:21. Box Scorr yracuse .m. at (3-Ptr FG-FGA 0-1 2-4 0-0 4-9 0-7 0-0 0-0 0-0	FT-FTA 2-2 4-5 1-2 2-2 0-0 0-0 0-0	Totals gginia tesvi Off I 3 2 10 1 1 1 0 0 0 0 2	VA VT Fina a iiile, ' o o o o o o o o o o o o o o o o o o o	al Stati S S T S S S S S S S S S S S S S	n int 6 6 5 5 5 5 5 1 2 1 2 1 2 2 1 2 2 2 2 2 2 2	T/O 23 4 e tied chang 5 (5 (9 1 3 1 2 1 0 (0 (0 (0 (A TO A TO	Blk Blk 1 1 2 1 0 0 0	Stl 1 2 0 0 2 1 0 0 0 2	Mi 33 33 34 35 35 36 37 37 37 37 37 37 37 37 37 37 37 37 37
Technical I Attendance Commonw Virginia Is Score by Virginia Virgi	rouls: Virginia-None. V e: 5945 realth Clash game. ranked #8 in both the periods ech A 2nd-00:28, VT 2nd-00: 4 VA by 33 2nd-03:55, 19:39. VT led for 00:00. C Off 01, se 61 • 12-5, 1-3 er thew Moyer ae Brissett chal Chukwu ik Howard s Battle rard Washington ek Dolezaj rama Sidibe m ils tt Half: 10-26 38.5%	AP ar 1st 1st 37 25 10. VT Norosome ficial I f f f f c g g 2nd	Total FG-FGA 2-3 5-15 4-6 0-0 0-0 0-0 0-16 0-10 0-16 0-16 0-16 0-16 0-10 0-10 0-10 0-10 0-10	es Polls.	FT-FTA 2-2 4-5 1-2 2-2 0-0 0-0 0-0 0-0 0-0 9-11	Totals ginia tesvi 0ff I 3 2 10 1 1 1 0 0 0 2 19 me: 22	VA VT Fina a iiile, ' 0 0 0 2 2 4 0 0 0 0 2 2 2 4 0 0 0 2 2 2 4 3-60	al Stati S S Tot Pl S S Cot Pl S S Cot Pl S S Cot Pl S Cot Pl S Cot Pl S C C C C C C C C C C C C C	n 6 6 stics JPJ) = TI 3 (0 2 (1 2 (1 2 (1 2 (1 2 (1 2 (1 2 (1 2 (1	T/O 23 4 e tied chang 5 (5 (9 1 3 1 2 1 0 (0 (0 (0 (A TO A TO	Blk 1 1 2 1 0 0 0 0	Stl 1 2 3	Mi 33 39 39 31 30 31 31 31 31 31 31 31 31 31 31 31 31 31
Technical I Attendance Commonw Virginia Is Score by Virginia T Virginia Virginia T Last FG - V. Largest lead Valed for 3 Valed	fouls: Virginia-None. V e:: 5945 realth Clash game. ranked #8 in both the periods ech A 2nd-00-28, VT 2nd-00. d - VA by 33 2nd-03:55, 9:39. VT led for 00:00. c Off 01, se 61 • 12-5, 1-3 er thew Moyer ae Brissett chal Chukwu k Howard s Battle gard Washington ek Dolezaj rama Sidibe m bls t Half: 10-26 38.5% t Half: 2-2 100.0	AP au 1st 137 25 10. VT Noisame ficial I f f f f f f f f 2 2 2 2 2 2 2 2 2 2 2 2 2	a Tech-No and Coache 2nd Te 41 2 27 2 me. was tied f Basketball FG-FGA FG-FGA 5-15 4-6 6-20 6-16 0-0 0-0 1-6 2-3 5-15 4-6 6-20 0-16 0-0 0-0 1-6 1-2 1-2 1-2 1-2 1-2 1-2 1-2 1-2	es Polls. or 00:21. Box Scorr yracuse .m. at (3-Ptr FG-FGA 0-1 2-4 0-0 4-9 0-7 0-0 0-0 0-0 0-0 0-0 6-21	E vs Vir Charlot 2-2 4-5 1-2 2-2 0-0 0-0 0-0 0-0 0-0 0-0 0-0 9-11 2% Gar % Gar	Totals ginia tesvi Off I 3 2 10 1 0 0 0 2 19	VA VT ound Def T 2 6 6 2 2 4 0 0 0 2 2 2 4 3-60 5-21	I Para 2 2 2 2 al Stati 5 S 5 S 5 S 5 S 3 S 5 S 5 S 0 Q 1 4 4	stics = Ti 3 (0 2 (2 1 18 5 12 1 (2 2 (1 2 (1 2 (1) 2 (1) 2 (1) 3 (T/O 23 4 e tied chang 5 (5 (9 1 3 1 2 1 0 (0 (0 (0 (A TO A TO	Blk 1 1 2 1 0 0 0 0	Stl 1 2 3	Mi 33 39 39 31 30 31 31 31 31 31 31 31 31 31 31 31 31 31
Technical I Attendance Commonw Virginia Is Score by Virginia T Virginia Virginia T Last FG - V. Largest lead Valed for 3 Valed	fouls: Virginia-None. V e: 5945 realth Clash game. ranked #8 in both the periods ech A 2nd-00:28, VT 2nd-00 - VA by 33 2nd-03:55, 9:39. VT led for 00:00. C Off 01, se 61 • 12-5, 1-3 er thew Moyer ae Brissett chal Chukwu k Howard s Battle ard Washington ek Dolezaj rama Sidibe m ls tt half: 10-26 38.5%	AP au 1st 137 25 10. VT Noisame ficial I f f f f f f f f 2 2 2 2 2 2 2 2 2 2 2 2 2	a Tech-No and Coache 41 2 27 5 3asketball FG-FGA 5-15 4-6 6-20 6-16 0-0 0-0 0-0 23-60 1 half: 13 1 half: 7	Box Score or 00:21. Box Score yracuse	E vs Vir Charlot 2-2 4-5 1-2 2-2 0-0 0-0 0-0 0-0 0-0 0-0 0-0 9-11 2% Gar % Gar	Totals ginia tesvi Off I 3 2 10 1 1 1 0 0 0 2 19 ne: 2 19 ne: 9	Fina a iille, f ound Def T 2 6 6 6 2 2 4 0 0 0 2 2 2 4 0 0 0 2 2 2 4 0 0 0 2 2 2 4 0 0 0 2 2 2 4 0 0 0 2 2 2 4 0 0 0 5 1 1 1 1 1 1 1 1 1 1 1 1 1 1 1 1	I Part 2 2 2 2 2 2 2 2 2 2 2 2 2 2 2 2 2 2 2	stics = Ti 3 (0 2 (2 1 18 5 12 1 (2 2 (1 2 (1 2 (1) 2 (1) 2 (1) 3 (T/O 23 4 e tied chang 5 (5 (9 1 3 1 2 1 0 (0 (0 (0 (A TO A TO	Blk 1 1 2 1 0 0 0 0	Stl 1 2 3	Mi 33 39 39 39 39 39 39 39 39 39 39 39 39
Technical I Attendance Commonw Virginia Is Score by Virginia Ti- Virginia Ti- Last FG - V. Last	fouls: Virginia-None. V e: 5945 realth Clash game. ranked #8 in both the periods ech A 2nd-00:28, VT 2nd-00: 4 VA by 33 2nd-03:55, 19:39. VT led for 00:00. C Off 01, se 61 • 12-5, 1-3 er thew Moyer ae Brissett thal Chukwu k Howard s Battle rard Washington ek Dolezaj rarma Sidibe m thalf: 10-26 38.5% t Half: 10-26 38.5% t Half: 10-26 38.5%	AP au 1st 137 25 10. VT Noisame ficial I f f f f f f f f 2 2 2 2 2 2 2 2 2 2 2 2 2	a Tech-No and Coachu 2nd Tr 41 2 27 2 me. was tied f Basketball FG-FGA 2-3 5-15 4-6 6-20 6-16 0-0 0-0 0-0 23-60 1 half: 13 half: 2 half: 7 Total	es Polls. or 00:21. Box Scorr yracuse .m. at 0 3-Ptr FG-FGA 0-1 2-4 0-0 4-9 0-7 0-0 0-0 0-0 0-0 0-0 0-1 2-4 3-2tr 12-4 0-1 2-4 0-1 2-4 0-1 2-4 0-1 2-4 0-1 2-4 0-1 2-4 0-1 2-4 0-1 2-4 0-1 0-1 2-4 0-1 0-1 0-1 0-1 0-1 0-1 0-1 0-1	FT-FTA 2-2 4-5 1-2 2-2 0-0 0-0 0-0 0-0 9-11 2% Gar 3% Gar	Totals ginia tesvi 3 2 10 1 1 0 0 0 2 19 me: 2: 19 me: 2: 19 Reb	Fina a iiile, ' ooundd <u>Def T</u> 2 6 6 6 2 2 4 0 0 0 2 2 2 2 4 0 0 0 2 2 2 2 4 0 0 0 2 2 2 4 0 0 0 0	s s s s s s s s s s s s s s	n int 6 6 5 Score Lead stics JPJ) 5 12 5 12 5 12 5 12 5 12 5 12 5 12 5 12	T/O 23 4 the tied the	Chance 4 1 - 0 timed - 0 - 0 time	Blk 1 1 2 1 0 0 0 5	Stl 1 1 2 1 0 0 0 6 Date Date Re	Mi 33 39 39 39 39 39 39 39 39 39 39 39 39
Technical I Technical I Attendance Commonw Virginia Is Score by Virginia Virginia Ti Virginia Ti Last FG - V. Last FG - V. Last FG - V. Virginia Virginia ## Playu 02 Matt 13 23 14 15 16 17 28 18 19 29 11 OSh 12 7 13 7 14 15 16 17 18 18 19 10 10 110 111 123 124 111 111 111 111 123<	fouls: Virginia-None. V e: 5945 realth Clash game. ranked #8 in both the periods ech A 2nd-00:28, VT 2nd-00; 4 VA by 33 2nd-03:55, 19 39: VT led for 00:00. C Off 01, se 61 • 12-5, 1-3 er thew Moyer ae Brissett chal Chukwu k Howard s Battle rama Sidibe m als tt Half: 10-26 38.5% tt Half: 10-26 38.5% tt Half: 2-2 100.0 a 68 • 15-1, 4-0 er	AP ai 1st 37 25 10. VT Norsame ficial I f f f f f f c g g 2nd 2nd 2nd	Tech-Nc 2nd Ti 41 2 27 2 me. was tied f masketball S /18 8 p S Total FG-FGA FG-FGA 2-3 5-15 4-6 6-20 6-16 0-0 0-0 23-60 half: 13 half: 2 half: 2 half: 7 Total FG-FGA 7	es Polls.	evs Vir Charlot FT-FTA 2-2 4-5 1-2 2-2 0-0 0-0 0-0 9-11 2% 9-11 2% 6ar 1% Gar FT-FTA	Reb Off I 3 2 10 1 1 1 0 0 2 19 19 Re: 2 Reb Off I	Fina a iiile, ' ooundd <u>Def T</u> 2 6 6 6 2 2 4 0 0 0 2 2 2 2 4 0 0 0 2 2 2 2 4 0 0 0 2 2 2 4 0 0 0 0	al Stati S S S S S S S S S S S S S	n int 6 6 Score Lead	T/O 23 4 tied tied chang 5 (65 (9 1 3 1 1 3 1 3	Chance 4 1 - 0 timed - 0 - 0 - 0 - 0 - 0 - 0 - 0 - 0	Blk 1 1 1 0 0 0 5 Blk	Stl 1 1 2 0 0 2 1 0 0 6 Degree Stt Stt	32 15 Mi 33 39 39 39 39 39 39 39 39 39 39 39 39
Technical I Technical I Attendance Commonw Virginia Score by Virginia Store Store Virginia Virginia Virginia Virginia Store Virginia	fouls: Virginia-None. V e: 5945 realth Clash game. ranked #8 in both the periods ech 4 2md-00-28, VT 2md-00. 4 2md-00-28, VT 2md-00. 4 2md-00-28, VT 2md-00. 9:93. VT led for 00:00. c 0ff 01, se 61 • 12-5, 1-3 er thew Moyer ae Brissett chal Chukwu k Howard s Battle ard Washington ek Dolezaj rama Sidibe m uls ti Half: 10-26 38.5% ti Half: 2-2 100.0 a 68 • 15-1, 4-0 er ah Wilkins	AP ar 1st 1st 1st 1st 1o. VT Noiosame ficial I f f f f f f f f 2nd 2nd 2nd f f	Tech-Nc 2nd Tr 41 2 27 \$ was tied f \$ Basketball \$ FG-FGA \$ 5-15 4-6 6-20 \$ 0-0 0-0 23-60 \$ half: 1 half: 2 half: 2 Total \$ FG-FGA \$	es Polls. or 00:21. Box Scorr yracuse 	evs Vir Charlot FT-FTA 2-2 4-5 1-2 2-2 0-0 0-0 0-0 9-11 2% 6ar % Gar FT-FTA 0-1	Totals ginia tesvi 0ff I 3 2 10 1 0 0 0 11 0 0 11 0 0 2 19 ne: 2 ne: 9 Reb Off I 5	VA VT ound Def T 2 6 6 6 2 2 4 0 0 0 2 2 4 0 0 0 2 2 4 0 0 0 2 2 4 0 0 0 2 2 4 0 0 0 2 2 4 0 0 0 2 2 4 3 -601 1 9 -1111 -111 -1111 -	I I Pa 2 2 2 2 2 al Stati 3 Va. (. 5 5 5 8 2 16 2 3 1 0 1 0 1 0 1 38.3% 28.6% 81.8% 3 s ot ot 9	n int 6 6 5 Score Lead	T/O 23 4 tied tied change 5 (6 (9 1 3 1 2 1 1 3 1 3 1 3	Chance 4 1 - 0 timed - 0 - 0 timed - 0 - 0 - 0 - 0 - 0 - 0 - 0 - 0	Blk 1 1 1 2 1 0 0 0 0 5 5 Blk 2	Sttl I 1 2 0 0 2 1 0 0 6 Dr. Re Sttl 2 1 0 2 1 2 2 3 3	Mi 200 Mi 30 200 Paddt bou 2 Mi 30 200 Paddt bou 2
Sorre by Virginia is Score by Virginia is Score by Virginia Ti- Virginia Ti- Virginia Ti- Last FG - V. Last FG - V. Last FG - V. Last FG - V. Valed for 3 Syracus ## Play(02 Matti 11 Oshi 13 Pasc 23 Fran 25 Tyus 10 How 21 Marti 35 Boul Teat Tota FG % 1s 3FG % 1s 3	rouls: Virginia-None. V e: 5945 erealth Clash game. ranked #8 in both the periods ech A 2nd-00:28, VT 2nd-00: 4 - VA by 33 2nd-03:55, 19:39. VT led for 00:00. C 0ff 01, see 61 • 12-5, 1-3 er thew Moyer as Brissett chal Chukwu k Howard s Battle rard Washington ek Dolezaj rarda Sidibe m thalf: 10-26 38.5% t Half: 10-26 38.5% t Half: 10-26 38.5% t Half: 10-26 38.5% a 68 • 15-1, 4-0 er ah Wilkins t Salt	AP ar 1st 37 25 10. VT Nolo ame ficial I f f f f f f c g g g 2nd 2nd 2nd f c	a Tech-No and Coachi 2nd Ti 41 2 27 2 me. was tied f Basketball G-FGA 2-3 5-15 4-6 6-20 6-16 0-0 0-0 0-0 0-0 1 half: 13 half: 2 1 half: 7 Total FG-FGA 2-3 5-15 4-6 6-20 6-16 0-0 0-0 0-0 1 half: 12 1 half: 7 Total FG-FGA 2-3 1 half: 2 1 half: 12 1 half: 7 Total FG-FGA 2-3 1 half: 12 1 half: 13 1 half: 12 1 half: 12 1 half: 12 1 half: 12 1 half: 12 1 half: 12 1 half: 13 1 ha	es Polls. or 00:21. Box Scorr yracuse o.m. at 0 3-Ptr FG-FGA 0-1 2-4 0-0 4-9 0-0 0-0 0-0 0-0 6-21 3-Ptr FG-FGA 0-1 2-4 0-0 4-9 0-0 0-0 0-0 0-0 0-0 0-0 0-0 0	FT-FTA 2-2 4-5 1-2 2-2 0-0 0-0 0-0 9-11 2% Gar 3% FT-FTA 0-0 0-0 0-0 0-0 9-11 2% Gar FT-FTA 0-1	Totals ginia tesvi 0ff I 3 2 10 1 1 1 0 0 0 2 19 ne: 2 19 Reb I 5 1	va vr vr vr vr vr vr vr vr vr vr	s ot PI 38.39 5 ot PI 5 ot PI 5 ot PI 5 ot PI 5 ot PI 9 3 2	n int 56 66 stics JPJ) 3 (2 10 2 10 2 10 2 10 2 10 2 10 2 10 2 10	T/O 23 4 4 tied 4 tied 5 0 1 0 1 0 1 0 1 1 2	Chance 4 4 1 - 0 timed - 0 - 0 timed - 0 - 0 - 0 - 0 - 0 - 0 - 0 - 0	Blk 1 1 1 0 0 0 0 5 Blk 2 1	Stl I 1 2 0 0 6 Do Re Sttl 2 0 0	Mi 33 33 33 33 31 31 32 31 32 31 32 31 32 31 32 31 32 31 31 31 31 31 31 31 31 31 31 31 31 31
Technical I Technical I Attendance Commonw Virginia Score by Virginia ** Playe Virginia Virginia ** Virginia <	fouls: Virginia-None. V e: 5945 realth Clash game. ranked #8 in both the periods ech A 2nd-00:28, VT 2nd-00: 4 VA by 33 2nd-03:55, 39:39. VT led for 00:00. C Off 01, se 61 • 12-5, 1-3 er thew Moyer ae Brissett chal Chukwu ik Howard s Battle rama Sidibe m ils tt Half: 10-26 38.5% tt Half: 2-2 100.0 a 68 • 15-1, 4-0 er ah Wilkins : Salt on Hall	irginia AP ar 1st 225 10. VT Noios Same ficial I f f c g g g g 2nd 2nd 2nd 2nd 2nd 2nd	Tech-Nc 2nd T 41 2 41 2 27 2 me. was tied f Basketball S /18 8 p S /18 8 p S Total FG-FGA FG-FGA 2-3 5-15 4-6 6-20 6-16 0-0 0-0 23-60 half: 13 half: 2 1 FG-FGA 2-6 2-7 Total	es Polls. or 00:21. Box Score yracuse or. 00:21. Box Score yracuse or. 00:21. Box Score yracuse or. 00:21. FG-FGA 0-1 2-4 0-0 0-0 0-0 0-0 0-0 0-0 0-0 0	evs Vir Charlot FT-FTA 2-2 4-5 1-2 2-2 0-0 0-0 0-0 9-11 2% Gar 1% FT-FTA 0-1 0-0 8-8	Totals ginia ginia tesvi 0ff [3 2 10 1 0 2 19 ne: 2 Reb Off [5 1 1	VA VT ound Def T 2 6 6 2 2 4 0 0 2 2 2 4 0 0 2 2 2 4 0 0 2 2 2 4 0 0 2 2 2 4 0 0 0 2 2 2 4 0 0 0 2 2 4 0 0 2 2 4 6 5 21 1 1 9	al Stati Pa 2 2 2 2 2 2 2 2 2 2 2 2 2	n n init 6 6 6 Score 12 stics 12 1 1 2 1 3 4 2 1 3 4 2 1 3 4 2 1	T/O 23 4 4 tied change 5 0 65 0 12 1 12 1 12 1 11 3	Chance 4 1 - 0 timed - 0 - 0 time	Blk 11 12 10000 5 Blk 2 10000	Stl I 2 0 0 0 2 1 0 0 6 Dr. Re Sttl 2 1 2 0 1	Min 33 39 39 30 30 30 30 30 30 30 30 30 30 30 30 30
Technical I Technical I Attendance Commonw Virginia Score by Virginia Virginia Virginia Virginia Virginia Virginia Virginia Virginia Valed for 3 Syracus ## Play 02 Matt 11 02 12 23 13 24 14 05 14 05 15 Virginia 35 15 Virginia ## Play 21 23 33 30 20 Virginia ## Play 21 23 24 27	fouls: Virginia-None. V e: 5945 realth Clash game. ranked #8 in both the periods ech A 2nd-00:28, VT 2nd-00. A 2nd-00:28, VT 2nd-00. (01, se 61 • 12-5, 1-3 er thew Moyer ae Brissett chal Chukwu k Howard s Battle ard Washington ek Dolezaj rama Sidibe m uls t Haff: 10-26 38.5% t Haff: 10-26 38.5% t Haff: 2-2 100.0 a 68 • 15-1, 4-0 er ah Wilkins : Salt on Hall : Guy	irginia AP ar 1st 37 25 10. VT Nois ame ficial I f f f f f f f f f c g g g 2 nd 2nd 2nd 2nd 2nd 2nd 2nd 2nd 2nd 2n	a Tech-No and Coachi 2nd Ti 41 2 27 2 me. was tied f Basketball G-FGA 2-3 5-15 4-6 6-20 6-16 0-0 0-0 0-0 0-0 1 half: 13 half: 2 1 half: 7 Total FG-FGA 2-3 5-15 4-6 6-20 6-16 0-0 0-0 0-0 1 half: 12 1 half: 7 Total FG-FGA 2-3 1 half: 2 1 half: 12 1 half: 7 Total FG-FGA 2-3 1 half: 12 1 half: 13 1 half: 12 1 half: 12 1 half: 12 1 half: 12 1 half: 12 1 half: 12 1 half: 13 1 ha	es Polls. or 00:21. Box Scorr yracuse o.m. at 0 3-Ptr FG-FGA 0-1 2-4 0-0 4-9 0-0 0-0 0-0 0-0 6-21 3-Ptr FG-FGA 0-1 2-4 0-0 4-9 0-0 0-0 0-0 0-0 0-0 0-0 0-0 0	FT-FTA 2-2 4-5 1-2 2-2 0-0 0-0 0-0 9-11 2% Gar 3% FT-FTA 0-0 0-0 0-0 0-0 9-11 2% Gar FT-FTA 0-1	Totals ginia tesvi 0ff I 3 2 10 1 1 1 0 0 0 2 19 ne: 2 19 Reb 0 ff I 5 1	VA VT oound Def T 2 6 6 6 2 2 4 0 0 0 2 2 2 2 4 0 0 0 2 2 2 2 2 2	I Para 2 2 2 2 2 2 al Stati 5 5 5 16 2 5 5 0 1 4 1 41 1 38.39 2 3 2 7 1 7 2	n int	P # 4 tied tried tied change 1 5 0 5 0 1 3 8 2 1 3 8 2	Chance 4 1 0 0 timed - 0 0 1 0 0 0 1 0 0 0 0 0 0 0 0 0	Blk 1 1 1 0 0 0 0 5 Blk 2 1	Stl I 1 2 0 0 6 Do Re Sttl 2 0 0	Min 32 15 15 32 15 32 32 32 32 33 33 33 33 33 33 33 33 33
Technical I Technical I Attendance Commonw Virginia Is Score by Virginia Ti Virginia Ti Last FG - V. Last FG - V. Last FG - V. Valed for 3 Syracus ## Play(2 Matt 11 OSh 23 France 24 13 25 Tyus 10 10 Tota FG % 1s FF % 1s Safe % 1s FF % 1s Safe % 1s FF % 1s Varginia ## Play(21 21 21 21 21 21 22 23 24 25 21 23 24	fouls: Virginia-None. V e: 5945 realth Clash game. ranked #8 in both the periods ech A 2nd-00:28, VT 2nd-00: 4 VA by 33 2nd-03:55, 39:39. VT led for 00:00. C Off 01, se 61 • 12-5, 1-3 er thew Moyer ae Brissett chal Chukwu ik Howard s Battle rama Sidibe m ils tt Half: 10-26 38.5% tt Half: 2-2 100.0 a 68 • 15-1, 4-0 er ah Wilkins : Salt on Hall	irginia AP ar 1st 225 10. VT Noios Same ficial I f f c g g g g 2nd 2nd 2nd 2nd 2nd 2nd	Tech-Nc 2nd Tr 41 2 27 2 me. was tied f was tied f S /18 8 p F Total FG-FGA FG-FGA 2-3 5-15 4-6 6-20 6-16 0-0 0-0 23-60 1half: 13 1half: 12 1half: 2 1half: 2-6 1-2 2-6 1-2 1-2 6-14	es Polls. or 00:21. Box Scorr yracuse at 0 3-Ptr FG-FGA 0-1 2-4 0-0 4-9 0-7 0-0 0-0 6-21 8.2 3-Ptr FG-FGA 0-1 0-0 1-2 12 16.7 -12 16.7 -11 16.7 -12 16.7 -12 16.7 -12 16.7 -11 16.7 -1	E vs Vir Charlot FT-FTA 2-2 4-5 1-2 2-2 0-0 0-0 0-0 0-0 0-0 0-0 0-0 0-0 0	Totals ginia ginia Off I 3 2 10 1 0 0 1 0 2 10 1 0 2 Ine: 2 Reb Off I 5 1 1 0	VA VT ound Def T 2 6 6 2 2 4 0 0 2 2 2 4 0 0 2 2 2 4 0 0 2 2 2 4 0 0 2 2 2 4 0 0 0 2 2 2 4 0 0 0 2 2 4 0 0 2 2 4 6 5 21 1 1 9	I Para 2 2 2 2 2 2 al Stati 5 5 5 16 2 5 5 0 1 4 1 41 1 38.39 2 3 2 7 1 7 2	n 6 6 6 stics 1 3 6 2 1 5 1 2 1 2 1 3 2 3 2 1 1 2 1 3 2 2 1 2 2 2 2	T/O 23 4 4 tied 6 6 0 1 3 8 1 0 0 1 3 8 2 1 3 8 3 2 1 9 4	Chance 4 1 - 0 tim ed - 0 0 tim - 0 tim ed - 0 0 tim - 0 tim ed - 0 0 tim - 0 tim -	Blk 2 Blk 2 Bl	Stl I 1 2 1 0 0 0 6 Dr. Re Sttl 2 0 1 1 1	Mi 33 33 33 33 33 33 33 33 33 33 33 33 33
Technical I Technical I Attendance Commonw Virginia Score by Virginia	rouls: Virginia-None. V e: 5945 erealth Clash game. ranked #8 in both the periods ech A 2nd-00:28, VT 2nd-00: 4 VA by 33 2nd-03:55, 19:39. VT led for 00:00. C Off 01, see 61 • 12-5, 1-3 er thew Moyer as Brissett thal Chukwu k Howard s Battle rard Washington ek Dolezaj rarma Sidibe m tHalf: 10-26 38.5% t Half: 10-26 38.5% t Half: 10-26 38.5% t Half: 4-9 44.4% t Half: 10-26 38.5% t Half: 4-9 44.4% t Half: 10-26 38.5% t Half: 4-9 44.4% t Half: 5 Salt on Hall e Guy	irginia AP ar 1st 37 25 10. VT Nois ame ficial I f f f f f f f f f c g g g 2 nd 2nd 2nd 2nd 2nd 2nd 2nd 2nd 2nd 2n	a Tech-No and Coacha 2nd Tr 41 2 27 2 me. was tied f Basketball G-FGA 2-3 5-15 4-6 6-20 6-16 0-0 0-0 0-0 0-0 0-0 0-1 1 half: 13 half: 2-7 1 half: 2-7 6-14 2-7 6-14 3-11	es Polls. or 00:21. Box Scorr yracuse or 00:21. Box Scorr yracuse or 00:21. Box Scorr yracuse or 00:21. FG-FGA 0-1 2-4 0-0 4-9 0-7 0-0 0-0 0-0 6-21 3-Ptr FG-FGA 0-1 2-4 0-0 4-9 0-7 0-0 0-0 0-0 1-2 1-2 1-2 1-2 1-2 1-2 1-2 1-2	FT-FTA 2-2 4-5 1-2 2-2 0-0 0-0 0-0 9-11 2% Gar 8% FT-FTA 0-0 0-0 0-0 0-0 9-11 2% Gar 64 0-0 8-8 5-5 0-0	Totals ginia tesvi 0ff (3 2 10 1 1 0 0 2 19 0 0 1 1 0 0 2 2 10 1 1 1 0 0 2 2 10 1 1 1 0 0 0 2 19 10 1 1 1 0 0 0 2 10 1 1 1 1 0 0 1 1 1 1	VA VT \rightarrow Finite \rightarrow 0 \rightarrow 1 2 6 6 2 2 4 0 0 2 2 4 0 0 2 2 4 0 0 2 2 4 0 0 2 2 4 0 0 2 2 4 0 0 2 2 4 0 0 2 2 4 0 0 2 2 4 0 0 2 2 4 0 0 2 2 4 0 0 2 2 4 0 0 2 2 4 0 0 2 2 4 0 0 2 2 4 0 0 2 2 4 0 0 2 2 4 2 2 4 2 2 4 2 2 4 2 2 4 2 2 4 2 2 4 2 2 4 2 2 4 2 2 4 2 3-600 5-211 0 0 2 2 4 2 3 3 3 3 3 3 3 3	al Stati Va. (. s Pl 5 2 3 1 5 5 3 1 5 5 3 1 6 2 3 1 7 1 3 8.39 28.69 81.89 81	n 6 6 6 Score 1 3 6 2 1 5 1 4 1 5 2 6 1 6 1 7 6 6 1 2 2 4 1 2 2 4 1 2 2 4 1 2 2 4 1 2 2 3 4 3 2 3 1 3 2 3 1	T/O 23 4 4 tied 6 6 0 1 3 8 1 0 0 1 3 8 2 1 3 8 3 2 1 9 4	Chance 4 1 - 0 tim ed - 0 0 tim ed - 0 0 tim 0 0 0 0 0 0 0 0 0 0 0 0 0	Blk 1 1 1 2 1 0 0 0 0 5 5 Blk 2 1 0 0 0 0 0 0 0 0	Stl 1 2 0 0 0 0 0 0 0 0 1 1 1 1 1 1	15 Mir 31 36 39 200 eadb

 25
 Mamadi Diakite
 0-0
 0-0
 3-4
 2
 0
 2
 0
 3
 0
 0
 0
 9

 Team
 20-53
 9-27
 19-22
 13
 18
 31
 13
 68
 15
 7
 5
 7
 200

 FG % 1st Half:
 11-27
 40.7%
 2nd half:
 9-26
 34.6%
 Game:
 20-53
 37.7%

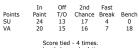
 3FG % 1st Half:
 3-12
 25.0%
 2nd half:
 6-15
 40.0%
 Game:
 9-27
 33.3%

 FT % 1st Half:
 4-6
 66.7%
 2nd half:
 15-16
 93.8%
 Game:
 19-22
 86.4%
 Deadball Rebounds 1

Officials: Ted Valentine, John Gaffney, Doug Sirmons Technical fouls: Syracuse-None. Virginia-None. Attendance: 13625 CUSE: Tyus Battle fouled out at 01:24 (II)

Score by periods	1st	2nd	Total
Syracuse	26	35	61
Virginia	29	39	68

Last FG - SU 2nd-00:29, VA 2nd-01:45. Largest lead - SU by 4 1st-08:36, VA by 14 2nd-01:24. SU led for 07:09. VA led for 27:33. Game was tied for 05:18.







Official Basketball Box Score -- Game Totals -- Final Statistics NC State vs Virginia 01/14/18 6 p.m. at Charlottesville, Va. (JPJ)

Rebounds

TP

ACC

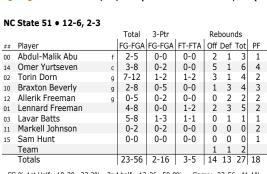
1

8 200

Deadball Rebounds 0

7 15

51



 FG % 1st Half:
 10-30
 33.3%
 2nd half:
 13-26
 50.0%
 Game:
 23-56
 41.1%

 3FG % 1st Half:
 0-9
 0.0%
 2nd half:
 2-7
 28.6%
 Game:
 2-16
 12.5%

 FT % 1st Half:
 0-0
 0.0%
 2nd half:
 3-5
 60.0%
 Game:
 3-5
 60.0%

Virginia 68 • 16-1, 5-0

	,		Total	3-Ptr		Reb	oun	ds							
##	Player		FG-FGA	FG-FGA	FT-FTA	Off	Def	Tot	PF	TP	А	то	Blk	Stl	Min
21	Isaiah Wilkins	f	3-4	1-1	3-3	0	6	6	3	10	2	3	1	2	27
33	Jack Salt	С	1-3	0-0	0-0	2	1	3	2	2	0	1	1	0	22
00	Devon Hall	g	7-9	4-5	7-7	0	3	3	2	25	2	1	0	0	34
05	Kyle Guy	g	7-11	3-6	0-0	1	1	2	0	17	1	2	0	1	32
11	Ty Jerome	g	3-7	0-1	2-2	0	2	2	1	8	6	6	0	2	33
12	De'Andre Hunter		0-1	0-0	2-4	1	4	5	0	2	0	1	0	2	18
23	Nigel Johnson		2-4	0-1	0-0	0	1	1	0	4	5	0	0	1	25
25	Mamadi Diakite		0-2	0-0	0-0	1	3	4	2	0	0	0	0	0	9
	Team					0	0	0				1			
	Totals		23-41	8-14	14-16	5	21	26	10	68	16	15	2	8	200
FG % 1st Half: 10-19 52.6% 2nd half: 13-22 59.1% Game: 23-41 56.1% Deadball 3FG % 1st Half: 3-5 60.0% 2nd half: 5-9 55.6% Game: 8-14 57.1% Rebounds FT % 1st Half: 7-7 100.0 2nd half: 7-9 77.8% Game: 14-16 87.5% 2 Officials: Doug Shows, Brian O'Connell, Joe Lindsay Technical fouls: NC State-None. Virginia-None. Attendance: 14317 14317 2															
Sco	re by periods	1st	2nd To	otal					In	Of	ff	2nd	Fa	ast	
	State	20		51			Point	S	Paint	Т/		hanc			Bench
Virg	inia	30	38 G	58			ST VA		40 22	20 22		14 5		4 2	21 6
Last FG - ST 2nd-00:06, VA 2nd-01:00. Score tied - 1 time. Largest lead - ST None, VA by 21 2nd-01:40. Lead changed - 0 times. ST led for 00:00. VA led for 37:32. Game was tied for 02:28.															

PAGE 9

VIRGINIA TEAM

Half (11/13/17)

vs. Florida (3/18/17)

Madison (11/14/14)

Half at West Virginia (12/5/17)

Half vs. California (12/22/15)

North Carolina (2/16/13)

Villanova (1/29/17)

(11/20/00)

(1/17/93)

Carolina (1/30/86)

vs. Ohio State (11/30/16)

• Won in Overtime: vs. California, 63-62 (12/22/15)

Played Two Overtimes: at Virginia Tech, 80-78 2 0T (2/12/17)

Played Three Overtimes: vs. Georgetown, L 115-111 (3/15/00)

• Shot 70 percent for a half: 70.4% (19-27) vs. Austin Peay - 1st

• Shot 60 percent in a game: 63.5% (33-52) vs. Peay (11/13/17)

• Shot 90 percent from the free throw line: 100% (2-2) vs.

• Shot 70 percent from 3-point line: 71.4% (5-7) at James

• Shot less than 30 percent in a half: 28.6% (6-21) in 1st

• Shot less than 20 percent in a half: 18.2% (4-22) in 1st

• Shot 55 percent or better and lost: 58.5% (31-53 at

• Shot 50 percent or better and lost: 50% (25-50 at

• Did Not Attempt a FT: 0 vs. Wisconsin (11/27/17)

• Made 30 FTs: 31 (36 att.) vs. Tennessee (3/18/07)

• Had 50 rebounds: 50 vs. Morgan State (11/13/15)

• Had 25 assists: 26 vs. lowa State (3/25/16)

• Had 10 blocks: 11 vs. Norfolk State (11/16/14)

• Had 15 steals: 16 vs. NC State (2/24/08)

• Made 13 3-pt FGs: 14 vs.Grambling State (11/22/15)

• Failed to make a 3-pt FG: vs. St. Francis Brooklyn (11/15/16)

Scored 50 pts in a half: 51 vs. Austin Peay, 1st half (11/13/17)

• Scored 60 pts in a half: 60 vs. Gonzaga, 1st half (1/3/07)

Scored 70 pts in a half: 70 vs. Coastal Carolina, 2nd half

• Scored 100 pts (ACC): 103 vs. Maryland (1/16/07)

Scored 100 pts (non-conf): 107 vs. VMI (11/16/08)

Scored under 20 pts in 1st half: 17 vs. Florida (3/18/17)

• Defeated top-5 opponent: 53-43 vs. #5 UNC (2/27/17)

• Defeated top-ranked opponent: 86-73 vs. #1 North

• Defeated top-5 opponent on the road: 77-69 at #3 Duke

• Won when trailing by 16 points: Trailed 32-16 during 63-61

Scored under 20 pts in 2nd half: 19 at No. Carolina (2/18/17)

• Scored under 50 pts in a game: 49 vs. Wisconsin (11/27/17)

• Attempted 50 FTs: 52 (made 34) vs. Howard (12/12/94)

Pitt (3/4/17) & 90% (18-20) vs. Louisville (2/4/17)

Shot less than 30 percent in a game: 29.6% (16-54)

• Lost in Overtime: vs. Miami, 54-48 (2/20/17)

THE LAST TIME

VIRGINIA INDIVIDUALS

- Scored 30 points: Ty Jerome (31) vs. Boston College (12/30/17)
- Scored 40 points: Sean Singletary (41) at Miami (3/1/08)
- Two players with 20 points: Nigel Johnson (22) and Devon Hall (20) vs. Davidson (12/16/17)
- Three players with 20 points: Chris Williams (27), Roger Mason, Jr. (22) and Donald Hand (20) vs. Duke (1/5/00)
- Four players with 20 points: Chris Williams (23), Donald Hand (22), Adam Hall (21) and Travis Watson (20) vs. Georgetown (3/15/00)
- A player with back-to-back 25-point games: Joe Harris, 26 vs. Virginia Tech (2/12/13), 27 at North Carolina (2/16/13)
- One player scored in double figures: Devon Hall (10) at Louisville (12/28/16)
- No players scored in double figures: vs. Florida (3/18/17)
- Five players scored in double figures: Devon Hall (19), Jay Huff (16), Kyle Guy (14), De'Andre Hunter (13), Nigel Johnson (10) vs. Austin Peay (11/13/17)
- Six players scored in double figures: Sean Singletary (27), Adrian Joseph (13), Jamil Tucker (13), Mamadi Diane (12), Calvin Baker (11), Laurynas Mikalauskas (11), vs. Maryland (3/9/08)
- Seven players scored in double figures: Cornel Parker (20), Junior Burrough (15), Ted Jeffries (14), Cory Alexander (13), Jason Williford (12), Yuri Barnes (11) and Doug Smith (11) vs. Clemson (1/13/93)
- Had 15 rebounds: Mike Tobey (16) vs. Tenn. State (11/25/14)
- (2/27/60)
- Darion Atkins (10) vs. Davidson (12/30/14)
- Three players with 10 rebounds: Yuri Barnes (13), Jason Willford (12) and Junior Burrough (11) vs. Rice (12/4/93) Double-Double: London Perrantes (16 pts, 10 assts)
- at NC State (2/25/17)
- Two players had a double-double: Anthony Gill (25 pts, 13 rebs) and D. Atkins (13 pts, 10 rebs) vs. Davidson (12/30/14)
- Three players had a double-double: Jason Williford (10 pts, 15 rebs), Ted Jeffries (23 pts, 10 rebs), and Cornel Parker (11 pts, 11 rebs) at William & Mary (1/25/93)
- Double-Double with points and assists: London Perrantes (16 pts, 10 assts) at NC State (2/25/17)
- Triple-Double: Ralph Sampson (15 pts, 22 rebs, 10 blks) vs. Old Dominion (12/29/79)
- Four Double-Doubles in a row: Mike Scott [5 in a row] (27 pts, 15 rebs) vs. Oklahoma (11/23/10), (16 pts, 10 rebs) vs. Wichita State (11/24/10), (17 pts, 12 rebs) at (12/5/10), (10 pts, 13 rebs) vs. Radford (12/7/10)
- 20 points and 20 rebounds: Travis Watson (21 pts, 20 rebs) vs. Wofford (1/2/03)
- 20 points and 10 rebounds: Anthony Gill (20 pts, 12 rebs) vs. West Virginia (12/8/15)
- 10 assists: London Perrantes (10) at NC State (11/22/15)
- 5 blocked Shots: Jay Huff (5) vs. Austin Peay (11/13/17)
- 5 steals: Devon Hall (5) at James Madison (11/14/14)
- Led UVA in points, rebounds and assists: Devon Hall (17 points, 9 rebounds, 4 assists) vs. Virginia Tech (1/1/17)
- Hit a last second shot to win a game: Darius Thompson at Wake Forest (1/24/16) [3-pointer at the buzzer]
- Played every minute: Kyle Guy (40) vs. Syracuse (1/9/18) • Played more than 40 minutes: London Perrantes (46) at Virginia Tech (2/12/17)

- Had 20 rebounds: Mike Tobey (20) vs. Louisville (3/5/16)
- Had 25 rebounds: Bob Mortell (25) vs. Washington & Lee
- Two players with 10 rebounds: Anthony Gill (13) and

- Minnesota (11/29/10), (21 pts, 13 rebs) at Virginia Tech

- Won when trailing by 17 points: Trailed 31-14 during 61-58 overtime win vs. Maryland (3/10/13)

2017-18 UVA MISCELLANEOUS STATISTICS

Largest halftime lead: 43 vs. Savannah State (74-31) - 12/19/17 Largest halftime deficit: 3 at West Virginia Largest halftime deficit overcome in a win: N/A Largest halftime lead surrendered in a loss: N/A Largest deficit overcome in a win: 8 vs. Davidson (12/16/17) Largest lead surrendered in a loss: 3 at West Virginia (12/5/17) Largest deficit at any time: 8, 2x - last vs. Davidson (12/17/17) Largest lead at any time: 44 vs. Austin Peay (11/13/17) Most consecutive points scored: 19 vs. Savannah State (12/19/17) Most consecutive points allowed: 10 vs. Savannah State (12/19/17) Longest scoring drought: 6:53 vs. Wisconsin (11/27/17)

OPPONENT INDIVIDUALS

- Scored 30 points: Georges Niang (30), Iowa State (3/27/16)
- Scored 35 points: Erick Green (35), Virginia Tech (1/24/13)
- Scored 40 points: J.J. Redick (40), Duke (1/28/06)
- Scored 50 points: Len Chappell (50), Wake (2/12/62)
- Two players with 20 points: Andrew White (23) and Tyus Battle (23) at Syracuse (2/4/17)
- Three players with 20 points: Jordan McRae (21), Jarnell Stokes (20), Josh Richardson (20), at Tennessee (12/30/13)
- Two players with 30 points: Trevor Powell (31) and Tony Smith (31), at Marquette (2/3/90)
- No players scored in double figures: Grambling State (11/22/15)
- Five players scored in double figures: Jaire Grayer (16), Otis Livingston (11), Shevon Thompson (11), Marguise Moore (10) and Marko Gujanicic (10), vs. George Mason (11/22/15)
- Six players scored in double figures: C.J. Harris (15), Ari Stewart (12), Travis McKie (12), J.T. Terrell (11), Ty Walker (11), Gary Clark (10), at Wake Forest (1/29/11)
- Seven players scored in double figures: Stanley Burrell (15), Drew Lavender (13), C.J. Anderson (12), B.J. Raymond (12), Josh Duncan (11), Charles Bronson (11), and Jason Love (10), at Xavier (1/3/08)
- Double-Double: Jevon Carter (23 pts, 10 rebs), West Virginia (12/5/17)
- Double-Double with points and assists: Keifer Sykes (21 pts, 10 assts), at Green Bay (12/7/13)
- Two players had a double-double: Devin Robinson (14 pts, 11 rebs) & Justin Leon (14 pts, 10 rebs), Florida (3/18/17)
- Had 15 rebounds: Paschal Chukwu (16), Syracuse (1/9/18)
- Had 20 rebounds: Tim Duncan (23), Wake Forest (2/22/97)
- Had 10 assists: Keifer Sykes (10), at Green Bay (12/7/13)
- 5 Blocked Shots: BeeJay Anya (5), at NC State (2/11/15)
- 5 Steals: Briante Weber (5), VCU (12/6/14)
- Hit a last second shot to win a game: Donte DiVincenzo, Villanova (12/31/16), tip-in at the end of regulation

OPPONENT TEAM

- Shot less than 30 percent in a game: 29.3% (16-54), vs. North Carolina (1/6/18)
- Shot less than 30 percent in a game (ACC): 29.3% (16-54), vs. North Carolina (1/6/18)
- Shot 60 percent in a game: 63.8% (37-58), at Xavier (1/3/08)
- Shot 55 percent or better and lost: 55.3% (26-47), Cleveland State (11/25/09)
- Scored 100 pts: 106, Washington (11/22/10)
- Scored 90 pts in an ACC game: 93, North Carolina (2/16/13)
- Scored 60 pts in a half: 60, at Miami, 2nd half (3/1/08)
- Scored 50 pts in a half: 53, at UNC, 2nd half (2/16/13)
- Scored under 10 pts in 1st half: 9, Grambling St. (11/22/16)
- Scored under 20 pts in 1st half: 17, Vanderbilt (11/23/17)
- Scored under 20 pts in 2nd half: 17, Wisconsin (11/27/17)
- Scored under 40 pts in a game: 37, Wisconsin (11/27/17)
- Had 25 assists: 27, at Xavier (1/3/08)
- Had 15 steals: 15, VMI (11/16/08)
- Had 10 blocks: 10 at Maryland (3/5/11)
- Failed to make a 3-pt FG: Georgia Tech (1/22/15)

Devon HALL

G • 6-5 • 211 • R-Senior • Virginia Beach, Va. • Cape Henry Collegiate

2017-18 HIGHLIGHTS

Started 17 games

- Tri-captain
- Tallied 13 points vs UNCG (11/10/17)
- Finished with 19 points vs Austin Peay (11/13/17) and tied career highs in field goals (6) and free throws (6)
- Scored 18 points vs. Rhode Island (11/24/17)
- Recorded 16 points vs. Wisconsin (11/27/17)
- Finished with 11 points vs. Lehigh (12/2/17)
- Tallied 19 points and season-high six assists at West Virginia (12/5/17)
- Tied a career-high with four 3-pointers vs. Davidson (12/16/17)
- Registered 12 points, seven rebounds and four assists at Virginia Tech (1/3/18)
- Finished with 16 points (4 of 4 from 3-point range) along with a seven assists vs. North Carolina (1/6/18)
- Tallied 13 points (career-best 8-8 from FT line), career-high
- eight assists and seven rebounds vs. Syracuse (1/9/18)
- Scored a career-high 25 points vs. NC State (12/14/18)

2017-18 GAME-BY-GAME GP-GS FG 3FG FT O-D Reb A TO Blk Stl PF Min Pts Opponent UNCG 1-1 4-5 1-1 4-4 1-5 6 2 4 0 0 4 29 13 Austin Peay 3 0 0 2 1 19 2-2 6-9 1-4 6-6 0-5 5 25 at VCU 3-3 3-10 2-6 0-0 0-3 3 3 1 0 1 0 Monmouth 4-4 1-3 0-1 4-4 0-3 3 1 0 0 1 0 19 vs. Vanderbilt 5-5 1-4 1-1 0-0 0-5 5 3 0 0 0 3 19 vs. Rhode Island 5-9 2-2 6-7 0-4 4 6-6 7-7 7-10 2-3 0-0 0-1 1 2 1 0 0 3 Wisconsin 16 Lehigh 8-8 5-13 1-5 0-0 2-3 5 2 0 0 0 0 29 at West Virginia 9-9 7-12 2-5 3-4 0-4 4 0 19 6 10-10 7-12 4-6 2-2 0-5 5 Davidson 5 2 1 0 Savannah State 11-11 3-6 1-2 0-0 0-3 3 3 0 1 Hampton 12-12 2-11 1-2 4-4 1-3 4 2 0 0 1 0 25 Boston College 13-13 0-6 0-3 1-3 0-3 3 0 at Virginia Tech 14-14 5-13 2-7 0-0 2-5 7 4 0 0 2 0 34 12 North Carolina 15-15 6-8 4-4 0-0 0-2 2 7 2 1 2 0 35 16 Syracuse 16-16 2-7 1-4 8-8 1-6 7 8 4 0 1 1 37 13 17-17 7-9 4-5 7-7 0-3 3 2 1 0 0 2 34 25 NC State

CAREER HIGHS

-	
Points	25 vs. NC State (12/14/18)
FGs	7, 4x - last vs. NC State (12/14/18)
3FGs	4, 3x - last vs. NC State (12/14/18)
FTs	8 vs. Syracuse (1/9/18)
Rebounds	9, 5x - last vs. Notre Dame (3/9/17)
Assists	8 vs. Syracuse (1/9/18)
Turnovers	4, 2x - last vs. Syracuse (1/9/18)
Blocks	3 vs. Virginia Tech (2/9/16)
Steals	5 at James Madison (11/14/14)
Minutes	39, 2x - last vs. Miami (2/20/17)

SEASON HIGHS

Points	25 vs. NC State (12/14/18)
FGs	7, 3x - last vs. NC State (12/14/18)
3FGs	4, 3x - last vs. NC State (12/14/18)
FTs	8 vs. Syracuse (1/9/18)
Rebounds	7, 2x - last vs. Syracuse (1/9/18)
Assists	8 vs. Syracuse (1/9/18)
Turnovers	4, 2x - last vs. Syracuse (1/9/18)
Blocks	1, 3x - last vs. North Carolina (1/6/18)
Steals	2, 3x - last vs. North Carolina (1/6/18)
Minutes	38 vs. Rhode Island (11/23/17)

Kyle GUY

G • 6-2 • 175 • Sophomore • Indianapolis, Ind. • Lawrence Central

2017-18 HIGHLIGHTS

Started 17 games

- Has scored 11 or more points in 14 games
- Tallied a game-high 16 points, three steals and a career-high
- eight free throws against UNCG (11/10/17)
- Scored 14 points vs. Austin Peay (11/13/17)

• Scored a career-high 29 points at VCU (11/17/17), setting career highs in field goals (11) and steals (4)

- Recorded 13 points against Monmouth (11/13/17)
- Scored a game-high 18 points vs. Vanderbilt (11/23/17)
- Named to the NIT Season Tip-Off All-Tournament team
- Tallied a game-high 17 points vs. Wisconsin (11/27/17)

• Finished with a team-high 21 points, including five 3-pointers vs. Lehigh (12/2/17)

- Had a career-best six 3-pointers en route to 18 points at West Virginia (12/5/17)
- Scored 19 points vs. Davidson (12/16/17)

• Tallied a career-high seven rebounds at Virginia Tech (1/3/18) • Registered 22 points in a career-high 40 minutes vs. Syracuse (1/9/18)

2017-18 GAME-BY-GAME

Opponent	GP-GS	FG	3FG	FT	0-D	Reb	A	T0	Blk	Stl	PF	Min	Pts
UNCG	1-1	3-8	2-4	8-10	0-0	0	3	0	0	3	1	34	16
Austin Peay	2-2	5-9	1-2	3-3	0-1	1	2	0	0	2	1	20	14
at VCU	3-3	11-20	5-9	2-2	0-1	1	1	2	0	4	2	35	29
Monmouth	4-4	5-10	1-3	2-2	0-2	2	3	1	0	1	0	29	13
vs. Vanderbilt	5-5	7-16	4-7	0-0	0-1	1	3	2	0	0	1	26	18
vs. Rhode Island	6-6	2-8	1-4	0-0	0-0	0	3	4	0	0	0	32	5
Wisconsin	7-7	8-17	1-6	0-0	0-2	2	2	2	0	0	1	34	17
Lehigh	8-8	7-12	5-9	2-4	0-2	2	0	1	0	3	2	24	21
at West Virginia	9-9	6-17	6-14	0-0	0-3	3	0	2	0	0	4	34	18
Davidson	10-10	6-13	3-4	4-4	1-2	3	1	0	0	0	0	35	19
Savannah State	11-11	3-10	2-7	0-0	1-0	1	0	0	0	0	1	21	8
Hampton	12-12	6-13	3-6	0-0	1-2	3	1	1	0	1	2	25	15
Boston College	13-13	4-14	3-6	0-0	0-4	4	2	2	0	1	3	29	11
at Virginia Tech	14-14	5-10	3-6	0-0	0-7	7	3	2	0	1	0	30	13
North Carolina	15-15	2-10	1-6	2-2	0-3	3	2	1	0	0	1	33	7
Syracuse	16-16	6-14	5-11	5-5	0-2	2	1	1	0	1	2	40	22
NC State	17-17	7-11	3-6	0-0	1-1	2	1	2	0	1	0	32	17

CAREER HIGHS

Points	29 at VCU (11/17/17)
FGs	11 at VCU (11/17/17)
3FGs	6 at West Virginia (12/5/17)
FTs	8 vs. UNCG (11/10/17)
Rebounds	7 at Virginia Tech (1/3/18)
Assists	4 vs. North Carolina (2/27/17)
Turnovers	4 vs. Rhode Island (11/24/17)
Blocks	1 vs. St. Francis Brooklyn (11/15/16)
Steals	4 at VCU (11/17/17)
Minutes	40 vs. Syracuse (1/9/18)

SEASON HIGHS

Points	29 at VCU (11/17/17)
FGs	11 at VCU (11/17/17)
3FGs	6 at West Virginia (12/5/17)
FTs	8 vs. UNCG (11/10/17)
Rebounds	7 at Virginia Tech (1/3/18)
Assists	3, 4x - last at Virginia Tech (1/3/18)
Turnovers	4 vs. Rhode Island (11/24/17)
Blocks	N/A
Steals	4 at VCU (11/17/17)
Minutes	40 vs. Syracuse (1/9/18)





Ty JEROME

G • 6-5 • 200 • Sophomore • New Rochelle, N.Y. • Iona Prep

2017-18 HIGHLIGHTS

Started 17 games

• Tallied 13 points and career-high seven assists at VCU (11/17/17)

• Scored a season-high 14 points and had five assists vs. Vanderbilt (11/23/17)

• Had a career-best seven rebounds vs. Rhode Island

(11/24/17)

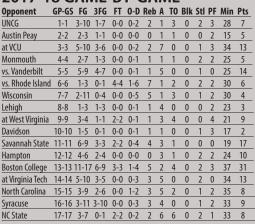
- Scored nine points with three assists at West Virginia (12/5/17)
- Recorded 17 points vs. Savannah State (12/19/17)
- Finished with 10 points and tied a season-high with a pair of steals vs. Hampton (12/22/17)
- Recorded a career-high 31 points on career-best 11 field goals and six 3-pointers vs. Boston College (12/30/17)
- Named ACC Player of the Week on Jan. 2

• Tallied 13 points, five assists and zero turnovers at Virginia Tech (1/3/18)

 Registered eight points and five assists vs. North Carolina (1/6/18)

 Finished with nine points and four assists vs. Syracuse (1/9/18)

2017-18 GAME-BY-GAME



CAREER HIGHS

Points	31 vs. Boston College (12/30/17)
FGs	11 vs. Boston College (12/30/17)
3FGs	6 vs. Boston College (12/30/17)
FTs	4 vs. Rhode Island (11/24/17)
Rebounds	7 vs. Rhode Island (11/24/17)
Assists	7 at VCU (11/17/17)
Turnovers	6 vs. NC State (12/14/18)
Blocks	2 vs. Robert Morris (12/17/16)
Steals	2, 6x - last at Virginia Tech (1/3/18)
Minutes	37 vs. Boston College (12/30/17)

SEASON HIGHS

Points	31 vs. Boston College (12/30/17)
FGs	11 vs. Boston College (12/30/17)
3FGs	6 vs. Boston College (12/30/17)
FTs	4 vs. Rhode Island (11/24/17)
Rebounds	7 vs. Rhode Island (11/24/17)
Assists	7 at VCU (11/17/17)
Turnovers	6 vs. NC State (12/14/18)
Blocks	N/A
Steals	2, 6x - last at Virginia Tech (1/3/18)
Minutes	37 vs. Boston College (12/30/17)

De'Andre HUNTER

G • 6-7 • 222 • R-Freshman • Philadelphia, Pa. • Friends' Central School

2017-18 HIGHLIGHTS

• Played 17 games

- Made collegiate debut against UNCG (11/10/17)
- Finished with 13 points against Austin Peay (11/13/17)

• Tallied career highs in points (23) and rebounds (8) vs. Monmouth (11/19/17)

• Recorded six points and career-high's with four assists and two steals vs. Lehigh (12/2/17)

· Knocked down a career-high seven free throws en route to nine points vs. Savannah State (12/19/17)

• Finished with 14 points (6 of 8 FGs) vs. Hampton (12/22/17)

• Scored a team-high 14 points at Virginia Tech (1/3/18)

 Registered 10 points and seven rebounds vs. North Carolina (1/6/18)

• Tallied 15 points in a career-high 27 minutes vs. Syracuse (1/9/18)

2017-18 GAME-BY-GAME Opponent GP-GS FG 3FG FT O-D Reb A TO Blk Stl PF Min Pts

opponent	01 03		21.0		~ ~	ILC D	л	10	DIR	20			10
UNCG	1-0	0-2	0-1	0-0	0-0	0	0	1	0	1	1	10	0
Austin Peay	2-0	3-3	1-1	6-7	0-2	2	1	0	0	0	1	21	13
at VCU	3-0	0-1	0-1	2-2	0-0	0	1	1	0	0	1	7	2
Monmouth	4-0	8-10	1-3	6-7	0-8	8	1	2	0	1	4	24	23
vs. Vanderbilt	5-0	1-6	0-2	2-2	0-2	2	2	3	2	0	4	16	4
vs. Rhode Island	6-0	0-1	0-0	0-0	0-1	1	0	1	0	1	4	7	0
Wisconsin	7-0	1-6	0-0	0-0	1-1	2	1	0	0	1	0	18	2
Lehigh	8-0	3-6	0-3	0-0	1-2	3	4	2	1	2	0	22	6
at West Virginia	9-0	0-2	0-1	3-4	1-1	2	0	1	0	0	2	14	3
Davidson	10-0	1-3	0-1	0-0	1-0	1	1	0	0	0	0	7	2
Savannah State	11-0	1-5	0-2	7-8	0-3	3	2	2	0	1	0	23	9
Hampton	12-0	6-8	1-1	1-2	1-2	3	1	1	1	0	0	19	14
Boston College	13-0	0-2	0-2	0-0	0-0	0	0	2	0	1	0	6	0
at Virginia Tech	14-0	5-8	2-4	2-3	1-3	4	1	0	0	0	2	24	14
North Carolina	15-0	4-8	0-2	2-4	3-4	7	0	0	0	0	1	18	10
Syracuse	16-0	6-12	0-1	3-4	1-1	2	0	1	2	2	3	27	15
NC State	17-0	0-1	0-0	2-4	1-4	5	0	1	0	2	0	18	2

CAREER HIGHS

Points	23 vs. Monmouth (11/19/17)
FGs	8 vs. Monmouth (11/19/17)
3FGs	2 at Virginia Tech (1/3/18)
FTs	7 vs. Savannah State (12/19/17)
Rebounds	8 vs. Monmouth (11/19/17)
Assists	4 vs. Lehigh (12/2/17)
Turnovers	3 vs. Vanderbilt (11/23/17)
Blocks	2, 2x - last vs. Syracuse (1/9/18)
Steals	2, 2x - last vs. Syracuse (1/9/18)
Minutes	27 vs. Syracuse (1/9/18)

SEASON HIGHS

Points	23 vs. Monmouth (11/19/17)
FGs	8 vs. Monmouth (11/19/17)
3FGs	2 at Virginia Tech (1/3/18)
FTs	7 vs. Savannah State (12/19/17)
Rebounds	8 vs. Monmouth (11/19/17)
Assists	4 vs. Lehigh (12/2/17)
Turnovers	3 vs. Vanderbilt (11/23/17)
Blocks	2, 2x - last vs. Syracuse (1/9/18)
Steals	2, 2x - last vs. Syracuse (1/9/18)
Minutes	27 vs. Syracuse (1/9/18)





Isaiah WILKINS

F•6-7•227•Senior•Lilburn, Ga.•Greater Atlanta Christian

2017-18 HIGHLIGHTS

Started 17 games

Tri-captain

 Recorded nine points, eight rebounds and three blocks against UNCG (11/10/17)

- Tallied eight points, eight rebounds, two assists, and took three charges at VCU (11/17/17)
- Recorded a season-high three assists against Monmouth (11/19/17)
- Blocked four shots vs. Vanderbilt (11/23/17)
- · Scored career-high 19 points vs. Rhode Island en route to NIT Season Tip-Off MVP honors
- Finished with a season-high 10 rebounds vs. Wisconsin (11/28/17)
- Tallied 14 points, six rebounds and three steals vs. Lehigh (12/2/17)

• Recorded eight points, eight rebounds and two steals vs. Davidson (12/16/17)

• Finished with six points, nine rebounds, three blocks and three assists vs. Hampton (12/22/17)

• Tallied a career-high 14 rebounds along with eight points and four blocked shots vs. Boston College (12/30/17)

• Had eight rebounds and two blocks vs. Syracuse (1/9/18)

• Recorded 10 points and six rebounds vs. NC State (12/14/18)

2017-18 GAME-BY-GAME

2017-1	<u>o</u> G	AI	VIE	-D	1-4	2/1	UV.	4-					
Opponent	GP-GS	FG	3FG	FT	0-D	Reb	A	TO	Blk	Stl	PF	Min	Pts
UNCG	1-1	3-6	0-0	3-4	1-7	8	2	0	3	2	2	36	9
Austin Peay	2-2	2-3	0-0	0-0	2-6	8	2	2	0	1	2	18	4
at VCU	3-3	4-5	0-0	0-1	3-5	8	2	1	0	1	2	32	8
Monmouth	4-4	1-2	0-0	3-4	1-4	5	3	0	0	2	1	23	5
vs. Vanderbilt	5-5	4-6	0-0	0-0	1-2	3	3	0	4	1	2	25	8
vs. Rhode Island	6-6	7-9	0-1	5-6	2-4	6	0	2	1	0	4	23	19
Wisconsin	7-7	1-3	0-0	0-0	3-7	10	1	1	0	1	3	24	2
Lehigh	8-8	5-8	1-1	3-3	2-4	6	2	1	1	3	0	28	14
at West Virginia	9-9	0-2	0-1	2-3	2-3	5	2	0	2	0	1	29	2
Davidson	10-10	3-7	0-1	2-2	3-5	8	1	1	0	2	2	34	8
Savannah State	11-11	1-2	0-0	0-0	2-5	7	2	0	0	1	0	15	2
Hampton	12-12	2-4	0-1	2-2	4-5	9	3	1	3	2	0	27	6
Boston College	13-13	4-7	0-1	0-0	5-9	14	2	0	4	1	4	30	8
at Virginia Tech	14-14	1-6	0-1	0-0	1-5	6	1	0	2	3	4	24	2
North Carolina	15-15	3-7	0-2	0-0	1-5	6	1	2	3	0	2	34	6
Syracuse	16-16	2-6	0-1	0-1	5-4	9	1	1	2	2	3	34	4
NC State	17-17	3-4	1-1	3-3	0-6	6	2	3	1	2	3	27	10

CAREER HIGHS

Points	19 vs. Rhode Island (11/24/17)
FGs	7, 2x - last vs. Rhode Island (11/24/17)
3FGs	1, 6x - last vs. Lehigh (12/2/17)
FTs	9 at Notre Dame (1/24/17)
Rebounds	14 vs. Boston College (12/30/17)
Assists	6 vs. Robert Morris (12/17/16)
Turnovers	3, 3x - last vs. NC State (12/14/18)
Blocks	5, 2x - last vs. Louisville (2/6/17)
Steals	4, 4x - last vs. Miami (2/20/17)
Minutes	41, 2x - last vs. Miami (2/20/17)

SEASON HIGHS

Points	19 vs. Rhode Island (11/24/17)
FGs	7 vs. Rhode Island (11/24/17)
3FGs	1 vs. Lehigh (12/2/17)
FTs	5 vs. Rhode Island (11/24/17)
Rebounds	14 vs. Boston College (12/30/17)
Assists	3, 3x - last vs. Hampton (12/22/17)
Turnovers	3 vs. NC State (12/14/18)
Blocks	4, 2x - last vs. Boston College (12/30/17)
Steals	3, 2x - last at Virginia Tech (1/3/18)
Minutes	36 vs. UNCG (11/10/17)

Nigel JOHNSON

G•6-1•182•Graduate Student•Ashburn, Va.•Riverdale (Md.)/Rutgers

2017-18 HIGHLIGHTS

Played 17 games

- Made Virginia debut against UNCG (11/10/17)
- Recorded 10 points against Austin Peay (11/13/17)

• Tallied five points, five rebounds and four assists vs. Vanderbilt (11/23/17)

- Scored 12 points vs. Rhode Island (11/24/17)
- Finished with a career-high eight assists vs. Lehigh (12/2/17)
- Tallied a season-high 22 points and tied a career high with

four steals vs. Davidson (12/16/17)

• Tallied five assists vs. Savannah State (12/19/17)

 Recorded nine points and four assists vs. Hampton (12/22/17) • Registered five assists and no turnovers vs. NC State (1/14/18)

2017-18 GAME-BY-GAME

Opponent	GP-GS	FG	3FG	FT	0-D	Reb	A	T0	Blk	Stl	PF	Min	Pts
UNCG	1-0	3-6	0-3	1-2	0-6	6	0	2	1	0	1	20	7
Austin Peay	2-0	3-7	1-3	3-4	0-0	0	1	1	0	2	1	17	10
at VCU	3-0	3-7	0-1	0-0	0-4	4	2	0	0	1	1	16	6
Monmouth	4-0	2-7	0-1	0-2	0-0	0	2	0	0	2	1	17	4
vs. Vanderbilt	5-0	2-7	1-3	0-1	0-5	5	4	1	0	1	1	23	5
vs. Rhode Island	6-0	4-8	2-4	2-2	0-3	3	3	1	0	0	0	25	12
Wisconsin	7-0	0-6	0-1	0-0	1-2	3	0	0	0	2	0	20	0
Lehigh	8-0	2-4	1-2	0-0	0-2	2	8	1	0	0	0	23	5
at West Virginia	9-0	0-4	0-1	1-2	0-1	1	0	1	0	1	0	23	1
Davidson	10-0	7-10	3-4	5-6	0-3	3	3	2	0	4	0	22	26
Savannah State	11-0	1-4	0-2	0-0	0-3	3	5	4	0	1	2	19	2
Hampton	12-0	3-5	1-2	2-5	1-1	2	4	0	0	1	1	21	9
Boston College	13-0	1-7	0-2	0-0	0-1	1	0	0	0	1	0	14	2
at Virginia Tech	14-0	2-4	1-1	1-2	0-0	0	2	2	0	0	1	15	6
North Carolina	15-0	2-3	1-1	1-2	0-0	0	0	1	0	1	0	14	6
Syracuse	16-0	0-1	0-0	0-0	0-0	0	0	0	0	0	0	3	0
NC State	17-0	2-4	0-1	0-0	0-1	1	5	0	0	1	0	25	4

CAREER HIGHS (KSU, RU, UVA)

Points	23 at Purdue (2/14/17)
FGs	9, 2x- last at Purdue (2/14/17)
3FGs	5, 2x - last vs. Northwestern (3/9/17)
FTs	8 vs. Ohio State (3/8/17)
Rebounds	9 vs. Iowa State (2/28/15)
Assists	8 vs. Lehigh (12/2/17)
Turnovers	4, 3x - last at Iowa (1/8/17)
Blocks	1, 3x - last vs. Northwestern (1/12/17)
Steals	4, 3x - last vs. vs. Davidson (12/16/17)
Minutes	36, 3x - last vs. Wisconsin (1/28/17)

SEASON HIGHS

Points	22 vs. Davidson (12/16/17)
FGs	7 vs. Davidson (12/16/17)
3FGs	3 vs. Davidson (12/16/17)
FTs	5 vs. Davidson (12/16/17)
Rebounds	6 vs. UNCG (11/10/17)
Assists	8 vs. Lehigh (12/2/17)
Turnovers	2, 2x - vs. Davidson (12/16/17)
Blocks	1 vs. UNCG (11/10/17)
Steals	4 vs. Davidson (12/16/17)
Minutes	25, 2x - last NC State (12/14/18)



Marco ANTHONY

G•6-4•228•Freshman•San Antonio, Texas•Holmes

2017-18 HIGHLIGHTS

• Played nine games

 Made collegiate debut and recorded his first career points against Austin Peay (11/13/17)

- Scored three points against Monmouth (11/19/17)
- Registered five points, three rebounds and two steals vs. Savannah State (12/19/17)
- Tallied his first career blocked shot vs. Hampton (12/22/17)

2017-1	U U			U		Эл	<u>.</u>	4-)				
Opponent	GP-GS	FG	3FG	FT	0-D	Reb	A	T0	Blk	Stl	PF	Min	Pts
UNCG	DNP												
Austin Peay	1-0	1-3	0-1	0-0	0-1	1	4	0	0	0	2	19	2
at VCU	DNP												
Monmouth	2-0	1-4	1-3	0-0	0-2	2	2	0	0	0	1	8	3
vs. Vanderbilt	3-0	0-1	0-0	0-0	0-1	1	0	1	0	0	0	7	0
vs. Rhode Island	DNP												
Wisconsin	DNP												
Lehigh	4-0	0-0	0-0	0-0	0-0	1	0	1	0	0	0	2	0
at West Virginia	DNP												
Davidson	5-0	0-0	0-0	0-0	0-0	0	0	0	0	0	0	1	0
Savannah State	6-0	2-4	1-3	0-0	1-2	3	2	2	0	2	1	16	5
Hampton	7-0	0-2	0-1	0-0	0-3	3	0	1	1	0	0	7	0
Boston College	DNP												
at Virginia Tech	8-0	0-0	0-0	0-0	0-0	0	0	0	0	0	1	3	0
North Carolina	9-0	0-0	0-0	0-0	0-0	0	0	0	0	0	0	1	0
Syracuse	DNP												
NC State	DNP												

2017-18 GAME-BY-GAME

CAREER HIGHS

Points	5 vs. Savannah State (12/19/17)
FGs	2 vs. Savannah (12/19/17)
3FGs	1, 2x - last vs. Savannah State (12/19/17)
FTs	N/A
Rebounds	3 vs. Savannah State (12/19/17)
Assists	4 vs. Austin Peay (11/13/17)
Turnovers	2 vs. Savannah State (12/19/17)
Blocks	1 vs. Hampton (12/22/17)
Steals	2 vs. Savannah State (12/19/17)
Minutes	19 vs. Austin Peay (11/13/17)

SEASON HIGHS

Points	5 vs. Savannah State (12/19/17)
FGs	2 vs. Savannah (12/19/17)
3FGs	1, 2x - last vs. Savannah State (12/19/17)
FTs	N/A
Rebounds	3 vs. Savannah State (12/19/17)
Assists	4 vs. Austin Peay (11/13/17)
Turnovers	2 vs. Savannah State (12/19/17)
Blocks	1 vs. Hampton (12/22/17)
Steals	2 vs. Savannah State (12/19/17)
Minutes	19 vs. Austin Peay (11/13/17)

Mamadi DIAKITE

F • 6-9 • 228 • R-Sophomore • Conakry, Guinea, Africa • Blue Ridge School

2017-18 HIGHLIGHTS

Played 17 games

• Registered five points and three rebounds vs. Austin Peay (11/13/17)

• Tallied season highs in points (10) and rebounds (6) against Monmouth (11/19/17)

• Matched a career high with 12 points vs. Vanderbilt (11/23/17)

• Tied a career-high with two steals vs. Lehigh (12/2/17)

• Recorded nine points, five rebounds, two steals and two blocks at West Virginia (12/5/17)

• Finished with 10 points and one block vs. Savannah State (12/19/17)

• Scored nine points at Virginia Tech (1/3/18)

• Finished with four points on two dunks vs. North Carolina (1/6/18)

2017-18 GAME-BY-GAME

Opponent	GP-GS	FG	3FG	FT	0-D	Reb	A	T0	Blk	Stl	PF	Min	Pts
UNCG	1-0	1-2	0-0	0-0	3-1	4	0	2	0	0	2	14	2
Austin Peay	2-0	2-3	0-0	1-2	2-1	3	0	2	0	0	2	15	5
at VCU	3-0	2-2	0-0	0-0	1-1	2	0	0	1	0	3	11	4
Monmouth	4-0	4-5	0-0	2-2	4-2	6	0	1	1	0	5	22	10
vs. Vanderbilt	5-0	5-7	0-0	2-3	0-5	5	0	0	1	0	3	25	12
vs. Rhode Island	6-0	3-5	0-0	1-1	0-2	2	1	0	0	1	2	19	7
Wisconsin	7-0	2-5	0-0	0-0	4-1	5	0	4	1	0	1	24	4
Lehigh	8-0	3-6	0-0	0-1	2-3	5	0	0	0	2	2	17	6
at West Virginia	9-0	3-5	0-0	3-3	2-3	5	0	0	2	2	1	29	9
Davidson	10-0	2-3	0-0	0-1	0-4	4	0	0	0	0	3	15	4
Savannah State	11-0	4-9	0-0	2-2	0-2	2	0	1	1	1	2	22	10
Hampton	12-0	2-4	0-0	2-2	1-4	5	0	0	0	0	3	22	6
Boston College	13-0	0-2	0-0	0-0	1-1	2	0	0	0	0	1	16	0
at Virginia Tech	14-0	4-5	0-0	1-2	0-2	2	1	0	0	1	4	11	9
North Carolina	15-0	2-3	0-0	0-0	1-1	2	1	2	1	1	2	9	4
Syracuse	16-0	0-0	0-0	3-4	2-0	2	0	0	0	0	0	9	3
NC State	17-0	0-2	0-0	0-0	1-3	4	0	0	0	0	2	9	0

CAREER HIGHS							
Points	12, 2x - last vs. Vanderbilt (11/23/17)						
FGs	5, 2x - last vs. Vanderbilt (11/23/17)						
3FGs	2 vs. Providence (11/26/16)						
FTs	3, 3x - last vs. Syracuse (1/9/18)						
Rebounds	7 vs. Yale (11/20/16)						
Assists	1, 2x - last at Virginia Tech (1/3/18)						
Turnovers	4 vs. Wisconsin (11/28/17)						
Blocks	4 vs. Yale (11/20/16)						
Steals	2, 5x - last at West Virginia (12/5/17)						

29, 2x - last at West Virginia (12/5/17)

SEASON HIGHS

Minutes

Points	12 vs. Vanderbilt (11/23/17)
FGs	5 vs. Vanderbilt (11/23/17)
3FGs	N/A
FTs	3, 2x - last vs. Syracuse (1/9/18)
Rebounds	6 vs. Monmouth (11/19/17)
Assists	1, 2x - last at Virginia Tech (1/3/18)
Turnovers	4 vs. Wisconsin (11/28/17)
Blocks	2 at West Virginia (12/5/17)
Steals	2, 2x - last at West Virginia (12/5/17)
Minutes	29 at West Virginia (12/5/17)



Jay HUFF

F•7-1•230•R-Freshman•Durham, N.C.•Voyager Academy

2017-18 HIGHLIGHTS

Played 10 games

• Recorded 16 points (7-8 FGs), five blocks, four rebounds and two assists in his collegiate debut against Austin Peay (11/13/17)

• Tied a JPJ record with five blocks against Austin Peay (11/13/17)

Recorded three blocks against Monmouth (11/19/17)

• Tallied five points, three rebounds and one steal vs. Lehigh (12/2/17)

Registered six rebounds vs. Savannah State (12/19/17)

• Recorded six points and four rebounds vs. Hampton (12/22/17)

2017-18 GAME-BY-GAME

Opponent GP-GS FG 3FG FT 0-D Reb A TO Blk Stl PF Min Pts													
Opponent	GP-GS	FG	3FG	FT	0-D	Reb	A	T0	Blk	Stl	PF	Min	Pts
UNCG	DNP												
Austin Peay	1-0	7-8	2-2	0-0	2-2	4	2	0	5	0	2	24	16
at VCU	2-0	1-1	0-0	0-0	0-1	1	0	0	0	0	0	8	2
Monmouth	3-0	1-1	0-0	0-0	1-1	2	0	2	3	0	1	13	2
vs. Vanderbilt	4-0	0-1	0-1	0-0	0-1	1	1	0	0	0	1	7	0
vs. Rhode Island	DNP												
Wisconsin	DNP												
Lehigh	5-0	2-4	0-2	1-1	0-3	3	0	0	0	1	1	12	5
at West Virginia	DNP												
Davidson	6-0	0-1	0-1	0-0	0-0	0	0	0	0	0	0	2	0
Savannah State	7-0	3-4	0-0	0-2	1-5	6	0	1	2	0	5	16	6
Hampton	8-0	2-3	0-1	2-2	1-3	4	0	1	1	0	1	10	6
Boston College	DNP												
at Virginia Tech	9-0	0-1	0-0	0-0	0-1	1	0	0	0	0	1	3	0
North Carolina	10-0	0-0	0-0	0-0	0-0	0	0	0	0	0	0	1	0
Syracuse	DNP												
NC State	DNP												

CAREER HIGHS

Points	16 vs. Austin Peay (11/13/17)
FGs	7 vs. Austin Peay (11/13/17)
3FGs	2 vs. Austin Peay (11/13/17)
FTs	1 vs. Lehigh (12/2/17)
Rebounds	6 vs. Savannah State (12/19/17)
Assists	2 vs. Austin Peay (11/13/17)
Turnovers	2 vs. Monmouth (11/19/17)
Blocks	5 vs. Austin Peay (11/13/17)
Steals	N/A
Minutes	24 vs. Austin Peay (11/13/17)

SEASON HIGHS

Deinte	1(Austin Deau (11/12/17)
Points	16 vs. Austin Peay (11/13/17)
FGs	7 vs. Austin Peay (11/13/17)
3FGs	2 vs. Austin Peay (11/13/17)
FTs	1 vs. Lehigh (12/2/17)
Rebounds	6 vs. Savannah State (12/19/17)
Assists	2 vs. Austin Peay (11/13/17)
Turnovers	2 vs. Monmouth (11/19/17)
Blocks	5 vs. Austin Peay (11/13/17)
Steals	1 vs. Lehigh (12/2/17)
Minutes	24 vs. Austin Peay (11/13/17)

Jack SALT

C • 6-10 • 250 • R-Junior • Auckland, New Zealand • Westlake

2017-18 HIGHLIGHTS

Started 17 games

Tri-captain

• Went a career-high 4-of-4 from the free-throw line vs. UNCG (11/10/17)

• Registered three rebounds and one blocked shot against Monmouth (11/19/17)

• Grabbed a season-high nine rebounds vs. Vanderbilt (11/23/17)

Had a game-high eight rebounds vs. Rhode Island (11/24/17)
 Grabbed eight rebounds in a season-high 30 minutes vs.

Wisconsin (11/28/17)

• Matched a career-high with 10 points and blocked a careerhigh three shots vs. Savannah State (12/19/17)

• Played a season-high 31 minutes vs. Boston College (12/30/17)

• Scored six points, along with two blocked shots at Virginia Tech (1/3/18)

2017-18 GAME-BY-GAME

Opponent	GP-GS	FG	3FG	FT	0-D	Reb	A	T0	Blk	Stl	PF	Min	Pts
UNCG	1-1	1-3	0-0	4-4	2-2	4	0	1	0	0	3	29	6
Austin Peay	2-2	1-1	0-0	0-0	1-1	2	0	3	0	0	4	14	2
at VCU	3-3	2-5	0-0	0-0	1-3	4	0	0	0	0	3	26	4
Monmouth	4-4	0-0	0-0	0-0	0-3	3	0	1	1	0	0	13	0
vs. Vanderbilt	5-5	1-2	0-0	0-0	3-6	9	0	0	1	0	2	21	2
vs. Rhode Island	6-6	1-3	0-0	1-2	1-7	8	0	0	1	1	2	26	3
Wisconsin	7-7	2-2	0-0	0-0	3-5	8	0	1	1	1	4	30	4
Lehigh	8-8	2-2	0-0	0-2	0-2	2	1	0	1	0	0	20	4
at West Virginia	9-9	0-0	0-0	0-1	0-2	2	0	3	0	0	2	14	0
Davidson	10-10	1-1	0-0	0-2	0-3	3	2	0	0	0	2	27	2
Savannah State	11-11	4-4	0-0	2-4	4-1	5	1	0	3	0	0	17	10
Hampton	12-12	1-2	0-0	2-3	1-1	2	0	2	0	0	3	12	4
Boston College	13-13	3-3	0-0	0-0	3-1	4	1	0	2	1	0	31	6
at Virginia Tech	14-14	2-2	0-0	2-2	0-1	1	0	1	2	0	4	17	6
North Carolina	15-15	2-4	0-0	0-1	3-0	3	0	1	1	1	1	17	4
Syracuse	16-16	1-2	0-0	0-0	1-2	3	1	0	1	0	2	17	2
NC State	17-17	1-3	0-0	0-0	2-1	3	0	1	1	0	2	22	2

CAREER HIGHS

Points	10, 2x - last vs. Savannah State (12/19/17)
FGs	5 vs. Robert Morris (12/17/16)
3FGs	N/A
FTs	4 vs. UNCG (11/10/17
Rebounds	10 vs. Florida (3/18/17)
Assists	3 at UNCG (11/11/16)
Turnovers	3, 2x - last at West Virginia (12/5/17)
Blocks	3 vs. Savannah State (12/19/17)
Steals	1, 9x - last vs. Wisconsin (11/28/17)
Minutes	35 vs. Georgia Tech (1/21/17)

SEASON HIGHS

Points	10 vs. Savannah State (12/19/17)
FGs	4 vs. Savannah State (12/19/17)
3FGs	N/A
FTs	4 vs. UNCG (11/10/17)
Rebounds	9 vs. Vanderbilt (11/23/17)
Assists	2 vs. Davidson (12/16/17)
Turnovers	3, 2x - last at West Virginia (12/5/17)
Blocks	3 vs. Savannah State (12/19/17)
Steals	1, 4x - last vs. North Carolina (1/6/18)
Minutes	31 vs. Boston College (12/30/17)





2017-18 Virginia Basketball Virginia Combined Team Statistics (as of Jan 14, 2018) All games

		RECOR					ERA	LL		OME			WAY	,		NEU		۹L	_				
		ALL GA		_			16-1			2-0			2-1			2.							
		CONFERNON-CO			E		5-0 11-1			4-0 8-0			1-0 1-1			0- 2-							
		NON-CO		LINC	L		11-1			8-0			1-1			Ζ.	.0						
	Diawar		~~~~			Total	£~0/	3-Poir		F-Thro			Rebou			f			4.0	ьЦ	الم	nto	
##	Player		gp-gs	min	avg	fg-fga	fg%		3fg%	ft-fta	ft%	off	def	tot	avg		dq	<u>a</u>		blk		pts	avg
05	Kyle Guy		17-17			93-212	.439	49-110	.445	28-32	.875	5	35	40	2.4	21	0	28	23	0		263	15.5
00	Devon Hall		17-17			71-147	.483	29-61	.475	45-49	.918	7	63	70	4.1	23	0	57	18			216	12.7
11	Ty Jerome		17-17			60-137	.438	31-72	.431	13-13	1.000	3	38	41	2.4	33	0	53	28	0	21	164	9.6
12	De'Andre Hunt		17-0		16.5	39-84	.464	5-25	.200	36-47	.766	11	34	45	2.6	23	0	15	18		12	119	7.0
21	Isaiah Wilkins		17-17		27.2	46-87	.529	2-11	.182	23-29	.793	38	86	124	7.3	35	0	30	15	26	24	117	6.9
23	Nigel Johnson		17-0	321	18.9	37-94	.394	11-32	.344	16-28	.571	2	32	34	2.0	9	0	39	16	1	18	101	5.9
25	Mamadi Diakite	e	17-0	289	17.0	39-68	.574	0-0	.000	17-23	.739	24	36	60	3.5	40	1	3	12	8	8	95	5.6
30	Jay Huff		10-0	96	9.6	16-24	.667	2-7	.286	3-5	.600	5	17	22	2.2	12	1	3	4	11	1	37	3.7
33	Jack Salt		17-17	353	20.8	25-39	.641	0-0	.000	11-21	.524	25	41	66	3.9	37	0	6	14	15	4	61	3.6
24	Marco Anthony	1	9-0	64	7.1	4-14	.286	2-8	.250	0-0	.000	1	10	11	1.2	5	0	8	5	1	2	10	1.1
45	Austin Katstra		8-0	17	2.1	3-6	.500	1-4	.250	1-2	.500	0	4	4	0.5	1	0	0	1	0	1	8	1.0
02	Justice Bartley		8-0	18	2.3	2-5	.400	1-2	.500	1-2	.500	2	1	3	0.4	1	0	0	1	0	0	6	0.8
10	Trevon Gross		8-0	21	2.6	1-2	.500	0-1	.000	0-2	.000	0	2	2	0.3	2	0	3	1	0	1	2	0.3
	Team				210				1000	02		20	22	42	010	-			3	Ū		-	010
	Total		17	3400		436-919	474	133-333	300	194-253	.767	143	421		33.2	242	2	245	159	71	122	1199	70.5
	Opponents		17	3399		319-877		104-354		157-218	.720	166			31.5			133	242			899	52.9
	opponents		17	5577		517 077	.001	101 001	.271	107 210	.720	100	570	000	01.0	211		100	212	00	/ 1	0//	02.7
TF	AM STATISTIC	S			VA	OP	D			Date	0	opone	nt							Scor	2		Att.
	ORING	5			199	89			-	11/10/17		VC GF			0			W		<u>3001</u> 60-4			855
	oints per game				0.5	52				11/13/17		JSTIN			.0			W		93-4			995
	coring margin				7.6	02	-			11/17/17		VCU		1				W		76-6			637
FIE	ELD ĞOALŠ-AT	Т		436-	919	319-87	7			11/19/17			DUTH					Ŵ		73-5			472
F	ield goal pct				474	.36				11/23/17	VS	Vand	erbilt					W		68-4	2		874
	POINT FG-ATT			133-		104-35			ļ	11/24/17	VS	Rhod	le Isla	nd				W		70-5	5		952
	-point FG pct				399	.29				11/27/17		ISCO						W		49-3			911
	-pt FG made per EE THROWS-A				7.8	6				12/02/17		HIGH						W		75-5			594
	ree throw pct			194-	253 767	157-21 .72				12-5-17		West		la				L		61-6			816
	-Throws made p	er game			1.4	.72				12/16/17 12/19/17		avids avani		стлт	-			W W		80-6 78-4			910 597
	BOUNDS	or guino			564	53				12/22/17		AMPT			-			W		82-4			328
	ebounds per ga	me			3.2	31				12/30/17		OSTO		I I FG	F			Ŵ		59-5			538
R	ebounding marg	jin		+	1.6		-			01/03/18		Virgin			_			W		78-5			945
	SISTS				245	13				01/06/18	N	ORŤH	CAR	OLINA	١			W		61-4	9	14	401
	ssists per game				4.4	7				01/09/18		YRAC						W		68-6			625
	RNOVERS				159	24			*	01/14/18	N	C STA	TE					W		68-5	1	14	317
	urnovers per ga urnover margin	ne			9.4 4.9	14	.2		*	0 (
	ssist/turnover ra	tio			1.5	0	5			Conferen			rookh	m NI V	,								
	EALS				122		'4			NIT Seas Big 10/A				11, IN. 1	ſ.								
	teals per game				7.2	4			α-	DIG TUIN		alleriy	C										
	ocks				71		8																
	locks per game				4.2	2																	
	TENDANCE			165		3222																	
	ome games-Avo			12-13	795	3-879																	
N	eutral site-Avg/0	Jame			-	2-291	3																
Sco	ore by Periods	1s	st 2nc	d To	tals																		
	ginia	59			199																		
	ponents	41	0 489		899																		

2017-18 Virginia Basketball Virginia Combined Team Statistics (as of Jan 14, 2018) Conference games

	RECORD:				0	VERAI		ц	OME		۸۱	NAY			NEU	трл	ı					
		ALL GAMES			0	5-0			4-0			1-0				-0	<u> </u>	-				
		CONFEREN				5-0			4-0			1-0				-0						
		NON-CONF	ERENC	СE		0-0			0-0		(0-0			0	-0						
					Tota	al	3-Poi	nt	F-Thr	OW	I	Rebou	nds									
##	Player	gp-g	s min	avg	fg-fga	fg%	3fg-fga	3fg%	ft-fta	ft%	off	def	tot	avg	pf	dq	а	to	blk	stl	pts	avg
05	Kyle Guy	5-5	164	32.8	24-59	.407	15-35	.429	7-7	1.000	1	17	18	3.6	6	0	9	8	0	4	70	14.0
11	Ty Jerome	5-5	172	34.4	25-54	.463	14-31	.452	5-5	1.000	2	14	16	3.2	8	0	22	12	0	8	69	13.8
00	Devon Hall	5-5	177	35.4	20-43	.465	11-23	.478	16-18	.889	3	19	22	4.4	4	0	24	8	1	5	67	13.4
12	De'Andre Hunte	er 5-0	93	18.6	15-31	.484	2-9	.222	9-15	.600	6	12	18	3.6	6	0	1	4	2	5	41	8.2
21	Isaiah Wilkins	5-5	149	29.8	13-30	.433	1-6	.167	3-4	.750	12	29	41	8.2	16	0	7	6	12	8	30	6.0
33	Jack Salt	5-5	104	20.8	9-14	.643	0-0	.000	2-3	.667	9	5	14	2.8	9	0	2	3	7	2	20	4.0
23	Nigel Johnson	5-0	71	14.2	7-19	.368	2-5	.400	2-4	.500	0	2	2	0.4	1	0	7	3	0	3	18	3.6
25	Mamadi Diakite	5-0	54	10.8	6-12	.500	0-0	.000	4-6	.667	5	7	12	2.4	11	0	2	2	1	2	16	3.2
02	Justice Bartley	2-0	3	1.5	1-2	.500	1-1	1.000	0-0	.000	0	0	0	0.0	1	0	0	0	0	0	3	1.5
45	Austin Katstra	2-0	3	1.5	0-0	.000	0-0	.000	0-0	.000	0	0	0	0.0	0	0	0	0	0	0	0	0.0

30	Jay Huff	2-0	4	2.0	0-1	.000	0-0	.000	0-0	.000	0	1	1	0.5	1	0	0	0	0	0	0	0.0
10	Trevon Gross Jr.	2-0	2	1.0	0-1	.000	0-1	.000	0-0	.000	0	0	0	0.0	0	0	1	1	0	1	0	0.0
24	Marco Anthony	2-0	4	2.0	0-0	.000	0-0	.000	0-0	.000	0	0	0	0.0	1	0	0	0	0	0	0	0.0
	Team										4	3	7					1				
	Total	5	1000		120-266	.451	46-111	.414	48-62	.774	42	109	151	30.2	64	0	75	48	23	38	334	66.8
	Opponents	5	1000		101-269	.375	25-94	.266	44-57	.772	65	112	177	35.4	68	-	27	74	12	24	271	54.2

TEAM STATISTICS	VA	OPP
SCORING	334	271
Points per game	66.8	54.2
Scoring margin	+12.6	-
FIELD GOALS-ATT	120-266	101-269
Field goal pct	.451	.375
3 POINT FG-ATT	46-111	25-94
3-point FG pct	.414	.266
3-pt FG made per game	9.2	5.0
FREE THROWS-ATT	48-62	44-57
Free throw pct	.774	.772
F-Throws made per game	9.6	8.8
REBOUNDS	151	177
Rebounds per game	30.2	35.4
Rebounding margin	-5.2	-
ASSISTS	75	27
Assists per game	15.0	5.4
TURNOVERS	48	74
Turnovers per game	9.6	14.8
Turnover margin	+5.2	-
Assist/turnover ratio	1.6	0.4
STEALS	38	24
Steals per game	7.6	4.8
BLOCKS	23	12
Blocks per game	4.6	2.4
ATTENDANCE	56881	5945
Home games-Avg/Game	4-14220	1-5945
Neutral site-Avg/Game	-	0-0
Score by Periods 1st	2nd Totals	
Virginia 161	173 334	
Opponents 124	147 271	

	Date	Opponent		Score	Att.
*	12/30/17	BOSTON COLLEGE	W	59-58	14538
*	01/03/18	at Virginia Tech	W	78-52	5945
*	01/06/18	NORTH CAROLINA	W	61-49	14401
*	01/09/18	SYRACUSE	W	68-61	13625
*	01/14/18	NC STATE	W	68-51	14317

* = Conference game ! = NIT Season Tip-Off, Brooklyn, N.Y. & = Big 10/ACC Challenge

2017-18 Virginia Basketball Virginia Team Game-by-Game Comparison (as of Jan 14, 2018) All games

Opponent	1st	2nd	Score	Mar	Total FG	FG Pct	3-Pointers	3FG Pct	Free Throws	FT Pct	Rebou	unds	Assist	T/Over	Block	Steal	Fouls
UNC GREENSBORO	29/20	31/28	60-48	+12	18-42/15-51	.429/.294	4-16/4-26	.250/.154	20-24/14-18	.833/.778	30/36	(6)	8/9	13/17	4/2	8/5	17/20
AUSTIN PEAY	51/22	42/27	93-49	+44	33-52/18-44	.635/.409	8-17/3-12	.471/.250	19-24/10-19	.792/.526	32/20	+12	17/6	9/20	5/0	8/3	19/24
VCU	38/32	38/35	76-67	+9	31-61/26-57	.508/.456	10-23/9-25	.435/.360	4-5/6-9	.800/.667	26/36	(10)	16/12	5/12	1/4	8/4	15/13
MONMOUTH	39/21 3	34/32	73-53	+20	26-50/16-48	.520/.333	4-14/6-21	.286/.286	17-21/15-23	.810/.652	33/28	+5	14/7	8/14	5/0	9/2	18/18
Vanderbilt	43/17 2	25/25	68-42	+26	27-60/12-52	.450/.231	10-21/4-18	.476/.222	4-6/14-19	.667/.737	42/36	+6	21/7	7/9	8/2	3/4	17/13
Rhode Island	30/27	40/28	70-55	+15	23-46/22-50	.500/.440	5-12/4-10	.417/.400	19-22/7-14	.864/.500	33/22	+11	9/11	11/9	2/4	5/6	15/20
WISCONSIN	24/20 2	25/17	49-37	+12	23-60/15-48	.383/.313	3-14/3-20	.214/.150	0-0/4-7	.000/.571	39/30	+9	7/6	12/14	2/1	6/5	14/10
LEHIGH	39/23	36/31	75-54	+21	30-58/19-47	.517/.404	9-25/10-24	.360/.417	6-11/6-7	.545/.857	31/28	+3	21/7	6/17	3/0	11/1	7/15
West Virginia	26/29	35/39	61-68	(7)	19-46/21-50	.413/.420	9-23/10-25	.391/.400	14-19/16-18	.737/.889	27/32	(5)	11/12	14/10	4/3	5/6	17/20
DAVIDSON	37/29	43/31	80-60	+20	28-56/24-50	.500/.480	10-19/8-26	.526/.308	14-19/4-7	.737/.571	32/28	+4	14/14	6/13	1/5	7/3	14/18
SAVANNAH STATE	42/21 3	36/26	78-47	+31	29-58/16-57	.500/.281	7-19/11-37	.368/.297	13-18/4-5	.722/.800	42/31	+11	18/11	12/19	7/3	7/8	12/18
HAMPTON	40/25	42/23	82-48	+34	29-64/14-54	.453/.259	8-19/7-16	.421/.438	16-22/13-15	.727/.867	46/32	+14	14/4	8/14	6/2	7/3	13/20
BOSTON COLLEGE	30/25 2	29/33	59-58	+1	23-58/22-52	.397/.423	9-23/7-22	.391/.318	4-6/7-7	.667/1000	33/34	(1)	10/4	9/13	6/3	7/2	12/11
Virginia Tech	37/25	41/27	78-52	+26	30-61/17-47	.492/.362	12-25/2-12	.480/.167	6-9/16-23	.667/.696	31/33	(2)	18/6	6/16	4/2	9/2	18/10
NORTH CAROLINA	35/28 2	26/21	61-49	+12	24-53/16-54	.453/.296	8-22/8-23	.364/.348	5-9/9-11	.556/.818	30/42	(12)	16/7	11/19	6/1	7/6	11/12
SYRACUSE	29/26	39/35	68-61	+7	20-53/23-60	.377/.383	9-27/6-21	.333/.286	19-22/9-11	.864/.818	31/41	(10)	15/3	7/11	5/5	7/6	13/17
NC STATE	30/20 3	38/31	68-51	+17	23-41/23-56	.561/.411	8-14/2-16	.571/.125	14-16/3-5	.875/.600	26/27	(1)	16/7	15/15	2/1	8/8	10/18

Note: Game totals are displayed in the format TEAM/OPPONENT for each category

2017-18 Virginia Basketball Virginia Points-Rebounds-Assists (as of Jan 14, 2018) All games

				00	02	05	10	11	12	21
Opponent	Date	Score		HALL, DEVON	BARTLEY, JU	GUY,KYLE	,TREVON GR	JEROME, TY	HUNTER,DE'	WILKINS,IS
UNC GREENSBORO	11/10/17	60-48	W	13-6-2	DNP	16-0-3	DNP	7-2-1	0-0-0	9-8-2
AUSTIN PEAY	11/13/17	93-49	W	19-5-3	0-1-0	14-1-2	0-1-1	5-0-1	13-2-1	4-8-2
at VCU	11/17/17	76-67	W	8-3-3	DNP	29-1-1	DNP	13-2-7	2-0-1	8-8-2
MONMOUTH	11/19/17	73-53	W	6-3-1	0-0-0	13-2-3	0-0-1	5-1-1	23-8-1	5-5-3
vs Vanderbilt	11/23/17	68-42	W	3-5-3	0-0-0	18-4-3	0-0-0	14-1-5	4-2-2	8-3-3
vs Rhode Island	11/24/17	70-55	W	18-4-1	DNP	5-0-3	DNP	6-7-1	0-1-0	19-6-0
WISCONSIN	11/27/17	49-37	W	16-1-2	DNP	17-2-2	DNP	4-5-1	2-2-1	2-10-1
LEHIGH	12/02/17	75-54	W	11-5-2	DNP	21-2-0	DNP	3-1-4	6-3-4	14-6-2
at West Virginia	12-5-17	61-68	L	19-4-6	DNP	18-3-0	DNP	9-1-3	3-2-0	2-5-2
DAVIDSON	12/16/17	80-60	W	20-5-5	1-1-0	19-3-1	0-1-0	2-1-1	2-1-1	8-8-1
SAVANNAH STATE	12/19/17	78-47	W	7-3-3	0-0-0	8-1-0	2-0-0	17-4-3	9-3-2	2-7-2
HAMPTON	12/22/17	82-48	W	9-4-2	2-1-0	15-3-1	0-0-0	10-0-3	14-3-1	6-9-3
BOSTON COLLEGE	12/30/17	59-58	W	1-3-3	DNP	11-4-2	DNP	31-5-2	0-0-0	8-14-2
at Virginia Tech	01/03/18	78-52	W	12-7-4	3-0-0	13-7-3	0-0-1	13-3-5	14-4-1	2-6-1
NORTH CAROLINA	01/06/18	61-49	W	16-2-7	0-0-0	7-3-2	0-0-0	8-3-5	10-7-0	6-6-1
SYRACUSE	01/09/18	68-61	W	13-7-8	DNP	22-2-1	DNP	9-3-4	15-2-0	4-9-1
NC STATE	01/14/18	68-51	W	25-3-2	DNP	17-2-1	DNP	8-2-6	2-5-0	10-6-2
				23	24	25	30	33	45	
				2.3	/4					
Oppopp	Dato	Scoro								
Opponent	Date	Score	14/	JOHNSON,NI	ANTHONY,MA	DIAKITE,MA	HUFF, JAY	SALT, JACK	KATSTRA,AU	
UNC GREENSBORO	11/10/17	60-48	W	JOHNSON,NI 7-6-0	ANTHONY,MA DNP	DIAKITE,MA 2-4-0	huff,jay DNP	SALT,JACK 6-4-0	Katstra,au DNP	
UNC GREENSBORO AUSTIN PEAY	11/10/17 11/13/17	60-48 93-49	W	JOHNSON,NI 7-6-0 10-0-1	ANTHONY,MA DNP 2-1-4	DIAKITE,MA 2-4-0 5-3-0	HUFF,JAY DNP 16-4-2	SALT,JACK 6-4-0 2-2-0	KATSTRA,AU DNP 3-1-0	
UNC GREENSBORO AUSTIN PEAY at VCU	11/10/17 11/13/17 11/17/17	60-48 93-49 76-67	W W	JOHNSON,NI 7-6-0 10-0-1 6-4-2	ANTHONY,MA DNP 2-1-4 DNP	DIAKITE,MA 2-4-0 5-3-0 4-2-0	HUFF,JAY DNP 16-4-2 2-1-0	SALT,JACK 6-4-0 2-2-0 4-4-0	KATSTRA,AU DNP 3-1-0 DNP	
UNC GREENSBORO AUSTIN PEAY at VCU MONMOUTH	11/10/17 11/13/17 11/17/17 11/19/17	60-48 93-49 76-67 73-53	W W W	JOHNSON,NI 7-6-0 10-0-1 6-4-2 4-0-2	ANTHONY,MA DNP 2-1-4 DNP 3-2-2	DIAKITE,MA 2-4-0 5-3-0 4-2-0 10-6-0	HUFF,JAY DNP 16-4-2 2-1-0 2-2-0	SALT,JACK 6-4-0 2-2-0 4-4-0 0-3-0	KATSTRA,AU DNP 3-1-0 DNP 2-0-0	
UNC GREENSBORO AUSTIN PEAY at VCU MONMOUTH vs Vanderbilt	11/10/17 11/13/17 11/17/17 11/19/17 11/23/17	60-48 93-49 76-67 73-53 68-42	W W W	JOHNSON,NI 7-6-0 10-0-1 6-4-2 4-0-2 5-5-4	ANTHONY,MA DNP 2-1-4 DNP 3-2-2 0-1-0	DIAKITE,MA 2-4-0 5-3-0 4-2-0 10-6-0 12-5-0	HUFF,JAY DNP 16-4-2 2-1-0 2-2-0 0-1-1	SALT,JACK 6-4-0 2-2-0 4-4-0 0-3-0 2-9-0	KATSTRA,AU DNP 3-1-0 DNP 2-0-0 2-1-0	
UNC GREENSBORO AUSTIN PEAY at VCU MONMOUTH vs Vanderbilt vs Rhode Island	11/10/17 11/13/17 11/17/17 11/19/17 11/23/17 11/24/17	60-48 93-49 76-67 73-53 68-42 70-55	W W W W	JOHNSON,NI 7-6-0 10-0-1 6-4-2 4-0-2 5-5-4 12-3-3	ANTHONY,MA DNP 2-1-4 DNP 3-2-2 0-1-0 DNP	DIAKITE,MA 2-4-0 5-3-0 4-2-0 10-6-0 12-5-0 7-2-1	HUFF,JAY DNP 16-4-2 2-1-0 2-2-0 0-1-1 DNP	SALT,JACK 6-4-0 2-2-0 4-4-0 0-3-0 2-9-0 3-8-0	KATSTRA,AU DNP 3-1-0 DNP 2-0-0 2-1-0 DNP	
UNC GREENSBORO AUSTIN PEAY at VCU MONMOUTH vs Vanderbilt vs Rhode Island WISCONSIN	11/10/17 11/13/17 11/17/17 11/19/17 11/23/17 11/24/17 11/24/17	60-48 93-49 76-67 73-53 68-42 70-55 49-37	W W W W	JOHNSON,NI 7-6-0 10-0-1 6-4-2 4-0-2 5-5-4 12-3-3 0-3-0	ANTHONY,MA DNP 2-1-4 DNP 3-2-2 0-1-0 DNP DNP	DIAKITE,MA 2-4-0 5-3-0 4-2-0 10-6-0 12-5-0 7-2-1 4-5-0	HUFF,JAY DNP 16-4-2 2-1-0 2-2-0 0-1-1 DNP DNP	SALT,JACK 6-4-0 2-2-0 4-4-0 0-3-0 2-9-0 3-8-0 4-8-0	KATSTRA,AU DNP 3-1-0 DNP 2-0-0 2-1-0 DNP DNP	
UNC GREENSBORO AUSTIN PEAY at VCU MONMOUTH vs Vanderbilt vs Rhode Island WISCONSIN LEHIGH	11/10/17 11/13/17 11/17/17 11/19/17 11/23/17 11/24/17 11/27/17 12/02/17	60-48 93-49 76-67 73-53 68-42 70-55 49-37 75-54	W W W W W	JOHNSON,NI 7-6-0 10-0-1 6-4-2 4-0-2 5-5-4 12-3-3 0-3-0 5-2-8	ANTHONY,MA DNP 2-1-4 DNP 3-2-2 0-1-0 DNP DNP 0-1-0	DIAKITE,MA 2-4-0 5-3-0 4-2-0 10-6-0 12-5-0 7-2-1 4-5-0 6-5-0	HUFF,JAY DNP 16-4-2 2-1-0 2-2-0 0-1-1 DNP DNP 5-3-0	SALT,JACK 6-4-0 2-2-0 4-4-0 0-3-0 2-9-0 3-8-0 4-8-0 4-2-1	KATSTRA,AU DNP 3-1-0 DNP 2-0-0 2-1-0 DNP DNP DNP	
UNC GREENSBORO AUSTIN PEAY at VCU MONMOUTH vs Vanderbilt vs Rhode Island WISCONSIN LEHIGH at West Virginia	11/10/17 11/13/17 11/17/17 11/19/17 11/23/17 11/24/17 11/27/17 12/02/17 12-5-17	60-48 93-49 76-67 73-53 68-42 70-55 49-37 75-54 61-68	W W W W W W	JOHNSON,NI 7-6-0 10-0-1 6-4-2 4-0-2 5-5-4 12-3-3 0-3-0 5-2-8 1-1-0	ANTHONY,MA DNP 2-1-4 DNP 3-2-2 0-1-0 DNP DNP 0-1-0 DNP	DIAKITE,MA 2-4-0 5-3-0 4-2-0 10-6-0 12-5-0 7-2-1 4-5-0 6-5-0 9-5-0	HUFF,JAY DNP 16-4-2 2-1-0 2-2-0 0-1-1 DNP DNP 5-3-0 DNP	SALT,JACK 6-4-0 2-2-0 4-4-0 0-3-0 2-9-0 3-8-0 4-8-0 4-8-0 4-2-1 0-2-0	KATSTRA,AU DNP 3-1-0 DNP 2-0-0 2-1-0 DNP DNP DNP DNP DNP	
UNC GREENSBORO AUSTIN PEAY at VCU MONMOUTH vs Vanderbilt vs Rhode Island WISCONSIN LEHIGH at West Virginia DAVIDSON	11/10/17 11/13/17 11/17/17 11/23/17 11/23/17 11/24/17 11/27/17 12/02/17 12-5-17 12/16/17	60-48 93-49 76-67 73-53 68-42 70-55 49-37 75-54 61-68 80-60	W W W W W L W	JOHNSON,NI 7-6-0 10-0-1 6-4-2 4-0-2 5-5-4 12-3-3 0-3-0 5-2-8 1-1-0 22-3-3	ANTHONY,MA DNP 2-1-4 DNP 3-2-2 0-1-0 DNP DNP 0-1-0 DNP 0-1-0 DNP 0-0-0	DIAKITE,MA 2-4-0 5-3-0 4-2-0 10-6-0 12-5-0 7-2-1 4-5-0 6-5-0 9-5-0 4-4-0	HUFF,JAY DNP 16-4-2 2-1-0 2-2-0 0-1-1 DNP DNP 5-3-0 DNP 0-0-0	SALT,JACK 6-4-0 2-2-0 4-4-0 0-3-0 2-9-0 3-8-0 4-8-0 4-8-0 4-2-1 0-2-0 2-3-2	KATSTRA,AU DNP 3-1-0 DNP 2-0-0 2-1-0 DNP DNP DNP DNP DNP DNP 0-0-0	
UNC GREENSBORO AUSTIN PEAY at VCU MONMOUTH vs Vanderbilt vs Rhode Island WISCONSIN LEHIGH at West Virginia DAVIDSON SAVANNAH STATE	11/10/17 11/13/17 11/17/17 11/23/17 11/23/17 11/24/17 11/27/17 12/02/17 12/5-17 12/16/17 12/19/17	60-48 93-49 76-67 73-53 68-42 70-55 49-37 75-54 61-68 80-60 78-47	W W W W W L W W	JOHNSON,NI 7-6-0 10-0-1 6-4-2 4-0-2 5-5-4 12-3-3 0-3-0 5-2-8 1-1-0 22-3-3 2-3-5	ANTHONY,MA DNP 2-1-4 DNP 3-2-2 0-1-0 DNP DNP 0-1-0 DNP 0-1-0 DNP 0-0-0 5-3-2	DIAKITE,MA 2-4-0 5-3-0 4-2-0 10-6-0 12-5-0 7-2-1 4-5-0 6-5-0 9-5-0 4-4-0 10-2-0	HUFF,JAY DNP 16-4-2 2-1-0 2-2-0 0-1-1 DNP DNP 5-3-0 DNP 0-0-0 6-6-0	SALT,JACK 6-4-0 2-2-0 4-4-0 0-3-0 2-9-0 3-8-0 4-8-0 4-8-0 4-2-1 0-2-0 2-3-2 10-5-1	KATSTRA,AU DNP 3-1-0 DNP 2-0-0 2-1-0 DNP DNP DNP DNP 0-0-0 0-1-0	
UNC GREENSBORO AUSTIN PEAY at VCU MONMOUTH vs Vanderbilt vs Rhode Island WISCONSIN LEHIGH at West Virginia DAVIDSON SAVANNAH STATE HAMPTON	11/10/17 11/13/17 11/17/17 11/19/17 11/23/17 11/24/17 11/27/17 12/02/17 12/02/17 12/5-17 12/16/17 12/19/17 12/22/17	60-48 93-49 76-67 73-53 68-42 70-55 49-37 75-54 61-68 80-60 78-47 82-48	W W W W W U W W W	JOHNSON,NI 7-6-0 10-0-1 6-4-2 4-0-2 5-5-4 12-3-3 0-3-0 5-2-8 1-1-0 22-3-3 2-3-5 9-2-4	ANTHONY,MA DNP 2-1-4 DNP 3-2-2 0-1-0 DNP 0-1-0 DNP 0-1-0 DNP 0-0-0 5-3-2 0-3-0	DIAKITE,MA 2-4-0 5-3-0 4-2-0 10-6-0 12-5-0 7-2-1 4-5-0 6-5-0 9-5-0 4-4-0 10-2-0 6-5-0	HUFF,JAY DNP 16-4-2 2-1-0 2-2-0 0-1-1 DNP DNP 5-3-0 DNP 5-3-0 DNP 0-0-0 6-6-0 6-4-0	SALT,JACK 6-4-0 2-2-0 4-4-0 0-3-0 2-9-0 3-8-0 4-8-0 4-8-0 4-2-1 0-2-0 2-3-2 10-5-1 4-2-0	KATSTRA,AU DNP 3-1-0 DNP 2-0-0 2-1-0 DNP DNP DNP DNP DNP 0-0-0 0-1-0 1-1-0	
UNC GREENSBORO AUSTIN PEAY at VCU MONMOUTH vs Vanderbilt vs Rhode Island WISCONSIN LEHIGH at West Virginia DAVIDSON SAVANNAH STATE HAMPTON BOSTON COLLEGE	11/10/17 11/13/17 11/17/17 11/19/17 11/23/17 11/24/17 11/27/17 12/02/17 12/5-17 12/16/17 12/19/17 12/22/17 12/230/17	60-48 93-49 76-67 73-53 68-42 70-55 49-37 75-54 61-68 80-60 78-47 82-48 59-58	W W W W W U U W W W	JOHNSON,NI 7-6-0 10-0-1 6-4-2 4-0-2 5-5-4 12-3-3 0-3-0 5-2-8 1-1-0 22-3-3 2-3-5 9-2-4 2-1-0	ANTHONY,MA DNP 2-1-4 DNP 3-2-2 0-1-0 DNP DNP 0-1-0 0-1-0 DNP 0-1-0 5-3-2 0-3-0 DNP	DIAKITE,MA 2-4-0 5-3-0 4-2-0 10-6-0 12-5-0 7-2-1 4-5-0 6-5-0 9-5-0 4-4-0 10-2-0 6-5-0 0-2-0	HUFF,JAY DNP 16-4-2 2-1-0 2-2-0 0-1-1 DNP DNP 5-3-0 DNP 5-3-0 DNP 0-0-0 6-6-0 6-4-0 DNP	SALT,JACK 6-4-0 2-2-0 4-4-0 0-3-0 2-9-0 3-8-0 4-8-0 4-8-0 4-2-1 0-2-0 2-3-2 10-5-1 4-2-0 6-4-1	KATSTRA,AU DNP 3-1-0 DNP 2-0-0 2-1-0 DNP DNP DNP ONP ONP DNP ONP DNP ONP DNP	
UNC GREENSBORO AUSTIN PEAY at VCU MONMOUTH vs Vanderbilt vs Rhode Island WISCONSIN LEHIGH at West Virginia DAVIDSON SAVANNAH STATE HAMPTON BOSTON COLLEGE at Virginia Tech	11/10/17 11/13/17 11/17/17 11/23/17 11/23/17 11/24/17 11/27/17 12/02/17 12/5-17 12/16/17 12/19/17 12/22/17 12/30/17 01/03/18	60-48 93-49 76-67 73-53 68-42 70-55 49-37 75-54 61-68 80-60 78-47 82-48 59-58 78-52	W W W W W L W W W W	JOHNSON,NI 7-6-0 10-0-1 6-4-2 4-0-2 5-5-4 12-3-3 0-3-0 5-2-8 1-1-0 22-3-3 2-3-5 9-2-4 2-1-0 6-0-2	ANTHONY,MA DNP 2-1-4 DNP 3-2-2 0-1-0 DNP DNP 0-1-0 DNP 0-1-0 DNP 0-0-0 5-3-2 0-3-0 DNP 0-0-0	DIAKITE,MA 2-4-0 5-3-0 4-2-0 10-6-0 12-5-0 7-2-1 4-5-0 6-5-0 9-5-0 4-4-0 10-2-0 6-5-0 0-2-0 9-2-1	HUFF,JAY DNP 16-4-2 2-1-0 2-2-0 0-1-1 DNP DNP 5-3-0 DNP 0-0-0 6-6-0 6-4-0 DNP 0-1-0	SALT,JACK 6-4-0 2-2-0 4-4-0 0-3-0 2-9-0 3-8-0 4-8-0 4-2-1 0-2-0 2-3-2 10-5-1 4-2-0 6-4-1 6-1-0	KATSTRA,AU DNP 3-1-0 DNP 2-0-0 2-1-0 DNP DNP DNP ONP ONP DNP ONP DNP DNP DNP DNP DNP ONP DNP ONP DNP ONP ONP	
UNC GREENSBORO AUSTIN PEAY at VCU MONMOUTH vs Vanderbilt vs Rhode Island WISCONSIN LEHIGH at West Virginia DAVIDSON SAVANNAH STATE HAMPTON BOSTON COLLEGE at Virginia Tech NORTH CAROLINA	11/10/17 11/13/17 11/17/17 11/19/17 11/23/17 11/24/17 11/27/17 12/02/17 12/5-17 12/16/17 12/19/17 12/22/17 12/30/17 01/03/18 01/06/18	60-48 93-49 76-67 73-53 68-42 70-55 49-37 75-54 61-68 80-60 78-47 82-48 59-58 78-52 61-49	W W W W W U W W W W W W	JOHNSON,NI 7-6-0 10-0-1 6-4-2 4-0-2 5-5-4 12-3-3 0-3-0 5-2-8 1-1-0 22-3-3 2-3-5 9-2-4 2-1-0 6-0-2 6-0-0	ANTHONY,MA DNP 2-1-4 DNP 3-2-2 0-1-0 DNP 0-1-0 DNP 0-1-0 DNP 0-0-0 5-3-2 0-3-0 DNP 0-0-0 0-0-0 0-0-0	DIAKITE,MA 2-4-0 5-3-0 4-2-0 10-6-0 12-5-0 7-2-1 4-5-0 6-5-0 9-5-0 4-4-0 10-2-0 6-5-0 0-2-1 9-2-1 4-2-1	HUFF,JAY DNP 16-4-2 2-1-0 2-2-0 0-1-1 DNP DNP 5-3-0 DNP 0-0-0 6-6-0 6-4-0 DNP 0-1-0 0-1-0 0-0-0	SALT,JACK 6-4-0 2-2-0 4-4-0 0-3-0 2-9-0 3-8-0 4-8-0 4-2-1 0-2-0 2-3-2 10-5-1 4-2-0 6-4-1 6-1-0 4-3-0	KATSTRA,AU DNP 3-1-0 DNP 2-0-0 2-1-0 DNP DNP DNP ONP DNP DNP DNP DNP DNP ONP DNP ONP ONP	
UNC GREENSBORO AUSTIN PEAY at VCU MONMOUTH vs Vanderbilt vs Rhode Island WISCONSIN LEHIGH at West Virginia DAVIDSON SAVANNAH STATE HAMPTON BOSTON COLLEGE at Virginia Tech	11/10/17 11/13/17 11/17/17 11/23/17 11/23/17 11/24/17 11/27/17 12/02/17 12/5-17 12/16/17 12/19/17 12/22/17 12/30/17 01/03/18	60-48 93-49 76-67 73-53 68-42 70-55 49-37 75-54 61-68 80-60 78-47 82-48 59-58 78-52	W W W W W L W W W W	JOHNSON,NI 7-6-0 10-0-1 6-4-2 4-0-2 5-5-4 12-3-3 0-3-0 5-2-8 1-1-0 22-3-3 2-3-5 9-2-4 2-1-0 6-0-2	ANTHONY,MA DNP 2-1-4 DNP 3-2-2 0-1-0 DNP DNP 0-1-0 DNP 0-1-0 DNP 0-0-0 5-3-2 0-3-0 DNP 0-0-0	DIAKITE,MA 2-4-0 5-3-0 4-2-0 10-6-0 12-5-0 7-2-1 4-5-0 6-5-0 9-5-0 4-4-0 10-2-0 6-5-0 0-2-0 9-2-1	HUFF,JAY DNP 16-4-2 2-1-0 2-2-0 0-1-1 DNP DNP 5-3-0 DNP 0-0-0 6-6-0 6-4-0 DNP 0-1-0	SALT,JACK 6-4-0 2-2-0 4-4-0 0-3-0 2-9-0 3-8-0 4-8-0 4-2-1 0-2-0 2-3-2 10-5-1 4-2-0 6-4-1 6-1-0	KATSTRA,AU DNP 3-1-0 DNP 2-0-0 2-1-0 DNP DNP DNP ONP ONP DNP ONP DNP DNP DNP DNP DNP ONP DNP ONP DNP ONP ONP	

2017-18 Virginia Basketball Virginia Player High/Low Analysis (as of Jan 14, 2018) All games

Virginia - INDI VI DUAL GAME HI GHS

Points	31		Ty Jerome vs Boston College (12/30/17)
	29		Kyle Guy at VCU (11/17/17)
	25		Devon Hall vs NC State (01/14/18)
	23		De'Andre Hunter vs Monmouth (11/19/17)
	22		Kyle Guy vs Syracuse (01/09/18)
	22		Nigel Johnson vs Davidson (12/16/17)
Field Goals Made	11		Ty Jerome vs Boston College (12/30/17)
	11		Kyle Guy at VCU (11/17/17)
Field Goal Att.	20		Kyle Guy at VCU (11/17/17)
Tield Goal Att.	17		Ty Jerome vs Boston College (12/30/17)
	17		Kyle Guy at West Virginia (12-5-17)
	17		Kyle Guy vs Wisconsin (11/27/17)
EC Det (min E made)	.875	(7.0)	
FG Pct (min 5 made)		(7-8)	Jay Huff vs Austin Peay (11/13/17)
2 Daint EC Mada	.800	(8-10)	De'Andre Hunter vs Monmouth (11/19/17)
3-Point FG Made	6		Ty Jerome vs Boston College (12/30/17)
	6		Kyle Guy at West Virginia (12-5-17)
3-Point FG Att.	14		Kyle Guy at West Virginia (12-5-17)
	11	(, , ,)	Kyle Guy vs Syracuse (01/09/18)
3-Pt FG Pct (min 2 made)	1.000	(4-4)	Devon Hall vs North Carolina (01/06/18)
	1.000	(3-3)	Ty Jerome vs Savannah State (12/19/17)
	1.000	(2-2)	HALL, Devon vs Rhode Island (11/24/17)
	1.000	(2-2)	Jay Huff vs Austin Peay (11/13/17)
Free Throws Made	8		Devon Hall vs Syracuse (01/09/18)
	8		Kyle Guy vs UNC Greensboro (11/10/17)
Free Throw Att.	10		Kyle Guy vs UNC Greensboro (11/10/17)
	8		Devon Hall vs Syracuse (01/09/18)
	8		De'Andre Hunter vs Savannah State (12/19/17)
FT Pct (min 3 made)	1.000	(8-8)	Devon Hall vs Syracuse (01/09/18)
	1.000	(7-7)	Devon Hall vs NC State (01/14/18)
	1.000	(6-6)	Devon Hall vs Austin Peay (11/13/17)
	1.000	(5-5)	Kyle Guy vs Syracuse (01/09/18)
	1.000	(4-4)	Devon Hall vs Hampton (12/22/17)
	1.000	(4-4)	Kyle Guy vs Davidson (12/16/17)
	1.000	(4-4)	JEROME, Ty vs Rhode Island (11/24/17)
	1.000	(4-4)	Devon Hall vs Monmouth (11/19/17)
	1.000	(4-4)	Jack Salt vs UNC Greensboro (11/10/17)
	1.000	(4-4)	Devon Hall vs UNC Greensboro (11/10/17)
	1.000	(3-3)	Isaiah Wilkins vs NC State (01/14/18)
	1.000	(3-3)	Ty Jerome vs Boston College (12/30/17)
	1.000	(3-3)	Mamadi Diakite at West Virginia (12-5-17)
	1.000	(3-3)	Isaiah Wilkins vs Lehigh (12/02/17)
	1.000	(3-3)	Kyle Guy vs Austin Peay (11/13/17)
Rebounds	14		Isaiah Wilkins vs Boston College (12/30/17)
	10		Isaiah Wilkins vs Wisconsin (11/27/17)
Assists	8		Devon Hall vs Syracuse (01/09/18)
	8		Nigel Johnson vs Lehigh (12/02/17)
Steals	4		Nigel Johnson vs Davidson (12/16/17)
	4		Kyle Guy at VCU (11/17/17)
Blocked Shots	5		Jay Huff vs Austin Peay (11/13/17)
	4		Isaiah Wilkins vs Boston College (12/30/17)
	4		Isaiah Wilkins vs Vanderbilt (11/23/17)
Turnovers	6		Ty Jerome vs NC State (01/14/18)
	4		Devon Hall vs Syracuse (01/09/18)
	-		

1	Ty Jerome vs Boston College (12/30/17)
-	
4	Nigel Johnson vs Savannah State (12/19/17)
4	Ty Jerome at West Virginia (12-5-17)
4	Mamadi Diakite vs Wisconsin (11/27/17)
4	GUY, Kyle vs Rhode Island (11/24/17)
4	Devon Hall vs UNC Greensboro (11/10/17)
5	Jay Huff vs Savannah State (12/19/17)
5	Mamadi Diakite vs Monmouth (11/19/17)
40	Kyle Guy vs Syracuse (01/09/18)
38	HALL, Devon vs Rhode Island (11/24/17)
37	Devon Hall vs Syracuse (01/09/18)
37	Ty Jerome vs Boston College (12/30/17)
37	Devon Hall vs Boston College (12/30/17)
	4 4 5 5 40 38 37 37

2017-18 Virginia Basketball Virginia Opponent High/Low Analysis (as of Jan 14, 2018) All games

OPPONENT INDIVIDUAL GAME HIGHS

Points	29		Jorama Pahinsan vs Postan Callaga (12/20/17)
POINTS	29		Jerome Robinson vs Boston College (12/30/17) Carter, Jevon at West Virginia (12-5-17)
	23		GRANT, John vs Savannah State (12/19/17)
	22		West, Lamont at West Virginia (12-5-17)
	22		Tejada, Lance vs Lehigh (12/02/17)
Field Goals Made	12		Jerome Robinson vs Boston College (12/30/17)
Tield Goals Made	8		Tejada, Lance vs Lehigh (12/02/17)
	8		VANN, Issac at VCU (11/17/17)
Field Goal Att.	22		Jerome Robinson vs Boston College (12/30/17)
Tield Goal Att.	20		Frank Howard vs Syracuse (01/09/18)
FG Pct (min 5 made)	.800	(8-10)	VANN, Issac at VCU (11/17/17)
	.714	(5-7)	Jordan Chatman vs Boston College (12/30/17)
3-Point FG Made	. 7 14	(3-7)	GRANT, John vs Savannah State (12/19/17)
5-1 Olifit 1 O Made	5		Tejada, Lance vs Lehigh (12/02/17)
3-Point FG Att.	12		GRANT, John vs Savannah State (12/19/17)
5-1 OINT 1 O Att.	9		Frank Howard vs Syracuse (01/09/18)
	9		West, Lamont at West Virginia (12-5-17)
	9		Tejada, Lance vs Lehigh (12/02/17)
3-Pt FG Pct (min 2 made)	1.000	(2-2)	TERRELL, Jared vs Rhode Island (11/24/17)
	.800	(4-5)	Jordan Chatman vs Boston College (12/30/17)
Free Throws Made	.800	(4-5)	Carter, Jevon at West Virginia (12-5-17)
	6		Marvin Smith vs UNC Greensboro (11/10/17)
Free Throw Att.	10		Carter, Jevon at West Virginia (12-5-17)
free fillow Att.	8		Ray Salnave vs Monmouth (11/19/17)
FT Pct (min 3 made)	1.000	(6-6)	Marvin Smith vs UNC Greensboro (11/10/17)
TTPCt (IIIII 5 IIIade)	1.000	(4-4)	Theo Pinson vs North Carolina (01/06/18)
	1.000	(4-4)	Sterling Manley vs North Carolina (01/06/18)
	1.000	(4-4)	Jordan Chatman vs Boston College (12/30/17)
	1.000	(4-4)	CARVER, Trey vs Hampton (12/22/17)
	1.000	(4-4)	West, Lamont at West Virginia (12-5-17)
	1.000	(4-4)	ROBERSON, Jeff vs Vanderbilt (11/23/17)
	1.000	(3-3)	Jerome Robinson vs Boston College (12/30/17)
	1.000	(3-3)	OBINNA, Ejike vs Vanderbilt (11/23/17)
	1.000	(3-3)	Louie Pillari vs Monmouth (11/19/17)
Rebounds	1.000	(0.0)	Paschal Chukwu vs Syracuse (01/09/18)
Rebounds	10		Carter, Jevon at West Virginia (12-5-17)
Assists	8		WILLIAMS, Jonathan at VCU (11/17/17)
1001010	7		Carter, Jevon at West Virginia (12-5-17)
Steals	3		ROBINSON, Stanford vs Rhode Island (11/24/17)
	2		Torin Dorn vs NC State (01/14/18)
	2		Markell Johnson vs NC State (01/14/18)
	2		Omer Yurtseven vs NC State (01/14/18)
	2		Tyus Battle vs Syracuse (01/09/18)
	2		Oshae Brissett vs Syracuse (01/09/18)
	2		Joel Berry II vs North Carolina (01/06/18)
	2		Theo Pinson vs North Carolina (01/06/18)
	2		ORIZU,Ralueke vs Savannah State (12/19/17)
	2		FENNER, Alante vs Savannah State (12/19/17)
	2		Carter, Jevon at West Virginia (12-5-17)
	2		Miles Jr., Daxter at West Virginia (12-5-17)
	2		Brad Davison vs Wisconsin (11/27/17)
	2		TERRELL, Jared vs Rhode Island (11/24/17)
	2		JENKINS, De'Riante at VCU (11/17/17)
			· · · /

	2	Jordy Kuiper vs UNC Greensboro (11/10/17)
Blocked Shots	3	PRITCHETT, KiShawn vs Davidson (12/16/17)
	2	Paschal Chukwu vs Syracuse (01/09/18)
	2	Kerry Blackshear Jr. at Virginia Tech (01/03/18)
	2	Konate, Sagaba at West Virginia (12-5-17)
	2	AKELE, Nicola vs Rhode Island (11/24/17)
	2	TILLMAN, Justin at VCU (11/17/17)
	2	James Dickey vs UNC Greensboro (11/10/17)
Turnovers	7	Frank Howard vs Syracuse (01/09/18)
	6	MARROW, Jermaine vs Hampton (12/22/17)
Fouls	5	Tyus Battle vs Syracuse (01/09/18)
	5	ROBINSON, Stanford vs Rhode Island (11/24/17)

Individual Career History

						-	Frevon Gr	oss Jr	•										
			Total		3-Point		F-Throw	I		Rebou	unds							I	Scoring
Season	gp-gs	min/avg	fg-fga	pct	fg-fga	pct	ft-fta	pct	off	def	tot	avg	pf	fo	ast	to	blk	stl	pts avg
2016-17 2017-18	11-0 8-0	26/2.4 21/2.6	1-12 1-2	.083 .500	1-8 0-1	.125 .000	0-1 0-2	.000. .000	3 0	2 2	5 2	0.5 0.3	4 2	0 0	2 3	4 1	0 0	2 1	3 0.3 2 0.3
TOTAL	19-0	47/2.5	2-14	.143	1-9	.111	0-2	.000	3	4	7	0.3	6	0	5	5	0	3	2 0.3 5 0.3
							Marco An	thony											
			Total	1	3-Point		F-Throw	s		Rebou	unds	1							Scoring
Season	gp-gs	min/avg	fg-fga	pct	fg-fga	pct	ft-fta	pct	off	def	tot	avg	pf	fo	ast	to	blk	stl	pts avg
2017-18 TOTAL	9-0 9-0	64/7.1 64/7.1	4-14 4-14	.286 .286	2-8 2-8	.250 .250	0-0 0-0	.000. .000	1 1	10 10	11 11	1.2 1.2	5 5	0 0	8 8	5 5	1 1	2 2	10 1.1 10 1.1
TOTAL	9-0	0477.1	4-14	.200	2-0			•	-	10		1.2	J	0	0	5	I	2	10 1.1
						Fra	ancesco E	Badoco	chi										
							Justice B	artley											
			Total		3-Point		F-Throw	s		Rebou	unds								Scoring
Season	gp-gs	min/avg	fg-fga	pct	fg-fga	pct	ft-fta	pct	off	def	tot	avg	pf	fo	ast	to	blk	stl	pts avg
2015-16 2016-17	8-0 10-0	12/1.5 27/2.7	0-2 4-9	.000 .444	0-0 1-5	.000 .200	0-0 0-2	.000. .000	1 0	2 7	3 7	0.4 0.7	1 5	0 0	1 1	5 5	0 1	0 0	0 0.0 9 0.9
2017-18	8-0	18/2.3	2-5	.400	1-2	.500	1-2	.500	2	1	3	0.4	1	0	0	1	0	0	6 0.8
TOTAL	26-0	57/2.2	6-16	.375	2-7	.286	1-4	.250	3	10	13	0.5	7	0	2	11	1	0	15 0.6
							Mamadi E	Diakite											
			Total		3-Point		F-Throw			Rebou									Scoring
Season 2016-17	gp-gs 32-1	min/avg 449/14.0	fg-fga 50-92	pct .543	fg-fga 3-11	pct .273	ft-fta 18-33	pct .545	off 28	def 54	tot 82	avg 2.6	pf 75	fo 2	ast 6	to 13	blk 39	stl 8	pts avg 121 3.8
2017-18	17-0	289/17.0	39-68	.574	0-0	.000	17-23	.739	24	36	60	3.5	40	1	3	12	8	8	95 5.6
TOTAL	49-1	738/15.1	89-160	.556	3-11	.273	35-56	.625	52	90	142	2.9	115	3	9	25	47	16	216 4.4
							Kyle G	iuy											
			Total		3-Point		F-Throw	s		Rebou	unds								Scoring
Season	gp-gs	min/avg	fg-fga	pct	fg-fga	pct	ft-fta	pct	off	def	tot	avg	pf	fo	ast	to	blk	stl	pts avg
2016-17 2017-18	34-6 17-17	634/18.6 513/30.2	90-205 93-212	.439 .439	51-103 49-110	.495 .445	25-35 28-32	.714 .875	5 5	52 35	57 40	1.7 2.4	37 21	0 0	45 28	21 23	1 0	13 18	256 7.5 263 15.5
TOTAL	51-23	1147/22.5	183-417	.439	100-213	.469	53-67	.791	10	87	97	1.9	58	0	73	44	1	31	519 10.2
							Devon	Hall											
			Total		3-Point		F-Throw	s		Rebou	unds								Scoring
Season	gp-gs	min/avg	fg-fga	pct	fg-fga	pct	ft-fta	pct	off	def	tot	avg	pf	fo	ast	to	blk	stl	pts avg
2014-15 2015-16	23-1 37-20	244/10.6 809/21.9	16-40 57-152	.400 .375	5-15 21-63	.333 .333	5-11 26-34	.455 .765	2 8	15 90	17 98	0.7 2.6	18 52	0 0	18 74	12 33	1 10	9 17	42 1.8 161 4.4
2016-17	34-34	931/27.4	100-245	.408	32-86	.372	52-67	.776	22	127	149	4.4	65	3	65	35	4	18	284 8.4
2017-18 TOTAL	17-17 111-72	501/29.5 2485/22.4	71-147 244-584	.483 .418	29-61 87-225	.475 .387	45-49 128-161	.918 .795	7 39	63 295	70 334	4.1 3.0	23 158	0 3	57 214	18 98	3 18	12 56	216 12.7 703 6.3
·				·			Jay H					•							
		I	Tatel	I	2 Dalat	1		1		Deher	unde	I						I	Cooring
Season	gp-gs	min/avg	Total fg-fga	pct	3-Point fg-fga	pct	F-Throw ft-fta	s pct	off	Rebou def	unds tot	avg	pf	fo	ast	to	blk	stl	Scoring pts avg
2017-18	10-0	96/9.6	16-24	.667	2-7	.286	3-5	.600	5	17	22	2.2	12	1	3	4	11	1	37 3.7
TOTAL	10-0	96/9.6	16-24	.667	2-7	.286	3-5	.600	5	17	22	2.2	12	1	3	4	11	1	37 3.7

Individual Career History

Season gp-gs min/avg fg-fga pct ff-fa pct off def tot avg pf fo ast to blk sti pts avg 2017-18 17-0 281/16.5 39-84 .464 5-25 .200 36-47 .766 11 34 45 2.6 23 0 15 18 6 12 119 7.0 TOTAL 17-0 281/16.5 39-84 .464 5-25 .200 36-47 .766 11 34 45 2.6 23 0 15 18 6 12 119 7.0 TOTAL 17-0 281/16.5 39-84 .464 5-25 .200 36-47 .766 11 34 45 2.6 23 0 15 18 6 12 119 7.0 Season gp-gs min/avg fg-fga pct fg-fga pct ff-ffa pt	
2017-18 17-0 281/16.5 39-84 .464 5-25 .200 36-47 .766 11 34 45 2.6 23 0 15 18 6 12 119 7.0 TOTAL 17-0 281/16.5 39-84 .464 5-25 .200 36-47 .766 11 34 45 2.6 23 0 15 18 6 12 119 7.0 Ty Jerome Season gp-gs min/avg fg-fga pct fg-fga pct ft-fta pct off def tot avg pf fo ast to blk stl pts avg 2016-17 34-4 473/13.9 52-110 .473 29-73 .397 14-18 .778 1 54 55 1.6 59 1 50 30 2 15 147 4.3 2017-18 17-17 463/27.2 60-137 .438 31-72 .431 13-13 1.000 3 38 41 2.4 33 0 53 <	
TOTAL 17-0 281/16.5 39-84 .464 5-25 .200 36-47 .766 11 34 45 2.6 23 0 15 18 6 12 119 7.0 Ty Jerome Season gp-gs min/avg fg-fga pct fg-fga pct ft-fta pct off def tot avg pf fo ast to blk stl pts avg 2016-17 34-4 473/13.9 52-110 .473 29-73 .397 14-18 .778 1 54 55 1.6 59 1 50 30 2 15 147 4.3 2017-18 17-17 463/27.2 60-137 .438 31-72 .431 13-13 1.000 3 38 41 2.4 33 0 53 28 0 21 164 9.6 Nigel Johnson Nigel Johnson Season gp-f fo ast to blk stl pts avg 27-31 .871	
Ty Jerome Ty Jerome Season gp-gs min/avg fg-fga pct ft-fta pct off def tot avg pf fo ast to blk stl pts avg 2016-17 34-4 473/13.9 52-110 .473 29-73 .397 14-18 .778 1 54 55 1.6 59 1 50 30 2 15 147 4.3 2016-17 34-4 473/13.9 52-110 .473 29-73 .397 14-18 .778 1 54 55 1.6 59 1 50 30 2 15 147 4.3 2017-18 17.17 463/27.2 60-137 .438 31-72 .431 13-13 1.000 3 38 41 2.4 33 0 53 28 0 21 164 9.6 Nigel Johnson Season gp-gs min/avg fg-fga pct <th cols<="" td=""></th>	
Season gp-gs min/avg fg-fga pct fg-fga pct ft-fta pct off def tot avg pf fo ast to blk still pts avg 2016-17 34-4 473/13.9 52-110 .473 29-73 .397 14-18 .778 1 54 55 1.6 59 1 50 30 2 15 147 4.3 2017-18 17-17 463/27.2 60-137 .438 31-72 .431 13-13 1.000 3 38 41 2.4 33 0 53 28 0 21 164 9.6 TOTAL 51-21 936/18.4 112-247 .453 60-145 .414 27-31 .871 4 92 96 1.9 92 1 103 58 2 36 311 6.1 Nigel Johnson Scoring Scoring<	
Season gp-gs min/avg fg-fga pct fg-fga pct ft-fta pct off def tot avg pf fo ast to blk stl pts avg 2016-17 34-4 473/13.9 52-110 .473 29-73 .397 14-18 .778 1 54 55 1.6 59 1 50 30 2 15 147 4.3 2017-18 17-17 463/27.2 60-137 .438 31-72 .431 13-13 1.000 3 38 41 2.4 33 0 53 28 0 21 164 9.6 TOTAL 51-21 936/18.4 112-247 .453 60-145 .414 27-31 .871 4 92 96 1.9 92 1 103 58 2 36 311 6.1 Nigel Johnson Season gp-gs min/avg fg-fga	
2016-17 34-4 473/13.9 52-10 .473 29-73 .397 14-18 .778 1 54 55 1.6 59 1 50 30 2 15 147 4.3 2017-18 17-17 463/27.2 60-137 .438 31-72 .431 13-13 1.000 3 38 41 2.4 33 0 53 28 0 21 164 9.6 TOTAL 51-21 936/18.4 112-247 .453 60-145 .414 27-31 .871 4 92 96 1.9 92 1 103 58 2 36 311 6.1 Nigel Johnson Nigel Johnson Season gp-gs min/avg fg-fga pct ff-fta colspan="4">ff-fta gf fof ast to blk still Nigel Johnson Season gp-gs min/avg ff-fta ff-fta c	
2017-18 17-17 463/27.2 60-137 .438 31-72 .431 13-13 1.000 3 38 41 2.4 33 0 53 28 0 21 164 9.6 TOTAL 51-21 936/18.4 112-247 .453 60-145 .414 27-31 .871 4 92 96 1.9 92 1 103 58 2 36 311 6.1 Nigel Johnson Nigel Johnson Season gp-gs min/avg fg-fga pct F-Throws Rebounds Season gp-gs min/avg fg-fga pct ff-fta pct off def to blk still Scoring Season gp-gs min/avg fg-fga pct ff-fta colspan="5">ff Scoring 2017-18 17-0 321/18.9 37	
TOTAL 51-21 936/18.4 112-247 .453 60-145 .414 27-31 .871 4 92 96 1.9 92 1 103 58 2 36 311 6.1 Nigel Johnson Season gp-gs min/avg fg-fga pct F-Throws Rebounds Season gp-gs min/avg fg-fga pct ft-fta pct off def total Scoring Season gp-gs min/avg fg-fga pct ft-fta pct off def total storing Season gp-gs min/avg fg-fga pct ft-fta pct off def total storing 2017-18 17-0 32 34 <th c<="" td=""></th>	
Nigel JohnsonTotal3-PointF-ThrowsReboundsScoringSeasongp-gsmin/avgfg-fgapctfg-fgapctff-ftapctoffdeftotavgpffoasttoblkstlptsavg2017-1817-0321/18.937-94.39411-32.34416-28.571232342.09039161181015.9	
Total 3-Point F-Throws Rebounds Scoring Season gp-gs min/avg fg-fga pct ft-fta pct off def tot avg pf fo ast to blk stl pts avg 2017-18 17-0 321/18.9 37-94 .394 11-32 .344 16-28 .571 2 32 34 2.0 9 0 39 16 1 18 101 5.9	
Season gp-gs min/avg fq-fga pct ft-fta pct off def tot avg pf fo ast to blk stl pts avg 2017-18 17-0 321/18.9 37-94 .394 11-32 .344 16-28 .571 2 32 34 2.0 9 0 39 16 1 18 101 5.9	
2017-18 17-0 321/18.9 37-94 .394 11-32 .344 16-28 .571 2 32 34 2.0 9 0 39 16 1 18 101 5.9	
TOTAL 17-0 321/18.9 37-94 .394 11-32 .344 16-28 .571 2 32 34 2.0 9 0 39 16 1 18 101 5.9	
Austin Katstra	
Total 3-Point F-Throws Rebounds Scoring	
Season gp-gs min/avg fg-fga pct fg-fga pct ft-fta pct off def tot avg pf fo ast to blk stl pts avg	
2017-18 8-0 17/2.1 3-6 .500 1-4 .250 1-2 .500 0 4 4 0.5 1 0 0 1 0 1 8 1.0	
TOTAL 8-0 17/2.1 3-6 .500 1-4 .250 1-2 .500 0 4 4 0.5 1 0 0 1 0 1 8 1.0	
Jack Salt	
Total 3-Point F-Throws Rebounds Scoring	
Season gp-gs min/avg fg-fga pct fg-fga pct ft-fta pct off def tot avg pf fo ast to blk stl pts avg	
2015-16 22-9 138/6.3 17-33 .515 0-0 .000 2-6 .333 14 10 24 1.1 25 0 0 10 5 1 36 1.6	
2016-17 34-34 627/18.4 52-93 .559 0-0 .000 22-45 .489 53 85 138 4.1 88 2 13 21 22 11 126 3.7	
2017-18 17-17 353/20.8 25-39 .641 0-0 .000 11-21 .524 25 41 66 3.9 37 0 6 14 15 4 61 3.6 TOTAL 73-60 1118/15.3 94-165 .570 0-0 .000 35-72 .486 92 136 228 3.1 150 2 19 45 42 16 223 3.1	
Isaiah Wilkins	
Total 3-Point F-Throws Rebounds Scoring	
Season gp-gs min/avg fg-fga pct fg-fga pct ft-fta pct off def tot avg pf fo ast to blk stl pts avg	
2014-15 28-0 264/9.4 19-48 .396 2-3 .667 6-11 .545 19 50 69 2.5 26 0 11 15 18 5 46 1.6	
2015-16 37-21 792/21.4 72-139 .518 0-3 .000 28-48 .583 55 97 152 4.1 73 0 55 27 31 28 172 4.6 2016-17 33-28 874/26.5 90-162 .556 4-7 .571 40-57 .702 78 120 198 6.0 61 2 37 34 43 33 224 6.8	
2017-18 17-17 463/27.2 46-87 .529 2-11 .182 23-29 .793 38 86 124 7.3 35 0 30 15 26 24 117 6.9	
TOTAL 115-66 2393/20.8 227-436 .521 8-24 .333 97-145 .669 190 353 543 4.7 195 2 133 91 118 90 559 4.9	