

VIRGINIA ATHLETICS MEDIA RELATIONS 295 Massie Road, Room 154 Charlottesville, VA 22904

Men's Basketball Contact: Erich Bacher OFFICE: (434) 982-5530 • CELL: (720) 318-5538

E-mail: bacher@virginia.edu ON THE WEB: VirginiaSports.com ON TWITTER: @UVAMensHoops, @erichibacher

18 NCAA TOURNAMENT APPEARANCES • 2 NCAA FINAL FOUR BERTHS • 13 NIT APPEARANCES • 6 ALL-AMERICANS • 64 ALL-ACC SELECTIONS

GAME INFORMATION

Date/Time: Friday, March 13, 2015 / 7 p.m. ET Site: Greensboro, N.C./Greensboro Coliseum (23,500) TV: ESPN - Dan Shulman, Jav Bilas, Allison Williams ACC Network - Tim Brant, Mike Gminski, Debbie Antonelli

Online: WatchESPN.com

Radio: Virginia Sports Radio Network Dave Koehn (pxp), Ted Jeffries (anlayst) Satellite Radio: Sirius (83), XM (83)

Live Stats/Twitter: VirginiaSports.com/@UVaMensHoops

Virginia vs. North Carolina: 52-128

Charlottesville: 32-44 (2-4 at John Paul Jones Arena)

Chapel Hill: 7-65 (4-23 at Smith Center) Neutral: 13-19 (3-11 at ACC Tournament)

First Meeting: Feb. 24, 1911 (W, 18-15 in Chapel Hill) Last Meeting: Feb. 2, 2015 (W, 75-64 in Chapel Hill)

Winning Streak: Virginia, 2 games

2014-15 SCHEDULE/RESULTS - 29-2, 16-2 ACC

| 2017 133 | CHEDOLL/RESOLIS 2 | , 2, 10 | 2 ACC |
|----------|------------------------------|---------|----------------------|
| Date | Opponent | TV 1 | ime/Result |
| Nov. 14 | [9] at James Madison | None | W, 79-51 |
| Nov. 16 | [9] NORFOLK STATE ^ | RSN | W, 67-39 |
| Nov. 18 | [9] SOUTH CAROLINA ST. | RSN | W, 75-55 |
| Nov. 21 | [9] G. WASHINGTON (RV) | ESPN3 | W, 59-42 |
| Nov. 25 | [8] TENNESSEE STATE ^ | ESPN3 | W, 79-36 |
| Nov. 28 | [8] vs. La Salle ^ | NBCSN | W, 64-56 |
| Nov. 29 | [8] vs. Rutgers ^ | NBCSN | W, 45-26 |
| Dec. 3 | [7] at Maryland (21) % | ESPN2 | W, 76-65 |
| Dec. 6 | [7] at VCU (RV) | ESPNU | W, 74-57 |
| Dec. 18 | [6] CLEVELAND STATE | ESPNU | W, 70-54 |
| Dec. 21 | [6] HARVARD | ESPNU | W, 76-27 |
| Dec. 30 | [3] DAVIDSON (RV) | ESPNU | W, 83-72 |
| Jan. 3 | [3] at Miami * | ESPN2 \ | <i>N</i> , 89-80 20T |
| Jan. 7 | [3] NC STATE * | ESPN2 | W, 61-51 |
| Jan. 10 | [3] at Notre Dame (13) * | ESPN2 | W, 62-56 |
| Jan. 13 | [2] CLEMSON * | ACCN | W, 65-42 |
| Jan. 17 | [2] at Boston College * | RSN | W, 66-51 |
| Jan. 22 | [2] GEORGIA TECH * | ACCN | W, 57-28 |
| Jan. 25 | [2] at Virginia Tech * | ACCN | W, 50-47 |
| Jan. 31 | [2] DUKE (4) * | ESPN | L, 69-63 |
| Feb. 2 | [3] at North Carolina (13) * | ESPN | W, 75-64 |
| Feb. 7 | [3] LOUISVILLE (9) * | ESPN | W, 52-47 |
| Feb. 11 | [2] at NC State * | ACCN | W, 51-47 |
| Feb. 14 | [2] WAKE FOREST * | ACCN | W, 61-60 |
| Feb. 16 | [2] PITTSBURGH * | ESPN | W, 61-49 |
| Feb. 22 | [2] FLORIDA STATE * | ESPNU | W, 51-41 |
| Feb. 25 | [2] at Wake Forest * | RSN | W, 70-34 |
| Feb. 28 | [2] VIRGINIA TECH * | ACCN | W, 69-57 |
| Mar. 2 | [2] at Syracuse * | ESPN | W, 59-47 |
| Mar. 7 | [2] at Louisville * (16) | ESPN | L, 59-57 |
| Mar. 12 | [3] vs. Florida State ** | ESPN/AC | CN W, 58-44 |
| Mar. 13 | [3] vs. No. Carolina (19) ** | ESPN/AC | CN 7 p.m. |
| | | | |

HOME GAMES IN BOLD CAPS

- ^ Barclays Center Classic; % ACC/Big Ten Challenge; * ACC game,
- ** ACC Tournament, Greensboro, N.C.

PRONUNCIATION GUIDE

| DARION Atkins | derry-ON |
|------------------|-----------------|
| Marial SHAYOK | shay-OCK |
| London PERRANTES | per-N-tez |
| Rob VOZENILEK | voh-zin-ill-eck |



[3] VIRGINIA CAVALIERS (29-2, 16-2 ACC)

Head Coach: Tony Bennett (Green Bay, 1992)

Record at Virginia: 135-62 (6th season), Career Record: 204-95 (9th season)



[19] NORTH CAROLINA TAR HEELS (23-10, 11-7 ACC)

Head Coach: Roy Williams (North Carolina, 1972)

Record at North Carolina: 329-99 (12th season), Career Record: 747-200 (27th season)

FOR OPENERS

- No. 1 seed Virginia plays No. 5 seed North Carolina (23-10) in the 62nd Annual ACC Tournament semifinals on Friday, March 13 at 7
- Virginia went 1-0 vs. North Carolina during the regular season.
- The Cavaliers rank No. 1 nationally in scoring defense at 50.1 ppg, which is the third lowest average in the shot clock era (since 1986).
- UVa's 29-2 record ties for its best through 31 games (1981-82).
- Justin Anderson returned to action in the ACC Tournament guarterfinals after missing eight games with a fractured finger (Feb. 7) and appendectomy (March 5).

A WIN VS. NORTH CAROLINA WOULD...

- Give Virginia its second consecutive ACC Tournament final appearance (8th all-time).
- Give UVa a five-game winning streak in the ACC Tournament.
- Give UVa a school-record tying 30 wins (1982 and 2014).
- Give UVa 83 wins during a three-year span, its most since winning 88 games from 1981-83.
- Give UVa five wins vs. ranked opponents (four away from home), its most since six in 2000-01.
- Give UVa a combined 14 road/neutral wins, its most since 15 in
- Give UVa its first win vs. North Carolina during the ACC Tournament in Greensboro (0-5).
- Give UVa two wins vs. North Carolina in the same season for the first time since 2001-02.

ALL-TIME IN THE ACC TOURNAMENT

- Virginia is 35-59 all-time in the ACC Tournament.
- UVa is the reigning ACC Tournament champion after posting wins against Florida State, Pitt and Duke last season.
- Virginia also captured the 1976 ACC Tournament championship with a 67-62 win over North Carolina.
- Virginia is 17-23 in ACC Tournament games in Greensboro.
- The Cavaliers are 7-14 all-time in the ACC Tournament semifinals
- Tony Bennett is 5-4 all-time in the ACC Tournament.

LAST TIME OUT

- Evan Nolte scored 11 points, including a trio of 3-pointers, as No. 1 seed Virginia topped No. 9 seed Florida State 58-44 in ACC Tournament quarterfinal action on March 12.
- Mike Tobey added 11 points and six rebounds, and Malcolm Brogdon added 10 points and a 6-6 effort from the charity strip.
- Xavier Rathan-Mayes led the Seminoles with 13 points on 6-18 shooting from the floor.
- The Cavaliers started 6-6 from the floor en route to a 34-17 halftime lead.
- Florida State cut the margin to 44-39 in the second half, but Virginia outscored the Seminoles 14-5 in the last 7:06 to secure the win.

ALL-TIME AGAINST NORTH CAROLINA

- Virginia is 52-128 all-time vs. North Carolina in the series that dates back to 1910-11.
- Virginia is 3-11, including an 0-5 mark in the ACC Tournament in Greensboro, N.C., in neutral site games against North Carolina.
- The Cavaliers have a two-game winning streak against North Carolina, including a 75-64 win earlier this season at Smith Center.
- Virginia is 3-2 against North Carolina in its last five games and 4-6 in its last 10.
- Tony Bennett is 4-4 against North Carolina at UVa and 4-5 career.

LAST TIME VS. THE TAR HEELS

- Malcolm Brogdon scored 17 points and Virginia's defense locked up then-No. 12 North Carolina in the second half to win 75-64 in Chapel
- Justin Anderson added 16 points and a career-high seven assists, London Perrantes had 15 points and six assists, and Anthony Gill chipped in 13 points and a team-high seven rebounds off the bench.
- After shooting 52 percent in the first half, Virginia limited UNC to just 11-for-29 (38 percent) after halftime.
- Virginia shot 51.8 percent from the floor, blocked seven shots and had nine steals in its eighth road win of the season.
- Marcus Paige led North Carolina with 15 points and Brice Johnson added 14 points and a game-high eight rebounds.
- Kennedy Meeks also landed in double figures with 11 points, but had six turnovers.

ACC Sixth Man of the Year had 11 pts, 6 rebs vs. FSU

Grabbed a season-high nine rebounds at Wake Forest

Scored season-high 9 points at Wake Forest

Had 4 points in 17 minutes vs. FSU

VIRGINIA'S STARTING LINEUP VS. FLORIDA STATE Pos. No. Player (Hometown) Yr.

Mike Tobey (Monroe, N.Y.)

Isaiah Wilkins (Lilburn, Ga.)

Marial Shayok (Ottawa, Ontario)

Devon Hall (Virginia Beach, Va.)

| G | 32 | London Perrantes (Los Angeles, Calif.) | So. | 6-2 | 191 | 6.2 | 2.5 | Has 12 games with six or more assists |
|------|-------|----------------------------------------|-------|-----|-----|------|-----|---------------------------------------------------------|
| G | 15 | Malcolm Brogdon (Atlanta, Ga.) | R-Jr. | 6-5 | 215 | 13.5 | 3.9 | Has 10 or more points in 11 of his last 12 games |
| F | 11 | Evan Nolte (Milton, Ga.) | Jr. | 6-8 | 224 | 3.2 | 1.5 | Shooting 10-19 from 3-point range over his last 5 games |
| F | 5 | Darion Atkins (Clinton, Md.) | Sr. | 6-8 | 241 | 7.6 | 5.8 | ACC Defensive Player of the Year (ACSMA) |
| F | 13 | Anthony Gill (High Point, N.C.) | R-Jr. | 6-8 | 230 | 11.5 | 6.7 | Has 10 or more points in 8 of his last 11 games |
| OFF. | THE B | ENCH | | | | | | |
| G | 1 | Justin Anderson (Montross, Va.) | Jr. | 6-6 | 228 | 12.8 | 4.2 | Saw action vs. FSU after missing 8 games with injuries |

253 7.4 5.3

2.6

0.7

224 1.7

Jr.

Fr. 6-5 207 3.6 1.8

Fr. 6-7

7-0

R-Fr. 6-5 203 1.8

Ht. Wt. PPG RPG NOTES

10

21

C

G 4

F



DEVON HALL



G • 6-5 • 203 • R-Freshman • Virginia Beach, Va. • Cape Henry Collegiate

FRESHMAN SEASON (2014-15)

STATS

- Averaging 1.8 points per game
- Has 18 assists and nine steals

SEASON HIGHLIGHTS

- Scored five points and recorded five steals as a starter in collegiate debut at James Madison (11/14/14)
- Had three points and four assists vs. Harvard (12/21/14)
- Had four points at NC State (2/11/15)
- Had nine points (3-4 FG) at Wake Forest (2/25/15)

DID YOU KNOW?

• Brother, Mark Hall, had eight tackles, including 1.5 tackles for loss, in 10 games last season as a linebacker on Virginia's football team

CAREER/SEASON HIGHS

SEASON/CAREER HIGH

 Points
 9 at Wake Forest (2/25/15)

 FGs
 3 at Wake Forest (2/25/15)

 3FGs
 1,5x - last at Wake Forest (2/25/15)

 FTs
 2 at Wake Forest (2/25/15)

 Rebounds
 3 vs. Clemson (1/13/15)

 Assists
 4 vs. Harvard (12/21/14)

 Turnovers
 2, 2x - last at Syracuse (3/2/15)

 Blocks
 1 vs. Clemson (1/13/15)


 Steals
 5 at James Madison (11/14/14)

 Minutes
 27 at James Madison (11/14/14)

| <u>Opponent</u> | GP-GS | FG-FGA | 3FG-3FGA | FT-FTA | | Total | Α | TO | Blk | Stl | PF | Min | <u>Pts</u> |
|----------------------|-------|--------|----------|--------|-----|-------|---|----|-----|-----|----|-----|------------|
| at James Madison | 1-1 | 2-4 | 1-1 | 0-0 | 0-1 | 1 | 2 | 2 | 0 | 5 | 1 | 27 | 5 |
| Norfolk State | 2-1 | 1-3 | 0-0 | 0-0 | 2-0 | 2 | 2 | 1 | 0 | 1 | 0 | 18 | 2 |
| South Carolina State | | 1-4 | 1-2 | 0-0 | 0-1 | 1 | 2 | 1 | 0 | 0 | 1 | 15 | 3 |
| George Washington | DNP | | | | | | | | | | | | |
| Tennessee State | 4-1 | 1-4 | 1-3 | 0-0 | 0-0 | 0 | 1 | 1 | 0 | 0 | 1 | 18 | 3 |
| vs. La Salle | 5-1 | 0-0 | 0-0 | 0-0 | 0-1 | 1 | 0 | 1 | 0 | 0 | 0 | 1 | 0 |
| vs. Rutgers | 6-1 | 1-1 | 0-0 | 1-1 | 0-0 | 0 | 0 | 0 | 0 | 0 | 0 | 2 | 3 |
| at Maryland | 7-1 | 0-1 | 0-0 | 0-0 | 0-0 | 0 | 0 | 0 | 0 | 1 | 0 | 5 | 0 |
| at VCU | 8-1 | 1-1 | 0-0 | 0-0 | 0-0 | 0 | 1 | 1 | 0 | 0 | 2 | 15 | 2 |
| Cleveland State | 9-1 | 0-0 | 0-0 | 0-0 | 0-2 | 2 | 0 | 0 | 0 | 0 | 0 | 13 | 0 |
| Harvard | 10-1 | 1-2 | 0-0 | 1-2 | 0-1 | 1 | 4 | 1 | 0 | 0 | 2 | 15 | 3 |
| Davidson | 11-1 | 0-1 | 0-1 | 1-2 | 0-0 | 0 | 0 | 0 | 0 | 0 | 0 | 2 | 1 |
| at Miami | 12-1 | 0-0 | 0-0 | 0-0 | 0-0 | 0 | 0 | 0 | 0 | 0 | 1 | 3 | 0 |
| NC State | DNP | | | | | | | | | | | | |
| at Notre Dame | DNP | | | | | | | | | | | | |
| Clemson | 13-1 | 0-1 | 0-1 | 0-2 | 0-3 | 3 | 2 | 0 | 1 | 0 | 2 | 11 | 0 |
| at Boston College | 14-1 | 0-0 | 0-0 | 0-0 | 0-0 | 0 | 0 | 0 | 0 | 0 | 1 | 1 | 0 |
| Georgia Tech | 15-1 | 0-0 | 0-0 | 0-0 | 0-1 | 1 | 0 | 0 | 0 | 0 | 0 | 7 | 0 |
| at Virginia Tech | 16-1 | 1-1 | 1-1 | 0-0 | 0-0 | 0 | 0 | 0 | 0 | 0 | 1 | 4 | 3 |
| Duke | 17-1 | 0-1 | 0-1 | 0-0 | 0-0 | 0 | 0 | 0 | 0 | 0 | 1 | 4 | 0 |
| at North Carolina | DNP | | | | | | | | | | | | |
| Louisville | DNP | | | | | | | | | | | | |
| at NC State | 18-1 | 2-3 | 0-1 | 0-0 | 0-0 | 0 | 1 | 0 | 0 | 0 | 2 | 12 | 4 |
| Wake Forest | 19-1 | 0-1 | 0-0 | 0-0 | 0-1 | 1 | 1 | 1 | 0 | 0 | 1 | 13 | 0 |
| Pitt | DNP | | | | | | | | | | | | |
| Florida State | 20-1 | 1-2 | 0-1 | 0-0 | 0-0 | 0 | 1 | 1 | 0 | 0 | 0 | 12 | 2 |
| at Wake Forest | 21-1 | 3-4 | 1-1 | 2-2 | 0-2 | 2 | 1 | 0 | 0 | 2 | 1 | 24 | 9 |
| Virginia Tech | 22-1 | 1-3 | 0-1 | 0-0 | 0-1 | 1 | 0 | 0 | 0 | 0 | 1 | 16 | 2 |
| at Syracuse | 23-1 | 0-3 | 0-1 | 0-2 | 0-1 | 1 | 0 | 2 | 0 | 0 | 0 | 6 | 0 |
| at Louisville | DNP | | | | | | | | | | | | |
| vs. Florida State | DNP | | | | | | | | | | | | |

| HALL'S | CAREI | ER STATIST | ICS | | | | | | | | | | | | | |
|---------------|-------|------------|--------|------|----------|------|--------|------|----------|----------|-------|-----|----|-----|-----|---------|
| Year | G-GS | Min-Avg. | FG-FGA | Pct. | 3FG-3FGA | Pct. | FT-FTA | Pct. | Off-Def. | Reb-Avg. | PF-DQ | Ast | TO | Blk | Stl | Pts-Avg |
| 2014-15 | 23-1 | 244-10.6 | 16-40 | .400 | 5-15 | .333 | 5-11 | .455 | 2-15 | 17-0.7 | 18-0 | 18 | 12 | 1 | 9 | 42-1.8 |
| ACC | 12-0 | 113-9.4 | 8-19 | .421 | 2-8 | .250 | 2-6 | .333 | 0-9 | 9-0.8 | 11-0 | 6 | 4 | 1 | 2 | 20-1.7 |
| CAREER | 23-1 | 244-10.6 | 16-40 | .400 | 5-15 | .333 | 5-11 | .455 | 2-15 | 17-0.7 | 18-0 | 18 | 12 | 1 | 9 | 42-1.8 |
| ACC | 12-0 | 113-9.4 | 8-19 | .421 | 2-8 | .250 | 2-6 | .333 | 0-9 | 9-0.8 | 11-0 | 6 | 4 | 1 | 2 | 20-1.7 |





JUSTIN ANDERSON

G • 6-6 • 228 • Junior • Montross, Va. • Montrose Christian (Md.)

JUNIOR SEASON (2014-15)

HONORS

- All-ACC Second Team (Media and Coaches)
- USBWA All-District 3 Team
- Finalist for Naismith Julius Erving Award (best small forward)
- Naismith Trophy Midseason List
- USBWA Oscar Robertson Player of the Year Midseason List
- John Wooden Award Midseason List
- USBWA's Oscar Robertson National Player of the Week and ACC Co-Player of the Week on Dec. 9.

STATS

- Ranks second on the team in scoring at 12.8 ppg and 80.4 FT%
- Was leading the ACC in 3-point shooting at 48.4% before his injuries
- Scored in double figures in 17 of 23 games

SEASON HIGHLIGHTS

- Returned to action vs. Florida State in the ACC quarterfinals after missing eight games due to a fractured finger suffered on Feb. 7 and an appendectomy on March 5
- Had a team-high 18 points and shot 4-5 on 3FGs at James Madison (11/14/14)
- Led team in scoring with 17 points vs. South Carolina State (11/18/14)
- Led team in scoring with 18 points to go along with eight rebounds vs. GW (11/21/14)
- Led team in scoring with 20 points and shot a perfect 5-5 on 3FGs vs. Tennessee St. (11/25/14)
- Had 16 points and six rebounds at Maryland (12/3/14)
- Led team with 21 points and eight rebounds at VCU (12/6/14)
- Had 14 points (4-6 3FGs) vs. Davidson (12/30/14)
- Had 16 points, including game-tying 3-pointer at the end of first OT, at Miami (1/3/15)
- Had 16 points and tied a career high with nine rebounds vs. NC State (1/7/15)
- \bullet Had 12 points (10 in the final 7:03) and had a key block on a game-tying 3-point attempt by Malik Mueller in the final minute at Virginia Tech (1/25/15)
- Had 16 points and a career-high seven assists at North Carolina (2/2/15)

DID YOU KNOW?

• Was the inaugural winner of the ACC Sixth Man of the Year Award in 2013-14


CAREER/SEASON HIGHS

| | <u>CAREER HIGH</u> | <u>SEASON HIGH</u> |
|-----------|----------------------------------------|-----------------------------------------|
| Points | 24 vs. lowa (3/27/13) | 21 at VCU (12/6/14) |
| FGs | 10 vs. Missouri State (11/30/13) | 8 vs. George Washington (11/21/14) |
| 3FGs | 5, 2x - last vs. Tenn State (11/25/14) | 5 vs. Tennessee State (11/25/14) |
| FTs | 9 vs. St. John's (3/24/13) | 8 at Boston College (1/17/15) |
| Rebounds | 9, 3x - last vs. NC State (1/7/15) | 9 vs. NC State (1/7/15) |
| Assists | 7 at North Carolina (2/2/15) | 7 at North Carolina (2/2/15) |
| Turnovers | 4, 3x - last at Notre Dame (1/10/15) | 4 at Notre Dame (1/10/15) |
| Blocks | 5, 2x - last vs. lowa (3/27/13) | 2 at North Carolina (2/2/15) |
| Steals | 3, 4x - last vs. lowa (3/27/13) | 2, 2x - last at North Carolina (2/2/15) |
| Minutes | 46 at Miami (1/3/15) | 46 at Miami (1/3/15) |

GP-GS FG-FGA 3FG-3FGA FT-FTA Off-Def Total A TO RIK Stl PF Min Pts

| Upponent | <u>6P-65</u> | FG-FGA | 3FG-3FGA | FI-FIA | <u>υπ-νετ</u> | iotai | A | 10 | RIK | Sti | <u> ۲۲</u> | Min | <u> Pts</u> | |
|----------------------|--------------|--------|----------|--------|---------------|-------|---|----|-----|-----|------------|-----|-------------|--|
| at James Madison | 1-1 | 6-10 | 4-5 | 2-4 | 0-6 | 6 | 4 | 2 | 0 | 0 | 0 | 30 | 18 | |
| Norfolk State | 2-2 | 3-9 | 3-5 | 2-2 | 1-3 | 4 | 4 | 3 | 0 | 1 | 1 | 22 | 11 | |
| South Carolina State | 3-3 | 4-8 | 3-6 | 6-7 | 1-4 | 5 | 2 | 0 | 1 | 1 | 1 | 24 | 17 | |
| George Washington | 4-4 | 8-13 | 0-1 | 2-3 | 3-5 | 8 | 1 | 1 | 1 | 1 | 0 | 35 | 18 | |
| Tennessee State | 5-5 | 7-7 | 5-5 | 1-1 | 0-1 | 1 | 2 | 1 | 0 | 1 | 0 | 22 | 20 | |
| vs. La Salle | 6-6 | 4-11 | 0-2 | 0-0 | 2-0 | 2 | 3 | 2 | 1 | 1 | 4 | 28 | 8 | |
| vs. Rutgers | 7-7 | 6-12 | 1-2 | 0-0 | 0-4 | 4 | 1 | 0 | 0 | 0 | 0 | 28 | 13 | |
| at Maryland | 8-8 | 5-9 | 1-3 | 5-7 | 2-4 | 6 | 0 | 1 | 0 | 0 | 2 | 25 | 16 | |
| at VCU | 9-9 | 6-7 | 3-4 | 6-6 | 8-0 | 8 | 1 | 3 | 1 | 0 | 2 | 32 | 21 | |
| Cleveland State | 10-10 | 6-11 | 2-3 | 2-2 | 1-4 | 5 | 3 | 1 | 1 | 0 | 2 | 28 | 16 | |
| Harvard | 11-11 | 3-6 | 2-3 | 0-0 | 0-4 | 4 | 2 | 3 | 0 | 2 | 1 | 21 | 8 | |
| Davidson | 12-12 | 5-8 | 4-6 | 0-1 | 0-4 | 4 | 1 | 0 | 0 | 0 | 1 | 33 | 14 | |
| at Miami | 13-13 | 4-9 | 2-5 | 6-9 | 0-2 | 2 | 3 | 0 | 0 | 0 | 2 | 46 | 16 | |
| NC State | 14-14 | 5-14 | 4-9 | 2-2 | 2-7 | 9 | 3 | 2 | 1 | 0 | 2 | 33 | 16 | |
| at Notre Dame | 15-15 | 3-6 | 2-4 | 3-4 | 1-3 | 4 | 1 | 4 | 0 | 1 | 1 | 32 | 11 | |
| Clemson | 16-16 | 5-10 | 3-6 | 2-2 | 0-2 | 2 | 1 | 0 | 1 | 1 | 1 | 28 | 15 | |
| at Boston College | 17-17 | 0-8 | 0-4 | 8-9 | 0-0 | 0 | 1 | 0 | 1 | 1 | 1 | 34 | 8 | |
| Georgia Tech | 18-18 | 3-7 | 1-2 | 0-0 | 0-3 | 3 | 4 | 0 | 1 | 1 | 2 | 28 | 7 | |
| at Virginia Tech | 19-19 | 3-7 | 2-5 | 4-4 | 1-5 | 6 | 3 | 1 | 1 | 2 | 1 | 33 | 12 | |
| Duke | 20-20 | 4-11 | 1-6 | 2-2 | 1-4 | 5 | 0 | 0 | 0 | 1 | 1 | 33 | 11 | |
| at North Carolina | 21-21 | 6-10 | 3-5 | 1-2 | 0-3 | 3 | 7 | 1 | 2 | 2 | 0 | 36 | 16 | |
| Louisville | 22-22 | 1-9 | 0-3 | 0-0 | 2-2 | 4 | 0 | 1 | 0 | 0 | 0 | 16 | 2 | |
| at NC State | DNP | | | | | | | | | | | | | |
| Wake Forest | DNP | | | | | | | | | | | | | |
| Pitt | DNP | | | | | | | | | | | | | |
| Florida State | DNP | | | | | | | | | | | | | |
| at Wake Forest | DNP | | | | | | | | | | | | | |
| Virginia Tech | DNP | | | | | | | | | | | | | |
| at Syracuse | DNP | | | | | | | | | | | | | |
| at Louisville | DNP | | | | | | | | | | | | | |
| vs. Florida State | 23-22 | 0-2 | 0-0 | 0-0 | 0-2 | 2 | 0 | 1 | 0 | 0 | 1 | 12 | 0 | |

| ANDER | SON'S | CAREER S | TATISTIC | S | | | | | | | | | | | | |
|-------------|-------|-----------|----------|------|----------|------|---------|------|----------|----------|-------|-----|-----|-----|-----|----------|
| Year | G-GS | Min-Avg. | FG-FGA | Pct. | 3FG-3FGA | Pct. | FT-FTA | Pct. | Off-Def. | Reb-Avg. | PF-DQ | Ast | TO | Blk | Stl | Pts-Avg |
| 2012-13 | 35-17 | 841-24.0 | 89-212 | .420 | 20-66 | .303 | 68-89 | .764 | 32-84 | 116-3.3 | 49-0 | 81 | 43 | 42 | 30 | 266-7.6 |
| ACC | 18-10 | 453-25.2 | 48-110 | .436 | 9-29 | .310 | 26-34 | .765 | 16-46 | 62-3.4 | 29-0 | 41 | 20 | 21 | 13 | 131-7.3 |
| 2013-14 | 37-5 | 796-21.5 | 96-236 | .407 | 30-102 | .294 | 68-95 | .716 | 26-94 | 120-3.2 | 58-1 | 54 | 51 | 28 | 13 | 290-7.8 |
| ACC | 18-0 | 381-21.2 | 49-120 | .408 | 15-50 | .300 | 37-51 | .725 | 11-38 | 49-2.7 | 29-1 | 21 | 25 | 12 | 6 | 150-8.3 |
| 2014-15 | 23-22 | 659-28.7 | 97-204 | .475 | 46-95 | .484 | 54-67 | .806 | 17-80 | 97-4.2 | 26-0 | 44 | 27 | 12 | 16 | 294-12.8 |
| ACC | 10-10 | 319-31.9 | 34-91 | .374 | 18-49 | .367 | 28-34 | .824 | 7-31 | 38-3.8 | 11-0 | 23 | 9 | 7 | 9 | 114-11.4 |
| CAREER | 95-44 | 2296-24.2 | 282-652 | .433 | 96-263 | .365 | 190-251 | .757 | 75-258 | 333-3.5 | 133-1 | 179 | 121 | 82 | 59 | 850-8.9 |
| ΔCC | 46-20 | 1153-251 | 131-321 | 408 | 12-128 | 328 | 01_110 | 765 | 34-115 | 140-3 2 | 60-1 | 85 | 54 | 40 | 28 | 305-86 |



B.J. STITH

G • 6-5 • 205 • Freshman • Lawrenceville, Va. • Oak Hill Academy

SEASON/CAREER HIGH

Points 4, 2x - last vs. Harvard (12/21/14) FGs 2, 2x - last vs. Harvard (12/21/14) 3FGs 1 vs. Clemson (1/13/15) FTs 2 at Wake Forest (2/25/15) Rebounds 2, 2x - last at Wake Forest (2/25/15)

CAREER/SEASON HIGHS

Assists 2 at Wake Forest (2/25/15)

Turnovers 2, 2x - last at Wake Forest (2/25/15)

Blocks Steals

Minutes 12 vs. Tennessee State (11/25/14)

2014-15 GAME-BY-GAME

FRESHMAN SEASON (2014-15)

• Averaging 1.3 points per game, appearing in 13 games

SEASON HIGHLIGHTS

- Made collegiate debut at James Madison and recorded two steals in eight minutes (11/14/14)
- Scored his first collegiate basket and shot 2-3 FGs in 12 minutes vs. Tennessee State (11/25/14)
- Had four points and two rebounds vs. Harvard (12/21/14)
- Made first career 3-pointer vs. Clemson (1/13/15)
- Had two points, two rebounds and two assists at Wake Forest (2/25/15)

DID YOU KNOW?

• Father, Bryant Stith, is Virginia's all-time leading scorer (2,516 points) and had a 10-year NBA career. He is currently an assistant coach at Old Dominion.

Opponent GP-GS FG-FGA 3FG-3FGA FT-FTA Off-Def Total A TO Blk Min Pts at James Madison 1-0 0-0 0-0 0-0 Norfolk State 2-0 0-1 0-1 0-0 0-1 0 0 0 0 5 0 South Carolina State 3-0 0-0 0-0 0-0 0 0 0-1 0 1 George Washington DNP Tennessee State 4-0 2-3 0-0 0-1 0-0 1 0 0 0 0 12 vs. La Salle DNP vs. Rutgers at Maryland 0-0 0-0 0 0 0 5-0 0-0 0 0 6-0 0-0 0-0 0-0 0-0 0 0 0 0 0 0 1 0 at VCU DNP Cleveland State 7-0 0-0 0-0 0-0 0 0 0 0-0 0 0 8-0 2-2 0-0 0-2 Ō 0 Harvard 0-0 Davidson DNP DNP at Miami DNP NC State at Notre Dame DNP Clemson 9-0 1-2 1-1 0-0 0-0 0 0 0 0 0 0 at Boston College 10-0 0-0 0-0 0-0 0-0 0 0 0 0 0 0 1 0 Georgia Tech 11-0 0-2 0-2 0-0 0-1 0 0 at Virginia Tech DNP Duke DNP at North Carolina DNP Louisville DNP at NC State DNP Wake Forest DNP DNP Florida State DNP

0

0 0

| STITH'S | SCARE | ER STATIST | TICS | | | | | | | | | | | | | |
|---------|--------------|-------------------|--------|------|----------|------|--------|-------|----------|----------|-------|-----|----|-----|-----|---------|
| Year | G-GS | Min-Avg. | FG-FGA | Pct. | 3FG-3FGA | Pct. | FT-FTA | Pct. | Off-Def. | Reb-Avg. | PF-DQ | Ast | TO | Blk | Stl | Pts-Avg |
| 2014-15 | 13-0 | 63-4.8 | 5-13 | .385 | 1-6 | .167 | 2-3 | .667 | 0-8 | 8-0.6 | 2-0 | 4 | 3 | 0 | 2 | 13-1.0 |
| ACC | 5-0 | 22-4.4 | 1-7 | .143 | 1-5 | .200 | 2-2 | 1.000 | 0-3 | 3-0.6 | 0-0 | 2 | 2 | 0 | 0 | 5-1.0 |
| CAREER | 13-0 | 63-4.8 | 5-13 | .385 | 1-6 | .167 | 2-3 | .667 | 0-8 | 8-0.6 | 2-0 | 4 | 3 | 0 | 2 | 13-1.0 |
| ACC | 5-0 | 22-4.4 | 1-7 | .143 | 1-5 | .200 | 2-2 | 1.000 | 0-3 | 3-0.6 | 0-0 | 2 | 2 | 0 | 0 | 5-1.0 |

at Wake Forest

Virginia Tech

at Syracuse

at Louisville vs. Florida State 12-0

DNP

13-0

0-3

0-0

0-0

0-0



MARIAL SHAYOK



G • 6-5 • 207 • Freshman • Ottawa, Ontario • Blair Academy (N.J.)

Minutes

FRESHMAN SEASON (2014-15)

STATS

- Only Cavalier first-year to appear in all 31 games
- Averaging 3.6 points and 1.8 rebounds per game
- Shooting 37.0% from 3-point range

SEASON HIGHLIGHTS

- Scored six points off the bench in collegiate debut at James Madison (11/14/14)
- Scored eight points vs. Norfolk State (11/16/14)
- Had nine points, five rebounds and four assists at Maryland (12/3/14)
- Had seven points and four assists vs. Harvard (12/21/14)
- Had nine points and five rebounds at Miami (1/3/15)
- Had six points and four rebounds vs. Pitt (2/16/15)
- Had seven points and six rebounds vs. Florida State (2/22/15)
- Had seven points, five rebounds and four assists in first career start at Wake Forest (2/25/15)

DID YOU KNOW?

• Represented Canada at the 2012 U17 World Championships in Kaunas, Lithuania

CAREER/SEASON HIGHS

SEASON/CAREER HIGH


Points 9, 2x - last at Miami (1/3/15) 4 at Maryland (12/3/14) FGs 3FGs 2, 2x - last at Miami (1/3/15) FTs 3 vs. Florida State (2/22/15) Rebounds 6 vs. Florida State (2/22/15) Assists 4, 3x - last at Wake Forest (2/25/15) Turnovers 3 vs. Florida State (2/22/15) Blocks 2, 2x - last at Miami (1/3/15) Steals 2, 6x - last at Wake Forest (2/25/15)

2014-15 GAME-BY-GAME

31 at Miami (1/3/15)

| Opponent | GP-GS | FG-FGA | 3FG-3FGA | FT-FTA | Off-Def | Total | Α | TO | Blk | Stl | PF | Min | Pts | |
|----------------------|-------|--------|----------|--------|---------|-------|---|----|-----|-----|----|-----|-----|--|
| at James Madison | 1-0 | 2-5 | 0-0 | 2-3 | 0-0 | 3 | 0 | 1 | 2 | 0 | 0 | 21 | 6 | |
| Norfolk State | 2-0 | 3-7 | 2-5 | 0-0 | 1-1 | 2 | 2 | 1 | 0 | 2 | 3 | 12 | 8 | |
| South Carolina State | 3-0 | 1-5 | 1-3 | 0-0 | 0-2 | 2 | 1 | 2 | 1 | 0 | 1 | 17 | 3 | |
| George Washington | 4-0 | 0-0 | 0-0 | 0-0 | 0-1 | 1 | 0 | 0 | 1 | 1 | 1 | 8 | 0 | |
| Tennessee State | 5-0 | 3-9 | 1-3 | 0-0 | 1-1 | 2 | 1 | 0 | 0 | 2 | 0 | 17 | 7 | |
| vs. La Salle | 6-0 | 0-0 | 0-0 | 0-0 | 0-1 | 1 | 1 | 0 | 0 | 0 | 1 | 12 | 0 | |
| vs. Rutgers | 7-0 | 2-8 | 1-3 | 0-0 | 1-2 | 3 | 0 | 0 | 0 | 0 | 2 | 16 | 5 | |
| at Maryland | 8-0 | 4-5 | 1-1 | 0-0 | 0-5 | 5 | 4 | 2 | 0 | 0 | 4 | 26 | 9 | |
| at VCU | 9-0 | 0-0 | 0-0 | 0-0 | 0-0 | 0 | 1 | 1 | 0 | 0 | 0 | 5 | 0 | |
| Cleveland State | 10-0 | 1-2 | 1-2 | 2-2 | 0-1 | 1 | 0 | 1 | 0 | 2 | 2 | 10 | 5 | |
| Harvard | 11-0 | 3-3 | 1-1 | 0-0 | 1-1 | 2 | 4 | 2 | 0 | 0 | 1 | 22 | 7 | |
| Davidson | 12-0 | 1-2 | 1-1 | 0-0 | 0-0 | 0 | 0 | 1 | 0 | 0 | 2 | 6 | 3 | |
| at Miami | 13-0 | 3-6 | 2-4 | 1-2 | 0-5 | 5 | 3 | 0 | 2 | 2 | 1 | 31 | 9 | |
| NC State | 14-0 | 1-3 | 0-1 | 0-0 | 0-1 | 1 | 2 | 1 | 1 | 2 | 1 | 17 | 2 | |
| at Notre Dame | 15-0 | 3-5 | 1-2 | 0-0 | 0-0 | 0 | 0 | 0 | 0 | 0 | 3 | 18 | 7 | |
| Clemson | 16-0 | 1-2 | 1-2 | 0-1 | 0-0 | 0 | 2 | 1 | 0 | 1 | 1 | 14 | 3 | |
| at Boston College | 17-0 | 2-4 | 1-3 | 0-0 | 1-3 | 4 | 1 | 0 | 0 | 0 | 4 | 17 | 5 | |
| Georgia Tech | 18-0 | 3-6 | 0-0 | 0-0 | 0-3 | 3 | 1 | 0 | 1 | 0 | 2 | 19 | 6 | |
| at Virginia Tech | 19-0 | 0-5 | 0-2 | 0-0 | 1-1 | 2 | 0 | 0 | 1 | 0 | 0 | 19 | 0 | |
| Duke | 20-0 | 0-1 | 0-1 | 0-0 | 0-0 | 0 | 0 | 1 | 0 | 1 | 0 | 7 | 0 | |
| at North Carolina | 21-0 | 0-1 | 0-1 | 0-0 | 0-0 | 0 | 1 | 0 | 0 | 0 | 1 | 8 | 0 | |
| Louisville | 22-0 | 0-0 | 0-0 | 0-0 | 0-0 | 0 | 0 | 0 | 0 | 1 | 2 | 4 | 0 | |
| at NC State | 23-0 | 0-3 | 0-2 | 0-0 | 1-0 | 1 | 0 | 0 | 0 | 0 | 0 | 11 | 0 | |
| Wake Forest | 24-0 | 0-2 | 0-0 | 0-0 | 0-1 | 1 | 0 | 0 | 0 | 0 | 0 | 8 | 0 | |
| Pitt | 25-0 | 2-2 | 1-1 | 1-2 | 0-4 | 4 | 1 | 0 | 0 | 0 | 1 | 21 | 6 | |
| Florida State | 26-0 | 2-4 | 0-1 | 3-6 | 0-6 | 6 | 0 | 3 | 0 | 1 | 3 | 24 | 7 | |
| at Wake Forest | 27-1 | 3-8 | 1-2 | 0-0 | 1-4 | 5 | 4 | 1 | 1 | 2 | 0 | 26 | 7 | |
| Virginia Tech | 28-1 | 0-0 | 0-0 | 0-0 | 0-0 | 0 | 0 | 0 | 0 | 0 | 2 | 1 | 0 | |
| at Syracuse | 29-1 | 0-1 | 0-1 | 0-0 | 0-1 | 1 | 0 | 0 | 0 | 0 | 0 | 6 | 0 | |
| at Louisville | 30-1 | 1-3 | 1-3 | 0-0 | 0-0 | 0 | 2 | 1 | 0 | 0 | 2 | 12 | 3 | |
| vs. Florida State | 31-1 | 1-3 | 0-1 | 2-2 | 0-0 | 0 | 1 | 1 | 0 | 0 | 1 | 17 | 4 | |

| SHAYO | K'S CA | REER STAT | ISTICS | | | | | | | | | | | | | |
|---------|--------|-----------|--------|------|----------|------|--------|------|----------|----------|-------|-----|----|-----|-----|---------|
| Year | G-GS | Min-Avg. | FG-FGA | Pct. | 3FG-3FGA | Pct. | FT-FTA | Pct. | Off-Def. | Reb-Avg. | PF-DQ | Ast | то | Blk | Stl | Pts-Avg |
| 2014-15 | 31-1 | 452-14.6 | 42-106 | .396 | 17-46 | .370 | 11-18 | .611 | 8-47 | 55-1.8 | 43-0 | 32 | 20 | 10 | 17 | 112-3.6 |
| ACC | 18-1 | 263-14.6 | 21-56 | .375 | 8-26 | .308 | 5-11 | .455 | 4-29 | 33-1.8 | 23-0 | 17 | 8 | 6 | 10 | 55-3.1 |
| CAREER | 31-1 | 452-14.6 | 42-106 | .396 | 17-46 | .370 | 11-18 | .611 | 8-47 | 55-1.8 | 43-0 | 32 | 20 | 10 | 17 | 112-3.6 |
| ACC | 10 1 | 262 116 | 21 56 | 275 | 0 26 | 200 | E 11 | 155 | 4 20 | 22 1 0 | 22.0 | 17 | 0 | 6 | 10 | EE 2 1 |



DARION ATKINS



F • 6-8 • 241 • Senior • Clinton, Md. • Landon School

SENIOR SEASON (2014-15)

HONORS

- ACC Defensive Player of the Year (Media)
- All-ACC Defensive Team (Media)

STATS

- Only ACC player to lead his team in blocks (33) and steals (26) this season
- Averaging 7.6 points and 5.8 rebounds per game, both career highs
- Scored in double figures in six games (six double figure games in first three seasons)
- Ranks eighth in UVa history with 99 career blocks

SEASON HIGHLIGHTS

- Pulled down 10 rebounds at James Madison (11/14/14)
- Scored nine points and shot a perfect 4-4 from the field vs. Norfolk State (11/16/14)
- Had 11 rebounds and three blocked shots vs. George Washington (11/21/14)
- Tied a career high of three steals to go with six points and six rebounds vs. La Salle (11/28/14)
- Missed the game at VCU (12/6/14) due to injury
- First career double-double (13 pts., 10 rebs.) vs. Davidson (12/30/14)
- Had eight points and a career-high 12 rebounds at Miami (1/3/15)
- Had 14 points and eight rebounds at Notre Dame (1/10/15)
- Had nine points, seven rebounds, and tied a career high with three steals vs. Louisville (2/7/15)
- Had nine points, six rebounds and four blocks vs. Pitt (2/16/15)
- Had 11 points and a career high four steals vs. Florida State (2/22/15)
- Had 10 points at Wake Forest (2/25/15)
- Had 16 points, six rebounds and three assists on his senior day vs. Virginia Tech (2/28/15)
- Had 10 points and seven rebounds at Louisville (3/7/15)

DID YOU KNOW?

 \bullet Celebrated senior day with two dunks in the final minute of his last game at John Paul Jones Arena against Virginia Tech (2/28/15)

CAREER/SEASON HIGHS

| | CAREER HIGH | SEASON HIGH |
|-----------|------------------------------------------|------------------------------------------|
| Points | 17 vs. Morgan State (12/19/12) | 16 vs. Virginia Tech (2/28/15) |
| FGs | 8 vs. Morgan State (12/19/12) | 7, 2x - last vs. Virginia Tech (2/28/15) |
| 3FGs | - | - |
| FTs | 4, 2x - last at Georgia Tech (2/8/14) | 3 at Virginia Tech (1/25/15) |
| Rebounds | 12 at Miami (1/3/15) | 12 at Miami (1/3/15) |
| Assists | 3, 2x - last vs. Virginia Tech (2/28/15) | 3 vs. Virginia Tech (2/28/15) |
| Turnovers | 3, 3x - last at Syracuse (3/2/15) | 3, 2x - last at Syracuse (3/2/15) |
| Blocks | 5 vs. Northern Iowa (12/21/13) | 4 vs. Pitt (2/16/15) |
| Steals | 4 vs. Florida State (2/22/15) | 4 vs. Florida State (2/22/15) |
| Minutes | 36 vs. Green Bay (12/1/12) | 34 vs. Virginia Tech (2/28/15) |

| ı | <u>Opponent</u> | GP-GS | FG-FGA | 3FG-3FGA | | Off-Def | <u>Total</u> | Α | T0 | Blk | Stl | PF | Min | <u>Pts</u> |
|---|----------------------|-------|--------|----------|-----|---------|--------------|---|----|-----|-----|----|-----|------------|
| ı | at James Madison | 1-0 | 3-7 | 0-0 | 1-2 | 3-7 | 10 | 1 | 1 | 1 | 0 | 3 | 29 | 7 |
| ı | Norfolk State | 2-0 | 4-4 | 0-0 | 1-3 | 0-1 | 1 | 0 | 2 | 2 | 2 | 2 | 15 | 9 |
| ı | South Carolina State | 3-1 | 4-8 | 0-0 | 0-0 | 3-4 | 7 | 1 | 2 | 1 | 0 | 0 | 18 | 8 |
| ı | George Washington | 4-2 | 4-8 | 0-0 | 0-0 | 5-6 | 11 | 1 | 2 | 3 | 1 | 3 | 25 | 8 |
| ı | Tennessee State | 5-3 | 2-3 | 0-0 | 0-1 | 1-2 | 3 | 1 | 1 | 1 | 1 | 1 | 12 | 4 |
| ı | vs. La Salle | 6-4 | 3-5 | 0-0 | 0-0 | 2-4 | 6 | 1 | 3 | 2 | 3 | 4 | 28 | 6 |
| ı | vs. Rutgers | 7-5 | 1-3 | 0-0 | 1-2 | 2-5 | 7 | 1 | 0 | 1 | 2 | 3 | 22 | 3 |
| ı | at Maryland | 8-6 | 2-4 | 0-0 | 0-0 | 1-1 | 2 | 0 | 0 | 0 | 0 | 1 | 9 | 4 |
| ı | at VCU | DNP | | | | | | | | | | | | |
| ı | Cleveland State | 9-6 | 1-2 | 0-0 | 1-2 | 1-4 | 5 | 1 | 2 | 1 | 0 | 1 | 16 | 3 |
| ı | Harvard | 10-6 | 4-6 | 0-0 | 0-0 | 1-1 | 2 | 0 | 0 | 0 | 0 | 4 | 14 | 8 |
| ı | Davidson | 11-6 | 6-8 | 0-0 | 1-2 | 6-4 | 10 | 1 | 0 | 0 | 0 | 1 | 18 | 13 |
| ı | at Miami | 12-6 | 3-8 | 0-0 | 2-3 | 5-7 | 12 | 1 | 1 | 1 | 0 | 4 | 31 | 8 |
| ı | NC State | 13-7 | 2-2 | 0-0 | 0-0 | 1-7 | 8 | 0 | 1 | 1 | 0 | 0 | 19 | 4 |
| ı | at Notre Dame | 14-8 | 7-11 | 0-0 | 0-0 | 4-4 | 8 | 0 | 1 | 2 | 0 | 2 | 25 | 14 |
| ı | Clemson | 15-9 | 2-7 | 0-1 | 2-4 | 1-5 | 6 | 1 | 0 | 0 | 0 | 1 | 27 | 6 |
| ı | at Boston College | 16-10 | 4-8 | 0-0 | 0-0 | 1-4 | 5 | 0 | 1 | 2 | 0 | 2 | 24 | 8 |
| ı | Georgia Tech | 17-11 | 2-6 | 0-0 | 1-2 | 3-5 | 8 | 0 | 0 | 0 | 0 | 2 | 21 | 5 |
| ı | at Virginia Tech | 18-12 | 3-6 | 0-0 | 3-5 | 0-4 | 4 | 0 | 0 | 0 | 1 | 1 | 28 | 9 |
| ı | Duke | 19-13 | 4-10 | 0-0 | 1-1 | 3-1 | 4 | 2 | 1 | 0 | 1 | 2 | 28 | 9 |
| ı | at North Carolina | 20-14 | 3-7 | 0-0 | 0-0 | 0-2 | 2 | 0 | 1 | 2 | 2 | 2 | 32 | 6 |
| ı | Louisville | 21-15 | 4-9 | 0-0 | 1-2 | 1-6 | 7 | 1 | 0 | 2 | 3 | 2 | 29 | 9 |
| ı | at NC State | 22-16 | 1-5 | 0-0 | 0-0 | 2-4 | 6 | 1 | 2 | 1 | 0 | 1 | 23 | 2 |
| ı | Wake Forest | 23-17 | 3-8 | 0-0 | 0-1 | 2-4 | 6 | 1 | 2 | 0 | 0 | 2 | 29 | 6 |
| ı | Pitt | 24-18 | 4-9 | 0-0 | 1-2 | 1-5 | 6 | 0 | 0 | 4 | 0 | 2 | 30 | 9 |
| ı | Florida State | 25-19 | 5-7 | 0-0 | 1-4 | 1-1 | 2 | 1 | 2 | 1 | 4 | 1 | 28 | 11 |
| ı | at Wake Forest | 26-20 | 4-5 | 0-0 | 2-3 | 1-1 | 2 | 0 | 0 | 0 | 0 | 3 | 14 | 10 |
| ı | Virginia Tech | 27-21 | 7-11 | 0-0 | 2-5 | 2-4 | 6 | 3 | 1 | 2 | 2 | 2 | 34 | 16 |
| ı | at Šyracuse | 28-22 | 3-6 | 0-0 | 0-0 | 4-5 | 9 | 0 | 3 | 0 | 2 | 3 | 26 | 6 |
| J | at Louisville | 29-23 | 5-8 | 0-0 | 0-1 | 3-4 | 7 | 0 | 1 | 1 | 2 | 0 | 31 | 10 |
| l | vs. Florida State | 30-24 | 2-3 | 0-0 | 2-2 | 0-3 | 3 | 0 | 3 | 2 | 0 | 3 | 21 | 6 |
| | | | | | | | | | | | | | | |

| ATKINS | ATKINS' CAREER STATISTICS | | | | | | | | | | | | | | | |
|---------|---------------------------|-----------|---------|------|----------|------|--------|-------|--------------|----------|-------|-----|----|-----|-----|---------|
| Year | G-GS | Min-Avg. | FG-FGA | Pct. | 3FG-3FGA | Pct. | FT-FTA | Pct. | Off-Def. | Reb-Avg. | PF-DQ | Ast | TO | Blk | Stl | Pts-Avg |
| 2011-12 | 27-0 | 275-10.2 | 25-43 | .581 | 0-0 | .000 | 11-19 | .579 | 23-39 | 62-2.3 | 50-1 | 3 | 5 | 19 | 12 | 61-2.3 |
| ACC | 16-0 | 190-11.9 | 15-27 | .556 | 0-0 | .000 | 5-8 | .625 | 14-25 | 39-2.4 | 36-1 | 2 | 3 | 14 | 8 | 35-2.2 |
| 2012-13 | 26-12 | 407-15.7 | 53-108 | .491 | 0-0 | .000 | 15-25 | .600 | 28-53 | 81-3.1 | 41-1 | 9 | 22 | 28 | 11 | 121-4.7 |
| ACC | 9-3 | 94-9.4 | 5-18 | .278 | 0-0 | .000 | 4-4 | 1.000 | 4-14 | 18-1.8 | 10-0 | 1 | 4 | 6 | 1 | 14-1.4 |
| 2013-14 | 37-3 | 386-10.4 | 45-93 | .484 | 0-0 | .000 | 21-36 | .583 | 34-48 | 82-2.2 | 47-0 | 11 | 25 | 19 | 6 | 111-3.0 |
| ACC | 18-0 | 150-8.3 | 19-38 | .500 | 0-0 | .000 | 9-13 | .692 | <i>7-20</i> | 27-1.5 | 26-0 | 2 | 9 | 4 | 2 | 47-2.6 |
| 2014-15 | 30-24 | 706-23.5 | 102-194 | .526 | 0-1 | .000 | 23-47 | .489 | 60-115 | 175-5.8 | 58-0 | 19 | 33 | 33 | 26 | 227-7.6 |
| ACC | 18-17 | 479-26.6 | 66-133 | .496 | 0-1 | .000 | 16-33 | .485 | <i>35-73</i> | 108-6.0 | 32-0 | 11 | 17 | 19 | 17 | 148-8.2 |
| CAREER | 120-39 | 1774-14.8 | 225-438 | .514 | 0-1 | .000 | 70-127 | .551 | 145-255 | 400-3.3 | 196-2 | 42 | 85 | 99 | 55 | 520-4.3 |
| ACC | 62-20 | 913-147 | 105-216 | 486 | 0-1 | 000 | 34-58 | 586 | 60-132 | 192-31 | 104-1 | 16 | 33 | 43 | 28 | 244-3 9 |



MIKE TOBEY



C • 7-0 • 253 • Junior • Monroe, N.Y. • Blair Academy (N.J.)

JUNIOR SEASON (2014-15)

HONORS

• ACC Sixth Man of the Year (Coaches)

STATS

- Averaging 7.4 points and 5.3 rebounds per game, both career highs
- Scored in double figures in 10 games
- Second on the team with 22 blocks

SEASON HIGHLIGHTS

- Recorded 10 points and seven rebounds and two blocks vs. Norfolk State (11/16/14)
- Recorded a career-high 16 rebounds and scored 13 points vs. Tennessee State (11/25/14)
- Had 14 points and six rebounds at Maryland (12/3/14)
- Had 15 points (6-7 FG) and 10 rebounds vs. Harvard (12/21/14)
- Had 14 points at Miami (1/3/15)
- Shot a perfect 4-4 from the field and had nine points in 13 minutes vs. Louisville (2/7/15)
- Had 11 points and nine rebounds at NC State (2/11/15)
- Had 10 points and eight rebounds at Syracuse (3/2/15)
- Had 11 points (5-6 FGs) and six rebounds vs. Florida State in ACC Quarterfinals (3/12/15)

DID YOU KNOW?

• Helped Team USA to the gold medal at the 2013 FIBA U19 World Championships in Prague, Czech Republic, where he was teammates with fellow ACC players Montrezl Harrell (Louisville), Jahlil Okafor (Duke), James Robinson (Pitt) and Justise Winslow (Duke)

CAREER/SEASON HIGHS

| | CAREER HIGH | SEASON HIGH |
|-----------|-------------------------------------------|-----------------------------------------|
| Points | 19 vs. Wofford (12/30/12) | 15 vs. Harvard (12/21/14) |
| FGs | 9 vs. Wofford (12/30/12) | 6, 2x - last at Miami (1/3/15) |
| 3FGs | 1, 4x - last vs. Memphis (3/23/14) | - |
| FTs | 7 vs. Seattle (11/17/12) | 6 at Maryland (12/3/14) |
| Rebounds | 16 vs. Tennessee State (11/25/14) | 16 vs. Tennessee State (11/25/14) |
| Assists | 2, 3x - last vs. Norfolk State (11/16/14) | 2 vs. Norfolk State (11/16/14) |
| Turnovers | 3, 6x - last at Va. Tech (1/25/15) | 3, 2x - last at Va. Tech (1/25/15) |
| Blocks | 4 vs. Notre Dame (2/22/14) | 2, 6x - last at North Carolina (2/2/15) |
| Steals | 2, 2x - last vs. Rutgers (11/29/14) | 2 vs. Rutgers (11/29/14) |
| Minutes | 33 at Miami (1/3/15) | 33 at Miami (1/3/15) |

| Opponent | GP-GS | FG-FGA | 3FG-3FGA | FT-FTA | Off-Def | Total | <u>A</u> | <u>TO</u> | Blk | <u>Stl</u> | <u>PF</u> | Min | <u>Pts</u> | |
|----------------------|-------|--------|----------|--------|---------|-------|----------|-----------|-----|------------|-----------|-----|------------|--|
| at James Madison | 1-1 | 2-3 | 0-0 | 2-3 | 2-4 | 6 | 1 | 3 | 2 | 1 | 5 | 15 | 6 | |
| Norfolk State | 2-2 | 4-6 | 0-0 | 2-4 | 0-7 | 7 | 2 | 1 | 2 | 0 | 2 | 20 | 10 | |
| South Carolina State | 3-2 | 4-7 | 0-0 | 2-2 | 3-2 | 5 | 0 | 0 | 1 | 0 | 2 | 16 | 10 | |
| George Washington | 4-2 | 3-9 | 0-0 | 0-2 | 3-2 | 5 | 0 | 0 | 0 | 0 | 3 | 17 | 6 | |
| Tennessee State | 5-2 | 5-9 | 0-0 | 3-3 | 4-12 | 16 | 1 | 0 | 0 | 0 | 1 | 18 | 13 | |
| vs. La Salle | 6-2 | 3-5 | 0-0 | 1-3 | 2-2 | 4 | 0 | 1 | 1 | 1 | 4 | 13 | 7 | |
| vs. Rutgers | 7-2 | 1-6 | 0-0 | 0-0 | 3-4 | 7 | 0 | 0 | 0 | 2 | 1 | 21 | 2 | |
| at Maryland | 8-2 | 4-7 | 0-0 | 6-7 | 2-4 | 6 | 0 | 0 | 2 | 1 | 3 | 22 | 14 | |
| at VCU | 9-3 | 4-6 | 0-0 | 0-0 | 4-4 | 8 | 1 | 2 | 0 | 0 | 2 | 25 | 8 | |
| Cleveland State | 10-4 | 2-2 | 0-0 | 2-2 | 1-2 | 3 | 1 | 0 | 1 | 0 | 4 | 16 | 6 | |
| Harvard | 11-5 | 6-7 | 0-0 | 3-3 | 1-9 | 10 | 1 | 1 | 2 | 0 | 1 | 22 | 15 | |
| Davidson | 12-6 | 1-6 | 0-0 | 2-2 | 4-3 | 7 | 0 | 0 | 0 | 0 | 1 | 17 | 4 | |
| at Miami | 13-7 | 6-9 | 0-0 | 2-2 | 2-4 | 6 | 0 | 0 | 1 | 0 | 2 | 33 | 14 | |
| NC State | 14-7 | 4-7 | 0-1 | 3-4 | 3-2 | 5 | 0 | 0 | 1 | 0 | 1 | 24 | 11 | |
| at Notre Dame | 15-7 | 4-7 | 0-0 | 0-0 | 2-5 | 7 | 0 | 0 | 1 | 0 | 0 | 16 | 8 | |
| Clemson | 16-7 | 2-3 | 0-0 | 0-0 | 0-0 | 0 | 1 | 0 | 2 | 0 | 3 | 14 | 4 | |
| at Boston College | 17-7 | 0-1 | 0-0 | 0-0 | 2-0 | 2 | 0 | 2 | 0 | 0 | 3 | 9 | 0 | |
| Georgia Tech | 18-8 | 1-5 | 0-0 | 0-0 | 0-1 | 1 | 1 | 0 | 1 | 1 | 1 | 21 | 2 | |
| at Virginia Tech | 19-8 | 2-4 | 0-0 | 0-0 | 2-0 | 2 | 0 | 3 | 0 | 0 | 1 | 13 | 4 | |
| Duke | 20-8 | 3-10 | 0-0 | 2-3 | 4-1 | 5 | 0 | 0 | 0 | 1 | 1 | 18 | 8 | |
| at North Carolina | 21-9 | 3-6 | 0-0 | 2-3 | 2-1 | 3 | 0 | 2 | 2 | 0 | 2 | 19 | 8 | |
| Louisville | 22-10 | 4-4 | 0-0 | 1-2 | 2-2 | 4 | 0 | 0 | 0 | 0 | 4 | 13 | 9 | |
| at NC State | 23-11 | 4-10 | 0-0 | 3-4 | 3-6 | 9 | 0 | 2 | 1 | 1 | 1 | 29 | 11 | |
| Wake Forest | 24-11 | 3-4 | 0-0 | 2-2 | 1-1 | 2 | 0 | 0 | 0 | 0 | 2 | 14 | 8 | |
| Pitt | 25-11 | 2-4 | 0-0 | 0-0 | 0-2 | 2 | 0 | 2 | 0 | 0 | 3 | 13 | 4 | |
| Florida State | 26-11 | 0-3 | 0-0 | 3-4 | 1-4 | 5 | 1 | 0 | 0 | 0 | 0 | 13 | 3 | |
| at Wake Forest | 27-11 | 3-5 | 0-0 | 1-1 | 1-3 | 4 | 1 | 2 | 1 | 1 | 2 | 21 | 7 | |
| Virginia Tech | 28-11 | 0-3 | 0-0 | 0-0 | 2-0 | 2 | 0 | 1 | 1 | 0 | 2 | 4 | 0 | |
| at Syracuse | 29-11 | 4-7 | 0-0 | 2-2 | 4-4 | 8 | 0 | 1 | 0 | 0 | 1 | 16 | 10 | |
| at Louisville | 30-11 | 2-3 | 0-0 | 1-2 | 1-5 | 6 | 1 | 1 | 0 | 0 | 0 | 23 | 5 | |
| vs. Florida State | 31-11 | 5-6 | 0-0 | 1-2 | 1-5 | 6 | 0 | 1 | 0 | 0 | 3 | 21 | 11 | |
| | | | | | | | | | | | | | | |

| TOBEY | TOBEY'S CAREER STATISTICS | | | | | | | | | | | | | | | |
|--------------|---------------------------|-----------|---------|------|----------|-------|------------|------|--------------|----------|-------------|-----|----|-----|-----|---------|
| Year | G-GS | Min-Avg. | FG-FGA | Pct. | 3FG-3FGA | Pct. | FT-FTA | Pct. | Off-Def. | Reb-Avg. | PF-DQ | Ast | TO | Blk | Stl | Pts-Avg |
| 2012-13 | 30-2 | 416-13.9 | 87-164 | .530 | 3-5 | .600 | 27-34 | .794 | 34-52 | 86-2.9 | 40-0 | 13 | 21 | 18 | 3 | 204-6.8 |
| ACC | 13-0 | 192-14.8 | 40-73 | .548 | 1-1 | 1.000 | <i>7-9</i> | .778 | 22-24 | 46-3.5 | <i>27-0</i> | 5 | 7 | 6 | 1 | 88-6.8 |
| 2013-14 | 37-28 | 668-18.1 | 99-206 | .481 | 1-3 | .333 | 38-56 | .679 | 70-69 | 139-3.8 | 73-0 | 11 | 34 | 39 | 9 | 237-6.4 |
| ACC | 18-18 | 354-19.7 | 46-106 | .434 | 0-1 | .000 | 22-30 | .733 | <i>35-27</i> | 62-3.4 | 43-0 | 9 | 17 | 20 | 3 | 114-6.3 |
| 2014-15 | 31-11 | 556-17.9 | 91-174 | .523 | 0-1 | .000 | 46-62 | .742 | 62-101 | 163-5.3 | 61-1 | 12 | 25 | 22 | 9 | 228-7.4 |
| ACC | 18-5 | 313-17.4 | 47-95 | .495 | 0-1 | .000 | 22-29 | .759 | 32-41 | 73-4.1 | 29-0 | 5 | 16 | 11 | 4 | 116-6.4 |
| CAREER | 98-41 | 1640-16.7 | 277-544 | .509 | 4-9 | .444 | 111-152 | .730 | 166-222 | 388-4.0 | 174-1 | 36 | 80 | 79 | 21 | 669-6.8 |
| ACC | 49-23 | 859-17.5 | 133-274 | .485 | 1-3 | .333 | 51-68 | .750 | 89-92 | 181-3.7 | 99-0 | 19 | 40 | 37 | 8 | 318-6.5 |



EVAN NOLTE



F • 6-8 • 224 • Junior • Milton, Ga. • Milton

JUNIOR SEASON (2014-15)

STATS

- Averaging 3.2 points and 1.5 rebounds per game
- Shot 52.6% (10-19) from 3-point range over the last five games
- Has a five-game 3-point field goal streak

SEASON HIGHLIGHTS

- Has started the last eight games in place of Justin Anderson
- Contributed five points and two boards off the bench vs. Norfolk State (11/16/14)
- Recorded four defensive rebounds in 16 minutes of play vs. Tennessee State (11/25/14)
- Had eight points (3-4 FG, 2-3 3FG) vs. Cleveland State (12/18/14)
- Scored nine points (4-6 FG) vs. Harvard (12/21/14)
- Had five points vs. Georgia Tech (1/22/15)
- Had three points in first start of the season at NC State (2/11/15)
- Scored six points vs. Wake Forest (2/14/15)
- Had eight points and six rebounds at Wake Forest (2/25/15)
- Had six points (2-3 3FG) at Syracuse (3/2/15)
- Had six points (2-4 3FG) at Louisville (3/7/15)
- Had a season-high 11 points (3-4 3FG) vs. Florida State in ACC Quarterfinals (3/12/15)

DID YOU KNOW?

• Brother, Connor, played basketball at Georgia

| | CAREER HIGH | SEASON HIGH |
|-----------|------------------------------------|------------------------------------------|
| Points | 18 at Virginia Tech (1/24/13) | 11 vs. Florida State (3/12/15) |
| FGs | 6 at Virginia Tech (1/24/13) | 4 vs. Harvard (12/21/14) |
| 3FGs | 5 at Virginia Tech (1/24/13) | 3 vs. Florida State (3/12/15) |
| FTs | 4, 3x - last vs. Memphis (3/23/14) | 2, 3x - last vs. Florida State (3/12/15) |
| Rebounds | 7 vs. Florida State (1/19/13) | 6 at Wake Forest (2/25/15) |
| Assists | 3, 5x - last vs. Navy (11/19/13) | 2, 4x - last at Syracuse (3/2/15) |
| Turnovers | 3 vs. North Texas (11/20/12) | 2, 2x - last vs. Florida State (3/12/15) |
| Blocks | 2, 3x - last vs. Clemson (2/7/13) | 1, 5x - last vs. Florida State (3/12/15) |
| Steals | 4 at Virginia Tech (1/24/13) | 2, 2x - last at Syracuse (3/2/15) |
| Minutes | 35 at Louisville (3/7/15) | 35 at Louisville (3/7/15) |

| 201 | I / I_1 | 15 | GΔ | MF-I | RV_{-} | GAN | ΛE |
|-----|----------------|----|------|-----------|----------|-----|------|
| /V | 14- | | LIM. | IVI 🗆 – I | n 1 - | чи | /I C |

| Onnonont | CD CC | | 300 3004 | FT FTA | Off D-f | Total | ٨ | TΩ | DII. | C+I | DE | Min | D+ |
|---------------------------|-------|------------|------------------------|--------|---------|-------|---|----|------|-----|----|-----|-----|
| Opponent at James Madison | DNP | ru-ruA | 3FG-3FGA | FI-FIA | uii-pet | iotal | A | TO | Blk | Stl | PF | Min | Pt: |
| | | 1 2 | 1.2 | 2.2 | 2.0 | 2 | ^ | ^ | ^ | 1 | 1 | 11 | _ |
| Norfolk State | 1-0 | 1-3 | 1-3 | 2-2 | 2-0 | 2 | 0 | 0 | 0 | 1 | 1 | 11 | 5 |
| South Carolina State | | 1-2 | 0-1 | 0-0 | 0-1 | 1 | 2 | 0 | 0 | 0 | 0 | 18 | 2 |
| George Washington | | 0-2 | 0-2 | 0-0 | 0-0 | 0 | 0 | 0 | 0 | 1 | 0 | 12 | 0 |
| Tennessee State | 4-0 | 1-5 | 0-3 | 0-0 | 0-4 | 4 | 2 | 0 | 0 | 0 | 2 | 16 | 2 |
| vs. La Salle | 5-0 | 1-2 | 0-1 | 0-0 | 1-1 | 2 | 0 | 1 | 0 | 0 | 0 | 11 | 2 |
| vs. Rutgers | 6-0 | 0-2 | 0-2 | 0-0 | 0-2 | 2 | 0 | 0 | 0 | 1 | 0 | 10 | 0 |
| at Maryland | 7-0 | 1-5 | 1-5 | 1-2 | 0-0 | 0 | 0 | 1 | 1 | 1 | 3 | 23 | 4 |
| at VCU | 8-0 | 1-3 | 1-2 | 1-2 | 0-1 | 1 | 0 | 1 | 0 | 1 | 1 | 18 | 4 |
| Cleveland State | 9-0 | 3-4 | 2-3 | 0-0 | 0-2 | 2 | 1 | 0 | 1 | 0 | 3 | 15 | 8 |
| Harvard | 10-0 | 4-6 | 1-3 | 0-0 | 1-2 | 3 | 0 | 0 | 0 | 1 | 2 | 14 | 9 |
| Davidson | 11-0 | 0-3 | 0-3 | 2-2 | 0-2 | 2 | 1 | 0 | 0 | 1 | 2 | 17 | 2 |
| at Miami | 12-0 | 1-1 | 0-0 | 0-2 | 0-1 | 1 | 1 | 0 | 0 | 0 | 4 | 10 | 2 |
| NC State | 13-0 | 0-1 | 0-1 | 0-0 | 0-1 | 1 | 0 | 0 | 0 | 0 | 0 | 6 | 0 |
| at Notre Dame | 14-0 | 0-0 | 0-0 | 0-0 | 0-1 | 1 | 1 | 1 | 0 | 0 | 0 | 9 | 0 |
| Clemson | 15-0 | 0-2 | 0-2 | 0-0 | 0-1 | 1 | 0 | 2 | 0 | 0 | 3 | 11 | 0 |
| at Boston College | 16-0 | 0-1 | 0-1 | 0-0 | 0-0 | 0 | 1 | 0 | 0 | 0 | 1 | 10 | 0 |
| Georgia Tech | 17-0 | 2-2 | 1-1 | 0-0 | 0-2 | 2 | 1 | 0 | 0 | 0 | 0 | 6 | 5 |
| at Virginia Tech | 18-0 | 0-1 | 0-1 | 0-0 | 0-0 | 0 | 0 | 1 | 0 | 0 | 0 | 3 | 0 |
| Duke | 19-0 | 0-0 | 0-0 | 0-0 | 0-1 | 1 | 0 | 0 | 0 | 0 | 0 | 4 | 0 |
| at North Carolina | 20-0 | 0-1 | 0-1 | 0-0 | 0-0 | 0 | 0 | 0 | 0 | 0 | 0 | 3 | 0 |
| Louisvlle | 21-0 | 1-2 | 1-2 | 0-0 | 0-1 | 1 | 0 | 0 | Ô | Ô | 1 | 24 | 3 |
| at NC State | 22-1 | 1-2 | 1-2 | 0-0 | 0-0 | Ö | 1 | Õ | 1 | 1 | 2 | 24 | 3 |
| Wake Forest | 23-2 | 2-4 | 2-4 | 0-0 | 0-0 | 0 | 1 | 1 | 0 | 0 | 1 | 30 | 6 |
| Pitt | 24-3 | 0-6 | 0-5 | 0-0 | 1-0 | 1 | i | 1 | Ô | 1 | ż | 28 | 0 |
| Florida State | 25-4 | 1-4 | 0-3 | 0-2 | 0-2 | ż | 0 | Ö | 0 | 2 | 1 | 29 | 2 |
| at Wake Forest | 26-5 | 3-6 | 2-4 | 0-0 | 0-6 | 6 | 1 | 1 | 1 | 1 | 2 | 30 | 8 |
| Virginia Tech | 27-6 | 1-5 | 1-4 | 2-2 | 0-2 | 2 | ż | i | Ó | 0 | 2 | 33 | 5 |
| at Syracuse | 28-7 | 2-4 | 2-3 | 0-0 | 0-3 | 3 | 2 | 0 | 0 | 2 | 2 | 31 | 6 |
| at Louisville | 29-8 | 2-5 | 2-4 | 0-0 | 0-1 | 1 | 1 | 1 | 0 | 0 | 3 | 35 | 6 |
| vs. Florida State | 30-9 | 2-3 3-4 | 2- 4 3-4 | 2-2 | 0-1 | 2 | 1 | 2 | 1 | 0 | 1 | 32 | 11 |
| vs. i iviiua State | 30-3 | J-4 | J- 4 | 2-2 | 0-2 | 2 | ' | 2 | ' | U | ' | JZ | ' |
| | | | | | | | | | | | | | |

| NOLTE' | NOLTE'S CAREER STATISTICS | | | | | | | | | | | | | | | |
|---------|---------------------------|-----------|---------|------|----------|------|--------|------|----------|----------|-------|-----|----|-----|-----|---------|
| Year | G-GS | Min-Avg. | FG-FGA | Pct. | 3FG-3FGA | Pct. | FT-FTA | Pct. | Off-Def. | Reb-Avg. | PF-DQ | Ast | TO | Blk | Stl | Pts-Avg |
| 2012-13 | 35-8 | 694-19.8 | 65-157 | .414 | 42-108 | .389 | 26-33 | .788 | 21-63 | 84-2.4 | 78-2 | 36 | 21 | 16 | 27 | 198-5.7 |
| ACC | 18-5 | 368-20.4 | 33-89 | .371 | 25-69 | .362 | 9-13 | .692 | 11-33 | 44-2.6 | 42-1 | 13 | 9 | 10 | 13 | 100-5.6 |
| 2013-14 | 32-0 | 297-9.3 | 26-66 | .394 | 17-51 | .333 | 19-26 | .731 | 7-20 | 27-0.8 | 27-0 | 8 | 10 | 3 | 7 | 88-2.8 |
| ACC | 15-0 | 137-9.1 | 12-33 | .364 | 8-26 | .308 | 3-7 | .429 | 4-10 | 14-0.9 | 10-0 | 4 | 4 | 2 | 1 | 35-2.3 |
| 2014-15 | 30-9 | 523-17.4 | 32-88 | .364 | 21-70 | .300 | 10-16 | .625 | 5-39 | 44-1.5 | 39-0 | 20 | 14 | 5 | 14 | 95-3.2 |
| ACC | 18-8 | 326-18.1 | 16-47 | .340 | 12-38 | .316 | 2-6 | .333 | 1-22 | 23-1.3 | 24-0 | 13 | 9 | 2 | 7 | 46-2.6 |
| CAREER | 97-17 | 1514-15.6 | 123-311 | .395 | 80-229 | .349 | 55-75 | .733 | 33-122 | 155-1.6 | 144-2 | 64 | 45 | 24 | 48 | 381-3.9 |
| ACC | 51-13 | 831-16.3 | 61-169 | .361 | 45-133 | .338 | 14-26 | .538 | 16-65 | 81-1.6 | 76-1 | 30 | 22 | 14 | 21 | 181-3.5 |





ANTHONY GILL

F • 6-8 • 230 • R-Junior • High Point, N.C. • Charlotte Christian [South Carolina]

JUNIOR SEASON (2014-15)

HONORS

- All-ACC Third Team (Media)
- All-ACC Defensive Team (Coaches)
- USBWA Oscar Robertson Trophy Midseason Watch List
- MVP of Barclays Center Classic

STATS

- Leads Virginia in rebounding (6.7 rpg), field goal percentage (58.7%) and double-doubles (3)
- Scored in double figures in eight of the last 11 games (nine points in other three)

SEASON HIGHLIGHTS

- Scored 15 points on 6-8 shooting at James Madison (11/14/14)
- Had 16 points (6-6 FGs) and nine rebounds vs. Tennessee State (11/25/14)
- Recorded first career double-double with 16 points and 10 rebounds vs. La Salle (11/28/14)
- Named MVP of Barclays Center Classic after averaging 14.5 points and 7.5 rebounds wins over La Salle and Rutgers
- Had 18 points and eight rebounds in a career-high 36 minutes at VCU (12/6/14)
- Had career highs of 25 points (11-16 FGs) and 13 rebounds vs. Davidson (12/30/14)
- Recorded a double-double with 11 points and 10 rebounds at Boston College (1/17/15)
- Had 13 points and seven rebounds at North Carolina (2/2/15)
- Had 19 points and six rebounds vs. Wake Forest (2/14/15)
- Had 13 points and nine rebounds vs. Florida State (2/22/15)
- Had 16 points (6-8 FG, 4-5 FT) vs. Virginia Tech (2/28/15)
- Had 17 points (8-11 FG) and nine rebounds at Syracuse (3/2/15)

DID YOU KNOW?

• Was a high school teammate at Charlotte Christian of former Cavalier standout Akil Mitchell, who is now playing with the Rio Grande Valley Vipers of the NBA D-League

CAREER/SEASON HIGHS

| | CAREER HIGH | <u>SEASON HIGH</u> |
|-----------|------------------------------------------|------------------------------------------|
| Points | 25 vs. Davidson (12/30/14) | 25 vs. Davidson (12/30/14) |
| FGs | 11 vs. Davidson (12/30/14) | 11 vs. Davidson (12/30/14) |
| 3FGs | 2, 3x - last vs. Kentucky (2/4/12)* | - |
| FTs | 10 vs. Duke (3/16/14) | 7 vs. Florida State (2/22/15) |
| Rebounds | 13 vs. Davidson (12/30/14) | 13 vs. Davidson (12/30/14) |
| Assists | 3, 3x - last vs. Notre Dame (2/23/14) | 2, 5x - last at NC State (2/11/15) |
| Turnovers | 5, 2x - last at Syracuse (3/2/15) | 5 at Syracuse (3/2/15) |
| Blocks | 3 vs. Norfolk State (11/16/14) | 3 vs. Norfolk State (11/16/14) |
| Steals | 3, 3x - last vs. Florida State (3/12/15) | 3, 2x - last vs. Florida State (3/12/15) |
| Minutes | 36 at VCU (12/6/14) | 36 at VCU (12/6/14) |

......

* denotes at South Carolina

2014-15 GAME-BY-GAME

| <u>Opponent</u> | GP-GS | FG-FGA | 3FG-3FGA | FT-FTA | Off-Def | Total | Α | TO | Blk | Stl | PF | Min | <u>Pts</u> |
|----------------------|-------|--------|----------|--------|---------|-------|---|----|-----|-----|----|-----|------------|
| at James Madison | 1-1 | 6-8 | 0-0 | 3-3 | 0-1 | 1 | 0 | 3 | 0 | 1 | 3 | 16 | 15 |
| Norfolk State | 2-2 | 3-7 | 0-0 | 3-4 | 3-5 | 8 | 1 | 1 | 3 | 0 | 0 | 22 | 9 |
| South Carolina State | 3-3 | 4-7 | 0-0 | 3-3 | 3-5 | 8 | 1 | 1 | 0 | 1 | 1 | 22 | 11 |
| George Washington | 4-4 | 3-7 | 0-1 | 2-2 | 2-2 | 4 | 1 | 1 | 1 | 1 | 0 | 27 | 8 |
| Tennessee State | 5-5 | 6-6 | 0-0 | 4-6 | 5-4 | 9 | 2 | 0 | 2 | 1 | 0 | 19 | 16 |
| vs. La Salle | 6-6 | 5-9 | 0-0 | 6-8 | 3-7 | 10 | 0 | 0 | 0 | 3 | 4 | 34 | 16 |
| vs. Rutgers | 7-7 | 4-5 | 0-0 | 5-6 | 2-3 | 5 | 1 | 0 | 1 | 2 | 3 | 30 | 13 |
| at Maryland | 8-8 | 4-6 | 0-0 | 3-5 | 2-4 | 6 | 0 | 1 | 0 | 1 | 4 | 22 | 11 |
| at VCU | 9-9 | 7-9 | 0-0 | 4-6 | 1-7 | 8 | 1 | 0 | 0 | 0 | 0 | 36 | 18 |
| Cleveland State | 10-10 | 4-10 | 0-0 | 5-9 | 5-3 | 8 | 1 | 0 | 0 | 1 | 0 | 29 | 13 |
| Harvard | 11-11 | 1-3 | 0-0 | 1-2 | 1-5 | 6 | 0 | 0 | 1 | 0 | 4 | 14 | 3 |
| Davidson | 12-12 | 11-16 | 0-0 | 3-5 | 6-7 | 13 | 2 | 1 | 1 | 1 | 2 | 34 | 25 |
| at Miami | 13-13 | 1-6 | 0-0 | 4-8 | 2-4 | 6 | 2 | 3 | 0 | 0 | 1 | 25 | 6 |
| NC State | 14-14 | 4-9 | 0-0 | 4-4 | 4-3 | 7 | 1 | 1 | 0 | 0 | 2 | 32 | 12 |
| at Notre Dame | 15-15 | 2-5 | 0-0 | 0-0 | 1-1 | 2 | 0 | 0 | 0 | 0 | 1 | 15 | 4 |
| Clemson | 16-16 | 4-6 | 0-0 | 0-0 | 2-2 | 4 | 0 | 1 | 0 | 1 | 4 | 17 | 8 |
| at Boston College | 17-17 | 4-7 | 0-0 | 3-4 | 5-5 | 10 | 1 | 1 | 0 | 1 | 1 | 26 | 11 |
| Georgia Tech | 18-17 | 2-6 | 0-0 | 3-4 | 1-5 | 6 | 0 | 0 | 0 | 1 | 3 | 16 | 7 |
| at Virginia Tech | 19-18 | 3-7 | 0-0 | 2-2 | 5-2 | 7 | 0 | 2 | 0 | 0 | 4 | 17 | 8 |
| Duke | 20-19 | 2-5 | 0-0 | 0-0 | 0-2 | 2 | 2 | 1 | 0 | 0 | 3 | 19 | 4 |
| at North Carolina | 21-19 | 6-8 | 0-0 | 1-3 | 3-4 | 7 | 1 | 0 | 1 | 1 | 1 | 27 | 13 |
| Louisville | 22-19 | 3-5 | 0-0 | 4-6 | 3-5 | 8 | 0 | 0 | 0 | 1 | 1 | 28 | 10 |
| at NC State | 23-19 | 3-6 | 0-0 | 3-8 | 6-5 | 11 | 2 | 1 | 0 | 0 | 2 | 24 | 9 |
| Wake Forest | 24-20 | 7-10 | 0-0 | 5-8 | 2-4 | 6 | 0 | 2 | 1 | 1 | 2 | 31 | 19 |
| Pitt | 25-21 | 3-7 | 0-0 | 6-8 | 4-2 | 6 | 1 | 2 | 0 | 0 | 3 | 26 | 12 |
| Florida State | 26-22 | 3-5 | 0-0 | 7-11 | 4-5 | 9 | 1 | 2 | 0 | 2 | 1 | 31 | 13 |
| at Wake Forest | 27-23 | 5-7 | 0-0 | 1-3 | 4-3 | 7 | 1 | 2 | 2 | 0 | 2 | 21 | 11 |
| Virginia Tech | 28-24 | 6-8 | 0-0 | 4-5 | 2-3 | 5 | 1 | 1 | 1 | 1 | 2 | 29 | 16 |
| at Syracuse | 29-25 | 8-11 | 0-0 | 1-1 | 7-2 | 9 | 0 | 5 | 0 | 1 | 3 | 34 | 17 |
| at Louisville | 30-26 | 4-5 | 0-0 | 1-3 | 1-1 | 2 | 1 | 2 | 0 | 2 | 4 | 23 | 9 |
| vs. Florida State | 31-27 | 3-7 | 0-0 | 3-4 | 4-3 | 7 | 0 | 0 | 0 | 3 | 4 | 26 | 9 |
| | | | | | | | | | | | | | |

GILL'S CAREER STATISTICS (AT SOUTH CAROLINA)

| Year | G-GS | Min-Avg. | FĠ-FGA | Pct. | 3FG-3FGA | Pct. | FT-FTA | Pct. | Off-Def. | Reb-Avg. | PF-DQ | Ast | TO | Blk | Stl | Pts-Avg |
|---------|-------|----------|--------|------|----------|------|--------|------|----------|---------------|-------|-----|----|-----|-----|---------|
| 2011-12 | 31-26 | 784-25.3 | 86-190 | .453 | 11-28 | .393 | 53-82 | .646 | 60-86 | 146-4.7 | 79-2 | 35 | 50 | 10 | 17 | 236-7.6 |
| SEC | 16-11 | 440-27.5 | 43-108 | .398 | 5-18 | .278 | 25-42 | .595 | 35-40 | <i>75-4.7</i> | 42-1 | 14 | 23 | 5 | 11 | 116-7.3 |

GILL'S CAREER STATISTICS (AT VIRGINIA)

| Year | G-GS | Min-Avg. | FG-FGA Po | <u>t. 3FG-3FGA</u> | Pct. | FT-FTA | Pct. | Off-Def. | Reb-Avg. | PF-DQ | Ast | то | Blk | Stl | Pts-Avg | |
|---------|-------|-----------|-------------|--------------------|------|---------|------|----------|----------|-------|-----|----|-----|-----|----------|--|
| 2013-14 | 37-6 | 733-19.8 | 111-189 .58 | 37 0-0 | .000 | 96-153 | .627 | 49-99 | 148-4.0 | 77-0 | 16 | 41 | 20 | 11 | 318-8.6 | |
| ACC | 18-0 | 351-19.5 | 44-81 .54 | 13 0-0 | .000 | 44-75 | .587 | 27-40 | 67-3.7 | 42-0 | 8 | 14 | 8 | 5 | 132-7.3 | |
| 2014-15 | 31-27 | 772-24.9 | 131-223 .58 | 37 0-1 | .000 | 94-141 | .667 | 93-114 | 207-6.7 | 66-0 | 26 | 37 | 14 | 25 | 356-11.5 | |
| ACC | 18-14 | 441-24.5 | 70-123 .50 | 59 0-0 | .000 | 49-78 | .628 | 56-58 | 114-6.3 | 40-0 | 14 | 26 | 5 | 12 | 189-10.5 | |
| CAREER | 68-33 | 1505-22.1 | 242-412 .58 | 37 0-1 | .000 | 190-294 | .646 | 142-213 | 355-5.2 | 143-0 | 42 | 78 | 34 | 36 | 674-9.9 | |
| ACC | 36-14 | 792-22.0 | 114-204 .5. | 59 0-0 | .000 | 93-153 | .608 | 83-98 | 181-5.0 | 82-0 | 22 | 40 | 13 | 17 | 321-8.9 | |



MALCOLM BROGDON



G • 6-5 • 215 • R-Junior • Atlanta, Ga. • Greater Atlanta Christian

JUNIOR SEASON (2014-15)

HONORS

- All-ACC First Team (Media and Coaches)
- ACC Co-Defensive Player of the Year (Coaches)
- All-ACC Defensive Team (Media and Coaches)
- USBWA All-District 3 Team
- Allstate NABC Good Works Team
- Naismith Trophy Midseason 30 List
- Finalist for Naismith Jerry West Award (best shooting guard)
- Finalist for USBWA Oscar Robertson Player of the Year Award
- Finalist for John Wooden Award
- Preseason All-ACC

STATS

- Only Cavalier to start every game this season
- Leads the team in scoring (13.5 ppg) and free throw percentage (86.7%)
- Led the ACC at 89.7% free throw percentage in conference games
- Scored in double figures in 15 of 18 conference games

SEASON HIGHLIGHTS

- Tallied a season-high 20 points on 5-10 shooting (2-2 3FG) vs. La Salle (11/28/14)
- Score a team-high 18 points at Maryland (12/3/14)
- Had 15 points and four assists at VCU (12/6/14)
- Had 15 points, six rebounds and six assists vs. Harvard (12/21/14)
- Had 16 points (12-12 FTs) vs. Davidson (12/30/14)
- Game-high 16 points (6-9 FG, 3-3 3FG) vs. Clemson (1/13/15)
- Had game-high 20 points and also added five rebounds at Boston College (1/17/15)
- Had 17 points and six rebounds vs. Duke (1/31/15)
- Had 17 points at North Carolina (2/2/15)
- Scored a game-high 15 points at NC State (2/11/15)
- Had 18 points vs. Pitt (2/16/15) as he reached the 1,000 career-point mark
- Had 19 points and eight rebounds vs. Virginia Tech (2/28/15)
- Had 17 points and tied a career high with four 3-pointers at Louisville (3/7/15)

DID YOU KNOW?

 \bullet Missed the entire 2012-13 season after having foot surgery in March 2012


CAREER/SEASON HIGHS

| | CAREER HIGH | SEASON HIGH |
|-----------|----------------------------------------|------------------------------------|
| Points | 23 vs. Duke (3/16/14) | 20, 2x - last at BC (1/17/15) |
| FGs | 7, 5x - last vs.Duke (1/31/15) | 7, 2x - last vs.Duke (1/31/15) |
| 3FGs | 4, 2x - last at Louisville (3/7/15) | 4 at Louisville (3/7/15) |
| FTs | 12 vs. Davidson (12/30/14) | 12 vs. Davidson (12/30/14) |
| Rebounds | 11, 2x - last at Georgia Tech (2/8/14) | 9 vs. Wake Forest (2/14/15) |
| Assists | 7, 2x - last at Maryland (3/9/14) | 6 vs. Harvard (12/21/14) |
| Turnovers | 7 at Syracuse (3/2/15) | 7 at Syracuse (3/2/15) |
| Blocks | 2, 2x - last vs. GW (11/21/14) | 2 vs. George Washington (11/21/14) |
| Steals | 5 at Notre Dame (1/28/14) | 4 vs. Wake Forest (2/14/15) |
| Minutes | 38, 5x - last at Syracuse (3/2/15) | 38, 3x - last at Syracuse (3/2/15) |

| <u>Opponent</u> | GP-GS | | 3FG-3FGA | | | | Α | TO | Blk | Stl | PF | Min | <u>Pts</u> | |
|----------------------|-------|------|----------|-------|-----|---|---|----|-----|-----|----|-----|------------|--|
| at James Madison | 1-1 | 5-9 | 0-1 | 4-4 | 1-2 | 3 | 4 | 1 | 0 | 0 | 1 | 29 | 14 | |
| Norfolk State | 2-2 | 2-7 | 2-3 | 0-0 | 0-3 | 3 | 3 | 0 | 1 | 0 | 0 | 26 | 6 | |
| South Carolina State | 3-3 | 7-11 | 0-2 | 3-4 | 0-4 | 4 | 3 | 1 | 1 | 1 | 1 | 23 | 17 | |
| George Washington | 4-4 | 5-13 | 0-2 | 5-7 | 0-5 | 5 | 2 | 2 | 2 | 0 | 1 | 35 | 15 | |
| Tennessee State | 5-5 | 1-6 | 0-4 | 0-1 | 1-0 | 1 | 3 | 0 | 0 | 0 | 1 | 18 | 2 | |
| vs. La Salle | 6-6 | 5-10 | 2-2 | 8-9 | 0-5 | 5 | 3 | 0 | 0 | 0 | 2 | 37 | 20 | |
| vs. Rutgers | 7-7 | 3-12 | 0-5 | 0-0 | 1-3 | 4 | 2 | 5 | 0 | 1 | 1 | 29 | 6 | |
| at Maryland | 8-8 | 6-10 | 2-3 | 4-6 | 1-2 | 3 | 2 | 2 | 1 | 0 | 3 | 31 | 18 | |
| at VCU | 9-9 | 6-9 | 2-4 | 1-2 | 0-3 | 3 | 4 | 5 | 0 | 1 | 2 | 34 | 15 | |
| Cleveland State | 10-10 | 4-9 | 0-2 | 8-9 | 0-2 | 2 | 2 | 0 | 0 | 0 | 0 | 31 | 16 | |
| Harvard | 11-11 | 6-9 | 2-3 | 1-2 | 1-5 | 6 | 6 | 1 | 1 | 1 | 2 | 28 | 15 | |
| Davidson | 12-12 | 2-10 | 0-2 | 12-12 | 1-3 | 4 | 1 | 1 | 1 | 1 | 4 | 34 | 16 | |
| at Miami | 13-13 | 3-8 | 1-3 | 1-1 | 0-2 | 2 | 1 | 2 | 1 | 0 | 5 | 26 | 8 | |
| NC State | 14-14 | 6-16 | 2-6 | 0-0 | 1-3 | 4 | 2 | 2 | 0 | 2 | 3 | 34 | 14 | |
| at Notre Dame | 15-15 | 4-8 | 1-2 | 4-4 | 0-3 | 3 | 4 | 1 | 0 | 0 | 2 | 37 | 13 | |
| Clemson | 16-16 | 6-9 | 3-3 | 1-1 | 0-2 | 2 | 3 | 0 | 1 | 0 | 0 | 28 | 16 | |
| at Boston College | 17-17 | 5-10 | 3-6 | 7-8 | 0-5 | 5 | 2 | 0 | 0 | 0 | 3 | 30 | 20 | |
| Georgia Tech | 18-18 | 6-8 | 1-2 | 0-0 | 1-3 | 4 | 4 | 2 | 0 | 1 | 1 | 30 | 13 | |
| at Virginia Tech | 19-19 | 3-10 | 2-5 | 0-0 | 0-3 | 3 | 0 | 2 | 0 | 1 | 2 | 37 | 8 | |
| Duke | 20-20 | 7-15 | 1-4 | 2-2 | 1-5 | 6 | 2 | 1 | 0 | 0 | 1 | 37 | 17 | |
| at North Carolina | 21-21 | 5-13 | 1-2 | 6-6 | 1-2 | 3 | 3 | 2 | 0 | 2 | 4 | 36 | 17 | |
| Louisville | 22-22 | 3-13 | 1-6 | 8-10 | 0-3 | 3 | 1 | 0 | 1 | 1 | 2 | 38 | 15 | |
| at NC State | 23-23 | 5-13 | 0-3 | 5-6 | 1-3 | 4 | 3 | 2 | 1 | 0 | 4 | 38 | 15 | |
| Wake Forest | 24-24 | 5-14 | 0-4 | 1-1 | 0-9 | 9 | 5 | 2 | 1 | 4 | 3 | 37 | 11 | |
| Pitt | 25-25 | 5-10 | 2-2 | 6-6 | 0-4 | 4 | 2 | 1 | 0 | 2 | 1 | 35 | 18 | |
| Florida State | 26-26 | 5-9 | 0-3 | 0-0 | 1-3 | 4 | 2 | 2 | 1 | 0 | 0 | 35 | 10 | |
| at Wake Forest | 27-27 | 4-12 | 0-3 | 1-1 | 1-4 | 5 | 4 | 2 | 0 | 1 | 0 | 27 | 9 | |
| Virginia Tech | 28-28 | 5-12 | 2-5 | 7-8 | 0-8 | 8 | 1 | 1 | 1 | 0 | 4 | 36 | 19 | |
| at Šyracuse | 29-29 | 4-11 | 2-6 | 0-0 | 0-1 | 1 | 1 | 7 | 0 | 1 | 3 | 38 | 10 | |
| at Louisville | 30-30 | 5-13 | 4-8 | 3-4 | 1-5 | 6 | 2 | 3 | 0 | 2 | 2 | 36 | 17 | |
| vs. Florida State | 31-31 | 2-8 | 0-1 | 6-6 | 0-2 | 2 | 1 | 1 | 0 | 0 | 3 | 24 | 10 | |
| | | | | | | | | | | | | | | |

| BROGD | BROGDON'S CAREER STATISTICS | | | | | | | | | | | | | | | |
|---------|-----------------------------|----------------|---------|------|----------|------|---------|------|----------|----------|-------|-----|-----|-----|-----|-----------|
| Year | G-GS | Min-Avg. | FG-FGA | Pct. | 3FG-3FGA | Pct. | FT-FTA | Pct. | Off-Def. | Reb-Avg. | PF-DQ | Ast | TO | Blk | Stl | Pts-Avg |
| 2011-12 | 28-1 | 626-22.4 | 63-159 | .396 | 22-68 | .324 | 40-50 | .800 | 14-64 | 78-2.8 | 38-0 | 38 | 44 | 3 | 14 | 188-6.7 |
| ACC | 14-1 | 333-23.8 | 35-80 | .438 | 10-32 | .313 | 11-15 | .733 | 7-27 | 34-2.4 | 20-0 | 14 | 19 | 1 | 9 | 91-6.5 |
| 2012-13 | R | edshirt seasor | า | | | | | | | | | | | | | |
| ACC | | | | | | | | | | | | | | | | |
| 2013-14 | 37-37 | 1163-31.4 | 150-363 | .413 | 44-119 | .370 | 126-144 | .875 | 33-168 | 201-5.4 | 71-0 | 101 | 53 | 5 | 44 | 470-12.7 |
| ACC | 18-18 | 600-33.3 | 87-195 | .446 | 22-53 | .415 | 71-80 | .888 | 22-82 | 104-5.8 | 33-0 | 58 | 17 | 2 | 23 | 267-14.8 |
| 2014-15 | 31-31 | 994-32.1 | 140-327 | .428 | 36-107 | .336 | 104-120 | .867 | 14-107 | 121-3.9 | 61-1 | 78 | 51 | 14 | 22 | 420-13.5 |
| ACC | 18-18 | 615-34.2 | 86-204 | .422 | 26-73 | .356 | 52-58 | .897 | 8-68 | 76-4.2 | 40-1 | 42 | 32 | 7 | 17 | 250-13.9 |
| CAREER | 96-69 | 2783-29.0 | 353-849 | .416 | 102-294 | .347 | 270-314 | .860 | 61-339 | 400-4.2 | 170-1 | 217 | 148 | 22 | 80 | 1078-11.2 |
| ACC | E0 27 | 15/0 21 0 | 200 470 | 121 | EO 1EO | 267 | 12/152 | 076 | 27 177 | 21112 | 02.1 | 111 | 60 | 10 | 40 | 600 12 2 |





ISAIAH WILKINS

F • 6-7 • 224 • Freshman • Lilburn, Ga. • Greater Atlanta Christian

FRESHMAN SEASON (2014-15)

STATS

- Averaging 1.7 points and 2.6 rebounds per game
- Third on the team in blocks (18)

SEASON HIGHLIGHTS

- Made collegiate debut at James Madison and scored eight points while recording five rebounds, three assists, and two blocks (11/14/14)
- Recorded eight rebounds in 13 minutes of action vs. South Carolina State (11/18/14)
- Had three points vs. Cleveland State (12/18/14)
- Had four rebounds in ACC debut at Notre Dame (1/10/15)
- Had five points (including his first career 3-pointer) vs. Clemson (1/13/15)
- Had six points and four rebounds at Boston College (1/17/15)
- Had seven points and five rebounds vs. Duke (1/31/15)
- Had two points, nine reounds and three blocks at Wake Forest (2/25/15)

DID YOU KNOW?

• Stepfather is NBA Hall of Famer Dominique Wilkins, who earlier this month had a statue unveiled outside of Philips Arena in Atlanta

CAREER/SEASON HIGHS

SEASON/CAREER HIGH

Points 8 at James Madison (11/14/14) FGs 3, 3x - last vs. Duke (1/31/15) 3FGs 1, 2x - last vs. Georgia Tech (1/22/15) FTs 2 at James Madison (11/14/14) Rebounds 9 at Wake Forest (2/25/15) Assists 3 at James Madison (11/14/14) 2, 3x - last at Boston College (1/17/15) Turnovers Blocks 3, 2x - last at Wake Forest (2/25/15) 2 at James Madison (11/14/14) Steals Minutes 23 at Wake Forest (2/25/15)

| 201 1 13 1 | | '1∟-' | I UA | | | | | | | | | | |
|-----------------------|-------|--------|----------|--------|---------|-------|---|----|-----|-----|----|-----|------------|
| <u>Opponent</u> | GP-GS | FG-FGA | 3FG-3FGA | FT-FTA | Off-Def | Total | Α | TO | Blk | Stl | PF | Min | <u>Pts</u> |
| at James Madison | 1-0 | 3-4 | 0-0 | 2-2 | 2-3 | 5 | 3 | 2 | 2 | 2 | 3 | 19 | 8 |
| Norfolk State | 2-0 | 0-1 | 0-0 | 0-0 | 1-2 | 3 | 1 | 1 | 3 | 1 | 0 | 13 | 0 |
| South Carolina State | 3-0 | 0-3 | 0-0 | 1-2 | 3-5 | 8 | 0 | 1 | 1 | 0 | 0 | 13 | 1 |
| George Washington | 4-0 | 0-0 | 0-0 | 0-0 | 0-2 | 2 | 0 | 0 | 0 | 0 | 0 | 4 | 0 |
| Tennessee State | 5-0 | 0-1 | 0-0 | 0-0 | 1-3 | 4 | 0 | 2 | 1 | 0 | 2 | 10 | 0 |
| vs. La Salle | DNP | | | | | | | | | | | | |
| vs. Rutgers | 6-0 | 0-1 | 0-0 | 0-0 | 0-2 | 2 | 0 | 1 | 0 | 0 | 0 | 6 | 0 |
| at Maryland | 7-0 | 0-1 | 0-0 | 0-0 | 0-0 | 0 | 0 | 0 | 0 | 0 | 4 | 5 | 0 |
| at VCU | DNP | | | | | | | | | | | | |
| Cleveland State | 8-0 | 1-2 | 0-0 | 1-2 | 0-1 | 1 | 0 | 0 | 1 | 0 | 1 | 2 | 3 |
| Harvard | 9-0 | 1-4 | 0-0 | 0-0 | 1-3 | 4 | 1 | 0 | 1 | 0 | 0 | 12 | 2 |
| Davidson | DNP | | | | | | | | | | | | |
| at Miami | DNP | | | | | | | | | | | | |
| NC State | DNP | | | | | | | | | | | | |
| at Notre Dame | 10-0 | 0-1 | 0-0 | 0-0 | 0-4 | 4 | 0 | 1 | 0 | 0 | 2 | 14 | 0 |
| Clemson | 11-0 | 2-3 | 1-1 | 0-0 | 0-2 | 2 | 1 | 0 | 0 | 0 | 2 | 11 | 5 |
| at Boston College | 12-0 | 3-5 | 0-0 | 0-0 | 3-1 | 4 | 0 | 2 | 0 | 0 | 0 | 13 | 6 |
| Georgia Tech | 13-0 | 2-3 | 1-1 | 0-0 | 0-0 | 0 | 0 | 0 | 0 | 0 | 1 | 13 | 5 |
| at Virginia Tech | 14-0 | 0-0 | 0-0 | 0-0 | 1-1 | 2 | 2 | 1 | 1 | 0 | 1 | 9 | 0 |
| Duke | 15-0 | 3-5 | 0-0 | 1-2 | 3-2 | 5 | 0 | 1 | 1 | 0 | 1 | 14 | 7 |
| at North Carolina | 16-0 | 0-0 | 0-0 | 0-0 | 0-0 | 0 | 0 | 0 | 0 | 0 | 0 | 2 | 0 |
| Louisville | 17-0 | 0-1 | 0-0 | 0-0 | 0-1 | 1 | 1 | 0 | 0 | 0 | 0 | 10 | 0 |
| at NC State | 18-0 | 0-0 | 0-0 | 0-0 | 0-2 | 2 | 0 | 1 | 1 | 0 | 0 | 5 | 0 |
| Wake Forest | 19-0 | 0-0 | 0-0 | 0-0 | 0-0 | 0 | 0 | 0 | 0 | 0 | 1 | 4 | 0 |
| Pitt | 20-0 | 1-2 | 0-0 | 0-0 | 0-2 | 2 | 0 | 0 | 0 | 0 | 1 | 10 | 2 |
| Florida State | 21-0 | 0-1 | 0-0 | 0-0 | 0-1 | 1 | 0 | 0 | 1 | 1 | 1 | 8 | 0 |
| at Wake Forest | 22-0 | 1-4 | 0-1 | 0-0 | 2-7 | 9 | 1 | 1 | 3 | 1 | 2 | 23 | 2 |
| Virginia Tech | 23-0 | 0-1 | 0-0 | 0-1 | 1-1 | 2 | 1 | 0 | 1 | 0 | 0 | 12 | 0 |
| at Syracuse | 24-0 | 0-0 | 0-0 | 0-0 | 0-0 | 0 | 0 | 0 | 0 | 0 | 0 | 4 | 0 |
| at Louisville | 25-0 | 0-1 | 0-0 | 0-0 | 0-1 | 1 | 0 | 0 | 0 | 0 | 0 | 3 | 0 |
| vs. Florida State | 26-0 | 1-2 | 0-0 | 1-2 | 1-2 | 3 | 0 | 0 | 1 | 0 | 1 | 12 | 3 |

| WILKIN | WILKINS' CAREER STATISTICS | | | | | | | | | | | | | | | |
|---------|----------------------------|----------|--------|------|----------|------|--------|------|----------|----------|-------|-----|----|-----|-----|---------------|
| Year | G-GS | Min-Avg. | FG-FGA | Pct. | 3FG-3FGA | Pct. | FT-FTA | Pct. | Off-Def. | Reb-Avg. | PF-DQ | Ast | TO | Blk | Stl | Pts-Avg |
| 2014-15 | 26-0 | 251-9.7 | 18-46 | .391 | 2-3 | .667 | 6-11 | .545 | 19-48 | 67-2.6 | 23-0 | 11 | 14 | 18 | 5 | 44-1.7 |
| ACC | 16-0 | 155-9.7 | 12-27 | .444 | 2-3 | .667 | 1-3 | .333 | 10-25 | 35-2.2 | 12-0 | 6 | 7 | 8 | 2 | 27-1.7 |
| CAREER | 26-0 | 251-9.7 | 18-46 | .391 | 2-3 | .667 | 6-11 | .545 | 19-48 | 67-2.6 | 23-0 | 11 | 14 | 18 | 5 | 44-1.7 |
| ACC | 16-0 | 155-9.7 | 12-27 | .444 | 2-3 | .667 | 1-3 | .333 | 10-25 | 35-2.2 | 12-0 | 6 | 7 | 8 | 2 | <i>27-1.7</i> |



LONDON PERRANTES



G • 6-2 • 191 • Sophomore • Los Angeles, Calif. • Crespi Carmelite

SOPHOMORE SEASON (2014-15)

HONORS

• All-ACC Honorable Mention (Media)

STATS

- Leads the team in assists (140) and third in free throw percentage (.783)
- Ranks fourth in the ACC in assists (4.83 apg) and second in assist/turnover ratio (3.11)
- All six of his double figure games this season (and 10 of 11 in his career) have come against **ACC** opponents

SEASON HIGHLIGHTS

- Missed one game (at Wake Forest) after suffering a broken nose and mild concussion in a collision with teammate Malcolm Brogdon vs. Florida State (Feb. 22)
- Shot 2-3 3FGs and added four assists vs. Norfolk State (11/16/14)
- Recorded three assists with no turnovers vs. George Washington (11/21/14)
- Recorded four assists with no turnovers vs. Rutgers (11/29/14)
- Had seven assists and no turnovers at Maryland (12/3/14)
- Had six points and tied a career high with nine assists at VCU (12/6/14)
- Had a career-high 26 points (including career highs of five 3-pointers and 11 free throws), along with eight assists, at Miami (1/3/15)
- Had eight points and six assists at Boston College (1/17/15)
- Had six points, five rebounds and seven assists at Virginia Tech (1/25/15)
- Had 15 points and six assists at North Carolina (2/2/15)
- Had 11 points vs. Wake Forest (2/14/15)
- Had 10 points and six assists vs. Pitt (2/16/15)
- Had 11 points (4-4 FG, 3-3 3FG) and six assists vs. Virginia Tech (2/28/15)
- Had first career double-double (10 points, 10 assists) at Syracuse (3/2/15)
- Had nine assists vs. Florida State in ACC Quarterfinals (3/12/15)

DID YOU KNOW?

• Was a high school quarterback before focusing solely on basketball

| | CAREER HIGH | SEASON HIGH |
|-----------|--------------------------------------|-------------------------------------|
| Points | 26 at Miami (1/3/15) | 26 at Miami (1/3/15) |
| FGs | 6 at North Carolina (2/2/15) | 6 at North Carolina (2/2/15) |
| 3FGs | 5 at Miami (1/3/15) | 5 at Miami (1/3/15) |
| FTs | 11 at Miami (1/3/15) | 11 at Miami (1/3/15) |
| Rebounds | 6, 2x - last at NC State (2/11/15) | 6 at NC State (2/11/15) |
| Assists | 10 at Syracuse (3/2/15) | 10 at Syracuse (3/2/15) |
| Turnovers | 4, 5x - last at Louisville (3/7/15) | 4, 2x - last at Louisville (3/7/15) |
| Blocks | 1, 10x - last at Louisville (3/7/15) | 1, 6x - last at Louisville (3/7/15) |
| Steals | 3, 2x - last at Syracuse (3/2/15) | 3 at Syracuse (3/2/15) |
| Minutes | 45 at Miami (1/3/15) | 45 at Miami (1/3/15) |
| | | |

| 201 | I 4 _1 | 15 | GΔ | М | F ₋ R | V_ | GΔ | MF | |
|-------|---------------|----|------|---|------------------|----|----|------|--|
| / V / | | | LT M | | -n | | ш | IVIE | |

| | Opponent | GP-GS | FG-FGA | 3FG-3FGA | FT-FTA | Off-Def | Total | Α | TO | Blk | Stl | PF | Min | Pts |
|---|----------------------|-------|--------|----------|--------|---------|-------|----|----|-----|-----|----|-----|-----|
| | at James Madison | DNP | | | | | | | | | | | | |
| | Norfolk State | 1-1 | 2-4 | 2-3 | 1-2 | 0-2 | 2 | 4 | 0 | 0 | 1 | 1 | 28 | 7 |
| | South Carolina State | 2-2 | 1-2 | 1-2 | 0-0 | 0-1 | 1 | 0 | 2 | 0 | 0 | 2 | 25 | 3 |
| | George Washington | 3-3 | 1-4 | 1-3 | 1-2 | 0-2 | 2 | 3 | 0 | 0 | 0 | 1 | 37 | 4 |
| | Tennessee State | 4-4 | 0-2 | 0-2 | 2-2 | 0-0 | 0 | 2 | 1 | 0 | 0 | 0 | 20 | 2 |
| | vs. La Salle | 5-5 | 1-4 | 1-2 | 2-2 | 0-2 | 2 | 3 | 4 | 0 | 0 | 4 | 36 | 5 |
| | vs. Rutgers | 6-6 | 0-5 | 0-3 | 0-0 | 0-3 | 3 | 4 | 0 | 0 | 0 | 0 | 34 | 0 |
| | at Maryland | 7-7 | 0-1 | 0-1 | 0-0 | 0-4 | 4 | 7 | 0 | 0 | 0 | 4 | 29 | 0 |
| | at VCU | 8-8 | 3-6 | 0-1 | 0-0 | 0-3 | 3 | 9 | 3 | 0 | 2 | 0 | 35 | 6 |
| | Cleveland State | 9-9 | 0-2 | 0-1 | 0-0 | 0-2 | 2 | 5 | 2 | 1 | 1 | 0 | 35 | 0 |
| | Harvard | 10-10 | 0-3 | 0-1 | 2-2 | 0-0 | 0 | 2 | 1 | 0 | 1 | 0 | 23 | 2 |
| | Davidson | 11-11 | 1-7 | 0-2 | 3-3 | 0-0 | 0 | 7 | 2 | 0 | 1 | 0 | 39 | 5 |
| | at Miami | 12-12 | 5-11 | 5-9 | 11-12 | 0-1 | 1 | 8 | 3 | 1 | 1 | 3 | 45 | 26 |
| | NC State | 13-13 | 1-4 | 0-2 | 0-0 | 0-1 | 1 | 5 | 2 | 0 | 1 | 1 | 35 | 2 |
| | at Notre Dame | 14-14 | 2-8 | 1-3 | 0-0 | 0-4 | 4 | 3 | 0 | 0 | 1 | 1 | 34 | 5 |
| | Clemson | 15-15 | 2-5 | 1-4 | 0-0 | 0-2 | 2 | 3 | 0 | 0 | 1 | 0 | 30 | 5 |
| | at Boston College | 16-16 | 3-5 | 2-4 | 0-0 | 0-3 | 3 | 6 | 2 | 0 | 0 | 2 | 35 | 8 |
| | Georgia Tech | 17-17 | 2-5 | 1-1 | 0-0 | 0-3 | 3 | 2 | 1 | 0 | 0 | 0 | 26 | 5 |
| | at Virginia Tech | 18-18 | 2-8 | 1-4 | 1-1 | 0-5 | 5 | 7 | 2 | 0 | 1 | 2 | 37 | 6 |
| | Duke | 19-19 | 3-5 | 1-1 | 0-0 | 0-2 | 2 | 5 | 2 | 0 | 0 | 1 | 36 | 7 |
| | at North Carolina | 20-20 | 6-10 | 1-3 | 2-4 | 0-1 | 1 | 6 | 2 | 0 | 2 | 3 | 37 | 15 |
| | Louisville | 21-21 | 1-8 | 0-3 | 2-2 | 1-2 | 3 | 6 | 1 | 1 | 2 | 1 | 38 | 4 |
| | at NC State | 22-22 | 3-9 | 1-3 | 0-0 | 0-6 | 6 | 2 | 3 | 1 | 0 | 3 | 34 | 7 |
| | Wake Forest | 23-23 | 4-10 | 0-4 | 3-4 | 0-4 | 4 | 2 | 1 | 0 | 0 | 2 | 34 | 11 |
| | Pitt | 24-24 | 3-7 | 2-5 | 2-4 | 0-2 | 2 | 6 | 1 | 0 | 2 | 1 | 37 | 10 |
| | Florida State | 25-25 | 1-6 | 1-3 | 0-0 | 1-1 | 2 | 3 | 1 | 0 | 1 | 2 | 20 | 3 |
| | at Wake Forest | DNP | | | | | | | | | | | | |
| | Virginia Tech | 26-26 | 4-4 | 3-3 | 0-0 | 0-2 | 2 | 6 | 1 | 1 | 0 | 2 | 33 | 11 |
| | at Syracuse | 27-27 | 3-9 | 2-6 | 2-3 | 0-5 | 5 | 10 | 1 | 0 | 3 | 0 | 37 | 10 |
| | at Louisville | 28-28 | 2-6 | 1-5 | 2-2 | 2-2 | 4 | 5 | 4 | 1 | 2 | 1 | 37 | 7 |
| | vs. Florida State | 29-29 | 2-5 | 0-1 | 0-1 | 0-4 | 4 | 9 | 3 | 0 | 2 | 1 | 35 | 4 |
| _ | | | | | | | | | | | | | | |

| PERRANTES' CAREER STATISTICS | | | | | | | | | | | | | | | | |
|------------------------------|-------|-----------|--------------|------|----------|------|--------|------|----------|----------|-------|-----|----|-----|-----|---------|
| Year | G-GS | Min-Avg. | FG-FGA | Pct. | 3FG-3FGA | Pct. | FT-FTA | Pct. | Off-Def. | Reb-Avg. | PF-DQ | Ast | TO | Blk | Stl | Pts-Avg |
| 2013-14 | 37-33 | 1105-29.9 | 61-159 | .384 | 38-87 | .437 | 43-50 | .860 | 8-73 | 81-2.2 | 62-0 | 140 | 40 | 4 | 33 | 203-5.5 |
| ACC | 18-18 | 542-30.1 | <i>37-79</i> | .468 | 21-41 | .512 | 14-18 | .778 | 5-39 | 44-2.4 | 27-0 | 76 | 17 | 2 | 16 | 109-6.1 |
| 2014-15 | 29-29 | 961-33.1 | 58-165 | .352 | 28-85 | .329 | 36-46 | .783 | 4-69 | 73-2.5 | 38-0 | 140 | 45 | 6 | 25 | 180-6.2 |
| ACC | 17-17 | 585-34.4 | 47-120 | .392 | 23-63 | .365 | 25-32 | .781 | 4-46 | 50-2.9 | 25-0 | 85 | 27 | 5 | 17 | 142-8.4 |
| CAREER | 66-62 | 2066-31.3 | 119-324 | .367 | 66-172 | .384 | 79-96 | .823 | 12-142 | 154-2.3 | 100-0 | 280 | 85 | 10 | 58 | 383-5.8 |
| ACC | 35-35 | 1127-322 | 84-199 | 422 | 44-104 | 423 | 39-50 | 780 | 9-85 | 94-27 | 52-0 | 161 | 44 | 7 | 33 | 251-72 |

MALEEK FRAZIER

22

G • 5-10 • 170 • Senior • Charlottesville, Va. • The Covenant School

SEASON HIGHLIGHTS

- Has accumulated two points and four rebounds in 10 games this season
- Scored his first career points with a running jumper in the lane at Wake Forest (2/25/15)

DID YOU KNOW?

• Was a team manager during his freshman and sophomore years before making the team as a walk-on his junior year

2014-15 GAME-BY-GAME Onnonent GP-GS FG-FGA 3FG-3FGA F1-FTA Off-Def Total A TO Blk Stl PF Min Pts

| Upponent | <u>6P-65</u> | FG-FGA | 3FG-3FGA | FI-FIA | υπ-νει | iotai | A | 10 | RIK | Sti | <u> ۲</u> | Min | <u> Pts</u> |
|--------------------------|--------------|--------|----------|--------|-------------------|-------|---|----|-----|-----|-----------|-----|-------------|
| at James Madison | DNP | | | | | | | | | | | | |
| Norfolk State | 1-0 | 0-0 | 0-0 | 0-0 | 0-1 | 1 | 0 | 0 | 0 | 0 | 0 | 2 | 0 |
| South Carolina State | 2-0 | 0-0 | 0-0 | 0-0 | 0-1 | 1 | 0 | 1 | 0 | 0 | 0 | 1 | 0 |
| George Washington | DNP | | | | | | | | | | | | |
| Tennessee State | 3-0 | 0-0 | 0-0 | 0-0 | 0-1 | 1 | 0 | 0 | 0 | 0 | 0 | 4 | 0 |
| vs. La Salle | DNP | | | | | | | | | | | | |
| vs. Rutgers | DNP | | | | | | | | | | | | |
| at Maryland | 4-0 | 0-0 | 0-0 | 0-0 | 0-0 | 0 | 0 | 0 | 0 | 0 | 0 | 1 | 0 |
| at VCU | DNP | | | | | | | | | | | | |
| Cleveland State | 5-0 | 0-0 | 0-0 | 0-0 | 0-0 | 0 | 0 | 0 | 0 | 0 | 0 | 1 | 0 |
| Harvard | 6-0 | 0-1 | 0-0 | 0-0 | 0-0 | 0 | 0 | 1 | 0 | 0 | 0 | 2 | 0 |
| Davidson | DNP | | | | | | | | | | | | |
| at Miami | DNP | | | | | | | | | | | | |
| NC State | DNP | | | | | | | | | | | | |
| at Notre Dame | DNP | | | | | | | | | | | | |
| Clemson | 7-0 | 0-0 | 0-0 | 0-0 | 0-1 | 1 | 0 | 0 | 0 | 0 | 0 | 1 | 0 |
| at Boston College | DNP | | | | | | | | | | | | |
| Georgia Tech | 8-0 | 0-0 | 0-0 | 0-0 | 0-0 | 0 | 0 | 0 | 0 | 0 | 0 | 2 | 0 |
| at Virginia Tech | DNP | | | | | | | | | | | | |
| Duke | DNP | | | | | | | | | | | | |
| at North Carolina | DNP | | | | | | | | | | | | |
| Louisville | DNP | | | | | | | | | | | | |
| at NC State | DNP | | | | | | | | | | | | |
| Wake Forest | DNP | | | | | | | | | | | | |
| Pitt | DNP | | | | | | | | | | | | |
| Florida State | DNP | | | | | | | | | | | | |
| at Wake Forest | 9-0 | 1-1 | 0-0 | 0-1 | 0-0 | 0 | 0 | 0 | 0 | 0 | 0 | 2 | 2 |
| Virginia Tech | 10-0 | 0-0 | 0-0 | 0-0 | 0-0 | 0 | 0 | 0 | 0 | 0 | 0 | 1 | 0 |
| at Syracuse | DNP | | | | | | | | | | | | |
| at Louisville | DNP | | | | | | | | | | | | |
| vs. Florida State | DNP | | | | | | | | | | | | |

CAREER/SEASON HIGHS

| | CAREER HIGH | SEASON HIGH |
|-----------|--------------------------------------------|-------------------------------------|
| Points | 2 at Wake Forest (2/25/15) | 2 at Wake Forest (2/25/15) |
| FGs | 1 at Wake Forest (2/25/15) | 1 at Wake Forest (2/25/15) |
| 3FGs | | |
| FTs | | |
| Rebounds | 2 vs Navy (11/19/13) | 1, 4x - last vs. Clemson (1/13/15) |
| Assists | 1, 2x - last vs. Missouri State (11/30/13) | |
| Turnovers | 1, 6x - last vs. Harvard (12/21/15) | 1, 2x - last vs. Harvard (12/21/15) |
| Blocks | 1 vs. Syracuse (3/1/14) | |
| Steals | 1 at NC State (1/11/14) | |

4, 2x - last vs. Tennessee St. (11/25/14) 4 vs. Tennessee State (11/25/14)

ROB VOZENILEK

G • 6-2 • 190 • Senior • Richmond, Va. • St. Christopher's School

23

SEASON HIGHLIGHTS

Minutes

- Has accumulated five points and one assist in 11 games this season
- Hit a 3-pointer at Wake Forest (2/25/15)
- Scored two points vs. Tennessee State (11/25/14)

DID YOU KNOW?

• Brother, Alec, was a punter and placekicker on the Virginia football team, averaging 42.5 yards per punt last season

2014-15 GAME-BY-GAME

vs. Florida State

DNP

| Opponent | GP-GS | FG-FGA | 3FG-3FGA | FT-FTA | Off-Def | Total | Α | T0 | Blk | Stl | PF | Min | Pts |
|----------------------|-------|--------|----------|--------|---------|-------|---|----|-----|-----|----|-----|-----|
| at James Madison | 1-0 | 0-0 | 0-0 | 0-0 | 0-0 | 0 | 0 | 1 | 0 | 0 | 0 | 3 | 0 |
| Norfolk State | 2-0 | 0-1 | 0-1 | 0-0 | 0-0 | 0 | 0 | 0 | 0 | 0 | 0 | 2 | 0 |
| South Carolina State | 3-0 | 0-0 | 0-0 | 0-0 | 0-0 | 0 | 0 | 0 | 0 | 0 | 0 | 1 | 0 |
| George Washington | DNP | | | | | | | | | | | | |
| Tennessee State | 4-0 | 1-2 | 0-1 | 0-0 | 0-0 | 0 | 1 | 0 | 0 | 0 | 0 | 5 | 2 |
| vs. La Salle | DNP | | | | | | | | | | | | |
| vs. Rutgers | DNP | | | | | | | | | | | | |
| at Maryland | DNP | | | | | | | | | | | | |
| at VCU | DNP | | | | | | | | | | | | |
| Cleveland State | 5-0 | 0-0 | 0-0 | 0-0 | 0-0 | 0 | 0 | 0 | 0 | 0 | 0 | 1 | 0 |
| Harvard | 6-0 | 0-0 | 0-0 | 0-0 | 0-0 | 0 | 0 | 0 | 0 | 0 | 0 | 2 | 0 |
| Davidson | DNP | | | | | | | | | | | | |
| at Miami | DNP | | | | | | | | | | | | |
| NC State | DNP | | | | | | | | | | | | |
| at Notre Dame | DNP | | | | | | | | | | | | |
| Clemson | 7-0 | 0-0 | 0-0 | 0-0 | 0-0 | 0 | 0 | 0 | 0 | 0 | 0 | 1 | 0 |
| at Boston College | DNP | | | | | | | | | | | | |
| Georgia Tech | 8-0 | 0-0 | 0-0 | 0-0 | 0-0 | 0 | 0 | 0 | 0 | 0 | 0 | 2 | 0 |
| at Virginia Tech | DNP | | | | | | | | | | | | |
| Duke | DNP | | | | | | | | | | | | |
| at North Carolina | DNP | | | | | | | | | | | | |
| Louisville | DNP | | | | | | | | | | | | |
| at NC State | DNP | | | | | | | | | | | | |
| Wake Forest | DNP | | | | | | | | | | | | |
| Pitt | DNP | | | | | | | | | | | | |
| Florida State | DNP | | | | | | | | | | | | |
| at Wake Forest | 9-0 | 1-1 | 1-1 | 0-0 | 0-0 | 0 | 0 | 0 | 0 | 0 | 0 | 2 | 3 |
| Virginia Tech | 10-0 | 0-0 | 0-0 | 0-0 | 0-0 | 0 | 0 | 0 | 0 | 0 | 0 | 1 | 0 |
| at Syracuse | 11-0 | 0-0 | 0-0 | 0-0 | 0-0 | 0 | 0 | 0 | 0 | 0 | 0 | 1 | 0 |
| at Louisville | DNP | | | | | | | | | | | | |

| ~/ \\\\ | | |
|-----------|------------------------------------------|---------------------------------------|
| | CAREER HIGH | SEASON HIGH |
| Points | 3, 2x - last at Wake Forest (2/25/15) | 3 at Wake Forest (2/25/15) |
| FGs | 1, 5x - last at Wake Forest (2/25/15) | 1, 2x - last at Wake Forest (2/25/15) |
| 3FGs | 1, 2x - last at Wake Forest (2/25/15) | 1 at Wake Forest (2/25/15) |
| FTs | 1 vs. Green Bay (11/25/11) | |
| Rebounds | 5 vs. Hampton (11/26/13) | |
| Assists | 2 vs. Hampton (11/26/13) | 1 vs. Tennessee State (11/25/14) |
| Turnovers | 1, 4x - last at James Madison (11/14/14) | 1 at James Madison (11/14/14) |
| Blocks | 1 vs. Liberty (11/23/13) | |
| Steals | 1 vs. Maryland (2/18/12) | |
| Minutes | 9 vs. Hampton (11/26/13) | 5 vs. Tennessee State (11/25/14) |

CAID KIRVEN

F • 6-9 • 226 • Junior • Raleigh, N.C. • Woodberry Forest

SEASON HIGHLIGHTS

- Has accumulated two points and four rebounds in 10 games this season
- Had two points and three rebounds vs. Tennessee State (11/25/14)

DID YOU KNOW?

• Selected to live on The Lawn in 2015-16, one of the highest honors at UVa

CAREER/SEASON HIGHS

| | CAREER HIGH | SEASON HIGH |
|-----------|-------------------------------------------|----------------------------------|
| Points | 2, 3x - last vs. Tennessee St. (11/25/14) | 2 vs. Tennessee State (11/25/14) |
| FGs | 1, 3x - last vs. Tennessee St. (11/25/14) | 1 vs. Tennessee State (11/25/14) |
| 3FGs | | |
| FTs | | |
| Rebounds | 3 vs. Tennessee State (11/25/14) | 3 vs. Tennessee State (11/25/14) |
| Assists | | |
| Turnovers | 1, 5x - last vs. Georgia Tech (1/22/15) | 1 vs. Georgia Tech (1/22/15) |
| Blocks | | |
| Steals | | |

5, 3x - last vs. Tennessee St. (11/25/14) 5 vs. Tennessee State (11/25/14)

2014-15 GAME-BY-GAME

| | <u>Opponent</u> | GP-GS | FG-FGA | 3FG-3FGA | FT-FTA | Off-Def | Total | Α | TO | Blk | Stl | PF | Min | Pts |
|---|----------------------|-------|--------|----------|--------|---------|-------|---|----|-----|-----|----|-----|-----|
| | at James Madison | 1-0 | 0-0 | 0-0 | 0-0 | 0-0 | 0 | 0 | 0 | 0 | 0 | 0 | 3 | 0 |
| | Norfolk State | 2-0 | 0-0 | 0-0 | 0-0 | 0-0 | 0 | 0 | 0 | 0 | 0 | 0 | 2 | 0 |
| | South Carolina State | 3-0 | 0-0 | 0-0 | 0-0 | 0-0 | 0 | 0 | 0 | 0 | 0 | 0 | 1 | 0 |
| | George Washington | DNP | | | | | | | | | | | | |
| | Tennessee State | 4-0 | 1-1 | 0-0 | 0-0 | 2-1 | 3 | 0 | 0 | 0 | 0 | 0 | 5 | 2 |
| | vs. La Salle | DNP | | | | | | | | | | | | |
| | vs. Rutgers | DNP | | | | | | | | | | | | |
| | at Maryland | 5-0 | 0-0 | 0-0 | 0-0 | 0-0 | 0 | 0 | 0 | 0 | 0 | 0 | 1 | 0 |
| | at VCU | DNP | | | | | | | | | | | | |
| | Cleveland State | 6-0 | 0-0 | 0-0 | 0-0 | 0-0 | 0 | 0 | 0 | 0 | 0 | 0 | 1 | 0 |
| | Harvard | 7-0 | 0-0 | 0-0 | 0-0 | 0-1 | 1 | 0 | 0 | 0 | 0 | 1 | 2 | 0 |
| | Davidson | DNP | | | | | | | | | | | | |
| | at Miami | DNP | | | | | | | | | | | | |
| | NC State | DNP | | | | | | | | | | | | |
| | at Notre Dame | DNP | | | | | | | | | | | | |
| | Clemson | 8-0 | 0-0 | 0-0 | 0-0 | 0-0 | 0 | 0 | 0 | 0 | 0 | 0 | 1 | 0 |
| | at Boston College | 9-0 | 0-0 | 0-0 | 0-0 | 0-0 | 0 | 0 | 0 | 0 | 0 | 0 | 0+ | 0 |
| Ī | Georgia Tech | 10-0 | 0-1 | 0-0 | 0-0 | 0-0 | 0 | 0 | 1 | 0 | 0 | 0 | 2 | 0 |
| | at Virginia Tech | DNP | | | | | | | | | | | | |
| | Duke | DNP | | | | | | | | | | | | |
| | at North Carolina | DNP | | | | | | | | | | | | |
| | Louisville | DNP | | | | | | | | | | | | |
| | at NC State | DNP | | | | | | | | | | | | |
| | Wake Forest | DNP | | | | | | | | | | | | |
| | Pitt | DNP | | | | | | | | | | | | |
| | Florida State | DNP | | | | | | | | | | | | |
| | at Wake Forest | DNP | | | | | | | | | | | | |
| | Virginia Tech | DNP | | | | | | | | | | | | |
| | at Syracuse | DNP | | | | | | | | | | | | |
| | at Louisville | DNP | | | | | | | | | | | | |
| | vs. Florida State | DNP | | | | | | | | | | | | |
| | | | | | | | | | | | | | | |
| | | | | | | | | | | | | | | |

JEFF JONES

F • 6-6 • 195 • Sophomore • Charlottesville, Va. • St. Anne's-Belfield

SEASON HIGHLIGHTS

Minutes

- Has accumulated four points and four rebounds in eight games this season
- Had two points and two rebounds vs. Tennessee State (11/25/14)
- Scored two points vs. Georgia Tech (1/22/15)

DID YOU KNOW?

• Father, Jeff Jones, was a member of Virginia's 1981 Final Four squad and was head coach of the Cavaliers for eight seasons (1990-98). He is now the head coach at Old Dominion.

Florida State

Virginia Tech

at Syracuse

at Louisville vs. Florida State

at Wake Forest

DNP

DNP

DNP

DNP

| 2014-15 GAME-BY-GAME | | | | | | | | | | | | | |
|----------------------|-----|--------|----------|--------|---------|-------|---|----|-----|-----|----|-----|------------|
| <u>Opponent</u> | | FG-FGA | 3FG-3FGA | FT-FTA | Off-Def | Total | Α | TO | Blk | Stl | PF | Min | <u>Pts</u> |
| at James Madison | DNP | | | | | | | | | | | | |
| Norfolk State | 1-0 | 0-0 | 0-0 | 0-0 | 0-0 | 0 | 0 | 0 | 0 | 0 | 0 | 2 | 0 |
| South Carolina State | | 0-0 | 0-0 | 0-0 | 0-0 | 0 | 0 | 0 | 0 | 0 | 1 | 1 | 0 |
| George Washington | DNP | | | | | | | | | | | | |
| Tennessee State | 3-0 | 1-2 | 0-0 | 0-0 | 2-0 | 2 | 0 | 0 | 0 | 0 | 1 | 4 | 2 |
| vs. La Salle | DNP | | | | | | | | | | | | |
| vs. Rutgers | DNP | | | | | | | | | | | | |
| at Maryland | DNP | | | | | | | | | | | | |
| at VCU | DNP | | | | | | | | | | | | |
| Cleveland State | 4-0 | 0-0 | 0-0 | 0-0 | 0-0 | 0 | 0 | 0 | 0 | 0 | 0 | 1 | 0 |
| Harvard | 5-0 | 0-0 | 0-0 | 0-0 | 0-1 | 1 | 0 | 0 | 0 | 1 | 0 | 2 | 0 |
| Davidson | DNP | | | | | | | | | | | | |
| at Miami | DNP | | | | | | | | | | | | |
| NC State | DNP | | | | | | | | | | | | |
| at Notre Dame | DNP | | | | | | | | | | | | |
| Clemson | 6-0 | 0-0 | 0-0 | 0-0 | 0-0 | 0 | 0 | 0 | 0 | 0 | 0 | 1 | 0 |
| at Boston College | 7-0 | 0-0 | 0-0 | 0-0 | 0-0 | 0 | 0 | 0 | 0 | 0 | 0 | 0+ | 0 |
| Georgia Tech | 8-0 | 1-2 | 0-0 | 0-0 | 1-0 | 1 | 0 | 0 | 0 | 0 | 0 | 2 | 2 |
| at Virginia Tech | DNP | | | | | | | | | | | | |
| Duke | DNP | | | | | | | | | | | | |
| at North Carolina | DNP | | | | | | | | | | | | |
| Louisville | DNP | | | | | | | | | | | | |
| at NC State | DNP | | | | | | | | | | | | |
| Wake Forest | DNP | | | | | | | | | | | | |
| Pitt | DNP | | | | | | | | | | | | |
| | | | | | | | | | | | | | |

| | CAREER HIGH | SEASON HIGH |
|-----------|-------------------------------------------|-----------------------------------------|
| Points | 2, 3x - last vs. Georgia Tech (1/22/15) | 2, 2x - last vs. Georgia Tech (1/22/15) |
| FGs | 1, 3x - last vs. Georgia Tech (1/22/15) | 1, 2x - last vs. Georgia Tech (1/22/15) |
| 3FGs | | |
| FTs | 1 vs. Virginia Tech (1/25/14) | |
| Rebounds | 2, 2x - last vs. Tennessee St. (11/25/14) | 2 vs. Tennessee State (11/25/14) |
| Assists | | |
| Turnovers | 1 vs. Liberty (11/23/13) | |
| Blocks | 1 vs. Navy (11/19/13) | |
| Steals | 1, 2x - last vs. Harvard (12/21/14) | 1 vs. Harvard (12/21/14) |
| Minutes | 4. 2x - last vs. Tennessee St. (11/25/14) | 4 vs. Tennessee State (11/25/14) |

2014-15 Virginia Basketball Virginia Combined Team Statistics (as of Mar 12, 2015) All games

| RECORD: | OVERALL | HOME | AWAY | NEUTRAL |
|----------------|---------|------|------|---------|
| ALL GAMES | 29-2 | 15-1 | 11-1 | 3-0 |
| CONFERENCE | 16-2 | 8-1 | 8-1 | 0-0 |
| NON-CONFERENCE | 13-0 | 7-0 | 3-0 | 3-0 |

| | | | | | Total | | 3-Poir | nt | F-Thro | w | | Rebou | ınds | | | | | | | | | |
|----|------------------|-------|------|------|----------|------|---------|------|---------|------|-----|-------|------|------|-----|----|-----|-----|-----|-------|------|------|
| ## | Player | gp-gs | min | avg | fg-fga | fg% | 3fg-fga | 3fg% | ft-fta | ft% | off | def | tot | avg | pf | dq | a | to | blk | stl | pts | avg |
| 15 | Malcolm Brogdon | 31-31 | 994 | 32.1 | 140-327 | .428 | 36-107 | .336 | 104-120 | .867 | 14 | 107 | 121 | 3.9 | 61 | 1 | 78 | 51 | 14 | 22 | 420 | 13.5 |
| 01 | Justin Anderson | 23-22 | 659 | 28.7 | 97-204 | .475 | 46-95 | .484 | 54-67 | .806 | 17 | 80 | 97 | 4.2 | 26 | 0 | 44 | 27 | 12 | 16 | 294 | 12.8 |
| 13 | Anthony Gill | 31-27 | 772 | 24.9 | 131-223 | .587 | 0-1 | .000 | 94-141 | .667 | 93 | 114 | 207 | 6.7 | 66 | 0 | 26 | 37 | 14 | 25 | 356 | 11.5 |
| 05 | Darion Atkins | 30-24 | 706 | 23.5 | 102-194 | .526 | 0-1 | .000 | 23-47 | .489 | 60 | 115 | 175 | 5.8 | 58 | 0 | 19 | 33 | 33 | 26 | 227 | 7.6 |
| 10 | Mike Tobey | 31-11 | 556 | 17.9 | 91-174 | .523 | 0-1 | .000 | 46-62 | .742 | 62 | 101 | 163 | 5.3 | 61 | 1 | 12 | 25 | 22 | 9 | 228 | 7.4 |
| 32 | London Perrantes | 29-29 | 961 | 33.1 | 58-165 | .352 | 28-85 | .329 | 36-46 | .783 | 4 | 69 | 73 | 2.5 | 38 | 0 | 140 | 45 | 6 | 25 | 180 | 6.2 |
| 04 | Marial Shayok | 31-1 | 452 | 14.6 | 42-106 | .396 | 17-46 | .370 | 11-18 | .611 | 8 | 47 | 55 | 1.8 | 43 | 0 | 32 | 20 | 10 | 17 | 112 | 3.6 |
| 11 | Evan Nolte | 30-9 | 523 | 17.4 | 32-88 | .364 | 21-70 | .300 | 10-16 | .625 | 5 | 39 | 44 | 1.5 | 39 | 0 | 20 | 14 | 5 | 14 | 95 | 3.2 |
| 00 | Devon Hall | 23-1 | 244 | 10.6 | 16-40 | .400 | 5-15 | .333 | 5-11 | .455 | 2 | 15 | 17 | 0.7 | 18 | 0 | 18 | 12 | 1 | 9 | 42 | 1.8 |
| 21 | Isaiah Wilkins | 26-0 | 251 | 9.7 | 18-46 | .391 | 2-3 | .667 | 6-11 | .545 | 19 | 48 | 67 | 2.6 | 23 | 0 | 11 | 14 | 18 | 5 | 44 | 1.7 |
| 02 | B.J. Stith | 13-0 | 63 | 4.8 | 5-13 | .385 | 1-6 | .167 | 2-3 | .667 | 0 | 8 | 8 | 0.6 | 2 | 0 | 4 | 3 | 0 | 2 | 13 | 1.0 |
| 34 | Jeff Jones | 8-0 | 13 | 1.6 | 2-4 | .500 | 0-0 | .000 | 0-0 | .000 | 3 | 1 | 4 | 0.5 | 3 | 0 | 0 | 0 | 0 | 1 | 4 | 0.5 |
| 23 | Rob Vozenilek | 11-0 | 21 | 1.9 | 2-4 | .500 | 1-3 | .333 | 0-0 | .000 | 0 | 0 | 0 | 0.0 | 0 | 0 | 1 | 1 | 0 | 0 | 5 | 0.5 |
| 22 | Maleek Frazier | 10-0 | 17 | 1.7 | 1-2 | .500 | 0-0 | .000 | 0-1 | .000 | 0 | 4 | 4 | 0.4 | 0 | 0 | 0 | 2 | 0 | 0 | 2 | 0.2 |
| 24 | Caid Kirven | 10-0 | 18 | 1.8 | 1-2 | .500 | 0-0 | .000 | 0-0 | .000 | 2 | 2 | 4 | 0.4 | 1 | 0 | 0 | 1 | 0 | 0 | 2 | 0.2 |
| | Team | | | | | | | | | | 33 | 61 | 94 | | | | | 6 | | | | |
| | Total | 31 | 6250 | | 738-1592 | .464 | 157-433 | .363 | 391-543 | .720 | 322 | 811 | 1133 | 36.5 | 439 | 2 | 405 | 291 | 135 | 171 2 | 2024 | 65.3 |
| | Opponents | 31 | 6250 | | 555-1558 | .356 | 170-570 | .298 | 271-420 | .645 | 260 | 616 | 876 | 28.3 | 498 | 8 | 272 | 323 | 83 | 156 | 1553 | 50.1 |

| TEAM STATISTICS | VA | OPP | | Date | Opponent | | Score | Att. |
|------------------------|-----------|----------|---|----------|----------------------|-----|-------|-------|
| SCORING | 2024 | 1553 | | 11/14/14 | at James Madison | W | 79-51 | 6782 |
| Points per game | 65.3 | 50.1 | | 11/16/14 | NORFOLK STATE | W | 67-39 | 12845 |
| Scoring margin | +15.2 | - | | 11/18/14 | SOUTH CAROLINA STATE | W | 75-55 | 12493 |
| FIELD GOALS-ATT | 738-1592 | 555-1558 | | 11/21/14 | GEORGE WASHINGTON | W | 59-42 | 13706 |
| Field goal pct | .464 | .356 | | 11/25/14 | TENNESSEE STATE | W | 79-36 | 12056 |
| 3 POINT FG-ATT | 157-433 | 170-570 | ٨ | 11/28/14 | vs La Salle | W | 64-56 | 4118 |
| 3-point FG pct | .363 | .298 | ٨ | 11/29/14 | vs Rutgers | W | 45-26 | 4105 |
| 3-pt FG made per game | 5.1 | 5.5 | | 12/03/14 | at Maryland | W | 76-65 | 15371 |
| FREE THROWS-ATT | 391-543 | 271-420 | | 12/06/14 | at VCÚ | W | 74-57 | 7647 |
| Free throw pct | .720 | .645 | | 12/18/14 | CLEVELAND STATE | W | 70-54 | 11812 |
| F-Throws made per game | 12.6 | 8.7 | | 12/21/14 | HARVARD | W | 76-27 | 14593 |
| REBOUNDS | 1133 | 876 | | 12/30/14 | DAVIDSON | W | 83-72 | 14593 |
| Rebounds per game | 36.5 | 28.3 | * | 01/03/15 | at Miami | Wo2 | 89-80 | 5377 |
| Rebounding margin | +8.3 | - | * | 01/07/15 | NC STATE | W | 61-51 | 12929 |
| ASSISTS | 405 | 272 | * | 01/10/15 | at Notre Dame | W | 62-56 | 9149 |
| Assists per game | 13.1 | 8.8 | * | 01/13/15 | CLEMSON | W | 65-42 | 13604 |
| TURNOVERS | 291 | 323 | * | 01/17/15 | at Boston College | W | 66-51 | 8112 |
| Turnovers per game | 9.4 | 10.4 | * | 01/22/15 | GEORGIA TECH | W | 57-28 | 13809 |
| Turnover margin | +1.0 | - | * | 01/25/15 | at Virginia Tech | W | 50-47 | 9847 |
| Assist/turnover ratio | 1.4 | 0.8 | * | 01/31/15 | DUKĚ | L | 63-69 | 14593 |
| STEALS | 171 | 156 | * | 02/02/15 | at North Carolina | W | 75-64 | 20102 |
| Steals per game | 5.5 | 5.0 | * | 02/07/15 | LOUISVILLE | W | 52-47 | 14593 |
| BLOCKS | 135 | 83 | * | 2-11-15 | at NC State | W | 51-47 | 19500 |
| Blocks per game | 4.4 | 2.7 | * | 02/14/15 | WAKE FOREST | W | 61-60 | 14593 |
| ATTENDANCE | 218493 | 191034 | * | 02/16/15 | PITT | W | 61-49 | 13953 |
| Home games-Avg/Game | 16-13656 | 12-13399 | * | 02/22/15 | FLORIDA STATE | W | 51-41 | 14076 |
| Neutral site-Avg/Game | - | 3-10083 | * | 02/25/15 | at Wake Forest | W | 70-34 | 10772 |
| | | | * | 02/28/15 | VIRGINIA TECH | W | 69-57 | 14245 |
| Score by Periods 1st | 2nd OT OT | 2 Totals | * | 3/2/2015 | at Syracuse | W | 59-47 | 25338 |
| Virginia 950 | 1048 8 1 | 8 2024 | * | 3/7/15 | at Louisville | L | 57-59 | 22788 |
| Opponents 704 | 832 8 | 9 1553 | | 03/12/15 | vs Florida State | W | 58-44 | 22026 |

^{* =} Conference game ^ = Barclays Center Classic (Brooklyn, N.Y.)