

MEDIA INFORMATION

TABLE OF CONTENTS

- Table of Contents/Media Information/Quick Facts
- 2 2016 Schedule
- 3 2016 Roster
- 4 2016 TV/Radio Roster
- 5-6 Head Coach Steve Swanson
- 7-8 Coaching Staff
- 9-18 2016 Cavaliers
- 19 2015 Statistics/Results
- 20-21 Cavaliers With US Women's National Team/Pros
- 22 All-Americans & National Awards
- 23 Regional & State Awards
- 24-25 ACC Awards
- 25 ACC Champions
- 26-27 Scoring Records
- 28 Games/Minutes/Attendance Records
- 29 Goalkeeping Records
- 30 Team Records
- 31 Team Leaders (Year-by-Year)
- 32 All-Time Letterwinners
- 33-35 All-Time Results
- 36 Series Records vs. 2016 Opponents
- 37 All-Time Series Records

MEDIA INFORMATION

Bill Bunting Assistant Media Relations Director (Women's Soccer Contact)

Office: (434) 982-5500 Direct: (434) 982-5535 Cell: (434) 962-7644 Email: bunting@virginia.edu

QUICK FACTS

SCHOOL FACTS

Location Founded Enrollment President Nickname Colors Conference Athletics Director Sr. Associate AD/SWA Charlottesville, Va. 1819 (by Thomas Jefferson) 21,985 (15,669 undergraduates) Dr. Teresa A. Sullivan Cavaliers Orange and Blue Atlantic Coast Conference (ACC) Craig Littlepage Jane Miller

SOCCER FACTS

Head CoachSteve SwansonAlma MaterMichigan State '84Year at School17thCareer Record358-139-49, 25 yrs.Record at UVa254-74-38, 16 yrs.Assoc. Head CoachRon RaabAssistant Coach Kerry DziczkaniecVolunteer AssistantVolunteer AssistantEilidh Thomson

TEAM PROFILE

2015 Record19-1-3ACC Record (Finish)9-1-0 (1st)ACC TournamentFinalsFinal NSCAA Ranking5thPostseasonNCAA QuarterfinalsStarters Returning/Lost7/4Letterwinners Ret./Lost16/6

Book last updated 8/18/16





2016 SCHEDULE

Date	Opponent	Location (Venue)	Time (ET)	Broadcast
Aug. 11 (Thurs.) vs. Michigan (ex.)	Ann Arbor, Mich. (Myles Kimmerly Park)	1:00 p.m.	
Aug. 14 (Sun.)	West Virginia (ex.)	Charlottesville, Va. (Klöckner Stadium)	1:00 p.m.	
Aug. 19 (Fri.)	at Liberty	Lynchburg, Va. (Osborne Stadium)	7:00 p.m.	
Aug. 21 (Sun.)	George Mason	Charlottesville, Va. (Klöckner Stadium)	5:00 p.m.	
Aug. 25 (Thurs.) Michigan State	Charlottesville, Va. (Klöckner Stadium)	7:00 p.m.	
Aug. 28 (Sun.)	Old Dominion	Charlottesville, Va. (Klöckner Stadium)	2:00 p.m.	
Sept. 2 (Fri.)	Oklahoma	Charlottesville, Va. (Klöckner Stadium)	5:00 p.m.	
Sept. 4 (Sun.)	Pepperdine	Charlottesville, Va. (Klöckner Stadium)	2:00 p.m.	
Sept. 8 (Thurs.)	Richmond	Charlottesville, Va. (Klöckner Stadium)	7:00 p.m.	
Sept. 11 (Sun.)	at Georgetown	Washington, D.C. (Shaw Field)	1:00 p.m.	
Sept. 16 (Fri.)	Virginia Tech*	Charlottesville, Va. (Klöckner Stadium)	7:00 p.m.	
Sept. 22 (Thurs	s.) at Miami*	Coral Gables, Fla. (Cobb Stadium)	7:00 p.m.	
Sept. 25 (Sun.)	at Florida State*	Tallahassee, Fla. (Seminole Soccer Complex)) 1:00 p.m.	
Oct. 2 (Sun.)	North Carolina*	Charlottesville, Va. (Klöckner Stadium)	1:00 p.m.	
Oct. 6 (Thurs.)	Pittsburgh*	Charlottesville, Va. (Klöckner Stadium)	7:00 p.m.	
Oct. 9 (Sun.)	at Notre Dame*	South Bend, Ind. (Alumni Stadium)	1:00 p.m.	
Oct. 15 (Sat.)	at Duke*	Durham, N.C. (Koskinen Stadium)	7:00 p.m.	
Oct. 20 (Thurs.)) NC State*	Charlottesville, Va. (Klöckner Stadium)	7:00 p.m.	
Oct. 23 (Sun.)	Boston College*	Charlottesville, Va. (Klöckner Stadium)	1:00 p.m.	
Oct. 27 (Thurs	.) at Louisville*	Louisville, Ky. (Lynn Stadium)	7:00 p.m.	
Oct. 30 (Sun.)	ACC Quarterfinal ¹	Campus Sites TBA	TBA	
Nov. 4 (Fri.)	ACC Semifinals ¹	Cary, N.C. (WakeMed Park)	TBA	
Nov. 6 (Sun.)	ACC Finals ¹	Cary, N.C. (WakeMed Park)	TBA	
Nov. 11 (Fri.)	NCAA First Round ²	TBA	TBA	
Nov. 18 (Fri.)	NCAA Second Round ²	TBA	TBA	
Nov. 20 (Sun.)	NCAA Third Round ²	TBA	TBA	
Nov. 25 (Fri.)	NCAA Quarterfinal ²	TBA	TBA	
Dec. 2	NCAA Semifinal ²	Cary, N.C. (WakeMed Park)	TBA	
Dec. 4	NCAA Finals ²	Cary, N.C. (WakeMed Park)	TBA	

1 • ACC Tournament

2 • NCAA Tournament

* • ACC Game



2016 WOMEN'S SOCCER ROSTER

No.	Name	Pos.	Ht.	Yr.	Hometown/High School [Previous College]
0	Morgan Stearns	GK	5-10	Sr.	San Antonio, Texas/Johnson
1	Kelsey Kilgore	GK	5-11	RS-So.	Glen Allen, Va./Deep Run
2	Betsy Brandon	Μ	5-6	So.	Littleton, Colo./D'Evelyn
3	Megan Reid	D/F	5-8	Jr.	Orinda, Calif./Miramonte
4	Meghan Cox	D/M	5-8	Sr.	Springfield, Va./Robert E. Lee [James Madison]
5	Kristen McNabb	D	5-5	Sr.	Montville, N.J./Montville Township
7	Tina Iordanou	D	5-10	Sr.	Upper Brookville, N.Y./Friends Academy [Vanderbilt]
8	Alexis Shaffer	Μ	5-7	Sr.	Cary, N.C./Green Hope
9	Taylor Ziemer	F	5-9	Fr.	Santa Rosa, Calif./Montgomery
10	Hana Kerner	М	5-6	So.	Upper Saddle River, N.J./Northern Highlands
11	Zoe Morse	М	5-9	Fr.	East Lansing, Mich./East Lansing
12	Veronica Latsko	F	5-8	Jr.	McMurray, Pa./Peters Township
13	Jasmine Wright	D/M	5-3	RS-Fr.	Crownsville, Md./Severn School
14	Sam Rosette	F	5-5	Fr.	Bronx, N.Y./Riverdale Kingsbridge Academy
15	Kayla Morrison	D	5-8	Fr.	Virginia Beach, Va./Norfolk Christian
16	Phoebe McClernon	D	5-7	Fr.	West Chester, Pa./Academy of Notre Dame de Namur
17	Annaugh Madsen	D	5-6	RS-So.	Annandale, Va./W.T. Woodson
18	Morgan Reuther	F	5-8	Sr.	Chantilly, Va./Bishop O'Connell
19	Ayan Adu	М	5-6	So.	Ashburn, Va./Briar Woods
20	Christiana Sullivan	F/M	5-9	So.	Houston, Texas/Lamar
21	Montana Sutton	М	5-5	So.	Bedminster, N.J./Bernards
22	Meghan McCool	F	5-8	Fr.	Glenside, Pa./Springside Chestnut Hill Academy
23	Olivia Hazelrigg	D/M	5-8	RS-So.	Rolling Hills, Calif./Palos Verdes
24	Mia Hoen-Beck	F/M	5-6	RS-Fr.	Vienna, Va./James Madison
25	Alissa Gorzak	F	5-6	Fr.	Naperville, Ill./Naperville Central
26	Lorato Sargeant	F/D	5-4	So.	Great Falls, Va./Langley
27	Brianna Westrup	D	5-8	So.	Corona del Mar, Calif./Corona del Mar
28	Morgan Beans	GK	5-8	RS-Fr.	Atlanta, Ga./Woodward Academy
29	Sarah Maurer	GK	5-7	Fr.	Roanoke, Va./North Cross
30	Anna Sumpter	Μ	5-8	Fr.	Charlottesville, Va./Western Albemarle
31	Lizzy Sieracki	D	5-6	Fr.	Acworth, Ga./Harrison

Head Coach: Associate Head Coach: Assistant Coach: Volunteer Assistant Coach:

7	Tina lordanou	(E-oar-don-ew)
8	Alexis Shaffer	(shaff-er)
9	Taylor Ziemer	(Zee-mer)
10	Hana Kerner	(HAN-uh)
14	Sam Rosette	(ROSE-ett)
17	Annaugh Madsen	(ANN-a)
18	Morgan Reuther	(RUTH-er)
19	Ayan Adu	(EYE-an AH-dew)
24	Mia Hoen-Beck	(HO-win Beck)

Steve Swanson (Michigan State '84/17th season) Ron Raab (William & Mary '89/13th season) Kerry Dziczkaniec (George Washington '93/10th season) Eilidh Thomson

25	Alissa Gorzak	(UH-liss-uh GORE-zack)
26	Lorato Sargeant	(Lor-AH-tow)
31	Lizzy Sieracki	(Seer-ACK-ee)
	Kerry Dziczkaniec	(diss-CONN-iss)
	Eilidh Thomson	(AY-lee)



MEDIA INFORMATION

2016 RADIO/TV ROSTER



2016-17 FACT BOOK

MORGAN STEARNS Sr. • GK • 5-10 San Antonio, Texas (Johnson)



KELSEY KILGORE Rs-So. • GK • 5-11 Glen Allen, Va. (Deep Run)



BEISY BRANDON So. • M • 5-6 Littleton, Colo. (D'Evelyn)



REID Jr. • D/F • 5-9 Orinda, Calif. (Miramonte)



MEGHAN COX Sr.•D/M•5-8 Springfield,Va. ert E. Lee) (James Madison)



Sr. • D • 5-5 Montville, N.J.

(Montville Township)



INVA IORDANOU Sr. • D • 5-10 Upper Brookville, N.Y. (Friends Academy) (Vanderbilt)



SHAFFER Sr. • M • 5-7 Cary, N.C. (Green Hope)








Fr. • M • 5-9 East Lansing, Mich. (East Lansing)



LATSKO Jr. • F • 5-8 McMurray, Pa. Peters Township)





Fr. • F • 5-5 Bronx, N.Y. dale Kingsbridge Acaden






















ANNA SUMPTER Fr.•M•5-8 Charlottesville, Va. (Western Albemarle)









HEAD COACH STEVE SWANSON



2015 is a year that Virginia women's soccer head coach Steve Swanson will never forget because of the successes experienced on the pitch as both a collegiate coach and with the US Women's National Team.

Swanson served as an assistant coach for the United States as the Americans triumphed over Japan to win its third World Cup while he was watching two of his former UVA standout players, Morgan Brian (Class of 2015) and Becky Sauerbrunn (Class of 2007), play the entire 90 minutes of the final.

In the fall of 2015, he led Virginia to the ACC regular-season title and coached both the ACC Offensive Player of the Year in Makenzy Doniak and the ACC Defensive Player of the Year in Emily Sonnett. Sonnett was also named the ESPNW National Player of the Year. She, Doniak and Brittany Ratcliffe all were drafted in the NWSL with Sonnett taken first overall, marking the second consecutive season for a Cavalier player to be the top pick in the draft. Swanson was also named ACC Coach of the Year for the second time.

Swanson returns to the international stage once again in the summer of 2016 as he returns to the sidelines as an assistant coach with the USWNT in the Olympic Games in Brazil.

Through 26 seasons as a head coach, including the last 16 years at the helm of Virginia's program, Swanson has established himself as one of the elite coaches in collegiate soccer, and certainly one of the most respected. Swanson has led his teams to seven conference championships, 21 NCAA Tournament appearances and 25 consecutive winning seasons during his 26-year career.

In 2014, the Cavaliers made their second-consecutive College Cup appearance and their first-ever College Cup Final. UVa (23-3-0, 9-1-0 ACC) advanced to the ACC final and for the second-straight season, Brian was honored with the Hermann Trophy as the nation's best collegiate player.

During his tenure as head coach of the Virginia women's soccer team, Swanson has had a dramatic impact on the program since he replaced former United States National Team Head Coach April Heinrichs in the spring of 2000. Over the past 16 years, the Cavaliers are 254-76-38 (.742) under his direction, as Swanson has the highest winning percentage in the history of the program.

Swanson's track record of success, not only on the collegiate level but also at the international level, was evident in 2012. That year he won a pair of championships, leading Virginia to its second ACC title and guiding the United States to the FIFA U-20 Women's World Cup Championship in Japan. For those feats, he was one of ten coaches named to the shortlist for FIFA Women's World Coach of the Year.

Swanson came to Virginia after two highly successful stops at Stanford and Dartmouth. At Dartmouth, Swanson guided the Big Green to national prominence. He did an equally impressive job at Stanford, helping maintain the program's standing as one of the premier teams in the country while leading the Cardinal to two Pac-10 titles in four seasons. In 2004, he led Virginia to the first ACC Championship in school history, making him the only coach in Division I history to win titles in three different conferences. He has since become the only coach in history to win multiple conference championships in three difference conferences. Swanson also enjoyed success as a player in college and as a professional. In addition to his collegiate coaching experience, Swanson has been associated with the United States youth national teams for over a decade. He was the head coach of the U-20 Women's National Team from 2011-12, leading the team to a World Cup championship. In December 2013, Swanson was named the head coach of the United States U-23 National Team. It is the fourth different age group he has led for the US Soccer Federation.

In 2013, Swanson led the Cavaliers to the best season in school history and was recognized as the NSCAA National Coach of the Year. As Virginia made its second NCAA College Cup appearance, the team set school records with 24 wins and 78 goals scored. The Cavaliers went undefeated through the regular season (19-0 overall, 13-0 ACC) as Swanson earned ACC Coach of the Year honors for the first time in his career. On Sept. 19, Swanson became the 16th Division I coach to join the 300-win club, and the 11th to accululate 300 wins at the Division I level.

In 2012, the Cavaliers won their second ACC Championship, defeating three top-10 opponents to capture the title. Virginia finished the year with an 18-5-1 record and reached the round of 16 of the NCAA Tournament for the eighth consecutive year.

In 2011, Swanson led Virginia to a 17-5-2 record and a NCAA quarterfinal appearance. In 2010, the Cavaliers posted a 15-5-2 record, highlighted by a 3-2 overtime win over No. 1 Boston College, the program's first win over a top-ranked team and Swanson's 250th career victory. The Cavaliers went 10-6-6 in 2009 and 15-5-3 in 2008, reaching the NCAA round of 16 both seasons. In 2007, the Cavaliers went 13-4-6 and reached the round of 16 of the NCAA Tournament. A strong defense highlighted that year as Virginia led the nation with a 0.40 goals against average and set a school record with 15 shutouts.

In 2006, Virginia went 12-8-2, reaching the round of 16 of the NCAA Tournament. During the year, Swanson recorded his 200th career win and his 100th win at Virginia. In 2005, the Cavaliers tied a school record for wins in a season with 18. The team reached the quarterfinals of the NCAA Tournament for the third time in school history and finished the year with a top-10 ranking for the fourth time in the past five years.

In 2004, Swanson led the Cavaliers to a historic season, as the team captured its first ACC Championship, defeating North Carolina in penalty kicks in the tournament final and snapping the Tar Heels' 15-year ACC Championship streak. Virginia set six different season school records during the season, including most goals and fewest goals allowed. The Cavaliers were the No. 3 seed in the NCAA Tournament, the highest seed in school history, as they made their 11th consecutive NCAA Tournament appearance. The team concluded the season with a 17-3-2 record, and a No. 2 national ranking by Soccer America.

In 2003, the Cavaliers posted a 12-5-4 record and reached the second round of the NCAA Tournament. The previous season, Swanson led a young Cavalier team with 10 freshmen on the 23 player roster to a 13-7-2 record and a second place finish in the ACC for the second consecutive year. The team defeated Dayton and No. 5 seed West Virginia in the NCAA Tournament to reach the round of 16 for the fourth consecutive season. He guided the team to a 17-4-2 overall record, 5-2 in the ACC and 7-0 against in-state teams, during the 2001 season. UVA finished second in the ACC during the regular season and advanced to the Elite



Eight of the NCAA Tournament before losing 3-2 to eventual national champion Santa Clara. The loss marked the second time in as many years the Cavaliers' national title hopes were ended by the eventual national champion. In Swanson's first year at UVA in 2000, Virginia finished with an 11-8-1 record and advanced to the third round of the NCAA Tournament before losing 2-1 to eventual national champion North Carolina.

During his four seasons at Stanford, Swanson guided the Cardinal to an overall record of 48-27-4, two Pac-10 championships and three NCAA Tournament appearances. His 1999 squad finished with an impressive 14-4-1 record, captured a Pac-10 title and advanced to the third round of the NCAA Tournament. Three of Swanson's players were named to the 1998 All-Pac-10 team and four earned Pac-10 All-Academic recognition. Swanson also coached the 1998 Pac-10 Co-Player of the Year. In 1999, he was honored as the Pac-10 Coach of the Year.

In his first year at the helm of the Cardinal, Swanson led his team to a first-place finish in the Pac-10 and a spot in the 1996 NCAA Tournament. In both 1998 and 1999, his recruiting classes were ranked among the top six by national publications. The 1999 recruiting class was ranked first by Soccer America. Among that class were three members of the U.S. National Under-18 team and three Parade All-Americans.

Prior to serving as Stanford's head coach, Swanson served as both the head women's soccer coach and assistant director of athletics at Dartmouth College from 1990-1995. During his years at Dartmouth, he transformed the Big Green into a national powerhouse with an overall record of 55-35-7 (.603). Under his guidance, Dartmouth made its first two NCAA Tournament appearances in school history (1993 and 1994) and won its first two Ivy League Championships in school history (1991 and 1993). During his last three years at the helm, the Big Green was ranked in the year-end top 20. Named New England Coach of the Year in 1992, Swanson led his team to an undefeated conference season the following year en route to winning the Ivy League title for the second time in three years. His 1993 Dartmouth squad not only went through league play undefeated, but also was unscored upon in the conference.

Swanson has coached 30 All-Americans, two national players of the year, 12 conference players of the year, and 90 all-conference selections. Of his former players at Dartmouth, Stanford and Virginia, 31 have played professionally in the WUSA, WPS or NWSL. In 2002, Swanson became the third coach to win at least 40 games with three different NCAA Division I women's soccer programs.

Swanson has been heavily involved with the United States youth National Teams. In addition to currently serving at the head coach of the U-23 National Team, he was the head coach of the U-16 National Team and head coach of the U-18 National Team from 2000-02 and the head coach of the U-20 Women's National Team from 2011-12. In addition, Swanson has been an assistant coach with the U-17, U-18, U-19, U-20 and full Women's National Teams in recent years.

A graduate of Michigan State in 1984, Swanson played professionally in the United States and Canada for four years before returning to school to obtain his master's degree at Iowa. He played more than 150 consecutive games in tours of duty with the Milwaukee Wave and the Chicago Shoccers of the American Indoor Soccer Association, and with AC Roma and the Windsor Wheels in the National Soccer League of Canada (NSLC). While at Michigan State, Swanson was a four-year letterwinner in soccer. He was the team's leading scorer, captain and a regional All-American his senior year.

Swanson and his wife Julie have three children, daughters Alexis and Kelsey, and son Sam.



SWANSON YEAR-BY-YEAR

1990 Dartmouth 4-9-1 Dartmouth 8-5-2 1991 Ivy Champs 1992 Dartmouth 10-6-1 1993 Dartmouth 12-3-1 Ivy Champs/NCAA 1st Round 1994 Dartmouth 11-4-1 NCAA 1st Round 1995 Dartmouth 10-8-1 1996 Stanford 12-9-0 Pac-10 Champs/NCAA 1st Round 1997 Stanford 11-7-1 1998 Stanford 11-7-2 NCAA 1st Round 15-5-1 Pac-10 Champs/NCAA 3rd Round 1999 Stanford 2000 11-8-1 NCAA 3rd Round Virginia Virginia 17-4-2 NCAA Quarterfinals 2001 13-7-2 2002 Virginia NCAA 3rd Round NCAA 2nd Round 12-5-4 2003 Virginia Virginia 17-3-2 ACC Champs/NCAA 2nd Round 2004 2005 Virginia 18-6-1 NCAA Quarterfinals NCAA 3rd Round 12-8-2 2006 Virginia 13-4-6 NCAA 3rd Round 2007 Virginia NCAA 3rd Round 2008 Virginia 15-5-3 NCAA 3rd Round NCAA 3rd Round 2009 Virginia 10-6-6 15-5-2 17-5-2 2010 Virginia 2011 Virginia NCAA Quarterfinals ACC Champs/NCAA 3rd Round 2012 Virginia 18-5-1 2013 Virginia 24-1-1 NCAA College Cup Semifinals 23-3-0 NCAA College Cup Finals 2014 Virginia 2015 Virginia 19-1-3 NCAA Quarterfinals

25 Years: 358-139-49 (Six Conference Titles, 21 NCAA Appearances)

SWANSON'S ACCOLADES

- 1992 New England Coach of the Year
- 1998 Pac-10 Čo-Coach of the Year
- 1999 Pac-10 Coach of the Year VaSID State Coach of the Year
- 2004 2005 VaSID State Coach of the Year
- 2010 VaSID State Coach of the Year
- 2012 FIFA Women's World Coach of the Year Shortlist
- 2012 VaSID State Coach of the Year
- 2013 NSCAA National Coach of the Year
- 2013 ACC Coach of the Year 2013
- VaSID State Coach of the Year 2015 ACC Coach of the Year
- VaSID State Coach of the Year 2015





RON RAAB



Associate Head Coach

Ron Raab is in his 10th year of his second tenure on the Virginia coaching staff. Raab also served as an assistant coach at UVA from 1997-2000 and was the program's volunteer assistant from 2004-2005. In June 2014, he was elevated to associate head coach.

In the 10 seasons since Raab returned as a full-time assistant with the Cavaliers in 2006, the team has posted a 166-43-27 record, won the 2012 ACC Championship, the 2013 ACC regular season title on the way to the 2013 NCAA College Cup, advanced to the finals of the NCAA College Cup in 2014 and then followed it up with another ACC regular season title in 2015. Virginia also set the school record for goals scored in three consecutive seasons including a nation-leading 88 in 2014.

Raab began his coaching career at William & Mary, his alma mater, in 1989. In 1990, he was named an assistant coach at Princeton where he assisted on April Heinrichs' staff. A year later, he followed Heinrichs to Maryland when she took over the program there. In 1992, Raab left coaching to go into the banking business, but returned to coaching in 1997 at Virginia to serve on Heinrichs' staff again. He served on her staff for three seasons at UVA and on Steve Swanson's staff in his first season in Charlottesville. In each of his first four seasons at Virginia, the Cavaliers reached the second round of the NCAA Tournament.

After leaving Virginia, Raab was the head coach at Evansville for three seasons.

A 1989 graduate of William & Mary with a double major of history and economics, Raab was a three-year letterwinner on the Tribe soccer team. In 1987, he set William & Mary's school record for goals in a game with four against Christopher Newport. He also played one season for the Washington Mustangs of the USISL in 1993. He holds an "A" coaching license from the U.S. Soccer Federation and has served as a coach of the Region I ODP staff.

Raab and his wife Janice have two daughters, Natalie and Leah.

DZICZKANIEC

Assistant Coach



Kerry Dziczkaniec is in her ninth year of her second tenure as an assistant coach at Virginia. She has been a vital part of the Cavaliers' success in recent years and was recognized as the 2013 NSCAA National Assistant Coach of the Year.

Over the past eight seasons, the Cavaliers have posted a 141-27-31-18 record, won the 2012 ACC Championship, the 2013 ACC regular season title on the way to the 2013 NCAA College Cup, advanced to the finals of the NCAA College Cup in 2014 and then followed it up with another ACC regular season title in 2015. Upon her return to Charlottesville, she worked for four seasons with goalkeeper Chantel Jones, who set the ACC career shutout record.

Before returning to Virginia, Dziczkaniec spent four seasons as the head coach at Vermont. She twice led the Catamounts to the America East Conference playoffs, including the program's first conference tournament appearance in seven years in 2005. Her 2006 and 2007 recruiting classes were both ranked among the best in the region, marking the first time in school history for back-to-back ranked classes. Her 2007 squad led the fall sports teams in the conference by having 24 of 25 players earn America East Academic Honors.

Dziczkaniec began her collegiate coaching career at Virginia where she served on Lauren Gregg's staff in 1994 and 1995 and April Heinrichs' staff in the spring of 1996. She was also an assistant coach at Florida State for three seasons (1996-98) and at Maryland for five seasons (1999-2003) on the staff of Hall of Famer Shannon Higgins-Cirovski. During her time in College Park, the Terrapins made four NCAA Tournament appearances and she worked with two All-ACC goalkeepers.

A 1993 graduate of George Washington with a major of Exercise and Sport Science, Dziczkaniec was a four-year letterwinner on the Colonials' soccer team. A two-year starter in goal, she was the team's MVP in 1991 when she posted a career-high six shutouts and was a two-year team captain. Following college, she played several seasons in the USISL W-League, including leading the Maryland Pride to the 1996 National Championship, being named to the all-tournament team.

She holds an " \tilde{C} " coaching license from the U.S. Soccer Federation and hasserved as a coach of the Region I ODP staff.

EILIDH THOMSON



Volunteer Assistant Coach

Eilidh Thomson is in her first season as a volunteer assistant coach with the Virginia Cavaliers in 2016, bringing with her a wealth of soccer experience at several levels throughout her playing and coaching career.

Thomson joins the Cavalier coaching staff after spending the previous season in the same role at James Madison. With the Dukes, she helped James Madison to a 14-7-2 record in 2015 and the Colonial Athletic Association Tournament Championship.

Thomson served as the Executive Director of Shenandoah Valley United in Harrisonburg since 2010 where she leads and organizes the youth soccer club and its 1,800 players. She has also been a senior staff member with the Olympic Development Program, where she helped identify, development and prepare the top female soccer players in the nation, since 2013.

The Scotland native earned a bachelor's degree in Sports Development and Coaching from Paisley University in 2005 and a master's in Sport and Recreation Leadership at JMU. Looking to further her coaching career, she also earned certifications from the Scottish Football Association, United States Soccer Federation and the National Soccer Coaches Association of America.

Thomson was a member of the U15, U17 and U19 Scottish National teams and went on the play professionally for Hamilton Academical FC, also known as the Hamilton Accies, in the Scottish Premier League.

She has also done extensive work with United States Youth Soccer, including coaching in the Region One International Tournament in both 2014 and 2015.

CAROLYN WARHAFTIG

Operations Assistant



Carolyn Warhaftig is in her first season with the Virginia women's soccer program as the Operations Assistant.

Warhaftig comes to Virginia after serving two years as Athletics Director and an instructor at The Franklin School of Innovation in Asheville, N.C.

She brings with her soccer experience in both playing and coaching after a collegiate career at Colgate and serving as a volunteer assistant at the NCAA Division I level and a youth soccer coach in North Carolina.

During Warhaftig's four-year collegiate career, Colgate captured one Patriot League title, making an NCAA tournament appearance during her junior year in 2004. Originally from Wyckoff, N.J., Warhaftig earned her degree in English.

Following her playing career, she became a graduate assistant coach at Western Carolina in 2006 before taking the reins as the head coach of the Highland Football Club in Asheville in 2008. She also served as a staff coach for the North Carolina Olympic Development Program in beginning in 2010.

In 2012, Warhaftig joined the UNC Asheville coaching staff as a volunteer assistant and served two seasons with them before moving to her position with The Franklin School of Innovation.



Midfielder • 5-6 • Sophomore Ashburn, Va. **Briar Woods HS**

2015 SEASON

19 AYAN

ADU

- Appeared in 15 matches off the bench
- Played season-long 58 minutes at NC State (10/28)
- Notched first career assist at NC State (10/28)
- Scored first career goal vs. Howard (11/13)

PREP & CLUB

- First-team All-Conference and All-Region at Briar Woods High School
- Member of Region I ODP Team
- Played for McLean Youth Soccer in the ECNL
- ODP National Camp

PERSONAL

- Daughter of Falayi Adu and Marian Abdi
- Father competed in track and field at the University of Giessen in Germany
- Has a younger brother

ADU'S CAREER STATIST

Career	15-0	409	13	1	2	4	0	0
2015	15-0	409	13	1	2	4	0	0
Tear	GP-GS	IVIII.	SHOLS	G	A	PIS	GVVG	GWA

ADU'S CAREER HIGHS Goals: 1 vs. Howard (11/13/15)

Assists: 1, twice, Most Recent vs. Howard (11/13/15) Shots: 5 vs. Howard (11/13/15) Points: 3 vs. Howard (11/13/15)

28 MORGAN BEANS

Goalkeeper • 5-8 • RS Freshman Atlanta, Ga. **Woodward Academy**

2015 SEASON

Redshirt season

PREP & CLUB

- 1st Team All-Region all four years at Woodward Academy
- Helped high school team reach state semifinals twice
- Member of Region III ODP Team
- Played for GSA in the ECNL

PERSONAL

- Full name is Morgan Elizabeth Beans
- Daughter of Kate and Charley Beans
- Has an older brother, Marc
- Was a competitive swimmer for 10 years and did ballet for over 10 years

2 BETSY **BRANDON**

Midfielder • 5-6 • Sophomore Littleton, Colo. **D'Evelyn HS**

2015 SEASON

- Appeared in all 23 games, starting 22 of them
- Drew her first start against Cal Poly (8/28)
- Scored her first goal vs. Delaware (8/30)
- Tallied her first assist vs. Syracuse (9/20)
- Provided the game-winning assist at BC (10/18)
- Hit game-winner at Pitt (10/31) and turned in first multiple-goal game with two goals
- Played full 90 minutes vs. Cal Poly and Harvard
- ACC All-Freshman team selection

INTERNATIONAL

• Represented the United States at the U-14, U-15, U-17 and U-18 levels

PREP & CLUB

- Two-time NSCAA Youth All-American
- Played for Colorado Rush in the ECNL
- Helped Colorado Rush win the 2012 ECNL National Championship

PERSONAL

- Full name is Elizabeth Lane Brandon
- Daughter of Kathleen and Win Brandon
- Has two older sisters, Lindsay and Ellie, and a younger brother, Mac.
- Grew up also playing softball, basketball and volleyball **BRANDON'S CAREER STATISTICS** GP-GS Min. Shots G Year

2015	23-22	1651	18	3	2	8	1	0	
Career	23-22	1651	18	3	2	8	1	0	
		BRAN	IDO	N'S C	ARE	ER I	HIGHS		

Goals: 2 at Pitt (10/31/15)

Assists: 1, twice, Most Recent at Boston College (10/18/15) Shots: 3, twice, Most Recent at Pitt (10/31/15) Points: 4 at Pitt (10/31/15)

4	MEGHAN
C	OX



Defender • 5-8 • Senior Springfield, Va. Robert E. Lee HS • James Madison

2015 SEASON

- Appeared in 21 games, starting 18 of them
- Missed two games with injury (#6 ND, #19 Duke)
- Notched her first hat trick vs. UNCW (8/23)
- Hit the game-winner at #8 UCLA (9/4)
- Came off the bench the three matches prior to starting again vs.
- Louisville (10/22)
- Turned in two assists at NC State (10/28)

2014 SEASON

- Appeared in 25 games, starting 11
- Scored first UVa goal vs. Richmond
- Scored a goal vs. Hofstra and vs. NC State
- First career GWG vs. Wake Forest
- Assist at Alabama and at Virginia Tech



2013 SEASON (at James Madison)

- Started all 21 games
- Had three goals and one assist
- Scored a goal vs. Richmond, La Salle and Longwood
- CAA All-Rookie Team

CLUB & PREP

- All-State First Team as a junior
- Two-time All-Northern Region, three-time All-Patriot District and
- two-time Washington Post All-Met
- Team MVP as a sophomore and junior
- Played club socccer for VSA Heat Blue team that won U17 national championship
- Given Golden Ball Award as the national championship MVP
- Starting kicker on high school football team
- Also played basketball, field hockey and softball in high school

PERSONAL

- Full name is Meghan Ann Cox
- Daughter of Kim and Greg Cox
- Has a younger sister, Courtney, and a younger brother, Garrett

• Cousin, Andrew Hoffman, was an All-ACC nose tackle at UVa and was selected in the sixth round of the 2005 NFL Draft by the Cleveland Browns

COX'S CAREER STATISTICS											
Year	GP-GS	Min.	Shots	G	А	Pts	GWG	GWA			
2013*	21-21	1652	39	3	1	7	0	1			
2014	25-11	1210	22	4	3	11	1	0			
2015	21-18	1480	18	5	5	15	1	0			
Career	67-50	4342	79	12	9	33	2	1			
*at JMU											

COX'S CAREER HIGHS

Goals: 3 vs. UNCW (8/23/15) Assists: 2 at NC State (10/28/15) Shots: 6 vs. UNCW (10/18/13) Points: 6 vs. UNCW (8/23/15)

25 ALISSA GORZAK

Forward • 5-6 • Freshman Naperville, III. Naperville Central PREP & CLUB

- Two-time NSCAA Youth All-American
- Member of the US U-18 and U-19 WNT
- Member of the US U-20 WNT Player Pool
- Competed with the Eclipse Select Soccer Club
- Also competed in track and field

PERSONAL

- Alissa Marie Gorzak
- Daughter of John and Anita Gorzak
- Has an older sister, Gianna, and a younger brother, Johnny

23 OLIVIA HAZELRIGG



Defender/Midfielder • 5-8 • Junior Rolling Hills, Calif. Palos Verdes HS

2015 SEASON

• Did not see action due to injury

2014 SEASON

- Appeared in 22 games, starting two
- First career goal was GWG vs. Miami
- Assist vs. Villanova, NC State
- Made first career start at Samford
- Recognized on the ACC Academic Honor Roll

INTERNATIONAL

• Former member of the United States U-17 National Team

CLUB & PREP

- Member of 2012 ECNL National Champion Slammers FC
- Helped Slammers FC to two USYSA State Championships
- 2013 Elite Clubs National League National Training Camp Best XI
- 2011 USYSA National Championships Best XI
- No. 22 ranked recruit in Class of 2014 by TopDrawerSoccer.com

PERSONAL

- Full name is Olivia James Hazelrigg
- Daughter of Mary and Peter Hazelrigg
- Has an older sister, Katie, who played water polo at Michigan
- Also played basketball, field hockey and softball in high school

PERSONAL

- Full name is Meghan Ann Cox
- Daughter of Kim and Greg Cox
- Has a younger sister, Courtney, and a younger brother, Garrett
- Cousin, Andrew Hoffman, was an All-ACC nose tackle at UVa and was selected in the sixth round of the 2005 NFL Draft by the Cleveland Browns

HAZELRIGG'S CAREER STATISTICS										
Year	GP-GS	Min.	Shots	G	A	Pts	GWG	GWA		
2014	22-2	797	10	1	2	4	1	0		
Career	22-2	797	10	1	2	4	1	0		
	H	AZE	LRIG	G'S (CARE	ER	HIGHS			

Goals: 1 vs. Miami (9/20/14) Assists: 1, twice, Most Recent vs. NC State (10/12/14)

Shots: 2, twice, Most Recent vs. Old Dominion (9/17/14) Points: 2 vs. Miami (9/20/14)



Forward • 5-6 • RS Freshman Vienna, Va.

James Madison HS

2015 SEASON

Redshirt season

INTERNATIONAL

• Represented the United States at the U-17 level

PREP & CLUB

- Two-time NSCAA Youth All-American
- Played for McLean Youth Soccer in the ECNL
- Helped McLean win the 2013 and 2015 state championships

PERSONAL

- Full name is Mia Genevieve Hoen-Beck
- Daughter of Andrea and Marc
- Brother, Liam, plays soccer at American University
- Also played basketball, field hockey and softball in high school

PERSONAL

- Full name is Meghan Ann Cox
- Daughter of Kim and Greg Cox
- Has a younger sister, Courtney, and a younger brother, Garrett

• Cousin, Andrew Hoffman, was an All-ACC nose tackle at UVa and was selected in the sixth round of the 2005 NFL Draft by the Cleveland Browns





Defender • 5-10 • Senior Upper Brookville, N.Y. Friends Academy • Vanderbilt

2015 SEASON

- Appeared in all 23 games, starting 20 of them
- Connected with Shaffer for the game-winner vs. No. 19 Duke (9/27)
- \bullet Provided two assists at Pitt (10/31), including the game-winner with Brandon
- Game-winning assist vs. No. 11 USC (11/22)

2014 SEASON

- Second-Team VaSID All-State
- Appeared in all 26 games, starting 17
- Had three goals (all GWGs) and two assists
- First goal as a Cavalier was GWG at Louisville
- Had GWG at Duke and vs. Rutgers
- Assist vs. BC for first point as a Cavalier
- Had an assist vs. Texas A&M in College Cup semifinals
- Recognized on the ACC Academic Honor Roll

2013 SEASON (at Vanderbilt)

- Appeared in 15 games, starting 11
- Had a goal and assist vs. Rice
- Scored a goal vs. Oklahoma State

PREP & CLUB

- Two-time Class B Player of the Year
- Two-time first-team All-State
- Led Friends Academy to 2011 State Championship
- Member of Albertson Elite Fury club team
- No. 72 recruit of 2013 class by TopDrawerSoccer.com

PERSONAL

- Full name is Krystina Maria Iordanou
- Daughter of Marianne and Constantine Iordanou
- Has two older sisters, Danielle and Alexandra
- Sister, Danielle, played soccer at Northwestern
- Father played soccer at NYU

	IOR	DAN	10U'S	i CAI	REEF	ST.	ATISTIC	S
Year	GP-GS	Min.	Shots	G	Α	Pts	GWG	GWA
2013*	15-11	911	13	2	2	6	0	0
2014	26-17	1593	28	3	2	8	3	1
2015	23-20	1487	16	0	6	6	0	3
Career	64-48	3991	57	5	10	20	3	4

* at Vanderbilt

IORDANOU'S CAREER HIGHS

Goals: 1, 5x, Most Recent vs. Rutgers (11/21/14) Assists: 2 at Pitt (10/31/15) Shots: 3 vs. Cal Poly (8/28/15) Points: 3 vs. Rice (9/1/13)



Midfielder • 5-6 • Sophomore Upper Saddle River, N.J. Northern Highlands HS

2015 SEASON

10 HANA KERNER

Appeared in 13 games on the season, missed the last 10 with injury
Tallied the assist on the game-tying goal in the 85th minute vs. #6 Notre Dame (9/24)

INTERNATIONAL

- Current member of the U.S. U-20 WNT
- Has also represented the U.S. at the U-18 and U-19 levels

PREP & CLUB

- 2014-15 Gatorade New Jersey State Player of the Year
- 2014 MSG Varsity All-Metro Player of the Year (NJ, NY, CT)
- 2014 Star Ledger New Jersey Player of the Year
- Two-time NSCAA All-Region
- Had 59 goals and 28 assists as high school posted a 93-1-1 record
- Led Northern Highlands to four state championships and set state records with an 88-game unbeaten streak and a 65-game win streak
- Played for Match Fit Academy in the ECNL

Named Best XI Team at US Youth Soccer National Championships (2011, 2013)

- Also ran track in high school, including competing in the 4x400m at the Penn Relays

PERSONAL

- Daughter of Glenn and Jayne Kerner
- Has an older sister, Stephanie

KERNER'S CAREER STATISTICS											
Year	GP-GS	Min.	Shots	G	Α	Pts	GWG	GWA			
2015	13-0	465	7	0	1	1	0	0			
Career											
		KER	NER'	S CA	REE	R H	GHS				

Goals: None

Assists: 1 vs. Notre Dame (9/24/15) Shots: 2 at Pepperdine (9/6/15) Points: 1 vs. Notre Dame (9/24/15)





1 KELSEY KILGORE

2016-17 FACT BOOK

Goalkeeper • 5-11 • RS Sophomore Glen Allen, Va.

Deep Run HS

2015 SEASON

Did not see action

2014 SEASON

- Redshirt Season
- Recognized on the ACC Academic Honor Roll

CLUB AND PREP

- 2013 Third-team Elite Soccer Report All-American
- Two-time First-Team Richmond Times Dispatch All-Region
- Led Deep Run High School to 2013 state championship
- Had 36 shutouts over her final two high school seasons
- Member of Richmond Strikers club team
- Also played basketball in high school and helped her AAU basketball team to a third place national finish

PERSONAL

- Full name is Kelsey Elizabeth Kilgore
- Daughter of Marty and Jerry Kilgore
- Has an older brother, Klarke, who also attends UVa
- Father, Jerry, played tennis at UVa Wise
- Father was the Attorney General of Virginia from 2002-05

12 VERONICA **ATSKO**

Forward • 5-8 • Junior Venetia, Pa.

Peters Township HS

2015 SEASON

• Appeared in 23 games, starting 10

- Hit her first goal of the season in the opener against UNCW (8/23)
- Also has goals vs. Delaware (8/30), at #19 Pepperdine (9/6), at Boston College (10/18), at Pitt (10/31), vs. #6 Clemson (11/6) and Howard (11/13)
- Tallied her first assist on the game-winning goal vs. Cal Poly (8/28)

2014 SEASON

- Appeared in all 26 games off the bench
- Scored 1st career goal vs. Villanova
- · Goal at Samford and vs. Old Dominion
- Two assists vs. Pitt
- Recognized on the ACC Academic Honor Roll

CLUB & PREP

- 2012 & 2013 Gatorade Pennsylvania Player of the Year
- 2012 NSCAA High School All-American
- Two-time All-State
- Two-time Pittsburgh Post-Gazette Player of the Year
- Led Peters Township to three consecutive state championships
- Helped Beadling Thunder club team to state and regional championships in 2013 and 2014

PERSONAL

- Full Name is Veronica Anne Latsko
- Daughter of Lauren and John Latsko
- Has an older brother, Greg, an older sister, Erica, and an younger sister, Breeanne
- Father played soccer at Pitt-Johnstown

	L	ATSK	O'S (CARE	ER	STAT	ISTICS		ĺ
Year	GP-GS	Min.	Shots	G	Α	Pts	GWG	GWA	_
2014	26-0	1053	41	3	2	8	0	0	
2015	23-10	1246	62	7	5	19	0	2	
Career	49-10	2299	103	10	7	27	0	2	

LATSKO'S CAREER HIGHS

Goals: 2 vs. Howard (11/13/15 Assists: 2 vs. Pitt (11/1/14) Shots: 9 vs. Howard (11/13/15) Points: 5 vs. Howard (11/13/15)

17 ANNAUGH MADSEN



Defender • 5-6 • RS Sophomore Annandale, Va. W.T. Woodson HS

2015 SEASON

- · Appeared in seven games off the bench
- Scored first career goal at NC State (10/28)
- First assist vs. #6 Clemson (11/6) on final goal

2014 SEASON

- Redshirt season
- Recognized on the ACC Academic Honor Roll

PREP & CLUB

- Member of 2012 USYS National Champion Braddock Road Club
- Named to Best 11 at 2012 USYS National Championships
- Helped Braddock Road to a pair of state cup titles
- Member of W-League Braddock Road Stars Elite

PERSONAL

- Full name is Annaugh C. Madsen
- Daughter of Margaret and Dave Madsen
- Has an older sister, Kiersten, and an older brother, Colin
- Mother is a UVa graduate

GP-GS	Min.	Shots	G	Δ	Dtc	GWG	CIAIA
				<u></u>	<u></u>	GVVG	GWA
7-0	84	1	1	1	3	0	0
7-0	84	1	1	1	3	0	0
		7-0 84	7-0 84 1	7-0 84 1 1	7-0 84 1 1 1	7-0 84 1 1 1 3	

MADSEN'S CAREER HIGHS Goals: 1 at NC State (10/28/15)

Assists: 1 vs. Clemson (11/4/15) Shots: 1 at NC State (10/28/15) Points: 2 at NC State (10/28/15)



29 SARAH MAURER

Goalkeeper • 5-7 • Freshman Roanoke, Va. **North Cross HS**

PREP & CLUB

- Four-time first-team All-Conference selection
- Three-time All-State selection
- Team MVP 2014/15
- Scored 32 goals in 2014/15
- Competed with the Roanoke Stars

PERSONAL

- Sarah Garcia Maurer
- Daughter of Michael Maurer and Evelyn Garcia

16 PHOEBE MCCLERNON

Defender • 5-7 • Freshman West Chester, Pa. Academy of Notre Dame de Namur PREP & CLUB

- High School team captain
- Region I ODP Player
- Competed with the Penn Fusion club along with fellow signee Meghan McCool

PERSONAL

- Phoebe Lynch McClernon
- Daughter of Kevin and Lisa McClernon
- Has four older siblings, brothers Kevin and Matthew, and sisters Haley and Farrell

22 MEGHAN MCCOOL

Forward • 5-8 • Freshman Glenside, Pa. Springside Chestnut Hill Academy

PREP & CLUB

- Scored 136 goals and 37 assists in high school
- Member of the US U-17, U-18 and U-20 WNT
- Region I ODP Player
- Competed with Penn Fusion club along with fellow signee Phoebe McClernon

PERSONAL

- Daughter of Timothy and Rachel McCool
- · Has an older brother, William



Defender • 5-5 • Senior Montville, N.J. **Montville Township HS**

• 2016 PRESEASON MAC HERMANN TROPHY WATCH LIST

2015 SEASON

- Started all 23 games
- Second-Team NSCAA All-Southeast Region
- Tallied first assist vs. Delaware on the game-winner
- Scored her first goal against Old Dominion (9/13)
- Turned in her first career multi-goal game vs. Syracuse (9/20) with two goals
- Matched that with two goals vs. Clemson (11/6)
- Played the full time in 13-of-18 matches

2014 SEASON

- Second-Team VaSID All-State
- Started all 26 games
- 1st career goal vs. Tennessee
- Goal vs. Miami
- · Game-winning goal at Virginia Tech and vs. High Point
- Game-winning assist vs. UNC in ACC semis
- Recognized on the ACC Academic Honor Roll

2013 SEASON

- Appeared in 19 games, starting two
- First career assist at Pitt
- Made first career start vs. Richmond
- Suffered season-ending knee injury on Oct. 31 vs. Virginia Tech

2012 SEASON

• Missed the entire season due to injury and redshirted

INTERNATIONAL

• Represented the United States at the U-18 level

PREP & CLUB

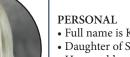
- Captain of two-time National Runner-Up Club Team, PDA Charge
- No. 34 ranked recruit by TopDrawerSoccer.com
- Full name is Kristen Claire McNabb
- · Daughter of Sue and Mark McNabb
- Has an older sister, Lindsey, played soccer at Rutgers
- Father was an All-American soccer player at Babson

MCNABB'S CAREER STATISTICS								
Year	GP-GS	Min.	Shots	G	Α	Pts	GWG	GWA
2013	19-2	1041	8	0	1	1	0	0
2014	26-26	2177	18	4	1	9	2	1
2015	23-23	2024	26	5	1	11	1	1
Career	68-51	5242	52	9	3	21	3	2

MCNABB'S CAREER HIGHS

Goals: 2, twice, Most Recent vs. Clemson (11/6/15) Assists: 1, 3x, Most Recent vs. Delaware (8/30/15) Shots: 4 vs. Old Dominion (9/13/15) Points: 4, twice, Most Recent vs. Clemson (11/6/15)

VIRGINIA WOMEN'S SOCCER I 13













15 KAYLA MORRISON

Defender • 5-8 • Freshman Virginia Beach, Va. Norfolk Christian HS

PREP & CLUB

- TopDrawerSoccer All-American and Top 150 selection
- Four-year varsity starter at center back
- Three-time First Team All-State selection
- All-Tidewater first and second team selection
- Scored 41 goals in high school
- Competed with FC Virginia
- Two-time captain of her high school team
- Captain of her indoor and outdoor track team in 2016
- Third-place finish in 4x200m relay in state track meet in 2016
- Starting defender on varsity field hockey team from 2012-13

PERSONAL

- Daughter of Randolph and Valerie Morrison
- Father, Randolph, played linebacker at James Madison (1981-85)
- Has four older siblings, sisters Danielle and Kelly, and brothers Randolph and David
- Older sister, Kelly, was a four-year starter in soccer at VMI (2008-12)
- Sister, Kelly, also played semi-professional soccer with Hampton Roads
- Piranhas (2008-09)

11 ZOE MORSE

• Has a younger sister, Kaylee



Midfielder • 5-9 • Freshman East Lansing, Mich. East Lansing HS

PREP & CLUB

- Member of the US U-17, U-18 and U-20 WNT
- NSCAA Youth All-American
- Competed with the Michigan Hawks club
- Also competed in basketball and cross country in high school

PERSONAL

- Zoe Anne Morse
- Daughter of Darin and Heather Morse
- Has two younger brothers, Jackson and Samuel





Sophomore • 5-5 • Sophomore Canton, Mich. Divine Child HS

• Redshirt season to compete with the U20 USWNT in the U20 World Cup

2015 SEASON

- ACC All-Freshman team selection
- Appeared in 22 games, starting two
- Scored her first goal against Cal Poly (8/28), hitting the game-winner in a 2-0 victory
- Also added an assist against Cal Poly (8/28)
- Hit the game-tying goal on a free kick at #19 Pepperdine in the 85th minute
- Made first career start at NC State (10/28)

INTERNATIONAL

- Current member of the United States U-20 National Team
- Also represented the U.S. at the U-14, U-15 and U-17 levels

PREP & CLUB

- NSCAA Youth All-American
- Voted to numerous ECNL Top-11 squads
- Played for Michigan Hawks in the ECNL

PERSONAL

- Full name is Courtney Lynn Petersen
- Daughter of Lisa and David Petersen
- Has an older brother, Jeffery, and an older sister, Stephanie

	PE.	ΓERS	EN'S	CAF	REER	STA	TISTIC	S	
Year	GP-GS	Min.	Shots	G	Α	Pts	GWG	GWA	
2015	22-2	1068	38	3	3	9	1		
Career									

DETEDS

PETERSEN'S CAREER HIGHS Goals: 1, 3x, Most Recent at Pepperdine (9/6/15) Assists: 1, 3x, Most Recent at Clemson (10/8/15) Shots: 5 vs. Delaware (8/30/15) Points: 3, twice, Most Recent vs. Delaware (8/30/15)

3 MEGAN REID



Defender • 5-8 • Junior Orinda, Calif.

Miramonte HS

- 2015 SEASON
- Appeared in 16 games, starting seven of them
- Played full 104 minutes vs. #6 Notre Dame and full 90 minutes vs. #19 Duke (9/27)
- \bullet Both assists are on game-winning goals: vs. UNCW (8/23) and at #8 UCLA (9/4)

2014 SEASON

- Appeared in 24 games, starting 18
- Scored first career goal vs. ODU on a 50-yard volley (also first career GWG)
- Had an assist at Samford, and vs. Hofstra, Miami and High Point
- Assists vs. Samford and Miami were GWA
- Recognized on the ACC Academic Honor Roll



2016-17 FACT BOOK

CLUB & PREP

• All-Conference in both soccer and basketball in high school (playing both sports at the same time)

- 2011 and 2014 Soccer Diablo Foothills Conference Player of the Year
- Also all-conference in track and water polo in high school
- Member of Lamorinda club team and was MVP of Denmark Cup

PERSONAL

- Full name is Megan E. Reid
- Daughter of George Reid
- Has a sister, Katie, and a brother, Danny

					-				
REID'S CAREER STATISTICS									
Year	GP-GS	Min.	Shots	G	Α	Pts	GWG	GWA	
2014	24-18	1369	1	1	4	6	1	2	
2015	16-7	832	5	0	2	2	0	2	
Career	40-25	2201	6	1	6	8	1	4	
		Ð		CAD	EED	ЫС	ЦС		

REID'S CAREER HIGHS Goals: 1 vs. Old Dominion (9/17/14)

Assists: 1, 6x, Most Recent at UCLA (9/4/15) Shots: 1, 6x, Most Recent vs. USC (11/22/15) Points: 2 vs. Old Dominion (9/17/14)

18 MORGAN REUTHER



Forward • 5-8 • Senior Chantilly, Va. Bishop O'Connell HS

2015 SEASON

- Appeared in 19 games, starting 18 of them
- Missed the NCAA Tournament with injury
- Third on team with nine goals
- Two game-winning goals: vs. Delaware (8/30) and vs. Harvard (9/11)
- Tallied a hat trick against the Crimson in a 3-0 win
- Third on team with nine goals
- Named to the ACC Academic Honor Roll

2014 SEASON

- Appeared in 25 games, starting 4
- Had eight goals and four assists for 20 points
- 1st career hat trick vs. High Point in NCAA 1st rd
- Had three points (1G, 1A) vs. Old Dominion and Boston College
- Goal vs. Wake Forest and at Duke
- Goal vs. UNC in ACC semis
- Career-high two assists at Louisville
- Made first career start in season opener vs. Marshall
- Recognized on the ACC Academic Honor Roll

2013 SEASON

- Appeared in 23 games as a substitute
- Had one goal and one assist
- Scored 1st career goal vs. Maryland in ACC QF
- First career assist vs. Miami

CLUB & PREP

- 2012 NSCAA All-Region III
- 2012 First-Team Washington Post All-Met
- 2010 & 2011 Second-Team Washington Post All-Met
- 2012 WCAC Co-Player of the Year
- Leading scorer for Bishop O'Connell all four years of high school
- 2010 ESPN Rise State All-Star
- Member of McLean MPS ECNL Power and Washington Spirit Reserves

PERSONAL

- Full name is Morgan Alexandra Reuther
- Daughter of John Reuther and Suzanne Carroll

	RE	UTH	ER'S	CAR	EER	STA	TISTIC	S
Year	GP-GS	Min.	Shots	G	A	Pts	GWG	GWA
2013	23-0	398	25	1	1	3	0	0
2014	25-5	968	53	8	4	20	0	2
2015	19-18	983	44	9	2	20	2	0
Career	67-23	2349	122	18	7	43	2	2

REUTHER'S CAREER HIGHS

Goals: 3, twice, Most Recent vs. Harvard (9/11/15) Assists: 2 at Louisville (10/19/14) Shots: 7 vs. High Point (11/14/14) Points: 6, twice, Most Recent vs. Harvard (9/11/15)

14 SAM ROSETTE



Forward • 5-5 • Freshman Bronx, N.Y. Riverdale Kingsbridge Academy

PREP & CLUB

- Scored 53 goals, added 17 assists and 123 points as a senior
- Conference Player of the Year from Riverdale Kingsbridge
- Region I ODP Player
- Competed with the New Jersey Stallions club
- Two-time National Premiere League National Champions
- Also competed in track and set the school record in the 4x800 relay

PERSONAL

- Daughter of Howard Rosette and Kim Johnson
- Has two older brothers, Jacob and Adam

26 LORATO SARGEANT



Forward • 5-4 • Sophomore Great Falls, Va.

Langley HS 2015 SEASON

- Appeared in six matches off the bench
- Hit her first goal vs. Delaware (8/30) and played a season-long 46 minutes

PREP & CLUB

- Played for McLean Youth Soccer in the ECNL
- Helped McLean win the 2015 state championship
- 2013 Washington Post All-Met Leader

PERSONAL

- Full name is Lorato Gloria Sergeant
- Daughter of Winslow and Ikanyeng Sargeant
- Has two brothers, Kgosi and Marang

	SAF	RGE/	ANT'S	CA	REEF	R STA	TISTIC	:s
Year	GP-GS	Min.	Shots	G	Α	Pts	GWG	GWA
2014	6-0	104	7	1	0	2	0	0
Career	6-0	104	7	1	0	2	0	0
SARGEANT'S CAREER HIGHS								

Goals: 1 vs. Delaware (8/30/15) Assists: None Shots: 5 vs. Delaware (8/30/15) Points: 2 vs. Delaware (8/30/15)

VIRGINIA WOMEN'S SOCCER I 15



2016-17 FACT BOOK

8 ALEXIS SHAFFER

Midfielder • 5-7 • Senior Cary, N.C.

Green Hope HS

• 2016 PRESEASON MAC HERMANN TROPHY WATCH LIST

2015 SEASON

- Second-Team NSCAA All-Southeast Region selection
- All-ACC Second Team selection
- Started all 23 matches
- Played the full time in seven matches
- Five game-winning goals: Old Dominion (9/13), #19 Duke (9/27), at Wake Forest (10/11) and #1 Florida State (10/25), UNCW (11/20)
- Two assists on game-winning goals: Harvard (9/11) and at #5 Clemson (10/8)
- Hit a PK at #8 UCLA (9/4) to tie the match
- Hit PK for the game-winner vs. #1 FSU (10/25)
- Scored two goals at Pitt (10/31) for first multi-goal game of the season

2014 SEASON

- Second-Team VaSID All-State
- Appeared in all 26 games, starting 17
- GWG vs. Richmond and at Alabama
- Goal and assist vs. Boston College
- Goal and assist vs. Pitt
- Goal vs. Marshall
- Goal vs. Kentucky
- Goal vs. Texas A&M in College Cup
- Game-winning assist vs UNC in ACC semis
- Assist vs. Villanova and Tennessee
- Had a career-long four-game point streak to open the season
- Recognized on the ACC Academic Honor Roll

2013 SEASON

- Appeared in all 26 games, starting one
- Had three goals and nine assists for 15 points
- Goal and assist vs. Rutgers (1st career goal)
- Goal vs. Syracuse and at Wake Forest
- Assisted both goals in NCAA win over Wake
- Two assists at NC State, vs. Miami
- Had first career assist vs. Richmond
- GW Assist vs. Georgetown in NCAA 2nd rd
- Ranked fourth in ACC with 9 assists

INTERNATIONAL

- Member of the United States U-23 National Team
- Has also represented the U.S. at the U-18 level

CLUB & PREP

- Two-time NSCAA Youth All-American
- Two-time NSCAA High School All-American
- 2013 Elite Soccer Report Spring Player of the Year
- 2012 & 2013 Gatorade North Carolina Player of the Year
- Led Green Hope to 2013 North Carolina 4A State Championship, earning Championship MVP honors
- Raleigh News & Observer Player of the Year
- Helped club team, CASL Chelsea Ladies 94, to multiple state championships
- Member of two ECNL National Championship teams
- Ranked the No. 15 recruit in 2013 class by TopDrawerSoccer.com

PERSONAL

- Full name is Alexis Paige Shaffer
- Daughter of David and Stacy Shaffer
- Father played basketball at Clemson and Florida State and was selected
- by the Portland Trailblazers in the fourth round of the 1986 NBA Draft • Grandfather, Lee Shaffer, was a basketball All-American at North Carolina, earning 1960 ACC Player of the Year honors before playing three seasons in the NBA for the Syracuse Nationals and Philadelphia
- three seasons in the NBA for the Syracuse Nationals and Philadelphia 76ers
- Older brother, Shawn, plays basketball at William Peace University
- Older sister, Ashley, plays soccer at Georgetown
- Has a younger brother, Ryan

	SH	IAFF	ER'S	CAR	EER	STA	TISTICS			
Year	GP-GS	Min.	Shots	G	Α	Pts	GWG	GWA		
2013	26-1	1091	32	3	9	15	0	2		
2014	26-18	1496	52	7	5	19	2	1		
2015	23-23	1866	63	14	8	36	5	2		
Career 75-42 4453 147 24 22 70 7 5										
SHAFFER'S CAREER HIGHS										

Goals: 2 at Pitt (10/31/15)

Assists: 2, 3x, MR vs. Wake Forest (11/24/13) Shots: 6 vs. UNCW (8/23/15) Points: 4 at Pitt (10/31/15)





Defender • 5-6 • Freshman Acworth, Ga. Harrison HS

PREP & CLUB

- Helped lead Harrison HS to the 2013 Georgia State Championship
- Competed with the Concorde Fire
- Also played basketball at Harrison HS

PERSONAL

- Elizabeth Jordan Sieracki
- Daughter of Steven and Tracy Sieracki
- Has an older brother, Ryne



Goalkeeper • 5-10 • Senior San Antonio, Texas Johnson HS

2015 SEASON

0 MORGAN

STEARNS

- Appeared in all 23 games and started 15 games in goal this season
- Moved into starting role vs. #6 Notre Dame (9/24)
- Played second half in first eight games of 2015
- Picked up wins: at #8 UCLA, vs. #19 Duke, at #5 Clemson, at Wake , at Boston College, Louisville, #1 FSU, at NC State, at Pitt , vs. #6 Clemson, Howard, #11 USC
- Took the loss vs. #6 Notre Dame (9/24)
- Draws came at #19 Pepperdine (9/6), vs. #4 FSU (11/8)
- Posted a season-high 6 saves vs. #19 Duke (9/27) and matched it vs. #11 USC (11/22)
- Had eight solo shutouts (eight combined)
- Named to the ACC Academic Honor Roll
- Named to the Women's Soccer All-Academic Team

2014 SEASON

- First-Team VaSID All-State
- Started 25 games in goal this season
- Had a school-record 23 wins
- Had a 357-minute shutout streak to open season
- Shutouts vs. Villanova, Alabama, Wake, Virginia Tech, North Carolina and Rutgers
- Career-high seven saves vs. FSU in ACC final
- Recognized on the ACC Academic Honor Roll

2013 SEASON

- First-Team Soccer America All-Freshman
- ACC All-Freshman Team
- Second-Team VaSID All-State
- Started 21 games in goal
- Had a 0.66 goals against average and a .729 save percentage
- Has nine shutouts, including five in ACC play
- Two shutouts in NCAA Tournament
- Posted first career shutout vs. Santa Clara
- Had two shutout streaks of over 350 minutes
- 21 starts are the most in goal by a true freshman in UVa history
- 19 wins are a school record for wins in a season

INTERNATIONAL

- Current member of the US U-20 National Team
- Member of the 2012 US U-17 World Cup Team
- Also represented US at the U-15 level

PREP & CLUB

- 2012 and 2013 NSCAA All-American
- 2013 All-State Team
- Two-time All-District and All-City
- Led Johnson HS to 2013 State semifinals
- Also played high school basketball
- Member of McLean Power club that won the 2012 ECNL B-Flight
- National Championship

PERSONAL

- Morgan Leigh Stearns
- Daughter of Chris and Laurel Stearns
- Has a younger sister, Amber, and a younger brother, Luke
- Father played football at Virginia (1987-90) and signed with the Washington Redskins
- Mother and grandfather also attended Virginia

	S1	ſEAR	N'S	CARE	ER STAT	ISTICS		
Year	GP-GS	Min.	Saves	%	ga gaa	Record	ShO	
2013	21-21	1781	35	.729	13 0.66	19-1-1	9	
2014	25-25	1983	40	.741	14 0.64	22-3-0	6	
2015	23-15	1679	40	.816	9 0.48	13-1-3	9	
Career	69-61	5443	115	.762	36 0.60	54-5-4	25	

STEARN'S CAREER HIGHS Saves: 7 vs. Florida State (11/9/14)

20 CHRISTIANA SULLIVAN



Forward/Midfielder • 5-9 • Sophomore	
Houston, Texas	

<u>Lamar HS</u>

- 2015 SEASON
- Appeared in nine games on the season
- Played season-long 25 minutes vs. Delaware (8/30)
- Notched first career assist and first career goal at NC State (10/28)
- Scored second goal vs. #6 Clemson (11/6)

PREP & CLUB

- Two-time All-District at Lamar High School
- Played for Albion Hurricanes in the ECNL
- Highest scorer in the ECNL Texas Conference, 2012-2013
- Member of South Texas ODP Team

PERSONAL

- Full name is Christiana Parrish Sullivan
- Daughter of John and Kriste Sullivan
- Has a brother, Young, and three sisters, Kelley, Katherine and Mary Grace
- Sister, Katherine, played tennis at St. Edwards University

SULLIVAN'S CAREER STATISTICS Year GP-GS Min. Shots GWA 2015 9-0 124 0 Career 9-0 124 7 2 5 0 0 1 SULLIVAN'S CAREER HIGHS

Goals: 1, twice, Most Recent vs. Clemson (11/6/15 Assists: 1 vs. NC State (10/28/15) Shots: 3 vs. Delaware (8/30/15) Points: 3 vs. NC State (10/28/15)

30 ANNA SUMPTER



Midfielder • 5-8 • Freshman Charlottesville, Va. Western Albemarle HS

PREP & CLUB

- All-State selection as a freshman with 25 goals
- Region I ODP Player
- Competed with SOCA (Soccer Organization Charlottesville Area)
- Also competed in basketball and indoor track

PERSONAL

- Anna Elizabeth Sumpter
- Daughter of Lee and Kristal Sumpter
- Older brother, Elijah, plays baseball and basketball at Roanoke College
- Also has a younger brother, Isaac



2016-17 FACT BOOK

21 MONTANA SUTTON



Midfielder • 5-5 • Sophomore Bedminster, N.J.

Bernards HS

2015 SEASON

- Appeared in 16 matches off the bench
- Played season-long 64 minutes at NC State (10/28)

PREP & CLUB

- Two-time first-team All-Area
- Had 80 goals and 40 assists in high school career
- Helped Bernards High School reach 2013 state final
- Played for PDA in the ECNL

PERSONAL

- Full name is Montana Lynn Sutton
- Daughter of Doug and Collen Sutton
- Has an older sister, Alexis, who played soccer at Millersville and Rutgers-Newark

SUTTON'S CAREER STATISTICS Year GP-GS Min. Shots Pts GWG GWA 2015 16-0 467 0 8 0 0 0 0 Career 16-0 0

467 8 0 0 0 0 SUTTON'S CAREER HIGHS

Goals: None Assists: None Shots: 3 vs. Howard (11/13/15) Points: None

27 BRIANNA WESTRUP

Defender • 5-8 • Sophomore Corona del Mar, Calif. Corona del Mar HS

2015 SEASON

- Appeared in 18 matches, making one start
- Made the start vs. Louisville (10/22)
- Scored her first goal, the game-winner, in the 1-0 victory over Louisville (10/22)
- Played a season-long 73 minutes vs. Louisville (10/22)
- Assisted on final goal vs. #6 Clemson (11/6)

PREP AND CLUB

- All-League and All-CIF at Corona del Mar High School
- Played for Slammers FC in the ECNL
- ECNL National Championship finalist
- Was an all-league basketball player in high school and also played water polo

PERSONAL

- Full name is Brianna Maureen Westrup
- Daughter of John and Anita Westrup
- Has an older sister, Nicky, and an older brother, Brandon
- Member of USSF Futsal National Championship Team in 2010, 2011 and 2013

	WE	ESTR	UP'S	CAR	EER	STA	TISTIC	S
Year	GP-GS	Min.	Shots	G	А	Pts	GWG	GWA
2015	18-1	451	4	1	1	3	1	0
Career	18-1	451	4	1	1	3	1	0

WESTRUP'S CAREER HIGHS Goals: 1 vs. Louisville (10/22/15) Assists: 1 vs. Clemson (11/6/15) Shots: 2 vs. Howard (11/13/15) Points: 2 vs. Louisville (10/22/15)

13 JASMINE WRIGHT



Defender/Midfielder • 5-3 • RS Freshman

Crownsville, Md.

Severn School 2015 SEASON

Redshirt season

PREP & CLUB

- 2014 Washington Post All-Met
- All-State
- Led high school in assists as a junior and senior
- Played for Bethesda FC in the ECNL
- Also ran track in high school, reaching the state final in the 200m

PERSONAL

9 TAYLOR

ZIEMER

- Full name is Jasmine Meili Wright
- Daughter of Annie Wong and Scott Wright
- Has two younger brothers, Spencer and Baxter



Forward • 5-9 • Freshman Santa Rosa, Calif. Montgomery HS

PREP & CLUB

- Two-time Gatorade Player of the Year (2014-15, 2015-16) in California
- Member of the US U18 WNT
- 87 goals and 48 assists for her prep career
- Played club soccer for Santa Rosa United
- NSCAA Youth All-American

PERSONAL

- Taylor Marie ZiemerDaughter of Marcus and Trisha Ziemer
- Has an older brother, Thomas, and a younger sister, Tera
- Father coaches soccer at Sonoma State University

18 I VIRGINIA WOMEN'S SOCCER



2015 STATISTICS & RESULTS

No.	Name	GP-GS	Min	G	Α	Pts.	Sh	Shot%	GW	PKs
9	Makenzy Doniak	20-18	1410	14	11	39	64	.219	6	0-0
8	Alexis Shaffer	23-23	1866	14	8	36	63	.222	5	2-2
18	Morgan Reuther	19-18	983	9	2	20	44	.205	2	0-0
12	Veronica Latsko	23-10	1246	7	5	19	62	.113	0	0-0
4	Megan Cox	21-18	1480	5	5	15	18	.278	1	0-0
11	Brittany Ratcliffe	23-23	1813	4	6	14	35	.114	2	0-0
5	Kristin McNabb	23-23	2024	5	1	11	26	.192	1	0-0
6	Courtney Peterson	22-2	1068	3	3	9	38	.079	1	0-0
2	Betsy Brandon	23-22	1651	3	2	8	18	.167	1	0-0
16	Emily Sonnett	21-21	1867	3	1	7	15	.200	0	1-1
15	Tina lordanou	23-20	1487	0	6	6	16	.000	0	0-0
7	Kaili Torres	23-23	1280	0	6	6	15	.000	0	0-0
20	Christina Sullivan	9-0	124	2	1	5	7	.286	0	0-0
19	Ayan Adu	15-0	409	1	2	4	13	.077	0	0-0
27	Brianna Westrup	18-1	451	1	1	3	4	.250	1	0-0
17	Annaugh Madsen	7-0	84	1	1	3	1	1.000) ()	0-0
26	Lorato Sargeant	6-0	104	1	0	2	7	.143	0	0-0
3	Megan Reid	16-7	832	0	2	2	5	.000	0	0-0
10	Hana Kerner	13-0	465	0	1	1	7	.000	0	0-0
21	Montana Sutton	16-0	467	0	0	0	8	.000	0	0-0
22	Julia Sroba	9-1	258	0	0	0	0	.000	0	0-0
	TOTALS	23		73	64	210	466	.157	19	3-3
	OPPONENTS	23		12	7	31	151	.079	1	1-1
No.	Name	GP-GS	Min	GA	GAA	Sav	e F	ct.	Record	Sh0
0	Morgan Stearns	23-15	1679	9	0.48	40			13-1-3	9
29	Jessie Ferrari	12-8	465	3	0.58	3			6-0-0	0
27	Team	12 0	105	5	0.50	1		1000		6
	TOTALS	23	2144	12	0.50	44			19-1-3	15
	OPPONENTS	23	2144	73	3.06	132	2 .		1-19-3	1

2015 RESULTS

2015 F	CESULIS			
Date	Opponent	Result	Attendance	
8/23	UNCW	W, 8-0	1,956	
8/28	Cal Poly	W, 2-0	2,626	
8/31	Delaware	W, 6-1	1,686	
9/4	at #14 UCLA	W, 2-1	1,956	
9/6	at #19 Pepperdine	T, 2-2	636	
9/11	Harvard	W, 3-0	1,813	
9/13	Old Dominion	W, 3-0	1,632	
9/20	Syracuse*	W, 5-0	1,755	
9/24	#6 Notre Dame*	L, 1-2	3,152	
9/27	#19 Duke*	W, 1-0	1,546	
10/8	at #5 Clemson*	W, 2-0	767	
10/11	at Wake Forest*	W, 1-0	832	
10/18	at Boston College*	W, 4-2	341	
10/22	Louisville*	W, 1-0	1,642	
10/25	#1 Florida State	W, 1-0	2,458	
10/28	at NC State*	W, 7-1	226	
10/31	at Pittsburgh*	W, 6-0	341	
11/6	vs. #6 Clemson ¹	W, 5-0	0	
11/8	vs. #4 Florida State ¹	T, 2-2	3519	
11/13	Howard ²	W, 7-1	931	
11/20	UNCW ²	W, 2-0	1023	
11/22	#11 USC ²	W, 2-0	1037	
11/27	#9 Rutgers ²	T, 0-0	2,789	

Rankings are Soccer America at time of the game

1 - ACC Tournament in Greensboro, N.C.

2 - NCAA Tournament Game

TEAM STATISTICS Goals-Shot Attempts Goals Scored Averag Shot Percentage Shots/Game Assists Corner Kicks Penalty Kicks Yellow Cards Red Cards			73- 3. .1 2(6 2 3 1	7A 4666 17 57 0.3 54 05 -3 10 0	OPP 12-151 0.52 0.79 6.6 7 59 1-1 13 2
ATTENDANCE Total Dates/Average				046 1860	5099 7/728
GOALS BY PERIOD	1	2	0T	0T2	Total
Virginia	33	40	0	0	73
Opponents	5	6	0	1	12
SHOTS BY PERIOD	1	2	0T	0T2	Total
Virginia	224	233	6	3	466
Opponents	67	73	3	1	151
SAVES BY PERIOD	1	2	0T	0T2	Total
Virginia	19	24	0	1	44
Opponents	51	77	3	1	132
CORNERS BY PERIC)D 1	2	0T	0T2	Total
Virginia	106	96	0	3	205
Opponents	30	23	4	2	59
TEAM HIGHS Goals: 8	3 vs.	UNCW	(8/23))	

Goals:	8	vs. UNCW (8/23)
Assists:	8	vs. NC State (10/28)
Points:	23	vs. UNCW (8/23)
Shots:	35	vs. Howard (11/13)
Shots/Goal:	19	vs. Howard (11/13)
Saves:	6	vs. Duke (9/27)
	6	vs. USC (11/22)
Corners:	20	vs. Howard (11/13)
Fouls:	15	vs. USC (11/20)
	15	vs. Rutaers (11/27)

INDIVIDUAL HIGHS

Goals:	4	Makenzy Doniak vs. NC State (10/28)
Assists:	3	Makenzy Doniak vs. UNCW (8/23)
Points:	8	Makenzy Doniak vs. NC State (10/28)
Shots:	9	Veronica Latsko vs. Howard (11/13)
Saves:	6	Morgan Stearns vs. Duke (9/27)
	6	Morgan Stearns vs. USC (11/22)



CAVALIERS WITH U.S. SOCCER

MORGAN BRIAN Virginia: 2011-2014 USWNT: 2013-pres.

Caps: 58 (8 starts) Goals: 4 Assists: 1 International Debut: June, 15, 2013 vs. South Korea in Foxboro, Mass.

KIM CONWAY Virginia: 1990-93 USWNT: 1993

Caps: 4 (4 starts) Goals: 0 Assists: 0 International Debut: July 7, 1993 vs. Australia in Hamilton, Ontario

AMANDA CROMWELL Virginia: 1988-1991 USWNT: 1991-1998

Caps: 55 (28 starts) Goals: 1 Assists: 4 International Debut: April 2, 1991 vs. Bulgaria in Varna, Bulgaria **1995 US World Cup Team (3rd Place)**

ANGELA HUCLES Virginia: 1996-1999 USWNT: 2002-2009

Caps: 109 (48 starts) Goals: 13 Assists: 5 International Debut: April 27, 2002 vs. Finland in San Jose, Calif. 2004 US Olympic Team (Gold Medal) 2007 US World Cup Team (3rd Place) 2008 US Olympic Team (Gold Medal)

SARAH HUFFMAN Virginia: 2002-05 USWNT: 2010

Caps: 1 (0 starts) Goals: 0 Assists: 0 International Debut: July 13, 2010 vs. Sweden in Omaha, Neb.



Morgan Brian 2015 World Cup Champion



Becky Sauerbrunn 2012 Olympic Gold Medalist 2015 World Cup Champion

LORI LINDSEY Virginia: 1998-2001 USWNT: 2005-2013

Caps: 31 (11 starts) Goals: 1 Assists: 7 International Debut: July 24, 2005 vs. Iceland in Carson, Calif. 2011 US World Cup Team (2nd Place)

BECKY SAUERBRUNN Virginia: 2003-07 USWNT: 2008-pres.

Caps: 113 (84 starts) Goals: 0 Assists: 3 International Debut: January 16, 2008 vs. Canada in Guangzhou, China 2011 US World Cup Team (2nd Place) 2012 US Olympic Team (Gold Medal)

EMILY SONNET'T Virginia: 2012-15 USWNT: 2015-pres.

Caps: 9 (4 starts) Goals: 0 Assists: 0 International Debut: October 25, 2015 vs. Brazil in Orlando, Fla.

KRISTEN WEISS Virginia: 2002-06 USWNT: 2001

Caps: 4 (1 start) Goals: 0 Assists: 0 International Debut: March 11, 2001 vs. Italy in Lagos, Portugal

2007-2012

CAVALIERS IN PROFESSIONAL SOCCER



NATIONAL WOMEN'S SOCCER LEAGUE 2012-PRESENT

NATIONAL WOMEN'S SOCCER LEAGUE

Makenzy Doniak Sinead Farrelly Sarah Huffman Chantel Jones Lori Lindsey Molly Menchel Caroline Miller Nikki Phillips (Krzysik) Brittany Ratcliffe Julia Roberts

WOMEN'S PROFESSIONAL SOCCER

Becky Sauerbrunn Alex Singer Emily Sonnett Kika Toulouse



Sinead Farrelly Colleen Flanagan Angela Hucles Sarah Huffman Noelle Keselica



Amanda Cromwell Angela Hucles Lori Lindsey Katie Tracy

Nikki Krzysik
Meghan Lenzyck
Lori Lindsey
Caitlin Miskel
Becky Sauerbrunn

Sarah Senty Alex Singer

WOMEN'S UNITED SOCCER ASSOCIATION 2000-2003



2016-17 FACT BOOK

HISTORY & RECORDS

M (1st)

F (1st)

M (2nd)

D (3rd)

F (2nd)

D (1st)

LL-AMERICANS & NATIONAL AWARDS



2013 & 2014 MAC Hermann Trophy

MAC HERMANN TROPHY 2013 Morgan Brian

2014 Morgan Brian

HERMANN TROPHY FINALIST

		INOTILI	I II TILLIO I
2012	Caroline Miller		Finalst
2013	Morgan Brian		Winner
2014	Morgan Brian		Winner
2015	Emily Sonnett		Finalist

SOCCER AMERICA NATIONAL PLAYER OF THE YEAR 2013 Morgan Brian

SOCCER AMERICA NATIONAL FRESHMAN OF THE YEAR 2011 Morgan Brian

TOP DRAWER SOCCER NATIONAL PLAYER OF THE YEAR 2013 Morgan Brian

NSCAA NATIONAL COACH **OF THE YEAR** 2013 Steve Swanson

NSCAA NATIONAL ASSISTANT COACH OF THE YEAR 2013 Kerry Dziczkaniec

NSCAA SCHOLAR-ATHLETE **OF THE YEAR** 2007 Becky Sauerbrunn

COSIDA ACADEMIC ALL-AMERICAN

- 2001 Katie Tracy 2004 Gillian Hatch
- 2014 Danielle Colanrico 2015 Makenzy Doniak

NSCAA AI	LL-AMERICANS	

- 1990 Amanda Cromwell 1991 Amanda Cromwell
- Andrea Rubio 1997 Andrea Rubio
- 1993 Kim Conway
- 1994 Danielle Desfosses 1995 Dina Padula
- 1997 Angela Hucles
- Karem Esteva 1998
- 2000 Lori Lindsey
- Lori Lindsev 2001
- Lindsay Gusick 2003 Becky Sauerbrunn Kelly Hammond
- 2004 Sarah Huffman Sarah Huffman 2005 Noelle Keselica
- 2006 Becky Sauerbrunn Jess Rostedt
- 2007 Nikki Krzysik
- Becky Sauerbrunn 2008
- Nikki Krzysik 2009 Sinead Farrelly
- 2010 Sinead Farrelly
- Chantel Jones 2011
- Morgan Brian Caroline Miller
- 2012 Caroline Miller 2013 Morgan Brian
- Makenzy Doniak **Danielle** Colaprico 2014 Morgan Brian
- Makenzy Doniak Danielle Colaprico **Emily Sonnett** 2015 Makenzy Doniak **Emily Sonnett**

SOCCER AMERICA MVPs

1987	Gayle Smith	М
1988	Gayle Smith	М
1990	Amanda Cromwell	М
1991	Amanda Cromwell	М
2001	Lori Lindsey	М
2004	Sarah Huffman	М
2005	Sarah Huffman	М
2007	Nikki Krzysik	D
2008	Nikki Krzysik	D
2010	Sinead Farrelly	М
2011	Morgan Brian	М
2012	Caroline Miller	F
	Morgan Brian	М
2013	Morgan Brian	М
	Makenzy Doniak	F
2014	Morgan Brian	М
	Makenzy Doniak	F

SOCCER AMERICA ALL-FRESHMAN

- 2011 Morgan Brian
- 2012 Makenzy Doniak
- 2013 Morgan Stearns

TOP DRAWER SOCCER **TEAM OF THE SEASON**

2012 Morgan Brian (2nd) Caroline Miller (2nd) Morgan Brian (1st) 2013 Makenzy Doniak (1st)

TOT			
[S		Emily Sonnett	(2nd)
M (2nd)			
M (1st)	SO	CCER BUZZ AL	L-AMERICANS
F (1st)	1997	Angela Hucles	F (1st)
F (1st)		Karem Esteva	D (2nd)
D (2nd)	1998	Angela Hucles	F (3rd)
D (2nd)	1999	5	M (HM)
F (3rd)	2000	Lori Lindsey	M (1st)
F (2nd)	2001	Lori Lindsey	M (1st)
D (3rd)		Lindsay Gusick	F (2nd)
F (2nd)	2002	Kelly Worden	D (3rd)
M (3rd)	2003	Kelly Hammond	M (2nd)
M (2nd)		Becky Sauerbrunn	D (2nd)
F (3rd)	2004	Sarah Huffman	M (1st)
D (1st)		Lindsay Gusick	F (HM)
M (2nd)	2005	Sarah Huffman	M (2nd)
M (2nd)		Jess Rostedt	F (HM)
M (3rd)		Becky Sauerbrunn	D (HM)
M (3rd)	2006	Becky Sauerbrunn	D (3rd)
D (2nd)	2007	Nikki Krzysik	D (1st)
F (3rd)		Becky Sauerbrunn	D (2nd)
D (1st)	2008	Nikki Krzysik	D (1st)
D (1st)		Sinead Farrelly	M (3rd)
D (1st)		,	
M (2nd)	60	CCED TIMES AI	I AMEDICANO
M (1st)			LL-AMERICANS
GK (4th)	2000	Lori Lindsey	(1st)
M (1st)		Katie Tracy	(HM)
F (3rd)	2001	Lori Lindsey	(1st)
F (1st)	2003	Kelly Hammond	(2nd)
M (1st)		Becky Sauerbrunn	(3rd)
F (1st)	2004	Sarah Huffman	(2nd)
M (3rd)	2005	Sarah Huffman	(3rd)

SOCCER BUZZ FRESHMAN ALL-AMERICANS

Noelle Keselica

(3rd)

1997	Katie Tracy	M (2nd)
1998	Lori Lindsey	M (1st)
	Darci Borski	M (HM)
1999	Kelly Worden	M (HM)
2001	Lindsay Gusick	F (1st)
	Gillian Hatch	D (1st)
2002	Kelly Hammond	M (2nd)
2003	Becky Sauerbrunn	D (1st)
2005	Jess Rostedt	F (1st)
	Nikki Krzysik	D (3rd)
2007	Sinead Farrelly	M (1st)
	Chantel Jones	GK (1st)
2008	Lauren Alwine	F (2nd)
	Maggie Kistner	M (4th)

SOCCER BUZZ NATIONAL

PLAYER OF THE YEAR FINALIST

- 2001 Lori Lindsey 2003 Kelly Hammond
- 2004 Sarah Huffman
 - 2005 Sarah Huffman
 - Nikki Krzysik 2007

SOCCER BUZZ NATIONAL FRESHMAN OF THE YEAR FINALIST 2001 Lindsav Gusick

- 2003 Becky Sauerbrunn 2005 Jess Rostedt
- 2007 Sinead Farrelly

- 22 I VIRGINIA WOMEN'S SOCCER

Angela Hucles

REGIONAL & STATE AWARDS

	KEU
NIC	CAA ALL-REGION
1986	Janet Caswell, F
1700	Marla Smith, D
1987	Gayle Smith, M
1988	Amanda Cromwell, M Liz Gold, M
	Gayle Smith, M
1989	Amanda Cromwell, M
	Darlene Del Carmen, M
	Tracy DiMillio, F
	Tracey Kennedy, D Andrea Rubio, F
	Gayle Smith, M
1990	Amanda Cromwell, M
	Tracey Kennedy, D
	Andrea Rubio, F Darlene Del Carmen, M
	Tracy DiMillio, F
	Liz Gold, D
	Andrea Rippe, G
1991	Amanda Cromwell, M Tracy DiMillio, F
	Cindi Kunihiro, F
	Andrea Rubio, F
	Darlene Del Carmen, D
1000	Kim Smith, F
1992	Kim Conway, D Andrea Rubio, F
	Kim Smith, F
1993	Kim Conway, D
1004	Danielle Desfosses, D
1994	Danielle Desfosses, D Dina Padula, M
	Kim Smith, F
1995	Karem Esteva, D
	Dina Padula, F
1996	Kristen DiMillio, F Karem Esteva, D
1770	Angela Hucles, F
	Dina Padula, F
1007	Jennifer Rawlings, M
1997	Megan Boehm, G Karem Esteva, D
	Angela Hucles, F
	Jennifer Rawlings, M
1998	Angela Hucles, F
	Lori Lindsey, M Katie Tracy, M
1999	Angela Hucles, F
	Lori Lindsey, M
2000	Lori Lindsey, M
	Katie Tracy, M Kelly Worden, D
2001	Lori Lindsey, M
	Lindsay Gusick, F
	Kelly Worden, D
2002	Kelly Worden, D
2003	Kelly Hammond, M Becky Sauerbrunn, D
	Sarah Huffman, M
2004	Lindsay Gusick, F
	Sarah Huffman, M
	Shannon Foley, M Kelly Hammond, M
	Noelle Keselica, M
2005	Sarah Huffman, M
	Noelle Keselica, M
	Jess Rostedt, F Becky Sauerbrunn, D
2006	Jess Rostedt, F
	Becky Sauerbrunn, D
	Nikki Krzysik D

Nikki Krzysik, D

len Redmond, M

- Nikki Krzysik, D Lauren Alwine, F Sarah Senty, D 2009 Sinead Farrelly, M 2010 Sinead Farrelly, M Chantel Jones, GK Meghan Lenczyk, F 2011 Olivia Brannon, D Morgan Brian, M Caroline Miller, F 2012 Morgan Brian, M
 - Caroline Miller, F Danielle Colaprico, M Emily Sonnett, D

Becky Sauerbrunn, D

Sinead Farrelly, M Shannon Foley, F

Chantel Jones, GK

Kelly Quinn, M 2008 Sinead Farrelly, M

- 2013 Morgan Brian, M Danielle Colaprico, M Makenzy Doniak, F Emily Sonnett, D Molly Menchel, D
- 2014 Morgan Brian, M Danielle Colaprico, M Makenzy Doniak, F Emily Sonnett, D
- 2014 Makenzy Doniak, F Kristen McNabb, D Alexis Shaffer, M Emily Sonnett, D 2015 Makenzy Doniak, F
- Kristen McNabb, D Alexis Shaffer, M Emily Sonnett, D

VASID ALL-STATE 1ST TEAM

- 1996 Karem Esteva, D Angela Hucles, F
- 1997 Karem Esteva, D Angela Hucles, F Jennifer Rawlings, M 1998 Angela Hucles, F
- 1998 Angela Hucles, F 1999 Katie Tracy, M
- 2000 Lori Lindsey, M
- 2001 Lindsay Gusick, F Lori Lindsey, M
- 2002 Kelly Worden, D
- 2003 Kelly Hammond, M
 Gillian Hatch, D
 Sarah Huffman, M
 Becky Sauerbrunn, D
 2004 Christina de Vries, GK
- 2004 Christina de Vries, GK Lindsay Gusick, F Kelly Hammond, M Gillian Hatch, D Sarah Huffman, M
- 2005 Christina de Vries, GK Sarah Huffman, M Noelle Keselica, M Jess Rostedt, F Becky Sauerbrunn, D
- 2006 Jen Redmond, M Jess Rostedt, F Becky Sauerbrunn, D
- 2007 Sinead Farrelly, M Shannon Foley, F Chantel Jones, GK

Nikki Krzysik, D Becky Sauerbrunn, D 2008 Nikki Krzysik, D 2009 Lauren Alwine, F Sinead Farrelly, M

- Chantel Jones, GK 2010 Sinead Farrelly, M Chantel Jones, GK Meghan Lenczyk, F
- 2011 Morgan Brian, M Chantel Jones, GK Caroline Miller, F
- 2012 Morgan Brian, M Danielle Colaprico, M Makenzy Doniak, F Caroline Miller, F
- 2013 Morgan Brian, M Danielle Colaprico, M Makenzy Doniak, F Molly Menchel, D Emily Sonnett, D
- 2013 Morgan Brian, M Danielle Colaprico, M Makenzy Doniak, F Brittany Ratcliffe, M Morgan Stearns, GK Emily Sonnett, D
- 2015 Meghan Cox, D Makenzy Doniak, F Kristen McNabb, D Alexis Shaffer, M Emily Sonnett, D

VASID STATE PLAYER

OF THE YEAR

- 2001 Lori Lindsey
- 2003 Kelly Hammond 2004 Sarah Huffman
- 2004 Sarah Huffman 2005 Sarah Huffman
- 2005 Sarah Huffman 2007 Becky Sauerbrunn
- 2007 Becky Sauerb 2008 Nikki Krzysik
- 2010 Sinead Farrelly
- 2012 Caroline Miller
- 2013 Morgan Brian
- 2014 Morgan Brian 2015 Emily Sonnett

VASID STATE COACH OF THE YEAR

- 2004 Steve Swanson
- 2005 Steve Swanson
- 2010 Steve Swanson
- 2012 Steve Swanson 2013 Steve Swanson
- 2013 Steve Swanson 2014 Steve Swanson
- 2015 Steve Swanson

VASID STATE ROOKIE

OF THE YEAR

- 2007 Chantel Jones 2011 Morgan Brian
- 2012 Makenzy Doniak

VASID STATE DEFENSIVE PLAYER OF THE YEAR 2011 Chantel Jones



Nikki Krzysik, D

(second)

2016-17 FACT BOOK

RGINIA

ACC PLAYERS OF THE YEAR

Lori Lindsey

2000 & 2001 ACC Player of the Year



Sarah Huffman

2004 ACC Defensive Player of the Year



Becky Sauerbrunn

2007 ACC Defensive Player of the Year



Nikki Krzysik

2008 ACC Defensive Player of the Year



Sinead Farrelly

2010 ACC Offensive Player of the Year



Caroline Miller

2012 ACC Offensive Player of the Year

ACC AWARDS ACC FRESHMAN OF THE YEAR 2003 Becky Sauerbrunn Jess Rostedt Morgan Brian ACC COACH OF THE YEA

1989 Lauren Gregg Steve Swanson

2013 2015 Steve Swanson

2005

2011

ALL-ACC

Tracey Kennedy, D 1987 Shelly Shreve, G Gayle Smith, M

- 1988 Amanda Cromwell, M Liz Gold, M 1989 Amanda Cromwell, M Tracey Kennedy, D
- Gayle Smith, M 1990 Amanda Cromwell, M Tracey Kennedy, D
- Andrea Rippe, G 1991 Amanda Cromwell, M Darlene Del Carmen, M
- Andrea Rubio, F
- 1992 Andrea Rubio, M 1993
- Kim Conway, D Danielle Desfosses, D 1994
- Kim Smith, F 1995 Karem Esteva, D Wendy Hartwig, M Dina Padula, F Megan Boehm, G 1996 Angela Hucles, F Karem Esteva, D Wendy Hartwig, M Dina Padula, F 1997 Megan Boehm, G Angela Hucles, F Karem Esteva, D Angela Hucles, F 1998 Lori Lindsey, M Tammy Westinghouse, D Angela Hucles, F 1999 Lori Lindsey, M Carryn Weigand Lori Lindsey, M 2000 Katie Tracy, M Kelly Worden, D 2001 Lori Lindsey, M Lindsay Gusick, F Kelly Worden, D 2002 Kelly Worden, D Darci Borski, F Gillian Hatch, D 2003 Kelly Hammond, M Sarah Huffman, M Becky Sauerbrunn, D 2004 Lindsay Gusick, F Sarah Huffman, M Christina de Vries, GK Shannon Foley, F Noelle Keselica, M Sarah Huffman, M 2005 Noelle Keselica, M Jess Rostedt, F

Becky Sauerbrunn, D

Becky Sauerbrunn, D

GINIA

2015 ACC Offensive Player of the Year

Jess Rostedt, F

AR				
		first first ond)	
	(sec (sec	ond ond))	
		first first ond)	
	(sec) (sec) (f)	
	(1 (1	first first)	
	(sec) (sec) (sec))	
	(1 (1	first first)	
	(sec) (1 (sec)	first)	
	(seci (1 (seci	first)	
	(sec	ond first))	
	(seco (1	ond first))	
	(sec	first ond first)	
	(1 (sec	first ond))	
	(seci (seci (1)	
	(1 (sec	îirst ond))	
	(seco (f	irst		

1	Nikki Krzysik, D	(second)
2007	Sinead Farrelly, M	(first)
	Nikki Krzysik, D	(first)
	Becky Sauerbrunn, D	(first)
	Shannon Foley, F	(second)
	Chantel Jones, GK	(second)
2008	Sinead Farrelly, M	(first)
	Nikki Krzysik, D	(first)
	Lauren Alwine, F	(second)
	Meghan Lenczyk, F	(second)
	Alex Singer, D	(second)
2009	Sinead Farrelly, M	(first)
2010	Sinead Farrelly, M	(first)
2010	Chantel Jones, GK	(first)
	,	. ,
	Meghan Lenczyk, F	(second)
2011	Morgan Brian, M	(first)
	Caroline Miller, F	(first)
2012	Morgan Brian, M	(first)
	Caroline Miller, F	(first)
2013	Morgan Brian, M	(first)
	Makenzy Doniak, F	(first)
	Emily Sonnett, D	(first)
	Danielle Colaprico, M	(second)
		, ,
2044	Molly Menchel, D	(third)
2014	Morgan Brian, M	(first)
	Danielle Colaprico, M	(first)
	Makenzy Doniak, F	(first)
	Emily Sonnett, D	(second)
	Brittany Ratcliffe, F	(third)
2014	Makenzy Doniak, F	(first)
	Brittany Ratcliffe, M	(third)
	Alexis Shaffer, M	(second)
	Emily Sonnett, D	(first)
	Linity Solliett, D	(IIISt)
1	C ALL-FRESHMA	NTEAM
2000	Sarah Lane, F	
2001	Lindsay Gusick, F	
	Jessica Trainor, M	
2002	Kelly Hammond, M	
	Sarah Huffman, M	
2003	Shannon Foley, M	
2005	Becky Sauerbrunn, D	
2004	Ariel Thompson, F	
2004	Sarah Curtis, F	
2005	Nikki Krzysik, D	
	Kelly Quinn, F	
	Jess Rostedt, F	
2007	Sinead Farrelly, M	
2008	Lauren Alwine, F	
2009	Morgan Stith, D	
2010	Gloria Douglas, F	
2010	Olivia Brannon, D	
2011		
	Morgan Brian, M	
	Danielle Colaprico, M	
2012	Makenzy Doniak, F	
	Emily Sonnett, D	
2013	Morgan Stearns, GK	
2015	Betsy Brandon, M	
	Courtney Petersen, M	
AC	C 50TH ANNIVER	SARY TEAM
110		

Amanda Cromwell Angela Hucles Lori Lindsev

Andrea Rubio

(first)

ACC TOURNAMENT MVP

2004 Christina de Vries/Sarah Huffman (Co-MVPs)

2012 Morgan Brian



Emily Sonnett

2015 ACC Defensive Player of the Year



AC	CALL-TOURNAMENT TEAM
1991	Amanda Cromwell, M
1992	Kim Conway, D
	Andrea Rubio, F
1993	Kim Conway, D
1996	Angela Hucles, F
	Jennifer Rawlings, M
1998	Darci Borski, F
	Lori Lindsey, M
2001	Lori Lindsey, M
	Kelly Worden, D
2004	Christina de Vries, GK
	Sarah Huffman, M
	Lindsay Gusick, F
	Kelly Hammond, M
	Kristen Weiss, F
2005	Christina de Vries, GK
	Sarah Huffman, M
	Jen Redmond, F
	Jess Rostedt, F
2007	Becky Sauerbrunn, D
2008	Sinead Farrelly, M
	Sarah Senty, D
2011	Molly Menchel, D
2012	Morgan Brian, M
	Gloria Douglas, F
	Erica Hollenberg, M
	Caroline Miller, F Emily Sonnett, D
2012	Morgan Brian, M
2013 2014	Morgan Brian, M
2014	Danielle Colaprico, M
	Makenzy Doniak, F
	Emily Sonnett, D
2015	Makenzy Doniak, F
2013	Kristen McNabb. D
	Alexis Shaffer, M
	Emily Sonnett, D
	Ennity Sonnett, D

2005	L-ACC ACADEMIC TEAN Christina de Vries
2005	Becky Sauerbrunn
2006	Christina de Vries
2000	Becky Sauerbrunn
2007	
2007	Becky Sauerbrunn
2000	,
2008	
2009	
	Meghan Lenczyk
2010	Morgan Stith
2010	
	Maggie Kistner
	Meghan Lenczyk
2011	Morgan Stith
2011	
2012	Molly Menchel
2012	Morgan Brian
	Danielle Colaprico
	Makenzy Doniak Kate Norbo
2012	Hate Holbo
2013	Morgan Brian
	Danielle Colaprico
	Makenzy Doniak
2014	Molly Menchel
2014	Morgan Brian
	Danielle Colaprico
	Makenzy Doniak
2015	Brittany Ratcliffe
2015	Betsy Brandon
	Makenzy Doniak Kristen McNabb
	This territorian b
	Brittany Ratcliffe
	Morgan Stearns

ACC PLAYER OF THE WEEK

- Gayle Smith (October, 10) 1989 Amanda Cromwell (October 24)
- 1990 Andrea Rippe (October 1)
- 1991 Sandra Kwitnieski (October 1)

- Amanda Cromwell (October 8)
- Sandra Kwitnieski (October 1)

Andrea Rubio (October 22)

- 1994 Dina Padula (October 10) Liz Kelley (October 2)
- 1995 Angela Hucles (October 7) 1996
- 1998 Angela Hucles (September 7)
- 1999 Katie Tracy (September 21) Angela Hucles (September 27)
- Angela Hucles (October 11) 2001 Laura Gaworecki (October 15)
- Lindsay Gusick (October 22) Darci Borski (October 28) 2002
- Darci Borski (November 4) 2003 Kelly Hammond (September 15)
- 2004 Lindsay Gusick (September 13) Sarah Huffman (November 1)
- 2005 Christina de Vries (September 26) Jess Rostedt (October 3)
- Jess Rostedt (September 25) 2006 Jess Rostedt (October 30)
- Nikki Krzysik (September 3) 2007 Shannon Foley (September 17)
- 2008 Meghan Lenczyk (September 30) 2009 Caroline Miller (September 1)
- Sinead Farrelly (November 3) 2010 Meghan Lenczyk (August 24)
- Sinead Farrelly (September 14) Meghan Lenczyk (October 5) Meghan Lenczyk (October 19) 2011
- Caroline Miller (September 27) Caroline Miller (October 10) Caroline Miller (October 23) 2012
- Caroline Miller (October 30) 2013 Morgan Brian (August 27)
- Morgan Brian (October 15) Brittany Ratcliffe (October 22) Fmily Sonnett (October 29)
- Brittany Ratcliffe (October 7) 2014 Danielle Colaprico (October 14)
- 2014 Brittany Ratcliffe (October 7) Danielle Colaprico (October 14)
- 2015 Makenzy Doniak (October 20) Morgan Stearns (October 27) Makenzy Doniak (November 3)



ACC CHAMPIO

2004 ACC CHAMPIONS

Virginia won its first ACC Championship in 2004 in a dramatic penalty kick shootout against North Carolina in the final in Cary, N.C. The Cavaliers thrashed Virginia Tech 8-0 in the guarterfinals and rallied from a halftime deficit to down Clemson 2-1 in the semifinals to set up a matchup with the 15-time defending champion Tar Heels.

In the final, the Cavaliers took an early lead in the 24th minute when Sarah Huffman crossed a ball to Lindsay Gusick, who one-timed the ball inside the far post for a 1-0 Virginia advantage. Virginia maintained that advantage at halftime. In the second half, the Tar Heels created several chances to equalize early in the second half and finally did in the 56th minute. Elizabeth Guess was fouled in the penalty area and Kacey White converted the penalty kick to tie the game at 1-1.

The game remained tied at 1-1 after a pair of 10-minute overtime periods and the championship would be decided by penalty kicks. Each team scored four times in the first five attempts, forcing extra kicks. In round six, Kristen Weiss converted her penalty kick for Virginia and Cavalier goalkeeper Christina de Vries saved Mary McDowell's kick to win the championship.



2012 ACC CHAMPIONS

Virginia became only the second school to win multiple ACC Championships when it took home its second title in 2012. Seeded fifth in the tournament, the Cavaliers knocked off three top-10 opponents in an eight-day span to win the championship.

In the quarterfinals, Virginia traveled to Chapel Hill and posted a 1-0 win over the eighth-ranked Tar Heels on Caroline Miller's goal in the 11th minute of play. With the goal, Miller became the only visiting player in history to score two game-winning goals at UNC's Fetzer Field. In the semifinals, the Cavaliers used a two-goal, one-assist performance from ACC Tournament MVP Morgan Brian to down second-ranked Florida State 4-2 and setup a matchup with Maryland in the final.

The Cavaliers claimed the trophy with a 4-0 victory over the seventh-ranked Terrapins at WakeMed Soccer Park. Gloria Douglas gave Virginia a 1-0 halftime lead with a goal midway through the first half. Morgan Brian and Caroline Miller added early second half goals and Makenzy Doniak pushed the final margin to four with her late goal.

VIRGINIA WOMEN'S SOCCER I 25



SCORING RECORDS CAREER POINTS

> 90 90 85

> 85

	Name
1.	Makenzy Doniak (2012-15)
2.	Angela Hucles (1996-99)
3.	Morgan Brian (2011-14)
4.	Lindsay Gusick (2001-04)
	Caroline Miller (2009-12)
6.	Andrea Rubio (1989-92)
7.	Gayle Smith (1986-89)
	Shannon Foley (2003-07)
9.	Janet Caswell (1984-87)
	Meghan Lenczyk (2007-10)

SEASON POINTS

1.	Makenzy Doniak (2014)	
2.	Caroline Miller (2012)	
3.	Morgan Brian (2013)	
	Makenzy Doniak (2013)	
5.	Angela Hucles (1997)	
6.	Lindsay Gusick (2004)	
	Makenzy Doniak (2015)	
8.	Lindsay Gusick (2001)	
9.	Andrea Rubio (1990)	
	Alexis Shaffer (2015)	

Class Records

Sr.	Caroline Miller (2012)
Jr.	Makenzy Doniak (2014)
So.	Makenzy Doniak (2013)
Fr.	Lindsay Gusick (2001)

GAME POINTS

	Name	Pts
1.	Makenzy Doniak vs. Kentucky (11/23/14)	8
	Makenzy Doniak vs. NC State (10/28/15)	8
2.	Eight Times	7
	Morgan Brian vs. High Point (11/14/14)	
	Caroline Miller at Virginia Tech (10/21/12)	
	Caroline Miller vs. Liberty (8/26/11)	
	Kristen Weiss vs. Virginia Tech (11/3/04)	
	Lindsay Gusick vs. Cincinnati (11/24/01)	
	Lindsay Gusick vs. Liberty (9/26/01)	
	Dina Padula vs. Delaware (8/31/96)	
	Gayle Smith vs. Providence (10/7/89)	

CAREER GOALS

	Name	Goals
1.	Makenzy Doniak (2012-15)	64
2.	Angela Hucles (1996-99)	59
3.	Caroline Miller (2009-12)	45
4.	Lindsay Gusick (2001-04)	43
5.	Morgan Brian (2011-14)	41
6.	Andrea Rubio (1989-92)	36
	Meghan Lenczyk (2007-10)	36
8.	Amanda Cromwell (1988-91)	35
	Janet Caswell (1984-87)	35
10.	Gayle Smith (1986-89)	34

SEASON GOALS

	Name	Goals
1.	Caroline Miller (2012)	20
	Makenzy Doniak (2013)	20
	Makenzy Doniak (2014)	20
4.	Angela Hucles (1997)	18
5.	Lindsay Gusick (2001)	17
	Angela Hucles (1996)	17
7.	Lindsay Gusick (2004)	16
	Morgan Brian (2013)	16
9.	Caroline Miller (2011)	15
10.	Alexis Shaffer (2015)	14
	Makenzy Doniak (2015)	14
Class	s Records	
Sr.	Caroline Miller (2012)	20
Jr.	Makenzy Doniak (2014)	20
So.	Makenzy Doniak (2013)	20
Fr.	Lindsay Gusick (2001)	17

GAME GOALS

Angela Hucles (1996)

Name Goals Makenzy Doniak at NC State (10/28/15) 1. 4 16 Times 2. Makenzy Doniak vs. Kentucky (11/23/14) Morgan Reuther vs. High Point (11/14/14) Makenzy Doniak vs. Saint Francis (11/15/13) Caroline Miller at Virginia Tech (10/21/12) Caroline Miller vs. Liberty (8/26/11) Sinead Farrelly at Clemson (10/5/08) Meghan Lenczyk vs. Liberty (8/29/08) Kelly Hammond vs. James Madison (11/12/04) Lindsay Gusick vs. Cincinnati (11/24/01) Lindsay Gusick vs. Liberty (9/26/01) Angela Hucles vs. Maryland (9/29/99) Angela Hucles vs. James Madison (11/15/97) Angela Hucles vs. Kansas (9/19/97) Dina Padula vs. Delaware (8/31/96) Gayle Smith vs. Providence (10/7/89) Janet Caswell vs. Cincinnati (10/24/87)

CAREER ASSISTS

	Name	Assists
1.	Danielle Colaprico (2011-14)	44
2.	Morgan Brian (2011-14)	43
3.	Lauren Alwine (2008-11)	42
4.	Shannon Foley (2003-07)	36
	Makenzy Doniak (2012-15)	36
6.	Andrea Rubio (1989-92)	30
7.	Sarah Huffman (2002-05)	28
8.	Noelle Keselica (2002-05)	26
9.	Lindsay Gusick (2001-04)	23
	Jennifer Rawlings (1994-97)	23

SEASON ASSISTS

	Name	Assists
1.	Danielle Colaprico (2014)	19
2.	Sarah Huffman (2004)	14
	Lauren Alwine (2008)	14
	Morgan Brian (2013)	14
	Morgan Brian (2014)	14
6.	Shannon Foley (2004)	13
	Danielle Colaprico (2013)	13
8.	Tania Jovanovic (1995)	11
	Dina Padula (1995)	11
	Makenzy Doniak (2014)	11
	Makenzy Doniak (2015)	11
Clas	ss Records	
Sr.	Danielle Colaprico (2014)	19
Jr.	Sarah Huffman (2004)	14
	Morgan Brian (2013)	14
So.	Shannon Foley (2004)	13
Fr.	Lauren Alwine (2008)	14

GAME ASSISTS

17

3

	Name	Assists
1.	Morgan Brian vs. High Point (11/14/14)	5
2.	Wendy Hartwig vs. UMBC (10/6/95)	4
3.	Numerous Times	3
	last time: Makenzy Doniaks vs. UNCW (8/23/1.	5)

1.

2.

4.

CAREER GAME-WINNING GOALS

	Name	GWGs
1.	Angela Hucles (1996-99)	19
2.	Makenzy Doniak (2012-15)	18
3.	Andrea Rubio (1989-92)	17
4.	Kim Smith (1991-94)	16
5.	Kelly Hammond (2002-05)	15
6.	Lindsay Gusick (2001-04)	13
	Sinead Farrelly (2007-10)	13
	Morgan Brian (2011-14)	13
9.	Meghan Lenczyk (2007-10)	12
	Jess Rostedt (2005-09)	12

SEASON GAME-WINNING GOALS

	Name	GWGs
1.	Lindsay Gusick (2001)	7
2.	Makenzy Doniak (2013)	6
	Meghan Lenczyk (2010)	6
	Kelly Hammond (2003)	6
	Angela Hucles (1996)	6
	Andrea Rubio (1990)	6
	Kim Smith (1994)	6
	Kim Smith (1992)	6
9.	Nine Tied	5
	last time: Makenzy Doniak & Alexis S	Shaffer (2015)
Clas	s Records	
Sr.	Meghan Lenczyk (2010)	6
Jr.	Morgan Brian (2013)	5
	Kelly Hammond (2004)	5
	Alexis Shaffer (2015)	5
So.	Makenzy Doniak (2013)	6
	Kelly Hammond (2003)	6
	Andrea Rubio (1990)	6
	Kim Smith (1992)	6
Fr.	Lindsay Gusick (2001)	7

CAREER OVERTIME GWGS

	Name	OT Goals
1.	Kim Smith (1991-94)	3
2.	Morgan Brian (2011-14)	2
	Lori Lindsey (1998-2001)	2
	Meghan Lenczyk (2007-10)	2
	Caroline Miller (2009-12)	2
	Liz Kelley (1993-96)	2
7.	Numerous Tied	1

CAREER GAME-WINNING ASSISTS

	Name	GWAs
1.	Lauren Alwine (2008-11)	16
2.	Morgan Brian (2011-14)	15
3.	Shannon Foley (2003-07)	14
	Danielle Colaprico (2011-14)	14
5.	Tania Jovanovic (1994-97)	10
	Jen Redmond (2005-08)	10
7.	Tracy DiMillio (1988-91)	9
8.	Andrea Rubio (1989-92)	8
	Noelle Keselica (2002-05)	8
	Caitlin Miskel (2006-09)	8
	Sinead Farrelly (2007-10)	8

SEASON GAME-WINNING ASSISTS

GWAs

7

6

6

5

6 6

5

6

Name Danielle Colaprico (2014) Morgan Brian (2013) Jen Redmond (2006) Julia Roberts (2011)

	Lauren Alwine (2010)	5
	Lauren Alwine (2008)	5
	Shannon Foley (2004)	5
	Jennifer Rawlings (1997)	5
	Tania Jovanovic (1995)	5
	Cindi Kunihiro (1990)	5
	Andrea Rubio (1990)	5
Clas	s Records	
Sr.	Danielle Colaprico (2014)	7

Sr.	Danielle Colaprico (2014)
Jr.	Morgan Brian (2013)
So.	Jen Redmond (2006)
Fr.	Lauren Alwine (2008)

CAREER MULTI-GOAL GAMES

	Name	Multi-Goal Games
1.	Angela Hucles (1996-99)	16
2.	Caroline Miller (2009-12)	11
	Lindsay Gusick (2001-04)	11
4.	Makenzy Doniak (2012-15)	9
5.	Morgan Brian (2011-14)	8
	Meghan Lenczyk (2007-10)	8
	Gayle Smith (1987-89)	8
8.	Kelly Hammond (2002-05)	7
	Andrea Rubio (1989-92)	7
10.	Sinead Farrelly (2007-10)	5
	Lori Lindsey (1998-01)	5
	Amanda Cromwell (1988-91)	5

SEASON MULTI-GOAL GAMES

	Name	Multi-Goal Games
1.	Angela Hucles (1996)	6
2.	Caroline Miller (2012)	5
	Lindsay Gusick (2004)	5
	Angela Hucles (1997)	5
5.	Caroline Miller (2011)	4
	Meghan Lenczyk (2010)	4
	Lindsay Gusick (2001)	4
8.	13 Tied	3
	last time: Makenzy Doniak (2015)	
Class	Records	
Sr.	Caroline Miller (2012)	5
	Lindsay Gusick (2004)	5
Jr.	Caroline Miller (2011)	4
So.	Angela Hucles (1997)	5

So.	Angela Hucles (1997)
Fr.	Angela Hucles (1996)

CONSECUTIVE GOALS SCORED BY ONE PLAYER

Goals Name 1. Angela Hucles (Sept. 21-Oct. 6, 1996) Darci Borski (Oct. 23-Nov. 2, 2002) 2. 3. Caroline Miller (Oct. 11-Oct. 21, 2012) Meghan Lenczyk (Oct. 3-Oct. 17, 2010) Makenzy Doniak (October 28, 2015) Makenzy Doniak (Nov. 8-Nov.13, 2015)

CONSECUTIVE GAMES WITH A GOAL

	Name	Games
1.	Caroline Miller (Oct. 21-Nov. 18, 2012)	8
2.	Makenzy Doniak (Oct. 9-Nov. 7, 2014)	7
3.	Angela Hucles (Sept. 19-Oct. 1, 1997)	6
4.	Makenzy Doniak (Sept. 8-Sept. 26, 2013)	5
	Makenzy Doniak (Aug 17-Aug. 31, 2012)	5
	Lindsay Gusick (Oct. 24-Nov. 7, 2004)	5
	Lindsay Gusick (Oct. 10-Oct. 25, 2001)	5
	Andrea Rubio (Sept. 1-Sept. 15, 1990)	5
9.	Morgan Brian (Nov. 15-Nov. 29, 2013)	5
	Morgan Brian (Oct. 13-Oct. 27, 2011)	4
	Meghan Lenczyk (Sept. 25-Oct. 5, 2008)	4
	Darci Borski (Oct. 23-Nov. 2, 2002)	4
	Jill Maxwell (Oct. 29-Nov. 14, 1999)	4
	Jennifer Gilpatric (Sept. 17-Oct. 1, 1995)	4
	Shannon Teeters (Oct. 8-Oct. 14, 1988)	4
	Makenzy Doniak (Nov. 8-Nov. 22, 2015)	4

CONSECUTIVE GAMES WITH A POINT

	Name	Games	
1.	Andrea Rubio (Aug. 28-Oct. 3, 1990)	12	
2.	Angela Hucles (Sept. 5-Oct. 1, 1997)	10	
3.	Alexis Shaffer (Sept. 27-Nov. 5, 2015)	9	
4.	Makenzy Doniak (Oct. 5-Nov. 7, 2014)	8	
	Caroline Miller (Oct. 21-Nov. 18, 2012)	8	
6.	Danielle Colaprico (Sept. 5-Sept. 25, 2014)	7	
	Morgan Brian (Oct. 21-Nov. 16, 2012)	7	
	Jennifer Rawlings (Sept. 16-Oct. 6, 1995)	7	
	Kristen DiMillio (Oct. 3-Oct. 18, 1992)	7	
10.	Makenzy Doniak (Nov. 24, 2013-Aug. 31, 2014) 6	
	Morgan Brian (Nov. 3-Nov. 29, 2013)	6	
	Sinead Farrelly (Sept. 11-Sept. 30, 2009)	6	
	Lindsay Gusick (Oct. 20-Nov. 7, 2004)	6	
	Lindsay Gusick (Sept. 12-Sept. 29, 2003)	6	
	Shannon Foley (Sept. 12-Sept. 29, 2003)	6	
	Dina Padula (Oct. 7-Oct. 20, 1994)	6	
	Amanda Cromwell (Sept. 29-Oct. 14, 1990)	6	

7

5

4

4

4

4



GAMES/MINUTES/ATTENDANCE

CAREER MINUTES

		Name	Minutes
1	1.	Chantel Jones (2007-11)	8.534
۰l	2.	Becky Sauerbrunn (2003-07)	8,523
	3.	Emily Sonnett (2012-15)	8,141
	4.	Nikki Krzysik (2005-08)	8,119
:	5.	Sarah Senty (2005-08)	7,945
	6.	Gillian Hatch (2001-04)	7,602
4	7.	Jessica Trainor (2001-04)	7,586
	8.	Alex Singer (2005-08)	7,360
	9.	Sinead Farrelly (2007-10)	7,347
	10.	Morgan Stith (2009-13)	7,292

SEASON MINUTES

	Name	Minutes		
1.	Emily Sonnett (2013)	2,341		
2.	Becky Sauerbrunn (2005)	2,289*		
3.	Becky Sauerbrunn (2007)	2,232		
	Nikki Krzysik (2007)	2,232		
5.	Chantel Jones (2011)	2,226*		
6.	Chantel Jones (2007)	2,206		
7.	Maggie Kistner (2011)	2,196		
8.	Olivia Brannon (2011)	2,183		
9.	Kristen McNabb (2014)	2,177		
10.	Emily Sonnett (2014)	2,162		
Class Records				
Sr.	Becky Sauerbrunn (2007)	2,232		
Jr.	Nikki Krzysik (2007)	2,232		

2,341

2,206

- Nikki Krzysik (2007) Jr.
- Emily Sonnett (2013) So.
- Chantel Jones (2007) Fr.

* played every minute of the season

CAREER GAMES PLAYED

	Name	Games
1.	Danielle Colaprico (2011-14)	100
2.	Emily Sonnett (2012-15)	97
3.	Gloria Douglas (2010-13)	96
	Molly Menchel (2010-13)	96
	Kate Norbo (2009-13)	96
	Kaili Torres (2011-15)	96
	Makenzy Doniak (2012-15)	96
8.	Sarah Senty (2005-08)	93
	Brittany Ratcliffe (2012-15)	93
10.	Morgan Stith (2009-13)	92

CAREER GAMES STARTED

	Name	Games
1.	Becky Sauerbrunn (2003-07)	91
2.	Sarah Senty (2005-08)	90
	Sinead Farrelly (2007-10)	90
	Chantel Jones (2007-11)	90
	Morgan Stith (2009-13)	90
6.	Nikki Krzysik (2005-08)	89
	Emily Sonnett (2012-15)	89
8.	Jessica Trainor (2001-04)	87
9.	Katie Bunch (2001-04)	86
	Makenzy Doniak (2012-15)	86

CONSECUTIVE GAMES STARTED

Name	Starts
Sinead Farrelly (8/31/07 to 11/20/10)	90
Gillian Hatch (9/19/01 to 11/14/04)	85
Jessica Trainor (10/2/01 to 11/14/04)	81
Emily Sonnett (9/23/12 to 11/18/15)	79
Katie Bunch (10/17/01 to 11/14/04)	76
Andrea Rubio (10/14/89 to 11/14/92)	71
Becky Sauerbrunn (8/26/05 to 11/23/07)	70
Karem Esteva (9/2/95 to 9/13/98)	68
Molly Menchel (9/15/11 to 12/6/13)	66
Nikki Krzysik (9/8/06 to 11/22/08)	64
	Sinead Farrelly (8/31/07 to 11/20/10) Gillian Hatch (9/19/01 to 11/14/04) Jessica Trainor (10/2/01 to 11/14/04) Emily Sonnett (9/23/12 to 11/18/15) Katie Bunch (10/17/01 to 11/14/04) Andrea Rubio (10/14/89 to 11/14/92) Becky Sauerbrunn (8/26/05 to 11/23/07) Karem Esteva (9/2/95 to 9/13/98) Molly Menchel (9/15/11 to 12/6/13)

ATTENDANCE RECORDS

HOME GAMES (WOMEN ONLY)

	Name	Attendance
1.	vs. Florida State (10/27/13)	3,894
2.	vs. Notre Dame (9/24/15)	3,152
3.	vs. Notre Dame (10/10/13)	2,838
4.	vs. Rutgers (11/27/15)	2,789
5.	vs. Cal Poly (8/28/15)	2,626

HOME GAMES (ALL GAMES)

	Name	Attendance
1.	vs. Delaware (8/31/96) *	4,260
2.	vs. Florida State (10/27/13)	3,894
3.	vs. Clemson (9/28/02) *	3,733
4.	vs. NC State (10/29/05) *	3,428
5.	vs. Notre Dame (9/24/15)	3,152

* doubleheader with UVa men's team

ALL GAMES

Name	Attendance
vs. UCLA (12/6/13) - NCAA	10,168
vs. Virginia Tech (11/8/13) - ACC	5,192
vs. Florida State (11/4/05) - ACC	5,086
at North Carolina (11/19/00) - NCAA	5,008
vs. North Carolina (11/6/06) - ACC	4,547
Delaware (8/31/96) *	4,260
vs. Florida State (12/7/14) - NCAA	4,137
at Penn State (8/27/10)	3,912
Florida State (10/27/13)	3,894
at North Carolina (11/2/07)	3,783
	vs. UCLA (12/6/13) - NCAA vs. Virginia Tech (11/8/13) - ACC vs. Florida State (11/4/05) - ACC at North Carolina (11/19/00) - NCAA vs. North Carolina (11/6/06) - ACC Delaware (8/31/96) * vs. Florida State (12/7/14) - NCAA at Penn State (8/27/10) Florida State (10/27/13)

* doubleheader with UVa men's team

TOTAL SEASON ATTENDANCE

	Name	Attendance
1.	2015	34,664
2.	2013	34,616
3.	2014	20.944
4.	2011	18,435
5.	2012	16,406

AVG. SEASON ATTENDANCE

	Name	Attendance
1.	2013	1,923
2.	2015	1,507
3.	2014	1,496
4.	2012	1,172
5.	2010	1,115



GOALKEEPING RECORDS

CAREER SHUTOUTS

	Name	Shutouts
1.	Chantel Jones (2007-11)	47
2.	Christina de Vries (2003-06)	31
3.	Morgan Stearns (2013-pres.)	25
4.	Sandra Kwitnieski (1989-92)	17
	Anne Abernethy (2001-03)	17
6.	Becky Hornbacher (1993-94)	11
	Andrea Rippe (1987-90)	11
8.	Shelly Shreve (1985-88)	10
9.	Jodi Clugston (2000-01)	9
	Celeste Miles (2005-08)	9

SEASON SHUTOUTS

	Name	Shutouts
1.	Chantel Jones (2011)	14
2.	Chantel Jones (2007)	13
	Christina de Vries (2004)	13
4.	Becky Hornbacher (1994)	11
5.	Sandra Kwitnieski (1991)	10
	Christina de Vries (2005)	10
	Chantel Jones (2009)	10
	Chantel Jones (2010)	10
9.	Morgan Stearns (2015)	9
	Morgan Stearns (2013)	9
	Celeste Miles (2008)	9
Class	s Records	
Sr.	Chantel Jones (2011)	14
Jr.	Sandra Kwitnieski (1991)	10
	Christina de Vries (2005)	10
	Chantel Jones (2010)	10
So.	Christina de Vries (2004)	13
Fr.	Chantel Jones (2007)	13

SHUTOUT STREAK (INDIVIDUAL)

	Name	Streak
1.	Chantel Jones (9/7/07 to 10/4/07)	748:07
2.	Chantel Jones (10/17/09 to 11/15/09)	602:42
3.	Chantel Jones (10/8/11 to 11/4/11)	517:08
4.	Chantel Jones (8/27/10 to 9/19/10)	492:50
5.	Danielle DeLisle (8/17/12 to 9/16/12)	454:01
6.	Christina de Vries (9/11/05 to	451:25
7.	Celeste Miles (8/22/08 to 9/7/08)	446:42
8.	Christina de Vries (8/27/04 to 9/10/04)	440:11
9.	Morgan Stearns (12/6/13 to 9/12/14)	383:15
10.	Anne Abernethy (9/12/03 to 9/29/03)	376:42

SHUTOUT STREAK (TEAM)

	Name	Streak
1.	Sept. 7, 2007 to Oct. 4, 2007	783:55
2.	Sept. 15, 1990 to Oct. 6, 1990	654:32
3.	Nov. 14, 2003 to Sept. 10, 2004	611:37
4.	Oct. 17, 2009 to Nov. 15, 2009	602:42
5.	Oct. 10, 2013 to Nov. 3, 2013	573:42
6.	Oct. 8, 2011 to Nov. 4, 2011	517:08
7.	Aug. 27, 2010 to Sept. 19, 2010	512:10
8.	Sept. 16, 2005 to Oct. 6, 2005	501:27
9.	Aug. 30, 2013 to Sept. 19, 2013	490:34
10.	Oct. 2, 1991 to Oct. 14, 1991	481:05

CAREER GOALS AGAINST AVERAGE (MINIMUM 1400 MINUTES)

	Name	GAA
1.	Morgan Stearns (2013-pres.)	0.60
2.	Chantel Jones (2007-11)	0.65
3.	Danielle DeLisle (2011-13)	0.74
4.	Christina de Vries (2003-06)	0.781
5.	Becky Hornbacher (1993-94)	0.789
6.	Andrea Rippe (1987-90)	0.794
7.	Celeste Miles (2005-08)	0.92
8.	Brit Swenberg (1994-97)	1.03
9.	Anne Abernethy (2001-03)	1.04
10.	Sandra Kwitnieski (1989-92)	1.12

SEASON GOALS AGAINST

AVERAGE (MINIMUM 700 MINUTES)

	Name	GAA
1.	Chantel Jones (2007)	0.41
2.	Morgan Stearns (2015)	0.48
3.	Christina de Vries (2004)	0.58
4.	Morgan Stearns (2014)	0.64
5.	Morgan Stearns (2013)	0.66
6.	Andrea Rippe (1990)	0.67
	Chantel Jones (2010)	0.67
8.	Andrea Rippe (1988)	0.71
9.	Shelly Shreve (1988)	0.76
10.	Chantel Jones (2009)	0.77
	Chantel Jones (2011)	0.77

CAREER SAVES

	Name	Saves
1.	Shelly Shreve (1985-88)	262
2.	Chantel Jones (2007-11)	243
3.	Andrea Rippe (1987-90)	224
4.	Sandra Kwitnieski (1989-92)	160
5.	Christina de Vries (2003-06)	151
6.	Anne Abernethy (2001-03)	150
7.	Megan Boehm (1996-99)	145
8.	Morgan Stearns (2013-pres.)	115
	Julie Harris (1997-00)	115
10.	Becky Hornbacher (1993-94)	78

SEASON SAVES

	Name	Saves
1.	Shelly Shreve (1987)	110
2.	Shelly Shreve (1986)	108
3.	Andrea Rippe (1990)	77
4.	Chantel Jones (2009)	74
5.	Becky Hornbacher (1994)	73
	Sandra Kwitnieski (1992)	73
	Chantel Jones (2007)	73
8.	Andrea Rippe (1989)	72
9.	Sandra Kwitnieski (1991)	66
10.	Christina de Vries (2005)	63

GAME SAVES

Name

Saves Shelly Shreve vs. N.C. State (10/31/87) 1. 22 2. Shelly Shreve at Barry (10/4/87) 15 3. Christina de Vries at North Carolina (10/6/05) 14 Shelly Shreve vs. Hartford (9/12/87) 14 Shelly Shreve at North Carolina (10/31/86)

CAREER WINS

	Name	Wins
1.	Chantel Jones (2007-11)	55
2.	Morgan Stearns (2013-pres.)	54
3.	Christina de Vries (2003-06)	46
	Andrea Rippe (1987-90)	41
5.	Anne Abernethy (2001-03)	32
6.	Shelly Shreve (1985-88)	31
7.	Sandra Kwitnieski (1989-92)	30
8.	Megan Boehm (1996-99)	25
9.	Julie Harris (1998-00)	24
10.	Danielle DeLisle (2011-13)	18

SEASON WINS

	Name	Wins
1.	Morgan Stearns (2014)	22
2.	Morgan Stearns (2013)	19
3.	Andrea Rippe (1990)	18
4.	Chantel Jones (2011)	17
	Christina de Vries (2005)	17
	Christina de Vries (2004)	17
7.	Chantel Jones (2010)	15
	Celeste Miles (2008)	15
9.	Danielle DeLisle (2012)	14
	Sandra Kwitnieski (1992)	14
	Sandra Kwitnieski (1991)	14
	Andrea Rippe (1989)	14

14



GAME RECORDS

Goals:	11	vs. UMBC, 10/19/88
	11	vs. Richmond, 10/22/86
Assists:	12	at NC State, 9/26/03
Goals Against:	7	vs. North Carolina, 9/27/92
Corner Kicks:	18	vs. Delaware, 8/31/07
Shots:	39	vs. St. John's, 11/13/09
	39	vs. High Point, 11/14/14
Fewest Shots Allow	ed: 0	Numerous Times
		last: vs. Hiah Point, 11/14/14

SEASON RECORDS

Games:	26	2013, 2014
Wins:	24	2013
Losses:	9	1993, 1999
Win Percentage:	.942	2013
Goals:	88	2014
Goals / Game:	3.38	2014
Assists:	84	2014
Corner Kicks:	216	2014
Shots / Game:	20.5	2013
Fewest Shots Allowed / Game:	4.6	2004
Shutouts:	16	2013
Fewest GA:	10	2004, 2007
GAA:	0.40	2007

WINNING STREAKS

		Streak
1.	Aug. 23, 2013 to Nov. 3, 2013	20
2.	Aug. 28, 1990 to Oct. 14, 1990	16
3.	Aug. 22, 2014 to Sept. 25, 2014	10
4.	Sept. 27, 2015 to November 6, 2016	9
	Aug. 27, 2004 to Sept. 24, 2004	9
6.	Oct. 1, 1989 to Oct. 22, 1989	8
	Sept. 12, 2003 to Oct. 7, 2003	8
	Aug. 19, 2012 to Sept. 13, 2012	8
	Oct. 5, 2014 to Nov. 7, 2014	8
10.	Nov. 1, 1986 to Sept. 13, 1987	7
	Sept. 5, 1997 to Sept. 23, 1997	7
	Oct. 2, 2001 to Oct. 20, 2001	7
	Oct. 21, 2012 to Nov. 16, 2012	7

UNBEATEN STREAKS

	Name	Streak
1.	Aug. 23, 2013 to Nov. 3, 2013	20 (20-0-0)
2.	Aug. 28, 1990 to Oct. 14, 1990	16 (16-0-0)
3.	Nov. 15, 2013 to Sept. 25, 2014	15 (14-0-1)
4.	Sept. 27,2015 to present	14 (12-0-2)
5.	Sept. 2, 1995 to Oct. 6, 1995	13 (11-0-2)
	Sept. 9, 2007 to Oct. 25, 2007	13 (9-0-4)
7.	Sept. 7, 2003 to Oct. 14, 2003	11 (9-0-2)
	Nov. 14, 2003 to Sept. 24, 2004	11 (9-0-2)
9.	Aug. 19, 2012 to Sept. 23, 2012	10 (9-0-1)
10.	Oct. 1, 1989 to Oct. 22, 1989	8 (8-0-0)
	Oct. 10, 1992 to Oct. 30, 1992	8 (7-0-1)
	Sept. 2, 1997 to Sept. 23, 1997	8 (7-0-1)
	Oct. 5, 2014 to Nov. 7, 2014	8 (8-0-0)

EARLIEST GOALS SCORED

Time	Opponent (Date)	Player
0:20	at Arkansas (9/20/92)	Kim Smith
0:23	UNC Greensboro (9/2/90)	Andrea Rubio
0:50	Virginia Tech (9/24/96)	Angela Hucles
0:56	Brown (10/3/93)	Kim Smith
0:57	Villanova (10/6/90)	Vicky Sidorenko
1:21	Radford (9/7/91)	Andrea Rubio
1:26	USC (9/14/03)	Kelly Hammond
1:27	Liberty (8/22/12)	Caroline Miller
1:30	vs. George Mason (9/17/04)	Lindsay Gusick
1:30	East Carolina (8/27/04)	Gillian Hatch

POSTSEASON

3:23	vs. Florida St. (11/4/05) ACC	Jess Rostedt
3:30	Long Island (11/11/11) NCAA	Julia Roberts

EARLIEST GOALS ALLOWED

Time	Opponent (Date)	Player
0:09	North Carolina (9/14/91)	Kristine Lilly
0:41	at North Carolina (9/27/92)	Rita Tower
1:00	at Wisconsin (10/15/93)	Carrie Maier
1:12	at Penn State (9/5/97)	Rachel Hoffman
1:51	at Boston College (10/20/05)	Jenny Maurer
1:57	at West Virginia (9/21/08)	Megan Mischler
1:59	Ohio State (11/20/10) NCAA	Tiffany Cameron
2:09	at Clemson (11/1/03)	Courtney Foster
2:14	at North Carolina (9/27/92)	Paige Coley
2:15	James Madison (9/18/96)	Tasha Ellis

POSTSEASON

Ohio State (11/20/10) NCAA Tiffany Cameron 1:59 4:37 Maryland (11/3/13) ACC Hayley Brock

QUICKEST TWO UVA GOALS

Time	Opponent (Date)	Players		
0:18	at Virginia Tech (10/4/95)	Weigand/Cowart		
0:26	Brown (10/3/93)	Kelley/Zemke		
0:30	Kentucky (11/23/14)	Shaffer/Doniak		
0:34	Florida (9/24/00)	Engelhardt/Lindsey		
0:35	at NC State (9/26/03)	Hammond/Keselica		
SAME GOAI	L SCORER			
0:40	High Point (11/14/14)	Morgan Reuther		
POSTSEASON				
0:30	Kentucky (11/23/14)	Shaffer/Doniak		

Kentucky (11/23/14)

QUICKEST THREE UVA GOALS

Time	Opponent (Date)	Players
1:50	Hofstra (8/30/09)	C.Miller (2)/Lenczyk
2:27	William & Mary (11/18/01) Lane/Gusick/Lane
2:37	Virginia Tech (10/20/94)	Hartwig/Desfosses/
	-	K.Smith

TEAM RECORDS				
		2:43	at Clemson (10/31/10)	Farrelly (2)/Hollenberg
		3:18	Kentucky (11/23/14)	Doniak (2)/Shaffer
38	EARLIEST GOALS SCORED	OUIC	CKEST TWO C	PP. GOALS

Time	Opponent (Date)	Players
0:50	North Carolina (10/24/08)	Nogueira/C.Jones
1:06	North Carolina (10/25/01)	Ramsey/Kluegel
1:21	at Florida State (9/11/98)	Lynch/Osorio
1:28	at Maryland (9/27/12)	Wagner/Hubka
1:29	North Carolina (10/25/01)	Walker/Ball

QUICKEST THREE OPP. GOALS

Time	Opponent (Date)	Players
5:49	North Carolina (10/24/08)	Nogueira/C.Jones (2)

QUICKEST GOAL AFTER OPPONENT'S GOAL

Time	Opponent (Date)	Opp Goal/UVa Goal
0:19	vs. Duke (11/8/01)	Sarah Pickens
		Lori Lindsey
0:26	Wake Forest (11/1/06)	Amanda Lebo
		Jen Redmond
0:27	at Duke (9/18/91)	Dena Paris
		Kim Smith
0:38	at Duke (9/18/91)	Meegan McMullen
		Amanda Cromwell
0:49	Stanford (9/24/99)	Ronnie Fair
		Jill Maxwell

QUICKEST GOAL ALLOWED **AFTER VIRGINIA GOAL**

Time	Opponent (Date)	UVa Goal/Opp Goal
0:13	at UCLA (9/6/02)	Aly Benitez
		Katie Rivera
0:14	at Duke (9/18/99)	Jill Maxwell
		Susan Kraeger
0:21	vs. Wake Forest (11/2/05)	Sarah Huffman
		Elizabeth Remy
0:22	Penn State (8/17/12)	Makenzy Doniak
		Mallory Weber
0:26	at Florida State (9/8/96)	Dina Padula
		Alexandra Osorio



Year								
2015	Doniak/Shaffer (14)	Makenzy Doniak (11)	Makenzy Doniak (39)	Doniak/Shaffer (5)	Makenzy Doniak (64)	Kristin McNabb (2,024)		
2014	Makenzy Doniak (20)	Danielle Colaprico (19)	Makenzy Doniak (51)	Brian/Doniak (4)	Makenzy Doniak (96)	Kristen McNabb (2,177)		
013	Makenzy Doniak (20)	Morgan Brian (14)	Doniak/Brian (46)	Makenzy Doniak (6)	Morgan Brian (112)	Emily Sonnett (2,341)		
012	Caroline Miller (20)	Danielle Colaprico (9)	Caroline Miller (47)	Caroline Miller (4)	Caroline Miller (95)	Julia Roberts (1,961)		
011	Caroline Miller (15)	Erica Hollenberg (10)	Caroline Miller (34)	Caroline Miller (4)	Morgan Brian (103)	Chantel Jones (2,226)		
010	Farrelly/Lenczyk (12)	Lauren Alwine (10)	Sinead Farrelly (31)	Meghan Lenczyk (6)	Meghan Lenczyk (82)	Chantel Jones (2,010)		
009	Sinead Farrelly (8)	Lauren Alwine (9)	Sinead Farrelly (24)	Sinead Farrelly (3)	Meghan Lenczyk (54)	Chantel Jones (2.094)		
800	Meghan Lenczyk (11)	Lauren Alwine (14)	Lauren Alwine (26)	Meghan Lenczyk (4)	Meghan Lenczyk (69)	Nikki Krzyzik (2,147)		
007	Shannon Foley (10)	Shannon Foley (9)	Shannon Foley (29)	Farrelly/Quinn (3)	Shannon Foley (52)	Krzyzik/Sauerbrunn (2,232)		
006	Jess Rostedt (9)	Jen Redmond (7)	Jess Rostedt (21)	Jess Rostedt (5)	Jess Rostedt (71)	Becky Sauerbrunn (2,032)		
005	Jess Rostedt (12)	Sarah Huffman (8)	Jess Rostedt (29)	Jess Rostedt (4)	Jess Rostedt (62)	Becky Sauerbrunn (2,289)		
004	Lindsay Gusick (16)	Sarah Huffman (14)	Lindsay Gusick (39)	Kelly Hammond (5)	Kelly Hammond (75)	Gillian Hatch (2,029)		
003	Kelly Hammond (12)	Lindsay Gusick (9)	Kelly Hammond (30)	Kelly Hammond (6)	Kelly Hammond (61)	Hatch/Sauerbrunn/Trainor (1,9		
002	Darci Borski (11)	Hammond/Lane (5)	Darci Borski (24)	Darci Borski (4)	Kelly Hammond (64)	Kelly Worden (2,040)		
001	Lindsay Gusick (17)	Erin Engelhardt (6)	Lindsay Gusick (37)	Lindsay Gusick (7)	Lindsay Gusick (88)	Lori Lindsey (2,037)		
000	Lori Lindsey (9)	Ashley Meeker (5)	Lori Lindsey (21)	Benitez/Lindsey (3)	Lori Lindsey (62)	Katie Tracy (1,782)		
999	Hucles/Maxwell (11)	Katie Tracy (8)	Angela Hucles (29)	Angela Hucles (4)	Angela Hucles (48)	Tammy Westinghouse (1,955)		
998	Angela Hucles (13)	Angela Hucles (8)	Angela Hucles (34)	Angela Hucles (5)	Angela Hucles (97)	Tammy Westinghouse (1,988)		
997	Angela Hucles (18)	Jennifer Rawlings (9)	Angela Hucles (41)	Angela Hucles (4)	Angela Hucles (73)	Karem Esteva (1,876)		
996	Angela Hucles (17)	Hartwig/Rawlings (7)	Angela Hucles (34)	Angela Hucles (6)	Angela Hucles (65)	Karem Esteva (1,889)		
995	Kristen DiMillio (10)	Dina Padula (11)	Kristen DiMillio (24)	DiMillio/Kelley/Padula (3)	Dina Padula (49)	Karem Esteva (1,956)		
994	Kim Smith (10)	Kim Smith (8)	Kim Smith (28)	Kim Smith (5)	Kim Smith (74)	Danielle Desfosses (2,066)		
993	Erin Riddle (6)	Four players (5)	Erin Riddle (17)	Riddle/Shutt (2)	Erin Riddle (48)	Danielle Desfosses (1,812)		
992	K.DiMillio/K.Smith (10)	Erin Riddle (7)	Kristen DiMillio (24)	K.DiMillio/K.Smith (2)	Andrea Rubio (46)			
991	Amanda Cromwell (10)	Kunihiro/Rubio (5)	Cromwell/Rubio (23)	Andrea Rubio (5)	Tracy DiMillio (51)			
990	Andrea Rubio (13)	Andrea Rubio (10)	Andrea Rubio (36)	Andrea Rubio (6)	Tracy DiMillio (53)			
989	Cromwell/G.Smith (11)	Andrea Rubio (9)	Gayle Smith (28)	Gayle Smith (5)	Gayle Smith (91)	Liz Gold (1,849)		
988	Del Carmen/T.DiMillio/Teeters (9)	T.DiMillio/G.Smith (6)	Tracy DiMillio (24)		Tracy DiMillio (94)			
987	Janet Caswell (13)	Caswell/Gold (7)	Janet Caswell (33)		Janet Caswell (102)			
986	Janet Caswell (11)	Gayle Smith (8)	Janet Caswell (26)					

ACC Leader in Bold

VIRGINIA WOMEN'S SOCCER I 31



1985,86

NNERS ALL-TIN **3T**T

Α Anne Abernethy Ayan Adu Lauren Alwine Tiffany Anderson Megan Ashforth Flizabeth Atkins

2016-17 FACT BOOK В Lia Bellizzi Alyssa Benitez Megan Boehm Darci Borski Elizabeth Botta

Kristin Bowers **Betsy Brandon** Olivia Brannon Morgan Brian Katie Bunch Brett Burns Kelly Buszkiewicz

С Katie Carr Emily Carrollo lanet Caswell Amy Chatham Elise Clancy Kerry Clancy Jodi Clugston Danielle Colaprico Kathleen Collins Laura Comeau Kim Conway Jennifer Cowart Meghan Cox Amanda Cromwell Lucy Cummings Sarah Curtis

D

Darlene Del Carmen Danielle DeLisle Danielle Desfosses Christina de Vries Lisa Diedrich Kristen DiMillio Tracy DiMillio Wendy Donatelli Makenzy Doniak Gloria Douglas Bridgette Dowe Catherine Duncan

E Erin Engelhardt Karem Esteva

F Jamie Fabrizio Julia Falk Amanda Fancher Sinead Farrelly Jessie Ferrari Elizabeth Fetterolf Shasta Fisher Colleen Flanagan Shannon Foley Kara Frederick Alli Fries 2005, 06, 07, 08 Amber Fry G

Laura Gaworecki Jennifer Gilpatric Nikki Giunta Elizabeth Gold Christine Gregory Lindsey Grubbs Lindsay Gusick

Ņ		T
		02, 03 2015
		86, 87 2007
	1992, 93,	94, 95
	20	98, 99 00, 02 97, 98 07, 08 2015
	20 2011, 12, 2001, 02,	011, 12 13, 14 03, 04 2004 1996
	2009,	09, 10 10, 12 86, 87 1991
	1993, 94,	90, 91 95, 96 000, 01
	20	992, 93 005, 06
	1990, 91, 19 20	92, 93 93, 95 14, 15
	1988, 89, 2004, 05,	90, 91 1985
	1988, 89,	90, 91
	2010, 11, 1991, 92, 2003, 04,	12, 13 93, 94 05, 06 1985
	1988, 89,	1994
	2012, 13, 2010, 11, 1989, 90, 19	12, 13
		000, 01 96, 97
		06, 07 , 10,11 09, 10 14, 15 1987
	2010, 11, 2007, 08, 2003, 04, 2002, 03,	09, 10 05, 07
	2010, 11,	
	1987, 88, 19	94, 95 05, 06 89, 90 986, 87
	1998, 2001, 02,	99, 00 03, 04

	MF I F
•	
	Sam Hale Kelly Hammond Tori Hanway Julie Harris Wendy Hartwig Gillian Hatch Olivia Hazelrigg
	Ann Hellings Amy Hemenway Ellen Hill 1987, 88, 89, 90 Blake Hofford Erica Hollenberg Becky Hombacher Hillary Hornor Angela Hucles Sarah Huffman
	Kimberly Huston Elizabeth Hutter I
	Tina lordanou
	J Elizabeth Jabaley Susan Jarosi Chantel Jones Tania Jovanovic
	K Erica Kashiri Jennifer Keefe Elizabeth Kelley Tracey Kennedy Hana Kerner Noelle Keselica Kathryn Kiladis Maggie Kistner Clara Krebs Stephanie Krouskos Nikki Krzysik Cindi Kunihiro Sandra Kwitnieski
	L Tracey Lache Sarah Lane Veronica Latsko Meghan Lenczyk Nikki Lieb Kirstin Lindberg Lori Lindsey Erin Lycan
	M Annaugh Madsen Cecelia Marano Anne Mathews Molly McKeon Kelly McKeon Kelly McAeughlin Kristem McNabb Monica McFague Ashley Meecker Molly Meenchel Celeste Miles Celeste Miles Campbell Milar Garoline Miller Lindsey Miller Mary Miller Gatitin Miskel Mary Morgan Annemarie Murphy
	N Mary Nally Juile Napolitano Kiley Naylor Kate Norbo
	O Churchill O'Connell
	P

R	ן	D		7		T
U	η Γ	4	6	U		
				3,0	2008 14, 05 2014 19, 01	5 4
		199	4, 9 1, 0	5,9 2,0	16, 91 13, 04 2 01 4 15, 81	7 4 4
				6,8	200	8
			199	2,9	1, 1; 1994 13, 94 18, 95	4 4
		200	2, 0 198	3,0 7,8	14, 0: 14, 0: 19, 91 12, 9:	5 0
			2	201	4, 1	5
)7, ()9, [.]	198 10, 9 10, 1 15, 9	1 1
		199	3,9	4,9	13, 04 1991 15, 91	6 6
		198	7,8	8,8	9, 9 2 01) 5
		200	2, 0	3,0	4, 0 6, 9	5
		200			10,1 199	1 5
					201	8
					1, 9 1, 9	
		200	0, 0 2	1, 0 2 01	19, 01 12, 01 4, 1 !	3 5
		200			19, 10 12, 01	
		199	8, 9	9,0	6, 8 0, 0 3, 0	1
					2 01 9, 0	0
					18, 9 18, 0	9
		199	3,9	5,9	6, 9 6, 9 4, 1	7
		198	6,8	7,8	8, 8	9
		201	0, 1	1, 1	0, 0 2, 1	3
		201	1, 1	2, 1	7, 0 3, 1	4
		200 200			1, 1: 19, 10	
		200	6,0	7,0	198 8, 0	
		201	1, 1	2, 1	3, 14 5, 9	4
					198	
	200)9, 1	0, 1		2002 2009 2, 13	9
			201	1, 1	2, 1	3
			199		5,9	
					10,1 201	5
				109	5 8	6

ININEKS	
Q	
Kelly Quinn	2005, 06, 07, 08
R	
Brittany Ratcliffe	2012, 13, 14, 15
Jennifer Rawlings	1994, 95, 96, 97
Jen Redmond	2005, 06, 07, 08
Megan Reid	2014, 15
Morgan Reuther	2013, 14, 15
Meredith Rhodes	1999, 00, 01, 02
Erin Riddle Amy Rief1992, 94	1990, 91, 92, 93
Andrea Rippe	1987, 88, 89, 90
Lindsay Ritter	1997, 98, 99
Julia Roberts	2009, 10, 11, 12
Kyla Robinson	1999, 00
Lisa Rosenthal	1990, 91, 92
Jess Rostedt	2005, 06, 08, 09
Andrea Rubio	1989, 90, 91, 92
S	
Linda Samet	1985
Lorato Sargeant	2015
Becky Sauerbrunn	2003, 05, 06, 07
Michelle Scherer	1985
Sarah Senty	2005, 06, 07, 08
Alexis Shaffer	2013, 14, 15
Leanne Shaltis	1985, 86
Shelly Shreve	1985, 86, 87, 88
Jennifer Shutt	1991, 92, 93
Victoria Sidorenko	1989, 90
Cynthia Siedman Karla Simmons	1986, 87, 89
Alex Singer	1989, 90, 91 2005, 06, 07, 08
Breanne Smith	1997, 98, 99
Gayle Smith	1986, 87, 88, 89
Kelle Smith	1992, 93
Kim Smith	1991, 92, 93, 94
Marla Smith	1986, 87, 88
Julia Solo	1987
Melissa Somadelis	2000, 01, 02, 03
Emily Sonnett	2012, 13, 14, 15
Stephanie Spurlock	1993, 94, 95
Julia Sroba	2012, 13, 14, 15
Brooke Stastny	1999
Katie Starsia	2008, 09, 10.11
Morgan Stearns	2013, 14, 15
Annie Steinlage Amanda Stewart	2013
Morgan Stith	2006, 07, 08, 09 2009, 10, 12, 13
Christiana Sullivan`	2005, 10, 12, 15
Montana Sutton	2015
Brit Swenberg	1995, 97
Jennifer Sweda	1992, 93
Т	
Frances Tatar	1996
Shannon Teeters	1988, 89, 90, 91
Ariel Thompson Kaili Torres	2003, 04, 05 2011, 12, 13, 14, 15
Kika Toulouse	2007, 08, 09, 10
Katie Tracy	1997, 98, 99, 00
Jessica Trainor	2001, 02, 03, 04
U	
Carrie Uffelman	2002
* *	
W	1001 02 02 04
Mia Ward	1991, 92, 93, 94
Carryn Weigand Kristen Weiss	1995, 96, 97, 99 2002, 04, 05, 06
Tammy Westinghouse	1997, 98, 99, 01
Brianna Westrup	2015
Blair Weymouth	2009
Pamela Willard	1987, 88, 89
Sasha Wilson	1999, 00
Carrie Wisman	2009, 10, 11, 12
Taylor Wood	2001, 02, 03, 04
Kelly Worden	1999, 00, 01, 02
7	
Z Kathrin Zeman	1004 05 04
Aatorin Zeman Alicia Zemke	1994, 95, 96 1991, 92, 93
Ann Zimmer	1991, 92, 93
	1,00,07,09
Active Players in Bold	

Dina Padula **Emily Perrin**

Courtney Petersen

Jennifer Petter

S24

S28

[6] at James Madison (16)

[6] vs. SMU¹

W

W 2-0

2-1

[11] MICHIGAN STATE

W 3-0

L 0-4

W 8-0

W 2-0

W 3-1

W 4-2 ot

W 3-1

W 8-0

W 2-0

NCAA

1-Fort Belvior, Va.; 2-College Park, Md.; 3-Dayton, Ohio;4-Raleigh, N.C.

0-1 L

0-4 L

0-1

0-0 2ot



2016-17 FACT BOOK

LL-TIME RESULTS 1988 (12-6-3, 1-2-0)

1		-	
1			
	3	-	9
N	té	= 1	
	1	1	

DAN BESHOAR 1 Season (1985) 10-8 (.556)

<u>198</u>	5 (10-8)		
S10	at William & Mary	L	1-3
S11	at Radford	L	0-3
S14	vs. Villanova 1	L	0-1
S14	at George Washington	W	1-0
S15	vs. Maryland 1	W	3-1
S18	JAMES MADISON	W	3-0
S24	ROANOKE	W	6-0
S28	at Duke	W	3-0
S29	NORTH CAROLINA	L	0-6
04	vs. NC State ²	L	1-3
05	vs. Vanderbilt ²	W	6-0
05	vs. Duke	W	4-0
06	at North Carolina	L	0-6
012	vs. George Mason ³	L	0-5
012	vs. James Madison 3	W	2-1
013	vs. Boston College 3	L	0-3
013	vs. West Chester 3	W	3-0
027	at Virginia Tech	W	1-0
1-Was	hington, D.C.; 2-Chapel Hill, N.C.; 3-Fort	Belvior, Va.	

LAUREN GREGG

10 Seasons (1986-95) 133-58-15 (.682) 8 NCAA Appearances

198	6 (8-8-2)		
S7	at Randolph-Macon	W	5-0
S13	vs. George Mason 1	L	0-2
S14	at William & Mary	L	0-4
S20	VILLANOVA	T	2-2 2ot
S21	RADFORD	L	1-2
S25	at NC State	L	1-3
S28	JAMES MADISON	W	6-0
05	GEORGE MASON	L	0-2
011	vs. Rutgers ²	L	1-2
012	vs. George Washington ²	W	2-1
013	vs. North Carolina ²	L	0-3
018	at Maryland	W	1-0 ot
022	at Richmond	W	11-0
026	at Radford	T	2-2 2ot
031	at North Carolina	L	0-4
N1	vs. NC State 3	W	2-1
N2	vs. Maryland ³	W	5-0
N5	VIRGINIA TECH	W	2-0
1-Willi	amsburg, Va.; 2-Fort Belvior, Va.; 3-	-Chapel Hill, N.C.	
	7 (14-7-1, 0-2-1)		
<u>NCA</u> S5	A 1st Round WILLIAM & MARY	W	1-0
55 59	RANDOLPH-MACON	W	1-0 4-0
S12	HARTFORD	W	4-0 2-0
S12	at Elon	W	2-0 2-1
S19		L	1-2
S23	at George Mason RADFORD	Ŵ	2-0
523 S27	NC STATE	VV I	2-0 1-2 ot
527 03	BARRY	L DIADORA I	1-2 ot
03	MARYLAND	DIADORA W	1-2 OL 3-0
04 010		W	3-0 2-0
010	vs. Mary Washington ¹	VV	2-0

010 vs. Rutgers 1

vs. Villanova

at Maryland

at Dayton

at NC State

vs. Maryland 4

vs. Cincinnati ³

vs. North Carolina 4

WILLIAM & MARY

VIRGINIA TECH

vs. George Washington ²

011

014

017

018

024

025

030

031

N1

N4 DUKE

N8

	8 (12-6-3, 1-2-0)		
<u>NCA</u> S3	A 3rd Round [11] UNC GREENSBORO (13)	W	5-0
55 S7	[11] RADFORD	Ŵ	6-1
S11	[11] GEORGE MASON	L	0-1
S14	[11] at Maryland	W	5-0
S19	[11] at William & Mary	T	0-0 2ot
S24	[9] vs. Villanova 1	W	2-0
S25	[9] vs. Boston College 1	T	2-2 2ot
S28	[8] JAMES MADISON	W	3-0
01	[8] at NC State (2)	L	0-1
08	[8] vs. Texas A&M ²	W	2-0
09	[8] vs. Rutgers ²	L	2-3
010	[8] vs. Hartford ²	W	1-0
012	[8] GEORGE WASHINGTON	W	1-0
015	[8] NEW HAMPSHIRE (20)	W	4-0
018	[12] at North Carolina (1)	L	0-2
019	[12] UMBC	W DIADORA W	11-0
022	[12] DAYTON	DIADORA W	2-0
023	[12] CINCINNATI (18)	ACC L	1-1 2ot
026 N2	[12] at NC State (3) [9] VIRGINIA TECH	W	0-2 5-1
N12	[9] at UCF (11)	NCAA L	0-2
	amsburg, Va.; 2-Fort Belvior, Va.	L	0-2
	ansoarg, rai, 2 rorebeinoi, rai		
1989	9 (16-5-0, 2-2-0)		
-	A 3rd Round		
S1	[11] at Radford	W	5-1
S3	[11] NC STATE (2)	L	0-2
S9	[11] at Massachusetts (6)	W	2-0
S10 S13	[11] vs. New Hampshire ¹	W	4-2
	[8] WILLIAM & MARY (5)	L	0-1
S16	[8] WRIGHT STATE	W	6-1
S17	[8] at UNC Greensboro		5-0
S21 S24	[7] at George Washington	W	2-1
524 S26	[7] SMU	W	4-1 3-0
520 S29	[6] MARYLAND [6] NORTH CAROLINA (1)	L	0-3
01	[9] at Duke	Ŵ	0-5 3-0
07	[9] vs. Providence ²	Ŵ	5-0 6-0
08	[9] vs. Villanova ²	Ŵ	4-1
014	[7] at Wisconsin (9)	Ŵ	2-0
015		Ŵ	3-1
018	[4] at George Mason (12)	Ŵ	2-1
021	[4] NOTRE DAME	DIADORA W	2-0
022		DIADORA W	3-2
028	[3] vs. NC State 4(8)	ACC L	0-2
N5	[7] MASSACHUSETTS (9)	NCAA L	1-2
	nerst, Mass.; 2-Fort Belvior, Va.; 3-Ma	adison, Wis.;	
4-Duri	ham, N.C.		
1990	0 (18-3-0, 3-1-0)		
	A 3rd Round		
A28	[7] RADFORD	W	2-0
S1	[7] GEORGE MASON (12)	<i>DIADORA</i> W	5-1
S2	[7] UNC GREENSBORO	<i>DIADORA</i> W	5-1
S7	[7] at NC State (3)	W	3-2
S11	[4] at Maryland	W	6-1
S15	[4] vs. SMU ¹	W	3-1
S16	[4] at Cincinnati	W	1-0
S19	[3] at William & Mary (4)	W	2-0
S23	[3] GEORGE WASHINGTON	W	3-0
S28	[3] ST. MARY'S	W	6-0
S29	[3] MASSACHUSETTS (10)	W	2-0
03	[1] JAMES MADISON	W	2-0
06	[1] vs. Villanova ²	W	2-1
09	[1] DUKE (11)	W	2-0
013	[1] at Connecticut (20)	W	3-1
014 020	[1] vs. New Hampshire ³	W	3-0 0-3
020	[1] at North Carolina (3)	L	0-3 2-0
021	[1] DAYTON [3] NC STATE (10)	ACC W	2-0 3-1
027 028	[3] NORTH CAROLINA (2)	ACC L	3-1 0-2
028 N11	[3] CONNECTICUT (8)	NCAA	0-2 0-1
	innati, Ohio; 2-Fort Belvior, Va.; 3-Sta	L	<u>v í</u>
2	, ,	,	
	1 (14-5-3, 2-1-1)		
-	A Semifinals		
S7	[2] RADFORD	W	6-0
S14	[2] NORTH CAROLINA (1)	L	0-3
S18	[6] at Duke (9)	T	5-5 2ot
S21 S24	[6] WILLIAM & MARY (14) [6] at James Madison (16)	W	1-0 2-1

<u>}</u>	K	ESL	JL	L	\mathbf{i}
S29	[6] v	rs. Wisconsin 1 (4)		W	1-0
02		it George Mason (15	5)	Ľ	0-1
05		MARYLÄND	,	W	6-0
06		INCINNATI		W	5-0
08		ARKANSAS		W	1-0 ot
012 014		it Santa Clara (3) It Stanford (6)		W	1-0 ot 0-2
020		VC STATE (3)		W	2-1
026		NEW HAMPSHIRE (1	9)	W	3-0
027		t UNC Greensboro		W	2-1
030		t George Washingto	n ACC	W	3-0
N2 N17		vs. NC State ² (8) at Connecticut (8)	NCAA	L	1-2 2-0
		nt North Carolina (1)	NCAA	Ľ	1-5
		.; 2-Chapel Hill, N.C.			
100	2 (14	-5-1, 1-2-1)			
		nd Round			
S5		GEORGE WASHINGTO	N	W	4-1
S12		GEORGE MASON		W	2-0
S13		SERRY		W	3-0
S19 S20		rs. SMU 1 (11) It Arkansas		L W	1-4 3-1
S22		it Maryland		Ŵ	4-1
S26		OLORÁDO COLLEGE	(19)	W	1-0
S27		nt North Carolina (1)		L	0-7
03		nt William & Mary (1	1)	W	2-0
07 010		it NC State (19) vs. American ²		L W	1-4 3-2
010		rs. American rs. Villanova ²		W	1-0
013		AMES MADISON		W	2-1
017		VISCONSIN (17)	LANZER	W	3-2 ot
018		REIGHTON	LANZER		3-1
025		DUKE (9)		T	0-0 2ot
027 030		RADFORD vs. Maryland	ACC	W W	7-1 2-0
031		rs. North Carolina (1) ACC	Ľ	0-3
<u>N14</u>		DUKE (7)	, NCAA	Ĺ	0-2
1-Fay	etteville,	Ark.; 2-Fort Belvior, Va.			
100	3 (10	-9-2, 1-2-1)			
54		AMERICAN		W	5-2
S6		JNC GREENSBORO		W	3-1
S12		VILLIAM & MARY (4)	L	0-2
S18		NC STATE		L	0-1
S21 S25		at James Madison at Dayton		T	3-1 2-2 2ot
S26		at Cincinnati		Ŵ	3-1
01		CONNECTICUT (8)		L	0-1
03		BROWN		W	5-2
08		at George Mason (1	1)	L	0-1
011 015		BERRY at Wisconsin		L L	1-3 1-2
015		vs. Michigan State	1	L	1-2
020		uke (10)		T	1-1 2ot
023	NEW	/ HAMPSHIRE	LANZER	W	4-0
024		ANOVA	LANZER		3-2
029		TH CAROLINA (1)		L	1-2
031 N2		RYLAND (18) RADFORD		W W	4-1 1-0 ot
N5		vs. Maryland ²	ACC	Ŵ	3-1
<u>N6</u>	[20]	vs. North Carolina ²	(1) ACC	L	0-3
1-Ma	dison, W	lis.; 2-Raleigh, N.C.			
199	4 (13	-5-3, 4-1-1)			
		t Round			
S3		at George Washing	ton	W	3-2
S5		TOWSON		W	6-0
S10 S14		DUKE (3) AMES MADISON		T W	1-1 2ot 1-0
S14		GEORGE MASON (7)		T	0-0 2ot
S20		VAKE FOREST		Ŵ	9-0
S24	[7] K	(ENTUCKY	LANZER	L	1-2
S25		IARVARD	LANZER		2-0 2ot
S29 02		OLD DOMINION at William & Mary ((10)	W	4-0 0-1
02		at William & Mary at Maryland	10)	W	0-1 1-0
09		CLEMSON (19)		Ŵ	3-2
012	[11]	at NC State		W	1-0
015		at Providence		W	1-0 ot
016		at Brown (20)		W W	2-0
020 023		VIRGINIA TECH at North Carolina (1	1)	VV L	5-0 0-4
023		MICHIGAN STATE	''	W	3-0

1-2 ot 1-1¹⁻³ 2ot [11] WISCONSIN (18) 030 L ACC T N3 [14] vs. Maryland NCAA N9 [14] GEORGÉ MASON (10) 0-3 1-Chapel Hill, N.C. 1995 (14-5-2, 4-3-0) NCAA 2nd Round [13] vs. California W 3-2 S2 S3 [13] vs. UCLA Т 1-1 2ot S5 [14] NORTHWESTERN W 5-0 ^{UVA INV} W S9 [14] MILWAUKEE 5-2 UVA INV W S11 [14] RUTGERS 1-0 S13 [13] at James Madison W 2-1 [13] at Clemson (8) W 2-1 S16 S17 [13] at Charlotte W 5-0 Т 2-2 2ot S20 [8] at George Mason [10] MARYLAND (12) W S27 4-0 [10] WILLIAM & MARY (14) W 01 3-2 ot 04 [7] at Virginia Tech W 6-1 06 [7] UMBC W 8-1 [5] NC STATE (16) 010 L 0-1 [5] FLORIDA STATE W 013 6-0 014 [5] at Wake Forest W 1-0 W 017 [9] GEORGE WASHINGTON 3-0 022 [9] NORTH CAROLINA (1) L 0-3 028 [9] at Duke (6) 0-6 L M [11] vs. Duke (6) N2 0-1 L N18 [11] SANTA CLARA (7) NCAA 0-1 1-Livermore, Calif.; 2-College Park, Md. **APRIL HEINRICHS**

4 Seasons (1996-99) 52-27-7 (.645) 4 NCAA Appearances

1996 (12-7-2, 3-3-1)

NCA	A 1st Round			
A31	[9] DELAWARE		W	6-1
S3	[9] VCU		W	5-0
S6	[9] at Florida (20)		L	0-1
S8	[9] at Florida State		W	3-1
S13	[12] CLEMSON (11)	UVA INV	L	1-2
S14	[12] VILLANOVA	UVA INV	W	6-0
S18	[11] JAMES MADISON		T	2-2 2ot
S21	[11] GEORGE MASON (19)		W	2-1
S24	[11] VIRGINIA TECH		W	1-0
S29	[11] at North Carolina (1)		L	0-4
03	[11] WAKE FOREST (20)		W	2-1
06	[11] at NC State		W	3-2
011	[10] at Maryland (4)		T	1-1 2ot
015	[10] at George Washington		L	1-2
020	[10] COLGATE		W	3-0
023	[12] at Old Dominion		W	3-0
026	[12] at William & Mary		W	2-1
N1	[10] DUKE		L	0-3
N7	[11] vs. NC State ¹ (19)	ACC	W	4-1
N8	[11] vs. North Carolina 1 (2)	ACC	L	2-5
N16	[10] at Duke (20)	NCAA	L	0-1
1-Clem	nson, S.C.			

1997 (14-5-2, 4-3-0) NCAA 2nd D

NCA	A 3ra kouna			
S2	[7] at George Mason (18)		T	0-0 2ot
S5	[7] at Penn State (17)		W	5-2
S9	[9] OLD DOMINION		W	2-1
S13	[9] vs. Washington 1		W	4-2
S14	[9] at Portland		W	1-0
S19	[5] KANSAS	COKE	W	4-0
S20	[5] PRINCETON	COKE	W	3-0
S23	[4] GEORGE WASHINGTON		W	4-1
S26	[4] at Duke (9)		L	2-3
S28	[4] at Wake Forest (12)		W	3-2
01	[5] WILLIAM & MARY (16)		W	3-2 ot
07	[5] at James Madison		T	1-1 2ot
010	[5] NC STATE		W	2-0
015	[6] LOYOLA (MD)		W	2-1
018	[6] FLORIDA STATE		W	2-1
024	[6] at Clemson (17)		L	0-2
029	[9] MARYLAND (16)		W	2-1
N2	[9] NORTH CAROLINA (1)		L	0-3
N6	[9] vs. Clemson 2 (14)	ACC	L	0-1



[12] JAMES MADISON

NCAA W 3-1

N15

HISTORY & RECORDS

N15	[12] JAMES MADISON	NCAA	W	3-1	2001
<u>N22</u>	[12] WILLIAM & MARY (9)	NCAA	L	0-1	NCAA
1-Port	land, Ore.; 2-Winston-Salem, N.C.				S1
					S7
	8 (13-6-2, 5-2-0)				S9
	A 2nd Round				S19
S1	[6] at George Washington		W	5-4	S23
S5	[6] JAMES MADISON		W	3-2 ot	S26
S8	[6] PENN STATE (16)		L	1-2 ot	S29
S11	[6] at Florida State		W	4-3 ot	02
S13	[6] at William & Mary (8)		L	1-2	04
S18	[15] NC STATE		W	2-0	07
S20	[15] Duke (9)		W	5-1	010
S25	[10] PORTLAND (7)	COKE	T	1-1 2ot	013
S27	[10] RICHMOND	СОКЕ	W	1-0	017
S30	[9] at VCU		T	1-1 2ot	020
02	[9] at Tennessee		W	4-3	025
04	[9] vs. Vanderbilt 1		L	0-4	028
09	[20] at Maryland		L	2-3 ot	N2
012	TULANE		W	6-1	N8
016	CLEMSON (12)		W	1-0	N9
018	PRINCETON		W	2-1	N16
023	[15] at Wake Forest (19)		W	1-0 ot	N18
025			L	1-5	N24
031	[13] GEORGE MASON	ACC	W	3-2	D1
N5	[9] vs. Florida State ²	ACC	W	2-0	1-Winsto
N6	[9] vs. Clemson ² (14)	NCAA	L	1-2	
<u>N15</u>	[12] GEORGIA		T	<u>1-1¹⁻³4ot</u>	2002
1-Kno	xville, Tenn.; 2-Lake Buena Vista, Fla.				NCAA
100	0 (12 0 0 4 2 0)				A31
	9 (13-9-0, 4-3-0) A 3rd Round				S6 S8
S4	[14] at Oregon State		L	0-2	50 S13
S5	[14] at Portland (4)		W	2-0	S15
58	[14] at James Madison		L	1-2	S20
50 S12	[14] FRESNO STATE		W	3-0	S20
S17	at Duke (8)		Ŵ	4-3	S25
S17	at NC State		Ŵ	3-1	S28
S24	[15] STANFORD (8)	COKE	Ŵ	3-2	01
524 S26	[15] HARTFORD (5)	COKE	Ŵ	2-1	06
S20	[8] MARYLAND		Ŵ	5-0	011
02	[8] at Clemson (17)		Ľ	0-1 2ot	015
02	[10] WILLIAM & MARY (18)		Ĺ	0-1	019
08	[10] FLORIDA (2)		Ŵ	2-1 ot	013
010	[10] at George Mason		Ŵ	3-2	025
015	[9] FLORIDA STATE		Ŵ	1-0	030
015	[9] OAKLAND		W	2-0	N2
022	[7] NORTH CAROLINA (2)		Ľ	0-2	NZ N7
022	[7] WAKE FOREST (11)		Ĺ	0-2 0-1 ot	N15
024	[10] at Penn State (5)		L	1-4	N15
029	[10] TENNESSEE		Ŵ	4-0	N24
N4	[11] vs. Clemson ¹	ACC	L	1-3	1-Los An
N4 N14	[15] JAMES MADISON	NCAA	W	3-1	4-Morga
	[15] HARTFORD	NCAA	L	2-3 3ot	
	pel Hill, N.C.		-	2 3 300	2003
	,				NCAA

N20	[15] HARTFORD	NCAA	1	2-3 3ot		
	pel Hill, N.C.		-	2 5 500		3 (12-5-4, 3-3-1)
						A 2nd Round
10	STEVE SW	ΔΝ	SO	N	A30	[9] WEST VIRGINIA (11)
1	14 Seasons				S1 S5	[6] WILLIAM & MARY [6] at Ohio State
	212-72-35 (P		55 S7	[6] at Dayton
80	14 NCAA Ap		ranc	es	S12	[17] SANTA CLARA (3)
	2 ACC Cham				S14	[17] SOUTHERN CALIFORNIA
		P .			S19	[7] at Dartmouth
					S21	[7] vs. Harvard ¹
					S26	[6] at NC State
	0 (11-8-1, 4-3-0)				S29	[6] at Richmond
	A 3rd Round		14/	2.0	04	[4] FLORIDA STATE (21)
A26	[18] at William & Mary (14)		W	3-0	07	[4] at James Madison
S1 S5	[15] at North Carolina (1) [16] UAB		L W	1-6 1-0	011	[4] WAKE FOREST (15)
55 S9	[16] at Hartford (10)		L	0-1	014	[5] MARYLAND (19)
S12	[16] NC STATE		Ŵ	3-0	018	[5] at Duke (15)
S15	[16] at Stanford (4)		ï	1-3	021	[6] LIBERTY
S17	[16] vs. Santa Clara ¹ (10)		Ŵ	1-0	026 N1	[6] NORTH CAROLINA (1)
S22	[13] GEORGE MASON	COKE	W	4-1	NT N5	[6] at Clemson (22) [8] vs. Duke ² (10)
S24	[13] FLORIDA	COKE	L	2-3	N14	[10] WILLIAM & MARY
S29	[18] CLEMSON (2)		L	1-2 ot	N14	
03	[18] GEORGE WASHINGTON		W	7-0		over, N.H.; 2-Cary, N.C.
06	[18] at Maryland		W	3-2	1 man	over, n.n., 2 cary, n.e.
012	[19] at Wake Forest		L	1-2	200	4 (17-3-2, 6-2-1)
014	[19] JAMES MADISON		W	3-0	NCA	A 2nd Round • ACC
018	RICHMOND		L W	1-4 4-3	A27	
021 028	DUKE (20) at Florida State (13)		W	4-5 1-0	A29	[7] MIAMI
028 N2	[19] at Duke	ACC	T	0-0 ³⁻⁴ 40t	S1	[6] LIBERTY
N11	UNC GREENSBORO	NCAA	Ŵ	6-1	S5	[6] at West Virginia (21)
N18	at North Carolina (8)	NCAA	ï	1-2	S10	[5] UCLA (8)
	(0)		_		S12	[5] SOUTH CAROLINA

2001	(17-4-2, 5-2-0)				
NCA	A Quarterfinals				
S1 S7	[5] MISSISSIPPI [5] WEST VIRGINIA	NIKE	W W	3-0 2-1	
57 S9	[5] AUBURN	NIKE	L	0-1	
S19	[11] at NC State		W	2-0	1
S23	[11] at Florida (18)		T W	1-1 2ot	1
S26 S29	[11] LIBERTY [11] at Clemson (12)		L	7-0 0-4	
02	[15] WILLIAM & MARY		Ŵ	1-0	Ì
04	[15] BRIGHAM YOUNG (19)		W	3-2 ot	1
07 010	[15] at George Mason [13] MARYLAND		W W	1-0 1-0	
013	[13] at James Madison		Ŵ	4-1	Ì
017	[10] at Richmond		W	3-0	l
020 025	[10] at Duke [8] NORTH CAROLINA (1)		WL	2-1 ot 1-6	ļ
025	[8] FLORIDA STATE (20)		Ŵ	3-2	
N2	[13] WAKE FOREST		W	2-0	ļ
N8 N9	[10] vs. Duke ¹	ACC ACC	W T	2-1 ot 0-0 ²⁻³ 4ot	ļ
N9 N16	[10] vs. Florida State ¹ (18) [11] LIBERTY	NCAA	W	3-0	1
N18	[11] WILLIAM & MARY	NCAA	W	4-1	Ì
N24	[11] CINCINNATI	NCAA NCAA	W	4-0	
D1 1-Winst	[11] at Santa Clara (2) ton-Salem, N.C.	лсая	L	2-3	
	: (13-7-2, 4-3-0) A 3rd Round				
A31	[4] SAINT JOSEPH'S		W	7-0	
S6	[2] at UCLA (7)		Ļ	3-4 ot	
S8 S13	[2] vs. Southern California ¹ [8] WEST VIRGINIA (22)	NIKE	T L	0-0 2ot 1-2	1
S15	[8] DARTMOUTH	NIKE	Ŵ	3-1	
S20	[16] vs. George Mason ²		W	2-0	1
S22 S25	[16] at William & Mary [15] TEMPLE		W W	2-1 2ot 8-1	1
S28	[15] CLEMSON (24)		Ľ	0-1	
01	[21] RICHMOND		T	1-1 2ot	I
06 011	[21] UAB at Maryland		WL	2-1 0-2	l
015	JAMES MADISON		Ŵ	7-3	
019	at North Carolina (3)		L	1-2	ĺ
023 026	DUKE at Wake Forest (15)		W	2-0 2-1	
030	NC STATE		Ŵ	1-0	
N2	at Florida State (19)	ACC	W	2-1	
N7 N15	[18] vs. Duke ³ (24) [24] vs. Davton ⁴	NCAA	L	0-1 3-2	1
N17	[24] at West Virginia (8)				
		NCAA	W	1-0	!
N24	[24] at Penn State (13)	NCAA	Ĺ	0-3]
1-Los A	[24] at Penn State (13) ngeles, Calif. (UCLA); 2-Williamsburg antown, W.Va.	NCAA	Ĺ	0-3	
1-Los Ai 4-Morg	ngeles, Calif. (UCLA); 2-Williamsburg antown, W.Va.	NCAA	Ĺ	0-3	
1-Los A 4-Morg 2003	ngeles, Calif. (UCLA); 2-Williamsburg antown, W.Va. 5 (12-5-4, 3-3-1)	NCAA	Ĺ	0-3	
1-Los A 4-Morg 2003	ngeles, Calif. (UCLA); 2-Williamsburg antown, WVa. ; (12-5-4, 3-3-1) <u>A 2nd Round</u> [9] WEST VIRGINIA (11)	NCAA	L 3-Tallah W	0-3	
1-Los Ai 4-Morg 2003 NCAI A30 S1	ngeles, Calif. (UCLA); 2-Williamsburg antown, WVa. : (12-5-4, 3-3-1) A 2nd Round [9] WEST VIRGINIA (11) [6] WILLIAM & MARY	NCAA	L 3-Tallah W W	0-3 passee, Fla.; 1-0 2-1	
1-Los Ai 4-Morg 2003 NCAI A30 S1 S5	ngeles, Calif. (UCLA); 2-Williamsburg antown, WVa. : (12-5-4, 3-3-1) A 2nd Round [9] WEST VIRGINIA (11) [6] WILLIAM & MARY [6] at Ohio State	NCAA	L 3-Tallah W W L	0-3 hassee, Fla.; 1-0 2-1 0-1	
1-Los Ai 4-Morg 2003 NCAi A30 S1 S5 S7 S12	ngeles, Calif. (UCLA); 2-Williamsburg antown, WVa. (12-5-4, 3-3-1) A 2nd Round [9] WEST VIRGINIA (11) [6] WEST VIRGINIA (11) [6] WELLIAM & MARY [6] at Ohio State [6] at Dyton [17] SANTA CLARA (3)	NСАА 7, Va.; :	L 3-Tallah W W L T W	0-3 assee, Fla.; 1-0 2-1 0-1 1-1 2ot 4-1	
1-Los Ai 4-Morg 2003 <u>NCAi</u> A30 S1 S5 S7 S12 S14	ngeles, Calif. (UCLA); 2-Williamsburg antown, WVa. (12-5-4, 3-3-1) A 2nd Round [9] WEST VIRGINIA (11) [6] WILLIAM & MARY [6] at Ohio State [6] at Dayton [17] SANTA CLARA (3) [17] SOUTHERN CALIFORNIA (23)	псал 1, Va.; 2	L 3-Tallah W W L T W W	0-3 wassee, Fla; 1-0 2-1 0-1 1-1 20t 4-1 3-0	
1-Los A 4-Morg 2003 NCA A30 S1 S5 S7 S12 S14 S19	ngeles, Calif. (UCLA); 2-Williamsburg antown, WVa. (12-5-4, 3-3-1) A 2nd Round [9] WEST VIRGINIA (11) [6] WILLIAM & MARY [6] at Ohio State [6] at Dayton [17] SANTA CLARA (3) [17] SOUTHERN (ALIFORNIA (23) [7] at Dartmouth	NСАА 7, Va.; :	L 3-Tallah W W L T W	0-3 aassee, Fla.; 1-0 2-1 0-1 1-1 2ot 4-1 3-0 3-0 3-0	
1-Los A 4-Morg 2003 NCA A30 S1 S5 S7 S12 S14 S19 S21 S26	ngeles, Calif. (UCLA); 2-Williamsburg antown, WVa. (12-5-4, 3-3-1) A 2nd Round [9] WEST VIRGINIA (11) [6] WILLIAM & MARY [6] at Ohio State [6] at Dayton [17] SANTA CLARA (3) [17] SOUTHERN CALIFORNIA (23)	NСАА 7, Va.; :	U 3-Tallah W W L T W W W W W W	0-3 iassee, Fla.; 1-0 2-1 0-1 1-1 2ot 4-1 3-0 3-0 3-0 1-0 7-0	
7-Los Al 4-Morg 2003 NCA A30 S1 S5 S7 S12 S14 S19 S21 S26 S29	ngeles, Calif. (UCLA); 2-Williamsburg antown, WVa. 5 (12-5-4, 3-3-1) A 2nd Round [9] WEST VIRGINIA (11) [6] WEST VIRGINIA (11) [6] WEST VIRGINIA (11) [6] at ULLIAM & MARY [6] at Ohio State [6] at Dayton [17] SOUTHERN CALIFORNIA (23) [17] SOUTHERN CALIFORNIA (23) [7] at Dartmouth [7] vs. Harvard ¹ [6] at NC State [6] at Richmond	NСАА 7, Va.; :	L B-Tallah W W L T W W W W W W W	0-3 assee, Fla.; 1-0 2-1 0-1 1-1 2ot 4-1 3-0 3-0 1-0 7-0 2-1	
7-Los Al 4-Morg 2003 NCA A30 S1 S5 S7 S12 S14 S19 S21 S26 S29 04	ngeles, Calif. (UCLA); 2-Williamsburg antown, WVa. (12-5-4, 3-3-1) A 2nd Round [9] WEST VIRGINIA (11) [6] WELLIAM & MARY [6] at Ohio State [6] at Dayton [17] SANTA CLARA (3) [17] SOUTHERN CALIFORNIA (23) [7] at Dartmouth [7] vs. Harvard ¹ [6] at NC State [6] at NC State [6] at Richmond [4] FLORIDA STATE (21)	NСАА 7, Va.; :	L 3-Tallah W W L T W W W W W W W	0-3 assee, Fla.; 1-0 2-1 0-1 1-1 2ot 4-1 3-0 3-0 1-0 2-1 3-2	
7-Los Al 4-Morg 2003 NCA A30 S1 S5 S7 S12 S14 S19 S21 S26 S29	ngeles, Calif. (UCLA); 2-Williamsburg antown, WVa. 5 (12-5-4, 3-3-1) A 2nd Round [9] WEST VIRGINIA (11) [6] WEST VIRGINIA (11) [6] WEST VIRGINIA (11) [6] at ULLIAM & MARY [6] at Ohio State [6] at Dayton [17] SOUTHERN CALIFORNIA (23) [17] SOUTHERN CALIFORNIA (23) [7] at Dartmouth [7] vs. Harvard ¹ [6] at NC State [6] at Richmond	NСАА 7, Va.; :	L B-Tallah W W L T W W W W W W W	0-3 assee, Fla.; 1-0 2-1 0-1 1-1 2ot 4-1 3-0 3-0 1-0 7-0 2-1	
7-Los Al 4-Morg 2003 NCAL A30 S1 S5 S7 S12 S14 S19 S21 S26 S29 04 07 011 014	ngeles, Calif. (UCLA); 2-Williamsburg antown, WVa. 5 (12-5-4, 3-3-1) A 2nd Round [9] WEST VIRGINIA (11) [6] WILLIAM & MARY [6] at Ohio State [6] at Dayton [17] SANTA CLARA (3) [17] SOUTHERN CALIFORNA (23) [7] at Dartmouth [7] vs. Harvard ¹ [6] at NC State [6] at NC State [6] at NC State [6] at Richmond [4] FLORIDA STATE (21) [4] at James Madison [4] WAKE FOREST (15) [5] MARYLAND (19)	NСАА 7, Va.; :	U 3-Tallat: W W U T W W W W W W W W W W W W W W W W	0-3 assee, Fla.; 1-0 2-1 0-1 1-1 2ot 4-1 3-0 3-0 1-0 7-0 2-1 3-2 1-0 2-2 2ot 1-0	
7-Los A 4-Morg 2003 NCA A30 S1 S5 S7 S12 S14 S19 S21 S26 S29 04 07 011 014 018	ngeles, Calif. (UCLA); 2-Williamsburg antown, WVa. 5 (12-5-4, 3-3-1) A 2nd Round [9] WEST VIRGINIA (11) [6] WEST VIRGINIA (11) [6] WEST VIRGINIA (11) [6] at UST VIRGINIA (11) [6] at UST VIRGINIA (11) [6] at UST VIRGINIA (11) [6] at UST VIRGINIA (11) [6] at NC Atate [6] at Richmond [4] FLORIDA STATE (21) [4] WAKE FOREST (15) [5] MARYLAND (19) [5] at Duke (15)	NСАА 7, Va.; :	W W W L T W W W W W W W W W T W L	0-3 assee, Fla.; 1-0 2-1 0-1 1-1 2ot 4-1 3-0 3-0 1-0 2-1 3-2 1-0 2-2 2ot 1-0 0-1	
7-Los Al 4-Morg 2003 NCA 4-Morg 2003 NCA 4-Morg 2003 S1 55 57 512 514 519 521 526 529 04 07 011 014 018 021 026	ngeles, Calif. (UCLA); 2-Williamsburg antown, WVa. 5 (12-5-4, 3-3-1) A 2nd Round [9] WEST VIRGINIA (11) [6] WILLIAM & MARY [6] at Dia State [6] at Dayton [17] SANTA CLARA (3) [17] SOUTHERN CALIFORNIA (23) [7] at Dartmouth [7] vs. Harvard ¹ [6] at Richmond [4] FLORIDA STATE (21) [4] at James Madison [4] WAKE FOREST (15) [5] MARYLAND (19) [5] at Duke (15) [6] LIBERTY [6] NORTH CAROLINA (1)	NСАА 7, Va.; :	L 3-Tallah W W W W W W W W W W W U U L	0-3 assee, Fla; 1-0 2-1 0-1 1-1 2ot 4-1 3-0 3-0 1-0 7-0 2-1 1-0 7-0 2-1 1-0 7-0 2-1 1-0 7-0 2-1 1-0 7-0 2-1 1-0 7-0 2-1 1-0 7-0 2-1 1-0 7-0 2-1 1-0 7-0 2-1 1-0 7-0 2-1 1-0 7-0 2-1 1-0 7-0 2-1 1-0 7-0 2-1 1-0 7-0 2-1 1-0 7-0 2-1 1-0 7-0 2-1 1-0 7-0 2-1 1-0 7-0 2-1 1-0 7-0 2-2 1-0 7-0 2-1 1-0 7-0 2-2 1-0 7-0 2-2 1-0 7-0 2-2 1-0 1-0 7-0 2-2 1-0 1-0 7-0 2-2 1-0 1-0 7-0 2-2 1-0 1-0 1-0 1-0 1-0 1-0 1-0 1-0	
7-Los Al 4-Morg 2003 NCA A30 S1 S5 S7 S12 S14 S19 S21 S26 S29 04 07 011 014 018 021 026 N1	ngeles, Calif. (UCLA); 2-Williamsburg antown, WVa. 5 (12-5-4, 3-3-1) A 2nd Round [9] WEST VIRGINIA (11) [6] WILLIAM & MARY [6] at Ohio State [6] at Ohio State [6] at Dayton [17] SANTA CLARA (3) [17] SOUTHENY GALIFORNIA (23) [7] at Dartmouth [7] vs. Harvard ¹ [6] at NC State [6] at Richmond [4] FLORIDA STATE (21) [4] at James Madison [4] WAKE FOREST (15) [5] MARYLAND (19) [5] at Duke (15) [6] NORTH CAROLINA (1) [6] at Clemson (22)	NCAA 1, Va.; : NIKE NIKE	U 3-Tallah W W W W W W W W W W W U U L L	0-3 assee, Fla.; 1-0 2-1 0-1 1-1 2ot 4-1 3-0 3-0 1-0 7-0 2-1 3-2 1-0 2-2 2ot 1-0 0-1 1-0 0-1 1-0 2-2 2ot 1-0 0-1 1-2 1-0 1-0 1-0 2-1 1-0 2-2 1-0 2-1 1-0 2-2 1-0 2-1 1-0 2-2 1-0 2-2 1-0 2-2 1-0 2-2 1-0 2-2 1-0 2-2 1-0 2-2 1-0 2-2 1-0 2-2 1-0 2-2 1-0 2-2 1-0 1-0 2-2 1-0 1-0 2-2 1-0 1-0 2-2 1-0 1-0 2-2 1-0 1-0 2-2 1-0 1-0 1-0 1-0 2-2 1-0 1-0 1-0 1-0 1-0 2-2 1-0 1-0 1-0 1-0 1-0 1-0 1-0 1-2 1-0 1-2 1-2 1-2 1-2 1-2 1-2 1-2 1-2	
7-Los Al 4-Morg 2003 NCAL A30 \$1 \$5 \$7 \$12 \$14 \$19 \$21 \$26 \$29 04 07 011 014 018 021 026 \$11 \$12 \$12 \$12 \$12 \$14 \$13 \$15 \$12 \$12 \$14 \$13 \$14 \$15 \$12 \$14 \$15 \$12 \$12 \$14 \$15 \$14 \$15 \$12 \$15 \$14 \$15 \$14 \$15 \$16 \$16 \$16 \$16 \$16 \$16 \$16 \$16 \$16 \$16	ngeles, Calif. (UCLA); 2-Williamsburg antown, WVa. c (12-5-4, 3-3-1) A 2nd Round [9] WEST VIRGINIA (11) [6] WILLIAM & MARY [6] at Ohio State [6] at Dayton [17] SANTA CLARA (3) [17] SOUTHERN CALIFORNA (23) [17] SOUTHERN (21) [17] SOUTHERN (22) [17] SOU	NСАА 7, Va.; :	L 3-Tallah W W W W W W W W W W W U T W L W L	0-3 assee, Fla.; 1-0 2-1 0-1 1-1 2ot 4-1 3-0 3-0 1-0 7-0 2-1 3-2 1-0 2-2 2ot 1-0 0-1 6-0 1-3 1-2 1-2 1-2	
T-Los Al 4-Morg 2003 NCA A30 S1 S5 S7 S12 S14 S19 S21 S14 S19 S21 S14 S19 S26 S29 04 07 011 014 018 021 026 018 NS N14 N14 N16	ngeles, Calif. (UCLA); 2-Williamsburg antown, WVa. 5 (12-5-4, 3-3-1) A 2nd Round [9] WEST VIRGINIA (11) [6] WILLIAM & MARY [6] at Dayton [17] SANTA CLARA (3) [17] SANTA CLARA (3) [17] SOUTHERN CALIFORNIA (23) [7] at Dartmouth [7] vs. Harvard ¹ [6] at NC State [6] at Richmond [4] FLORIDA STATE (21) [4] at James Madison [4] WAKE FOREST (15) [5] MARYLAND (19) [5] at Duke (15) [6] LIBERTY [6] NORTH CAROLINA (1) [6] JORTH CAROLINA (1) [6] JUSERTY [10] WILLIAM& MARY [10] VILLANOVA (16)	<u>NCAA</u> , Va.; NIKE NIKE	W W W U T W W W W W W W W U L L L L	0-3 assee, Fla.; 1-0 2-1 0-1 1-1 2ot 4-1 3-0 3-0 1-0 7-0 2-1 3-2 1-0 2-2 2ot 1-0 0-1 1-0 0-1 1-0 2-2 2ot 1-0 0-1 1-2 1-0 1-0 1-0 2-1 1-0 2-2 1-0 2-1 1-0 2-2 1-0 2-1 1-0 2-2 1-0 2-2 1-0 2-2 1-0 2-2 1-0 2-2 1-0 2-2 1-0 2-2 1-0 2-2 1-0 2-2 1-0 2-2 1-0 2-2 1-0 1-0 2-2 1-0 1-0 2-2 1-0 1-0 2-2 1-0 1-0 2-2 1-0 1-0 2-2 1-0 1-0 1-0 1-0 2-2 1-0 1-0 1-0 1-0 1-0 2-2 1-0 1-0 1-0 1-0 1-0 1-0 1-0 1-2 1-0 1-2 1-2 1-2 1-2 1-2 1-2 1-2 1-2	
T-Los Al 4-Morg 2003 NCA A30 S1 S5 S7 S12 S14 S19 S21 S14 S19 S21 S14 S19 S26 S29 04 07 011 014 018 021 026 018 NS N14 N14 N16	ngeles, Calif. (UCLA); 2-Williamsburg antown, WVa. c (12-5-4, 3-3-1) A 2nd Round [9] WEST VIRGINIA (11) [6] WEST VIRGINIA (11) [6] WEST VIRGINIA (11) [6] at Darts [6] at Dayton [17] SANTA CLARA (3) [17] SOUTHERN CALIFORNIA (23) [17] SOUTHERN CALIFORNIA [17] SOUTHERN (21) [17] SOUTHERN (22) [18] vs. Duke ² (10) [10] WILLIAM & MARY	NCAA 1, Va.; NIKE NIKE ACC NCAA	W W U T W W W W W W W W W W U L L L T	0-3 assee, Fla; 1-0 2-1 0-1 1-1 2ot 4-1 3-0 3-0 1-0 7-0 2-1 3-2 1-0 2-1 3-2 1-0 2-1 0-1 1-0 2-1 0-1 1-1 2-1 0-1 1-2 1-2 1-2 1-2 1-2 1-2 1-2 1	
T-Los Al A-Morg 2003 NCA. A30 S1 S5 S7 S12 S14 S19 S21 S22 S24 S29 04 07 011 014 018 021 014 018 021 014 018 1-Hano NLA. N	ngeles, Calif. (UCLA); 2-Williamsburg antown, WVa. 5 (12-5-4, 3-3-1) A 2nd Round [9] WEST VIRGINIA (11) [6] WILLIAM & MARY [6] at Dayton [17] SANTA CLARA (3) [17] SANTA CLARA (3) [17] SOUTHERN CALIFORNIA (23) [7] at Dartmouth [7] vs. Harvard ¹ [6] at NC State [6] at Richmond [4] FLORIDA STATE (21) [4] at James Madison [4] WAKE FOREST (15) [5] MARYLAND (19) [5] at Duke (15) [6] LIBERTY [6] NORTH CAROLINA (1) [6] JORTH CAROLINA (1) [6] JUSERTY [10] WILLIAM& MARY [10] VILLANOVA (16)	NCAA 1, Va.; NIKE NIKE ACC NCAA	W W U T W W W W W W W W W W U L L L T	0-3 assee, Fla; 1-0 2-1 0-1 1-1 2ot 4-1 3-0 3-0 1-0 7-0 2-1 3-2 1-0 2-1 3-2 1-0 2-1 0-1 1-0 2-1 0-1 1-1 2-1 0-1 1-2 1-2 1-2 1-2 1-2 1-2 1-2 1	
T-Los Al 4-Morg 2003 NCA. A30 S1 S5 S7 S12 S14 S21 S26 S29 04 07 011 014 018 021 026 N1 N5 N14 <u>N15</u> N14 <u>N16</u> -T-Hano 2004 2003 2004 2003 2003 2003 2003 2003 2003 2004 2003 2004 200	ngeles, Calif. (UCLA); 2-Williamsburg antown, WVa. 5 (12-5-4, 3-3-1) A 2nd Round [9] WEST VIRGINIA (11) [6] WILLIAM & MARY [6] at Ohio State [6] at Dayton [17] SANTA CLARA (3) [17] SOUTHERN CALIFORNIA (23) [7] at Dartmouth [7] vs. Harvard ¹ [6] at NC State [6] at Richmond [4] FLORIDA STATE (21) [4] at James Madison [4] WAKE FOREST (15) [5] MARYLAND (19) [5] at Duke (15) [6] LIBERTY [6] NORTH CAROLINA (1) [6] JORTH CAROLINA (1) [6] JORTH CAROLINA (1) [6] JORTH CAROLINA (1) [6] JORTH CAROLINA (1) [6] JUERTY [10] WILLIAM & MARY [10] VILLANOVA (16) wer, M.H.; 2-Cary, N.C 5 (17-3-2, 6-2-1) A 2nd Round - ACC Ch	<u>NCAA</u> 7, Va.; : NIKE NIKE NIKE	W W W U T W W W W W W W W W W U U U L L L L T T	0-3 assee, Fla; 1-0 2-1 0-1 1-1 2ot 4-1 3-0 3-0 1-0 7-0 2-1 3-2 1-0 2-1 3-2 1-0 2-1 3-2 1-0 2-1 0-1 1-1 2-1 0-1 1-1 2-1 0-1 1-2 1-2 1-2 1-2 1-2 1-2 1-2 1	
T-Los Al 4-Morg 2003 NCAL A30 S1 S5 S7 S12 S14 S19 S21 S26 S29 04 07 011 014 026 N1 N14 N14 N16 T-Hano 2004 2004 2005 2015 2015 2015 2015 2015 2015 2015 2015 2015 2015 2015 2015 2015 2015 2016 2016 2026 2026 2026 2026 2026 2026 2026 2026 2026 2026 2026 2026 2026 2026 2026 2026 2006 2026 2006 2026 2006 2026 2006 2026 2006	ngeles, Calif, (UCLA); 2-Williamsburg antown, WVa. 5 (12-5-4, 3-3-1) A 2nd Round [9] WEST VIRGINIA (11) [6] WILLIAM & MARY [6] at Dia State [6] at Dayton [17] SANTA CLARA (3) [17] SOUTHERN CALIFORNIA (23) [7] at Dartmouth [7] vs. Harvard ¹ [6] at Richmond [4] FLORIDA STATE (21) [4] at James Madison [4] WAKE FOREST (15) [5] MARYLAND (19) [5] at Duke (15) [6] LIBERTY [6] NORTH CAROLINA (1) [6] at Clemson (22) [8] vs. Duke ² (10) [10] WILLIAM & MARY [10] VILLIANOVA (16) wer, N.H; 2-Cary, N.C 4 (17-3-2, 6-2-1) A 2nd Round - ACC Ch [7] EAST CAROLINA	<u>NCAA</u> 7, Va.; : NIKE NIKE NIKE	W W W U T W W W W W W W W W W U L L L L L T T T	0-3 assee, Fla; 1-0 2-1 0-1 1-1 2ot 4-1 3-0 3-0 1-0 7-0 2-1 1-0 7-0 2-1 1-0 7-0 2-1 1-0 7-0 2-1 1-0 7-0 2-1 1-0 7-0 2-2 2ot 1-0 7-0 2-2 2ot 1-0 7-0 2-2 1-0 1-2 1-0 7-0 2-2 1-0 1-0 7-0 2-2 1-0 1-0 7-0 2-2 1-0 1-0 7-0 2-2 1-0 1-0 7-0 2-2 1-0 1-0 7-0 2-2 1-0 1-0 7-0 2-2 1-0 1-0 7-0 2-2 2ot 1-0 1-0 7-0 2-2 2ot 1-0 1-0 7-0 2-2 1-0 1-0 1-0 7-0 2-2 2ot 1-0 1-0 1-2 1-0 1-0 1-2 1-0 1-2 1-2 1-2 1-2 1-2 1-2 1-2 1-2	
T-Los Al 4-Morg 2003 NCA. A30 S1 S5 S7 S12 S14 S21 S26 S29 04 07 011 014 018 021 026 N1 N5 N14 <u>N15</u> N14 <u>N16</u> -T-Hano 2004 2003 2004 2003 2003 2003 2003 2003 2003 2004 2003 2004 200	ngeles, Calif. (UCLA); 2-Williamsburg antown, WVa. 5 (12-5-4, 3-3-1) A 2nd Round [9] WEST VIRGINIA (11) [6] WILLIAM & MARY [6] at Ohio State [6] at Dayton [17] SANTA CLARA (3) [17] SOUTHERN CALIFORNIA (23) [7] at Dartmouth [7] vs. Harvard ¹ [6] at NC State [6] at Richmond [4] FLORIDA STATE (21) [4] at James Madison [4] WAKE FOREST (15) [5] MARYLAND (19) [5] at Duke (15) [6] LIBERTY [6] NORTH CAROLINA (1) [6] JORTH CAROLINA (1) [6] JORTH CAROLINA (1) [6] JORTH CAROLINA (1) [6] JORTH CAROLINA (1) [6] JUERTY [10] WILLIAM & MARY [10] VILLANOVA (16) wer, M.H.; 2-Cary, N.C 5 (17-3-2, 6-2-1) A 2nd Round - ACC Ch	<u>NCAA</u> 7, Va.; : NIKE NIKE NIKE	W W W U T W W W W W W W W W W U U U L L L L T T	0-3 assee, Fla; 1-0 2-1 0-1 1-1 2ot 4-1 3-0 3-0 1-0 7-0 2-1 3-2 1-0 2-1 3-2 1-0 2-1 3-2 1-0 2-1 0-1 1-1 2-1 0-1 1-1 2-1 0-1 1-2 1-2 1-2 1-2 1-2 1-2 1-2 1	
T-Los Al 4-Morg 2003 NCA. A30 S1 S5 S7 S12 S14 S19 S21 S26 S29 04 014 018 021 026 011 014 018 021 026 N14 N16 1-Hano 2004 NCAI N27 A27 A25 S1 S5	ngeles, Calif. (UCLA); 2-Williamsburg antown, WVa. 5 (12-5-4, 3-3-1) A 2nd Round [9] WEST VIRGINIA (11) [6] WILLIAM & MARY [6] at Dayton [17] SANTA CLARA (3) [17] SOUTHERN CALIFORNIA (23) [7] at Dartmouth [7] vs. Harvard ¹ [6] at NC State [6] at Richmond [4] FLORIDA STATE (21) [4] at James Madison [4] WAKE FOREST (15) [5] MARYLAND (19) [5] at Duke (15) [6] LIBERTY [6] INBRTH CAROLINA (1) [6] LIBERTY [6] NORTH CAROLINA (1) [6] JUBERTY [10] WILLIAM & MARY [10] VILLIAM & MARY [10] VILLIAM & MARY [10] VILLIAM & MARY [10] VILLANOVA (16) wer, M.H.; 2-Cary, N.C 5 (17-3-2, 6-2-1) A 2nd Round - ACC Ch [7] MIAMI [6] LIBERTY [6] LIBERTY [6] LIBERTY [6] LIBERTY [6] at West Virginia (21)	<u>NIKE</u> <u>NIKE</u> <u>NIKE</u> <u>ACC</u> <u>NCAA</u> <u>NCAA</u>	W W W W W W W W W W W W W W	0-3 assee, Fla; 1-0 2-1 0-1 1-1 2ot 4-1 3-0 3-0 1-0 7-0 2-1 3-2 1-0 2-2 2ot 1-0 2-2 2ot 1-0 0-1 6-0 1-3 1-2 1-2 1-2 1-1 2-2 2ot 1-0 0-1 6-0 1-3 1-2 1-2 1-2 1-2 1-2 1-2 1-2 1-2	
T-LosAl 4-Morg 2003 NCAl A30 S1 S5 S7 S12 S14 S19 S21 S26 S29 04 07 07 011 014 018 021 014 018 021 014 018 021 014 014 014 014 014 014 014 014 014 01	ngeles, Calif. (UCLA); 2-Williamsburg antown, WVa. 5 (12-5-4, 3-3-1) A 2nd Round [9] WEST VIRGINIA (11) [6] WILLIAM & MARY [6] at Ohio State [6] at Dayton [17] SANTA CLARA (3) [17] SOUTHERN CALIFORNIA (23) [7] at Dartmouth [7] st. Jarvard ¹ [6] at NC State [6] at NC State [6] at NC State [6] at Richmond [4] FLORIDA STATE (21) [4] at Jarmes Madison [4] WAKE FOREST (15) [5] MARYLAND (19) [5] at Duke (15) [6] LIBERTY 6 NORTH CAROLINA (1) [6] at Clemson (22) [8] vs. Duke ² (10) [10] WILLIAM & MARY [10] VILLANOVA (16) wer, N.H.; 2-Cary, N.C 5 (17-3-2, 6-2-1) A 2nd Round - ACC Ch [7] EAST CAROLINA [7] MIAMI [6] LIBERTY	<u>NCAA</u> 7, Va.; : NIKE NIKE NIKE	W W W W W W W W W W W W W W W W W W U L L L L	0-3 assee, Fla.; 1-0 2-1 0-1 1-1 2ot 4-1 3-0 3-0 1-0 7-0 2-1 3-2 1-0 2-2 2ot 1-0 2-2 2ot 1-0 2-2 2ot 1-0 2-2 2ot 1-2 1-1 4-2 2-2 1-1 4-2 2-2 1-2 1-2 1-2 1-2 1-2 1-2 1	

1	S17	[3] vs. George Mason ¹		W	4-0
	S19	[3] at William & Mary		Ŵ	1-0
-	S24	[3] at Florida State (8)		Ŵ	1-0
	01	[3] at Wake Forest		Ľ	1-2 ot
	05	[3] at Maryland (23)		T	0-0 2ot
	09	[3] DUKE (16)		W	2-1
ot	012	[4] JAMES MÁDISON		W	5-0
	017	[4] at North Carolina (2)		L	1-2
	020	[4] VIRGINIA TECH		W	3-0
		[4] CLEMSON (24)		W	2-0
ot	027	[4] NC STATE		W	3-0
	N3	[4] vs. Virginia Tech ²	ACC ACC	W	8-0
	N5 N7	[4] vs. Clemson ² (22)	ACC	W T	2-1 1-1 ⁵⁻⁴ 2ot
	N12	[4] vs. North Carolina ² (1) [2] JAMES MADISON	NCAA	W	6-0
ot	N1Z	[2] DUKE (20)	NCAA	I I	0-0 0-3
<i>n</i>		msburg, Va.; 2-Cary, N.C.		L	0-5
	1 111110	insolary, va., 2 cary, n.c.			
	2005	5 (18-6-1, 8-2-1)			
ot		A Quarterfinals			
lot	A26	[5] RHODE ISLAND		W	6-0
	A28	[5] WEST VIRGINIA (15)		W	1-0
	A31	[5] at James Madison		W	1-0
	S4	[5] at Penn State (6)		L	2-5
_	S9	[6] TENNESSEE	NIKE NIKE	L	0-1
	S11	[6] DAYTON	NIKE	T	2-2 2ot
	S16	[13] ST. BONAVENTURE		W	7-1
	S18	[13] RICHMOND		W	9-0
-	S22 S25	[11] at Wake Forest (15)		W W	1-0 1-0
ot	525 S29	[11] at Duke (7) [7] FLORIDA STATE (10)		W	1-0 1-0
ot	02	[7] MIAMI		W	1-0
	02	[5] at North Carolina (1)		Ľ	1-2 2ot
	09	[5] CLEMSON		Ŵ	2-1 ot
	013	[5] at Virginia Tech		Ŵ	4-0
ot	020	[5] at Boston College (14)		Ľ	0-1
	023	[5] MARYLAND		Ŵ	2-0
	029	[8] NC STATE		W	2-0
ot	N2	[7] vs. Wake Forest 1	ACC	W	2-1
	N4	[7] vs. Florida State ¹ (6)	ACC	W	2-0
	N6	[7] vs. North Carolina ¹ (3)	ACC	L	1-4
	N11	[6] LIBERTY	NCAA	W	4-0
	N13	[6] TENNESSEE (14)	NCAA	W	3-0
			ALC: A A		
	N20	[6] CAL STATE FULLERTON (17)	NCAA NCAA	W	2-1
	N25	[6] at UCLA (4)	NCAA NCAA	WL	2-1 0-5
		[6] at UCLA (4)	NCAA NCAA		
	<u>N25</u> 1-Cary,	[6] at UCLA (4) N.C.	NCAA NCAA		
	<u>N25</u> 1-Cary, 2006	[6] at UCLA (4) N.C. 5 (12-8-2, 5-4-1)	NCAA NCAA		
	<u>N25</u> 1-Cary, 2006	[6] at UCLA (4) M.C. 5 (12-8-2, 5-4-1) A 3rd Round	NCAA NCAA		
	<u>N25</u> 1-Cary, 2006 NCA	[6] at UCLA (4) N.C. 5 (12-8-2, 5-4-1)	псал	L	0-5
	<u>N25</u> 1-Cary, 2006 <u>NCA</u> A25	[6] at UCLA (4) N.C. 5 (12-8-2, 5-4-1) A 3rd Round [7] SYRACUSE	псал	L W	0-5
	<u>N25</u> 1-Cary, 2006 <u>NCA</u> A25 A27	[6] at UCLA (4) N.C. 5 (12-8-2, 5-4-1) A 3rd Round [7] SYRACUSE [7] LIBERTY	NCAA	L W W	0-5 6-0 1-0
	N25 1-Cary, 2006 NCA A25 A27 A30 S3 S8	[6] at UCLA (4) N.C. 5 (12-8-2, 5-4-1) A 3rd Round [7] SYRACUSE [7] LIBERTY [6] VCU [6] at Tennessee (20) [15] GEORGIA (25)	NIKE	L W W W	0-5 6-0 1-0 5-0
<u>,</u>	N25 1-Cary, 2006 NCA A25 A27 A30 S3 S8 S10	[6] at UCLA (4) N.C. 5 (12-8-2, 5-4-1) A 3rd Round [7] SYRACUSE [7] LIBERTY [6] VCU [6] at Tennessee (20) [15] GEORGIA (25) [15] SETON HALL	NCAA	L W W U L W L	0-5 6-0 1-0 5-0 0-1 ot 2-0 0-1
	N25 1-Cary, A25 A27 A30 S3 S8 S10 S15	[6] at UCLA (4) N.C. 5 (12-8-2, 5-4-1) A 3rd Round [7] SYRACUSE [7] LIBERTY [6] VCU [6] at Tennessee (20) [15] GEORGIA (25) [15] SETON HALL [21] VERMONT	NIKE	L W W U U W L W L W	0-5 6-0 1-0 5-0 0-1 ot 2-0 0-1 6-0
	N25 1-Cary, 2006 NCA A25 A27 A30 S3 S8 S10 S15 S17	[6] at UCLA (4) N.C. 5 (12-8-2, 5-4-1) A 3rd Round [7] SYRACUSE [7] LIBERTY [6] VCU [6] at Tennessee (20) [15] GEORGIA (25) [15] GETON HALL [21] VERMONT [21] at West Virginia (6)	NIKE	L W W U U U U U T	0-5 6-0 1-0 5-0 0-1 ot 2-0 0-1 6-0 1-1 2ot
	N25 1-Cary, 2006 NCA A25 A27 A30 S3 S8 S10 S15 S17 S21	[6] at UCLA (4) N.C. 5 (12-8-2, 5-4-1) A 3rd Round [7] SYRACUSE [7] LIBERTY [6] VCU [6] at Tennessee (20) [15] GEORGIA (25) [15] GEORGIA (25) [15] SETON HALL [21] VERMONT [21] at West Virginia (6) [16] WAKE FOREST (14)	NIKE	L W W L W L W T W	0-5 6-0 1-0 5-0 0-1 ot 2-0 0-1 6-0 1-1 2ot 2-1
;	N25 1-Cary, 2006 NCA A25 A27 A30 S3 S8 S10 S15 S17 S21 S21 S24	[6] at UCLA (4) N.C. 5 (12-8-2, 5-4-1) A 3rd Round [7] SVRACUSE [7] LIBERTY [6] VCU [6] AT Ennessee (20) [15] GEORGIA (25) [15] SETON HALL [21] VERMONT [21] at West Virginia (6) [16] WAKE FOREST (14) [16] DUKE	NIKE	L W W L W L W T W W W	0-5 6-0 1-0 5-0 0-1 ot 2-0 0-1 6-0 1-1 2ot 2-1 1-0
, 	N25 1-Cary, 2006 NCA, A25 A27 A30 S3 S8 S10 S15 S17 S21 S21 S24 S28	[6] at UCLA (4) N.C. 5 (12-8-2, 5-4-1) A 3rd Round [7] SYRACUSE [7] LIBERTY [6] VCU [6] at Tennessee (20) [15] GEORGIA (25) [15] SETON HALL [21] VERMONT [21] at West Virginia (6) [16] WAKE FOREST (14) [16] DUKE [11] at Florida State (3)	NIKE	L W W W L W L W T W W T	0-5 6-0 1-0 5-0 0-1 ot 2-0 0-1 6-0 1-1 2ot 2-1 1-0 0-0 2ot
- Dt	N25 1-Cary, 2006 NCA A25 A27 A30 S3 S8 S10 S15 S17 S21 S24 S28 O1	[6] at UCLA (4) N.C. 5 (12-8-2, 5-4-1) A 3rd Round [7] SYRACUSE [7] LIBERTY [6] VCU [6] at Tennessee (20) [15] GEORGIA (25) [15] SETON HALL [21] VERMONT [21] at West Virginia (6) [16] WAKE FOREST (14) [16] DUKE [11] at Florida State (3) [11] at Miami	NIKE	L W W L W L W T W W T L	0-5 6-0 1-0 5-0 0-1 ot 2-0 0-1 6-0 1-1 2ot 2-1 1-0 0-0 2ot 0-1
,, ,,	N25 1-Cary, 2006 NCA, A25 A27 A30 S3 S8 S10 S15 S17 S21 S21 S24 S28	[6] at UCLA (4) N.C. 5 (12-8-2, 5-4-1) A 3rd Round [7] SYRACUSE [7] LIBERTY [6] VCU [6] at Tennessee (20) [15] GEORGIA (25) [15] GEORGIA (25) [15] SETON HALL [21] VERMONT [21] at West Virginia (6) [16] WAKE FOREST (14) [16] DUKE [11] at Florida State (3) [11] at Miami [12] NORTH CAROLINA (2)	NIKE	L W W W L W L W T W W T	0-5 6-0 1-0 5-0 0-1 ot 2-0 0-1 6-0 1-1 2ot 2-1 1-0 0-0 2ot
÷	N25 1-Cary, 2006 NCA, A25 A27 A30 S3 S8 S10 S15 S17 S21 S24 S28 O1 O5	[6] at UCLA (4) N.C. 5 (12-8-2, 5-4-1) A 3rd Round [7] SYRACUSE [7] LIBERTY [6] VCU [6] at Tennessee (20) [15] GEORGIA (25) [15] SETON HALL [21] VERMONT [21] at West Virginia (6) [16] WAKE FOREST (14) [16] DUKE [11] at Florida State (3) [11] at Miami	NIKE	L W W U W L W T U W T L L	0-5 6-0 1-0 5-0 0-1 6-0 1-1 2ot 2-1 1-0 0-0 2ot 0-1 0-2
- ot	N25 1-Cary, 2006 NCA, A25 A27 A30 S3 S8 S10 S15 S17 S21 S24 S28 O1 O5 O8	[6] at UCLA (4) N.C. 5 (12-8-2, 5-4-1) A 3rd Round [7] SYRACUSE [7] LIBERTY [6] VCU [6] AT Tennessee (20) [15] GEORGIA (25) [15] GEORGIA (25) [15] SETON HALL [21] VERMONT [21] at West Virginia (6) [16] WAKE FOREST (14) [16] DUKE [11] at Florida State (3) [11] at Miami [12] NORTH CAROLINA (2) [12] at Clemson	NIKE	L W W W U W U W T U W T L L W	0-5 6-0 1-0 5-0 0-1 ot 2-0 0-1 6-0 1-1 2ot 2-1 1-0 0-0 2ot 0-1 0-2 1-0
, 	N25 7-Cary; 2006 NCA, A25 A27 A30 S3 S8 S10 S15 S17 S21 S24 S28 O1 05 08 012	[6] at UCLA (4) N.C. 5 (12-8-2, 5-4-1) A 3rd Round [7] SYRACUSE [7] LIBERTY [6] VCU [6] AT Ennessee (20) [15] GEORGIA (25) [15] SETON HALL [21] VERMONT [21] at West Virginia (6) [16] WAKE FOREST (14) [16] DUKE [11] at Florida State (3) [11] at Miami [12] NORTH CAROLINA (2) [12] at Clemson [14] VIRGINIA TECH	NIKE	L W W W L W L W T L L W W L L	0-5 6-0 1-0 5-0 0-1 ot 2-0 0-1 ot 2-0 1-1 2ot 2-1 1-0 2-1 0-2 1-0 2-1 0-2 1-0 0-2 1-0 0-2 1-0 0-2 1-0 0-2 1-0 0-1 0-1 0-2 1-0 0-1 0-1 0-1 0-1 0-1 0-1 0-1
, -	N25 7-Cary; 2006 NCA A25 A27 A30 S3 S8 S10 S15 S17 S21 S21 S21 S21 S22 S22 S10 S15 S17 S21 S21 S22 S20 S15 S17 S21 S22 S2 S2 S2 S2 S2 S2 S2 S2 S2 S2 S2 S2	[6] at UCLA (4) N.C. 5 (12-8-2, 5-4-1) A 3rd Round [7] SYRACUSE [7] LIBERTY [6] VCU [6] at Tennessee (20) [15] GEORGIA (25) [15] SETON HALL [21] VERMONT [21] at West Virginia (6) [16] WAKE FOREST (14) [16] DUKE [11] at Florida State (3) [11] at Hoirda State (3) [11] at Cherdon [12] NORTH CAROLINA (2) [12] at Clemson [14] VIRGINIA TECH [11] BOSTON COLLEGE	NIKE NIKE	L W W W U W U W T L W W T L W W L	0-5 6-0 1-0 5-0 0-1 ot 2-0 0-1 6-0 1-1 2ot 2-1 1-0 0-0 2ot 0-1 0-2 1-0 2-1 1-0 0-2 0-1 0-1 0-1 0-1 0-1 0-1 0-1 0-1
	N25 1-Cary, NCAA A25 A27 A30 S3 S8 S10 S15 S17 S21 S24 S28 O1 O5 O8 O12 O20 O22 O28 N1	[6] at UCLA (4) N.C. 5 (12-8-2, 5-4-1) A 3rd Round [7] SYRACUSE [7] LIBERTY [6] VCU [6] AT Ennessee (20) [15] GEORGIA (25) [15] SETON HALL [21] VERMONT [21] at West Virginia (6) [16] WAKE FOREST (14) [16] WAKE FOREST (14) [16] DUKE [11] at Florida State (3) [11] at Miami [12] NORTH CAROLINA (2) [12] at Clemson [14] VIRGINIA TECH [11] BOSTON COLLEGE [11] at Maryland at NC State vs. Wake Forest ¹ (17)	NIKE NIKE NIKE	L W W W U W U W U U W T L W W L U W L U U U	0-5 6-0 1-0 5-0 0-1 ot 2-0 0-1 ot 2-1 1-0 0-0 2ot 0-2 1-0 2-1 0-2 1-0 2-1 0-2 3-2 ot 1-2 0-2 0-2 0-2 0-2 0-2 0-2 0-2 0
,, ot	N25 1-Cary, 2006 NCAA A25 A27 A30 S3 S8 S10 S15 S17 S21 S24 S15 S17 S21 S24 S10 S15 S17 S21 S24 S10 S10 S15 S17 S21 S24 S10 CA S11 S11 S11 S11 S11 S11 S11 S11 S11 S1	[6] at UCLA (4) N.C. 5 (12-8-2, 5-4-1) A 3rd Round [7] SYRACUSE [7] LIBERTY [6] VCU [6] AT Ennessee (20) [15] GEORGIA (25) [15] SETON HALL [21] VERMONT [21] at West Virginia (6) [16] WAKE FOREST (14) [16] WKE [11] at Florida State (3) [11] at Miami [12] NORTH CAROLINA (2) [12] at Clemson [14] VIRGINIA TECH [11] BOSTON COLLEGE [11] at Maryland at NC State vs. Wake Forest ¹ (17) vs. West Virginia ² (9)	NIKE NIKE NIKE	L WWWL WLW TWWTLL WWLL WULW	0-5 6-0 1-0 5-0 0-1 ot 2-1 1-0 0-0 2ot 0-2 1-1 2-1 0-2 1-0 2-1 1-0 2-2 1-0 2-1 0-2 1-0 2-1 0-2 1-0 2-2 0-2 1-0 2-2 0-2 0-2 1-0 2-2 0-2 0-2 0-2 0-2 0-1 0-2 0-2 0-1 0-2 0-2 0-1 0-2 0-2 0-1 0-2 0-2 0-1 0-2 0-2 0-2 0-1 0-2 0-2 0-2 0-2 0-2 0-2 0-2 0-2
	N25 7-Cary; NCAA A25 A27 A30 S3 S8 S10 S15 S17 S21 S24 S24 S24 S24 S24 S24 S24 S24 S10 S12 O20 020 022 028 N1 N10 N12	[6] at UCLA (4) N.C. 5 (12-8-2, 5-4-1) A 3rd Round [7] SYRACUSE [7] LIBERTY [6] VCU [6] at Tennessee (20) [15] GEORGIA (25) [15] SETON HALL [21] VERMONT [21] at West Virginia (6) [16] WAKE FOREST (14) [16] DUKE [11] at Florida State (3) [11] at Miami [12] NORTH CAROLINA (2) [12] at Clemson [14] VIRGINIA TECH [11] BOSTON COLLEGE [11] at Maryland at NC State vs. Wake Forest ¹ (17) vs. West Virginia ² (9) at Wake Forest (19)	<u>NIKE</u> NIKE NIKE NIKE	L W W W U W U W U U W U L W W L L W U L W W U L W W U L W W U L W W W U V W W V W W V W W V W W W W W W	0-5 6-0 1-0 5-0 0-1 ot 2-0 0-1 ot 2-0 0-1 ot 2-1 1-1 2ot 2-1 0-2 1-0 0-2 0-1 0-2 1-0 0-1 0-2 1-0 0-1 0-2 3-2 ot 1-2 2-0 0-1 0-2 0-2 0-1 0-2 0-2 0-2 0-2 0-2 0-2 0-2 0-2
	N25 7-Cary; 2006 NCA A25 A27 A30 S3 S8 S10 S15 S17 S21 S24 S28 O1 O5 S24 S28 O1 O5 O8 O12 O22 O22 O28 N1 N10 N12 N17	[6] at UCLA (4) N.C. 5 (12-8-2, 5-4-1) A 3rd Round [7] SYRACUSE [7] LIBERTY [6] VCU [6] at Tennessee (20) [15] GEORGIA (25) [15] SETON HALL [21] VERMONT [21] at West Virginia (6) [16] WAKE FOREST (14) [16] DUKE [11] at Florida State (3) [11] at Miami [12] NORTH CAROLINA (2) [12] at Clemson [14] VIRGINIA TECH [11] BOSTON COLLEGE [11] at Maryland at NC State vs. Wake Forest ¹ (17) vs. West Virginia ² (9) at Texas A&M (18)	NIKE NIKE NIKE	L WWWL WLW TWWTLL WWLL WULW	0-5 6-0 1-0 5-0 0-1 ot 2-1 1-0 0-0 2ot 0-2 1-1 2-1 0-2 1-0 2-1 1-0 2-2 1-0 2-1 0-2 1-0 2-1 0-2 1-0 2-2 0-2 1-0 2-2 0-2 0-2 1-0 2-2 0-2 0-2 0-2 0-2 0-1 0-2 0-2 0-1 0-2 0-2 0-1 0-2 0-2 0-1 0-2 0-2 0-1 0-2 0-2 0-2 0-1 0-2 0-2 0-2 0-2 0-2 0-2 0-2 0-2
	N25 7-Cary; 2006 NCA A25 A27 A30 S3 S8 S10 S15 S17 S21 S24 S28 O1 O5 S24 S28 O1 O5 O8 O12 O22 O22 O28 N1 N10 N12 N17	[6] at UCLA (4) N.C. 5 (12-8-2, 5-4-1) A 3rd Round [7] SYRACUSE [7] LIBERTY [6] VCU [6] at Tennessee (20) [15] GEORGIA (25) [15] SETON HALL [21] VERMONT [21] at West Virginia (6) [16] WAKE FOREST (14) [16] DUKE [11] at Florida State (3) [11] at Miami [12] NORTH CAROLINA (2) [12] at Clemson [14] VIRGINIA TECH [11] BOSTON COLLEGE [11] at Maryland at NC State vs. Wake Forest ¹ (17) vs. West Virginia ² (9) at Wake Forest (19)	<u>NIKE</u> NIKE NIKE NIKE	L W W W U W U W U U W U L W W L L W U L W W U L W W U L W W U L W W W U V W W V W W V W W V W W W W W W	0-5 6-0 1-0 5-0 0-1 ot 2-0 0-1 ot 2-0 0-1 ot 2-1 1-1 2ot 2-1 0-2 1-0 0-2 0-1 0-2 1-0 0-1 0-2 1-0 0-1 0-2 3-2 ot 1-2 2-0 0-1 0-2 0-2 0-1 0-2 0-2 0-2 0-2 0-2 0-2 0-2 0-2
	N25 1-Cary, 2006 NCA A25 A27 A30 S3 S8 S10 S15 S17 S21 S24 S28 01 05 08 012 020 028 N10 N12 N17 1-Cary,	[6] at UCLA (4) N.C. 5 (12-8-2, 5-4-1) A 3rd Round [7] SYRACUSE [7] LIBERTY [6] VCU [6] at Tennessee (20) [15] GEORGIA (25) [15] SETON HALL [21] VERMONT [21] at West Virginia (6) [16] WAKE FOREST (14) [16] DUKE [11] at Florida State (3) [11] at Miami [12] NORTH CAROLINA (2) [12] at Clemson [14] VIRGINIA TECH [11] BOSTON COLLEGE [11] at Maryland at NC State vs. Wake Forest ¹ (17) vs. West Virginia ² (9) at Texas A&M (18)	<u>NIKE</u> NIKE NIKE NIKE	L W W W U W U W U U W U L W W L L W U L W W U L W W U L W W U L W W W U V W W V W W V W W V W W W W W W	0-5 6-0 1-0 5-0 0-1 ot 2-0 0-1 ot 2-0 0-1 ot 2-1 1-1 2ot 2-1 0-2 1-0 0-2 0-1 0-2 1-0 0-1 0-2 1-0 0-1 0-2 3-2 ot 1-2 2-0 0-1 0-2 0-2 0-1 0-2 0-2 0-2 0-2 0-2 0-2 0-2 0-2
pt	N25 1-cary, 2006 NCA. A25 A27 A30 S3 S8 S10 S15 S17 S21 S24 O1 O20 O20 O20 O20 O22 O28 N10 N12 N12 N12 2007	[6] at UCLA (4) N.C. 5 (12-8-2, 5-4-1) A 3rd Round [7] SYRACUSE [7] LIBERTY [6] VCU [6] at Tennessee (20) [15] GEORGIA (25) [15] SETON HALL [21] VERMONT [21] at West Virginia (6) [16] WAKE FOREST (14) [16] DUKE [11] at Florida State (3) [11] at Miami [12] NORTH CAROLINA (2) [12] at Clemson [14] VIRGINIA TECH [11] BOSTON COLLEGE [11] at Maryland at NC State vs. Wake Forest ¹ (17) vs. West Virginia ² (9) at Wake Forest (19) at Texas A&M (18) N.C.;2-Winston Salem, N.C.	<u>NIKE</u> NIKE NIKE NIKE	L W W W U W U W U U W U L W W L L W U L W W U L W W U L W W U L W W W U V W W V W W V W W V W W W W W W	0-5 6-0 1-0 5-0 0-1 ot 2-0 0-1 ot 2-0 0-1 ot 2-1 1-1 2ot 2-1 0-2 1-0 0-2 0-1 0-2 1-0 0-1 0-2 1-0 0-1 0-2 3-2 ot 1-2 2-0 0-1 0-2 0-2 0-1 0-2 0-2 0-2 0-2 0-2 0-2 0-2 0-2
ot	N25 1-Cary, 2006 NCA. A25 A27 A30 S3 S8 S10 S17 S21 S24 S28 01 05 08 012 020 020 021 022 028 N10 N12 1-Cary, 20077 NCAA	[6] at UCLA (4) N.C. 5 (12-8-2, 5-4-1) A 3rd Round [7] SYRACUSE [7] LIBERTY [6] VCU [6] VCU [6] VCU [6] VCU [15] GEORGIA (25) [15] SETON HALL [21] VERMONT [21] at West Virginia (6) [16] WAKE FOREST (14) [16] DUKE [11] at Horida State (3) [11] at Miami [12] NORTH CAROLINA (2) [12] at Clemson [14] VIRGINIA TECH [11] BOSTON COLLEGE [11] at Maryland at NC State vs. Wake Forest ¹ (17) vs. West Virginia ² (9) at Wake Forest ¹ (17) vs. (13-4-6, 5-2-3) A 3rd Round [9] DELAWARE	<u>NIKE</u> NIKE NIKE NIKE	L W W W L W W L L W W L L W W L L W W L L W W L L W W L L W	0-5 6-0 1-0 5-0 0-1 ot 2-0 0-1 1-1 2ot 2-1 1-0 0-2 2-1 0-2 1-0 0-2 1-0 0-2 1-0 0-2 1-0 0-2 0-2 0-2 0-1 0-2 0-2 0-2 0-2 0-2 0-2 0-2 0-2
pt	N25 1-Cary, 2006 NCA. A25 A27 A30 S3 S8 S10 S15 S17 S24 S28 01 05 08 012 020 028 N10 N17 1-Cary, 2007 NCA. A31 S2	[6] at UCLA (4) <i>N.C.</i> 5 (12-8-2, 5-4-1) A 3rd Round [7] SYRACUSE [7] LIBERTY [6] VCU [6] at Tennessee (20) [15] GEORGIA (25) [15] SETON HALL [21] VERMONT [21] at West Virginia (6) [16] WAKE FOREST (14) [16] DUKE [11] at Florida State (3) [11] at Hiami [12] NORTH CAROLINA (2) [12] at Clemson [14] VIRGINIA TECH [11] at GINIA TECH [11] at GINIA TECH [11] at Maryland at NC State vs. Wake Forest ¹ (17) vs. West Virginia ² (9) at Wake Forest (19) at Texas A&M (18) <i>N.C.;2-Winston Salem, N.C.</i> r (13-4-6, 5-2-3) A 3rd Round [9] DELAWARE [9] WEST VIRGINIA (15)	<u>NIKE</u> NIKE NIKE NIKE	L W W W U W U U W W U L W W U L W W U U W W W W	0-5 6-0 1-0 5-0 0-1 ot 2-0 0-1 1-1 2ot 2-1 1-0 0-2 2ot 0-2 1-0 2-1 0-2 1-0 2-1 0-2 1-0 2-1 0-2 1-0 2-2 0-1 0-2 1-2 2-0 2-0 2-0 2-0 3-2 ot 1-2 2-0 3-2 ot 1-2 2-0 3-2 ot 1-2 2-0 3-2 ot 1-2 2-0 3-2 ot 1-2 2-0 2-0 3-2 ot 1-2 2-1 2-1 2-1 2-1 2-1 2-1 2-1
ot	N25 1-cary, 2006 NCA. A25 A27 A30 S3 S8 S10 S15 S17 S21 S24 O1 O20 N10 N117 I-cary, ICA A31 S2 S7	[6] at UCLA (4) N.C. 5 (12-8-2, 5-4-1) A 3rd Round [7] SYRACUSE [7] LIBERTY [6] VCU [6] at Tennessee (20) [15] GEORGIA (25) [15] SETON HALL [21] VERMONT [21] at West Virginia (6) [16] WAKE FOREST (14) [16] DUKE [11] at Horida State (3) [11] at Miami [12] VERMONT CALLEE [13] at Clemson [14] VIRGINIA TECH [11] at Maryland at NC State vs. Wake Forest 1(17) vs. Wake Forest 1(17) vs. Wake Forest 1(19) at Texas A&M (18) N.C.; 2-Winston Salem, N.C. 7 (13-4-6, 5-2-3) A 3rd Round [9] DELAWARE [9] WEST VIRGINIA (15) [9] vs. Stanford 1 (10)	<u>NIKE</u> NIKE NIKE NIKE	L WWWL WLWTWWTLL WWLL WWL WWL	0-5 6-0 1-0 5-0 0-1 ot 2-0 0-1 ot 2-0 1-1 2ot 2-1 1-0 0-0 2ot 0-1 0-2 1-0 2-1 0-2 1-0 2-1 0-2 0-1 0-2 0-1 0-2 0-1 0-2 0-1 0-2 0-1 0-2 0-1 0-2 0-1 0-2 0-1 0-2 0-1 0-2 0-1 0-2 0-1 0-2 0-1 0-2 0-1 0-2 0-1 0-2 0-1 0-2 0-1 0-2 0-1 0-2 0-1 0-2 0-2 0-1 0-2 0-2 0-1 0-2 0-2 0-1 0-2 0-2 0-1 0-2 0-2 0-1 0-2 0-2 0-1 0-2 0-2 0-1 0-2 0-2 0-1 0-2 0-2 0-1 0-2 0-2 0-1 0-2 0-2 0-2 0-2 0-1 0-2 0-2 0-2 0-2 0-2 0-2 0-2 0-2
ot	N25 1-cary, 2006 NCA. A25 A27 A30 S8 S10 S15 S17 S21 S24 S201 S20 O20 O21 D12 N10 N12 N14 S1 S2 S7 S9	[6] at UCLA (4) N.C. 5 (12-8-2, 5-4-1) A 3rd Round [7] SYRACUSE [7] LIBERTY [6] VCU [6] at Tennessee (20) [15] GEORGIA (25) [15] SETON HALL [21] at West Virginia (6) [16] WAKE FOREST (14) [16] DUKE [11] at Florida State (3) [11] at Rorida State (3) [11] at Nami [12] NORTH CAROLINA (2) [12] at Clemson [14] VIRGINIA TECH [11] BOSTON COLLEGE [11] at Maryland at NC State vs. Wake Forest ¹ (17) vs. West Virginia ² (9) at Wake Forest ¹ (17) vs. West Virginia ² (9) at Texas A&M (18) N.C. ² -Winston Salem, N.C. Y Y.13-4-6, 5-2-3) A 3rd Round [9] WEST VIRGINIA (15) [8] vs. Stanford ¹ (10) [8] vs. Stanford ¹ (10) [8] at Santa Clara (3)	<u>NIRE</u> NIRE NIRE NIRE ACC NCAA NCAA	L WWWL WLWTLLWWL LWWL WWL WWL WWL	0-5 6-0 1-0 5-0 0-1 ot 2-0 0-1 ot 2-1 1-1 2ot 2-1 1-0 0-0 2ot 0-2 1-0 2-1 0-1 0-2 3-2 ot 1-2 2-0 2-0 1-2 -0 2-1 1-2 2-0 2-1 1-2 2-0 2-1 1-2 2-0 2-1 1-2 2-0 2-0 1-2 2-0 1-2 2-0 2-1 1-2 2-0 2-1 1-2 2-0 2-1 1-2 2-0 1-2 1-2 1-2 1-2 1-2 1-2 1-2 1-2
ot	N25 1-Cary, 2006 NCA. A25 A27 A30 S1 S21 S21 S21 S21 S24 S20 01 05 08 012 020 020 020 021 022 020 028 N10 N12 N17 1-Cary, 20077 NCAA A31 S2 S7 S9 S14	[6] at UCLA (4) N.C. 5 (12-8-2, 5-4-1) A 3rd Round [7] SYRACUSE [7] LIBERTY [6] VCU [6] at Tennessee (20) [15] GEORGIA (25) [15] SETON HALL [21] at West Virginia (6) [16] WAKE FOREST (14) [16] DUKE [11] at Horida State (3) [11] at Miami [12] NORTH CAROLINA (2) [12] at Clemson [14] WINGINIA TECH [11] at Maryland at NC State vs. Wake Forest ¹ (17) vs. West Virginia ² (9) at Wake Forest ¹ (17) vs. Wake Forest ¹ (19) at Texas A&M (18) N.C.; 2-Winston Salem, N.C. 7 (13-4-6, 5-2-3) A 3rd Round [9] DELAWARE [9] WEST VIRGINIA (15) [8] at Santa Clara (3) [8] COLORADO (18)	<u>NIKE</u> NIKE NIKE NIKE	L WWWL WLWTWWTLLWWL WWL WWL WWL WWL WWL	0-5 6-0 1-0 5-0 0-1 ot 2-0 0-1 ot 2-1 1-0 0-0 2ot 1-1 2ot 2-1 0-2 1-0 0-2 1-0 0-2 1-2 2-0 1-2 2-0 1-2 0-2 0-1 0-2 1-2 0-2 0-1 0-2 0-2 0-2 0-1 0-2 0-2 0-2 0-2 0-2 0-2 0-2 0-2
ot	N25 1-Cary, 2006 NCA. A25 A27 A30 S3 S10 S17 S21 S21 S24 S21 S24 S20 00 02000 02000 021 02000 N10 N17 1-Cary, PCACA A31 S2 S7 S14 S16	[6] at UCLA (4) N.C. 5 (12-8-2, 5-4-1) A 3rd Round [7] SYRACUSE [7] LIBERTY [6] dt Tennessee (20) [15] GEORGIA (25) [15] SETON HALL [21] tWest Virginia (6) [16] WAKE FOREST (14) [16] DUKE [11] at Horida State (3) [11] at Miami [12] NORTH CAROLINA (2) [12] at Clemson [14] VINGINIA TECH [11] at Maryland at N Cstate vs. Wake Forest ¹ (17) vs. Wake Forest ¹ (17) vs. Wake Forest (19) at Texas A&M (18) N.C.; 2-Winston Salem, N.C. 7 (13-4-6, 5-2-3) A 3rd Round [9] DELAWARE [9] WEST VIRGINIA (15) [8] COLORADO (18) [8] COLORADO (18) [8] ARIZONA (25)	NIKE NIKE NIKE NIKE NIKE NIKE	L WWWL WLWT WWT L L WWL L WWL L WWL WWL	0-5 6-0 1-0 5-0 0-1 ot 2-0 0-1 1-1 2ot 2-1 1-0 0-2 2-1 0-2 1-0 2-1 0-2 1-0 2-1 0-2 1-0 2-1 0-2 1-0 2-1 0-2 1-0 2-1 0-2 1-0 2-1 0-2 1-2 2-0 1-2 2-0 1-2 2-0 2-0 1-2 2-1 1-2 2-1 1-2 2-1 1-2 2-1 1-2 2-1 1-2 2-1 1-2 2-1 1-2 2-1 1-2 2-1 1-2 2-1 1-2 2-1 1-2 2-1 1-2 2-1 1-2 2-1 1-2 2-1 2-1
ot	N25 1-cary, 2006 NCA. A25 A27 A30 S3 S8 S10 S15 S17 S21 S24 O1 O20 S7 S9 S14 S16	[6] at UCLA (4) N.C. 5 (12-8-2, 5-4-1) A 3rd Round [7] SYRACUSE [7] LIBERTY [6] VCU [6] at Tennessee (20) [15] GEORGIA (25) [15] SETON HALL [21] VERMONT [21] at West Virginia (6) [16] WAKE FOREST (14) [16] DUKE [11] at Florida State (3) [11] at Carson [12] VERMONT [12] NORTH CAROLINA (2) [12] at Clemson [14] VIRGINIA TECH [11] at Maryland at NC State vs. Wake Forest (19) at Texas A&M (18) N.C.; 2-Winston Salem, N.C. Y Y [9] DELAWARE [9] WEST VIRGINIA (15) [8] vs. Stanford ¹ (10) [8] ARZIONA (25) [4] LIBERTY	NIKE NIKE NIKE NIKE NIKE NIKE	L WWWL WU LWT WW LWW LWW L WW L WW L WW	0-5 6-0 1-0 5-0 0-1 ot 2-0 0-1 ot 2-1 1-0 2-1 1-2 ot 2-1 0-2 2-1 0-2 0-2 1-0 2-1 0-2 0-1 0-2 1-0 2-1 0-1 0-2 0-1 0-2 0-1 0-2 0-1 0-2 0-1 0-2 0-1 0-2 0-1 0-2 0-1 0-2 0-1 0-2 0-1 0-2 0-1 0-2 0-1 0-2 0-1 0-2 0-1 0-2 0-1 0-2 0-1 0-2 0-1 0-2 0-2 0-1 0-2 0-2 0-1 0-2 0-2 0-1 0-2 0-2 0-1 0-2 0-2 0-1 0-2 0-2 0-1 0-2 0-2 0-1 0-2 0-2 0-1 0-2 0-2 0-1 0-2 0-2 0-1 0-2 0-2 0-1 0-2 0-2 0-1 0-2 0-2 0-1 0-2 0-2 0-1 0-2 0-2 0-1 0-2 0-2 0-1 0-2 0-2 0-1 0-2 0-2 0-1 0-2 0-2 0-2 0-2 0-2 0-2 0-2 0-2
ot	N25 1-Cary, 2006 NCA. A25 A27 A30 S8 S10 S15 S17 S21 S24 O20 S0 S1 S2 S1	[6] at UCLA (4) N.C. 5 (12-8-2, 5-4-1) A 3rd Round [7] SYRACUSE [7] LIBERTY [6] VCU [6] at Tennessee (20) [15] GEORGIA (25) [15] SETON HALL [21] at West Virginia (6) [16] WAKE FOREST (14) [16] DUKE [11] at Florida State (3) [11] at Miami [12] NORTH CAROLINA (2) [12] at Clemson [14] VIRGINIA TECH [11] at Maryland at NC State vs. Wake Forest ¹ (17) vs. Wast Virginia ² (9) at Texas A&M (18) N.C. ² -Winston Salem, N.C. 7 (13-4-6, 5-2-3) A 3rd Round [9] DELAWARE [9] WEST VIRGINIA (15) [8] vs. Stanford ¹ (10) [8] a Santa Clara (3) [8] ARIZONA (25) <	NIKE NIKE NIKE NIKE NIKE NIKE	L WWWL WLWTL WWTLL WWL LWWL WWL WWL WWWL	0-5 6-0 1-0 5-0 0-1 ot 2-0 0-1 ot 2-1 1-1 2ot 2-1 1-0 0-0 2ot 0-1 0-2 1-0 2-1 1-0 0-2 2-1 1-0 0-2 1-0 2-1 0-1 0-2 1-0 2-1 1-2 2-0 1-2 2-0 1-2 2-0 1-2 2-0 1-2 1-2 1-2 1-2 1-2 1-2 1-2 1-2
ot	N25 1-Cary, 2006 NCA. A25 A27 A30 S15 S17 S21 S22 S15 S17 S28 01 05 08 012 020 028 N1 N102 0202 028 N1 N12 N17 7-Cary, A31 S2 S7 S9 S14 S16 S21 S23 S27	[6] at UCLA (4) N.C. S(12-8-2, 5-4-1) A 3rd Round [7] SYRACUSE [7] LIBERTY [6] VCU [6] at Tennessee (20) [15] GEORGIA (25) [15] SETON HALL [21] at West Virginia (6) [16] WAKE FOREST (14) [16] DUKE [11] at Florida State (3) [11] at Naimi [12] NORTH CAROLINA (2) [12] at Clemson [14] VIRGINIA TECH [11] BOSTON COLLEGE [11] at Maryland at NC State vs. Wake Forest 1 (17) vs. Wake Forest 1 (17) vs. Wake Forest 1 (19) at Texas A&M (18) N.C.; 2-Winston Salem, N.C. Y (13-4-6, 5-2-3) A 3rd Round [9] WEST VIRGINIA (15) [8] vs. Stanford 1 (10) [8] at Santa Clara (3) [8] COLORADO (18) [8] ARIZONA (25) [4] LIBERTY [4] WLILIAM & MARY (24) [4] WLIA	NIKE NIKE NIKE NIKE NIKE NIKE	L WWWL WLWTWWTLL WWLLWWL WWL WWL WWWWWWWW	0-5 6-0 1-0 5-0 0-1 ot 2-0 0-1 ot 2-1 1-0 0-0 2-1 1-0 0-2 1-0 2-1 0-1 0-2 1-0 2-1 0-1 0-2 1-0 2-1 0-2 3-2 ot 1-2 2-0 2-0 1-2 1-2 1-2 1-2 1-2 1-2 1-2 1-2
ot	N25 1-Cary, 2006 NCA. A25 A27 A30 S8 S10 S15 S17 S21 S24 O20 S0 S1 S2 S1	[6] at UCLA (4) N.C. 5 (12-8-2, 5-4-1) A 3rd Round [7] SYRACUSE [7] LIBERTY [6] VCU [6] VCU [6] VCU [6] AT Tennessee (20) [15] GEORGIA (25) [15] SETON HALL [21] VERMONT [21] AT West Virginia (6) [16] DUKE [11] At Horida State (3) [11] at Miami [12] NORTH CAROLINA (2) [12] AT Clemson [14] VINGINIA TECH [11] BOSTON COLLEGE [11] at Maryland at N Cstate vs. Wake Forest ¹ (17) vs. West Virginia ² (9) at Wake Forest (19) at Texas A&M (18) N.C; 2-Winston Salem, N.C. 7 (13-4-6, 5-2-3) A 3rd Round [9] DELAWARE [9] WEST VIRGINIA (15) [8] vs. Stanford ¹ (10) [8] at Santa Clara (3) [8] OLORADO (18) [8] ARIZONA (25) [4] UIBERTY [4] WUKE [4] WAKE Forest (NIKE NIKE NIKE NIKE NIKE NIKE	L WWWL WLWTL WWTLL WWL LWWL WWL WWL WWWL	0-5 6-0 1-0 5-0 0-1 ot 2-0 0-1 1-1 2ot 2-1 1-0 0-2 2-1 0-2 1-0 0-2 1-0 0-2 1-0 0-2 1-0 0-2 0-2 0-2 0-2 0-2 0-2 0-2 0
ot	N25 1-Cary, 2006 NCA. A25 A27 A30 S1 S21 S21 S21 S21 S24 S20 01 05 08 012 020 020 020 021 022 020 021 05 08 012 020 028 N10 N112 N117 1-Cary, POOT NCAA A31 S2 S14 S16 S21 S230	[6] at UCLA (4) N.C. S(12-8-2, 5-4-1) A 3rd Round [7] SYRACUSE [7] LIBERTY [6] VCU [6] at Tennessee (20) [15] GEORGIA (25) [15] SETON HALL [21] at West Virginia (6) [16] WAKE FOREST (14) [16] DUKE [11] at Florida State (3) [11] at Naimi [12] NORTH CAROLINA (2) [12] at Clemson [14] VIRGINIA TECH [11] BOSTON COLLEGE [11] at Maryland at NC State vs. Wake Forest 1 (17) vs. Wake Forest 1 (17) vs. Wake Forest 1 (19) at Texas A&M (18) N.C.; 2-Winston Salem, N.C. Y (13-4-6, 5-2-3) A 3rd Round [9] WEST VIRGINIA (15) [8] vs. Stanford 1 (10) [8] at Santa Clara (3) [8] COLORADO (18) [8] ARIZONA (25) [4] LIBERTY [4] WLILIAM & MARY (24) [4] WLIA	NIKE NIKE NIKE NIKE NIKE NIKE	L WWWLWLWTWWTLLWWL WWLTWWWT WWWL WWWWT	0-5 6-0 1-0 5-0 0-1 ot 2-0 0-1 ot 2-1 1-0 0-0 2-1 1-0 0-2 1-0 2-1 0-1 0-2 1-0 2-1 0-1 0-2 1-0 2-1 0-2 3-2 ot 1-2 2-0 2-0 1-2 1-2 1-2 1-2 1-2 1-2 1-2 1-2

I	011	[4] at NC State		W	3-0
	014	[4] CLEMSON (21)		Т	1-1 2ot
	018	[3] VIRGINIA TECH		Ŵ	2-0
	025	[3] MARYLAND		Ŵ	3-0
	028	[3] at Boston College (16)		Ľ	0-1
	N2	[7] at North Carolina (4)		i	0-1 ot
	NZ NZ	[10] vs. Miami ²	ACC	Ť	0-0 ⁴⁻² 2ot
	N9	[10] vs. North Carolina ²	ACC	Ť	1-1 ²⁻⁴ 20t
	N16	[17] LOYOLA (MD)	NCAA	Ŵ	4-1
	N18		NCAA	W	1-0
	N23		NCAA	I	1-0 1-2 ot
		ta Clara, Calif; 2-Lake Buena Vista, F	la	L	1-2 01
	1-Juni	מ כומות, כמווו, ב-במהב שמכוזמ אוזנע, ו	iu.		
	200	8 (15-5-3, 6-3-1)			
		A 3rd Round			
	A22	[7] LOYOLA (MD)		W	4-0
	A29	[7] LIBERTY		W	5-0
	A31	[7] VCU		W	5-0
	S5	[7] at Georgia		W	1-0
	S7	[7] vs. Auburn 1		Т	1-1 2ot
	S12	9 WILLIAM & MARY	NIKE	W	2-1
	S14	[9] DARTMOUTH	NIKE	W	2-1
	S21	[9] at West Virginia (15)		L	0-3
	S25	[15] at Florida State (8)		W	1-0
	S28	[15] at Miami		W	2-0
	02	[11] NC STATE		W	6-0
	05	[11] at Clemson		W	7-1
	09	[7] at Virginia Tech		L	0-1
	016	[9] at Maryland		Ŵ	3-2 ot
	019	[9] BOSTON COLLEGE (14)		Ŵ	2-1
	024	[7] NORTH CAROLINA (5)		1	1-5
	030	[11] DUKE (13)		Ť	0-0 2ot
	N2	[11] WAKE FOREST		i	0-1
	N5	[14] vs. Wake Forest ² (24)	ACC	W	3-2 2ot
	N7	[14] vs. Virginia Tech ²	ACC	T	0-0 ¹⁻² 2ot
	N14	[16] ARMY	NCAA	Ŵ	2-0
	N16	[16] WEST VIRGINIA	NCAA	W	3-2
	N22	[16] DUKE (22)	NCAA	ï	0-2
		ens, Ga.; 2-Cary, N.C.;		-	
		9 (10-6-6, 4-4-1)			
		A 3rd Round			
	A21	[11] at Penn State (6)		L	0-1
	10	[14] LIDEDTV		14/	ΓΛ

A21	[11] at Penn State (6)		L	0-1
A28	[14] LIBERTY		W	5-0
A30	[14] HOFSTRA		W	7-0
S4	[11] vs. Arizona 1		W	4-1
S6	[11] at Arizona State		T	1-1 2ot
S11	[16] WEST VIRGINIA	NIKE	T	1-1 2ot
S13	[16] SETON HALL	NIKE	W	4-0
S20	[16] AMERICAN		W	2-0
S24	[14] at NC State		L	1-2
S27	[14] CLEMSON		W	3-0
S30	[23] VIRGINIA TECH		L	1-2
08	MARYLAND (19)		T	2-2 2ot
011	at Boston College (6)		L	0-1 ot
017	at North Carolina (2)		L	1-2
022	at Duke		W	1-0
025	at Wake Forest (5)		Т	0-0 2ot
030	FLORIDA STATE (4)		W	1-0
N1	MIAMI		W	2-0
N4	vs. Boston College ² (6)	ACC	Т	0-0 ²⁻³ 2ot
N13	vs. St. John's ³	NCAA	Т	0-0 ³⁻¹ 2ot
N15	at Penn State (9)	NCAA	W	6-2
N20	at UCLA (4)	NCAA	L	0-3

2010 (17-5-2, 7-2-1)						
NCA	A 3rd Round					
A20	[7] LIBERTY		W	4-0		
A22	[7] COLGATE		W	6-0		
A27	[7] at Penn State (11)		T	1-1 2ot		
A29	[7] vs. Connecticut ¹		W	1-0 2ot		
S3	[7] RICHMOND		W	8-0		
S10	[6] TEXAS	NIKE	W	4-0		
S12	[6] BOSTON UNIVERSITY	NIKE	W	3-0		
S19	[5] at West Virginia		L	0-1		
S23	[7] at Virginia Tech		W	3-0		
S30	[6] at Maryland (5)		L	2-3		
03	[6] BOSTON COLLEGE (1)		W	3-2 ot		
08	[6] NORTH CAROLINA (3)		L	0-1 ot		
014	[8] DUKE		W	2-0		
017	[8] WAKE FOREST		W	2-1		
021	[7] at Florida State (10)		T	0-0 2ot		
024	[7] at Miami		W	4-1		
028	[7] NC STATE		W	2-1		
031	[7] at Clemson		W	6-0		
N3	[5] vs. Boston College ¹ (18)	ACC	L	0-1		

I VIRGINIA WOMEN'S SOCCER 34

N12	[11] LEHIGH	NCAA	W	3-0	N29
N14		NCAA	W	3-0	<u>D6</u>
	[11] OHIO STATE (19)	NCAA	L	2-3	1-Cary
1-Univ	ersity Park, Pa.; 2-Cary, N.C.				2014
201	1 (17-5-2, 7-2-1)				NCA
	A Quarterfinals				A22
A19	[10] WEST VIRGINIA (13)		W	2-1	A29
A21	[10] RICHMOND		W	6-0	A31 S5
A26 A30	[6] LIBERTY [4] ST. JOHN'S		W W	9-1 2-1	S7
S2	[4] ARIZONA STATE		Ŵ	3-0	S12
S4	[4] DREXEL		W	4-0	S14
S9	[7] WASHINGTON STATE	NIKE	T	0-0 2ot	S17
S11	[7] PENN STATE (25)	NIKE	L	2-3	S20 S25
S15 S18	[14] MARYLAND (6)		W	4-1 0-2	S28
S25	[14] at Boston College (18) [14] at North Carolina (5)		W	0-2 1-0 2ot	05
S29	[7] at Duke (4)		Ť	0-0 2ot	09
02	[7] at Wake Forest (6)		L	0-2	012
08	[8] FLORIDA STATE (10)		W	4-3 ot	019
013	[8] at NC State		W	1-0 ot	023
016 020	[8] CLEMSON [6] VIRGINIA TECH		W W	3-0 4-0	N1
020	[5] MIAMI		Ŵ	2-0	N7
030	[5] MARYLAND (16)	ACC	W	2-0	N9
N4	[6] vs. Florida State 1(9)	ACC	L	1-2	N14
N11	[8] LONG ISLAND	NCAA NCAA	W	2-0	N21 N23
N18 N20	[8] WASHINGTON STATE [8] VIRGINIA TECH	NCAA	W W	3-0 4-0	N23
	[8] at Florida State (6)	NCAA	L	4-0 0-3	D5
1-Cary,			L	0.2	N25
,					1-Gree
	2 (18-5-1, 6-3-1)				2-Boa
	A Round of 16 • ACC C	han			201: NCA
A17 A19	[7] PENN STATE (8) [7] RADFORD		L W	1-3 5-0	A23
A22	[8] LIBERTY		Ŵ	3-0	A28
A26	[8] UNC WILMINGTON		W	2-0	A30
A31	[7] at Texas		W	3-0	S4
S2	[7] vs. SMU 1	NIKE	W W	2-1	S6 S11
S7 S9	[7] GEORGE MASON [7] JAMES MADISON	NIKE	W	3-0 4-1	S13
S13	[5] NC STATE		Ŵ	4-0	S20
S16	[5] NORTH CAROLINA (6)		T	2-2 2ot	S24
S23	[5] at Clemson		W	1-0	S27
S27	[3] at Maryland (10)		L	1-3	08
S30 05	[3] DUKE (5) [6] WAKE FOREST (12)		WL	1-0 1-2	018
03	[9] at Miami		W	3-0	022
014	[9] at Florida State (1)		Ľ	0-1 ot	025
021	[11] at Virginia Tech (22)		W	5-0	028
025	[10] BOSTON COLLEGE (22)		W	5-1	031
028	[10] at North Carolina (8)	ACC ACC	W	1-0	N6 N8
N2 N4	[8] vs. Florida State ² (2) [8] vs. Maryland ² (7)	ACC	W W	4-2 4-0	N13
N9	[2] LA SALLE (20)	NCAA	Ŵ	4-0	N20
N16	[2] RUTGERS	NCAA	W	6-1	N22
N18	[2] DUKE (15)	NCAA	L	1-3	N27
1-Aust	in, Texas; 2-Cary, N.C.				1-Cary
2013	3 (24-1-1, 13-0-0)				Ranki
	A Semifinals • ACC Re	g. Se	easo	n Title	• 201
A23	[7] VCU	- KC	W	4-2	• 1994 • 1985
A25	[7] SANTA CLARA (9)	KC	W	4-0	- 150.
A30	[6] PENN STATE (7)		W	5-1	
S1 S6	[6] RICHMOND [4] RUTGERS	NIKE	W W	3-0 6-0	
50 S8	[4] SETON HALL	NIKE	W	3-0	
S12					1
	[2] SYRACUSE		W	3-0	
S19	[2] SYRACUSE [1] at Boston College		W	2-1	
S22	[2] SYRACUSE [1] at Boston College [1] at Pittsburgh		W W	2-1 3-1	
S22 S26	[2] SYRACUSE [1] at Boston College [1] at Pittsburgh [1] at Duke		W W W	2-1 3-1 3-2	
S22	[2] SYRACUSE [1] at Boston College [1] at Pittsburgh		W W	2-1 3-1	

)	[1] MICHIGAN (11)	NCAA	W	2-1
	[1] vs. UCLA ¹ (2)	NCAA	T	1-1 ²⁻⁴ 20t
ary,	N.C			
	(22.2.0.0.1.0)			
	(23-3-0, 8-1-0)			
	A Finals		14/	2.0
2	[3] MARSHALL		W W	3-0
	[3] RICHMOND			4-0
	[3] VILLANOVA		W	5-0
	[3] at Alabama		W	3-0
	[3] at Samford	NIKF	W	3-1
	[2] TENNESSEE	NIKE	W	2-1
 '	[2] HOFSTRA	nint	W	3-1
	[2] OLD DOMINION		W	5-0
)	[2] MIAMI		W	3-1
	[2] WAKE FOREST		W	5-0
	[2] at Florida State (1)		L	0-1
	[4] at Notre Dame (2)		W	2-1
	[4] BOSTON COLLEGE		W	6-3
2	[4] NC STATE		W	6-0
)	[3] at Louisville		W	2-1
3	[3] at Duke		W	3-1
ó	[3] at Virginia Tech (14)		W	2-0
	[3] PITTSBURGH		W	6-1
	[4] vs. North Carolina (5) ¹	ACC	W	2-0
	[4] vs. Florida State (2) ¹	ACC	L	0-1
1	[4] HIGH POINT	NCAA	W	8-0
1	[4] RUTGERS (21)	NCAA	W	3-0
3	[4] KENTUCKY (14)	NCAA	W	7-0
3	[4] at UCLA (1)	NCAA	W	2-1
	[4] vs. Texas A&M (5) ²	NCAA	W	3-1
5	[4] vs. Florida State (2) ²	NCAA	L	0-1
	isboro, N.C.			
oca	Raton, Fla.			
	(19-1-3, 9-1-0)			
:A/	A Quarterfinals			
3	[2] UNCW		W	8-0
3	[2] CAL POLY	NIKE	W	2-0
)	[2] DELAWARE	NIKE	W	6-1
	[1] at UCLA (9)		W	2-1
	 at Pepperdine 		T	2-2 2ot
	[2] HARVARD		W	3-0
	[2] OLD DOMINION		W	3-0
	[1] SYRACUSE		W	5-0
ł	[1] NOTRE DAME (6)		L	1-2 2ot
	[1] DUKE (22)		W	1-0
	[4] at Clemson (5)		W	2-0
	[4] at Wake Forest		W	1-0
3	[2] at Boston College		W	4-2
2	[2] LOUISVILLE		W	1-0
	[2] FLORIDA STATE (1)		W	1-0
3	at NC State		W	7-1
	[1] at Pittsburgh		W	6-0
	[4] vs. Clemson (6) 1	ACC	W	5-0
	[4] vs. Florida State (3) 1	ACC	T	2-2 2ot
3	[1] HOWARD	NCAA	W	7-1
)	[1] UNCW	NCAA	W	2-0
2	[1] USC (11)	NCAA	W	2-0
7	[1] RUTGERS (9)	NCAA	T	0-0 2ot
ary, I	N.C. (ACC Championships)			

ings are of time of game 15-pres. - Soccer America 94-2014 - Soccer America

85-1993 - ISAA

2-0 5-0

2-0

4-0 W W W

2-0

1-0

2-0

1-0 ot

3-0 3-2 2ot

W W W W W W W W

W 6-1

L 2-4

W 5-0

ACC

ACC

NCAA

NCAA W

NCAA W

[1] NOTRE DAME (5)

[1] at Wake Forest (11)

[1] FLORIDA STATE (3)

[1] VIRGINIA TECH (5)

[1] vs. Virginia Tech¹ (5)

[1] SAINT FRANCIS (Pa.)

[1] GEORGETOWN (12)

[1] WAKE FOREST (23)

[1] MARYLAND

[1] CLEMSON

[1] at NC State [1] at North Carolina (4)

[1] MIAMI

010

013

017

020 024

027

031

N3

N8

N15

N22

N24

COME FROM BEHIND WINS

Data		Tuniled (Mim)	Tind	Final
Date	Opponent	Trailed (Min)	Tied	Final
9/4/15	at UCLA	0-1 (18')	51'	2-1
10/23/14	at Duke	0-1 (21')	48'	3-1
10/19/14	at Louisville	0-1 (19′)	24'	2-1
9/12/14	Tennessee	0-1 (10')	50'	2-1
11/3/13	Maryland ACC	0-1 (5')	27'	6-1
9/26/13	at Duke	0-2 (23')	49′	3-2
9/22/13	at Pittsburgh	0-1 (12')	27'	3-1
9/19/13	at Boston College	0-1 (47')	58'	2-1
8/30/13	Penn State	0-1 (7')	14′	5-1
11/16/12	Rutgers NCAA	0-1 (8')	13′	6-1
10/25/12	Boston College	0-1 (33')	49′	5-1
8/30/11	St. John's	0-1 (48')	73′	2-1
8/19/11	West Virginia	0-1 (8')	23'	2-1
10/28/10	NC State	0-1 (4')	14'	2-1
10/3/10	Boston College	1-2 (57')	77′	3-2 ot
11/15/09	at Penn State NCAA	0-2 (37′)	65′	6-2
11/5/08	vs. Wake Forest ACC	0-1 (17′)	49′	3-2 ot
10/19/08	Boston College	0-1 (7′)	27′	2-1
11/5/04	vs. Clemson ACC	0-1 (39')	61′	2-1
9/12/04	South Carolina	0-1 (21′)	36′	5-2
10/4/03	Florida State	1-2 (59′)	85′	3-2
9/29/03	at Richmond	0-1 (16′)	29′	2-1
9/12/03	Santa Clara	0-1 (33′)	37′	4-1
11/15/02	vs. Dayton NCAA	0-1 (53′)	55′	3-2
10/6/02	UAB	0-1 (18′)	42′	2-1
11/8/01	vs. Duke ACC	0-1 (49′)	50′	2-1
10/28/01	Florida State	1-2 (11′)	69′	3-2
10/4/01	BYU	1-2 (62′)	81′	3-2 ot
10/21/00	Duke	0-2 (12′)	53'	4-3
10/6/00	at Maryland	0-2 (32')	70′	3-2
10/10/99	at George Mason	0-2 (18')	55'	3-2
9/24/99	Stanford	0-2 (68')	76′	3-2
9/19/99	at NC State	0-1 (29′)	33′	3-1
10/31/98	George Mason	0-1 (14')	16′	3-2
10/2/98	at Tennessee	2-3 (68')	74′	4-3
9/11/98	at Florida State	2-3 (86')	89′	4-3 ot
9/5/98	James Madison	0-1 (12')	39'	3-2 ot
9/28/97	at Wake Forest	1-2 (55')	73′	3-2
9/13/97	vs. Washington	0-1 (18')	28′	4-2
9/9/97	Old Dominion	0-1 (4')	55'	2-1
9/5/97	at Penn State	0-1 (2')	23'	5-2
11/7/96	vs. NC State	0-1 (20')	37'	4-1
10/26/96	at William & Mary	0-1 (12')	42'	2-1
10/6/96	at NC State	0-1 (1/)	53	3-2
10/1/95	William & Mary	1-2 (35')	52'	3-2 ot
9/16/95	at Clemson	0-1 (11')	35'	2-1
9/2/95	vs. California	0-1 (13')	19′	3-2
10/24/93	Villanova	1-2 (70')	73′	3-2
9/26/93	at Cincinnati	0-1 (13')	45'	3-1
10/17/92	Wisconsin	1-2 (93')	94'	3-2 ot
10/13/92	James Madison	0-1 (34')	42'	2-1
10/20/91	NC State	0-1 (44')	69'	2-1
9/24/91	at James Madison	0-1 (50')	55'	2-1
10/27/90	NC State	0-1 (28')	38'	3-1
10/8/89	at Villanova	0-1 (20′)	34′	4-1

RDS vs. 2016 OPPONENT FRI Н **OLD DOMINION**

2016-17 FACT BOOK **BOSTON COLLEGE**

Home:	1	Klöckner) Newton Camp	ous)
<u>10-13-85</u>	L	0-3	N1
9-25-88	T	2-2 (2ot)	N2
10-20-05	L	0-1	<u>A</u>
10-20-06	L	0-1	H
10-28-07	L	0-1	A
10-19-08	W	2-1	H
10-11-09	L	0-1 (ot)	A
11-4-09 ACC	T	0-0 2-3 (2ot)	N3
10-3-10	W	3-2 (OT)	H
11-3-10 ACC	L	0-1	N3
9-18-11	L	0-2	A
10-25-12	W	5-1	H
9-19-13	W	2-1	A
10-9-14	W	6-3	H
10-17-15	W	4-2	A
N1-Fort Belvior, Va.	;N2-Williamsbu	ırg, Va.; N3-Cary, N.C.	_

DUKE

Home:		8-5-3 Klöckr -4-4 Koskine	
9-28-85	W	3-0	A
10-5-85	W	4-0	N1
11-4-87	W	2-0	Н
10-1-89	W	3-0	Α
10-9-90	W	2-0	Н
9-18-91	T	5-5 (2ot)	Α
10-25-92	Т	0-0 (2ot)	Н
11-14-92 NCA/	Ĺ	0-2	Н
10-20-93	T	1-1 (2ot)	A
9-10-94	T	1-1 (2ot)	Н
10-28-95	L	0-6	Α
11-2-95 ACC	L	0-1	N2
11-1-96	L	0-3	Н
11-16-96 NCA/	Ĺ	0-1	A
9-26-97	L	2-3	A
9-20-98	W	5-1	Н
9-17-99	W	4-3	Α
10-21-00	W	4-3	Н
11-2-00 ACC	T	0-0 4-3 (4ot)	A
10-20-01	W	2-1 (ot)	Α
11-8-01 ACC	W	2-1 (ot)	N3
10-23-02	W	2-1	Н
11-7-02 ACC	L	0-1	N4
10-18-03	L	0-2	А
11-5-03 ACC	L	1-2	N5
10-9-04	W	2-1	Н
11-14-04 NCA/	L	0-3	Н
9-25-05	W	1-0	А
9-24-06	W	1-0	Н
9-27-07	W	2-0	А
10-30-08	Т	0-0 (2ot)	Н
11-22-08 NCA/	L	0-2	Н
10-22-09	W	1-0	А
10-14-10	W	2-0	Н
9-29-11	Т	0-0 (2ot)	А
9-30-12	W	1-0	Н
11-18-12 NCA/	Ĺ	1-3	Н
9-26-13	W	3-2	А
10-23-14	W	3-1	А
9-27-15	Ŵ	1-0	H
N1-Chapel Hill, N.C.;	N2-College Pa	w Md · N3_Wincton_	Calam

FLORIDA STATE Overall: 19-6-5

Home: Road:

10-0-1 (10-0-1 Klöckner)

6-3-2 (5-2-2 Seminole)

_				
R	SR	R	$\mathbf{C}\mathbf{O}$	R
	<u>10-14-95</u>	W	6-0	<u>H</u>
	<u>9-8-96</u>	<u>W</u>	3-1	<u>A</u>
,	<u>10-18-97</u>	W	2-1	H
5)	9-11-98	W	4-3 (ot)	A
,	11-3-30	W	2-0	<u>N1</u>
1	<u>10-15-99</u>	W	1-0	H
2	<u>10-21-00</u>	W	1-0	<u>A</u>
	10-28-01	W	3-2	Н
1	11-9-01	<u> </u>	0-0 ²⁻³ (4ot)	
À	<u>11-2-02</u>	W	2-1	<u>A</u>
1	<u>10-4-03</u>	W	3-2	<u>H</u>
A	<u>9-24-04</u>	W	1-0	<u>A</u>
3	9-29-05	W	1-0	Н
1	11-4-05 ACC	W	2-0	N3
3	<u>9-28-06</u>	T	0-0 (2ot)	<u>A</u>
1	10-4-07	T	1-1 (2ot)	H
1	<u>9-25-08</u>	W	1-0	<u>A</u>
Ŧ	<u>10-30-09</u>	W	1-0	Н
1	<u>10-21-10</u>	T	0-0 (2ot)	A
1	<u>10-8-11</u>	W	4-3 (ot)	Н
	11-4-11 ACC	L	1-2	N3
	11-25-11 NCAA	L	0-3	Α
	10-14-12	L	0-1 (ot)	А
	<u>11-2-12 ACC</u>	W	4-2	N3
)	10-27-13	W	1-0 (ot)	Η
	<u>9-28-14</u>	L	0-1	A
	<u>11-9-14</u>	L	0-1	N4
4	12-7-14	L	0-1	N5
	10-25-15	W	1-0	Н
	11-8-15 ACC	T	2-2 (2ot)	N3
<u>+</u>	N1-Lake Buena Vista, F		finston-Salem, N.C.; N3-C	ary,
1	N.C.; N4-Greensboro, N	I.C.;N5-Bo	oca Raton, Fla.	
<u>+</u>	GEORGE	: МЛ		
1				
1		1-8-3	E 1 1 Kläckna	-1
<u>+</u>		-2-1 (. -4-2	5-1-1 Klöcknei)
	noau. 5	4-2		
A	10-12-85	I.	0-5	N1
2	9-13-86	L	0-2	N1
1	10-5-86	L	0-2	Н
F	9-19-87	L	1-2	A
<u>I</u>	<u>9-19-87</u> 9-11-88		0-1	H
1	<u>9-11-00</u> 10-18-89	W	2-1	A
1	0 1 00	 \\/	<u>Z-1</u> 5 1	<u>A</u>

10-12-85	L	0-5	N1
9-13-86	L	0-2	N1
10-5-86	L	0-2	Н
<u>9-19-87</u>	L	1-2	Α
<u>9-11-88</u>	L	0-1	Η
<u>10-18-89</u>	W	2-1	Α
<u>9-1-90</u>	W	5-1	Н
10-2-91	L	0-1	Α
<u>9-12-92</u>	W	2-0	Н
10-8-93	L	0-1	Α
9-18-94	T	0-0 (2ot)	Н
11-9-94 NCAA	L	0-3	Н
<u>9-20-95</u>	T	2-2 (2ot)	Α
<u>9-21-96</u>	W	2-1	Н
9-2-97	T	0-0 (2ot)	Α
10-31-98	W	3-2	Н
10-10-99	W	3-2	Α
9-22-00	W	4-1	Н
10-7-01	W	1-0	Α
9-20-02	W	2-0	N2
9-17-04	W	4-0	N2
	W	3-0	Н

GEORGETOWN

Overall: 1-0-0 Home: 1-0-0 (1-0-0Klöckner)

11-22-13 NCAA W 1-0 Н

LIBERTY

Overall: 12-0-0 Home: 12-0 (12-0-0 Klöckner)

			,
9-26-01	W	7-0	Н
11-16-01 NCAA	W	3-0	Н
10-21-03	W	6-0	Н

9-1-04	W	5-0	Н
11-11-05 NCAA	W	4-0	Н
<u>8-27-06</u>	W	1-0	H
<u>9-21-07</u>	W	5-0	H
<u>8-29-08</u>	W	5-0	H
<u>8-28-09</u>	W	5-0	H
<u>8-20-10</u>	W	4-0	H
<u>8-26-11</u>	W	9-1	H
<u>8-22-12</u>	W	3-0	Н

LOUISVILLE Overall: 2-0-0

Home:	1-0-0 (1-0-0 Klöckner)
Road:	1-0-0 (1-0-0 Lynn)

<u>10-19-14</u>	W	2-1	A
10-22-15	W	1-0	Н

MIAMI (Fla.)

Overall: 10-1-1 Home: 7-0 (7-0 Klöckner) Road: 3-1 (3-1 Cobb)

8-29-04	W	4-0	H
10-2-05	W	1-0	H
10-1-06	L	0-1	A
10-7-07	W	1-0 (2ot)	Н
11-7-07 ACC	T	0-0 4-2 (2ot)) N1
9-28-08	W	2-0	A
11-1-09	W	2-0	H
10-24-10	W	4-1	Α
10-27-11	W	2-0	Н
10-11-12	W	3-0	Α
10-24-13	W	4-0	Н
9-20-14	W	3-1	Н
N1-Lake Buena Vista,	Fla.		

MICHIGAN STATE

Overall: 1-1-0 Home: 1-0-0 (1-0 Klöckner)

	10-17-93	L	1-2	N1
	10-28-94	W	3-0	Н
I	N1-Madison, Wisc.			

NC STATE

Overall: 25-12-1 Home: 12-4 (9-2 Klöckner) **Road:** 11-5-1 (3-1 Dail)

10-4-85	L	1-3	N1
9-25-86	L	1-3	Α
<u>11-1-86</u>	W	2-1	N1
9-27-87	L	1-2 (ot)	Н
<u>10-31-87</u>	T	0-0 (2ot)	Α
10-1-88	L	0-1	Α
10-26-88 ACC	L	0-2	A
9-3-89	L	0-2	Н
10-28-89 ACC	L	0-2	N2
9-7-90	W	3-2	Α
10-27-90 ACC	W	3-1	Н
10-20-91	W	2-1	Н
11-2-91 ACC	L	1-2`	N1
<u>10-7-92</u>	L	1-4	A
<u>9-18-93</u>	L	0-1	Н
<u>10-12-94</u>	W	1-0	A
<u>10-10-95</u>	L	0-1	H
10-6-96	W	3-2	Α
<u>11-7-96</u>	W	4-1	N3
<u>10-10-97</u>	W	2-0	H
<u>9-18-98</u>	W	2-0	H
9-19-99	W	3-1	A
9-12-00	W	3-0	Η
9-19-01	W	2-0	Α
10-30-02	W	1-0	Н
9-26-03	W	7-0	Α

10-27-04	W	3-0	Н
10-29-05	W	2-0	Н
10-28-06	W	3-2 (ot)	A
10-11-07	W	3-0	A
10-2-08	W	6-0	H
9-24-09	L	1-2	A
10-28-10	W	2-1	H
10-13-11	W	1-0 (ot)	A
9-13-12	W	4-0	H
10-17-13	W	5-0	A
10-12-14	W	6-0	H
10-28-15	W	7-1	A
N1-Chapel Hill, N.C.;	N2-Durham, N	I.C.; N3-Clemson, S.C.	

NORTH CAROLINA

Overall: 3-35-3 Home: 0-13-1 (0-9-1 Klöckner) Road: 3-16 (3-16 Fetzer)

9-29-85	L	0-6 H
10-6-85	L	0-6 A
10-13-86	L	0-3 N1
10-31-86	L	0-4 A
10-30-87	L	0-4 N2
10-18-88	L	0-2 A
<u>9-29-89</u>	L	0-3 H
10-20-90	L	0-3 A
10-28-90 ACC	L	0-2 H
9-14-91	L	0-3 H
11-23-91 NCAA	L	1-5 A
9-27-92	L	0-7 A
10-31-92 ACC	L	0-3 N3
10-29-93	L	1-2 H
11-6-93 ACC	L	0-3 N2
10-23-94	L	0-4 A
10-22-95	L	0-3 H
9-29-96	L	0-4 A
11-8-96 ACC	L	2-5 N4
11-2-97	L	0-3 H
10-25-98	L	1-5 A
10-22-99	L	0-2 H
9-1-00	L	1-6 A
11-18-00 NCAA	L	1-2 A
10-25-01	L	1-6 H
10-19-02	L	1-2 A
10-26-03	L	1-3 H
10-17-04	L	1-2 A
11-7-04 ACC	T	1-1 5-4 (2ot) N5
10-6-05	L	1-2 (2ot) A
11-6-05 ACC	L	1-4 N5
10-5-06	L	0-2 H
11-2-07	L	0-1 (ot) A
11-9-07 ACC	T	1-1 ²⁻⁴ (2ot) N6
10-24-08	L	1-5 H
10-17-09	L	1-2 A
10-8-10	L	0-1 (ot) H
9-25-11	W	1-0 (2ot) A
9-16-12	T	2-2 (2ot) H
10-28-12 ACC	w	1-0 A
10-20-13	W	2-0 A
11-7-14 ACC	W	2-0 N5
		h, N.C.; N3- Durham, N.C.;
		, N6-Lake Buena Vista, Fla.

NOTRE DAME

Overall:	3-1-0
Home:	2-1-0 (1-1-0 Klöckner)
Road:	1-0-0 (1-0-0 Alumni)

10-21-89	W	2-0	Н
10-10-13	W	3-2 (2ot)	Η
10-5-14	W	2-1	A
9-24-15	L	1-2 (2ot)	H

Overall: Home: Road:		Klöckner) ODU Socc	cer)
9-29-94	W	4-0	Н
10-23-96	W	3-0	А
9-9-97	W	2-1	Н
9-17-14	W	5-0	Н

3-0

Н

OKLAHOMA First Meeting

9-

<u>9-13-15</u>

PEPPERDINE

Overall: 0-0-1 Road: 0-0-1 (0-0-1 Rokus)

W

9-6-15 T 2-2 (2ot) A

PITTSBURGH

Overall:	3-0-0
Home:	1-0 (0-0 Klöckner)
Road:	2-0-0 (2-0-0 Petersen)

9-22-13	W	3-1	A
<u>11-1-14</u>	W	6-1	Н
10-31-15	W	6-0	Α

RICHMOND

Overall:	9-1-1
Overall.	9-1-1

Home:	6-1-1 (6-1-1 Klöckner)
Road:	3-0 (0-0 Robins)

10-22-86	W	11-0	Α
9-27-98	W	1-0	Η
10-18-00	L	1-4	Η
10-17-01	W	3-0	Α
10-1-02	T	1-1 (2ot)	Η
9-29-03	W	2-1	Α
9-18-05	W	9-0	Η
9-3-10	W	8-0	Η
9-21-11	W	6-0	Η
9-1-13	W	3-0	Η
8-29-14	W	4-0	Η

N1-Fort Belvior, Va.;

VIRGINIA TECH

Overall: 17-3-1 Home: 11-1 (8-1 Klöckner) 5-1 (3-1 Thompson) Road:

10-27-85	W	1-0	Α
11-5-86	W	2-0	Н
10-14-87	W	8-0	Н
<u>11-2-88</u>	W	5-1	Н
10-20-94	W	5-0	Н
10-4-95	W	6-1	Α
9-24-96	W	1-0	Н
10-20-04	W	3-0	Н
11-3-04 ACC	W	8-0	N1
<u>10-13-05</u>	W	4-0	Α
10-12-06	W	2-1	Н
10-18-07	W	2-0	Н
10-9-08	L	0-1	Α
11-7-08 ACC	T	1-1 1-2 (2ot)	N1
9-30-09	L	0-2	Н
9-23-10	W	3-0	Α
10-20-11	W	4-0	Н
11-20-11 NCAA	W	4-0	Н
<u>10-21-12</u>	W	5-0	Α
10-31-13	W	2-0	Н
11-8-13 ACC	L	2-4	N1
10-26-14	W	2-0	Α
N1-Cary, N.C.			

ALL-TIME SERIES RECORDS

Opponent	W-L-T	Win Pct.	GF	GA	Years
Alabama	1-0-0	1.000	3	0	2014
American	3-0-0	1.000	10	4	1992-2009
Arkansas	2-0-0	1.000	4	1	1991-1992
Army	1-0-0	1.000	2	0	2008
Arizona	2-0-0	1.000	8	1	2007-2009
Arizona State Auburn	1-0-1	.750	4 1	1 2	2009-2011
Barry	0-1-1 0-1-0	.250 .000	1	2	2001-2008 1987
Berry	0-1-0 1-1-0	.500	4	2	1907
Boston College	6-7-2	.429	24	22	1985-2015
Boston University	1-0-0	1.000	3	0	2010
Brigham Young	1-0-0	1.000	3	2	2001
Brown	2-0-0	1.000	7	2	1993-1994
California	1-0-0	1.000	3	2	1995
Cal Poly	1-0-0	1.000	2	0	2015
Cal State Fullerton	1-0-0	1.000	2	1	2005
Central Florida Charlotte	0-1-0 1-0-0	.000 1.000	0 5	2 0	1988 1995
Cincinnati	6-0-1	.929	5 21	5	1995
Clemson	15-10-1	.563	49	26	1994-2015
Colgate	2-0-0	1.000	9	0	1996-2010
Colorado	1-0-0	1.000	4	0	2007
Colorado College	1-0-0	1.000	1	0	1992
Connecticut	3-2-0	.600	6	3	1990-2010
Creighton	1-0-0	1.000	3	1	1992
Dartmouth	3-0-0	1.000	8	2	2002-2008
Dayton	4-0-3	.786	15	8	1987-2005
Delaware	3-0-0	1.000	16	2	1996-2015
Drexel	1-0-0	1.000	4	0	2011
Duke	21-12-7	.603	61	48	1988-2015
East Carolina Elon	1-0-0 1-0-0	1.000 1.000	4 2	0 1	2004 1987
Florida	1-0-0	.375	2 5	6	1987
Florida State	19-6-5	.5/5 .714	47	27	1995-2015
Fresno State	1-0-0	1.000	3	0	1999
George Mason	11-8-3	.568	34	27	1985-2012
George Washington	13-1-0	.929	41	12	1985-2000
Georgetown	1-0-0	1.000	1	0	2013
Georgia	2-0-1	.833	5	2	1998-2008
Hartford	3-2-0	.600	7	5	1987-2000
Harvard High Point	3-0-0 1-0-0	1.000 1.000	6 8	0 0	1994-2015 2014
Hofstra	2-0-0	1.000	o 10	1	2014 2009-2014
James Madison	21-1-2	.920	70	19	1990-2012
Kansas	1-0-0	1.000	4	0	1997
Kentucky	1-1-0	.500	8	2	1994-2014
La Salle	1-0-0	1.000	4	1	2012
Lehigh	1-0-0	1.000	3	0	2010
Liberty	12-0-0	1.000	57	1	2001-2012
Long Island	1-0-0	1.000	2	0	2011
Louisville	2-0-0	1.000	3	1	2014-2015
Loyola (Md.) Marshall	3-0-0 1-0-0	1.000 1.000	10 3	2 0	1997-2008 2014
Mary Washington	1-0-0	1.000	2	0	1987
Maryland	29-5-4	.816	107	30	1989-2013
UMBC	2-0-0	1.000	19	1	1988-1995
Massachusetts	2-1-0	.667	5	2	1989-1990
Miami (Fla.)	10-1-1	.875	26	3	2004-2014
Michigan	1-0-0	1.000	2	1	2013
Michigan State	1-1-0	.500	4	2	1993-1994
Mississippi	1-0-0	1.000	3	0	2001
New Hampshire North Carolina	5-0-0	1.000	18	2	1988-1993
North Carolina UNC Greensboro	4-35-3 6-0-0	.131 1.000	25 25	124 3	1985-2014 1988-2000
UNC-Wilmington	0-0-0 3-0-0	1.000	12	0	2012-2015
NC State	25-12-1	.662	12 84	40	1985-2015
Northwestern	1-0-0	1.000	5	0	1995
Notre Dame	3-1-0	.750	8	5	1989-2015
Oakland	1-0-0	1.000	2	0	1999
Ohio State	0-2-0	.000	2	4	2003-2010
Oklahoma		-first meeting			
Old Dominion	5-0-0	1.000	17	1	1994-2015
Oregon State	0-1-0	.000	0	2	1999

Opponent	W-L-T	Win Pct.	GF	GA	Years
Penn State	3-7-1	.318	24	27	1997-2013
Pepperdine	0-0-1	.000	2	2	2015
Pittsburgh	3-0-0	1.000	15	2	2013-2015
Portland	2-0-1	.833	4	1	1997-1999
Princeton	2-0-0	1.000	5	1	1997-1998
Providence	2-0-0	1.000	7	0	1989-1994
Radford	8-2-1	.773	37	10	1985-2012
Randolph-Macon	2-0-0	1.000	9	0	1986-1987
Rhode Island	1-0-0	1.000	6	0	2005
Richmond	9-1-1	.864	49	6	1998-2014
Roanoke	1-0-0	1.000	6	0	1985
Rutgers	4-3-0	.571	19	10	1986-2014
St. Bonaventure	1-0-0	1.000	7	1	2005
Saint Francis (Pa.)	1-0-0	1.000	5	0	2013
St. John's	1-0-1	.750	2	1	2009-2011
Saint Joseph's	1-0-0	1.000	7	0	2002
St. Mary's (Calif.)	1-0-0	1.000	6	0	1990
Samford	1-0-0	1.000	3	1	2014
Santa Clara	4-2-1	.643	12	5	1991-2013
Seton Hall	2-1-0	.667	7	1	2006-2013
South Carolina	2-0-0	1.000	8	2	2004-2010
Southern Methodist	4-1-0	.800	12	7	1989-2012
Stanford	2-3-0	.400	8	11	1989-2007
Syracuse	3-0-0	1.000	14	0	2006-2015
Temple	1-0-0	1.000	8	1	2002
Tennessee	4-2-0	.667	13	6	1998-2014
Texas	2-0-0	1.000	7	0	2010-2012
Texas A&M	2-1-0	.667	6	3	1988-2014
Towson State	1-0-0	1.000	6	0	1994
Tulane	1-0-0	1.000	6	1	1998
UAB	2-0-0	1.000	3	1	2000-2002
UCLA	3-4-2	.375	13	19	1995-2015
USC	1-0-1	.750	3	0	2002-2003
Vanderbilt	1-1-0	.500	6	4	1985-1998
Vermont	1-0-0	1.000	6	0	2006
Villanova	7-2-2	.727	25	8	1985-2014
VCU	4-0-1	.900	19	3	1996-2013
Virginia Tech	18-3-1	.200 .841	71	11	1990-2015 1985-2014
Wake Forest	17-7-3	.673	48	22	1994-2015
Washington	1-0-0	1.000	4	2	1994-2015
Washington State	1-0-0	.750	3	0	2011
West Chester	1-0-1	1.000	3	0	1985
West Virginia	9-3-2	.714	5 19	12	2001-2011
William & Mary	9-3-2 16-9-2	.630	34	26	1985-2008
Winding	3-2-0	.600	54 8	20 6	1985-2008
Wisconsin WisMilwaukee	3-2-0 1-0-0	1.000	o 5	2	1969-1994
	1-0-0 1-0-0	1.000	5 6	2	1995
Wright State OVERALL	1-0-0 449-169-6		o 1581	684	
OVERALL	449-109-0	./00	1301	004	(31 years)

2016 Opponents in Bold