

FIVE NATIONAL CHAMPIONSHIPS • 64 FIRST-ROUND DRAFT PICKS • 35 CONSENSUS ALL-AMERICANS • IT'S ALL ABOUT THE U



Saturday, October 24, 2020 8 p.m. ET | ACC Network Miami Gardens, Fla. Hard Rock Stadium (64,767)

SCHEDULES

MIAMI (4-1)

SEPTEMBER (3-0)

S 10	UAB	Hard Rock Stadium	W, 31-14
S 19	at #18/#16 Louisville*	Louisville, Ky.	W, 47-34
S 26	Florida State*	Hard Rock Stadium	W, 52-10

OCTOBER (1-1)

0 10	at #1/#1 Clemson*	Clemson, S.C.	L, 42-17
0 17	Pittsburgh*	Hard Rock Stadium	W, 31-19
0 24	Virginia*	Hard Rock Stadium	8 p.m.

NOVEMBER (0-0)

N 6	at NC State*	Raleigh, N.C.	7:30 p.m
N 14	at Virginia Tech*	Blacksburg, Va.	TBA
N 21	Georgia Tech*	Hard Rock Stadium	TBA
N 28	at Wake Forest*	Winston-Salem N.C	TRΔ

DECEMBER (0-0)

D 5 North Carolina* Hard Rock Stadium TBA

VIRGINIA (1-3)

SEPTEMBER (1-0) S 26 Duke*

осто	<u>BER</u> (0-3)		
03	at Clemson*	Clemson, S.C.	L, 23-41
0 10	NC State*	Charlottesville, Va.	L, 21-38
0 17	at Wake Forest*	Winston-Salem, N.C.	L, 23-40
0 24	at Miami*	Hard Rock Stadium	8 p.m.
0 31	North Carolina*	Charlottesville, Va.	TBA

Charlottesville, Va.

W, 38-20

NOVEMBER (0-0)

N 7	Louisville*	Charlottesville, Va.	TBA
N 21	Abilene Christian	Charlottesville, Va.	TBA
N 28	at Florida State*	Tallahassee, Fla.	TBA

DECEMBER (0-0)

D 5	Boston College*	Charlottesville, Va.	TBA
D 12	at Virginia Tech*	Blacksburg, Va.	TBA

airwaues



Television (ACC Network)

- Dave O'Brien (play by play)
- Tim Hasselbeck (color)
- Katie George (sidelines)



Flagship Radio (560 WQAM)

- Joe Zagacki (play-by-play)
- Don Bailey, Jr. (color) Josh Darrow (sidelines)
- Spanish Radio (Unanimo Deportes)

- Alfredo Alvarez (play-by-play)
- . Jose Martinez (color)

Game SIX



#11/#11 MIAMI HURRICANES (4-1, 3-1 ACC)

HEAD COACH: Manny Diaz (Florida State, 1995) | CAREER: 10-8 (second season) | AT MIAMI: 10-8 (second)



VIRGINIA CAVALIERS (1-3, 1-3 ACC)

HEAD COACH: Bronco Mendenhall (Oregon State, 1987) | **CAREER**: 125-73 (16th season) | **AT UVA**: 26-30 (fifth)

THE GAME

- Coming off a 31-19 win over Pittsburgh last time out, the #11/#11 Miami Hurricanes continue their second season under head coach Manny Diaz with a home matchup vs. Virginia. Kickoff for the contest - Miami's second straight home game - is set for 8 p.m. from Hard Rock Stadium.
- The matchup will be broadcast on ACC Network with Dave O'Brien (pxp), Tim Hasselbeck (color) and Katie George (sidelines) on the call. Joe Zagacki (pxp) and Don Bailey, Jr. (color) are in the 560 WQAM radio booth for their 19th season together, while Josh Darrow will handle the sideline duty. In addition to the broadcast on 560 WQAM, Alfredo Alvarez (pxp) and Joe Martinez (color) will carry the game on Unanimo Deportes 990AM.
- In conjunction with the Miami Dolphins and Hard Rock Stadium, Miami Hurricanes football games will have a maximum of 13,000 fans this year.

THE SEDIES

- Saturday's game vs. Virginia is the 18th matchup in the history of the series; UM leads the series 10-7, including a 6-2 lead in games played in Miami.
- The ACC Coastal foes have met every year since 2004, and Miami has won four of the last five meetings overall and four straight in Miami Gardens.
- In last year's matchup at Hard Rock Stadium, a stout defensive performance helped lead the Hurricanes to a 17-9 win over then-#19/#20 Virginia.

THE HURRICANES

- Miami returns 11 starters and 39 letterwinners from a team that finished in the 2019 Walk-On's Independence Bowl in Manny Diaz's first year as coach.
- Miami was ranked #11 in the latest Amway Coaches Poll and #11 in the Associated Press top 25, released Oct. 18 a rise from its previous rankings of #12 by the coaches and #13 by AP. Miami's #7/#7 rankings from Oct. 4 marked UM's highest position in the polls since November 26, 2017.
- Last time out on Oct. 17, the Hurricanes bounced back with a 31-19 win over Pittsburgh at Hard Rock Stadium. Miami was led by four touchdown passes from QB D'Eriq King and four tackles for loss from DE Quincy Roche in the team's third straight win over the Panthers. Pitt totaled just 22 rush yards.
- Miami became the first school to participate in the game selected for the site of ESPN College GameDay three times in the first five weeks of the year in the show's history; UM, who is 15-9 in games selected for GameDay site, was picked for games versus Louisville, Florida State & Clemson this fall.
- QB D'Eriq King, who has picked up ACC Quarterback of the Week honors after two of his five games, has thrown for 1,079 yards and 10 touchdowns while adding 273 rushing yards and two rushing scores. One of the nation's most electrifying players, King is a Heisman Trophy candidate at The U.
- On July 27, Diaz named King Miami's starting quarterback for the season. King, who announced his decision to transfer to Miami in January 2020. compiled 82 total touchdowns, 4,925 passing yards and 1,421 rushing yards during his 22 starts at Houston. He has 7,698 career yards of total offense.
- Diaz, who was the defensive coordinator for the Hurricanes from 2016-2018, retooled Miami's offensive staff this past offseason, hiring Rhett Lashlee as offensive coordinator from Southern Methodist. He also added wide receivers coach Rob Likens, who spent 2019 as offensive coordinator at Arizona State, and offensive line coach Garin Justice, who was offensive coordinator at UNLV. Diaz also added UM legend Ed Reed as Chief of Staff.

On offense, Virginia is led by QB Brennan Armstrong (596 passing yards, 5 passing touchdowns) and RB Wayne Taulapapa (245 rushing yards, 3 rushing TDs). On defense, the Cavs are paced by Zane Zandier (37 total tackles, 3.0 tackles for loss) and Noah Taylor (5.5 tackles for loss, 2.5 sacks).

QUICH HITS

MIAMI FACES OFF VS. CAVS IN PRIMETIME

- #11/#11 Miami hosts Virginia in the second of back-to-back home games at Hard Rock Stadium. The Oct. 24 matchup is slated for 8 p.m. on ACC Network - Miami's fifth primetime game in six games so far this
- The Hurricanes have a narrow 10-7 lead in the all-time series, but have won four of the last five matchups overall dating back to 2015 and have not lost to the Cavaliers at Hard Rock Stadium since 2011.
- Miami is looking to continue its strong start to 2020: with a win Saturday, UM would have five wins in its first six games for the third time in the last four seasons.

A NEW 'KING' IN CORAL GABLES: D'ERIQ

- Redshirt senior D'Eriq King is slated for the sixth start of his Miami career on Saturday against Virginia; he was named Miami's starting quarterback by head coach Manny Diaz in late July.
- In his fifth start for Miami on Oct. 17 against Pittsburgh, King totaled a seasonhigh four passing touchdowns in a 31-19 win over the Panthers.
- King spent the first four seasons of his career at Houston before electing to transfer for his final year of eligibility; the Manyel. Texas native was selected to the watch lists for the Davey O'Brien Award and the Maxwell Award this preseason.

DIAZ RETOOLS, ADDS ED REED TO STAFF

- . Head coach Manny Diaz hired Ed Reed as the University of Miami's chief of staff this past spring, adding the former College and Football Pro Hall of Famer to the program. Reed will serve in an advisory role to Diaz and assist in several different areas.
- Diaz also retooled Miami's offensive staff, hiring offensive coordinator Rhett Lashlee from SMU, where he led the Mustangs to unprecedented offensive success there.
- . Joining Lashlee on Miami's offensive staff were WR coach Rob Likens, who spent last vear as offensive coordinator at Arizona State, and OL coach Garin Justice, who was offensive coordinator at UNLV in 2019.



TENTATIVE MIAMI WEEK SEVEN MEDIA SCHEDULE								
SUNDAY	MONDAY	TUESDAY	WEDNESDAY	THURSDAY	FRIDAY	SATURDAY		
No designated period of access or availability	7 a.m.: Manny Diaz on WQAM's "The Joe Rose Show" 1 p.m head coach Manny Diaz press conference 1:30 p.m offensive coordinator Rhett Lashlee press conference 1:45 p.m defensive coordinator Blake Baker press conference	11:30 a.m.: Student- athletes post-practice 6-8 p.m.: Manny Diaz, assistant coaches and players on WQAM's "Hurricane Hotline"	11:30 a.m.: Head coach Manny Diaz & student- athletes post-practice	No designated period of access or availability	No designated period of access or availability	Miami vs. Virginia -8 p.m ACC Network, 560 WQAM, Unanimo Deportes, WVUM		

athletics communications

MIAMI ATHLETICS COMMUNICATIONS STAFF

Carter Toole (senior associate AD)

Cell: 615-598-8540

Email: carter.toole@miami.edu

Twitter: @CanesCarter

Camron Ghorbi (primary media relations contact)

Cell: 786-877-7329

Email: c.ghorbi@miami.edu

Twitter: @CamronGhorbi

David Villavicencio (secondary contact / credentials)

Cell: 786-999-3739

Email: davidv@miami.edu

Twitter: @dvillavicencio6



Website: www.MiamiHurricanes.com

Twitter: @MiamiHurricanes | @CanesFootball

Mailing Address: 5821 San Amaro Drive, Coral Gables, FL

Game Day Experience



- · All media credential requests should be made through David Villavicencio, associate director of communications.
 - Written media attending games at Hard Rock Stadium should take the press elevator to the "2M" level.
 - All media interviews will be conducted via Zoom until further notice.
- The University of Miami athletics communications staff reserves the right to revoke any and all media credentials.

QUICHFACTS

Location Coral Gables, Fla. **Enrollment** 17,021 **Founded** 1925 First Year of Football 1926 Nickname Hurricanes Colors Orange (PMS 1665), Green (PMS 3435) and White President Dr. Julio Frenk **Director of Athletics** Blake James **Faculty Athletics Representative** Dr. Marvin Dawkins Conference / Division Atlantic Coast Conference / Coastal Stadium / Capacity Hard Rock Stadium / 64,767 **Ticket Office Phone** 1-800-GO-CANES

COACHING STAFF

Head Coach Manny Diaz Record at Miami 10-8 (second season) **Career Record** 10-8 (second season) Offensive Coordinator / Quarterbacks Rhett Lashlee **Defensive Coordinator / Inside Linebackers** Blake Baker Co-Defensive Coordinator / Safeties Ephraim Banda Assistant Coach / Offensive Line Garin Justice Special Teams Coordinator / Strikers Jonathan Patke Assistant Head Coach / Defensive Line Todd Stroud Assistant Coach / Cornerbacks Mike Rumph Assistant Coach / Running Backs Eric Hickson Assistant Coach / Tight Ends Stephen Field Assistant Coach / Wide Receivers Rob Likens **Graduate Assistant / Defense** Michael Forman Graduate Assistant / Defensive Line Jake Swalley **Graduate Assistant / Offense** Benedick Hyppolite **Graduate Assistant / Offensive Line** Steve Hashemi Senior Quality Control Analyst / Offense Jonathan Brewer Senior Quality Control Analyst / Offense Telly Lockette Senior Quality Control Analyst / Defense Michael Zuckerman Quality Control Analyst / Defense Jesse Byrd **Quality Control Analyst / Offense** Kyle Cooper Quality Control Analyst / Offense Jesse Stone **Quality Control Analyst / Special Teams** Danny Kalter

FIELD

PCESS BOH

Manny Diaz Mike Rumph

Rhett Lashlee Blake Baker Ephraim Banda Jonathan Patke Todd Stroud Stephen Field Garin Justice Eric Hickson Rob Likens



B4THE NUMBERS

-941

Miami leads the ACC and ranks No. 13 nationally in red zone offense, connecting for a .941 scoring clip inside the red zone.

3

The Hurricanes became just the second FBS team (South Alabama) in history to block three field goals in a single game on Oct. 10, managing the feat at No. 1 Clemson.

9.8

The Hurricanes, who ranked No. 4 in FBS and led the ACC with an average of 8.3 tackles for loss per game last year (108 total), are tied for fifth in FBS with an average of 9.8 TFLs per game this fall.

18

QB D'Eriq King is one of just 18 quarterbacks in FBS with double digit touchdown passes this season (10); he is tied for second in the ACC.

Miami led all ACC programs with 31 former players on active NFL 53-man rosters entering Week 1 of the 2020 NFL season.

46.35

Thanks to the stellar work of Ray Guy Award candidate Lou Hedley, Miami ranks No. 2 in the nation in net punting, averaging a whopping 46.35 net yards per punt.

300

The charm of Turnover Chain 4.0 weighs 300 grams. There are 1,400 sapphire stones in the "U" - half green and half orange. The state of Florida portion of the charm has 1,900 white sapphires.

#11/#11 MIAMI HOSTS VIRGINIA IN PRIMETIME AT HARD ROCK STADIUM

- #11/#11 Miami (4-1, 3-1 ACC) finishes off a home back-to-back with a matchup against Virginia (1-3, 1-3 ACC) on Oct. 24 at Hard Rock Stadium; kickoff for the game is slated for 8 p.m. on ACC Network.
- Miami has a narrow 10-7 lead in the previous 17 meetings, but has won four of the last five overall against Virginia and four straight at home; UM has not lost to Virginia in Miami Gardens since 2011.
- In Virginia's last trip to Hard Rock Stadium in 2019, Miami topped the then-No. 19 Cavaliers, 17-9.
- With an adjusted 2020 slate due to COVID-19, Miami played just one nonconference game and had 10 ACC games scheduled; after its game versus Virginia, Miami has an open date scheduled for Oct. 31.
- For the season, it was determined that the two teams with the best ACC record of the 15 members for 2020 will play in the ACC Championship Game; there is no Atlantic or Coastal Division for this fall.
- Saturday's game will represent the Hurricanes' seventh ever time playing on ACC Network, which debuted last fall; Miami is 4-2 in games all-time on ACC Network, including 4-1 in home games.
- Saturday's game will be broadcast live by 560 WQAM "The Joe" and Unanimo Deportes 990 AM.

A LOOK BACK: MIAMI TOPS PITTSBURGH FOR THIRD STRAIGHT YEAR

- Last time out, Miami got back to its winning ways with a 31-19 home victory over Pittsburgh on Oct. 17.
- QB D'Eriq King threw a season-high four touchdown passes in the victory, including two to TE Will **Mallory**. He threw for 222 yards and completed 16 of 31 passes on the day with two interceptions.
- UM's defense held Pittsburgh to just 22 total rushing yards and 300 yards of total offense in the win.
- DE Quincy Roche was among Miami's top defensive performers in the win, finishing with a seasonbest seven tackles including a game-high four tackles for loss. He also forced and recovered a fumble.
- DL Jared Harrison-Hunte had two tackles for loss and a sack, while S Gurvan Hall had eight tackles.
- P Lou Hedley had one of his most outstanding performances, averaging 51.7 yards on six punts with a season-long 60 yarder - the best single-game average (six punt minimum) by a Hurricane since 2007.
- Roche (Defensive Lineman of the Week) & Hedley (Specialist of the Week) were honored by the ACC.

NEW KING IN CORAL GABLES: D'ERIQ A HEISMAN CANDIDATE AT THE U

- QB D'Eriq King was announced as Miami's starting quarterback by head coach Manny Diaz on July 27. King transferred to Miami in January for his final year of eligibility after four years at Houston.
- King, who totaled 6.346 yards of offense at UH, entered 2020 with an FBS record of 15 straight games with at least one passing and one rushing TD; he broke Tim Tebow's record (14) at Houston.
- Though his FBS record streak came to an end at 16 games in Miami's win over Louisville, King has 857 passing yards and 241 rushing yards in five starts; he has 12 total touchdowns with 10 passing TDs.
- King was named ACC Quarterback of the Week, a Manning Award Star of the Week, Maxwell Award Offensive Player of the Week and Earl Campbell Tyler Rose Award Player of the Week after Miami's win against Louisville. He was named ACC Quarterback of the Week after the win over Florida State.
- King had a prolific career with the Cougars, totaling 82 total touchdowns (50 passing, 28 rushing, three receiving, one kickoff return), 4,925 passing yards and 1,421 rushing yards in just 22 starts.
- King, who split time at wide receiver and guarterback as a true freshman with the Cougars in 2016, became the first player in school history to throw a touchdown, catch a touchdown and return a kickoff for a touchdown in the same game when he managed the feat for Houston at Texas State.
- The Manvel, Texas native was named to the watch list for the Maxwell Award (nation's most outstanding player) and Davey O'Brien Award (nation's top guarterback) during the 2020 preseason.

D'Eriq King in 2020:

Opponent	Pass Comp.	Pass Att.	Pass Yards	Pass TDs	INTs	Rush Att.	Rush Yards	Rush TDs	Total Yards
UAB	16	24	144	1	0	12	83	1	227
at Louisville	18	30	325	3	0	8	9	0	334
Florida State	29	40	267	2	0	8	65	0	332
at Clemson	12	28	121	0	2	14	84	1	205
Pittsburgh	16	31	222	4	2	11	32	0	254
Virginia									

at NC State

at Va Tech

Ga Tech

at Wake

North Carolina



"BREAK OUT THE CHAIN AGAIN!" TURNOVER CHAIN IS BACK FOR 2020

- When CB **Al Blades, Jr.**, intercepted a pass in the second quarter of a road win over Louisville on Sept. 19, fans across the country awaited the unveil of the newest turnover chain - version 4.0 for 2020.
- The chain, which previously featured a charm in the shape of the iconic 'U' (2017), Sebastian the lbis (2018), and the notorious '305' Miami area code (2019), showcases a charm with the famous school logo inside the state of Florida. The charm weights 300 grams while the chain is 30 inches in length.
- Since the unveiling of Miami's now infamous turnover chain in 2017, Miami led all of Power-5 with an average of 1.95 turnovers forced per game from 2017-2019. The Hurricanes were tied with Wisconsin for No. 1 among all Power-5 teams with 76 turnovers forced over the span, including 20 last season.

Turnover Chain 4.0: Who Wore It, Where, When and Why? A Breakdown of Miami's Turnovers in 2020

Date	Player	Opponent	Turnover	Quarter (Time Left)
Oct. 17	Quincy Roche	Pittsburgh	fumble recovery	3rd (6:21)
Oct. 10	Gilbert Frierson	at Clemson	fumble recovery	3rd (12:34)
Sept. 26	Bubba Bolden	Florida State	interception	4th (14:13)
Sept. 26	Al Blades, Jr.	Florida State	interception	3rd (5:36)
Sept. 26	Jaelan Phillips	Florida State	interception	2nd (11:21)
Sept. 19	Zach McCloud	at Louisville	fumble recovery	4th (1:01)
Sept. 19	Amari Carter	at Louisville	fumble recovery	2nd (0:00)
Sept. 19	Al Blades, Jr.	at Louisville	interception	2nd (1:36)

Turnover Chain 3(05): Who Wore It, Where, When and Why? A Breakdown of Miami's Turnovers in 2019

Date	Player	Opponent	Turnover	Quarter (Time Left)
Dec. 27	Gilbert Frierson	Louisiana Tech	interception	4th (12:15)
Nov. 30	Nesta Jade Silvera	at Duke	fumble recovery	3rd (1:59)
Nov. 9	Al Blades, Jr.	Louisville	interception	4th (13:02)
Nov. 9	Jimmy Murphy	Louisville	fumble recovery	3rd (7:56)
Nov. 9	DJ Ivey	Louisville	interception	2nd (0:43)
Nov. 2	Gurvan Hall, Jr.	at FSU	interception	4th (3:16)
Nov. 2	Bubba Bolden	at FSU	interception	3rd (13:29)
Oct. 26	DJ Ivey	at Pittsburgh	interception	2nd (14:09)
Oct. 26	Gurvan Hall, Jr.	at Pittsburgh	fumble recovery	1st (1:18)
Oct. 26	DJ Ivey	at Pittsburgh	interception	1st (8:31)
Oct. 19	Shaq Quarterman	Georgia Tech	fumble recovery	4th (8:46)
Oct. 11	Trajan Bandy	Virginia	fumble recovery	3rd (6:28)
Sept. 21	Al Blades, Jr.	Central Michigan	interception	4th (0:06)
Sept. 21	Pat Bethel	Central Michigan	fumble recovery	2nd (6:22)
Sept. 21	Greg Rousseau	Central Michigan	fumble recovery	1st (1:02)
Sept. 14	Rob Knowles	Bethune-Cookman	fumble recovery	2nd (0:16)
Aug. 24	Romeo Finley	Florida	interception	4th (4:20)
Aug. 24	Amari Carter	Florida	interception	4th (13:19)
Aug. 24	Shaq Quarterman	Florida	fumble recovery	2nd (11:41)
Aug. 24	Scott Patchan	Florida	fumble recovery	2nd (13:18)

From 2017 (the first year of the Turnover Chain) through Week 4 of 2020:

Turnovers Forced by Power 5 Teams (Overall)	Turnovers Per Game Forced by Power 5 Teams (Per Game)
1) Miami - 82	1) Miami - 1.95
2) Syracuse - 78	2) Syracuse - 1.95
3) Clemson - 77	3) Iowa - 1.90
4) Alabama - 77	4) Oregon - 1.88
5) Wisconsin - 76	5) Wisconsin - 1.85

TURNOVER CHAIN 4.0: OFFICIAL SPECS, INFORMATION & INSPIRATION

- The state of Florida "U" charm weighs 300 grams, while the chain itself weighs two kilograms and is about 30 inches long. There are 1,400 sapphire stones in the "U" and 1900 in the state of Florida. The chain took three months to complete, and was designed by famed jeweler Anthony "AJ the Jeweler" Machado - he designed the first three versions of the Turnover Chain and Touchdown Rings.
- Inspired by legendary coach Howard Schnellenberger's 'State of Miami' recruiting plan, the only three counties in the state featuring Miami colors are Dade County, Broward County & Palm Beach County.

LIFEINTHEACC

2020 STANDINGS

Team	C	onf.	0\	/erall
Clemson	4-0	1.000	5-0	1.000
Notre Dame	3-0	1.000	4-0	1.000
NC State	4-1	.800	4-1	.800
Miami	3-1	.750	4-1	.800
North Carolina	3-1	.750	3-1	.750
Virginia Tech	3-1	.750	3-1	.750
Boston College	2-2	.500	3-2	.600
Georgia Tech	2-2	.500	2-3	.400
Pittsburgh	2-3	.400	3-3	.500
Wake Forest	1-2	.333	2-2	.500
Florida State	1-3	.250	2-3	.400
Virginia	1-3	.250	1-3	.250
Syracuse	1-3	.250	1-4	.200
Duke	1-5	.166	1-5	.166
Louisville	0-4	.000	1-4	.200

2020 ACC PRESEASON POLL

(First place votes in parenthesis)

- Clemson (132) 2008
- Notre Dame (2) 1824
- North Carolina 1682 3.
- Louisville 1434
- 5. Virginia Tech - 1318
- 6. Miami - 1280
- 7. Florida State - 1177
- 8. Pittsburgh - 1132
- 9. Virginia - 994
- Wake Forest 659 10
- NC State 634
- Duke 618 12.
- 13. Boston College - 532
- Syracuse 449 14.
- Georgia Tech 339



2020 SCOLIUG DLINES

Opponent	Plays	Yards	Time	Result
UAB	4	75	1:36	TD
UAB	6	64	2:16	TD
UAB	11	66	4:45	FG
UAB	7	71	2:17	TD
UAB	7	75	2:42	TD
at Louisville	5	75	1:51	TD
at Louisville	11	86^	3:39	TD
at Louisville	6	34	0:59	FG
at Louisville	7	21	2:08	FG
at Louisville	1	75	0:13	TD
at Louisville	1	75	0:11	TD
at Louisville	8	37	2:50	FG
at Louisville	9	38	2:58	FG
at Louisville	3	45	1:44	TD
Florida State	13	75	5:07	TD
Florida State	15%	79	4:53	TD
Florida State	3	57	0:59	TD
Florida State	3	52	1:04	TD
Florida State	11	70	4:49	TD
Florida State	8	38	0:44	FG
Florida State	12	80	5:39	TD
Florida State	9	67	4:33	TD
at Clemson	7	55	3:07	FG
at Clemson	9	71	4:18	TD
Pittsburgh	3	45	0:55	TD
Pittsburgh	11	45	3:35	TD
Pittsburgh	6	75	1:47	TD
Pittsburgh	2	38	0:41	TD
Pittsburgh	14	65	7:11 !	FG

% - Most Plays | ^ - Most Yards | ! - Most Time

TOUCHDOWN RINGS ARE BACK, HAVE COME OUT OFTEN EARLY IN 2020

- When RB **Cam'Ron Harris** took a 4th-and-1 carry 66 yards in the first quarter of Miami's win over UAB, a familiar jewelry made its season debut on the Miami sidelines: the Touchdown Rings, version 2.0.
- Also designed by famous Miami-based jeweler Anthony Machado, the Touchdown Rings are made of orange and green sapphires and contain 829 stones. The rings weigh 100 grams combined.
- The rings, which took roughly three months to complete, spell out the words "THE CRIB" when held
 together an homage to a quote from Broward County-born DL Nesta Jade Silvera, who, on National
 Signing Day 2018, asked, "Why not make the crib great?" in announcing his decision to sign with the
 Hurricanes. Miami's coaching and recruiting staffs rallied behind Silvera's proclamation on NSD '18.

SOUTH FLORIDA SUN SENTINEL (Feb. 16, 2018) — On National Signing Day, Nesta Silvera walked onto the stage at American Heritage in Plantation with a handful of his teammates, three of whom — like him — were among the most highly recruited high school football prospects in the nation.

And on that stage, in the spotlight cast by ESPN, Silvera smiled and uttered a phrase that thrilled the Miami coaching staff and immediately endeared him to the Hurricanes fan base.

"Why not make the crib great?" Silvera responded when asked why he'd just signed with Miami while three of his Heritage teammates had chosen to attend Florida, Alabama and Georgia. "I could go to Tuscaloosa, I could go to Gainesville, I could go to Tallahassee and make those schools great. Why not make the crib great?"

In Coral Gables, Hurricanes coaches cheered his words — and shared that celebratory video on social media. Across South Florida, Miami fans latched on to a new rallying cry and Silvera, almost immediately, became the bright spot on a day when the Hurricanes weren't able to sway a few of their late recruiting targets.

BOLDEN BREAKING OUT IN SECONDARY AS A TOP DEFENSIVE PERFORMER

- One of Miami's top defenders this season has been S Bubba Bolden, who has has started three of five
 games and who leads the Hurricanes with 33 tackles this season. He has also added four tackles for loss.
- Bolden, who had 11 total tackes in an injury-shortened 2019 season, was named ACC Defensive Back of the Week and Jim Thorpe Award Player of the Week after a standout game against Louisville on Sept. 19.
- Bolden matched his 2019 season tackle total with a career-high 11 vs. UofL and added a forced fumble.
- In Miami's game at #1 Clemson (Oct. 10), Bolden totaled 10 tackles, two blocked field goals and a forced fumble. He won his second ACC Defensive Back of the Week Award for his performance against the Tigers.

WREAKING HAVOC: ACC POTW ROCHE ANCHORING DISRUPTIVE D-LINE

- Despite the decision of Gregory Rousseau to opt out of 2020, Miami has a pair of talented book ends on
 the defensive line in redshirt junior Jaelan Phillips and redshirt senior Quincy Roche. Those two ends
 start outside of interior linemen Nesta Jade Silvera, a first-year starter for Miami, and returner Jon Ford.
- No player in FBS has more tackles for loss than Roche (9.5), who is tied for the FBS lead in total TFLs.
- The four starting defensive linemen combined for a disruptive opener, totaling 13 total tackles, 2.5 tackles for loss, three quarterback hurries and one sack. Silvera led the way with five total tackles against UAB.
- Though both ends had never suited up for Miami, Phillips was previously ranked the No. 1 recruit in the
 country out of high school and spent the first two years of his career at UCLA. He redshirted 2019 while
 recovering from multiple ankle injuries and a wrist injury suffered during a car accident on his scooter.
- Roche was named the American Athletic Conference Defensive Player of the Year in 2019. Roche was
 ranked among the FBS leaders in sacks and tackles for loss in 2019; he is tied for second in the ACC with
 5.5 TFLs. Last time out, Phillips had the first interception of his career in the win over Florida State.

HEDLEY, BORREGALES MAKE UP TOP SPECIAL TEAMS DUO IN ALL OF FBS

- Miami has been bolstered in the early going by arguably the best punter / kicker combination in the country: P Lou Hedley, in his second season with the Hurricanes, and K Jose Borregales, in his first year.
- Thanks to the stellar work of Ray Guy Award candidate Hedley, Miami ranks No. 2 in the nation in net punting, averaging a whopping 46.35 net yards per punt. Hedley was named to the Ray Guy watch list.
- Borregales, who is second among ACC kickers with 45 points this season (eight field goals, 21 XPs), is
 a perfect 8-for-8 on field goal attempts and was named ACC Specialist of the Week after a standout
 performance against Louisville where he tied the UM record with a 58-yard field goal and went 4-for-4.
- Hedley ranked No. 26 in FBS in punting in his first year at The U (2019), averaging 43.9 yards per punt.
- Borregales ranks No. 2 in FBS in career field goals made with 58, trailing only Jake Verity of ECU (69).



- Last time out. Miami continued its undefeated start to the 2020 season with a 52-10 thumping of rival Florida State on Sept. 26; the 52 points were the most ever scored by Miami against FSU.
- Miami scored 38 points in the first half of the game the most ever by either team in one half in the rivalry's history. The 35-point deficit was Florida State's second biggest ever halftime deficit in program history, while the 50-point performance was the first by either team in the rivalry's history
- QB **D'Eriq King** threw for 267 yards and two touchdown passes in the win, while Miami's rushing attack totaled 200 yards and four touchdowns - including a pair by freshman RB Donald Chaney, Jr.
- Miami's defense total 13 tackles for loss and six sacks and also forced three turnovers in the win; junior CB Al Blades, Jr., S Bubba Bolden and DE Jaelan Phillips all recorded interceptions vs. FSU.
- Among Miami's top statistical performers in the win over Florida State were Bolden (four tackles, 2 TFLs, one forced fumble, one interception) and DE **Quincy Roche** (three tackles, 2 TFLs, one sack).
- King was named ACC Quarterback of the Week for the second straight week after the victory.

GAME 2: MIAMI WINS TOP-20 SHOOTOUT, 47-34, AT LOUISVILLE

- Miami earned its first road win over a top-20 opponent since 2009 when it toppled the host #18/#16 Louisville Cardinals, 47-34, at Cardinal Stadium on Sept. 19. The win improved Miami to 2-0 overall.
- QB D'Eriq King threw for 325 yards and three touchdown passes in the win, while TE Brevin Jordan recorded seven receptions for 120 yards with one touchdown. RB Cam'Ron Harris (134 yards, 75-yard rushing touchdown) and RB Jaylan Knighton (two total touchdowns) helped lead the offense.
- Miami's defense total 10 tackles for loss and forced three turnovers, with CB Al Blades, Jr., becoming the first Hurricane to rock the new Turnover Chain (v 4.0) after a second-quarter interception.
- One of Miami's most impactful performers was K Jose Borregales, who tied the Miami record with a 57-yard field goal. Borregales went 4-for-4 on field goals and totaled 17 points against Louisville.
- King (quarterback), Bolden (defensive back) & Borregales (specialist) were ACC Players of the Week.

GAME 1: MIAMI RUNS ROUGHSHOD IN SEASON OPENER, TOPS UAB 31-14

- The Miami Hurricanes opened their 13th season at world-class Hard Rock Stadium on Sept. 10 vs. UAB. improving their mark to a perfect 13-0 in home openers at the facility with a 31-14 victory.
- In his first game as a Hurricane, QB **D'Eriq King** finished 16-for-24 for 144 passing yards and one touchdown. He rushed for 83 yards and another score, extending his own FBS record to 16 games with at least one rushing TD and one passing TD - this time a four-yard strike to TE Brevin Jordan.
- RB Cam'Ron Harris rushed for 134 yards on 17 carries with two touchdowns he was one carry shy of tying a career high (18) and two yards shy of tying a career mark (136). He scored on a 66-yard rush in the game's first quarter, and keyed a running attack that totaled 337 yards - the second-most rush yards versus an FBS opponent since the Hurricanes joined the ACC in 2004 and most since 2014.
- The active FBS sacks leader, DE **Quincy Roche** recorded his 27th career sack and first as a Hurricane.
- In the modern era of Miami Hurricanes football (since 1979), UM has opened the season at home 18 times and is 16-2 in those games. Miami is now 30-11 in regular season openers dating to 1979.

Most Rushing Yards Versus an FBS Opponent Since Miami Joined ACC in 2004:

Yardage	Opponent	Date	Final Score
1) 364	at Virginia Tech	10/23/2014	Miami 30, Virginia Tech 6
2) 337	UAB	9/10/2020	Miami 31, UAB 14
3) 335	Cincinnati	10/11/2014	Miami 55, Cincinnati 34
4) 314	NC State	11/3/2007	NC State 19, Miami 16 (OT)
5) 303	FAU	8/30/2013	Miami 34, FAU 6

Most Rushing Yards By a Hurricanes QB Since Miami Joined ACC in 2004:

Yardage	Quarterback	Opponent	Date	Final Score
1) 90	Malik Rosier	Wisconsin	12/30/2018	Wisconsin 35, Miami 3
T-2) 84	Malik Rosier	Virginia Tech	11/4/2017	Miami 28, Va Tech 10
T-2) 84	D'Eriq King	at Clemson	10/10/2020	Clemson 42, Miami 17
4) 83	D'Eriq King	UAB	9/10/2020	Miami 31, UAB 14
5) 80	Malik Rosier	at Toledo	9/15/2018	Miami 49, Toledo 24

DATE		SITE (OPPONENT)	W/L	SCORE
10/10/2	2020	Clemson, S.C. (Clemson)	L	42-17
9/26/2	020	Miami Gardens, Fla. (Florida State)	W	52-10
9/19/2	020	Louisville, Ky. (Louisville)	W	47-34
8/24/2	019	Orlando, Fla. (Florida)	L	20-24
12/2/2	017	Charlotte, N.C. (Clemson)	L	3-38
11/11/2	2017	Coral Gables, Fla. (Notre Dame)	W	41-8
11/2/20	013	Tallahassee, Fla. (Florida State)	L	14-41
9/6/20	80	Gainesville, Fla. (Florida)	L	3-26
9/4/20	06	Miami, Fla. (Florida State)	L	10-13
11/5/20	005	Blacksburg, Va. (Virginia Tech)	W	27-7
10/23/	2004	Raleigh, N.C. (NC State)	W	45-31
10/11/2	2003	Tallahassee, Fla. (Florida State)	W	22-14
1/3/20	03	Tempe, Ariz. (Ohio State)	L	24-31
11/9/20	002	Knoxville, Tenn. (Tennessee)	W	26-3
9/7/20	02	Gainesville, Fla. (Florida)	W	41-16
1/3/20	02	Pasadena, Calif. (Nebraska)	W	37-14
11/17/2	2001	Miami, Fla. (Syracuse)	W	59-0
10/13/	2001	Tallahassee, Fla. (Florida State)	W	49-27
11/4/20	000	Miami, Fla. (Virginia Tech)	W	41-21
10/7/2	000	Miami, Fla. (Florida State)	W	27-24
11/13/	1999	Blacksburg, Va. (Virginia Tech)	L	10-43
12/5/1	998	Miami, Fla. (UCLA)	W	49-45
10/7/1	995	Tallahassee, Fla. (Florida State)	L	17-41
10/8/1	994	Miami, Fla. (Florida State)	W	34-20

Miami / Coral Gables: 7-1 record Away: 7-4 record Neutral Site: 1-3 record

team captains

2020 Season Captains:

S Amari Carter C Corey Gaynor QB D'Erig King LB Zach McCloud



EVERYBODY'S EATING - ONCE AGAIN IN FBS TOP-5 IN TACKLES FOR LOSS

- Since Manny Diaz's first arrival as defensive coordinator in 2016, Miami has posted 21 individual
 performances of 3.0 tackles for loss in a game; DL Quincy Roche (4.0) did it in the win vs. Pitt (Oct. 24).
- The Canes have ranked in the top five in the country in tackles for loss in all five of Diaz's years at UM.
- Miami ranked No. 4 in FBS in 2019 averaging 8.3 tackles for loss per game; the Hurricanes currently are tied for No. 5 in FBS with an average of 9.8 tackles for loss in 2020, paced by Roche's FBS-leading 9.5.
- UM led FBS in tackles for loss in 2018, averaging 10.5 per game in Diaz's final year as coordinator.
- The Hurricanes ranked No. 4 in tackles for loss in 2017 (8.5 per game) and No. 5 in 2016 (8.3).

Performances Of At Least 3.0 TFLs Since Arrival of Manny Diaz as Defensive Coordinator (2016)

Date	Player	Opponent	Location	TFLs
Oct. 17, 2020	Quincy Roche	Pittsburgh	Miami Gardens, Fla.	4.0
Oct. 10, 2020	Gilbert Frierson	Clemson	Clemson, S.C.	3.0
Nov. 30, 2019	Jonathan Garvin	Duke	Durham, N.C.	3.5
Nov. 9, 2019	Shaq Quarterman	Louisville	Miami Gardens, Fla.	4.0
Nov. 9, 2019	Michael Pinckney	Louisville	Miami Gardens, Fla.	3.0
Nov. 2, 2019	Gregory Rousseau	Florida State	Tallahassee, Fla.	5.0
Nov. 2, 2019	Shaq Quarterman	Florida State	Tallahassee, Fla.	3.5
Oct. 26, 2019	Gregory Rousseau	Pittsburgh	Pittsburgh, Pa.	3.0
Oct. 5, 2019	Michael Pinckney	Virginia Tech	Miami Gardens, Fla.	3.0
Sept. 27, 2018	Shaq Quarterman	North Carolina	Miami Gardens, Fla.	3.0
Sept. 22, 2018	Gerald Willis III	FIU	Miami Gardens, Fla.	3.0
Sept. 15, 2018	Gerald Willis III	Toledo	Toledo, Ohio	3.0
Sept, 8, 2018	Jonathan Garvin	Savannah State	Miami Gardens, Fla.	3.0
Sept. 2, 2018	Gerald Willis III	LSU	Arlington, Texas	4.0
Sept. 2, 2018	Jonathan Garvin	LSU	Arlington, Texas	3.0
Nov. 18, 2017	RJ McIntosh	Virginia	Miami Gardens, Fla.	3.0
Oct. 21, 2017	Michael Pinckney	Syracuse	Miami Gardens, Fla.	3.5
Oct. 1, 2016	Trent Harris	at Georgia Tech	Atlanta, Ga.	3.0
Sept. 17, 2016	Chad Thomas	at Appalachian State	Boone, N.C.	3.0
Sept. 3, 2016	Demetrius Jackson	Florida A&M	Miami Gardens, Fla.	3.0
Sept. 3, 2016	Courtel Jenkins	Florida A&M	Miami Gardens, Fla.	3.0

MIAMI RANKS SECOND IN CONFERENCE WINS SINCE 2015 SEASON

• Since the beginning of 2015, the Hurricanes trail only Clemson's 42 wins in conference play:

ACC Wins Since Beginning of 2015 Season

1) Clemson: 42

2) Miami: 28

3) Virginia Tech: 27

4) Pitt: 26

T-5) North Carolina: 22

T-5) Florida State: 22

T-5) NC State: 22

8) Louisville: 21

T-9) Virginia: 18

T-9) Georgia Tech: 18

T-11) Wake Forest: 16

T-11) Boston College: 16

T-13) Syracuse: 15

T-13) Duke: 15

activeprocanes

Atlanta Falcons:

DL Allen Bailey LB Jamal Carter

Baltimore Ravens:

DL Calais Campbell

Buffalo Bills:

S Jaquan Johnson

Carolina Panthers:

CB Corn Elder

Chicago Bears:

S Deon Bush TE Jimmy Graham P Pat O Donnell

Cleveland Browns:

DE Joe Jackson TE David Njoku S Sheldrick Redwine DE Olivier Vernon

Denver Broncos:

LB Anthony Chickillo

Green Bay Packers:

LB Jonathan Garvin

Houston Texans:

RB Duke Johnson

Indianapolis Colts:

DE Al-Quadin Muhammad

Jacksonville Jaguars:

OL Brandon Linder LB Shaquille Quarterman

Los Angeles Chargers:

K Michael Badgley S Rayshawn Jenkins LB Denzel Perryman OL Tyree St. Louis

Miami Dolphins:

OL Ereck Flowers

Minnesota VIkings:

WR K.J. Osborn

New York Giants:

S Adrian Colbert DL Trent Harris DL RJ McIntosh

New York Jets:

WR Braxton Berrios RB Frank Gore TE Chris Herndon

Seattle Seahawks:

RB DeeJay Dallas WR Phillip Dorsett RB Travis Homer TE Greg Olsen



BORREGALES, ROCHE & WILLIAMS THREE IMPACT TRANSFER PORTAL ADDS

- It wasn't just QB D'Eriq King who elected to spend 2020 at The U; DE Quincy Roche (Temple), K Jose Borregales (FIU) and OL Jarrid Williams (Houston) will be spending their final years at The U.
- Roche delivered a dominant career at Temple, totaling 137 tackles, 39.5 tackles for loss and 26.0 sacks in three seasons. He was named American Athletic Conference Defensive Player of the Year in 2019, ranking No. 5 in FBS with 13 sacks and No. 11 in FBS with 19.0 tackles for loss with the Owls.
- Roche had three tackles and his FBS-leading 28th career sack versus FSU. He had 4.0 TFLs vs. Pittsburgh.
- Borregales, the all-time leading scorer at crosstown FIU, finished his Panthers career with 281 career points. He was a Lou Groza Award finalist as FBS' top kicker in 2018 and has made 58 career field goals.
- The ACC Specialist of the Week for his game vs. Louisville, Borregales had a career-long 57-yard field goal and went 4-for-4 on field goals. He is the nation's second active leader in career field goals made.
- Williams, who has started first four games at right tackle for UM, started all 13 games at the spot for the Cougars in 2018. He saw action in four games last year before suffering a season-ending injury.

HARRIS HAS HELPED CARRY MIAMI OFFENSE IN FIRST YEAR AS STARTER

- Making the fifth start of his career and his second as full-time starting running back, RB **Cam'Ron Harris** delivered a 134-yard performance in the Hurricanes' 47-34 on the road at Louisville on Sept. 19.
- Harris had a career-long 75-yard touchdown run in the win Miami's longest rush since DeeJay Dallas had an 83-yard touchdown versus Duke in 2018. He ranks No. 11 in FBS with 311 rushing yards this year.
- Harris had a 134-yard, two-touchdown performance in Miami's 31-14 win over UAB in the season opener.
- Harris' 134 yards and 17 carries were just shy of tying his career high, set last year versus Georgia Tech.
- Not only did Harris record his first multi-rush TD game in the win over the Blazers, but he added a 66-yard touchdown run to open Miami's scoring. It was a career-long run until he bested it at Louisville.
- A consensus four-star prospect by every major scouting service, Harris who went by Cam'Ron Davis in 2018 but changed his last name to match his father's last name prior to the 2019 season - was ranked as the No. 9 running back in his high school class and No. 167 overall prospect in the 2018 class by ESPN.
- Harris played behind Travis Homer (2018) and DeeJay Dallas (2019), who are with the NFL's Seahawks.

Best Single-Game Rushing Outputs by Cam'Ron Harris:

Yardage (Carries)	Opponent	Date	Rushing TDs (Yards):
1) 136 (18)	Georgia Tech	10/19/2019	0
T-2) 134 (17)	UAB	9/10/2020	2 (66, 4)
T-2) 134 (9)	Louisville	9/19/2020	1 (75)
3) 86	at FIU	11/23/2019	1 (14)
4) 78	Louisville	11/9/2019	0
5) 77	at Virginia Tech	11/17/2018	1 (42)

TWO-HEADED TIGHT END MONSTER HAS DELIVERED FOR HURRICANES

- Miami boasts one of the nation's top tight end tandems in juniors **Brevin Jordan** and **Will Mallory**, who have been listed as co-starters on the offensive depth chart for the first four games of the season.
- Jordan, who has started all four games, put on a show versus Louisville, finishing with seven catches for 120 yards and a 47-yard touchdown. He added five catches for 41 yards with one touchdown against FSU.
- Mallory opened Miami's scoring with a 17-yard touchdown reception in the first quarter of the win at Louisville. He had the first multi-touchdown game of his career last time out against Pittsburgh (Oct. 17).
- Jordan, who was the only Hurricane selected to the All-ACC Preseason Team, was a Mackey Award finaliss
 last year and was selected to the 2019 All-ACC First Team. He missed the Pitt game with a shoulder injury.

McCLOUD HAS BEEN AMONG TEAM LEADERS FOR MIAMI DEFENSE IN 2020

- One of Miami's most important returners for 2020 played in only four games last year: Zach McCloud.
- McCloud, who enrolled at Miami in January 2016, elected to redshirt 2019 to return for a final year. The veteran linebacker has totaled 157 career tackles in 48 career games including 19 so far this season.
- McCloud had one of the best games of his career in Miami's win over Louisville (Sept. 19), ranking second on the Hurricanes with nine tackles and adding one forced fumble, one fumble recovery and one sack.
- The heart and soul of Miami's defense, McCloud started 31 games in four previous seasons, including 11 as a true frosh in 2016, when Miami was the only team in the country to start three true freshman linebackers.
- McCloud is a member of the Fellowship of Christian Athletes (FCA) and the University of Miami Student-Athlete Advisory Committee. He was named UM's Community Service Man of the Year in 2019 and is on the watch list for the 2020 Wuerffel Trophy, honoring college football's man of the year.

SECIESHISTOCU

MIAMI LEADS, 10-7

YEAR	UM	OPP	SITE	W/L	SCORE
1996	19	_	Orlando, Fla.	W	31-21
2004	18	12	Charlottesville, Va.	W	31-21
2005	10	_	Miami	W	25-17
2006	_	_	Charlottesville, Va.	L	7-17
2007	_	19	Miami	L	0-48
2008	_	_	Charlottesville, Va.	W	24-17
2009	16	_	Miami Gardens, Fla.	W	52-17
2010	22	_	Charlottesville, Va.	L	19-24
2011	_	_	Miami Gardens, Fla.	L	21-28
2012	_	_	Charlottesville, Va.	L	40-41
2013	_	_	Miami Gardens, Fla.	W	45-26
2014	_	_	Charlottesville, Va.	L	13-30
2015	_	_	Miami Gardens, Fla.	W	27-21
2016	_	_	Charlottesville, Va.	W	34-14
2017	2	_	Miami Gardens, Fla.	W	44-28
2018	15	_	Charlottesville, Va.	L	13-16
2019	_	19	Miami Gardens, Fla.	W	17-9

Miami: Miami leads, 6-2 Charlottesville: Virginia leads, 5-3 Neutral Site: Miami leads, 1-0

SCOUT TEAMPOW

Game 1: UAB

Offensive: QB Peyton Matocha Defensive: DL Elijah Roberts Special Teams: WR Elias Lugo-Fagundo

Game 2: Louisville

Offensive: OL Gavin Adams & WR Xavier Restrepo Defensive: LB Tirek Austin-Cave Special Teams: RB Isaiah Cashwell

Game 3: Florida State

Offensive: OL Sam Fishman Defensive: DL Elijah Roberts Special Teams: S Gannon Feldmann

Game 4: Clemson

Offensive: WR Dante Johnson Defensive: DL Josh Neely Special Teams: TE Will Huggins

Game 5: Pitt

Offense: WR Elias Lugo-Fagundo Defensive: CB Luis Gutierrez Special Teams: LB Zac Smith



- Among the 15 Hurricanes to make their debuts against the Blazers on Sept. 10, 11 were either true freshmen or redshirt freshmen. True freshmen with the most snaps in Week 1 included RB **Jaylan Knighton** and RB **Donald Chaney, Jr**. The redshirt freshman with the most was WR **Jeremiah Payton**.
- Seven players made the first starts of their UM careers vs. UAB: QB **D'Eriq King**, OL **Jarrid Williams**, OL **Ousman Traore**, DE **Jaelan Phillips** and DE **Quincy Roche**, DT **Nesta Jade Silvera** and LB **Bradley Jennings**, **Jr.** King (Houston), Phillips (UCLA) and Williams (Houston) had all started previously.

FOUR MORE PROCANES SELECTED in 2020 NFL DRAFT, #NFLU TRADITION ROLLS ON IN CORAL GABLES

- Four Hurricanes were selected in the 2019 NFL Draft: **Shaq Quarterman** (fourth round, Jacksonville), **DeeJay Dallas** (fourth round, Seattle), **K.J. Osborn** (fifth round, Minnesota) and **Jonathan Garvin** (seventh round, Green Bay). As of Sept. 7, 2020, all had secured spots on those teams' 53-man rosters.
- For 46 consecutive years, Miami has had at least one player selected in the NFL Draft; UM leads all programs in the ACC in draft picks since 2000 (119)
- No program in the ACC had more alumni on NFL 53-man rosters than the Hurricanes did entering Week 1 of the NFL season, when Miami boasted 31 former players and several more who were on practice squads.
- Just this season, Frank Gore set the NFL record for most NFL games played by a running back, while #TightEndU veterans David Njoku, Greg Olsen and Jimmy Graham all scored touchdowns in Week 1 action.

CAROL SOFFER INDOOR PRACTICE FACILITY OPEN FOR BUSINESS

- On August 17, 2018, history was made at the University of Miami, as the Miami Hurricanes practiced inside the Carol Soffer Indoor Practice Facility.
- In September 2016, Miami announced the largest donation in the history of the athletics department as the lead gift for a state-of-the-art football indoor practice facility. In honor of their mother Carol, Jeffrey Soffer and Carol's other children made a \$14 million commitment to Miami.
- Former coach Mark Richt pledged \$1 million towards the facility and football alumnus and linebacker great Jon Beason was among those alumni to donate. Beason's gift was \$250,000, as Miami alumni and former players teamed up to contribute more than \$2 million for the project.
- The 81,800-square-foot facility features two field-turf fields one 90 yards long and an additional 40-yard field directly connecting to the Squillante Strength and Conditioning Center.

OFFENSIVE RETURNERS - CAREER STARTS (AT LEAST FIVE STARTS ENTERING 2020)

OFFENSE

Pos.	Name	2016	2017	2018	2019	2020	Career
OL	Navaughn Donaldson, Sr.	-	10	12	12	0	35
TE	Brevin Jordan, Jr.	-	-	12	10	4	26
TE	Will Mallory, Jr.	-	-	1	8	3	12
OL	DJ Scaife, Jr., Jr.	-	-	7	13	5	25
OL	Corey Gaynor, R-Jr.	-	1	0	13	5	19
OL	Zion Nelson, So.	-	-	-	13	1	14
OL	Jakai Clark, So.	-	-	-	12	4	16
WR	Mike Harley, Sr.	-	5	4	4	2	15
WR	Dee Wiggins, Jr.	-	-	3	5	5	13
QB	N'Kosi Perry, R-Jr.	-	0	6	3	0	9

DEFENSIVE RETURNERS - CAREER STARTS (AT LEAST FIVE STARTS ENTERING 2020)

DEFENSE

Pos.	Name	2016	2017	2018	2019	2020	Career
DL	Jonathan Ford, Sr.	-	-	-	13	5	18
LB	Zach McCloud, R-Sr.	11	11	9	1	5	37
S	Amari Carter, Sr.	-	-	2	5	5	12
CB	Al Blades, Jr.	-	-	-	7	5	12
CB	DJ Ivey, Jr.	-	-	-	6	5	11
S	Gurvan Hall, Jr.	-	-	-	11	3	14

ZAGACKI AND BAILEY RETURN TO THE BOOTH FOR YEAR 19

• "Voice of the Hurricanes" Joe Zagacki and color commentator Don Bailey, Jr. are together for their 18th year on the radio - a streak of 269 straight games.

GAME-BY-GAME STARTERS ON OFFENSE: 2020

Opponent	LT	LG	C	RG	RT	QB	RB	WR/TE/RB	WR	WR	TE
UAB	Campbell	Traore	Gaynor	Scaife	Williams	King	Harris	Harley	Pope	Wiggins	Jordan
at Louisville	Campbell	Clark	Gaynor	Scaife	Williams	King	Harris	Harley	Pope	Wiggins	Jordan
Florida State	Nelson	Clark	Gaynor	Scaife	Williams	King	Harris	Mallory	Pope	Wiggins	Jordan
at Clemson	Campbell	Clark	Gaynor	Scaife	Williams	King	Harris	Mallory	Pope	Wiggins	Jordan
Pittsburgh	Campbell	Clark	Gaynor	Scaife	Nelson	King	Harris	Knighton	Pope	Wiggins	Mallory
Opponent	DE	DT	DT	DE	STRIKER	MLB	WLB	СВ	S	S	СВ
UAB	Phillips	Ford	Silvera	Roche	Frierson	Jennings	McCloud	lvev	Hall, Jr.	Carter	Blades, Jr.
at Louisville	Phillips	Ford	Silvera	Roche	Frierson	Jennings	McCloud	Ivey	Hall, Jr.	Carter	Blades, Jr.
Florida State	Phillips	Ford	Silvera	Roche	Frierson	Jennings	McCloud	lvey	Bolden	Carter	Blades, Jr.
at Clemson	Phillips	Ford	Silvera	Roche	Frierson	Jennings	McCloud	lvey	Bolden	Carter	Blades, Jr.
Pittsburgh	Phillips	Ford	Silvera	Roche	Frierson	Jennings	McCloud	lvey	Hall, Jr.	Carter	Blades, Jr.

GAME-BY-GAME STARTERS ON OFFENSE: 2019

Opponent	WR	WR/TE	LT	LG	С	RG	RT	TE	QB	RB	WR
Florida	Osborn	Mallory	Nelson	Donaldson	Gaynor	Scaife	Campbell	Jordan	Williams	Dallas	Thomas
at UNC	Osborn	Mallory	Nelson	Donaldson	Gaynor	Clark	Scaife	Jordan	Williams	Dallas	Thomas
Bethune	Osborn	Mallory	Nelson	Donaldson	Gaynor	Clark	Scaife	Jordan	Williams	Dallas	Thomas
CMU	Osborn	Mallory	Nelson	Donaldson	Gaynor	Clark	Scaife	Jordan	Williams	Dallas	Thomas
Virginia Tech	Osborn	Harley	Nelson	Donaldson	Gaynor	Clark	Scaife	Jordan	Williams	Dallas	Thomas
Virginia	Osborn	Mallory	Nelson	Donaldson	Gaynor	Clark	Scaife	Jordan	Perry	Dallas	Thomas
Georgia Tech	Osborn	Harley	Nelson	Donaldson	Gaynor	Clark	Scaife	Jordan	Perry	Dallas	Wiggins
at Pitt	Osborn	Irvin II	Nelson	Donaldson	Gaynor	Clark	Scaife	Jordan	Perry	Harris	Wiggins
at FSU	Osborn	Mallory	Nelson	Donaldson	Gaynor	Clark	Scaife	Jordan	Williams	Dallas	Pope
Louisville	Osborn	Mallory	Nelson	Donaldson	Gaynor	Clark	Scaife	Irvin II	Williams	Dallas	Thomas
at FIU	Osborn	Harley	Nelson	Donaldson	Gaynor	Clark	Scaife	Mallory	Williams	Dallas	Wiggins
at Duke	Osborn	Mallory	Nelson	Donaldson	Gaynor	Clark	Scaife	Jordan	Williams	Harris	Wiggins
Louisiana Tech	Osborn	Mallory	Nelson	Campbell	Gaynor	Clark	Scaife	Polendey	Williams	Harris	Wiggins

GAME-BY-GAME STARTERS ON DEFENSE: 2019

Opponent	DE	DT	DT	DE	STRIKER	MLB	WLB	СВ	S	S	СВ
Florida	Garvin	Bethel	Ford	Patchan	Finley	Quarterman	Pinckney	Bandy	Carter	Hall, Jr.	Blades, Jr.
at UNC	Garvin	Bethel	Ford	Patchan	Finley	Quarterman	Pinckney	Bandy	Carter	Hall, Jr.	lvey
Bethune	Garvin	Bethel	Ford	Patchan	Finley	Quarterman	Pinckney	Bandy	Carter	Knowles	lvey
CMU	Garvin	Bethel	Ford	Patchan	Frierson	Quarterman	Pinckney	Bandy	Carter	Knowles	lvey
Virginia Tech	Garvin	Bethel	Ford	Patchan	Finley	Quarterman	Pinckney	Bandy	Knowles	Hall, Jr.	lvey
Virginia	Garvin	Bethel	Ford	Rousseau	Finley	Quarterman	Pinckney	Bandy	Carter	Hall, Jr.	lvey
Georgia Tech	Hill	Bethel	Ford	Rousseau	Finley	Quarterman	Pinckney	Bandy	Knowles	Hall, Jr.	lvey
at Pitt	Garvin	Bethel	Ford	Rousseau	Finley	Quarterman	Pinckney	Bandy	Knowles	Bolden	Blades, Jr.
at FSU	Garvin	Bethel	Ford	Rousseau	Finley	Quarterman	Pinckney	Bandy	Knowles	Hall, Jr.	Blades, Jr.
Louisville	Garvin	Bethel	Ford	Rousseau	Finley	Quarterman	Pinckney	Bandy	Knowles	Hall, Jr.	Blades, Jr.
at FIU	Garvin	Bethel	Ford	Rousseau	Finley	Quarterman	Pinckney	Bandy	Knowles	Hall, Jr.	Blades, Jr.
at Duke	Garvin	Bethel	Ford	Rousseau	Finley	Quarterman	Pinckney	Bandy	Knowles	Hall, Jr.	Blades, Jr.
Louisiana Tech	Patchan	Bethel	Ford	Rousseau	Finley	Quarterman	Brooks, Jr.	Bandy	Knowles	Hall, Jr.	Blades, Jr.



MANNY DIAZ

HEAD COACH | SECOND SEASON AT MIAMI (SECOND OVERALL) | 10-8 (.556)

Manny Diaz, who has deep roots in the Miami community and catapulted the Hurricane's defense to elite status during his three years as the team's defensive coordinator from 2016-2018, was announced as the 25th head coach of the University of Miami football program on Sun., Dec. 30.

"Manny is one of the nation's elite coaches and the Canes Family has already embraced him and his incredible work ethic over the past three years," said UM Director of Athletics Blake James upon his hiring. "He is absolutely the passionate and innovative leader that our program needs, and we will work together to build an incredible staff to move our program back into championship contention."

The Hurricanes accepted a bid to the 2019 Walk-On's Independence Bowl in Diaz's first year at the helm in Coral Gables. The Hurricanes, who finished 4-4 in ACC play, saw three players selected to the All-ACC First Team in tight end Brevin Jordan, linebacker Shaquille Quarterman and defensive end Gregory Rousseau - who was also named ACC Defensive Rookie of the Year and a second-team All-American by the Football Writers Association of America (FWAA).

Diaz, who has an impressive resume during nearly two decades as a defensive specialist coaching several collegiate programs, accepted his dream job of leading a Hurricanes team he believes is destined to return to the top echelon of collegiate football in the years to come.

During his 19-year coaching career, Diaz, the son of a former Miami mayor, also named Manny Diaz, has coached in 18 bowl games, amassing a 13-5 record in bowls, and has coached numerous all-conference and NFL players at six collegiate institutions.

ranked No. 4 in the nation in total defense and ranked No. 1 in several categories, including tackles for loss, third down conversion percentage and passing yards allowed. Defensive tackle Gerald Willis earned All-American honors from several outlets while linebacker Shaq Quarterman was named to the All-ACC First Team - one of eight all-conference picks.

Miami delivered another stellar season on defense in 2018. The Hurricanes

Continuing the impressive trends from Diaz's first year running the defense, the Hurricanes ranked among the nation's leaders in several defensive categories in 2017, including first nationally in team sacks, third nationally in tackles for loss and ninth nationally in opponent yards per play. Five Hurricanes on the defensive side of the ball earned 2017 All-ACC honors while another three picked up Honorable Mention recognition. Thanks in large part to his dominating unit, Miami also ranked No. 5 nationally in turnover margin, No. 8 nationally in fumbles recovered and No. 15 nationally in passes intercepted.

Miami's defense enjoyed vast improvements under Diaz' watch and served as one of the top units both in the ACC and nationally in his first season in 2016. At the conclusion of the 2016 season, Miami was ranked No. 20 nationally in total defense (up from No. 69 the previous season), No. 9 in yards per play (No. 86 in 2015), No. 12 in scoring defense (No. 77 in 2015), No. 5 in tackles for loss (No. 105 in 2015), No. 22 in team sacks (No. 70 in 2015) and tied for No. 8 in defensive touchdowns allowed (No. 61 in 2015).

Miami was the only team in the country to start three true freshmen linebackers, and the Hurricanes' trio of Zach McCloud, Michael Pinckney and Shaquille Quarterman helped anchor the unit. Three defensive players earned ACSMA All-ACC honors - senior defensive backs Corn Elder (second team) and Rayshawn Jenkins (honorable mention) and Quarterman at linebacker (honorable mention).

In 2015, Diaz's defensive unit helped Mississippi State to a 9-4 record and a victory over NC State in the Belk Bowl. His defensive unit held opponents to just

THE DIAZ FILE

Hometown: Miami, Fla.

College: Florida State University, 1995

Birthdate: March 13, 1974 Wife: Stephanie

Children: Colin, Gavin, Manny

COACHING CAREER

Florida State (Graduate Assistant), 1998-1999 North Carolina State (Graduate Assistant), 2000-01

North Carolina State (Linebackers), 2002-2003

North Carolina State (Safeties/Special Teams), 2004-05

Middle Tennessee State (Defensive Coordinator/Safeties), 2006-07

Middle Tennessee State (Defensive Coordinator/LBs), 2008-09

Mississippi State (Defensive Coordinator/LBs), 2010

Texas (Defensive Coordinator/LBs), 2011-13

Louisiana Tech (Defensive Coordinator / LBs) - 2014

Mississippi State (Defensive Coordinator) - 2015

Miami (Defensive Coordinator / LBs) - 2016-2018

Miami (Head Coach) - 2019 -





23.2 points per game and ranked in the nation's top 10 in red zone defense and tackles for loss.

Diaz spent one season, 2014, at Louisiana Tech and his impact was felt in a big way. The Bulldogs led the nation in turnovers gained (42) with 16 fumble recoveries and 26 interceptions. Before his stop at Louisiana Tech, Diaz coached three seasons at Texas (2011-13). His 2011 defensive unit ranked ninth in total yards per play.

In 2010, during his first stint at Mississippi State, Diaz guided a defense that ranked No. 22 in the nation in scoring defense (19.9 ppg), No. 17 in rushing defense (214.9 ypg) and No. 17 in tackles for loss (7.0 pg). MSU also finished ranked No. 13 in red-zone defense (.730) and No. 22 in turnovers forced (28) nationally in 2010.

Before his first stop at Mississippi State, Diaz spent four seasons as defensive coordinator at Middle Tennessee State. Diaz coached linebackers for two years after mentoring the safeties during his first two years.

Diaz spent the 2000 and 2001 seasons at NCSU as a graduate assistant working primarily with the linebackers. During that time, the Wolfpack went to two bowl games and became the first ACC team to beat Florida State in Tallahassee.

Diaz began his coaching career at Florida State in 1998. In his two years as a graduate assistant, he was on the same coaching staff as former Miami head coach Mark Richt and was part of the Seminoles' national title-winning coaching staff in 1999.

Diaz and his wife Stephanie have three sons: Colin, Gavin and Manny.



THE LAST TIME...

TEAM

Score 40-50 Points: 47 at Louisville, 9/19/20, UM 47-34
Score 50-60 Points: 52 vs. Florida State, 9/26/20, UM 52-10
Score 60-70 Points: 63 vs. Bethune-Cookman, 9/14/19, UM 63-0
Score 70-80 Points: 77 vs. Savannah State, 9/8/18, UM 77-0
200+ Rushing Yards: 200 vs. Florida State, 9/26/20, UM 52-20
400+ Passing Yards: 469 vs. Virginia Tech, 10/5/19, VT 42-35
500+ Total Yards: 517 vs. Florida State, 9/26/20, UM 52-10
Force Five Turnovers: vs. North Carolina, 9/27/18, UM 47-10 (6)
Force Three Lost Fumbles: vs. North Carolina, 9/27/18, UM 47-10
Force Four Lost Fumbles: at Virginia, 11/12/16, UM 34-14

Hold Opponent Under 100 Yards Rushing: 22 vs. Pittsburgh, 10/17/20, UM 31-19 Hold Opponent Under 100 Yards Passing: 73 at Georgia Tech, 11/10/18, GT 27-21 Hold Opponent Under 100 Total Yards: 78 vs. Savannah State, 9/8/18, UM 77-0

Play An Overtime Game: vs. Nebraska, 9/19/15, UM 36-33 (OT) Win On Final Play Of Game: at Duke, 10/31/15, UM 30-27

SPECIAL TEAMS

Kickoff Return For TD By Hurricane: Corn Elder at Duke, 10/31/15, 91 yards, eight laterals, UM 30-27

By Opponent: Lamont Simmons, vs. Georgia Tech, 10/14/17, 42 yards, UM 25-24
Punt Return For TD By Hurricane: DeeJay Dallas, Pittsburgh, 11/24/18, 65 yards, UM 24-3
By Opponent: DJ Matthews, Florida State, 10/6/18, 74 yards, UM 28-27

Missed Extra Point By Hurricane: Bubba Baxa, vs. Virginia Tech, 10/5/19, VT 42-35

By Opponent: Greg Huegel, Clemson, 10/24/15, CU 58-0

Blocked Punt Return For TD By Hurricane: Scott Patchan vs. Savannah State, 9/8/18, UM 77-0, recovered and returned 10 yards, blocked by Nesta Jade Silvera

By Opponent: Bill Schautz, Virginia, 11/07/09, 20-yard return, blocked by Trey Womack, UM 52-17 **Blocked Field Goal By Hurricane**: Bubba Bolden (twice), at Clemson, 10/10/20, Clemson 42-17

By Opponent: Antwan Owens, Georgia Tech, 10/19/19, GT 28-21 (OT)

Blocked Punt By Hurricane: Nesta Jade Silvera vs. Savannah State, 9/8/18, UM 77-0

By Opponent: Charles Snowden, vs. Virginia, 11/18/17, UM 44-28

60+ Yard Punt By Hurricane: Lou Hedley vs. Pittsburgh, 10/17/20, 60 yards, UM 31-19 **By Opponent**: Pressley Harvin III vs. Georgia Tech, 10/14/17, 62 yards, UM 25-24

70+Yard Punt By Hurricane: Justin Vogel vs. Clemson, 10/24/15, 73 yards, CU 58-0

By Opponent: Ben Arndt, Georgia Tech, 11/19/05, 78 yards, GT 14-10

50+Yard Field Goal By Hurricane: Jose Borregales, at Louisville, 9/19/20, 57 yards, UM 47-34

By Opponent: Cole Tracy, LSU, 9/2/18, 54 yards, LSU 33-17

Four Field Goals-Game By Hurricane: Jose Borregales, at Louisville, 9/19/20, (48, 57, 22, 40), UM 47-34

By Opponent: Alex Kessman, at Pittsburgh, 10/26/19, (54, 24, 29, 29), UM 16-12

Five Field Goals-Game By Hurricane: Michael Badgley at Pittsburgh, 11/27/15, (33, 48, 23, 45, 29), UM 29-24

By Opponent: Devin Barclay, Ohio State, 9/11/10, (24, 41, 21, 24, 24), OS 36-24

DEFENSE

Interception Return For TD By Hurricane: Romeo Finley vs. North Carolina, 9/27/18, 83 yards, UM 47-10

By Opponent: Jacob Phillips, LSU, 9/2/18, 45 yards, LSU 33-17

Fumble Return For TD By Hurricane: Jon Garvin vs. North Carolina, 9/27/18, 9 yards, UM 47-10

By Opponent: Cayson Collins, North Carolina, 11/1/14, 39 yards, UM 47-20 Safety Recorded By Hurricanes: vs. North Carolina, 11/11/14, UM 47-20

By Opponent: vs. Central Michigan, 9/21/19, UM 17-12

Shutout at Home By Hurricanes: vs. Bethune-Cookman, 9/14/19, UM 63-0

By Opponent: vs. Clemson, 10/24/15, CU 58-0

Shutout On Road By Hurricanes: at Syracuse, 11/18/00, UM 26-0

By Opponent: at Florida State, 10/4/97, FSU 47-0

OFFENSE

100-Yard Rushing-Game By Hurricane: Cam'Ron Harris (134 yards, 9 carries), at Lousville, 9/19/20, UM 47-34

By Opponent: Travis Etienne (149 yards, 17 carries), at Clemson, 10/10/20, Clemson 42-17

200-Yard Rushing-Game By Hurricane: Mark Walton (204, 11 carries), vs. Toledo, 9/23/17, UM 52-30

By Opponent: Dalvin Cook, Florida State, 10/10/15, 228 yards, 22 carries, FS 29-24

300-Yard Passing-Game By Hurricane: D'Eriq King at Louisville, 9/19/20, 325 yards, 18-of-30, UM 47-34

By Opponent: Malik Cunningham, 9/26/20, 307 yards, 26-of-36, UM 47-34

400-Yard Passing-Game By Hurricane: N'Kosi Perry vs. Virginia Tech, 10/5/19, 422 yards, 28-of-47, VT 42-35

By Opponent: Teddy Bridgewater, Louisville, 12/28/13 (Russell Athletic Bowl in Orlando, Fla.), 447 yards, 35-of-45, UL 36-9

500-Yard Passing-Game By Hurricane: Stephen Morris vs. NC State, 9/29/12, 26-of-49, UM 44-37

By Opponent: Cade McNown, UCLA, 12/5/98, 513 yards, 26-of-35, UM 49-45

100-Yard Receiving-Game By Hurricane: Brevin Jordan (9/19/20 at Louisville), 7 catches, 120 yards, UM 47-34

By Opponent: Jordan Addison (10/17/20 vs. Pittsburgh), 8 catches, 147 yards, UM 31-19

200-Yard Receiving-Game By Hurricane: Phillip Dorsett vs. Arkansas State, 9/13/14, 201 yards, 4 receptions, UM 41-20

By Opponent: Jamison Crowder, Duke, 11/24/12, 203 yards, 8 receptions, UM 52-45

Three Rushing TDs - Game By Hurricane: DeeJay Dallas vs. Bethune-Cookman (1, 51, 1), 9/14/19, UM 63-0

By Opponent: (4) Brandon Connette, Duke, 11/16/13, (2, 3, 1, 4), DU 48-30 (Last with Exactly Three: Tevin Washington, Georgia Tech, 9/22/12, [2,

10, 2], UM 42-36 [OT])

Four Rushing TDs-Game By Hurricane: Mark Walton vs Florida Atlantic, 9/10/16, (7, 3, 16, 30), UM 38-10

By Opponent: Brandon Connette, Duke, 11/16/13, (2, 3, 1, 4), DU 48-30

Four Passing TDs-Game By Hurricane: N'Kosi Perry vs. Virginia Tech, 10/5/19 (38, 6, 13, 25), VT 42-35

By Opponent: (4) Alex Hornibrook vs. Wisconsin, 12/30/18, (20, 16, 5, 6), UW 34-24

Five Passing TDs-Game By Hurricane: Stephen Morris vs. NC State, 9/29/12, (14, 24, 76, 13, 62), UM 44-37

By Opponent: Sam Bradford, Oklahoma, 9/8/07, (23, 24, 6, 30, 9), OU 51-13

Six Passing TDs-Game By Hurricane: Jarren Williams vs. Louisville, 11/9/19, (67, 14, 10, 17, 31, 28), UM 52-27 Three Receiving TDs-Game By Hurricane: Leonard Hankerson at Clemson, 10/2/10, (22, 65, 7), UM 30-21

By Opponent: Dalton Keene, Virginia Tech, 10/5/19, (20, 17, 5), VT 42-35

Date	Opponent		Score	Overall	Conference	Time	Attend
Sep 10, 2020	UAB	W	31-14	1-0	0-0	3:21	8153
*Sep 19, 2020	at #18 Louisville	W	47-34	2-0	1-0	3:38	12120
*Sep 26, 2020	FLORIDA ST.	W	52-10	3-0	2-0	3:36	12806
*Oct 10, 2020	at #1 Clemson	L	17-42	3-1	2-1	3:35	18885
*Oct 17, 2020	PITTSBURGH	W	31-19	4-1	3-1	3:16	9000

Team Statistics	UM	OPP
SCORING	178	119
Points Per Game	35.6	23.8
Points Off Turnovers	21	24
FIRST DOWNS	107	119
Rushing	43	39
Passing	47	65
Penalty	17	15
RUSHING YARDAGE	895	720
Yards gained rushing	1027	917
Yards lost rushing	132	197
Rushing Attempts	186	181
Average Per Rush	4.8	4.0
Average Per Game	179.0	144.0
TDs Rushing	10	5
PASSING YARDAGE	1143	1261
Comp-Att-Int	97-165-5	119-199-4
	6.9	6.3
Average Per Pass		
Average Per Catch	11.8	10.6
Average Per Game	228.6	252.2
TDs Passing	11	9
TOTAL OFFENSE	2038	1981
Total Plays	351	380
Average Per Play	5.8	5.2
Average Per Game	407.6	396.2
KICK RETURNS: #-Yards	5-111	6-102
PUNT RETURNS: #-Yards	8-40	3-17
INT RETURNS: #-Yards	4-8	5-76
KICK RETURN AVERAGE	22.2	17.0
PUNT RETURN AVERAGE	5.0	5.7
INT RETURN AVERAGE	2.0	15.2
FUMBLES-LOST	6-3	8-4
PENALTIES-Yards	42-389	48-432
Average Per Game	77.8	86.4
PUNTS-Yards	23-1083	28-1208
Average Per Punt	47.1	43.1
Net punt average	46.3	41.0
KICKOFFS-Yards	33-2079	24-1503
Average Per Kick	63.0	62.6
Net kick average	41.7	40.3
TIME OF POSSESSION/Game	27:11	32:49
3RD-DOWN Conversions	32/74	24/77
3rd-Down Pct	43%	31%
4TH-DOWN Conversions	6/8	4/9
4th-Down Pct	75%	44%
SACKS BY-Yards	14-118	12-68
MISC YARDS	69	0
TOUCHDOWNS SCORED	22	14
FIELD GOALS-ATTEMPTS	8-8	7-10
ON-SIDE KICKS	0-0	1-2
RED-ZONE SCORES	(16-17) 94%	(18-23) 78%
RED-ZONE TOUCHDOWNS	(12-17) 71%	(11-23) 48%
PAT-ATTEMPTS	(22-22) 100%	(14-14) 100%
ATTENDANCE	29959	31005
Games/Avg Per Game	3/9986	2/15502
Neutral Site Games		0/0

Score by Quarters	1st	2nd	3rd	4th	ОТ	Total
Miami (FL)	42	54	48	34	0	178
Opponents	20	23	55	21	0	119

* Sep 26, 2020 FLOR	nent 8 Louisville IDA ST. Clemson	Score W 31-14 W 47-34 W 52-10 L 17-42	Att. 8153 12120 12806 18885	Record: All games Conference Non-Conference	Overall 4-1 3-1 1-0	Home Away 3-0 1-1 2-0 1-1 1-0 0-0	Neutral 0-0 0-0 0-0
* Oct 17, 2020 PITTS Rushing Cam'Ron Harris D'Eriq King Donald Chaney, Jr. Jaylan Knighton Robert Burns Total Opponents	9p att gain loss 5 58 371 33 5 53 345 72 5 28 126 3 5 26 121 0 5 13 58 2 5 186 1027 132 5 181 917 197	W 31-19 net avg td 338 5.8 5 7 273 5.2 2 5 123 4.4 2 3 121 4.7 1 2 56 4.3 0 1 895 4.8 10 7	9000 g avg/g 5 67.6 6 54.6 3 24.6 5 24.2 3 11.2 5 179.0 2 144.0	Team Statistics FIRST DOWNS Rushing Passing Penalty RUSHING YARDAG Rushing Attempts Average Per Rush Average Per Game TDs Rushing PASSING YARDAG Comp-Att-Int)	UM 107 43 47 17 895 186 4.8 179.0 10 1143 97-165-5	OPP 119 39 65 15 720 181 4.0 144.0 5 1261 119-199-4
D'Eriq King N'Kosi Perry TEAM Total Opponents Receiving	5 135.06 91-153-4 3 115.24 6-11-1 4 0.00 0-1-0 5 132.92 97-165-5 5 123.93 119-199-4	59.5 1079 10 54.5 64 1 0.0 0 0 58.8 1143 11 59.8 1261 9	18 21.3 0 0.0 75 228.6	Average Per Pass Average Per Catch Average Per Game TDs Passing TOTAL OFFENSE Average Per Play Average Per Game		6.9 11.8 228.6 11 2038 5.8 407.6	6.3 10.6 252.2 9 1981 5.2 396.2
Brevin Jordan Michael Harley Mark Pope Cam'Ron Harris Jaylan Knighton Dee Wiggins Will Mallory Keyshawn Smith Robert Burns Michael Redding III	gp no. yds avg 4 18 243 13.5 5 17 174 10.2 5 16 188 11.8 5 11 75 6.8 5 10 136 13.6 5 9 118 13.1 5 83 16.6 4 2 58 29.0 5 2 26 13.0 5 2 13 6.5 5 2 12 6.0	d g avg/g 3 47 60.8 1 38 34.8 0 31 37.6 1 35 15.0 1 75 27.2 1 40 23.6 3 45 16.6 0 42 14.5 0 18 5.2 1 7 2.6		KICK RETURNS: #- PUNT RETURNS: #- INT RETURNS:	Yards -Yards ards SION/Game sions	5-111 8-40 4-8 6-3 42-389 23-47.1 26:49 32/74 6/8	6-102 3-17 5-76 8-4 48-432 28-43.1 32:49 24/77 4/9
Donald Chaney, Jr. Jeremiah Payton Marshall Few Larry Hodges Total Opponents	5 2 12 6.0 4 1 13 13.0 5 1 6 6.0 4 1 -2 -2.0 5 97 1143 11.8 5 119 1261 10.6	0 15 2.4 0 13 3.2 0 6 1.2 0 0 -0.5 11 75 228.6 9 55 252.2		Interceptions Al Blades, Jr. Jaelan Phillips Bubba Bolden Punting Lou Hedley	no. y 2 1 1 1 no. yds 22 1047	rds avg td lg 0 0.0 0 0 0 0.0 0 0 8 8.0 0 8 avg lg tb fc 47.6 60 0 17	i20 50+ blk 5 6 0
Field Goals Jose Borregales Scoring Jose Borregales	- 8-8 21-21	2 2-2 3-3 PAT	50-99 lg blk 1-1 57 0 p saf pts 45	Matias Gaśc Punt Returns Mark Pope Xavier Restrepo Total	no. y 6 2 8	36.0 36 0 0 rds avg td lg 32 5.3 0 20 8 4.0 0 8 40 5.0 0 20	1 0 0
Cam'Ron Harris Brevin Jordan Will Mallory Donald Chaney, Jr. Jaylan Knighton D'Eriq King DJ Ivey	6	 	- 36 - 18 - 18 - 12 - 12 - 12 - 12 - 6	Opponents Kick Returns Mark Pope Total Opponents	no. y 5 1 5 1	17 5.7 0 9 rds avg td lg 11 22.2 0 31 11 22.2 0 31 02 17.0 0 26	
Michael Redding III Dee Wiggins Michael Harley Camden Price Total Opponents Score by Quarters Miami (FL)	1		- 6 - 6 - 6 - 1 - 178 - 119	Mark Pope D'Eriq King Jaylan Knighton Brevin Jordan Total	g rush ro 5 338 7 5 0 18 5 273 5 121 13 4 0 24 5 895 114 5 720 126	5 0 0 0 8 32 111 0 0 0 0 0 6 0 0 0 3 0 0 0 3 40 111 8	total avg/g 413 82.6 331 66.2 273 54.6 257 51.4 243 60.8 2197 439.4 2176 435.2
Opponents	20 23 55	21 0 119		Total Offense D'Eriq King Cam'Ron Harris Donald Chaney, Jr. Jaylan Knighton Robert Burns Total Opponents	g play 5 20 5 5 5 2 5 2 5 2 5 1 5 35 5 38	6 273 1079 13 8 338 0 3 8 123 0 6 6 121 0 7 3 56 0 1 895 1143 20	avg/g 352 270.4 338 67.6 123 24.6 121 24.2 56 11.2 038 407.6 981 396.2
## Defensive Leaders 21 Bubba Bolden 5C Amari Carter 2R Quincy Roche 3F Gilbert Frierson	gp ua 5 26 5 22 5 15 5 11	Tackles a tot 7 33 4 26 6 21 9 20	tfl/yds 4.0-15 9.5-38 6.0-13	Sacks Pass defeno-yds 1.0-5 1-8 2.5-15	ense rup qbh 2	Fumbles rcv-yds ff 3 18 . 1-0 1 1-0 .	blkd kick saf 2 .

Rushing	gp	att	gain	loss	net	avg	td	lg	avg	/a
Cam'Ron Harris	5	58	371	33	338	5.8	5	75	67	
D'Eriq King	5	53	345	72	273	5.2	2	56	54	
Donald Chaney, Jr.	5	28	126	3	123	4.4	2	33	24	
Jaylan Knighton	5	26	121	0	121	4.7	1	25	24	
Robert Burns	5	13	58	2	56	4.3	0	13	11	.2
N'Kosi Perry	3	4	6	14	-8	-2.0	0	5	-2	.7
TEAM	4	4	0	8	-8	-2.0	0	0	-2	.0
Total	5	186	1027	132	895	4.8	10	75	179	
Opponents	5	181	917	197	720	4.0	5	72	144	.0
• •										
Passing	gp	effi	c com	p-att-int	i p	ct	yds	td	lg	avg/g
D'Eriq King	5	135.0	6 91	-153-4	59.	.5 1	079	10	75	215.8
N'Kosi Perry	3	115.2	4 6	-11-1	54.	.5	64	1	18	21.3
TEAM	4	0.0	0 0)-1-0	0.	.0	0	0	0	0.0
Total	5	132.9	2 97	-165-5	58.	.8 1	143	11	75	228.6
Opponents	5	123.9	3 119	-199-4	59.	.8 1	261	9	55	252.2
Receiving	gp	no.	yds	avg	td	lg	avg			
Brevin Jordan	4	18	243	13.5	3	47	60			
Michael Harley	5	17	174	10.2	1	38	34	.8		
Mark Pope										
•	5	16	188	11.8	0	31	37			
Cam'Ron Harris	5	11	75	6.8	0 1	31 35	15	.0		
Cam'Ron Harris Jaylan Knighton	5 5	11 10		6.8 13.6	1 1		15 27	.0 .2		
Cam'Ron Harris Jaylan Knighton Dee Wiggins	5 5 5	11 10 9	75 136 118	6.8 13.6 13.1	1 1 1	35	15 27 23	.0 .2 .6		
Cam'Ron Harris Jaylan Knighton Dee Wiggins Will Mallory	5 5	11 10 9 5	75 136	6.8 13.6	1 1	35 75	15 27	.0 .2 .6		
Cam'Ron Harris Jaylan Knighton Dee Wiggins	5 5 5 4	11 10 9 5 2	75 136 118	6.8 13.6 13.1	1 1 1	35 75 40 45 42	15 27 23 16 14	.0 .2 .6 .6		
Cam'Ron Harris Jaylan Knighton Dee Wiggins Will Mallory	5 5 5 4 5	11 10 9 5 2	75 136 118 83	6.8 13.6 13.1 16.6	1 1 1 3	35 75 40 45	15 27 23 16 14	.0 .2 .6		
Cam'Ron Harris Jaylan Knighton Dee Wiggins Will Mallory Keyshawn Smith	5 5 5 4	11 10 9 5 2 2	75 136 118 83 58	6.8 13.6 13.1 16.6 29.0	1 1 1 3 0	35 75 40 45 42	15 27 23 16 14	.0 .2 .6 .6		
Cam'Ron Harris Jaylan Knighton Dee Wiggins Will Mallory Keyshawn Smith Robert Burns	5 5 5 4 5	11 10 9 5 2	75 136 118 83 58 26	6.8 13.6 13.1 16.6 29.0 13.0	1 1 1 3 0 0	35 75 40 45 42 18	15 27 23 16 14 5	.0 .2 .6 .6 .5		
Cam'Ron Harris Jaylan Knighton Dee Wiggins Will Mallory Keyshawn Smith Robert Burns Michael Redding III Donald Chaney, Jr. Jeremiah Payton	5 5 5 4 5 5	11 10 9 5 2 2	75 136 118 83 58 26 13	6.8 13.6 13.1 16.6 29.0 13.0 6.5	1 1 1 3 0 0	35 75 40 45 42 18 7	15 27 23 16 14 5 2	.0 .2 .6 .6 .5 .2		
Cam'Ron Harris Jaylan Knighton Dee Wiggins Will Mallory Keyshawn Smith Robert Burns Michael Redding III Donald Chaney, Jr.	5 5 5 4 5 5 5	11 10 9 5 2 2 2	75 136 118 83 58 26 13	6.8 13.6 13.1 16.6 29.0 13.0 6.5 6.0	1 1 1 3 0 0 1	35 75 40 45 42 18 7 15	15 27 23 16 14 5 2 2	.0 .2 .6 .6 .5 .2 .6		
Cam'Ron Harris Jaylan Knighton Dee Wiggins Will Mallory Keyshawn Smith Robert Burns Michael Redding III Donald Chaney, Jr. Jeremiah Payton	5 5 5 4 5 5 4 5 4	11 10 9 5 2 2 2 2	75 136 118 83 58 26 13 12 13 6	6.8 13.6 13.1 16.6 29.0 13.0 6.5 6.0 13.0	1 1 1 3 0 0 1 0 0	35 75 40 45 42 18 7 15	15 27 23 16 14 5 2 2	.0 .2 .6 .6 .5 .2 .6 .4 .2		
Cam'Ron Harris Jaylan Knighton Dee Wiggins Will Mallory Keyshawn Smith Robert Burns Michael Redding III Donald Chaney, Jr. Jeremiah Payton Marshall Few	5 5 5 4 5 5 4 5	11 10 9 5 2 2 2 2 1	75 136 118 83 58 26 13 12 13 6	6.8 13.6 13.1 16.6 29.0 13.0 6.5 6.0 13.0 6.0	1 1 1 3 0 0 1 0 0	35 75 40 45 42 18 7 15 13 6	15 27 23 16 14 5 2 2 3	.0 .2 .6 .6 .5 .2 .6 .4 .2 .2		

no.	yds	avg	td	lg
6	32	5.3	0	20
2	8	4.0	0	8
8	40	5.0	0	20
3	17	5.7	0	9
no.	yds	avg	td	lg
2	0	0.0	0	0
1	0	0.0	0	0
1	8	8.0	0	8
4	8	2.0	0	8
5	76	15.2	0	34
no.	yds	avg	td	lg
5	111	22.2	0	31
5	111	22.2	0	31
6	102	17.0	0	26
no.	yds	avg	td	lg
1	-8	-8.0	0	0
0	0	0.0	1	0
1	-8	-8.0	1	0
0	0	0.0	0	0
	6 2 8 3 no. 2 1 1 4 5 5 no. 5 6 no. 1 0 1	6 32 2 8 8 40 3 17 no. yds 2 0 1 0 1 8 4 8 5 76 no. yds 5 111 5 111 6 102 no. yds 1 -8 0 0 1 -8	6 32 5.3 2 8 4.0 8 40 5.0 3 17 5.7 no. yds avg 2 0 0.0 1 0 0.0 1 8 8.0 4 8 2.0 5 76 15.2 no. yds avg 5 111 22.2 6 102 17.0 no. yds avg 1 -8 -8.0 0 0 0.0 1 -8 -8.0	6 32 5.3 0 2 8 4.0 0 8 40 5.0 0 3 17 5.7 0 no. yds avg td 2 0 0.0 0 1 0 0.0 0 1 8 8.0 0 4 8 2.0 0 5 76 15.2 0 no. yds avg td 5 111 22.2 0 6 102 17.0 0 no. yds avg td 1 -8 -8.0 0 0 0 0.0 1 1 -8 -8.0 1

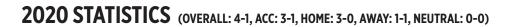
				PAT				
Scoring	td	fg	kick	rush	rcv pass	s dxp	saf	pts
Jose Borregales	-	8-8	21-21	-		-	-	45
Cam'Ron Harris	6	-	-	-		-	-	36
Brevin Jordan	3	-	-	-		-	-	18
Will Mallory	3	-	-	-		-	-	18
D'Eriq King	2	-	-	-		-	-	12
Jaylan Knighton	2	-	-	-		-	-	12
Donald Chaney, Jr.	2	-	-	-		-	-	12
DJ Ivey	1	-	-	-		-	-	6
Michael Harley	1	-	-	-		-	-	6
Dee Wiggins	1	-	-	-		-	-	6
Michael Redding III	1	-	-	-		-	-	6
Camden Price	-	-	1-1	-		-	-	1
Total	22	8-8	22-22	-		T -	-	178
Opponents	14	7-10	14-14	-		-	-	119

Total Offense	g	plays	rush	pass	total	avg/g
D'Eriq King	5	206	273	1079	1352	270.4
Cam'Ron Harris	5	58	338	0	338	67.6
Donald Chaney, Jr.	5	28	123	0	123	24.6
Jaylan Knighton	5	26	121	0	121	24.2
N'Kosi Perry	3	15	-8	64	56	18.7
Robert Burns	5	13	56	0	56	11.2
TEAM	4	5	-8	0	-8	-2.0
Total	5	351	895	1143	2038	407.6
Opponents	5	380	720	1261	1981	396.2
Total	-	351	895		2038	4(

fg	pct.	01-19	20-29	30-39	40-49	50-99	lg	blk
8-8	100.0	0-0	2-2	2-2	3-3	1-1	57	0
Miami ((FL)			Oppoi	nents			
(25)				-				
(48),(5	7),(22),	(40)		(40),(2)	22)			
(30)				(26)				
(42)				37,61	,33			
(37)				(33),(24),(36),(30)		
	8-8 Miami (25) (48),(5 (30) (42)	8-8 100.0 Miami (FL) (25) (48),(57),(22), (30) (42)	8-8 100.0 0-0 Miami (FL) (25) (48),(57),(22),(40) (30) (42)	8-8 100.0 0-0 2-2 Miami (FL) (25) (48),(57),(22),(40) (30) (42)	8-8 100.0 0-0 2-2 2-2 Miami (FL) Oppor (25) - (48),(57),(22),(40) (40),((30) (26) (42) 37,61	8-8 100.0 0-0 2-2 2-2 3-3 Miami (FL) Opponents (25) - (48),(57),(22),(40) (40),(22) (30) (26) (42) 37,61,33	8-8 100.0 0-0 2-2 2-2 3-3 1-1 Miami (FL) Opponents (25) - (48),(57),(22),(40) (40),(22) (30) (26) (42) 37,61,33	8-8 100.0 0-0 2-2 2-2 3-3 1-1 57 Miami (FL) Opponents (25) - (48),(57),(22),(40) (40),(22) (30) (26) (42) 37,61,33

Punting	no.	yds	avg	lg	tb	fc	i20 50)+	blk
Lou Hedley	22	1047	47.6	60	0	17	5	6	0
Matias Gasc	1	36	36.0	36	0	0	1	0	0
Total	23	1083	47.1	60	0	17	6	6	0
Opponents	28	1208	43.1	59	1	11	9	9	0
Kickoffs	no.	yds	avg	tb	ob	retn	ne	t y	/dln
Jose Borregales	33	2079	63.0	24	1				
Total	33	2079	63.0	24	1	17.0	41.7	7	23
Opponents	24	1503	62.6	17	1	22.2	40.3	3	24

Numbers in (parentheses) indicate field goal was made.



All Purpose	g	rush	rcv	pr	kr	ir	total	avg/g
Cam'Ron Harris	5	338	75	0	0	0	413	82.6
Mark Pope	5	0	188	32	111	0	331	66.2
D'Eriq King	5	273	0	0	0	0	273	54.6
Jaylan Knighton	5	121	136	0	0	0	257	51.4
Brevin Jordan	4	0	243	0	0	0	243	60.8
Michael Harley	5	0	174	0	0	0	174	34.8
Donald Chaney,	5	123	12	0	0	0	135	27.0
Dee Wiggins	5	0	118	0	0	0	118	23.6
Will Mallory	5	0	83	0	0	0	83	16.6
Robert Burns	5	56	26	0	0	0	82	16.4
Keyshawn Smith	4	0	58	0	0	0	58	14.5
Jeremiah Payton	4	0	13	0	0	0	13	3.2
Michael Redding	5	0	13	0	0	0	13	2.6
Bubba Bolden	5	0	0	0	0	8	8	1.6
Xavier Restrepo	4	0	0	8	0	0	8	2.0
Marshall Few	5	0	6	0	0	0	6	1.2
Larry Hodges	4	0	-2	0	0	0	-2	-0.5
TEAM	4	-8	0	0	0	0	-8	-2.0
N'Kosi Perry	3	-8	0	0	0	0	-8	-2.7
Total	5	895	1143	40	111	8	2197	439.4
Opponents	5	720	1261	17	102	76	2176	435.2

				Ta	ckles		Sacks	Pass d	lefense		Fumbles		blkd	
#	Defensive Leaders	gр	ua	а	tot	tfl/yds	no-yds	int-yds	brup	qbh	rcv-yds	ff	kick	saf
21	Bubba Bolden	5	26	7	33	4.0-15	1.0-5	1-8	2			3	2	
5C	Amari Carter	5	22	4	26						18			
2R	Quincy Roche	5	15	6	21	9.5-38	2.5-15			4	1-0	1		
	Gilbert Frierson	5	11	9	20	6.0-13			2		1-0			
	Gurvan Hall, Jr.	5	11	8	19					1				
	Zach McCloud	5	12	7	19	2.0-23	2.0-23		1		1-0	1		
	Bradley Jennings, Jr	5	10	8	18	4.5-8	1.0-4							
	Nesta Jade Silvera	5	8	9	17	3.0-17	1.0-14	•	1	3	•		•	
	Sam Brooks, Jr.	5	7	8	15	0.5-0	110 11	·	1		•	i	•	
	Al Blades, Jr.	5	12	3	15	0.5 0	•	2-0	6	•		- 1	•	
	DJ Ivey	5	12	3	15	•	•	2 0	1	•	•	•	•	•
	Te'Cory Couch	5	11	1	12	•	•	•	3	•	•	1	•	
	Jaelan Phillips	5	6	6		4.5-14	1.5-5	1-0	2	4	•	-	•	•
					12			1-0	2	- 1	•	- 1		
	Jared Harrison-Hunte	5	7	3	10	5.0-35	3.0-33			1		-1	1	•
	Brian Balom	5	6	3	9							•		
	Ryan Ragone	5	4	5	9	2.5-9	1.0-7					•	•	
	Keontra Smith	5	5	2	7				1	2		•		
	Jahfari Harvey	5	4	3	7	2.5-13	0.5-6			5				
	Jonathan Ford	5		6	6	0.5-0				1				
	Cam Williams	4	2	2	4					1				
29	Isaiah Dunson	4	3	1	4									
11	Corey Flagg, Jr.	4		4	4									
92	Jason Blissett, Jr.	5	3	1	4									
7S	Waynmon Steed	3	1	2	3	1.5-2								
8A	Tirek Austin-Cave	4		3	3									
9H	Avery Huff	4		3	3									
	Quentin Williams	1		2	2	0.5-1								
	Marcus Clarke	3		2	2									
	D'Eriq King	5	2	_	2		_							
	TEAM	4	2		2	2.0-8			·	i	į			
	Jordan Miller	5	1	1	2	0.5-6	0.5-6	·	•	1		i	•	
	Jalar Holley	5		2	2	0.5 0	0.5 0	•	•		•	•	•	•
	Donald Chaney, Jr.	5	1		1	•	•	•	•	•	•	•	•	•
	Clay James	5	1	•	1	•	•	•	•			- 1	•	
	•		_	•	=		•			•	•	•	•	•
	Dee Wiggins	5 5	1	•	1		•					•		
	Michael Parrott		1	•	1	•	•		•			•	•	•
	Xavier Restrepo	4	1	•	1							•		
	Jalen Harrell	1	1		1							•	•	
	Robert Burns	5	1		1							•		
	Marshall Few	5		1	1									
	Larry Hodges	4	1		1							٠		
	Christian Williams	1	1		1									
33	Chantz Williams	2		1	1				1	1		٠		
62	Jarrid Williams	4	1		1									
	Total	5	213	126	339	49-202	14-118	4-8	21	24	48	7	3	
	Opponents	5	195	131	326	45-139	12-68	5-76	21	9	3-0	4		

Comp	Att	Int	Pct	Yards	TD	Long	Sacked	Effic
16	24	0	66.7	144	1	25	2-14	130.82
18	30	0	60.0	325	3	75	1-2	184.00
29	40	0	72.5	267	2	40	0-0	145.07
12	28	2	42.9	121	0	42	4-27	64.87
16	31	2	51.6	222	4	45	4-19	141.45
91	153	4	59.5	1079	10	75	11-62	135.06
Comp	Att	Int	Pct	Yards	TD	Long	Sacked	Effic
2	3	0	66.7	14	0	8	0-0	105.87
4	7	0	57.1	50	1	18	0-0	164.29
0	1	1	0.0	0	0	0	1-6	-200.00
6	11	1	54.5	64	1	18	1-6	115.24
Comp	Att	Int	Pct	Yards	TD	Long	Sacked	Effic
0	1	0	0.0	0	0	0	0-0	0.00
0	1	0	0.0	0	0	0	0-0	0.00
	16 18 29 12 16 91 Comp 2 4 0 6 Comp	16 24 18 30 29 40 12 28 16 31 91 153 Comp Att 2 3 4 7 0 1 6 11 Comp Att 0 1	16 24 0 18 30 0 29 40 0 12 28 2 16 31 2 91 153 4 Comp Att Int 2 3 0 4 7 0 0 1 1 6 11 1 Comp Att Int 0 1 0	16 24 0 66.7 18 30 0 60.0 29 40 0 72.5 12 28 2 42.9 16 31 2 51.6 91 153 4 59.5 Comp Att Int Pct 2 3 0 66.7 4 7 0 57.1 0 1 1 0.0 6 11 1 54.5 Comp Att Int Pct 0 1 0 0.0	16 24 0 66.7 144 18 30 0 60.0 325 29 40 0 72.5 267 12 28 2 42.9 121 16 31 2 51.6 222 91 153 4 59.5 1079 Comp Att Int Pct Yards 2 3 0 66.7 14 4 7 0 57.1 50 0 1 1 0.0 0 6 11 1 54.5 64 Comp Att Int Pct Yards 0 1 0 0.0 0	16 24 0 66.7 144 1 18 30 0 60.0 325 3 29 40 0 72.5 267 2 12 28 2 42.9 121 0 16 31 2 51.6 222 4 91 153 4 59.5 1079 10 Comp Att Int Pct Yards TD 2 3 0 66.7 14 0 4 7 0 57.1 50 1 0 1 1 0.0 0 0 6 11 1 54.5 64 1 Comp Att Int Pct Yards TD 0 1 0 0.0 0 0	16 24 0 66.7 144 1 25 18 30 0 60.0 325 3 75 29 40 0 72.5 267 2 40 12 28 2 42.9 121 0 42 16 31 2 51.6 222 4 45 91 153 4 59.5 1079 10 75 Comp Att Int Pct Yards TD Long 2 3 0 66.7 14 0 8 4 7 0 57.1 50 1 18 0 1 1 0.0 0 0 0 6 11 1 54.5 64 1 18 Comp Att Int Pct Yards TD Long 0 1 0 0 0 0 0	16 24 0 66.7 144 1 25 2-14 18 30 0 60.0 325 3 75 1-2 29 40 0 72.5 267 2 40 0-0 12 28 2 42.9 121 0 42 4-27 16 31 2 51.6 222 4 45 4-19 91 153 4 59.5 1079 10 75 11-62 Comp Att Int Pct Yards TD Long Sacked 2 3 0 66.7 14 0 8 0-0 4 7 0 57.1 50 1 18 0-0 0 1 1 0.0 0 0 0 1-6 6 11 1 54.5 64 1 18 1-6 Comp Att I

RUSHING	No-Yds/TD	UAB	LOU	FS	CU	UP
Harris, C RB	58-338/5	17-134/2	9-134/1	12-43/2	8-3/0	12-24/0
King, D QB	53-273/2	12-83/1	8-9/0	8-65/0	14-84/1	11-32/0
Chaney, D RB	28-123/2	8-52/0	7-10/0	7-35/2	1-8/0	5-18/0
Knighton, J RB	26-121/1	9-59/0	4-9/1	5-28/0	1-0/0	7-25/0
Burns, R RB	13-56/0	4-12/0	1-1/0	4-28/0	-	4-15/0
Perry, N QB	48/0	23/0	DNP	1-1/0	16/0	DNP
TEAM	48/0	-	13/0	-	DNP	35/0
RECEIVING	No-Yds/TD	UAB	LOU	FS	CU	UP
Jordan, B TE	18-243/3	3-51/1	7-120/1	5-41/1	3-31/0	DNP
Pope, M WR	16-188/0	2-18/0	4-64/0	5-60/0	-	5-46/0
Harley, M WR	17-174/1	3-27/0	2-30/0	7-53/0	3-17/0	2-47/1
Knighton, J RB	10-136/1	-	1-75/1	3-35/0	11/0	5-27/0
Wiggins, D WR	9-118/1	3-25/0	2-15/0	3-54/1	1-24/0	-
Mallory, W TE	5-83/3	-	1-17/1	1-10/0	1-5/0	2-51/2
Harris, C RB	11-75/1	4-10/0	1-4/0	4-20/0	1-6/0	1-35/1
Smith, Key WR	2-58/0	-	DNP	-	1-42/0	1-16/0
Burns, R RB	2-26/0	1-8/0	-	1-18/0	-	-
Payton, J WR	1-13/0	1-13/0	DNP	-	-	-
Redding, M WR	2-13/1	-	-	2-13/1	-	-
Chaney, D RB	2-12/0	-	-	1-15/0	13/0	-
Few, M WR	1-6/0	1-6/0	-	-	-	-
Hodges, LTE	12/0	-	DNP	12/0	-	-

PUNT RETURNS	No-Yds	UAB	LOU	FS	CU	UP
Pope, M	6-32	3-20	1-10	2-2	-	-
Restrepo, X	2-8	-	DNP	1-8	-	1-0
KICK RETURNS	No-Yds	UAB	LOU	FS	CU	UP
Pope, M	5-111	2-41	-	2-52	1-18	-
INT. RETURNS	No-Yds	UAB	LOU	FS	CU	UP
INT. RETURNS Blades, A	No-Yds 2-0	UAB -	LOU 1-0	FS 1-0	CU -	UP_
					CU - -	
Blades, A	2-0	-	1-0	1-0	-	-
Blades, A Phillips, J	2-0 1-0	-	1-0	1-0 1-0	-	-
Blades, A Phillips, J	2-0 1-0	-	1-0	1-0 1-0	-	-

ALL-PURPOSE YARDS	Total	UAB	LOU	FS	CU	UP
Harris, C	413	144	138	63	9	59
Pope, M	331	79	74	114	18	46
King, D	273	83	9	65	84	32
Knighton, J	257	59	84	63	-1	52
Jordan, B	243	51	120	41	31	DNP
Harley, M	174	27	30	53	17	47
Chaney, D	135	52	10	50	5	18
Wiggins, D	118	25	15	54	24	-
Mallory, W	83	-	17	10	5	51
Burns, R	82	20	1	46	-	15
Smith, Key	58	-	DNP	-	42	16
Payton, J	13	13	DNP	-	-	-
Redding, M	13	-	-	13	-	-
Restrepo, X	8	-	DNP	8	-	-
Bolden, B	8	-	-	8	-	-
Few, M	6	6	-	-	-	-
Hodges, L	-2	-	DNP	-2	-	-
Perry, N	-8	-3	DNP	1	-6	DNP
TEAM	-8	-	-3	-	-	-5

Total Tackles	UA-A	Total	UAB	LOU	FS	CU	UP
Bolden, B DB	26-7	33	1-1	9-2	4-0	8-2	4-2
Carter, A DB	22-4	26	4-1	8-0	5-1	1-0	4-2
Roche, Q DL	15-6	21	3-1	2-1	3-0	3-1	4-3
Frierson, G DB	11-9	20	2-1	2-2	2-3	5-1	0-2
Hall, G DB	11-8	19	1-2	4-0	0-2	1-1	5-3
McCloud, Z LB	12-7	19	2-0	6-3	2-3	1-0	1-1
Jennings, B LB	10-8	18	2-4	1-0	0-1	5-2	2-1
Silvera, N DL	8-9	17	1-4	2-2	2-1	3-1	0-1
Ivey, D DB	12-3	15	2-1	1-1	4-0	2-0	3-1
Brooks, S LB	7-8	15	0-3	4-2	0-1	1-1	2-1
Blades, A DB	12-3	15	2-1	5-1	1-0	4-0	0-1
Couch, T DB	11-1	12	1-0	5-1	2-0	2-0	1-0
Phillips, J DL	6-6	12	0-2	2-1	2-1	1-0	1-2
Harrison-Hunte DL	7-3	10	0-2	2-0	1-0	1-0	3-1
Ragone, R LB	4-5	9	0-1	1-0	2-4	1-0	-
Balom, B DB	6-3	9	-	1-0	2-1	3-2	-
Harvey, J DL	4-3	7	-	1-0	1-0	2-1	0-2
Smith, Keo DB	5-2	7	0-1	3-0	-	2-1	-
Ford, J DL	0-6	6	0-2	-	0-1	0-1	0-2
Williams, C DL	2-2	4	DNP	1-0	0-2	1-0	-
Dunson, I DB	3-1	4	DNP	1-0	1-1	-	1-0
Flagg, C LB	0-4	4	-	DNP	0-1	0-1	0-2
Blissett, J DL	3-1	4	-	-	0-1	3-0	DNP
Steed, W LB	1-2	3	0-1	1-0	0-1	DNP	DNP
Austin-Cave, T LB	0-3	3	-	DNP	0-2	-	0-1
Huff, A LB	0-3	3	-	0-1	0-1	DNP	0-1
Williams, Q DL	0-2	2	DNP	DNP	0-2	DNP	DNP
Clarke, M DB	0-2		DNP	0-1	0-1	DNP	DNP
King, D	2-0	2	-	-	-	-	2-0
TEĂM	2-0		2-0	-	-	-	
Miller, J DL	1-1	2	-	-	-	-	1-1
Holley, J DL	0-2		-	-	0-2		DNP
Chaney, D	1-0	1	-	-	-	1-0	-
James, C_	1-0	1	-	-	-	1-0	-
Wiggins, D	1-0	1	-		-	1-0	-
Parrott, M	1-0	1	-	1-0	-	-	-
Restrepo, X	1-0	1		DNP	1-0		
Harrell, J DB	1-0	1	DNP	DNP	1-0	DNP	DNP
Burns, R	1-0	1	-	-	-	1-0	-
Few, M	0-1	1	-		-	0-1	-
Hodges, L	1-0	1	-	DNP		1-0	
Williams, Chr DB	1-0	1	1-0	DNP	DNP	DNP	DNP
Williams, Cha DL	0-1	1	-	DNP	0-1	DNP	DNP
Williams, J	1-0	1	-	-	-	1-0	DNP

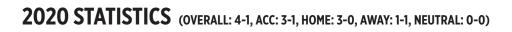
TACKLES FOR LOSS	UA-A	Total	UAB	LOU	FS	CU	UP
Roche, Q DL	8-3	9.5	1.0-5	2.5-7	2.0-12	-	4.0-14
Frierson, G DB	6-0	6.0	1.0-1	-	2.0-3	3.0-9	-
Harrison-Hunte DL	5-0	5.0	-	2.0-14	1.0-10	-	2.0-11
Phillips, J DL	3-3	4.5	0.5-1	1.0-2	1.0-4	1.0-3	1.0-4
Jennings, B LB	4-1	4.5	2.0-2	1.0-4	0.5-1	1.0-1	-
Bolden, B DB	4-0	4.0	-	1.0-2	2.0-6	-	1.0-7
Silvera, N DL	2-2	3.0	1.0-2	-	1.0-14	1.0-1	-
Ragone, R LB	2-1	2.5	-	-	1.5-7	1.0-2	-
Harvey, J DL	2-1	2.5	-	-	-	2.0-7	0.5-6
TEAM	2-0	2.0	2.0-8	-	-	-	-
McCloud, Z LB	2-0	2.0	-	1.0-14	1.0-9	-	-
Steed, W LB	1-1	1.5	0.5-1	1.0-1	-	DNP	DNP
Brooks, S LB	0-1	0.5	-	0.5-0	-	-	-
Williams, Q DL	0-1	0.5	DNP	DNP	0.5-1	DNP	DNP
Ford, J DL	0-1	0.5	-	-	0.5-0	-	-
Miller, J DL	0-1	0.5	-	-	-	-	0.5-6

SACKS	UA-A	Total	UAB	LOU	FS	CU	UP
Harrison-Hunte DL	3-0	3.0	-	1.0-13	1.0-10	-	1.0-10
Roche, Q DL	2-1	2.5	1.0-5	-	1.0-7	-	0.5-3
McCloud, Z LB	2-0	2.0	-	1.0-14	1.0-9	-	-
Phillips, J DL	1-1	1.5	-	-	-	1.0-3	0.5-2
Bolden, B DB	1-0	1.0	-	-	1.0-5	-	-
Ragone, R LB	1-0	1.0	-	-	1.0-7	-	-
Jennings, B LB	1-0	1.0	-	1.0-4	-	-	-
Silvera, N DL	1-0	1.0	-	-	1.0-14	-	-
Harvey, J DL	0-1	0.5	-	-	-	-	0.5-6
Miller, J DL	0-1	0.5	-	-	-	-	0.5-6



INDIVIDUAL GAME HIGHS

Rushes	17	Cam'Ron Harris vs UAB (Sep 10, 2020)
Yards Rushing	134	Cam'Ron Harris vs UAB (Sep 10, 2020)
3	134	Cam'Ron Harris at Louisville (Sep 19, 2020)
TD Rushes	2	Cam'Ron Harris vs UAB (Sep 10, 2020)
	2	Cam'Ron Harris vs Florida St. (Sep 26, 2020)
	2	Donald Chaney, Jr. vs Florida St. (Sep 26, 2020)
Long Rush	75	Cam'Ron Harris at Louisville (Sep 19, 2020)
Pass attempts	40	D'Eriq King vs Florida St. (Sep 26, 2020)
Pass completions	29	D'Eriq King vs Florida St. (Sep 26, 2020)
Yards Passing	325	D'Erig King at Louisville (Sep 19, 2020)
TD Passes	4	D'Erig King vs Pittsburgh (Oct 17, 2020)
Long Pass	75	D'Eriq King at Louisville (Sep 19, 2020)
Receptions	7	Brevin Jordan at Louisville (Sep 19, 2020)
	7	Michael Harley vs Florida St. (Sep 26, 2020)
Yards Receiving	120	Brevin Jordan at Louisville (Sep 19, 2020)
TD Receptions	2	Will Mallory vs Pittsburgh (Oct 17, 2020)
Long Reception	75	Jaylan Knighton at Louisville (Sep 19, 2020)
Field Goals	4	Jose Borregales at Louisville (Sep 19, 2020)
Long Field Goal	57	Jose Borregales at Louisville (Sep 19, 2020)
Punts	7	Lou Hedley at Clemson (Oct 10, 2020)
Punting Avg	51.7	Lou Hedley vs Pittsburgh (Oct 17, 2020)
Long Punt	60	Lou Hedley vs Pittsburgh (Oct 17, 2020)
Punts inside 20	2	Lou Hedley vs UAB (Sep 10, 2020)
Long Punt Return	20	Mark Pope vs UAB (Sep 10, 2020)
Long Kickoff Return	31	Mark Pope vs Florida St. (Sep 26, 2020)
Tackles	11	Bubba Bolden at Louisville (Sep 19, 2020)
Sacks	1.0	Quincy Roche vs UAB (Sep 10, 2020)
	1.0	Jared Harrison-Hunte at Louisville (Sep 19, 2020)
	1.0	Zach McCloud at Louisville (Sep 19, 2020)
	1.0	Bradley Jennings, Jr at Louisville (Sep 19, 2020)
	1.0	Ryan Ragone vs Florida St. (Sep 26, 2020)
	1.0	Zach McCloud vs Florida St. (Sep 26, 2020)
	1.0	Bubba Bolden vs Florida St. (Sep 26, 2020)
	1.0	Quincy Roche vs Florida St. (Sep 26, 2020)
	1.0	Nesta Jade Silvera vs Florida St. (Sep 26, 2020)
	1.0	Jared Harrison-Hunte vs Florida St. (Sep 26, 2020)
	1.0	Jaelan Phillips at Clemson (Oct 10, 2020)
	1.0	Jared Harrison-Hunte vs Pittsburgh (Oct 17, 2020)
Tackles For Loss	4.0	Quincy Roche vs Pittsburgh (Oct 17, 2020)
Interceptions	1	Al Blades, Jr. at Louisville (Sep 19, 2020)
	1	Bubba Bolden vs Florida St. (Sep 26, 2020)
	1	Jaelan Phillips vs Florida St. (Sep 26, 2020)
	1	Al Blades, Jr. vs Florida St. (Sep 26, 2020)



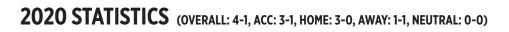
TEAM GAME HIGHS

Rushes	52	vs UAB (Sep 10, 2020)
Yards Rushing	337	vs UAB (Sep 10, 2020)
Yards Per Rush	6.5	vs UAB (Sep 10, 2020)
TD Rushes	4	vs Florida St. (Sep 26, 2020)
Pass attempts	48	vs Florida St. (Sep 26, 2020)
Pass completions	33	vs Florida St. (Sep 26, 2020)
Yards Passing	325	at Louisville (Sep 19, 2020)
Yards Per Pass	10.8	at Louisville (Sep 19, 2020)
TD Passes	4	vs Pittsburgh (Oct 17, 2020)
Total Plays	85	vs Florida St. (Sep 26, 2020)
Total Offense	517	vs Florida St. (Sep 26, 2020)
Yards Per Play	8.1	at Louisville (Sep 19, 2020)
Points	52	vs Florida St. (Sep 26, 2020)
Sacks By	6	vs Florida St. (Sep 26, 2020)
First Downs	33	vs Florida St. (Sep 26, 2020)
Penalties	15	at Clemson (Oct 10, 2020)
Penalty Yards	135	at Clemson (Oct 10, 2020)
Turnovers	3	at Clemson (Oct 10, 2020)
Interceptions By	3	vs Florida St. (Sep 26, 2020)
Punts	7	at Clemson (Oct 10, 2020)
Punting Avg	51.7	vs Pittsburgh (Oct 17, 2020)
Long Punt	60	vs Pittsburgh (Oct 17, 2020)
Punts inside 20	2	vs UAB (Sep 10, 2020)
Long Punt Return	20	vs UAB (Sep 10, 2020)



OPPONENT INDIVIDUAL GAME HIGHS

Rushes	27	Hawkins, J., at Louisville (Sep 19, 2020)
Yards Rushing	164	Hawkins, J., at Louisville (Sep 19, 2020)
TD Rushes	2	ETIENNE, at Clemson (Oct 10, 2020)
Long Rush	72	ETIENNE, at Clemson (Oct 10, 2020)
Pass attempts	46	Yellen, J, vs Pittsburgh (Oct 17, 2020)
Pass completions	29	LAWRENCE, at Clemson (Oct 10, 2020)
Yards Passing	307	Cunningham, M., at Louisville (Sep 19, 2020)
TD Passes	3	Cunningham, M., at Louisville (Sep 19, 2020)
	3	LAWRENCE, at Clemson (Oct 10, 2020)
Long Pass	55	Yellen, J, vs Pittsburgh (Oct 17, 2020)
Receptions	8	MITCHELL, Myron, vs UAB (Sep 10, 2020)
	8	Atwell, T., at Louisville (Sep 19, 2020)
	8	ETIENNE, at Clemson (Oct 10, 2020)
	8	Addison, J, vs Pittsburgh (Oct 17, 2020)
Yards Receiving	147	Addison, J, vs Pittsburgh (Oct 17, 2020)
TD Receptions	2	Atwell, T., at Louisville (Sep 19, 2020)
	2	GALLOWAY, at Clemson (Oct 10, 2020)
Long Reception	55	Addison, J, vs Pittsburgh (Oct 17, 2020)
Field Goals	4	Kessman, A, vs Pittsburgh (Oct 17, 2020)
Long Field Goal	40	Turner, J., at Louisville (Sep 19, 2020)
Punts	11	GREENWELL, Kyle, vs UAB (Sep 10, 2020)
Punting Avg	52.7	SPIERS, at Clemson (Oct 10, 2020)
Long Punt	59	GREENWELL, Kyle, vs UAB (Sep 10, 2020)
Punts inside 20	4	Christodoulou, vs Pittsburgh (Oct 17, 2020)
Long Punt Return	9	Turner, D, vs Pittsburgh (Oct 17, 2020)
Long Kickoff Return	26	Hall, H., at Louisville (Sep 19, 2020)
Tackles	15	WILDER, Noah, vs UAB (Sep 10, 2020)
Sacks	2.0	Campbell, P, vs Pittsburgh (Oct 17, 2020)
Tackles For Loss	2.5	BA. SPECTOR, at Clemson (Oct 10, 2020)
	2.5	Campbell, P, vs Pittsburgh (Oct 17, 2020)
Interceptions	1	PATTERSON, at Clemson (Oct 10, 2020)
	1	KENDRICK, at Clemson (Oct 10, 2020)
	1	S. JONES, at Clemson (Oct 10, 2020)
	1	Ford, P, vs Pittsburgh (Oct 17, 2020)
	1	Williams, M, vs Pittsburgh (Oct 17, 2020)



OPPONENT TEAM GAME HIGHS

Rushes	49	at Louisville (Sep 19, 2020)
Yards Rushing	258	at Clemson (Oct 10, 2020)
Yards Per Rush	5.9	at Clemson (Oct 10, 2020)
TD Rushes	3	at Clemson (Oct 10, 2020)
Pass attempts	47	vs Pittsburgh (Oct 17, 2020)
Pass completions	29	at Clemson (Oct 10, 2020)
Yards Passing	307	at Louisville (Sep 19, 2020)
Yards Per Pass	8.5	at Louisville (Sep 19, 2020)
TD Passes	3	at Louisville (Sep 19, 2020)
	3	at Clemson (Oct 10, 2020)
Total Plays	88	at Clemson (Oct 10, 2020)
Total Offense	550	at Clemson (Oct 10, 2020)
Yards Per Play	6.2	at Clemson (Oct 10, 2020)
Points	42	at Clemson (Oct 10, 2020)
Sacks By	5	at Clemson (Oct 10, 2020)
First Downs	34	at Clemson (Oct 10, 2020)
Penalties	12	vs Florida St. (Sep 26, 2020)
Penalty Yards	113	vs Florida St. (Sep 26, 2020)
Turnovers	3	at Louisville (Sep 19, 2020)
	3	vs Florida St. (Sep 26, 2020)
Interceptions By	3	at Clemson (Oct 10, 2020)
Punts	11	vs UAB (Sep 10, 2020)
Punting Avg	52.7	at Clemson (Oct 10, 2020)
Long Punt	59	vs UAB (Sep 10, 2020)
Punts inside 20	4	vs Pittsburgh (Oct 17, 2020)
Long Punt Return	9	vs Pittsburgh (Oct 17, 2020)



#1 D'ERIQ KING

Pass Completions: 29 vs. Florida St. (Sept. 26, 2020)
Pass Attempts: 40 vs. Florida St. (Sept. 26, 2020)
Passing Yards: 325 at Louisville (Sept. 19, 2020)
Long Pass: 75T at Louisville (Sept. 19, 2020)
Passing TDs: 4 vs. Pittsburgh (Oct. 17, 2020)
Interceptions: 2 at Clemson (Oct. 10, 2020)
Carries: 14 at Clemson (Oct. 10, 2020)
Rushing Yards: 84 at Clemson (Oct. 10, 2020)
Long Rush: 56 at Clemson (Oct. 10, 2020)
Rushing TDs: 1 (2x), last at Clemson (Oct. 10, 2020)

#1 NESTA JADE SILVERA

Solo Tackles: 4 at Florida State (Nov. 2, 2019) Asst Tackles: 4 vs. Savannah State (Sept. 8, 2018) Total Tackles: 6 at Florida State (Nov. 2, 2019) TFL: 1 at Florida State (Nov. 2, 2019) Sacks: 1 at Florida State (Nov. 2, 2019)

#2 DONALD CHANEY, JR.

Carries: 8 vs. UAB (Sept. 10, 2020) Rushing Yards: 52 vs. UAB (Sept. 10, 2020) Long Rush: 33 vs. UAB (Sept. 10, 2020) Rushing TDs: 2 vs. Florida St. (Sept. 26, 2020)

#2 QUINCY ROCHE

Solo Tackles: 4 vs. Pittsburgh (Oct. 17, 2020) Asst Tackles: 3 vs. Pittsburgh (Oct. 17, 2020) Total Tackles: 7 vs. Pittsburgh (Oct. 17, 2020) TFL: 4.0 vs. Pittsburgh (Oct. 17, 2020)

Sacks: 1.0 (2x), last vs. Florida St. (Sept. 26, 2020)

#3 GILBERT FRIERSON

Solo Tackles: 5 at Clemson (Oct. 10, 2020) **Asst Tackles**: 1 (multiple times)

Total Tackles: 6 at Clemson (Oct. 10, 2020) **TFL**: 3.0 at Clemson (Oct. 10, 2020)

Interceptions: 1 (2x), last at Clemson (Oct. 10, 2020)

#3 MIKE HARLEY

Receptions: 7 vs. FIU (Sept. 22, 2018)
Receiving Yards: 116 vs. Louisville (Nov. 9, 2019)
Touchdowns: 2 vs. Louisville (Nov. 9, 2019)
Long Reception: 42, twice (last vs. UNC, Sept. 27, 2018)

#4 JAYLAN KNIGHTON

Carries: 9 vs. UAB (Sept. 10, 2020) Rushing Yards: 59 vs. UAB (Sept. 10, 2020) Long Rush: 25 vs. UAB (Sept. 10, 2020) Touchdowns: 1 at Louisville (Sept. 19, 2020)

#5 AMARI CARTER

Solo Tackles: 5 (2x), last vs. Florida St. (Sept. 26,

Asst Tackles: 4 vs. Florida (Aug. 24, 2019)
Total Tackles: 7 vs. Florida (Aug. 24, 2019)
Forced Fumbles: 1 vs. Bethune-Cookman (Sept. 2, 2017)

Interceptions: 1 vs. Florida (Aug. 24, 2019)
TFLs: 2.0 vs. Savannah State (Sept. 8, 2018)

Sacks: 1.0 (2x), last vs. Savannah State (Sept. 8, 2018)

#5 N'KOSI PERRY

Pass Completions: 28 vs. Virginia Tech (Oct. 5, 2019)
Pass Attempts: 47 vs. Virginia Tech (Oct. 5, 2019)
Passing Yards: 422 vs. Virginia Tech (Oct. 5, 2019)
Long Pass: 51 vs. Virginia Tech (Oct. 5, 2019)
Passing TDs: 4(2x), last vs. Virginia Tech (Oct. 5, 2019)
Interceptions: 2 at Virginia (Oct. 13, 2018)

#6 MARK POPE

Receptions: 5 vs. Pittsburgh (Oct. 17, 2020) Receiving Yards: 92 vs. B-Cookman (Sept. 14, 2019) Long Reception: 54 vs. B-Cookman (Sept. 14, 2019) Receiving Touchdowns: 1 (2x), last vs. FIU (Nov. 23, 2010)

#6 SAM BROOKS, JR.

Solo Tackles: 6 vs. La Tech (Dec. 27, 2019) Asst. Tackles: 6 vs. La Tech (Dec. 27, 2019) Total Tackles: 12 vs. La Tech (Dec. 27, 2019) TFL: 0.5 vs. La Tech (Dec. 27, 2019)

#7 AL BLADES, JR.

Solo Tackles: 6 vs. Louisiana Tech (Dec. 27, 2019) Asst Tackles: 4 vs. Bethune-Cookman (Sept. 14, 2019) Total Tackles: 8 vs. Louisiana Tech (Dec. 27, 2019) Interceptions: 1 (4x), last vs. Florida St. (Sept. 26, 2020)

#8 DEE WIGGINS

Receptions: 4 (2x), last at Florida State (Nov. 2, 2019) Receiving Yards: 85 vs. Louisville (Nov. 9, 2019) Long Reception: 67T vs. Louisville (Nov. 9, 2019) Receiving Touchdowns: 2 vs. Louisville (Nov. 9, 2019)

#9 BREVIN JORDAN

Receptions: 8 at Boston College (Oct. 26, 2018) Receiving Yards: 136 vs. Virginia Tech (Oct. 5, 2019) Long Reception: 51 vs. Virginia Tech (Oct. 5, 2019) Receiving Touchdowns: 2 vs. Savannah State (Sept. 8, 2018)

#21 BUBBA BOLDEN

Solo Tackles: 9 at Louisville (Sept. 19, 2020) **Total Tackles**: 11 at Louisville (Sept. 19, 2020) **Interceptions**: 1 (2x), last vs. Florida St. (Sept. 26, 2020)

#23 TE'CORY COUCH

Solo Tackles: 5 at Louisville (Sept. 19, 2020) **Total Tackles**: 6 at Louisville (Sept. 19, 2020) **PBUs**: 3 vs. Pittsburgh (Oct. 17, 2020)

#23 CAM'RON HARRIS

Carries: 18 vs. Georgia Tech (Oct. 19, 2019) Rushing Yards: 136 vs. Georgia Tech (Oct. 19, 2019) Long Rush: 75T at Louisville (Sept. 19, 2020) Rushing TDs: 2 vs. UAB (Sept. 10, 2020) Receptions: 4 (2x), last vs. Florida St. (Sept. 26, 2020)

Receiving Yards: 31 vs. Georgia Tech (Oct. 19, 2019) **Receiving TDs**: 1 (2x), last vs. Georgia Tech (Oct. 19, 2019)

#26 GURVAN HALL, JR.

Solo Tackles: 5 (2x), last vs. Pittsburgh (Oct. 17, 2020) Asst. Tackles: 6 vs. Central Michigan (Sept. 21, 2019) Total Tackles: 10 vs. Central Michigan (Sept. 21, 2019) Sacks: 1 vs. Bethune-Cookman (Sept. 14, 2019)

#44 BRADLEY JENNINGS, JR.

Solo Tackles: 5 at Clemson (Oct. 10, 2020) **Asst. Tackles**: 4 vs. UAB (Sept. 10, 2020) **Total Tackles**: 7 at Clemson (Oct. 10, 2020) **TFLs**: 2.0 vs. UAB (Sept. 10, 2020)

#53 ZACH McCLOUD

Solo Tackles: 8 at Pitt (Nov. 24, 2017) **Asst. Tackles**: 5 vs. West Virginia (Dec. 28, 2016)

Total Tackles: 10 at Pitt (Nov. 24, 2017)

Sacks: 1 (several), last at Louisville (Sept. 19, 2020) **TFL**: 2.0 vs. FSU (Oct. 6, 2018)

#85 WILL MALLORY

Receptions: 4 vs. FIU (Nov. 23, 2019) Receiving Yards: 93 vs. Duke (Nov. 30, 2019)

Long Reception: 38 vs. Central Michigan (Sept. 21, 2019) **Receiving Touchdowns**: 2 vs. Pittsburgh (Oct. 17, 2020)

#91 JORDAN MILLER

Total Tackles: 3 at North Carolina (Sept. 7, 2019) **TFLs**: 1.0 (2x), last vs. Florida State (Nov. 2, 2019)

#95 JAELAN PHILLIPS

Total Tackles: 3 (3x), last vs. Pittsburgh (Oct. 17, 2020) **TFLs**: 1.0 (3x), last vs. Pittsburgh (Oct. 17, 2020)

Sacks: 1.0 at Clemson (Oct. 10, 2020) **PBUs**: 2 vs. UAB (Sept. 10, 2020)

Interceptions: 1 vs. Florida St. (Sept. 26, 2020)

#96 JONATHAN FORD

Total Tackles: 4 vs. Virginia (Oct. 11, 2019) **TFLs**: 1.0 (3x), last vs. Virginia (Oct. 11, 2019) **Sacks**: 1.0 vs. Virginia (Oct. 11, 2019)

2020 RECAPS: GAME-BY-GAME

GAME 1 | SEPT. 10 | MIAMI GARDENS, FLA.

UAB	14
MIAMI	31

Score by Quarters	1	2	3	4	Score
UAB (1-1)	7	0	7	0	14
Miami (1-0)	7	7	17	0	31

Scori	ng Summ	nary	
1st	02:30	UAB	Watkins 16 pass from Johnson III (Quinn kick)
			2-17 0:44; UAB 7 - UM 0
	01:04	UM	Harris 66 run (Borregales kick)
			4-76 1:36; UAB 7 - UM 7
2nd	10:04	UM	King 12 run (Borregales kick)
			6-64 2:16; UAB 7 - UM 14
3rd	10:15	UM	Borregales 25 field goal
			11-66 4:45; UAB 7 - UM 17
	06:19	UAB	Brown 6 run (Quinn kick)
			9-75 3:56; UAB 14 - UM 17
	04:02	UM	Harris 4 run (Borregales kick)
			7-71 2:17; UAB 14 - UM 24
	00:00	UM	Jordan 4 pass from King (Borregales kick)
			7-75 2:42: UAB 14 - UM 31

	UAB	UM
FIRST DOWNS	14	25
RUSHES-YARDS (NET)	26-80	52-337
PASSING YDS (NET)	205	158
Passes Comp-Att-Int	19-35-0	18-27-0
TOTAL OFFENSE PLAYS-YARDS	61-285	79-495
Fumbles: Number-Lost	2-0	1-1
Punt Returns-Yards-TDs	0-0-0	3-20-0
Kickoff Returns-Yards-TDs	0-0-0	2-41-0
Interception Returns-Yards-TDs	0-0-0	0-0-0
Punts (Number-Avg)	11-42.0	6-47.5
Penalties-Yards	11-75	3-30
Possession Time	29:04	30:56
Third-Down Conversions	3 of 15	7 of 17
Fourth-Down Conversions	0 of 0	2 of 2
Red-Zone Scores-Chances	2-2	4-4
Sacks By: Number-Yards	2-14	1-5

RUSHING: UAB: Brown, Sp. 16-74/1; Brown, Jer. 8-13; TM 1--2; Johnston III 1--5; UM: Harris 17-134/2; King 12-83/1; Knighton 9-59; Chaney, Jr. 8-52; Burns 4-12; Perry 2--3

PASSING: UAB: Johnston III 15-23-0-150; Lucero 4-12-0-55; UM: King 16-24-0-144; Perry 2-3-0-14

RECEIVING: UAB: Mitchell 8-117; Watkins 3-32/1; Brown 2-8; Shropshire 1-4; Brown, Sp. 1-10; Pittman 1-10; Johnson 1-6; Stanley 1-4; Rudolph 1-4; UM: Harris 4-10; Jordan 3-51/1; Harley 3-27; Wiggins 3-25; Pope 2-18; Payton 1-13; Burns 1-8; Few 1-6

GAME 2 | SEPT. 19 | LOUISVILLE, KY.

#17/#18 MIAMI	47
#18/#16 LOUISVILLE	34

Score by Quarters	1	2	3	4	Score
Miami (2-0, 1-0)	14	6	17	10	47
Louisville (1-1, 0-1)	3	3	14	14	34

Scori	ng Sumn	nary	
1st	09:02	LOU	Turner 40 field goal
			9-58 3:22; UM 0 - LOU 3
	07:11	UM	Mallory 17 pass from King (Borregales kick)
			5-75 1:51; UM 7 - LOU 3
	01:41	UM	Knighton 3 run (Borregales kick)
			11-86 3:39; UM 14 - LOU 3
2nd	11:06	LOU	Turner 22 field goal
			12-71 5:35; UM 14 - LOU 6
	10:07	UM	Borregales 48 field goal
			6-34 0:59; UM 17 - LOU 6
	05:49	UM	Borregales 57 field goal
			7-21 2:08; UM 20 - LOU 6
3rd	11:28	LOU	Hawkins 19 run (Turner kick)
	44.45		7-75 3:32; UM 20 - LOU 13
	11:15	UM	Harris 75 run (Borregales kick)
	05.17	1011	1-75 0:13; UM 27 - LOU 13
	05:13	LOU	Atwell 6 pass from Cunningham (Turner kick)
	05:02	UM	11-74 6:02; UM 27 - LOU 20
	05.02	UM	Knighton 75 pass from King (Borregales kick) 1-75 0:11: UM 34 - LOU 20
	00:40	UM	Borregales 22 field goal
	00.40	UII	8-37 2:50: UM 37 - LOU 20
4th	10:58	UM	Borregales 40 field goal
701	10.50	OFF	9-38 2:58: UM 40 - LOU 20
	07:04	LOU	Ford 4 pass from Cunningham (Turner kick)
	07.04	LOO	8-75 3:54: UM 40 - LOU 27
	05:20	UM	Jordan 47 pass from King (Borregales kick)
	03.20	011	3-45 1:44; UM 47 - LOU 27
	02:06	LOU	Atwell 19 pass from Cunningham (Turner kick)
			8-87 3:14: UM 47 - LOU 34
			0 07 3.14, 011 47 200 34

	UM	LOU
FIRST DOWNS	19	29
RUSHES-YARDS (NET)	30-160	49-209
PASSING YDS (NET)	325	307
Passes Comp-Att-Int	18-30-0	26-36-1
TOTAL OFFENSE PLAYS-YARDS	60-485	85-516
Fumbles: Number-Lost	0-0	2-2
Punt Returns-Yards-TDs	1-10-0	0-0-0
Kickoff Returns-Yards-TDs	0-0-0	4-67-0
Interception Returns-Yards-TDs	1-0-0	0-0-0
Punts (Number-Avg)	3-42.3	4-36.8
Penalties-Yards	11-89	7-70
Possession Time	21:59	38:01
Third-Down Conversions	6 of 13	4 of 14
Fourth-Down Conversions	0 of 0	3 of 4
Red-Zone Scores-Chances	3-3	6-6
Sacks By: Number-Yards	3-31	1-2

RUSHING: UM: Harris 9-134/1; Chaney, Jr., 7-10; King 8-9; Knighton 4-9/1; Burns 1-1; TM 1--3; LOU: Hawkins 27-164/1; Hall 9-37; Cunningham 10-7; Robbins 2-6; Burkley 1--5

PASSING: UM: King 18-30-0-325; LOU: Cunningham: 26-36-1-307

RECEIVING: UM: Jordan 7-120/1; Pope 4-64; Harley 2-30; Wiggins 2-15; Knighton 1-75/1; Mallory 1-17/1; Harris 1-4; LOU: Atwell 8-114/2; Fitzpatrick 7-74; Ford 3-14; Marshall 2-34; Hall 2-0; Smith 1-36; Pfeifer 1-20; Hawkins 1-12; Watkins 1-3

GAME 3 | SEPT. 26 | MIAMI GARDENS, FLA.

FLORIDA STATE	10
#12/#14 MIAMI	52

Score by Quarters	1	2	3	4	Score
Florida State (0-2, 0-2)	3	0	7	0	10
Miami (3-0, 2-0)	14	24	0	14	52

Scori	ng Sumn	nary	
1st	09:53	ÚM	Jordan 24 pass from King (Borregales kick) 13-75 5:07: FSU 0 - UM 7
	05:12	FSU	
	00:19	UM	Harris 3 run (Borregales kick) 15-79 4:53: FSU 3 - UM 14
2nd	12:36	UM	Harris 12 run (Borregales kick) 3-57 0:59: FSU 3 - UM 21
	10:17	UM	Wiggins 40 pass from King (Borregales kick) 3-52 1:04: FSU 3 - UM 28
	03:37	UM	Chaney 2 run (Borregales kick)
	00:00	UM	11-70 4:49; FSU 3 - UM 35 Borregales 30 field goal 8-38 0:44: FSU 3 - UM 38
3rd	10:57	FS	McDonald 12 pass from Blackman (Fitzgerald
4th	14:57	UM	kick); 12-79 4:03; FSU 10 - UM 38 Chaney 5 run (Borregales kick)
	06:30	UM	12-80 5:39; FSU 10 - UM 45 Redding III 7 pass from Perry (Price kick) 9-67 4:33: FSU 10 - UM 52

	FSU	UM
FIRST DOWNS	23	33
RUSHES-YARDS (NET)	36-151	37-200
PASSING YDS (NET)	179	317
Passes Comp-Att-Int	22-37-3	33-48-0
TOTAL OFFENSE PLAYS-YARDS	73-330	85-517
Fumbles: Number-Lost	1-0	4-2
Punt Returns-Yards-TDs	0-0-0	3-10-0
Kickoff Returns-Yards-TDs	1-21-0	2-52-0
Interception Returns-Yards-TDs	0-0-0	3-8-0
Punts (Number-Avg)	4-39.8	1-36.0
Penalties-Yards	12-113	8-80
Possession Time	28:05	31:55
Third-Down Conversions	6 of 14	11 of 16
Fourth-Down Conversions	0 of 2	3 of 4
Red-Zone Scores-Chances	2-4	6-6
Sacks By: Number-Yards	0-0	6-52

RUSHING: FSU: Toafili 8-64; Travis 7-52; Corbin 6-43; Wilson 1-11; Douglas 3-5; Terry 1--4; Rodemaker 3--5; Blackman 7--15; UM: King 8-65; Harris 12-43/2; Chaney 7-35/2; Burns 4-28; Knighton 5-28; Perry 1-1

PASSING: FSU: Blackman 16-26-1-120; Rodemaker 5-9-1-47; Travis 1-2-1-12; UM: King 29-40-0-267; Perry 4-7-0-50

RECEIVING: FSU: McDonald 6-58/1; Corbin 3-15; Wilson 3-14; Toafili 2-35; Poitier 2-22; Williamson 2-15; Douglas 2-13; Travis 1-5; Helton 1-2; UM: Harley 7-53; Pope 5-60; Jordan 5-41/1; Harris 4-20; Wiggins 3-54/1; Knighton 3-35; Redding III 2-13/1; Burns 1-18; Chaney 1-15; Mallory 1-10; Hodges 1--2

2020 RECAPS: GAME-BY-GAME

GAME 4 | OCT. 10 | CLEMSON, S.C.

#7/#7 MIAMI	17
#1/#1 CLEMSON	42

Score by Quarters	1	2	3	4	Score
Miami (3-1, 2-1)	0	10	0	7	17
Clemson (4-0, 3-0)	7	14	14	7	42

Scori	ing Sumn	nary	
1st	09:50	ĊŪ	Galloway 24 pass from Lawrence (Potter kick) 10-75 5:10: UM 0 - CU 7
2nd	14:54	CU	Etienne 2 run (Potter kick) 16-89 7:27: UM 0 - CU 14
	03:43	UM	Borregales 42 field goal 7-55 3:07: UM 3 - CU 14
	01:14	CU	Galloway 11 pass from Lawrence (Potter kick) 6-70 2:39: UM 3 - CU 21
	00:00	UM	Ivey 48 blocked feld goal return (Borregales kick): UM 10 - CU 21
3rd	07:56	CU	Etienne 72 run (Potter kick) 1-72 0:12: UM 10 - CU 28
	02:31	CU	Lawrence 3 run (Potter kick) 6-60 2:32: UM 10 - CU 35
4th	08:31	UM	King 7 run (Borregales kick) 9-71 4:18: UM 17 - CU 35
	04:32	CU	Allen 22 pass from Lawrence (Potter kick) 7-65 3:59; UM 17 - CU 42

	UM	CU
FIRST DOWNS	9	34
RUSHES-YARDS (NET)	25-89	44-258
PASSING YDS (NET)	121	292
Passes Comp-Att-Int	12-29-3	29-44-0
TOTAL OFFENSE PLAYS-YARDS	54-210	88-550
Fumbles: Number-Lost	1-0	1-1
Punt Returns-Yards-TDs	0-0-0	1-1-0
Kickoff Returns-Yards-TDs	1-18-0	0-0-0
Interception Returns-Yards-TDs	0-0-0	3-8-0
Punts (Number-Avg)	7-46.4	3-52.7
Penalties-Yards	15-135	8-85
Possession Time	21:37	38:23
Third-Down Conversions	4 of 15	8 of 17
Fourth-Down Conversions	1 of 2	1 of 1
Red-Zone Scores-Chances	1-1	3-6
Sacks By: Number-Yards	1-3	5-33

RUSHING: UM: King 14-84/1; Chaney 1-8; Harris 8-3; Knighton 1-0; Perry 1--6; CU: Etienne 17-149/2; Lawrence 8-34/1; Uiagalelei 2-17; Dukes 3-16; Mellusi 2-13; Dixon 5-12; Pace 2-9; Rencher 3-5; Phommachanh 2-3

PASSING: UM: King 12-28-2-121; Perry 0-1-1-0; CU: Lawrence 29-41-0-292; TM 0-1-0; Phommachanh 0-1-0-0; Uiagalelei 0-1-0-0

RECEIVING: UM: Jordan 3-31; Harley 3-17; Smith 1-42; Wiggins 1-24; Harris 1-6; Mallory 1-5; Knighton 1--1; Chaney 1--3; CU: Etienne 8-73; Rodgers 7-62; Galloway 4-74/2; Ladson 3-43; Spector 3-10; Powell 2-12; Allen 1-22; Williams 1--4

GAME 5 | OCT. 17 | MIAMI GARDENS, FLA.

PITTSBURGH	19
#12/#13 MIAMI	31

Score by Quarters	1	2	3	4	Score
Pittsburgh (3-3, 2-3)	0	6	13	0	19
Miami (4-1, 3-1)	7	7	14	3	31

Scori	ing Sumn	narv	
1st	05:48	ÚM	Harris 35 pass from King (Borregales kick) 3-45 0:55; UP 0 - UM 7
2nd	06:44	UM	Mallory 6 pass from King (Borregales kick) 11-45 3:35; UP 0 - UM 14
	02:43	UP	Kessman 33 field goal 9-60 4:01: UP 3 - UM 14
	80:00	UP	Kessman 24 field goal 4-6 2:02: UP 6 - UM 14
3rd	13:13	UM	Harley 38 pass from King (Borregales kick) 6-75 1:47; UP 6 - UM 21
	11:20	UP	Kessman 36 field goal 6-58 1:53: UP 9 - UM 21
	09:20	UP	Moraga 1 pass from Yellen (Kessman kick) 1-1 0:05: UP 16 - UM 21
	05:40	UM	Mallory 45 pass from King (Borregales kick) 2-38 0:41: UP 16 - UM 28
	00:31	UP	Kessman 30 field goal 10-74 5:09: UP 19 - UM 28
4th	04:13	UM	Borregales 37 field goal 14-65 7:11; UP 19 - UM 31

	UP	UM
FIRST DOWNS	19	21
RUSHES-YARDS (NET)	26-22	42-109
PASSING YDS (NET)	278	222
Passes Comp-Att-Int	23-47-0	16-31-2
TOTAL OFFENSE PLAYS-YARDS	73-300	73-331
Fumbles: Number-Lost	2-1	0-0
Punt Returns-Yards-TDs	2-16-0	1-0-0
Kickoff Returns-Yards-TDs	1-14-0	0-0-0
Interception Returns-Yards-TDs	2-68-0	0-0-0
Punts (Number-Avg)	6-47.0	6-51.7
Penalties-Yards	10-89	5-55
Possession Time	30:33	29:27
Third-Down Conversions	3 of 17	4 of 13
Fourth-Down Conversions	0 of 2	0 of 0
Red-Zone Scores-Chances	5-5	2-3
Sacks By: Number-Yards	4-19	3-27

RUSHING: UP: Sibley 4-23; Davis 7-21; Hill 1-3; Turner 2-3; Davis 9-0; Yellen 3--28; UM: King 11-32; Knighton 7-25; Harris 12-24; Chaney 5-18; Burns 4-15; TM 3--5

PASSING: UP: Yellen 22-46-0-277; Beville: 1-1-0-0; UM: King 16-31-2-222

RECEIVING: UP: Addison 8-147; Jacques-Louis 5-40; Moraga 2-24/1; Mack 2-17; Davis 2-9; Wayne 1-26; Davis 1-7; Sibley 1-7; Turner 1-1; UM: Pope 5-46; Knighton 5-27; Mallory 2-51/2; Harley 2-47/1; Harris 1-35/1; Smith 1-16

2020 MIAMI HURRICANES - NUMERICAL ROSTER

NO	NAME	POS	нт	WT	CL.	HOMETOWN (PREVIOUS SCHOOL) (HIGH SCHOOL)
1	D'Eriq King	QB	5-11	202	R-Sr.	Manvel, Texas (Houston) (Manvel)
1	Nesta Jade Silvera	DL	6-2	305	Jr.	Pembroke Pines, Fla. (Plantation American Heritage)
2	Donald Chaney, Jr.	RB	5-10	210	Fr.	Homestead, Fla. (Belen Jesuit)
2	Quincy Roche	DL	6-4	245	R-Sr.	Randallstown, Md. (Temple) (New Town)
3	Gilbert Frierson	STRK	6-1	205	R-So.	Coral Gables, Fla. (Coral Gables Senior)
3	Michael Harley	WR	5-9	180	Sr.	Fort Lauderdale, Fla. (St. Thomas Aquinas)
4	Jaylan Knighton	RB	5-10	190	Fr.	Lauderhill, Fla. (Deerfield Beach)
4	Keontra Smith	STRK	5-11	215	So.	West Park, Fla. (Chaminade-Madonna)
5	Amari Carter	S	6-0	200	Sr.	Palm Beach Gardens, Fla. (Palm Beach Gardens)
5	N'Kosi Perry	QB	6-4	190	R-Jr.	Ocala, Fla. (Vanguard)
6	Sam Brooks, Jr.	LB	6-2	220	So.	Miami Gardens, Fla. (Miami Northwestern)
6	Mark Pope	WR	6-0	180	Jr.	Miami, Fla. (Southridge)
7	Al Blades, Jr.	СВ	6-1	192	Jr.	Fort Lauderdale, Fla. (St. Thomas Aquinas)
7	Xavier Restrepo	WR	5-10	196	Fr.	Coconut Creek, Fla. (Deerfield Beach)
8	DJ Ivey	СВ	6-1	195	Jr.	Florida City, Fla. (South Dade)
8	Dee Wiggins	WR	6-3	195	Jr.	Miami, Fla. (Southridge)
9	Avery Huff	LB	6-3	215	R-Fr.	Hollywood, Fla. (St. Thomas Aquinas)
9	Brevin Jordan	TE	6-3	245	Jr.	Las Vegas, Nev. (Bishop Gorman)
11	Corey Flagg, Jr.	LB	5-11	228	Fr.	Houston, Texas (North Shore)
12	Jahfari Harvey	DL	6-4	245	R-Fr.	Port St. Lucie, Fla. (Vero Beach)
12	Jeremiah Payton	WR	6-1	195	R-Fr.	Neptune Beach, Fla. (Fletcher)
15	Jaelan Phillips	LB	6-5	266	R-Jr.	Redlands, Calif. (UCLA) (Redlands East Valley)
16	Ryan Rizk	QB	6-1	195	R-So.	Boynton Beach, Fla. (American Heritage Delray)
17	Peyton Matocha	QB	6-4	204	R-Fr.	Houston, Texas (St. Thomas)
17	Waynmon Steed	LB	5-11	222	R-Jr.	Miami, Fla. (Central)
18	Tirek Austin-Cave	LB	6-1	220	Fr.	Pennsauken, N.J. (Camden)
19	Tyler Van Dyke	QB	6-4	220	Fr.	Glastonbury, Conn. (Suffield Academy)
20	Jalen Harrell	S	6-2	200	Fr.	Hollywood, Fla. (Champagnat Catholic)
21	Bubba Bolden	S	6-3	200	R-Jr.	Las Vegas, Nev. (USC) (Bishop Gorman)
22	Robert Burns	RB	5-11	225	R-Jr.	Miami, Fla. (Gulliver Prep)
22	Cameron Williams	DL	6-4	240	R-Fr.	Hollywood, Fla. (Chaminade-Madonna)
23	Te'Cory Couch	CB	5-10	172	So.	Fort Lauderdale, Fla. (Chaminade-Madonna)
23	Cam'Ron Harris	RB	5-10	210	Jr.	Opa Locka, Fla. (Carol City)
25	Keshawn Washington	S	6-1	190	Fr.	Homestead, Fla. (South Dade)
26	Gurvan Hall, Jr.	S	6-0	194	Jr.	West Palm Beach, Fla. (Palm Beach Gardens)
27	Brian Balom	S	6-0	190	Fr.	Miramar, Fla. (Miramar)
27	Marshall Few	WR	5-11	190	R-Jr.	Ponte Vedra Beach, Fla. (Ponte Vedra)
28	Marcus Clarke	CB	5-11	190	Fr.	Winter Park, Fla. (Winter Park)
29	Isaiah Dunson	СВ	6-1	184	Fr.	Tucker, Ga. (Tucker)
30	Jose Borregales	PK	5-10	205	R-Sr.	Miami, Fla. (FIU) (Booker T. Washington)
31	Connor Byrne	WR	6-2	195	R-Jr.	Fairfield, Conn. (Rochester) (Fairfield College Prep)
31	Jarius Howard	WR	5-10	167	R-Fr.	Portsmouth, Va. (Oscar Frammel Smith)
31	Avantae Williams	S	5-10 6-0		Fr.	DeLand, Fla. (DeLand)
33	Chantz Williams	DE	6-4	180 255	Fr. Fr.	Jacksonville, Fla. (Oakleaf)
33 34	Elias Lugo-Fagundo		6-0		гі. R-Jr.	Cabo Rojo, Puerto Rico (IMG Academy)
34	Ryan Ragone	WR	5-11	198	R-So.	Houston, Texas (Arkansas St.) (Pasadena Memorial)
35	Zac Smith	LB	5-11 6-2	215	R-50. R-Fr.	Bradenton, Fla. (Braden River)
		LB		243		Silver Springs, Md. (Walter Johnson)
36	Andrew Barnes	DB	6-0	195	R-Fr.	, , ,
37	Colvin Alford	LB	6-0	220	R-Jr.	Miami, Fla. (Coral Reef Senior)
38	Shane Sawyer	LB	6-3	245	R-Fr.	Jupiter, Fla. (Jupiter Christian)
39	Gannon Feldmann	S	5-10	198	R-Fr.	Danville, Pa. (IMG Academy)
39 40	Dante Johnson	WR	6-2	208	R-Jr.	Covington, Ga. (Newton)
40	Luis Gutierrez, Jr.	CB	5-9	156	R-Fr.	Key Biscayne, Fla. (IMG Academy)
40	Will Huggins	WR	6-2	218	R-So.	Richland, Wash. (IMG Academy)
41	Michael Parrott	FB	5-11	235	R-Jr.	Canton, N.C. (Alabama) (Pisgah)

2020 MIAMI HURRICANES - NUMERICAL ROSTER

NO	NAME	POS	нт	WT	CL.	HOMETOWN (PREVIOUS SCHOOL) (HIGH SCHOOL)
43	Isaiah Cashwell	RB	5-8	214	R-So.	Mineola, N.Y. (Chaminade)
44	Bradley Jennings, Jr.	LB	6-1	225	R-Jr.	Jacksonville, Fla. (Sandalwood)
45	Bryan Levine	DL	6-3	230	R-Fr.	Los Angeles, Calif. (Brentwood School)
45	Camden Price	K	6-1	175	R-So.	Severn, Md. (Archbishop Spalding)
46	Suleman Burrows	CB	5-9	179	R-So.	St. Louis, Mo. (John Burroughs School)
47	Turner Davidson	K	5-9	160	R-Jr.	San Antonio, Texas (Ronald Reagan)
47	Mykel Tubbs	WR	6-3	190	R-Fr.	Atlanta, Ga. (Holy Innocents Episcopal)
48	Jake Hoffman	LB	6-1	210	R-Fr.	Hollywood, Fla. (Chaminade-Madonna)
48	Robert Prosek	TE	6-4	235	R-Fr.	Key Largo, Fla. (Coral Shores)
49	Mason Napper	LS	6-2	225	R-Fr.	Marietta, Ga. (Lassiter)
51	Graden Feldmann	LB	5-11	225	Fr.	Danville, Pa. (Lewisburg Area)
51	DJ Scaife, Jr.	OL	6-3	314	Jr.	Miami, Fla. (Southridge)
52	Patrick Joyner, Jr.	LB	6-2	225	R-So.	Homestead, Fla. (South Dade)
52	Cleveland Reed, Jr.	OL	6-3	320	R-So.	Fort Meade, Fla. (Fort Meade)
53	Jakai Clark	OL	6-3	320	So.	Loganville, Ga. (Grayson)
53	Zach McCloud	LB	6-2	235	R-Sr.	Lantana, Fla. (Santaluces)
54	Issiah Walker, Jr.	OL	6-5	290	Fr.	Miami, Fla. (Florida) (Miami Norland)
55	Navaughn Donaldson	OL	6-6	350	Sr.	Miami, Fla. (Miami Central)
58	Clay James	LS	5-9	196	R-So.	Cocoa, Fla. (Cocoa)
59	Alan Nadelsticher	LS	6-0	185	R-Fr.	Mexico City, Mexico (IMG Academy)
60	Zion Nelson	OL	6-5	312	So.	Sumter, S.C. (Sumter)
62	Jarrid Williams	OL	6-6	308	R-Sr.	Cedar Hill, Texas (Cedar Hill) (Houston)
64	Jalen Rivers	OL	6-5	325	Fr.	Jacksonville, Fla. (Oakleaf)
65	Corey Gaynor	OL	6-4	300	R-Jr.	Parkland, Fla. (Douglas)
67	Gavin Adams	OL	6-2	270	Fr.	Derry, Pa. (Derry Area)
68	Michael Scibelli	DL	6-1	305	R-So.	Oceanside, N.Y. (Oceanside)
69	Sam Fishman	DL	6-3	215	Fr.	Highland Park, Ill. (Highland Park)
70	Earnest Carter, Jr.	DL	6-2	280	R-Jr.	Valdosta, Ga. (Jacksonville) (Valwood)
71	Jared "Moose" Griffith	OL	6-3	320	R-So.	Sarasota, Fla. (Riverview)
72	Chris Washington	OL	6-7	300	Fr.	Nashville, Tenn. (John Overton)
74	John Campbell, Jr.	OL	6-5	310	R-So.	Orlando, Fla. (Dr. Phillips)
76	Ousman Traore	OL	6-3	310	R-So.	College Park, Ga. (Hutchinson CC) (Hapeville Charter)
77	Adam ElGammal	OL	6-4	310	R-Fr.	Middle Village, N.Y. (Christ The King)
81	Jared Harrison-Hunte	DL	6-4	285	R-Fr.	Middle Village, N.Y. (Christ The King)
81	Larry Hodges	TE	6-2	230	R-Fr.	Tampa, Fla. (Jesuit)
83	Michael Redding III	WR	6-1	202	Fr.	Pensacola, Fla. (IMG Academy)
84	Josh Neely	DL	6-3	258	R-Fr.	Miami, Fla. (Miami Senior)
84	Dazalin Worsham	WR	6-1	175	Fr.	Birmingham, Ala. (Hewitt-Trussville)
85	Will Mallory	TE	6-5	245	Jr.	Jacksonville, Fla. (Providence School)
85	Sebastian Przytula	P/PK	6-1	185	Fr.	Largo, Fla. (Clearwater Central Catholic)
86	Dominic Mammarelli	TE	6-4	235	Fr.	Naples, Fla. (Naples)
86	Fred Potter	Р	5-11	183	Fr.	London, United Kingdom (Gulliver Prep)
87	Matias Gasc	Р	5-10	180	R-Sr.	Coral Springs, Fla. (Stetson) (Coral Springs Charter)
88	Keyshawn Smith	WR	6-0	182	Fr.	San Diego, Calif. (Lincoln)
90	Quentin Williams	DE	6-3	260	Fr.	Charlotte, N.C. (Mallard Creek)
91	Jordan Miller	DL	6-4	325	R-So.	Jacksonville, Fla. (Sandalwood)
92	Jason Blissett, Jr.	DL	6-4	262	R-Fr.	Queens, N.Y. (Poly Prep)
94	Louis Hedley	Р	6-4	220	R-Jr.	Mandurah, Australia (City College of San Francisco)
96	Jonathan Ford	DL	6-5	318	Sr.	Ft. Lauderdale, Fla. (Dillard)
98	Jalar Holley	DL	6-2	285	R-Fr.	Queens, N.Y. (Buford)
99	Elijah Roberts	DE	6-4	275	Fr.	Miami, Fla. (Christopher Columbus)

2020 DEPTH CHART - GAME 6 (VIRGINIA)

OFFENSE

QUARTERBACK

1 **D'Eriq King (5-11, 202, R-Sr.)** 5 N'Kosi Perry (6-4, 190, R-Jr.) 19 Tyler Van Dyke (6-4, 220, Fr.)

RUNNING BACK

Cam'Ron Harris (5-10, 210, Jr.)
 Donald Chaney, Jr. (5-10, 210, Fr.) -OR Jaylan Knighton (5-10, 190, Fr.)
 Robert Burns (5-11, 225, R-Jr.)

WIDE RECEIVER

8 Dee Wiggins (6-3, 195, Jr.) - OR-83 Michael Redding III (6-2, 202, Fr.) - OR-88 Keyshawn Smith (6-1, 182, Fr.)

WIDE RECEIVER

6 Mark Pope (6-0, 172, Jr.) -OR-12 Jeremiah Payton (6-1, 195, R-Fr.) -OR-84 Dazalin Worsham (6-1, 175, Fr.)

WIDE RECEIVER

Mike Harley (5-10, 180, Sr.) -OR Marshall Few (5-11, 190, R-Jr.) -OR Xavier Restrepo (5-10, 196, Fr.)

TIGHT END

9 Brevin Jordan (6-3, 245, Jr.) - OR-85 Will Mallory (6-5, 245, Jr.) 81 Larry Hodges (6-2, 230, R-Fr.) 86 Dominic Mammarelli (6-4, 235, Fr.)

LEFT TACKLE

74 John Campbell, Jr. (6-5, 310, R-So.) -OR-60 Zion Nelson (6-5, 312, So.)

LEFT GUARD

Jakai Clark (6-3, 320, So.)66 Ousman Traore (6-3, 310, R-So.)

CENTER

Corey Gaynor (6-4, 300, R-Jr.)Cleveland Reed, Jr. (6-3, 320, R-So.)

RIGHT GUARD

51 DJ Scaife, Jr. (6-3, 314, Jr.) 64 Jalen Rivers (6-5, 325, Fr.)

RIGHT TACKLE

G2 Jarrid Williams (6-6, 308, R-Sr.) 72 Chris Washington (6-7, 300, Fr.)

DEFENSE

DEFENSIVE END

Jaelan Phillips (6-5, 266, R-Jr.)
 Jahfari Harvey (6-4, 245, R-Fr.)
 Patrick Joyner, Jr. (6-2, 225, R-So.)
 Quentin Williams (6-3, 260, Fr.)

DEFENSIVE TACKLE

96 Jonathan Ford (6-5, 318, Sr.) 81 Jared Harrison-Hunte (6-4, 285, R-Fr.) 98 Jalar Holley (6-2, 285, R-Fr.)

DEFENSIVE TACKLE

1 Nesta Jade Silvera (6-2, 305, Jr.)
91 Jordan Miller (6-4, 325, R-So.)
92 Jason Blissett, Jr. (6-4, 262, R-Fr.)
99 Elijah Roberts (6-4, 275, Fr.)

DEFENSIVE END

Quincy Roche (6-4, 245, R-Sr.)Cam Williams (6-4, 240, R-Fr.)
Chantz Williams (6-4, 255, Fr.)

STRIKER

Gilbert Frierson (6-1, 205, R-So.) - OR Keontra Smith (5-11, 215, So.)
 Ryan Ragone (5-11, 215, R-So.)

MIDDLE LINEBACKER

44 Bradley Jennings, Jr. (6-1, 225, R-Jr.) 6 Sam Brooks, Jr. (6-2, 220, So.) 11 Corey Flagg, Jr. (5-11, 228, Fr.)

WEAKSIDE LINEBACKER

Zach McCloud (6-2, 235, R-Sr.)
 Waynmon Steed (6-0, 222, R-Jr.)
 Avery Huff (6-3, 215, Fr.)
 Tirek Austin-Cave (6-1, 220, Fr.)

CORNERBACK

8 DJ Ivey (6-1, 195, Jr.) 29 Isaiah Dunson (6-1, 184, Fr.) 28 Marcus Clarke (5-10, 190, Fr.)

SAFETY

21 Bubba Bolden (6-3, 200, R-Jr.) - OR-26 Gurvan Hall, Jr. (6-0, 194, Jr.) 27 Brian Balom (6-0, 190, Fr.)

SAFETY

5 Amari Carter (6-0, 200, Sr.) - OR-26 Gurvan Hall, Jr. (6-0, 194, Jr.) 25 Keshawn Washington (6-2, 190, Fr.) 20 Jalen Harrell (6-2, 200, Fr.)

CORNERBACK

7 Al Blades, Jr. (6-1, 192, Jr.) 23 Te'Cory Couch (5-10, 172, So.)

SPECIAL TEAMS

KICKOFFS/FIELD GOALS

Jose Borregales (5-10, 205, R-Sr.)45 Camden Price (6-1, 175, R-So.)

PUNTER

94 Lou Hedley (6-4, 220, R-Jr.) 87 Matias Gasc (5-10, 180, R-Sr.)

LONG SNAPPER

Clay James (5-9, 196, R-So.)49 Mason Napper (6-2, 225, R-Fr.)

HOLDER

94 Lou Hedley (6-4, 230, R-So.) Matias Gasc (5-10, 180, R-Sr.)

PUNT RETURNER

7 Xavier Restrepo (5-10, 196, Fr.) 6 Mark Pope (6-0, 172, Jr.) 26 Gurvan Hall, Jr. (6-0, 194, Jr.)

KICK RETURNER

4 Jaylan Knighton (5-10, 190, Fr.) 6 Mark Pope (6-0, 172, Jr.) 23 Cam'Ron Harris (5-10, 210, Jr.) 3 Mike Harley (5-10, 180, Sr.)

PRONUNCIATION GUIDE

#37 Colvin Alford CALL-vin #18 Tirek Austin-Cave tve-REEK #27 BAY-lum Brian Balom #92 Jason Blissett, Jr. blis-SET #30 Jose Borregales bor-reh-GAWL-es #46 Suleman Burrows soo-leh-MAWN #55 Navaughn Donaldson nuh-VONN Adam ElGammal #77 el quh-MAWL #3 Gilbert Frierson FRY-er-son #87 Matias Gasc muh-TEE-iss #26 Gurvan Hall, Jr. GUR-vin #12 Jahfari Harvey juh-FAR-eye #1 D'Erig King dee-ERICK #17 muh-TOE-kuh Peyton Matocha #5 N'Kosi Perry nuh-KOH-see #2 **Quincy Roche** row-SHAY #34 Ryan Ragone ruh-GO-nee #4 Keontra Smith kee-ON-trav #66 Ousman Traore OOZ-min TRAY-or #84 Dazalin Worsham duh-ZAY-linn WER-shum