

# VIRGINIA CAVALIERS

## ®

## 2021-22 Schedule/Results

| Nov. 9  | at James Madison                       | L, 84-69                |
|---------|--|-------------------------|
| Nov. 14 | SOUTHERN CALIFORNIAAC                  | <sup>CNX</sup> L, 65-48 |
| Nov. 17 | UCFACCNX                               | L, 59-38                |
| Nov. 21 | at No. 20 UCLAPac12                    | L, 69-57                |
| Nov. 23 | at Fullerton                           | W, 60-48                |
| Nov. 26 | RHODE ISLANDACCNX                      | L, 80-70                |
| Nov. 28 | RICHMONDACCN                           | L, 74-65                |
| Dec. 2  | WILLIAM & MARYACCNX                    | W, 60-44                |
| Dec. 5  | at George Washington                   | W, 62-53                |
| Dec. 7  | AMERICAN <sup>ACCNX</sup>              | L, 69-56                |
| Dec. 19 | at No. 2 NC State*ACCN                 | L, 82-55                |
| Dec. 22 | at Texas Southern                      | canceled                |
| Dec. 30 | NOTRE DAME*ACCNX                       | postponed               |
| Jan. 2  | MIAMI*ACCN                             | postponed               |
| Jan. 6  | at Virginia Tech <sup>ACCNX</sup>      | postponed               |
| Jan. 9  | at #16 Georgia Tech <sup>ACCN</sup>    | L, 67-31                |
| Jan. 13 | # 4 NC STATE*ACCNX                     | L, 66-43                |
| Jan. 16 | SYRACUSE* ACCNX                        | postponed               |
| Jan. 18 | at Virginia Tech <sup>ACCN</sup>       | L, 69-52                |
| Jan. 20 | at #20 North Carolina <sup>ACCNX</sup> | L, 61-52                |
| Jan. 23 | at #21 Duke <sup>ACCN</sup>            | L, 57-48                |
| Jan. 25 | #19 NOTRE DAMEACCNX                    | postponed               |
| Jan. 27 | VIRGINIA TECH* ACCNX                   | L, 71-42                |
| Jan. 30 | at Florida State <sup>RSN</sup>        | L, 62-37                |
| Feb. 3  | at Boston College <sup>ACCNX</sup>     | L, 65-57                |
| Feb. 6  | CLEMSON*ACCN                           | L, 59-55                |
| Feb. 8  | SYRACUSE* ACCOUNT                      | L, 77-70                |
| Feb. 10 | at #3 LouisvilleACCNX                  | L, Forfeit              |
| Feb. 13 | at Wake Forest <sup>ACCN</sup>         | L, 68-53                |
| Feb. 15 | MIAMI*ACCNX                            | 6:00 PM                 |
| Feb. 17 | DUKE*ACCNX                             | 7:00 PM                 |
| Feb. 20 | PITT*ACCN                              | 4:00 PM                 |
| Feb. 24 | #24 NORTH CAROLINA*AC                  | CNX 7:00 PM             |

March 2-6

ACC Tournament, Greensboro Coliseum \* ACC game

[ACCN] -ACC Network [ACCNX] - ACC Network Extra Streaming [RSN] - ACC Regional Sports Networks All Times Eastern

## Virginia Cavaliers (3-20, 0-13 ACC) vs Miami Hurricanes (13-9, 6-6 ACC) Tuesday, Feb. 15, 6 p.m. - John Paul Jones Arena

- $\boldsymbol{\cdot}$  This is the first of four-straight home games to close out the regular-season for the Cavaliers
- The Miami game is a rescheduled contest that was originally supposed to be played on Jan. 2. Virginia has had seven games postponed or canceled this season, including last Thursday's contest at Louisville
- Virginia matched its highest offensive output of the season when it scored 70 points on Tuesday against Syracuse. UVA shot 48.1 percent from the field (26-of-54), their second-best shooting night of the season
- Virginia has won the rebounding battle in each of the last four games including being +2 at Wake Forest. The Cavaliers grabbed a season-high 49 rebounds against Clemson
- The Cavaliers had a 13-0 run spanning the end of the first half and the first nearly five minutes of the second. It matched the longest scoring run of the season for UVA. The Cavaliers also had a 13-0 run two games before in the Clemson game as well as in their home game against NC State
- Sophomore guard Mir McLean had her first collegiate double-double at Wake Forest, scoring 11 points with 11 rebounds. It was the second Cavalier double-double this year
- The 11 rebounds was a career best and her second double-digit rebounding game in the last four games
- McLean had her first 20-point performance the previous game against Syracuse, giving her back-to-back games with career-best performances
- Virginia scored 30 of its 53 points against Wake Forest in the paint
- Eleah Parker blocked three shots at Wake. She has blocked at least one shot in each of the last six games and has multiple blocks in four of the last five
- Parker is fifth in the ACC in blocked shots per game (1.71)
- Parker has 36 blocked shots so far this season. She is 10 shy of breaking into the program's top-10 list for blocks in a single season.
- Parker has 269 career blocks. She ranks 4th among active players in blocked shots and is 10th among active players in blocks per game at 2.45

## **Projected Starting Lineup**

|      | _           | _                          | -                |                 |                 |                        |
|------|-------------|----------------------------|------------------|-----------------|-----------------|------------------------|
| G    | 1           | Carole Miller              | Jr.              | 5.6 ppg         | 3.1 rpg         | 20 ast/ 8 stls / 8 blk |
| · Se | ason high   | n 14 points against JMU an | d UCLA; starte   | d every game t  | his season      |                        |
| G    | 2           | Taylor Valladay            | Jr.              | 8.1 ppg         | 3.2 rpg         | 76 ast/ 28 stls        |
| • Ca | reer high   | 18 points at UNC; career b | est 10 assists   | against Syracu  | ise             |                        |
| G    | 23          | Amandine Toi               | Gr.              | 12.1 ppg        | 2.2 rpg         | 53 ast/ 28 stl/ 5 blk  |
| · Th | ree 20-po   | int games; leads the ACC i | n minutes playe  | d 36.7 (2oth ir | n the nation)   |                        |
| F    | 10          | Mir McLean                 | So.              | 11.3 ppg        | 7.2 rpg         | 2 ast/ 8 stl/ 4 blk    |
| ·Mic | d-year trar | nsfer from UConn, 2020 Mo  | :Donald's High S | School All-Amer | rican; double d | louble at Wake Forest  |
| F    | 34          | London Clarkson            | Jr.              | 3.9 ppg         | 4.0 rpg         | 23 ast/14 stl/ 10 blk  |
| • Sc | ored 11 r   | points at Wake Forest      |                  |                 |                 | , ,                    |



## HEAD COACH TINA THOMPSON QUICK FACTS

- Fourth season at Virginia; fourth season as a head coach
- Inducted into the Naismith Hall of Fame on Sept. 7, 2018
- Enshrined in the Women's Basketball Hall of Fame on June 9, 2018
- Olympic Gold Medalist in Athens in 2004 and 2008 in Beijing. Also won a gold at the 1998 World Cup in Germany and a bronze in 2006 in Brazil
- 4× WNBA champion (1997–2000)
- 9× WNBA All-Star (1999–2003, 2006, 2007, 2009, 2013
- · WNBA All-Star Game MVP (2000)
- 3× All-WNBA First Team (1997, 1998, 2004)
- 4× All-WNBA Second Team (1999–2002)
- First player selected in the first WNBA Draft (1997) by the Houston Comets
- First WNBA player to have 7,000 points and 3,000 rebounds
- Was the WNBA's all-time leading scorer at the time of her retirement (2013) with 7,488 points in 496 games played (15.1 ppg)
- She finished her collegiate career ranked fifth on Southern California's career lists in scoring (2,248 points) and (1,168 rebounds)
- Recipient of the 2022 NCAA Silver Anniversary Award (1/10). The award annually recognizes distinguished individuals based on their civic contributions on the 25th anniversary of the conclusion of their college athletics careers

#### 2021-22 CAVALIERS SEASON PREVIEW

- Virginia returns to competitive action after playing only five games during the 2020-21 season, three non-conference contests and two ACC games. Virginia had one game canceled due to injuries depleting the roster to the point it was not safe to play (Dec. 6 at George Washington) and then six more games postponed due to COVID protocols before the decision was made on Jan. 14 to end the season
- The Cavaliers will have an almost entirely new team in 2021-22 with the addition of four transfers and one true freshman added to the roster. Guards Amandine Toi and Carole Miller are UVA's most-seasoned returning players, having each appeared in 35 games in their Cavalier careers
- Two of the transfers are graduate students coming from the lvy League: Eleah Parker (Penn) and McKenna Dale (Brown).
- Parker is the two-time Ivy League Defensive Player of the Year and a three-time All-Ivy League selection.
- Parker was one of 20 players named to the 2021-22 Lisa Leslie Award Watch List for the top center in the nation. This is her second time being named to the preseason watch list for the honor
- Dale is a guard who played two seasons at Brown (missing 2018-19 due to injury), ranking third in points per game (17.0) and second in three-point shooting percentage (.385) in 2019-20
- UVA picked up two players from Marquette, forward Camryn Taylor and guard Taylor Valladay
- Additionally, the Cavaliers will have multiple second-year players who played only five or fewer games as true freshmen (Aaliyah Pitts, Deja Bristol and Kaydan Lawson) as well as one who was injured all of last season (Nycerra Minnis)
- Virginia has another transfer, London Clarkson, who played her freshman season at Florida State in 2019-20. Last year, she was supposed to sit out after transferring to UVA, however she was granted her immediately eligibility in December, but the Cavaliers did not play another game after she became eligible
- Guard Amandine Toi was on a hot streak when last season came to an end. Toi, who is a fifth-year graduate student who still has one more year of eligibility remaining after sitting out her first two years with knee injuries
- Junior forward Meg Jefferson was also on a hot streak before being sidelined by an injury last year. After playing a total of 83 minutes her freshman season, Jefferson found herself in the starting lineup and leading the team in scoring at 12.7 points per game in the three contests she played

## **SCOUTING MIAMI**

- Miami is coming off a 76-59 home win against Florida State on Sunday, completing the season-sweep of the Seminoles
- The Hurricanes are in a three-way tie for seventh place in the conference with Boston College and Florida State at 6-7
- · Miami is fourth in the ACC in steals per game
- Kelsey Marshall is ranked ninth in the ACC in scoring, averaging 14.0 points per game
- Miami has two French players, senior Naomi Mbandu and junior Kenza Salgues, who both attended INSEP (National Institute of Sport, Expertise, and Performance) in Paris. UVA's Amandine Toi also trained and studied at INSEP. The Hurricanes also have a third French native, grad student Maeva Djaldi-Tabdi from Paris
- Senior guard Karla Erjavec is from Zagreb, Croatia, the same hometown as graduate student forward Tihana Stojsavljevic. Both were members of Croatian Junior National teams, but are in different age groups

- The teams are 10-10 overall and 8-8 in ACC contests against one another
- Miami has won seven of the last eight meetings. Virginia's last victory was a 76-56 victory in Charlottesville in 2016
- Miami won the last meeting in 2020, 69-64, at JPJ



## **2021-22 ROSTER AND PRONUNCIATIONS**

## **NUMERICAL**

| NO | NAME                 | YEAR | POSITION | HT   | HOMETOWN / PREVIOUS SCHOOL           |
|----|----------------------|------|----------|------|--------------------------------------|
| 1  | Carole Miller        | JR   | Guard    | 6-0  | Alexandria, Va./Edison High          |
| 2  | Taylor Valladay      | JR   | Guard    | 5-7  | Chicago, III/Marquette               |
| 3  | Aaliyah Pitts        | SO   | Guard    | 6-0  | Suitland, Md./Bishop McNamara        |
| 5  | Tihana Stojsavljevic | GR   | Forward  | 6-3  | Zagreb, Croatia/Maine/Texas Tech     |
| 10 | Mir McLean           | SO   | Guard    | 5-1  | Baltimore, Md./Connecticut           |
| 13 | Deja Bristol         | SO   | Forward  | 6-1  | Upper Marlboro, Md./New Hope Academy |
| 14 | Kaydan Lawson        | SO   | Guard    | 6-0  | Cleveland, Ohio/Orange High School   |
| 15 | Annaliese Griffin    | FR   | Guard    | 6-1  | Joliet, III./Aurora Christian        |
| 20 | Camryn Taylor        | JR   | Forward  | 6-2  | Peoria, III./Marquette               |
| 21 | Eleah Parker         | GR   | Forward  | 6-4  | Charlotte, N.C./Pennsylvania         |
| 23 | Amandine Toi         | GR   | Guard    | 5-10 | Paris, France/INSEP Academy          |
| 32 | Nycerra Minnis       | SO   | Forward  | 6-3  | Riverdale, Md./Herndon High (Va.)    |
| 34 | London Clarkson      | JR   | Forward  | 6-2  | Pflugerville, Texas//Florida State   |
| 44 | McKenna Dale         | GR   | Guard    | 6-0  | Storrs, Conn./Brown                  |

## **ALPHABETICAL**

| NO | NAME                 | YEAR | POSITION | HT   | HOMETOWN / PREVIOUS SCHOOL           |
|----|----------------------|------|----------|------|--------------------------------------|
| 13 | Deja Bristol         | SO   | Forward  | 6-1  | Upper Marlboro, Md./New Hope Academy |
| 34 | London Clarkson      | JR   | Forward  | 6-2  | Pflugerville, Texas//Florida State   |
| 44 | McKenna Dale         | GR   | Guard    | 6-0  | Storrs, Conn./Brown                  |
| 15 | Annaliese Griffin    | FR   | Guard    | 6-1  | Joliet, III./Aurora Christian        |
| 14 | Kaydan Lawson        | SO   | Guard    | 6-0  | Cleveland, Ohio/Orange High School   |
| 10 | Mir McLean           | SO   | Guard    | 5-1  | Baltimore, Md./Connecticut           |
| 1  | Carole Miller        | JR   | Guard    | 6-0  | Alexandria, Va./Edison High          |
| 32 | Nycerra Minnis       | SO   | Forward  | 6-3  | Riverdale, Md./Herndon High (Va.)    |
| 21 | Eleah Parker         | GR   | Forward  | 6-4  | Charlotte, N.C./Pennsylvania         |
| 3  | Aaliyah Pitts        | SO   | Guard    | 6-0  | Suitland, Md./Bishop McNamara        |
| 5  | Tihana Stojsavljevic | GR   | Forward  | 6-3  | Zagreb, Croatia/Maine/Texas Tech     |
| 2  | Taylor Valladay      | JR   | Guard    | 5-7  | Chicago, III/Marquette               |
| 20 | Camryn Taylor        | JR   | Forward  | 6-2  | Peoria, III./Marquette               |
| 23 | Amandine Toi         | GR   | Guard    | 5-10 | Paris, France/INSEP Academy          |

Head Coach: Tina Thompson (Southern California '97), 4th Year

Associate Head Coach: Karleen Thompson (Southern California '97), 4th year

Assistant Coach: Walter Pitts (Alabama '08), 3rd year Assistant Coach: James Posey (Xavier '99), 1st year

Pronunciations

Deja Bristol Day-zah
Nycerra Minnis Nye Sarah
Eleah Parker EE-lay-uh
Aaliyah Pitts Ah-LEE-uh

Tihana Stojsavljevic Tee-anna stoy-SAV-leh-VICK

Amandine Toi ah-MAN-deen TWAH



| BRISTO  | L, De | ja    |         |         |       |          |      |        |      |     |      |      |     |       |   |    |     |     |     |      |
|---------|-------|-------|---------|---------|-------|----------|------|--------|------|-----|------|------|-----|-------|---|----|-----|-----|-----|------|
|         |       |       |         | Field G | ioals | 3-Poir   | nt   | F-Thr  | ows  |     | Rebo | unds | 5   |       |   |    |     |     | Sco | ring |
| SEASON  | TEAM  | GP-GS | MIN/AVG | FG-FGA  | FG%   | 3FG-3FGA | 3FG% | FT-FTA | FT%  | OFF | DEF  | TOT  | AVG | PF-FO | Α | то | BLK | STL | PTS | AVG  |
| 2020-21 | UVa   | 5-2   | 97/19.3 | 5-12    | .417  | 0-0      | .000 | 6-8    | .750 | 9   | 13   | 22   | 4.4 | 10-0  | 1 | 6  | 0   | 3   | 16  | 3.2  |
| 2021-22 | UVa   | 13-0  | 62/4.7  | 2-10    | .200  | 0-0      | .000 | 0-2    | .000 | 5   | 4    | 9    | 0.7 | 6-0   | 2 | 2  | 0   | 1   | 4   | 0.3  |
| TOTA    | AL    | 18-2  | 158/8.8 | 7-22    | .318  | 0-0      | .000 | 6-10   | .600 | 14  | 17   | 31   | 1.7 | 16-0  | 3 | 8  | 0   | 4   | 20  | 1.1  |

| Single Game Hig | hs    |   |
|-----------------|-------|---|
| Statistic       | Value |   |
| Points          | 7     | at Florida St. 12/13/20   |
| Rebounds        | 9     | at UCF 11/25/20   |
| Assists         | 1     | at Florida St. 12/13/20, vs Rhode Island 11/26/21, at Boston College 02/03/22 |
| Steals          | 1     | 4 times   |
| FG Made         | 2     | at Florida St. 12/13/20   |
| FG Attempts     | 5     | at UCF 11/25/20   |
| FT Made         | 3     | at Florida St. 12/13/20   |
| FT Attempts     | 4     | at Florida St. 12/13/20   |

#### **2021-22 SEASON**

 $\cdot$  Made her season debut in the UCF game, scoring in her first minutes on the floor (11/17)

#### 2020-21

- Grabbed a team-high nine rebounds in her collegiate debut at UCF (11/25)
- Made her first collegiate start in the game against ECU (11/29)
- Suffered an injury in the James Madison game, but returned to the court and the starting lineup against Clemson

#### **BACKGROUND**

- Played two years at Annapolis Area Christian School before transferring to New Hope Academy as a junior
- Member of the 2019 GEICO National Champion New Hope team
- Helped lead the squad to a runner-up finish at the NACA National Championships her senior season a
- 2020 All-Met third team
- · 2020 McDonald's All-America nominee
- 2020 NACA All-Tournament Team
- Averaged 12 points and 10 rebounds per game her senior season

## #13 BRISTOL, Deja

|                      |            |    |       | Tota   | al   | 3-Pointe | ers  | Free th | rows |     | Rebo | unds | 5   |    |   |    |     |     |      |     |
|----------------------|------------|----|-------|--------|------|----------|------|---------|------|-----|------|------|-----|----|---|----|-----|-----|------|-----|
| Opponent             | Date       | GS | MIN   | FG-FGA | PCT  | 3FG-3FGA | PCT  | FT-FTA  | PCT  | OFF | DEF  | тот  | AVG | PF | Α | то | BLK | STL | PTS. | AVG |
| UCF                  | 11/17/2021 |    | 03:53 | 1-2    | .500 | 0-0      | .000 | 0-0     | .000 | 0   | 0    | 0    | 0.0 | 0  | 0 | 1  | 0   | 0   | 2    | 2.0 |
| Rhode Island         | 11/26/2021 |    | 07:05 | 0-1    | .000 | 0-0      | .000 | 0-2     | .000 | 1   | 1    | 2    | 1.0 | 0  | 1 | 0  | 0   | 0   | 0    | 1.0 |
| William & Mary       | 12/02/2021 |    | 08:38 | 1-2    | .500 | 0-0      | .000 | 0-0     | .000 | 1   | 1    | 2    | 1.3 | 1  | 0 | 1  | 0   | 0   | 2    | 1.3 |
| at George Washington | 12/05/2021 |    | 06:24 | 0-1    | .000 | 0-0      | .000 | 0-0     | .000 | 1   | 0    | 1    | 1.3 | 0  | 0 | 0  | 0   | 0   | 0    | 1.0 |
| American             | 12/07/2021 |    | 03:22 | 0-0    | .000 | 0-0      | .000 | 0-0     | .000 | 0   | 0    | 0    | 1.0 | 0  | 0 | 0  | 0   | 1   | 0    | 0.8 |
| at Georgia Tech      | 01/09/2022 |    | 07:42 | 0-1    | .000 | 0-0      | .000 | 0-0     | .000 | 0   | 1    | 1    | 1.0 | 0  | 0 | 0  | 0   | 0   | 0    | 0.7 |
| NC State             | 01/13/2022 |    | 04:15 | 0-0    | .000 | 0-0      | .000 | 0-0     | .000 | 0   | 0    | 0    | 0.9 | 1  | 0 | 0  | 0   | 0   | 0    | 0.6 |
| at North Carolina    | 01/20/2022 |    | 03:44 | 0-1    | .000 | 0-0      | .000 | 0-0     | .000 | 1   | 1    | 2    | 1.0 | 0  | 0 | 0  | 0   | 0   | 0    | 0.5 |
| at Duke              | 01/23/2022 |    | 04:11 | 0-0    | .000 | 0-0      | .000 | 0-0     | .000 | 0   | 0    | 0    | 0.9 | 1  | 0 | 0  | 0   | 0   | 0    | 0.4 |
| Virginia Tech        | 01/27/2022 |    | 06:04 | 0-2    | .000 | 0-0      | .000 | 0-0     | .000 | 1   | 0    | 1    | 0.9 | 2  | 0 | 0  | 0   | 0   | 0    | 0.4 |
| at Boston College    | 02/03/2022 |    | 01:56 | 0-0    | .000 | 0-0      | .000 | 0-0     | .000 | 0   | 0    | 0    | 0.8 | 0  | 1 | 0  | 0   | 0   | 0    | 0.4 |
| Clemson              | 02/06/2022 |    | 01:57 | 0-0    | .000 | 0-0      | .000 | 0-0     | .000 | 0   | 0    | 0    | 0.8 | 0  | 0 | 0  | 0   | 0   | 0    | 0.3 |
| Syracuse             | 02/08/2022 |    | 02:29 | 0-0    | .000 | 0-0      | .000 | 0-0     | .000 | 0   | 0    | 0    | 0.7 | 1  | 0 | 0  | 0   | 0   | 0    | 0.3 |
| Totals               |            | 0  | 61:40 | 2-10   | .200 | 0-0      | .000 | 0-2     | .000 | 5   | 4    | 9    | 0.7 | 6  | 2 | 2  | 0   | 1   | 4    | 0.3 |

| Games<br>Played | Minutes/<br>game | Points/<br>game | FG Pct | 3FG<br>Pct | FT<br>Pct | Rebounds/<br>game | Assists/<br>game | Turnovers/<br>game | Assist/Turnover ratio | Steals/<br>game | Blocks/<br>game |
|-----------------|------------------|-----------------|--------|------------|-----------|-------------------|------------------|--------------------|-----------------------|-----------------|-----------------|
| 13              | 4.7              | 0.3             | 20.0   | 0.0        | 0.0       | 0.7               | 0.2              | 0.2                | 1.0                   | 0.1             | 0.0             |



- $\cdot$  Was in the starting lineup for the season-opener at JMU (11/09), her first game played in a Cavalier uniform
- Had her first double-digit scoring game of her career with 10 points against William & Mary (12/2). Her previous career high was eight against USC this year. Her highest single game total while at Florida State was a six-point game against Virginia Tech
- Scored 11 points at Wake Forest

#### 2020-21

- Received waivers for immediate eligibility from the NCAA and ACC.
   She was eligible to play starting on Dec. 20 at Virginia Tech, a game that was postponed
- Sociology major

|          |       |       |          | Field C | ioals | 3-Poir   | nt   | F-Thr  | ows  |     | Rebo | ounds |     |       |    |    |     |     | Scor | ring |
|----------|-------|-------|----------|---------|-------|----------|------|--------|------|-----|------|-------|-----|-------|----|----|-----|-----|------|------|
| SEASON   | TEAM  | GP-GS | MIN/AVG  | FG-FGA  | FG%   | 3FG-3FGA | 3FG% | FT-FTA | FT%  | OFF | DEF  | TOT   | AVG | PF-FO | Α  | то | BLK | STL | PTS  | AVG  |
| 2019-20  | FSU   | 25-0  | 187/7.5  | 7-16    | .438  | 0-0      | .000 | 16-23  | .696 | 15  | 21   | 36    | 1.4 | 22-0  | 9  | 9  | 3   | 3   | 30   | 1.2  |
| 2021-22  | UVa   | 22-16 | 506/23.0 | 31-74   | .419  | 0-2      | .000 | 24-50  | .480 | 34  | 53   | 87    | 4.0 | 73-6  | 23 | 58 | 10  | 14  | 86   | 3.9  |
| TOTAL FO | R UVa | 22-16 | 506/23.0 | 31-74   | .419  | 0-2      | .000 | 24-50  | .480 | 34  | 53   | 87    | 4.0 | 73-6  | 23 | 58 | 10  | 14  | 86   | 3.9  |
| TOTA     | \L    | 47-16 | 693/14.8 | 38-90   | .422  | 0-2      | .000 | 40-73  | .548 | 49  | 74   | 123   | 2.6 | 95-6  | 32 | 67 | 13  | 17  | 116  | 2.5  |

Single Game Highs

| Statistic    | Value |   |
|--------------|-------|---|
| Points       | 11    | at Wake Forest 02/13/22                         |
| Rebounds     | 9     | at North Carolina 01/20/22                      |
| Assists      | 3     | vs Richmond 11/28/21                            |
| Steals       | 3     | vs Clemson 02/06/22                             |
| Blocks       | 3     | at North Carolina 01/20/22                      |
| FG Made      | 4     | vs William & Mary 12/02/21                      |
| FG Attempts  | 10    | at Wake Forest 02/13/22                         |
| 3FG Attempts | 1     | vs Virginia Tech 01/27/22, vs American 12/07/21 |
| FT Made      | 5     | at Pittsburgh 02/01/20, at Wake Forest 02/13/22 |
| FT Attempts  | 9     | vs Southern California 11/14/21                 |

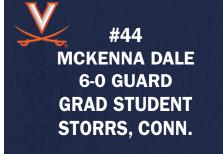
#### **BACKGROUND**

- · Played in 25 of FSU's 32 games in 2019-20
- Averaged 1.2 points, 1.4 rebounds and shot 43.8 percent (7-of-16) from the floor in 7.5 minutes per game with the Seminoles
- Ranked 68th nationally and eighth in the state of Texas by Prospects Nation, while earning a No. 93 overall rank by Max Preps
- Started three years for her varsity squad, registering 17.3 points, 10.0 rebounds, 2.9 steals and 2.1 assists per game in her senior year
- Led her high school to the Class 5A regional quarterfinals as a senior, earning All-Central Texas First Team honors
- Earned district offensive MVP honors as a junior and averaged 13.6 points, 7.6 rebounds as well as shooting 56 percent from the floor
  - Guided Pflugerville to a Class 6A co-title as a junior
- Recorded Texas Association of Basketball Coaches 6A All-State honors as a junior and senior

## #34 CLARKSON, London

|                      |            |    |        | Tot    | al    | 3-Pointe | ers  | Free th | irows | F   | Rebo | unds |     |    |    |    |     |     |     |     |
|----------------------|------------|----|--------|--------|-------|----------|------|---------|-------|-----|------|------|-----|----|----|----|-----|-----|-----|-----|
| Opponent             | Date       | GS | MIN    | FG-FGA | PCT   | 3FG-3FGA | PCT  | FT-FTA  | PCT   | OFF | DEF  | TOT  | AVG | PF | Α  | то | BLK | STL | PTS | AVG |
| at James Madison     | 11/09/2021 | *  | 11:27  | 2-2    | 1.000 | 0-0      | .000 | 0-0     | .000  | 0   | 1    | 1    | 1.0 | 4  | 1  | 0  | 0   | 1   | 4   | 4.0 |
| Southern California  | 11/14/2021 |    | 28:22  | 3-7    | .429  | 0-0      | .000 | 2-9     | .222  | 3   | 3    | 6    | 3.5 | 1  | 2  | 2  | 0   | 0   | 8   | 6.0 |
| UCF                  | 11/17/2021 |    | 23:24  | 2-3    | .667  | 0-0      | .000 | 1-3     | .333  | 1   | 1    | 2    | 3.0 | 5  | 1  | 1  | 0   | 2   | 5   | 5.7 |
| at UCLA              | 11/21/2021 |    | 15:46  | 0-2    | .000  | 0-0      | .000 | 0-0     | .000  | 1   | 0    | 1    | 2.5 | 1  | 1  | 1  | 0   | 0   | 0   | 4.3 |
| at Cal St. Fullerton | 11/23/2021 |    | 26:06  | 0-4    | .000  | 0-0      | .000 | 1-2     | .500  | 0   | 2    | 2    | 2.4 | 3  | 0  | 0  | 2   | 1   | 1   | 3.6 |
| Rhode Island         | 11/26/2021 |    | 13:01  | 0-1    | .000  | 0-0      | .000 | 0-0     | .000  | 0   | 3    | 3    | 2.5 | 4  | 1  | 2  | 0   | 0   | 0   | 3.0 |
| Richmond             | 11/28/2021 | *  | 23:55  | 0-4    | .000  | 0-0      | .000 | 0-0     | .000  | 1   | 1    | 2    | 2.4 | 1  | 3  | 4  | 0   | 1   | 0   | 2.6 |
| William & Mary       | 12/02/2021 | *  | 17:37  | 4-5    | .800  | 0-0      | .000 | 2-3     | .667  | 1   | 4    | 5    | 2.8 | 1  | 1  | 3  | 1   | 2   | 10  | 3.5 |
| at George Washington | 12/05/2021 | *  | 25:59  | 1-1    | 1.000 | 0-0      | .000 | 0-2     | .000  | 0   | 4    | 4    | 2.9 | 3  | 0  | 3  | 0   | 0   | 2   | 3.3 |
| American             | 12/07/2021 | *  | 31:15  | 1-3    | .333  | 0-1      | .000 | 1-2     | .500  | 5   | 2    | 7    | 3.3 | 5  | 1  | 2  | 1   | 1   | 3   | 3.3 |
| at NC State          | 12/19/2021 |    | 18:46  | 0-0    | .000  | 0-0      | .000 | 1-2     | .500  | 0   | 1    | 1    | 3.1 | 4  | 0  | 3  | 0   | 0   | 1   | 3.1 |
| at Georgia Tech      | 01/09/2022 | *  | 26:28  | 2-5    | .400  | 0-0      | .000 | 0-0     | .000  | 0   | 3    | 3    | 3.1 | 4  | 2  | 4  | 1   | 0   | 4   | 3.2 |
| NC State             | 01/13/2022 | *  | 35:06  | 1-3    | .333  | 0-0      | .000 | 1-2     | .500  | 2   | 3    | 5    | 3.2 | 2  | 1  | 5  | 1   | 1   | 3   | 3.2 |
| at Virginia Tech     | 01/18/2022 | *  | 28:20  | 0-2    | .000  | 0-0      | .000 | 0-0     | .000  | 1   | 5    | 6    | 3.4 | 2  | 2  | 6  | 0   | 0   | 0   | 2.9 |
| at North Carolina    | 01/20/2022 | *  | 27:17  | 3-4    | .750  | 0-0      | .000 | 2-4     | .500  | 7   | 2    | 9    | 3.8 | 3  | 2  | 2  | 3   | 1   | 8   | 3.3 |
| at Duke              | 01/23/2022 | *  | 24:28  | 1-1    | 1.000 | 0-0      | .000 | 1-2     | .500  | 2   | 3    | 5    | 3.9 | 5  | 1  | 3  | 0   | 1   | 3   | 3.3 |
| Virginia Tech        | 01/27/2022 | *  | 12:44  | 2-3    | .667  | 0-1      | .000 | 0-0     | .000  | 1   | 1    | 2    | 3.8 | 5  | 1  | 4  | 0   | 0   | 4   | 3.3 |
| at Florida St.       | 01/30/2022 | *  | 30:41  | 1-3    | .333  | 0-0      | .000 | 3-6     | .500  | 1   | 2    | 3    | 3.7 | 5  | 1  | 3  | 1   | 0   | 5   | 3.4 |
| at Boston College    | 02/03/2022 | *  | 11:18  | 1-3    | .333  | 0-0      | .000 | 0-0     | .000  | 2   | 1    | 3    | 3.7 | 5  | 1  | 1  | 0   | 0   | 2   | 3.3 |
| Clemson              | 02/06/2022 | *  | 24:50  | 1-4    | .250  | 0-0      | .000 | 3-6     | .500  | 4   | 3    | 7    | 3.9 | 2  | 0  | 2  | 0   | 3   | 5   | 3.4 |
| Syracuse             | 02/08/2022 | *  | 17:27  | 3-4    | .750  | 0-0      | .000 | 1-1     | 1.000 | 0   | 3    | 3    | 3.8 | 4  | 0  | 5  | 0   | 0   | 7   | 3.6 |
| at Wake Forest       | 02/13/2022 | *  | 32:05  | 3-10   | .300  | 0-0      | .000 | 5-6     | .833  | 2   | 5    | 7    | 4.0 | 4  | 1  | 2  | 0   | 0   | 11  | 3.9 |
| Totals               |            | 16 | 506:21 | 31-74  | .419  | 0-2      | .000 | 24-50   | .480  | 34  | 53   | 87   | 4.0 | 73 | 23 | 58 | 10  | 14  | 86  | 3.9 |

| Games<br>Played | Minutes/<br>game | Points/<br>game | FG Pct | 3FG<br>Pct | FT Pct | Rebounds/<br>game | Assists/<br>game | Turnovers/<br>game | Assist/Turnover ratio | Steals/<br>game | Blocks/<br>game |
|-----------------|------------------|-----------------|--------|------------|--------|-------------------|------------------|--------------------|-----------------------|-----------------|-----------------|
| 22              | 23.0             | 3.9             | 41.9   | 0.0        | 48.0   | 4.0               | 1.0              | 2.6                | 0.4                   | 0.6             | 0.5             |





| DALE, M  | lckeni | na    |           |         |      |          |      |        |      |     |      |     |     |       |    |    |     |     |     |      |
|----------|--------|-------|-----------|---------|------|----------|------|--------|------|-----|------|-----|-----|-------|----|----|-----|-----|-----|------|
|          |        |       |           | Field G |      | 3-Poir   |      | F-Thr  |      |     | Rebo |     |     |       |    |    |     |     |     | ring |
| SEASON   | TEAM   | GP-GS | MIN/AVG   | FG-FGA  | FG%  | 3FG-3FGA | 3FG% | FT-FTA | FT%  | OFF | DEF  | TOT | AVG | PF-F0 | Α  | TO | BLK | STL | PTS | AVG  |
| 2017-18  | BRN    | 18-2  | 217/12.1  | 25-62   | .403 | 13-38    | .342 | 7-14   | .500 | 11  | 17   | 28  | 1.6 | 14-0  | 13 | 10 | 4   | 6   | 70  | 3.9  |
| 2019-20  | BRN    | 27-19 | 699/25.9  | 124-318 | .390 | 58-171   | .339 | 56-66  | .848 | 39  | 104  | 143 | 5.3 | 62-1  | 51 | 59 | 26  | 28  | 362 | 13.4 |
| 2021-22  | UVa    | 22-0  | 254/11.5  | 19-77   | .247 | 12-49    | .245 | 4-6    | .667 | 20  | 28   | 48  | 2.2 | 22-0  | 12 | 19 | 2   | 11  | 54  | 2.5  |
| TOTAL FO | R UVa  | 22-0  | 254/11.5  | 19-77   | .247 | 12-49    | .245 | 4-6    | .667 | 20  | 28   | 48  | 2.2 | 22-0  | 12 | 19 | 2   | 11  | 54  | 2.5  |
| TOTA     | AL.    | 67-21 | 1169/17.5 | 168-457 | .368 | 83-258   | .322 | 67-86  | .779 | 70  | 149  | 219 | 3.3 | 98-1  | 76 | 88 | 32  | 45  | 486 | 7.3  |
|          |        |       |           |         |      |          |      |        |      |     |      |     |     |       |    |    |     |     |     |      |

| Single Game Highs |       |   |
|-------------------|-------|---|
| Statistic         | Value |   |
| Points            | 28    | vs Dartmouth 03/07/20                   |
| Rebounds          | 12    | at FIU 12/29/19                         |
| Assists           | 10    | vs Penn 02/14/20                        |
| Steals            | 4     | vs Cornell 02/22/20, vs Maine 11/11/19  |
| Blocks            | 5     | vs Cornell 02/22/20                     |
| FG Made           | 10    | at Penn 02/29/20                        |
| FG Attempts       | 22    | at Penn 02/29/20                        |
| 3FG Made          | 7     | vs Dartmouth 03/07/20                   |
| 3FG Attempts      | 13    | vs Dartmouth 03/07/20, at Penn 02/29/20 |
| FT Made           | 8     | vs Penn 02/14/20, at Dartmouth 02/07/20 |
| FT Attempts       | 8     | vs Penn 02/14/20, at Dartmouth 02/07/20 |

ing 12.1 minutes, 3.9 points, and 1.6 rebounds per game

- ${}^{\star}$  Made her UVA debut coming in off the bench in the first quarter of the season-opener at James Madison (11/9)
- Grabbed a season-high seven rebounds against Richmond (1/28)
- Went 3-of-3 from three-point range at Boston College, scoring nine points (2/3)

#### **AT BROWN**

- $\cdot$  Played two seasons at Brown, (2017-18 and 2019-20) missing the 2018-19 season due to injury
- During 2019-20 lvy League play, ranked third in the conference in points per game (17.0), second in 3-point percentage (.385), third in 3-pointers per game (2.9), first in free throw percentage (.851), and fifth in blocks per game (1.5). Overall, stood 11th in the league in points per game (13.4), sixth in 3-point percentage (.339), sixth in 3-pointers per game (2.1), and sixth in blocks per game (1.0)
- · Her freshman season, played in 18 games with two starts, averag-

#### **BACKGROUND**

- Garnered Connecticut Gatorade Player of the Year, Hartford Courant Player of the Year, and New Haven Register Player of the Year honors as a senior
- Earned All-State honors in 2016 and 2017 and All-Conference honors four times
- Finished her career as E.O. Smith's all-time leading scorer male or female with 1,792 career points
- Netted 560 points (20.0 per game) as a junior and 506 points (23.1 per game) as a senior
- · Totaled 747 rebounds, 264 steals, and 162 blocks over career
- Played for the New Zealand U18 National Team
- Was also a swimmer, winning state titles in the 50 free and 100 free in 2016 and 2017, setting a state record in the 50 free
- Holds dual citizenship between the United States and New Zealand

#### #44 DALE, Mckenna

|                      |            |    |        | Tota   | al   | 3-Point  | ers   | Free tl | hrows | F   | lebo | unds | 5   |    |    |      |     |     |     |     |
|----------------------|------------|----|--------|--------|------|----------|-------|---------|-------|-----|------|------|-----|----|----|------|-----|-----|-----|-----|
| Opponent             | Date       | GS | MIN    | FG-FGA | PCT  | 3FG-3FGA | PCT   | FT-FTA  | PCT   | OFF | DEF  | тот  | AVG | PF | Α  | TO I | 3LK | STL | PTS | AVG |
| at James Madison     | 11/09/2021 |    | 12:32  | 0-3    | .000 | 0-3      | .000  | 0-0     | .000  | 0   | 2    | 2    | 2.0 | 1  | 1  | 1    | 0   | 0   | 0   | 0.0 |
| Southern California  | 11/14/2021 |    | 14:08  | 1-4    | .250 | 0-2      | .000  | 0-0     | .000  | 0   | 0    | 0    | 1.0 | 0  | 1  | 0    | 0   | 1   | 2   | 1.0 |
| UCF                  | 11/17/2021 |    | 13:04  | 0-4    | .000 | 0-4      | .000  | 0-2     | .000  | 0   | 1    | 1    | 1.0 | 0  | 0  | 0    | 0   | 0   | 0   | 0.7 |
| at UCLA              | 11/21/2021 |    | 06:44  | 0-0    | .000 | 0-0      | .000  | 0-0     | .000  | 1   | 0    | 1    | 1.0 | 1  | 1  | 0    | 0   | 1   | 0   | 0.5 |
| at Cal St. Fullerton | 11/23/2021 |    | 10:34  | 0-3    | .000 | 0-3      | .000  | 0-0     | .000  | 0   | 0    | 0    | 8.0 | 0  | 2  | 0    | 0   | 0   | 0   | 0.4 |
| Rhode Island         | 11/26/2021 |    | 12:13  | 2-4    | .500 | 2-2      | 1.000 | 0-0     | .000  | 0   | 1    | 1    | 8.0 | 4  | 1  | 0    | 0   | 0   | 6   | 1.3 |
| Richmond             | 11/28/2021 |    | 19:08  | 2-9    | .222 | 2-7      | .286  | 0-0     | .000  | 4   | 3    | 7    | 1.7 | 4  | 0  | 2    | 0   | 2   | 6   | 2.0 |
| William & Mary       | 12/02/2021 |    | 12:18  | 1-3    | .333 | 0-1      | .000  | 0-0     | .000  | 2   | 2    | 4    | 2.0 | 0  | 0  | 1    | 0   | 1   | 2   | 2.0 |
| at George Washington | 12/05/2021 |    | 06:05  | 0-2    | .000 | 0-0      | .000  | 2-2     | 1.000 | 1   | 0    | 1    | 1.9 | 0  | 0  | 1    | 0   | 0   | 2   | 2.0 |
| American             | 12/07/2021 |    | 03:16  | 0-2    | .000 | 0-2      | .000  | 0-0     | .000  | 0   | 0    | 0    | 1.7 | 1  | 1  | 1    | 0   | 0   | 0   | 1.8 |
| at NC State          | 12/19/2021 |    | 02:26  | 0-2    | .000 | 0-2      | .000  | 0-0     | .000  | 1   | 0    | 1    | 1.6 | 0  | 0  | 0    | 0   | 1   | 0   | 1.6 |
| at Georgia Tech      | 01/09/2022 |    | 19:11  | 1-5    | .200 | 1-3      | .333  | 0-0     | .000  | 2   | 3    | 5    | 1.9 | 0  | 1  | 0    | 0   | 1   | 3   | 1.8 |
| NC State             | 01/13/2022 |    | 03:26  | 1-2    | .500 | 0-0      | .000  | 0-0     | .000  | 0   | 1    | 1    | 1.8 | 0  | 0  | 1    | 0   | 0   | 2   | 1.8 |
| at Virginia Tech     | 01/18/2022 |    | 06:48  | 0-1    | .000 | 0-0      | .000  | 0-0     | .000  | 0   | 0    | 0    | 1.7 | 1  | 0  | 1    | 0   | 1   | 0   | 1.6 |
| at North Carolina    | 01/20/2022 |    | 14:20  | 1-7    | .143 | 0-5      | .000  | 0-0     | .000  | 1   | 0    | 1    | 1.7 | 3  | 1  | 0    | 0   | 0   | 2   | 1.7 |
| at Duke              | 01/23/2022 |    | 13:17  | 3-7    | .429 | 1-3      | .333  | 0-0     | .000  | 3   | 0    | 3    | 1.8 | 0  | 1  | 0    | 0   | 1   | 7   | 2.0 |
| Virginia Tech        | 01/27/2022 |    | 02:41  | 0-0    | .000 | 0-0      | .000  | 0-0     | .000  | 0   | 0    | 0    | 1.6 | 0  | 0  | 0    | 0   | 0   | 0   | 1.9 |
| at Florida St.       | 01/30/2022 |    | 19:32  | 0-4    | .000 | 0-2      | .000  | 2-2     | 1.000 | 2   | 3    | 5    | 1.8 | 3  | 0  | 2    | 0   | 0   | 2   | 1.9 |
| at Boston College    | 02/03/2022 |    | 19:29  | 3-4    | .750 | 3-3      | 1.000 | 0-0     | .000  | 1   | 2    | 3    | 1.9 | 2  | 0  | 5    | 1   | 0   | 9   | 2.3 |
| Clemson              | 02/06/2022 |    | 16:26  | 2-4    | .500 | 1-3      | .333  | 0-0     | .000  | 0   | 5    | 5    | 2.1 | 1  | 1  | 3    | 0   | 0   | 5   | 2.4 |
| Syracuse             | 02/08/2022 |    | 21:00  | 2-7    | .286 | 2-4      | .500  | 0-0     | .000  | 2   | 4    | 6    | 2.2 | 1  | 1  | 1    | 1   | 2   | 6   | 2.6 |
| at Wake Forest       | 02/13/2022 |    | 05:00  | 0-0    | .000 | 0-0      | .000  | 0-0     | .000  | 0   | 1    | 1    | 2.2 | 0  | 0  | 0    | 0   | 0   | 0   | 2.5 |
| Totals               |            | 0  | 253:38 | 19-77  | .247 | 12-49    | .245  | 4-6     | .667  | 20  | 28   | 48   | 2.2 | 22 | 12 | 19   | 2   | 11  | 54  | 2.5 |

| Games<br>Played | Minutes/<br>game | Points/<br>game | FG Pct | 3FG<br>Pct | FT Pct | Rebounds/<br>game | Assists/<br>game | Turnovers/<br>game | Assist/Turnover ratio | Steals/<br>game | Blocks/<br>game |
|-----------------|------------------|-----------------|--------|------------|--------|-------------------|------------------|--------------------|-----------------------|-----------------|-----------------|
| 22              | 11.5             | 2.5             | 24.7   | 24.5       | 66.7   | 2.2               | 0.5              | 0.9                | 0.6                   | 0.5             | 0.1             |



| GRIFFIN | I, Anı | nalies | е       |         |       |          |      |        |      | _   |      |     |     |       |   |    |     |     |     |      |
|---------|--------|--------|---------|---------|-------|----------|------|--------|------|-----|------|-----|-----|-------|---|----|-----|-----|-----|------|
|         |        |        |         | Field C | ioals | 3-Poir   | nt   | F-Thr  | ows  |     | Rebo | und | 5   |       | _ | _  |     |     | Sco | ring |
| SEASON  | TEAM   | GP-GS  | MIN/AVG | FG-FGA  | FG%   | 3FG-3FGA | 3FG% | FT-FTA | FT%  | OFF | DEF  | TOT | AVG | PF-FO | Α | TO | BLK | STL | PTS | AVC  |
| 2021-22 | UVa    | 3-0    | 10/3.4  | 0-2     | .000  | 0-1      | .000 | 0-2    | .000 | 1   | 2    | 3   | 1.0 | 3-0   | 0 | 1  | 0   | 0   | 0   | 0.0  |
| TOTA    | AL.    | 3-0    | 10/3.4  | 0-2     | .000  | 0-1      | .000 | 0-2    | .000 | 1   | 2    | 3   | 1.0 | 3-0   | 0 | 1  | 0   | 0   | 0   | 0.0  |

| Single Game Highs |       |                            |
|-------------------|-------|----------------------------|
| Statistic         | Value |                            |
| Rebounds          | 2     | vs William & Mary 12/02/21 |
| FG Attempts       | 2     | vs William & Mary 12/02/21 |
| 3FG Attempts      | 1     | vs William & Mary 12/02/21 |
| ET Attompts       | 2     | vs William 5 Man; 12/02/21 |

Made her collegiate debut in the William & Mary game, checking in during the fourth quarter

## **BACKGROUND**

- Two-time News-Gazette All-State second team
- 2021 Illinois AP Class 1All-State Girls Basketball Team
- 2021 McDonald's All-America nominee
- Scored over 1500 points in her prep career
- Averaged 20.6 points and 9 rebounds per game as a sophomore
- and 17.8 points and 10.4 rebounds per game her junior season

  Played two years at Plainfield Central before transferring to Aurora Christian for her junior and senior seasons

## **#15 GRIFFIN, Annaliese**

|                 |            |    |       | Tota   | ıl   | 3-Pointe |      | Free th |      |     |     | unds |     |    |    |      |    |       |        |
|-----------------|------------|----|-------|--------|------|----------|------|---------|------|-----|-----|------|-----|----|----|------|----|-------|--------|
| Opponent        | Date       | GS | MIN   | FG-FGA | PCT  | 3FG-3FGA | PCT  | FT-FTA  | PCT  | OFF | DEF | тот  | AVG | PF | АΊ | го в | LK | STL P | TS AVG |
| William & Mary  | 12/02/2021 |    | 06:46 | 0-2    | .000 | 0-1      | .000 | 0-2     | .000 | 1   | 1   | 2    | 2.0 | 3  | 0  | 1    | 0  | 0     | 0.0    |
| at Georgia Tech | 01/09/2022 |    | 01:07 | 0-0    | .000 | 0-0      | .000 | 0-0     | .000 | 0   | 0   | 0    | 1.0 | 0  | 0  | 0    | 0  | 0     | 0.0    |
| at Florida St.  | 01/30/2022 |    | 02:27 | 0-0    | .000 | 0-0      | .000 | 0-0     | .000 | 0   | 1   | 1    | 1.0 | 0  | 0  | 0    | 0  | 0     | 0.0    |
| Totals          |            | 0  | 10:20 | 0-2    | .000 | 0-1      | .000 | 0-2     | .000 | 1   | 2   | 3    | 1.0 | 3  | 0  | 1    | 0  | 0     | 0.0    |

| Games<br>Played | Minutes/<br>game | Points/<br>game | FG<br>Pct | 3FG<br>Pct | FT<br>Pct | Rebounds/<br>game | Assists/<br>game | Turnovers/<br>game | Assist/Turnover ratio | Steals/<br>game | Blocks/<br>game |
|-----------------|------------------|-----------------|-----------|------------|-----------|-------------------|------------------|--------------------|-----------------------|-----------------|-----------------|
| 3               | 3.4              | 0.0             | 0.0       | 0.0        | 0.0       | 1.0               | 0.0              | 0.3                | 0.0                   | 0.0             | 0.0             |



## 2021-22 SEASON

- $\,\cdot\,\,$  Was in the starting lineup at Georgia Tech, scoring six points with five rebounds (1/9)
- Has left the team and entered the transfer portal after appearing in 12 games with one start this season, averaging 1.2 points and 1.7 rebounds per game

#### IEFFERSON, Mea

|         |      |       |          | Field G | ioals | 3-Poir   | nt   | F-Th   | ows   |     | Rebo | und | s   |       |   |    |     |     | Sco | ring |
|---------|------|-------|----------|---------|-------|----------|------|--------|-------|-----|------|-----|-----|-------|---|----|-----|-----|-----|------|
| SEASON  | TEAM | GP-GS | MIN/AVG  | FG-FGA  | FG%   | 3FG-3FGA | 3FG% | FT-FTA | FT%   | OFF | DEF  | TOT | AVG | PF-FO | Α | то | BLK | STL | PTS | AVG  |
| 2019-20 | UVa  | 15-0  | 83/5.6   | 6-13    | .462  | 0-0      | .000 | 5-6    | .833  | 10  | 8    | 18  | 1.2 | 7-0   | 2 | 12 | 0   | 5   | 17  | 1.1  |
| 2020-21 | UVa  | 3-3   | 104/34.6 | 17-22   | .773  | 0-0      | .000 | 4-4    | 1.000 | 10  | 6    | 16  | 5.3 | 7-0   | 2 | 0  | 1   | 2   | 38  | 12.7 |
| 2021-22 | UVa  | 13-1  | 101/7.7  | 8-24    | .333  | 0-0      | .000 | 4-6    | .667  | 5   | 10   | 15  | 1.2 | 13-0  | 2 | 7  | 0   | 4   | 20  | 1.5  |
| TOT     | ۸١   | 31-/  | 288/9 3  | 31-50   | 525   | 0-0      | 000  | 13-16  | 213   | 25  | 2/1  | 10  | 1.6 | 27-0  | 6 | 10 | - 1 | 11  | 75  | 2.4  |

#### Single Game Highs

| Statistic   | Value |  |
|-------------|-------|--|
| Points      | 16    | vs East Carolina 11/29/20                            |
| Rebounds    | 8     | vs East Carolina 11/29/20                            |
| Assists     | 1     | 6 times  |
| Steals      | 2     | vs Syracuse 02/02/20                                 |
| Blocks      | 1     | vs James Madison 12/03/20                            |
| FG Made     | 7     | vs James Madison 12/03/20, vs East Carolina 11/29/20 |
| FG Attempts | 9     | vs James Madison 12/03/20, vs East Carolina 11/29/20 |
| FT Made     | 3     | vs Notre Dame 01/26/20                               |
| FT Attempts | 4     | vs Notre Dame 01/26/20                               |

#### 2020-21

- $\cdot$  In her three games last season, led the ACC in shooting precentage and ranked sixth in the NCAA at 73.3 percent (17-of-22). Led the team in scoring at 12.7 points per game
- Made her first career start at UCF, scoring eight points (11/25)
- Scored 16 points with eight rebounds against ECU (11/29)
- $\bullet\,$  Suffered an injury in the Jame Madison game (12/3) and did not play in the final two games of the season

#### 2019-20

- · Appeared in 15 games, averaging 5.7 minutes per game
- Finished the season with 17 points, 18 rebounds, two assists and five steals
- $\cdot$  Made her collegiate debut against Bucknell, scoring six points with two rebounds in 18 minutes (11/5)

## **#12 JEFFERSON, Meg**

|                      |            |    |        | Tot    | al    | 3-Pointe | ers  | Free ti | nrows | F   | Rebo | unds  |     |    |    |    |     |     |       |     |
|----------------------|------------|----|--------|--------|-------|----------|------|---------|-------|-----|------|-------|-----|----|----|----|-----|-----|-------|-----|
| Opponent             | Date       | GS | MIN    | FG-FGA | PCT   | 3FG-3FGA | PCT  | FT-FTA  | PCT   | OFF | DEF  | TOT / | AVG | PF | Α. | го | BLK | STL | PTS / | AVG |
| at James Madison     | 11/09/2021 |    | 06:58  | 1-3    | .333  | 0-0      | .000 | 0-0     | .000  | 0   | 0    | 0     | 0.0 | 2  | 0  | 1  | 0   | 1   | 2     | 2.0 |
| Southern California  | 11/14/2021 |    | 16:28  | 2-6    | .333  | 0-0      | .000 | 2-2     | 1.000 | 1   | 3    | 4     | 2.0 | 1  | 0  | 0  | 0   | 0   | 6     | 4.0 |
| UCF                  | 11/17/2021 |    | 04:09  | 1-1    | 1.000 | 0-0      | .000 | 1-2     | .500  | 0   | 0    | 0     | 1.3 | 1  | 0  | 0  | 0   | 1   | 3     | 3.7 |
| at UCLA              | 11/21/2021 |    | 07:31  | 0-0    | .000  | 0-0      | .000 | 1-2     | .500  | 0   | 0    | 0     | 1.0 | 2  | 1  | 0  | 0   | 0   | 1     | 3.0 |
| at Cal St. Fullerton | 11/23/2021 |    | 08:47  | 0-0    | .000  | 0-0      | .000 | 0-0     | .000  | 0   | 2    | 2     | 1.2 | 0  | 1  | 2  | 0   | 1   | 0     | 2.4 |
| Rhode Island         | 11/26/2021 |    | 03:49  | 0-1    | .000  | 0-0      | .000 | 0-0     | .000  | 0   | 0    | 0     | 1.0 | 2  | 0  | 1  | 0   | 1   | 0     | 2.0 |
| Richmond             | 11/28/2021 |    | 04:47  | 1-1    | 1.000 | 0-0      | .000 | 0-0     | .000  | 1   | 0    | 1     | 1.0 | 0  | 0  | 0  | 0   | 0   | 2     | 2.0 |
| William & Mary       | 12/02/2021 |    | 07:45  | 0-4    | .000  | 0-0      | .000 | 0-0     | .000  | 1   | 1    | 2     | 1.1 | 1  | 0  | 0  | 0   | 0   | 0     | 1.8 |
| American             | 12/07/2021 |    | 02:29  | 0-0    | .000  | 0-0      | .000 | 0-0     | .000  | 0   | 0    | 0     | 1.0 | 0  | 0  | 0  | 0   | 0   | 0     | 1.6 |
| at NC State          | 12/19/2021 |    | 02:26  | 0-1    | .000  | 0-0      | .000 | 0-0     | .000  | 0   | 0    | 0     | 0.9 | 0  | 0  | 0  | 0   | 0   | 0     | 1.4 |
| at Georgia Tech      | 01/09/2022 | *  | 26:37  | 3-6    | .500  | 0-0      | .000 | 0-0     | .000  | 2   | 3    | 5     | 1.3 | 2  | 0  | 2  | 0   | 0   | 6     | 1.8 |
| at Virginia Tech     | 01/18/2022 |    | 06:24  | 0-0    | .000  | 0-0      | .000 | 0-0     | .000  | 0   | 0    | 0     | 1.2 | 2  | 0  | 0  | 0   | 0   | 0     | 1.7 |
| at North Carolina    | 01/20/2022 |    | 02:27  | 0-1    | .000  | 0-0      | .000 | 0-0     | .000  | 0   | 1    | 1     | 1.2 | 0  | 0  | 1  | 0   | 0   | 0     | 1.5 |
| Totals               |            | 1  | 100:37 | 8-24   | .333  | 0-0      | .000 | 4-6     | .667  | 5   | 10   | 15    | 1.2 | 13 | 2  | 7  | 0   | 4   | 20    | 1.5 |

| Games<br>Played | Minutes/<br>game | Points/<br>game | FG Pct | 3FG<br>Pct | FT Pct | Rebounds/<br>game | Assists/<br>game | Turnovers/<br>game | Assist/Turnover ratio | Steals/<br>game | Blocks/<br>game |
|-----------------|------------------|-----------------|--------|------------|--------|-------------------|------------------|--------------------|-----------------------|-----------------|-----------------|
| 13              | 7.7              | 1.5             | 33.3   | 0.0        | 66.7   | 1.2               | 0.2              | 0.5                | 0.3                   | 0.3             | 0.0             |



#### LAWSON, Kaydan

|         |      |       |          | Field G | ioals | 3-Poir   | nt   | F-Thr  | ows  |     | Rebo | ounds | ;   |       |    |    |     |     | Scor | ing |
|---------|------|-------|----------|---------|-------|----------|------|--------|------|-----|------|-------|-----|-------|----|----|-----|-----|------|-----|
| SEASON  | TEAM | GP-GS | MIN/AVG  | FG-FGA  | FG%   | 3FG-3FGA | 3FG% | FT-FTA | FT%  | OFF | DEF  | TOT   | AVG | PF-FO | Α  | то | BLK | STL | PTS  | AVG |
| 2020-21 | UVa  | 5-1   | 125/24.9 | 14-42   | .333  | 3-9      | .333 | 14-18  | .778 | 6   | 10   | 16    | 3.2 | 14-0  | 11 | 19 | 4   | 7   | 45   | 9.0 |
| 2021-22 | UVa  | 21-1  | 463/22.1 | 40-133  | .301  | 9-53     | .170 | 17-34  | .500 | 29  | 72   | 101   | 4.8 | 58-3  | 37 | 38 | 9   | 20  | 106  | 5.0 |
| TOTA    | AL   | 26-2  | 588/22.6 | 54-175  | .309  | 12-62    | .194 | 31-52  | .596 | 35  | 82   | 117   | 4.5 | 72-3  | 48 | 57 | 13  | 27  | 151  | 5.8 |

ingle Game Highs

| Statistic    | Value |   |
|--------------|-------|---|
| Points       | 14    | at Boston College 02/03/22                      |
| Rebounds     | 14    | at North Carolina 01/20/22                      |
| Assists      | 5     | vs Syracuse 02/08/22                            |
| Steals       | 3     | vs Syracuse 02/08/22, at Virginia Tech 01/18/22 |
| Blocks       | 2     | at Duke 01/23/22, vs Richmond 11/28/21          |
| FG Made      | 6     | at Boston College 02/03/22                      |
| FG Attempts  | 15    | at Duke 01/23/22                                |
| 3FG Made     | 2     | vs James Madison 12/03/20, at NC State 12/19/21 |
| 3FG Attempts | 6     | at Duke 01/23/22                                |
| FT Made      | 5     | vs East Carolina 11/29/20, vs Clemson 12/10/20  |
| FT Attempts  | 6     | vs East Carolina 11/29/20, vs Clemson 12/10/20  |

#### 2021-22

- $\cdot$  Had a team-high nine rebounds against USC, her first time leading the team in rebounds (11/14)
- Scored 10 points in the Richmond game, her first double-digit scoring game of the year (11/29)
- Led the team in rebounding at George Washington while also logging her second double-digit scoring game with 10 points (12/5)
- Made her first career start at Georgia Tech (1/9)
- Grabbed a career-high 14 rebounds at North Carolina (1/20), the highest single-game effort by a Cavalier this season
- Scored a team-high 10 points in the next game at Duke (1/23)
- Scored a career-high 14 points at Boston College (2/3)

#### 2020-21

- Averaging over 20 minutes of play through the first two games of the year
- $\cdot$  Had her first double-digit scoring performance against JMU with 12 points, including going 2-of-3 from three-point range (12/3)

#### **BACKGROUND**

- Helped lead Hathaway Brown to a Division II state runner-up finish in 2017 before transferring to Orange High for her final three years
- $\cdot$  Scored over 1,000 points with more than 500 rebounds in her three seasons at OHS
- · 2020 First Team Northeast Lakes All-District
- · 2019 Third Team All-State and an honorable mention in 2020
- Named Greater Cleveland and Akron Area Second Team All-Star her senior season
- $\cdot$  Averaged 18.0 points, 8.0 rebounds and 3.1 steals per game her senior season
- Younger sister of former Cavalier Dani Lawson (2018-21)

## **#14 LAWSON, Kaydan**

|                      |            |    |        | Tota   | al   | 3-Point  | ers   | Free t | hrows | F   | Rebo | unds | ;   |    |    |    |     |     |     |     |
|----------------------|------------|----|--------|--------|------|----------|-------|--------|-------|-----|------|------|-----|----|----|----|-----|-----|-----|-----|
| Opponent             | Date       | GS | MIN    | FG-FGA | PCT  | 3FG-3FGA | PCT   | FT-FTA | PCT   | OFF | DEF  | TOT  | AVG | PF | Α  | то | BLK | STL | PTS | AVG |
| Southern California  | 11/14/2021 |    | 22:12  | 2-7    | .286 | 0-1      | .000  | 1-1    | 1.000 | 2   | 7    | 9    | 9.0 | 3  | 3  | 0  | 1   | 0   | 5   | 5.0 |
| UCF                  | 11/17/2021 |    | 22:21  | 1-7    | .143 | 1-3      | .333  | 0-0    | .000  | 1   | 3    | 4    | 6.5 | 1  | 1  | 2  | 1   | 2   | 3   | 4.0 |
| at UCLA              | 11/21/2021 |    | 17:02  | 0-4    | .000 | 0-3      | .000  | 2-4    | .500  | 0   | 1    | 1    | 4.7 | 2  | 1  | 3  | 0   | 1   | 2   | 3.3 |
| at Cal St. Fullerton | 11/23/2021 |    | 09:02  | 2-5    | .400 | 1-3      | .333  | 0-0    | .000  | 1   | 2    | 3    | 4.3 | 1  | 1  | 1  | 0   | 1   | 5   | 3.8 |
| Rhode Island         | 11/26/2021 |    | 17:33  | 1-4    | .250 | 1-3      | .333  | 2-2    | 1.000 | 0   | 1    | 1    | 3.6 | 4  | 2  | 1  | 0   | 0   | 5   | 4.0 |
| Richmond             | 11/28/2021 |    | 28:45  | 3-7    | .429 | 1-4      | .250  | 3-4    | .750  | 1   | 5    | 6    | 4.0 | 3  | 2  | 3  | 2   | 0   | 10  | 5.0 |
| William & Mary       | 12/02/2021 |    | 21:55  | 1-6    | .167 | 0-3      | .000  | 0-0    | .000  | 1   | 3    | 4    | 4.0 | 1  | 4  | 1  | 0   | 0   | 2   | 4.6 |
| at George Washington | 12/05/2021 |    | 23:48  | 4-6    | .667 | 0-1      | .000  | 2-4    | .500  | 2   | 6    | 8    | 4.5 | 4  | 1  | 0  | 0   | 1   | 10  | 5.3 |
| American             | 12/07/2021 |    | 26:33  | 3-7    | .429 | 1-2      | .500  | 0-0    | .000  | 1   | 3    | 4    | 4.4 | 1  | 0  | 1  | 0   | 1   | 7   | 5.4 |
| at NC State          | 12/19/2021 |    | 29:04  | 4-6    | .667 | 2-4      | .500  | 0-0    | .000  | 3   | 3    | 6    | 4.6 | 2  | 2  | 1  | 0   | 1   | 10  | 5.9 |
| at Georgia Tech      | 01/09/2022 | *  | 33:03  | 1-9    | .111 | 0-4      | .000  | 0-0    | .000  | 0   | 4    | 4    | 4.5 | 4  | 1  | 4  | 1   | 1   | 2   | 5.5 |
| NC State             | 01/13/2022 |    | 19:20  | 1-5    | .200 | 0-1      | .000  | 0-0    | .000  | 0   | 1    | 1    | 4.3 | 3  | 0  | 2  | 0   | 1   | 2   | 5.3 |
| at Virginia Tech     | 01/18/2022 |    | 29:24  | 0-4    | .000 | 0-1      | .000  | 2-2    | 1.000 | 1   | 4    | 5    | 4.3 | 4  | 1  | 0  | 0   | 3   | 2   | 5.0 |
| at North Carolina    | 01/20/2022 |    | 25:51  | 2-13   | .154 | 0-4      | .000  | 0-2    | .000  | 8   | 6    | 14   | 5.0 | 5  | 2  | 3  | 0   | 2   | 4   | 4.9 |
| at Duke              | 01/23/2022 |    | 30:36  | 5-15   | .333 | 0-6      | .000  | 0-3    | .000  | 0   | 4    | 4    | 4.9 | 4  | 3  | 1  | 2   | 1   | 10  | 5.3 |
| Virginia Tech        | 01/27/2022 |    | 15:02  | 0-3    | .000 | 0-1      | .000  | 0-0    | .000  | 1   | 3    | 4    | 4.9 | 1  | 1  | 2  | 0   | 0   | 0   | 4.9 |
| at Florida St.       | 01/30/2022 |    | 19:24  | 1-5    | .200 | 0-0      | .000  | 2-2    | 1.000 | 2   | 4    | 6    | 4.9 | 1  | 1  | 3  | 0   | 1   | 4   | 4.9 |
| at Boston College    | 02/03/2022 |    | 22:12  | 6-13   | .462 | 1-5      | .200  | 1-4    | .250  | 1   | 4    | 5    | 4.9 | 5  | 2  | 4  | 1   | 1   | 14  | 5.4 |
| Clemson              | 02/06/2022 |    | 17:17  | 0-2    | .000 | 0-2      | .000  | 0-2    | .000  | 2   | 3    | 5    | 4.9 | 5  | 2  | 3  | 1   | 0   | 0   | 5.1 |
| Syracuse             | 02/08/2022 |    | 25:03  | 3-4    | .750 | 1-1      | 1.000 | 2-4    | .500  | 2   | 4    | 6    | 5.0 | 4  | 5  | 3  | 0   | 3   | 9   | 5.3 |
| at Wake Forest       | 02/13/2022 |    | 07:58  | 0-1    | .000 | 0-1      | .000  | 0-0    | .000  | 0   | 1    | 1    | 4.8 | 0  | 2  | 0  | 0   | 0   | 0   | 5.0 |
| Totals               |            | 1  | 463:24 | 40-133 | .301 | 9-53     | .170  | 17-34  | .500  | 29  | 72   | 101  | 4.8 | 58 | 37 | 38 | 9   | 20  | 106 | 5.0 |

| Games<br>Played | Minutes/<br>game | Points/<br>game | FG Pct | 3FG<br>Pct | FT Pct | Rebounds/<br>game | Assists/<br>game | Turnovers/<br>game | Assist/Turnover ratio | Steals/<br>game | Blocks/<br>game |
|-----------------|------------------|-----------------|--------|------------|--------|-------------------|------------------|--------------------|-----------------------|-----------------|-----------------|
| 21              | 22.1             | 5.0             | 30.1   | 17.0       | 50.0   | 4.8               | 1.8              | 1.8                | 1.0                   | 1.0             | 0.4             |



| MCLEAN  | I, Mir |       |          |         |       |          |      |        |      |     |      |      |     |       |    |    |     |     |     |     |
|---------|--------|-------|----------|---------|-------|----------|------|--------|------|-----|------|------|-----|-------|----|----|-----|-----|-----|-----|
|         |        |       |          | Field G | ioals | 3-Poi    | nt   | F-Thr  | ows  |     | Rebo | ound | s   |       |    |    |     |     | Sco | rin |
| SEASON  | TEAM   | GP-GS | MIN/AVG  | FG-FGA  | FG%   | 3FG-3FGA | 3FG% | FT-FTA | FT%  | OFF | DEF  | TOT  | AVG | PF-FO | Α  | то | BLK | STL | PTS | A١  |
| 2020-21 | UConn  | 24-0  | 171/7.1  | 26-56   | .464  | 1-3      | .333 | 15-20  | .750 | 25  | 26   | 51   | 2.1 | 25-0  | 11 | 13 | 6   | 6   | 68  | - 2 |
| 2021-22 | UConn  | 9-4   | 162/18.0 | 26-58   | .448  | 1-5      | .200 | 15-27  | .556 | 22  | 23   | 45   | 5.0 | 21-0  | 2  | 13 | 4   | 8   | 68  | 7   |
| TOTAL F | OR UVa | 6-4   | 154/25.6 | 26-57   | .456  | 1-5      | .200 | 15-25  | .600 | 21  | 22   | 43   | 7.2 | 21-0  | 2  | 13 | 4   | 8   | 68  | 11  |
| тот     | AL     | 33-4  | 333/10.1 | 52-114  | .456  | 2-8      | .250 | 30-47  | .638 | 47  | 49   | 96   | 2.9 | 46-0  | 13 | 26 | 10  | 14  | 136 | 4   |

| Single Game Highs |       |   |
|-------------------|-------|---|
| Statistic         | Value |   |
| Points            | 20    | vs Syracuse 02/08/22                            |
| Rebounds          | 11    | at Wake Forest 02/13/22                         |
| Assists           | 3     | vs St. John's (NY) 02/03/21                     |
| Steals            | 3     | vs Syracuse 02/08/22, at Wake Forest 02/13/22   |
| Blocks            | 3     | vs Virginia Tech 01/27/22                       |
| FG Made           | 8     | vs Syracuse 02/08/22                            |
| FG Attempts       | 12    | vs Syracuse 02/08/22, at Wake Forest 02/13/22   |
| 3FG Made          | 1     | at Arkansas 01/28/21, vs Virginia Tech 01/27/22 |
| 3FG Attempts      | 2     | vs Virginia Tech 01/27/22                       |
| FT Made           | 5     | at Florida St. 01/30/22                         |
| FT Attempts       | 8     | at Florida St. 01/30/22                         |

#### 2021-22 SEASON AT VIRGINIA

- $\cdot$  Scored 11 points with nine rebounds in her UVA debut against Virginia Tech (1/27)
- Grabbed 10 rebounds at Boston College in her first career start (2/3)
- Scored 20 points in the game against Syracuse, going 8-of-12 from the field (2/8)
- $\cdot$  Had her first career double double with 11 points and 11 rebounds at Wake Forest (2/13)

#### 2021-22 SEASON AT UCONN

 Appeared in three games, playing eight minutes, before transferring to Virginia

#### 2020-21 SEASON AT UCONN (FINAL FOUR)

- Appeared in 24 games, averaging 2.8 points and 2.1 rebounds per game in just under seven minutes per game
- Scored seven points and added eight rebounds vs. St. John's (2/3)
- · Made collegiate debut vs. UMass Lowell (12/12), scoring 10 points and adding six rebounds

#### **BACKGROUND**

- · No. 25 ranked recruit in her class
- 2020 McDonald's All-American
- 2020 Jordan Brand Classic All-American
- 2020 Maryland Gatorade Player of the Year
- 2019 USA Today first team in Maryland
- · Three-time Baltimore Sun first team all-metro

## #10 MCLEAN, Mir

|                   |            |    |        | Tota   | al   | 3-Point  | ers  | Free th | rows |     | Rebo | und | S   |    |   |    |     |     |     |      |
|-------------------|------------|----|--------|--------|------|----------|------|---------|------|-----|------|-----|-----|----|---|----|-----|-----|-----|------|
| Opponent          | Date       | GS | MIN    | FG-FGA | PCT  | 3FG-3FGA | PCT  | FT-FTA  | PCT  | OFF | DEF  | тот | AVG | PF | Α | то | BLK | STL | PTS | AVG  |
| Virginia Tech     | 01/27/2022 |    | 27:45  | 5-11   | .455 | 1-2      | .500 | 0-0     | .000 | 4   | 5    | 9   | 9.0 | 2  | 0 | 2  | 3   | 0   | 11  | 11.0 |
| at Florida St.    | 01/30/2022 |    | 21:01  | 1-3    | .333 | 0-0      | .000 | 5-8     | .625 | 2   | 2    | 4   | 6.5 | 4  | 0 | 7  | 1   | 0   | 7   | 9.0  |
| at Boston College | 02/03/2022 | *  | 26:05  | 2-11   | .182 | 0-1      | .000 | 4-6     | .667 | 5   | 5    | 10  | 7.7 | 3  | 0 | 1  | 0   | 1   | 8   | 8.7  |
| Clemson           | 02/06/2022 | *  | 21:00  | 5-8    | .625 | 0-1      | .000 | 1-4     | .250 | 4   | 1    | 5   | 7.0 | 4  | 0 | 1  | 0   | 1   | 11  | 9.3  |
| Syracuse          | 02/08/2022 | *  | 22:42  | 8-12   | .667 | 0-0      | .000 | 4-5     | .800 | 1   | 3    | 4   | 6.4 | 4  | 2 | 1  | 0   | 3   | 20  | 11.4 |
| at Wake Forest    | 02/13/2022 | *  | 35:14  | 5-12   | .417 | 0-1      | .000 | 1-2     | .500 | 5   | 6    | 11  | 7.2 | 4  | 0 | 1  | 0   | 3   | 11  | 11.3 |
| Totals            |            | 4  | 153:48 | 26-57  | .456 | 1-5      | .200 | 15-25   | .600 | 21  | 22   | 43  | 7.2 | 21 | 2 | 13 | 4   | 8   | 68  | 11.3 |

| Games<br>Played | Minutes/<br>game | Points/<br>game | FG Pct | 3FG<br>Pct | FT Pct | Rebounds/<br>game | Assists/<br>game | Turnovers/<br>game | Assist/Turnover ratio | Steals/<br>game | Blocks/<br>game |
|-----------------|------------------|-----------------|--------|------------|--------|-------------------|------------------|--------------------|-----------------------|-----------------|-----------------|
| 6               | 25.6             | 11.3            | 45.6   | 20.0       | 60.0   | 7.2               | 0.3              | 2.2                | 0.2                   | 1.3             | 0.7             |



#### **2021-22 SEASON**

- In the starting lineup for every game this season
- Opened the season with a 14-point performance at JMU (11/9)
- Scored a team-high 14 points at UCLA (11/21)

| MILLER  | ı, car | oie   |           |         |      |          |      |        |      |     |      |      |     |       |    |    |     |     |     |     |
|---------|--------|-------|-----------|---------|------|----------|------|--------|------|-----|------|------|-----|-------|----|----|-----|-----|-----|-----|
|         |        |       |           | Field G | oals | 3-Poi    | nt   | F-Thre | ows  |     | Rebo | unds |     |       |    |    |     |     | Sco | rin |
| SEASON  | TEAM   | GP-GS | MIN/AVG   | FG-FGA  | FG%  | 3FG-3FGA | 3FG% | FT-FTA | FT%  | OFF | DEF  | TOT  | AVG | PF-FO | Α  | то | BLK | STL | PTS | A   |
| 2019-20 | UVa    | 30-26 | 710/23.7  | 74-176  | .420 | 3-10     | .300 | 29-55  | .527 | 25  | 83   | 108  | 3.6 | 58-0  | 24 | 35 | 6   | 20  | 180 | 6   |
| 2020-21 | UVa    | 5-5   | 183/36.7  | 19-60   | .317 | 2-6      | .333 | 5-10   | .500 | 5   | 19   | 24   | 4.8 | 16-0  | 18 | 22 | 1   | 5   | 45  | 9   |
| 2021-22 | UVa    | 22-22 | 594/27.0  | 42-128  | .328 | 15-46    | .326 | 25-36  | .694 | 23  | 46   | 69   | 3.1 | 44-0  | 20 | 33 | 8   | 8   | 124 | 5   |
| TOT     | AL     | 57-53 | 1488/26.1 | 135-364 | .371 | 20-62    | .323 | 59-101 | .584 | 53  | 148  | 201  | 3.5 | 118-0 | 62 | 90 | 15  | 33  | 349 | 6   |

| Statistic    | Value |   |
|--------------|-------|---|
| Points       | 19    | vs Clemson 02/06/20   |
| Rebounds     | 9     | at Southern California 11/09/19, vs Old Dominion 11/24/19, at Boston College 02/03/22 |
| Assists      | 5     | vs James Madison 12/03/20   |
| Steals       | 4     | vs East Carolina 11/29/20   |
| Blocks       | 1     | 15 times  |
| FG Made      | 7     | vs Clemson 02/06/20, vs Notre Dame 01/26/20, vs James Madison 12/03/20                |
| FG Attempts  | 16    | vs Clemson 12/10/20   |
| 3FG Made     | 2     | 4 times   |
| 3FG Attempts | 5     | at Cal St. Fullerton 11/23/21   |
| FT Made      | 6     | at James Madison 11/09/21   |
| FT Attempts  | 7     | vs Clemson 02/06/20   |

#### **2020-21 SEASON**

- · Had a career-high four steals against ECU (11/29)
- Scored 16 points against JMU (12/3)

#### **2019-20 SEASON**

- · Appeared in all 30 games with 26 starts
- Averaged 6.0 points per game with five double-digit scoring performances
- · Averaged 3.6 rebounds per game with 24 assists and 20 steals
- Made her collegiate debut against Bucknell, scoring 9 points with
- 4 rebounds. Also had four assists with just one turnover (11/5)
- Was in the starting lineup at USC (11/9), and moved back into the starting five for the home game against Old Dominion (11/24)
- Scored 18 points in the win over Notre Dame (1/26)
- $\cdot$  Had a new career high with 19 points in the win over Clemson (2/6)
- Finished the regular season with back-to-back double-digit scoring efforts, with 12 points against Pitt (2/27) and 10 against NC State (3/1)

#### **#1 MILLER, Carole**

|                      |            |    |        | Tota   | al   | 3-Point  | ers   | Free ti | irows | R     | ebo | unds | 6   |    |    |    |     |     |     |      |
|----------------------|------------|----|--------|--------|------|----------|-------|---------|-------|-------|-----|------|-----|----|----|----|-----|-----|-----|------|
| Opponent             | Date       | GS | MIN    | FG-FGA | PCT  | 3FG-3FGA | PCT   | FT-FTA  | PCT   | OFF I | DEF | тот  | AVG | PF | Α  | то | BLK | STL | PTS | AVG  |
| at James Madison     | 11/09/2021 | *  | 36:55  | 4-10   | .400 | 0-3      | .000  | 6-6     | 1.000 | 2     | 1   | 3    | 3.0 | 4  | 2  | 0  | 1   | 0   | 14  | 14.0 |
| Southern California  | 11/14/2021 | *  | 20:39  | 2-4    | .500 | 2-4      | .500  | 0-0     | .000  | 0     | 3   | 3    | 3.0 | 2  | 1  | 3  | 0   | 0   | 6   | 10.0 |
| UCF                  | 11/17/2021 | *  | 21:22  | 1-3    | .333 | 1-2      | .500  | 0-0     | .000  | 1     | 2   | 3    | 3.0 | 0  | 1  | 0  | 0   | 0   | 3   | 7.7  |
| at UCLA              | 11/21/2021 | *  | 24:23  | 5-8    | .625 | 2-4      | .500  | 2-2     | 1.000 | 3     | 1   | 4    | 3.3 | 1  | 1  | 1  | 0   | 1   | 14  | 9.3  |
| at Cal St. Fullerton | 11/23/2021 | *  | 30:04  | 2-7    | .286 | 2-5      | .400  | 0-0     | .000  | 2     | 1   | 3    | 3.2 | 2  | 3  | 0  | 0   | 1   | 6   | 8.6  |
| Rhode Island         | 11/26/2021 | *  | 28:53  | 0-6    | .000 | 0-2      | .000  | 3-4     | .750  | 0     | 0   | 0    | 2.7 | 3  | 2  | 2  | 0   | 0   | 3   | 7.7  |
| Richmond             | 11/28/2021 | *  | 31:01  | 2-7    | .286 | 1-2      | .500  | 1-4     | .250  | 2     | 6   | 8    | 3.4 | 0  | 3  | 1  | 1   | 1   | 6   | 7.4  |
| William & Mary       | 12/02/2021 | *  | 20:58  | 3-4    | .750 | 1-1      | 1.000 | 0-0     | .000  | 0     | 2   | 2    | 3.3 | 1  | 2  | 1  | 1   | 0   | 7   | 7.4  |
| at George Washington | 12/05/2021 | *  | 23:50  | 4-5    | .800 | 1-2      | .500  | 0-0     | .000  | 1     | 1   | 2    | 3.1 | 0  | 0  | 1  | 0   | 3   | 9   | 7.6  |
| American             | 12/07/2021 | *  | 19:44  | 2-5    | .400 | 0-1      | .000  | 2-2     | 1.000 | 1     | 0   | 1    | 2.9 | 2  | 1  | 2  | 1   | 0   | 6   | 7.4  |
| at NC State          | 12/19/2021 | *  | 18:46  | 1-2    | .500 | 1-1      | 1.000 | 0-0     | .000  | 1     | 1   | 2    | 2.8 | 3  | 0  | 3  | 1   | 0   | 3   | 7.0  |
| at Georgia Tech      | 01/09/2022 | *  | 29:51  | 2-9    | .222 | 1-1      | 1.000 | 3-4     | .750  | 0     | 2   | 2    | 2.8 | 0  | 1  | 1  | 0   | 1   | 8   | 7.1  |
| NC State             | 01/13/2022 | *  | 33:27  | 1-3    | .333 | 0-0      | .000  | 1-2     | .500  | 0     | 2   | 2    | 2.7 | 1  | 0  | 3  | 0   | 1   | 3   | 6.8  |
| at Virginia Tech     | 01/18/2022 | *  | 25:53  | 3-5    | .600 | 1-2      | .500  | 0-0     | .000  | 1     | 3   | 4    | 2.8 | 2  | 0  | 1  | 1   | 0   | 7   | 6.8  |
| at North Carolina    | 01/20/2022 | *  | 22:54  | 1-6    | .167 | 0-3      | .000  | 0-0     | .000  | 0     | 0   | 0    | 2.6 | 3  | 0  | 1  | 1   | 0   | 2   | 6.5  |
| at Duke              | 01/23/2022 | *  | 34:05  | 2-7    | .286 | 1-2      | .500  | 1-2     | .500  | 3     | 2   | 5    | 2.8 | 3  | 0  | 1  | 0   | 0   | 6   | 6.4  |
| Virginia Tech        | 01/27/2022 | *  | 28:13  | 0-4    | .000 | 0-0      | .000  | 0-0     | .000  | 0     | 1   | 1    | 2.6 | 3  | 0  | 2  | 0   | 0   | 0   | 6.1  |
| at Florida St.       | 01/30/2022 | *  | 23:57  | 0-6    | .000 | 0-2      | .000  | 0-0     | .000  | 1     | 0   | 1    | 2.6 | 2  | 1  | 2  | 0   | 0   | 0   | 5.7  |
| at Boston College    | 02/03/2022 | *  | 33:10  | 2-7    | .286 | 0-2      | .000  | 1-2     | .500  | 2     | 7   | 9    | 2.9 | 3  | 1  | 2  | 0   | 0   | 5   | 5.7  |
| Clemson              | 02/06/2022 | *  | 27:38  | 3-8    | .375 | 0-3      | .000  | 2-4     | .500  | 1     | 3   | 4    | 3.0 | 3  | 1  | 2  | 0   | 0   | 8   | 5.8  |
| Syracuse             | 02/08/2022 | *  | 24:33  | 0-3    | .000 | 0-1      | .000  | 2-2     | 1.000 | 0     | 5   | 5    | 3.0 | 3  | 0  | 1  | 1   | 0   | 2   | 5.6  |
| at Wake Forest       | 02/13/2022 | *  | 34:08  | 2-9    | .222 | 1-3      | .333  | 1-2     | .500  | 2     | 3   | 5    | 3.1 | 3  | 0  | 3  | 0   | 0   | 6   | 5.6  |
| Totals               |            | 22 | 594:23 | 42-128 | .328 | 15-46    | .326  | 25-36   | .694  | 23    | 46  | 69   | 3.1 | 44 | 20 | 33 | 8   | 8   | 124 | 5.6  |

| - |                 |                  |                 |        |            |        |                   |                  |                    |                       |                 |                 |
|---|-----------------|------------------|-----------------|--------|------------|--------|-------------------|------------------|--------------------|-----------------------|-----------------|-----------------|
|   | Games<br>Played | Minutes/<br>game | Points/<br>game | FG Pct | 3FG<br>Pct | FT Pct | Rebounds/<br>game | Assists/<br>game | Turnovers/<br>game | Assist/Turnover ratio | Steals/<br>game | Blocks/<br>game |
|   | 22              | 27.0             | 5.6             | 32.8   | 32.6       | 69.4   | 3.1               | 0.9              | 1.5                | 0.6                   | 0.4             | 0.4             |



| MINNIS  | , Nyc | erra  |         |         |       |          |      |        |      |     |      |     |     |       |   |    |     |     |     |     |
|---------|-------|-------|---------|---------|-------|----------|------|--------|------|-----|------|-----|-----|-------|---|----|-----|-----|-----|-----|
|         |       |       |         | Field G | ioals | 3-Poi    | nt   | F-Thr  | ows  |     | Rebo | und | 5   |       |   |    |     |     | Sco | rin |
| SEASON  | TEAM  | GP-GS | MIN/AVG | FG-FGA  | FG%   | 3FG-3FGA | 3FG% | FT-FTA | FT%  | OFF | DEF  | тот | AVG | PF-FO | Α | то | BLK | STL | PTS | A۷  |
| 2021-22 | UVa   | 1-0   | 4/3.9   | 0-0     | .000  | 0-0      | .000 | 0-0    | .000 | 0   | 0    | 0   | 0.0 | 0-0   | 0 | 0  | 1   | 0   | 0   | 0   |
| TOTA    | \L    | 1-0   | 4/3.9   | 0-0     | .000  | 0-0      | .000 | 0-0    | .000 | 0   | 0    | 0   | 0.0 | 0-0   | 0 | 0  | 1   | 0   | 0   | 0.  |

| ingle | Game Highs |  |
|-------|------------|--|
|       |            |  |

| Statistic | Value |                         |
|-----------|-------|-------------------------|
| Blocks    | 1     | at Florida St. 01/30/22 |

### **2021-22 SEASON**

 $\cdot$  Made her delayed collegiate debut at Florida State, playing 4 minutes (1/30)

#### **2020-21 SEASON**

- · Missed the entire season with a leg injury
- · ACC Academic Honor Roll

#### **BACKGROUND**

- Played three years at Parkdale High before playing her senior year at Herndon
- Listed on the DMV Top-5 Blocker and Top-10 Rebounder lists
- $\cdot$   $\,$  Top rebounder last year in Maryland, averaging 17 rebounds per game
- 2019-20 First Team All-Prince George County
- $\cdot$  2019-20 Liberty District Second Team and honorable mention All-DMV team
- · McDonald's All-American nominee
- Ranked No. 43 at her position by ESPNW

### #32 MINNIS, Nycerra

|                |            |    |       | Tota   | al   | 3-Pointe | ers  | Free t | hrows | R     | eboun  | ıds   |      |      |       |      |        |
|----------------|------------|----|-------|--------|------|----------|------|--------|-------|-------|--------|-------|------|------|-------|------|--------|
| Opponent       | Date       | GS | MIN   | FG-FGA | PCT  | 3FG-3FGA | PCT  | FT-FTA | PCT   | OFF [ | DEF TO | T AVG | PF A | TO E | BLK S | TL P | TS AVG |
| at Florida St. | 01/30/2022 |    | 03:56 | 0-0    | .000 | 0-0      | .000 | 0-0    | .000  | 0     | 0      | 0.0   | 0 0  | 0    | 1     | 0    | 0.0    |
| Totals         |            | 0  | 03:56 | 0-0    | .000 | 0-0      | .000 | 0-0    | .000  | 0     | 0      | 0.0   | 0 0  | 0    | 1     | 0    | 0.0    |

| Games<br>Played | Minutes/<br>game | Points/<br>game | FG<br>Pct | 3FG<br>Pct | FT<br>Pct | Rebounds/<br>game | Assists/<br>game | Turnovers/<br>game | Assist/Turnover ratio | Steals/<br>game | Blocks/<br>game |
|-----------------|------------------|-----------------|-----------|------------|-----------|-------------------|------------------|--------------------|-----------------------|-----------------|-----------------|
| 1               | 3.9              | 0.0             | 0.0       | 0.0        | 0.0       | 0.0               | 0.0              | 0.0                | 0.0                   | 0.0             | 1.0             |



- · Lisa Leslie Award Watch List for the top center in the nation
- Scored 12 points with nine rebounds in her Cavalier debut, coming off the bench at James Madison (11/9)
- · Grabbed a team-high 12 rebounds at Fullerton (11/23)
- Blocked a season-high five shots against NC State (1/13)
- Matched her season high in points with 12 at Virginia Tech (1/18)
- Grabbed 11 rebounds at Duke (1/23)

| PARKE    | R, Ele | ah      |           |          |      |          |      |         |      |     |     |      |     |       |    |     |     |     |      |      |
|----------|--------|---------|-----------|----------|------|----------|------|---------|------|-----|-----|------|-----|-------|----|-----|-----|-----|------|------|
|          |        |         |           | Field Go | oals | 3-Poi    | nt   | F-Thro  |      |     |     | unds |     |       |    |     |     |     | Scor | ing  |
| SEASON   | TEAM   | GP-GS   | MIN/AVG   | FG-FGA   | FG%  | 3FG-3FGA | 3FG% | FT-FTA  | FT%  | OFF | DEF | TOT  | AVG | PF-FO | Α  | TO  | BLK | STL | PTS  | AVG  |
| 2017-18  | Penn   | 31-31   | 747/24.1  | 164-347  | .473 | 1-4      | .250 | 27-44   | .614 | 91  | 153 | 244  | 7.9 | 65-1  | 14 | 60  | 62  | 35  | 356  | 11.5 |
| 2018-19  | Penn   | 31-31   | 926/29.9  | 204-411  | .496 | 0-1      | .000 | 60-101  | .594 | 113 | 167 | 280  | 9.0 | 61-1  | 26 | 59  | 99  | 31  | 468  | 15.1 |
| 2019-20  | Penn   | 27-27   | 711/26.3  | 148-307  | .482 | 2-4      | .500 | 26-68   | .382 | 92  | 129 | 221  | 8.2 | 51-2  | 27 | 52  | 72  | 31  | 324  | 12.0 |
| 2021-22  | UVa    | 21-11   | 375/17.9  | 53-108   | .491 | 0-0      | .000 | 8-23    | .348 | 37  | 80  | 117  | 5.6 | 36-1  | 14 | 36  | 36  | 10  | 114  | 5.4  |
| TOTAL FO | OR UVa | 21-11   | 375/17.9  | 53-108   | .491 | 0-0      | .000 | 8-23    | .348 | 37  | 80  | 117  | 5.6 | 36-1  | 14 | 36  | 36  | 10  | 114  | 5.4  |
| TOTA     | Δ1     | 110-100 | 2760/25 1 | 569-1173 | 485  | 3.9      | 333  | 121-236 | 513  | 333 | 529 | 862  | 7.8 | 213.5 | 81 | 207 | 269 | 107 | 1262 | 11.5 |

| Statistic    | Value |  |
|--------------|-------|--|
| Points       | 29    | at Yale 03/08/19   |
| Rebounds     | 19    | at Columbia 03/07/20   |
| Assists      | 3     | 4 times  |
| Steals       | 4     | vs Dartmouth 02/21/20, at Duke 11/29/19, vs Clemson 02/06/22 |
| Blocks       | 7     | at Drexel 12/21/18, at Columbia 03/07/20                     |
| FG Made      | 12    | 5 times  |
| FG Attempts  | 28    | vs Villanova 01/16/19  |
| 3FG Made     | 1     | vs VCU 12/28/17, vs Siena 11/09/19, at NJIT 11/13/19         |
| 3FG Attempts | 1     | 9 times  |
| FT Made      | 9     | at Yale 03/08/19, at Harvard 02/16/19                        |
| FT Attempts  | 15    | at Yale 03/08/19   |

#### **BEFORE UVA**

- Played three seasons at Penn (2017-20)
- Two-time Ivy League Defensive Player of the Year (2019-20)
- 2019 and 2020 first-team All-lvy, second team in 2018 as a freshman
- 2019 Big 5 Player of the Year
- 2019 Ivy League All-Tournament Team
- Invited to USA Basketball 2019 Pan American Games Trials
- 2018 Ivy League Rookie of the Year
- Eight-time lvy League Rookie of the Week (Dec. 18, 2017; Dec. 26, 2017; Jan. 1, 2018; Jan. 15, 2018; Jan. 22, 2018; Jan. 29, 2018; Feb. 5, 2018; March 5, 2018) Four-time Big 5 Player of the Week (Jan. 3, 2018; Jan. 24, 2018; Feb. 10, 2020; Feb. 24, 2020)
- Six-time Ivy League Player of the Week (Jan. 15, 2018; Jan. 22, 2018; Dec. 24, 2018; March 11, 2019; Feb. 10, 2020; March 9, 2020)
- Two-time USBWA National Freshman of the Week (Jan. 3, 2018; Jan. 23, 2018)
- Sat out the 2020-21 season after the lvy League canceled all winter sports' seasons

#### **BACKGROUND**

- · Scored 1,484 points with 1,265 rebounds in her prep career
- Led Northside Christian Academy to three Metrolina Conference championships in 2014, 2015, and 2016
- · Valedictorian of her class at Northside Christian Academy

## #21 PARKER, Eleah

|                      |            |    |        | Tot    | al    | 3-Pointe | ers  | Free ti | nrows |     | Rebo | unds | ;   |    |    |    |     |     |     |      |
|----------------------|------------|----|--------|--------|-------|----------|------|---------|-------|-----|------|------|-----|----|----|----|-----|-----|-----|------|
| Opponent             | Date       | GS | MIN    | FG-FGA | PCT   | 3FG-3FGA | PCT  | FT-FTA  | PCT   | OFF | DEF  | тот  | AVG | PF | Α  | то | BLK | STL | PTS | AVG  |
| at James Madison     | 11/09/2021 |    | 23:06  | 6-9    | .667  | 0-0      | .000 | 0-3     | .000  | 5   | 4    | 9    | 9.0 | 2  | 0  | 2  | 4   | 1   | 12  | 12.0 |
| Southern California  | 11/14/2021 | *  | 08:55  | 0-2    | .000  | 0-0      | .000 | 0-0     | .000  | 2   | 2    | 4    | 6.5 | 5  | 0  | 1  | 0   | 0   | 0   | 6.0  |
| UCF                  | 11/17/2021 | *  | 14:42  | 2-3    | .667  | 0-0      | .000 | 1-2     | .500  | 0   | 4    | 4    | 5.7 | 2  | 1  | 1  | 0   | 0   | 5   | 5.7  |
| at UCLA              | 11/21/2021 | *  | 25:37  | 3-5    | .600  | 0-0      | .000 | 0-0     | .000  | 1   | 5    | 6    | 5.8 | 2  | 1  | 4  | 0   | 0   | 6   | 5.8  |
| at Cal St. Fullerton | 11/23/2021 | *  | 17:22  | 2-5    | .400  | 0-0      | .000 | 2-2     | 1.000 | 2   | 10   | 12   | 7.0 | 0  | 1  | 2  | 1   | 0   | 6   | 5.8  |
| Rhode Island         | 11/26/2021 | *  | 20:25  | 3-3    | 1.000 | 0-0      | .000 | 1-2     | .500  | 0   | 4    | 4    | 6.5 | 2  | 1  | 0  | 1   | 1   | 7   | 6.0  |
| Richmond             | 11/28/2021 |    | 00:46  | 0-0    | .000  | 0-0      | .000 | 0-0     | .000  | 0   | 0    | 0    | 5.6 | 0  | 0  | 0  | 0   | 0   | 0   | 5.1  |
| William & Mary       | 12/02/2021 |    | 13:46  | 1-4    | .250  | 0-0      | .000 | 0-0     | .000  | 1   | 3    | 4    | 5.4 | 1  | 1  | 1  | 1   | 0   | 2   | 4.8  |
| at George Washington | 12/05/2021 |    | 18:13  | 0-0    | .000  | 0-0      | .000 | 1-4     | .250  | 0   | 3    | 3    | 5.1 | 0  | 3  | 2  | 1   | 1   | 1   | 4.3  |
| American             | 12/07/2021 |    | 05:54  | 4-7    | .571  | 0-0      | .000 | 0-2     | .000  | 2   | 1    | 3    | 4.9 | 0  | 1  | 0  | 0   | 0   | 8   | 4.7  |
| at NC State          | 12/19/2021 | *  | 19:44  | 2-4    | .500  | 0-0      | .000 | 0-0     | .000  | 1   | 0    | 1    | 4.5 | 3  | 1  | 2  | 3   | 0   | 4   | 4.6  |
| NC State             | 01/13/2022 |    | 20:54  | 2-3    | .667  | 0-0      | .000 | 2-2     | 1.000 | 1   | 8    | 9    | 4.9 | 2  | 1  | 2  | 5   | 0   | 6   | 4.8  |
| at Virginia Tech     | 01/18/2022 | *  | 27:27  | 6-12   | .500  | 0-0      | .000 | 0-0     | .000  | 1   | 5    | 6    | 5.0 | 3  | 0  | 2  | 3   | 0   | 12  | 5.3  |
| at North Carolina    | 01/20/2022 | *  | 32:26  | 4-6    | .667  | 0-0      | .000 | 0-0     | .000  | 1   | 5    | 6    | 5.1 | 2  | 1  | 3  | 3   | 1   | 8   | 5.5  |
| at Duke              | 01/23/2022 | *  | 17:08  | 2-9    | .222  | 0-0      | .000 | 0-0     | .000  | 5   | 6    | 11   | 5.5 | 1  | 1  | 2  | 0   | 1   | 4   | 5.4  |
| Virginia Tech        | 01/27/2022 | *  | 24:19  | 3-8    | .375  | 0-0      | .000 | 0-0     | .000  | 2   | 5    | 7    | 5.6 | 4  | 0  | 3  | 1   | 0   | 6   | 5.4  |
| at Florida St.       | 01/30/2022 | *  | 11:48  | 1-5    | .200  | 0-0      | .000 | 0-0     | .000  | 1   | 1    | 2    | 5.4 | 2  | 0  | 1  | 4   | 1   | 2   | 5.2  |
| at Boston College    | 02/03/2022 |    | 25:09  | 4-6    | .667  | 0-0      | .000 | 0-0     | .000  | 4   | 4    | 8    | 5.5 | 4  | 1  | 2  | 2   | 0   | 8   | 5.4  |
| Clemson              | 02/06/2022 |    | 23:09  | 3-8    | .375  | 0-0      | .000 | 1-6     | .167  | 7   | 5    | 12   | 5.8 | 1  | 0  | 2  | 3   | 4   | 7   | 5.5  |
| Syracuse             | 02/08/2022 |    | 11:45  | 2-5    | .400  | 0-0      | .000 | 0-0     | .000  | 0   | 4    | 4    | 5.8 | 0  | 0  | 2  | 1   | 0   | 4   | 5.4  |
| at Wake Forest       | 02/13/2022 |    | 12:41  | 3-4    | .750  | 0-0      | .000 | 0-0     | .000  | 1   | 1    | 2    | 5.6 | 0  | 0  | 2  | 3   | 0   | 6   | 5.4  |
| Totals               |            | 11 | 375:16 | 53-108 | .491  | 0-0      | .000 | 8-23    | .348  | 37  | 80   | 117  | 5.6 | 36 | 14 | 36 | 36  | 10  | 114 | 5.4  |

| - , -           |                  |                 |        |            |        |                   |                  |                    |                       |                 |                 |
|-----------------|------------------|-----------------|--------|------------|--------|-------------------|------------------|--------------------|-----------------------|-----------------|-----------------|
| Games<br>Played | Minutes/<br>game | Points/<br>game | FG Pct | 3FG<br>Pct | FT Pct | Rebounds/<br>game | Assists/<br>game | Turnovers/<br>game | Assist/Turnover ratio | Steals/<br>game | Blocks/<br>game |
| 21              | 17.9             | 5.4             | 49.1   | 0.0        | 34.8   | 5.6               | 0.7              | 1.7                | 0.4                   | 0.5             | 1.7             |



 $\cdot$  Played over 10 minutes in both the William & Mary (12/2) and American (12/7) games

#### 2020-21

- ${}^{\textstyle \cdot}{}$  Made her colegiate debut in the third quarter of the game at UCF (11/29)
- Made her first career start against JMU (12/3)

#### PITTS, Aaliyah

|         |      |       |          | Field G | ioals | 3-Poir   | nt   | F-Thr  | ows  | - 1 | Rebo | und | 6   |       |   |    |     |     | Sco | ring |
|---------|------|-------|----------|---------|-------|----------|------|--------|------|-----|------|-----|-----|-------|---|----|-----|-----|-----|------|
| SEASON  | TEAM | GP-GS | MIN/AVG  | FG-FGA  | FG%   | 3FG-3FGA | 3FG% | FT-FTA | FT%  | OFF | DEF  | TOT | AVG | PF-F0 | Α | то | BLK | STL | PTS | AVG  |
| 2020-21 | UVa  | 5-3   | 111/22.1 | 3-19    | .158  | 2-7      | .286 | 2-6    | .333 | 1   | 12   | 13  | 2.6 | 5-0   | 7 | 10 | 0   | 4   | 10  | 2.0  |
| 2021-22 | UVa  | 16-0  | 87/5.4   | 2-16    | .125  | 0-3      | .000 | 4-7    | .571 | 4   | 3    | 7   | 0.4 | 8-0   | 1 | 6  | 0   | 4   | 8   | 0.5  |
| TOT     | AL   | 21-3  | 197/9.4  | 5-35    | .143  | 2-10     | .200 | 6-13   | .462 | 5   | 15   | 20  | 1.0 | 13-0  | 8 | 16 | 0   | 8   | 18  | 0.9  |

Single Game Highs

| Statistic    | Value |  |
|--------------|-------|--|
| Points       | 3     | 4 times  |
| Rebounds     | 4     | vs East Carolina 11/29/20, at Florida St. 12/13/20 |
| Assists      | 3     | vs East Carolina 11/29/20                          |
| Steals       | 3     | at Florida St. 12/13/20                            |
| FG Made      | 1     | 5 times  |
| FG Attempts  | 8     | vs Clemson 12/10/20                                |
| 3FG Made     | 1     | vs Clemson 12/10/20, at Florida St. 12/13/20       |
| 3FG Attempts | 3     | vs Clemson 12/10/20, at Florida St. 12/13/20       |
| FT Made      | 2     | at George Washington 12/05/21                      |
| FT Attempts  | 3     | vs American 12/07/21                               |

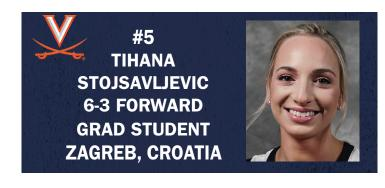
#### **BACKGROUND**

- Played three years at Woodbridge High before playing her senior year at Bishop McNamara
- 2018-19 Virginia 6A State Player of the Year
- USA Today Second Team Virginia in 2019
- First Team All-State as a junior after being second team as a sophomore
- Two-Time All-Region first team after earning second team honors as a freshman
- · Three-time First Team All-Conference at Woodbridge
- As a senior at Bishop McNamara, named an honorable mention for All-Met while also garnering all-conference second team honors
- Helped Bishop McNamara claim its first Washington Catholic Athletic Conference crown since 2008
- · Ranked No. 29 at her position by ESPNW

#### #3 PITTS, Aaliyah

|                      |            |    |       | Tota   | al   | 3-Pointe | ers  | Free th | rows  |     | Rebo | unds | 5   |    |   |    |     |     |     |     |
|----------------------|------------|----|-------|--------|------|----------|------|---------|-------|-----|------|------|-----|----|---|----|-----|-----|-----|-----|
| Opponent             | Date       | GS | MIN   | FG-FGA | PCT  | 3FG-3FGA | PCT  | FT-FTA  | PCT   | OFF | DEF  | тот  | AVG | PF | Α | то | BLK | STL | PTS | AVG |
| at James Madison     | 11/09/2021 |    | 03:03 | 0-0    | .000 | 0-0      | .000 | 0-0     | .000  | 0   | 0    | 0    | 0.0 | 0  | 0 | 0  | 0   | 0   | 0   | 0.0 |
| at UCLA              | 11/21/2021 |    | 05:38 | 1-2    | .500 | 0-0      | .000 | 0-0     | .000  | 0   | 0    | 0    | 0.0 | 0  | 0 | 1  | 0   | 0   | 2   | 1.0 |
| at Cal St. Fullerton | 11/23/2021 |    | 05:51 | 0-1    | .000 | 0-0      | .000 | 0-0     | .000  | 0   | 1    | 1    | 0.3 | 0  | 1 | 1  | 0   | 0   | 0   | 0.7 |
| Rhode Island         | 11/26/2021 |    | 01:53 | 0-0    | .000 | 0-0      | .000 | 0-0     | .000  | 0   | 1    | 1    | 0.5 | 1  | 0 | 0  | 0   | 0   | 0   | 0.5 |
| William & Mary       | 12/02/2021 |    | 10:19 | 0-2    | .000 | 0-0      | .000 | 0-0     | .000  | 0   | 0    | 0    | 0.4 | 2  | 0 | 2  | 0   | 0   | 0   | 0.4 |
| at George Washington | 12/05/2021 |    | 02:55 | 0-0    | .000 | 0-0      | .000 | 2-2     | 1.000 | 0   | 0    | 0    | 0.3 | 0  | 0 | 0  | 0   | 2   | 2   | 0.7 |
| American             | 12/07/2021 |    | 11:09 | 1-3    | .333 | 0-0      | .000 | 1-3     | .333  | 2   | 0    | 2    | 0.6 | 1  | 0 | 0  | 0   | 2   | 3   | 1.0 |
| at NC State          | 12/19/2021 |    | 02:06 | 0-0    | .000 | 0-0      | .000 | 0-0     | .000  | 0   | 0    | 0    | 0.5 | 0  | 0 | 0  | 0   | 0   | 0   | 0.9 |
| at Georgia Tech      | 01/09/2022 |    | 17:58 | 0-3    | .000 | 0-1      | .000 | 0-0     | .000  | 2   | 1    | 3    | 0.8 | 1  | 0 | 1  | 0   | 0   | 0   | 0.8 |
| NC State             | 01/13/2022 |    | 08:40 | 0-0    | .000 | 0-0      | .000 | 0-0     | .000  | 0   | 0    | 0    | 0.7 | 1  | 0 | 1  | 0   | 0   | 0   | 0.7 |
| at North Carolina    | 01/20/2022 |    | 02:59 | 0-2    | .000 | 0-2      | .000 | 0-0     | .000  | 0   | 0    | 0    | 0.6 | 1  | 0 | 0  | 0   | 0   | 0   | 0.6 |
| Virginia Tech        | 01/27/2022 |    | 07:01 | 0-0    | .000 | 0-0      | .000 | 0-0     | .000  | 0   | 0    | 0    | 0.6 | 1  | 0 | 0  | 0   | 0   | 0   | 0.6 |
| at Florida St.       | 01/30/2022 |    | 03:15 | 0-1    | .000 | 0-0      | .000 | 1-2     | .500  | 0   | 0    | 0    | 0.5 | 0  | 0 | 0  | 0   | 0   | 1   | 0.6 |
| at Boston College    | 02/03/2022 |    | 02:07 | 0-1    | .000 | 0-0      | .000 | 0-0     | .000  | 0   | 0    | 0    | 0.5 | 0  | 0 | 0  | 0   | 0   | 0   | 0.6 |
| Clemson              | 02/06/2022 |    | 01:17 | 0-0    | .000 | 0-0      | .000 | 0-0     | .000  | 0   | 0    | 0    | 0.5 | 0  | 0 | 0  | 0   | 0   | 0   | 0.5 |
| Syracuse             | 02/08/2022 |    | 00:37 | 0-1    | .000 | 0-0      | .000 | 0-0     | .000  | 0   | 0    | 0    | 0.4 | 0  | 0 | 0  | 0   | 0   | 0   | 0.5 |
| Totals               |            | 0  | 86:48 | 2-16   | .125 | 0-3      | .000 | 4-7     | .571  | 4   | 3    | 7    | 0.4 | 8  | 1 | 6  | 0   | 4   | 8   | 0.5 |

| Games<br>Played | Minutes/<br>game | Points/<br>game | FG Pct | 3FG<br>Pct | FT Pct | Rebounds/<br>game | Assists/<br>game | Turnovers/<br>game | Assist/Turnover ratio | Steals/<br>game | Blocks/<br>game |
|-----------------|------------------|-----------------|--------|------------|--------|-------------------|------------------|--------------------|-----------------------|-----------------|-----------------|
| 16              | 5.4              | 0.5             | 12.5   | 0.0        | 57.1   | 0.4               | 0.1              | 0.4                | 0.2                   | 0.3             | 0.0             |



| STOJSA   | /LJEVI | C, Tih | ana     |         |      |          |      |        |      |     |      |     |     |       |   |    |     |     |     |      |
|----------|--------|--------|---------|---------|------|----------|------|--------|------|-----|------|-----|-----|-------|---|----|-----|-----|-----|------|
|          |        |        |         | Field 6 | oals | 3-Poi    | nt   | F-Thr  | ows  | - 1 | Rebo | und | s   |       |   |    |     |     | Sco | ring |
| SEASON   | TEAM   | GP-GS  | MIN/AVG | FG-FGA  | FG%  | 3FG-3FGA | 3FG% | FT-FTA | FT%  | OFF | DEF  | тот | AVG | PF-FO | Α | то | BLK | STL | PTS | AVC  |
| 2016-17  | Maine  | 19-0   | 93/4.9  | 11-27   | .407 | 1-2      | .500 | 5-7    | .714 | 0   | 11   | 11  | 0.6 | 29-0  | 4 | 18 | 5   | 2   | 28  | 1.5  |
| 2018-19  | TTU    | 10-0   | 41/4.1  | 3-12    | .250 | 0-1      | .000 | 1-2    | .500 | 3   | 9    | 12  | 1.2 | 5-0   | 2 | 7  | 0   | 1   | 7   | 0.7  |
| 2019-20  | UVa    | 14-0   | 78/5.6  | 3-16    | .188 | 1-3      | .333 | 1-2    | .500 | 4   | 15   | 19  | 1.4 | 14-0  | 0 | 6  | 3   | 2   | 8   | 0.6  |
| 2020-21  | UVa    | 1-1    | 24/23.7 | 2-5     | .400 | 0-1      | .000 | 0-0    | .000 | 1   | 1    | 2   | 2.0 | 3-0   | 0 | 5  | 0   | 2   | 4   | 4.0  |
| 2021-22  | UVa    | 2-0    | 17/8.4  | 2-5     | .400 | 0-0      | .000 | 0-1    | .000 | 2   | 5    | 7   | 3.5 | 3-0   | 1 | 2  | 1   | 0   | 4   | 2.0  |
| TOTAL FO | OR UVa | 17-1   | 119/7.0 | 7-26    | .269 | 1-4      | .250 | 1-3    | .333 | 7   | 21   | 28  | 1.6 | 20-0  | 1 | 13 | 4   | 4   | 16  | 0.9  |
| TOT      | ΔΙ     | 46-1   | 253/5 5 | 21-65   | 323  | 2-7      | 286  | 7-12   | 583  | 10  | 41   | 51  | 1.1 | 54-0  | 7 | 38 | 9   | 7   | 51  | 1.1  |

| Single Game Highs |       |   |
|-------------------|-------|---|
| Statistic         | Value |   |
| Points            | 7     | at Bryant 12/17/16  |
| Rebounds          | 8     | vs Syracuse 02/02/20  |
| Assists           | 2     | at TCU 01/16/19   |
| Steals            | 2     | vs Syracuse 02/02/20, at UCF 11/25/20                         |
| Blocks            | 2     | vs Notre Dame 01/26/20  |
| FG Made           | 3     | at Bryant 12/17/16  |
| FG Attempts       | 5     | at Bryant 12/17/16, vs UMass Lowell 02/09/17, at UCF 11/25/20 |
| 3FG Made          | 1     | at Bryant 12/17/16, at Duke 02/20/20                          |
| 3FG Attempts      | 1     | 7 times   |
| FT Made           | 2     | vs Northeastern 12/07/16, at South Carolina 11/21/16          |
| FT Attempts       | 3     | at South Carolina 11/21/16                                    |

#### **2021-22 AT VIRGINIA**

Suffered a season-ending injury in the USC game (11/14)

#### **2020-21 AT VIRGINIA**

- $\cdot$  Made her first career start at UCF, scoring the first four points of the game (11/25)
- $\cdot$   $\,$  Suffered an injury in the UCF game and will miss the remainder of the season

#### **2019-20 AT VIRGINIA**

- · Joined the team as a graduate transfer in late December
- Appeared in 14 games, grabbing 19 rebounds while also scoring eight points
- $\cdot$  Made her Virginia debut at Georgia Tech, grabbing three rebounds in eight minutes of playing time (12/29)
- Played a season-high 15 minutes against Duke (1/9)
- · Had a career-high eight rebounds against Syracuse (2/2)
- · ACC Academic Honor Roll

#### **2018-19 AT TEXAS TECH**

- Named to the Academic All-Big 12 First Team
- Played in 10 games in her first season with the Lady Raiders
- Averaged 0.7 points and 1.2 rebounds while averaging 4.1 minutes of action
- · Shot 25 percent from the field and went 1-for-2 from FT line
- At TCU (1/16) scored 2 points with three rebounds and two assists

#### **2017-18 AT TEXAS TECH**

· Sat out due to NCAA Transfer rules

#### **2016-17 AT MAINE**

- · Saw action in 19 games for the Black Bears
- · Shot .407 from the field and .500 from beyond the arc

## #5 STOJSAVLJEVIC, Tihana

|                     |            |    |       | Tota   | al   | 3-Pointe | ers  | Free th | rows |     | Rebo | unds | 5   |    |    |       |     |         |
|---------------------|------------|----|-------|--------|------|----------|------|---------|------|-----|------|------|-----|----|----|-------|-----|---------|
| Opponent            | Date       | GS | MIN   | FG-FGA | PCT  | 3FG-3FGA | PCT  | FT-FTA  | PCT  | OFF | DEF  | TOT  | AVG | PF | ΑT | O BLK | STL | PTS AVG |
| at James Madison    | 11/09/2021 |    | 08:36 | 1-3    | .333 | 0-0      | .000 | 0-1     | .000 | 2   | 2    | 4    | 4.0 | 3  | 1  | 2 0   | 0   | 2 2.0   |
| Southern California | 11/14/2021 |    | 08:11 | 1-2    | .500 | 0-0      | .000 | 0-0     | .000 | 0   | 3    | 3    | 3.5 | 0  | 0  | 0 1   | 0   | 2 2.0   |
| Totals              |            | 0  | 16:47 | 2-5    | .400 | 0-0      | .000 | 0-1     | .000 | 2   | 5    | 7    | 3.5 | 3  | 1  | 2 1   | 0   | 4 2.0   |

| Games<br>Played | Minutes/<br>game | Points/<br>game | FG Pct | 3FG<br>Pct | FT<br>Pct | Rebounds/<br>game | Assists/<br>game | Turnovers/<br>game | Assist/Turnover ratio | Steals/<br>game | Blocks/<br>game |
|-----------------|------------------|-----------------|--------|------------|-----------|-------------------|------------------|--------------------|-----------------------|-----------------|-----------------|
| 2               | 8.4              | 2.0             | 40.0   | 0.0        | 0.0       | 3.5               | 0.5              | 1.0                | 0.5                   | 0.0             | 0.5             |



- $\cdot$  Matched her career high with a 27-point performance in her Virginia debut at JMU (11/9)
- Had her second 20-point effort with 22 points against Rhode Island (11/26)
- Had the Cavaliers' first double-double with 14 points and 12 rebounds against William & Mary (12/2)
- · Scored in double figures in eight of her first 10 games

| TAYLOR   | , Can | ıryn  |           |         |      |          |      |         |      |     |      |      |     |       |    |     |     |     |     |      |
|----------|-------|-------|-----------|---------|------|----------|------|---------|------|-----|------|------|-----|-------|----|-----|-----|-----|-----|------|
|          |       |       |           | Field G | oals | 3-Poir   | nt   | F-Thro  | ws   |     | Rebo | unds |     |       |    |     |     |     | Sco | ring |
| SEASON   | TEAM  | GP-GS | MIN/AVG   | FG-FGA  | FG%  | 3FG-3FGA | 3FG% | FT-FTA  | FT%  | OFF | DEF  | TOT  | AVG | PF-FO | Α  | TO  | BLK | STL | PTS | AVG  |
| 2019-20  | Marq  | 31-0  | 506/16.3  | 114-214 | .533 | 0-0      | .000 | 59-94   | .628 | 47  | 71   | 118  | 3.8 | 74-1  | 22 | 40  | 17  | 12  | 287 | 9.3  |
| 2020-21  | Marq  | 26-26 | 640/24.6  | 128-248 | .516 | 0-3      | .000 | 55-82   | .671 | 74  | 105  | 179  | 6.9 | 85-3  | 44 | 53  | 10  | 15  | 311 | 12.0 |
| 2021-22  | UVa   | 12-12 | 326/27.2  | 60-149  | .403 | 2-11     | .182 | 32-43   | .744 | 25  | 48   | 73   | 6.1 | 38-2  | 14 | 34  | 5   | 15  | 154 | 12.8 |
| TOTAL FO | R UVa | 12-12 | 326/27.2  | 60-149  | .403 | 2-11     | .182 | 32-43   | .744 | 25  | 48   | 73   | 6.1 | 38-2  | 14 | 34  | 5   | 15  | 154 | 12.8 |
| TOT      | AL.   | 69-38 | 1472/21.3 | 302-611 | .494 | 2-14     | .143 | 146-219 | .667 | 146 | 224  | 370  | 5.4 | 197-6 | 80 | 127 | 32  | 42  | 752 | 10.9 |

| Single Game Hig<br>Statistic | Value |   |
|------------------------------|-------|---|
| Points                       | 27    | vs Milwaukee 12/02/20, at Creighton 02/01/21, at James Madison 11/09/21     |
| Rebounds                     | 13    | vs UConn 03/08/21   |
| Assists                      | 5     | at Butler 01/24/21  |
| Steals                       | 3     | 4 times   |
| Blocks                       | 2     | 7 times   |
| FG Made                      | 12    | vs Milwaukee 12/02/20, at Creighton 02/01/21                                |
| FG Attempts                  | 20    | vs Milwaukee 12/02/20   |
| 3FG Made                     | 1     | at NC State 12/19/21, at George Washington 12/05/21                         |
| 3FG Attempts                 | 2     | vs Southern California 11/14/21, at NC State 12/19/21, vs NC State 01/13/22 |
| FT Made                      | 7     | at James Madison 11/09/21   |
| FT Attempts                  | 10    | vs Seton Hall 01/12/20, at James Madison 11/09/21                           |

#### **BEFORE UVA**

- · Played two seasons at Marquette (2019-21)
- · 2020-21 All-BIG EAST honorable mention
- · 2019-20 BIG EAST All-Freshman team
- As a sophomore, averaged 12.0 points, 6.9 rebounds and 1.7 assists per game, finishing 21st in the BIG EAST in scoring and sixth in rebounding
- Scored 15 points, two rebounds and an assist in the NCAA tournament against Va. Tech (3/21/21)
- As a freshman, saw action in 31 games off the bench, finishing fourth on the team in scoring (9.3 ppg)

## **BACKGROUND**

- A three-time member of the All-Big 12 First Team as a high school player at Richwoods, earning the conference's Player of the Year award in 2019
- · Journal Star 2018 Player of the Year
- In her junior and senior year earned IBCA and AP First Team honors
- Led her team to a Class 3A State Championship as a junior
- · Ranked No. 28 at her position by Blue Star
- Sociology major

## #20 TAYLOR, Camryn

|                      |            |    |        | Tota   | al   | 3-Point  | ers   | Free ti | irows |     | Rebo | und | 5   |    |    |    |     |     |     |      |
|----------------------|------------|----|--------|--------|------|----------|-------|---------|-------|-----|------|-----|-----|----|----|----|-----|-----|-----|------|
| Opponent             | Date       | GS | MIN    | FG-FGA | PCT  | 3FG-3FGA | PCT   | FT-FTA  | PCT   | OFF | DEF  | тот | AVG | PF | Α  | то | BLK | STL | PTS | AVG  |
| at James Madison     | 11/09/2021 | *  | 27:06  | 10-15  | .667 | 0-0      | .000  | 7-10    | .700  | 3   | 4    | 7   | 7.0 | 3  | 2  | 6  | 0   | 0   | 27  | 27.0 |
| Southern California  | 11/14/2021 | *  | 18:04  | 3-13   | .231 | 0-2      | .000  | 0-0     | .000  | 2   | 3    | 5   | 6.0 | 3  | 0  | 3  | 0   | 1   | 6   | 16.5 |
| UCF                  | 11/17/2021 | *  | 30:05  | 4-10   | .400 | 0-0      | .000  | 2-4     | .500  | 1   | 3    | 4   | 5.3 | 3  | 2  | 3  | 0   | 2   | 10  | 14.3 |
| at UCLA              | 11/21/2021 | *  | 31:06  | 3-9    | .333 | 0-1      | .000  | 6-7     | .857  | 2   | 4    | 6   | 5.5 | 1  | 0  | 2  | 1   | 3   | 12  | 13.8 |
| at Cal St. Fullerton | 11/23/2021 | *  | 27:45  | 8-14   | .571 | 0-1      | .000  | 1-1     | 1.000 | 2   | 7    | 9   | 6.2 | 1  | 1  | 4  | 0   | 0   | 17  | 14.4 |
| Rhode Island         | 11/26/2021 | *  | 31:09  | 9-18   | .500 | 0-0      | .000  | 4-6     | .667  | 3   | 3    | 6   | 6.2 | 4  | 1  | 3  | 0   | 1   | 22  | 15.7 |
| Richmond             | 11/28/2021 | *  | 27:10  | 5-14   | .357 | 0-0      | .000  | 4-4     | 1.000 | 5   | 4    | 9   | 6.6 | 2  | 2  | 2  | 0   | 0   | 14  | 15.4 |
| William & Mary       | 12/02/2021 | *  | 32:13  | 6-13   | .462 | 0-1      | .000  | 2-4     | .500  | 4   | 8    | 12  | 7.3 | 3  | 3  | 2  | 1   | 3   | 14  | 15.3 |
| at George Washington | 12/05/2021 | *  | 25:14  | 4-9    | .444 | 1-1      | 1.000 | 0-0     | .000  | 1   | 1    | 2   | 6.7 | 5  | 2  | 2  | 0   | 2   | 9   | 14.6 |
| American             | 12/07/2021 | *  | 22:52  | 4-11   | .364 | 0-1      | .000  | 3-3     | 1.000 | 0   | 4    | 4   | 6.4 | 5  | 0  | 3  | 2   | 1   | 11  | 14.2 |
| at NC State          | 12/19/2021 | *  | 33:28  | 2-13   | .154 | 1-2      | .500  | 1-2     | .500  | 0   | 5    | 5   | 6.3 | 4  | 1  | 4  | 0   | 0   | 6   | 13.5 |
| NC State             | 01/13/2022 | *  | 19:45  | 2-10   | .200 | 0-2      | .000  | 2-2     | 1.000 | 2   | 2    | 4   | 6.1 | 4  | 0  | 0  | 1   | 2   | 6   | 12.8 |
| Totals               |            | 12 | 325:58 | 60-149 | .403 | 2-11     | .182  | 32-43   | .744  | 25  | 48   | 73  | 6.1 | 38 | 14 | 34 | 5   | 15  | 154 | 12.8 |

| Games<br>Played | Minutes/<br>game | Points/<br>game | FG Pct | 3FG<br>Pct | FT Pct | Rebounds/<br>game | Assists/<br>game | Turnovers/<br>game | Assist/Turnover ratio | Steals/<br>game | Blocks/<br>game |
|-----------------|------------------|-----------------|--------|------------|--------|-------------------|------------------|--------------------|-----------------------|-----------------|-----------------|
| 12              | 27.2             | 12.8            | 40.3   | 18.2       | 74.4   | 6.1               | 1.2              | 2.8                | 0.4                   | 1.3             | 0.4             |



2021-22 SEASON

- Scored 20 points in a Tuesday win at Fullerton, going 4-of-9 from three-point range. Followed the Fullerton game with a 17-point performance three days later against Rhode Island (11/26). Had her second 20-point game of the week in a Sunday game against Richmond (11/28)
- Logged her third 20-point game of the season at NC State (12/19)
- Moved into the team scoring lead after the home NC State game (1/13)
- · Leads the ACC in minutes played per game

#### 2020-21 SEASON

- · Scored 12 points, one shy of a career high, against ECU (11/29)
- Followed that with a then-career-high 17 points against JMU, also matching her career high in assists with six (12/3)
- Had the Cavaliers first 20-point game of the year with 23 points against Clemson, including making five three-pointers
- Was leading the ACC in scoring in conference games (21.5 ppg) when the season ended
- Earned her bachelor of arts degree in May, majoring in French

| TOI, Ar | nand | ine   |           |         |      |          |      |        |      |     |      |     |     |       |     |     |     |     |     |      |
|---------|------|-------|-----------|---------|------|----------|------|--------|------|-----|------|-----|-----|-------|-----|-----|-----|-----|-----|------|
|         |      |       |           | Field G | oals | 3-Poi    | nt   | F-Thr  | ows  |     | Rebo | und | 5   |       |     |     |     |     | Sco | ring |
| SEASON  | TEAM | GP-GS | MIN/AVG   | FG-FGA  | FG%  | 3FG-3FGA | 3FG% | FT-FTA | FT%  | OFF | DEF  | тот | AVG | PF-FO | Α   | то  | BLK | STL | PTS | AVG  |
| 2019-20 | UVa  | 30-28 | 668/22.3  | 47-137  | .343 | 26-81    | .321 | 11-21  | .524 | 7   | 22   | 29  | 1.0 | 51-0  | 40  | 61  | 5   | 6   | 131 | 4.4  |
| 2020-21 | UVa  | 5-5   | 193/38.6  | 24-66   | .364 | 15-33    | .455 | 7-10   | .700 | 4   | 9    | 13  | 2.6 | 14-0  | 10  | 26  | 0   | 2   | 70  | 14.0 |
| 2021-22 | UVa  | 22-22 | 810/36.8  | 104-277 | .375 | 42-141   | .298 | 17-28  | .607 | 11  | 38   | 49  | 2.2 | 60-2  | 53  | 83  | 5   | 28  | 267 | 12.1 |
| TOTA    | AL   | 57-55 | 1670/29.3 | 175-480 | .365 | 83-255   | .325 | 35-59  | .593 | 22  | 69   | 91  | 1.6 | 125-2 | 103 | 170 | 10  | 36  | 468 | 8.2  |

| Single Game Highs |       |  |
|-------------------|-------|--|
| Statistic         | Value |  |
| Points            | 23    | vs Clemson 12/10/20  |
| Rebounds          | 5     | vs Southern California 11/14/21, at Cal St. Fullerton 11/23/21 |
| Assists           | 6     | vs Bucknell 11/05/19, vs James Madison 12/03/20                |
| Steals            | 4     | at Florida St. 01/30/22  |
| Blocks            | 2     | vs Syracuse 02/02/20   |
| FG Made           | 9     | vs Richmond 11/28/21   |
| FG Attempts       | 20    | vs Clemson 12/10/20  |
| 3FG Made          | 5     | vs Clemson 12/10/20, at Florida St. 12/13/20                   |
| 3FG Attempts      | 11    | at North Carolina 01/20/22                                     |
| FT Made           | 4     | at Cal St. Fullerton 11/23/21                                  |
| FT Attempts       | 5     | vs Bucknell 11/05/19, vs Richmond 11/28/21                     |

#### 2019-20 SEASON

- Played in all 30 games with 28 starts
- Averaged 4.3 points and 1.0 rebounds per game
- Hit 26 three-pointers, shooting 32.1 percent from long range
- Made her two-year-delayed collegiate debut against Bucknell, making a three-pointer with her very first shot and finishing the game with 11 points and 6 assists (11/5)
- Scored 12 points against Virginia Tech, with eight coming in the third quarter. Went 5-of-6 from the field overall and 2-of-3 from three-point range (1/19)
- Scored 13 points at UNC, with nine coming in the third quarter (1/30)
- ACC Academic Honor Roll

#### 2018-19

Sustained an injury to her right knee in November and missed the entire season

#### 2017-18

 $\boldsymbol{\cdot}$  Sustained an injury to her left knee in November and missed the entire season

#### #23 TOI, Amandine

|                      |            |    |        | Tota    | ı    | 3-Point  | ers  | Free tl | hrows | F   | Rebo | unds | 5   |    |    |      |       |     |     |      |
|----------------------|------------|----|--------|---------|------|----------|------|---------|-------|-----|------|------|-----|----|----|------|-------|-----|-----|------|
| Opponent             | Date       | GS | MIN    | FG-FGA  | PCT  | 3FG-3FGA | PCT  | FT-FTA  | PCT   | OFF | DEF  | тот  | AVG | PF | Α  | TO E | 3LK S | STL | PTS | AVG  |
| at James Madison     | 11/09/2021 | *  | 32:13  | 1-10    | .100 | 0-7      | .000 | 2-4     | .500  | 0   | 3    | 3    | 3.0 | 2  | 2  | 2    | 0     | 0   | 4   | 4.0  |
| Southern California  | 11/14/2021 | *  | 34:13  | 2-8     | .250 | 0-4      | .000 | 0-0     | .000  | 3   | 2    | 5    | 4.0 | 3  | 2  | 4    | 1     | 1   | 4   | 4.0  |
| UCF                  | 11/17/2021 | *  | 37:15  | 2-8     | .250 | 2-7      | .286 | 1-2     | .500  | 0   | 1    | 1    | 3.0 | 2  | 4  | 7    | 0     | 2   | 7   | 5.0  |
| at UCLA              | 11/21/2021 | *  | 36:03  | 4-9     | .444 | 2-6      | .333 | 0-0     | .000  | 0   | 3    | 3    | 3.0 | 0  | 2  | 4    | 0     | 0   | 10  | 6.3  |
| at Cal St. Fullerton | 11/23/2021 | *  | 38:01  | 6-14    | .429 | 4-9      | .444 | 4-4     | 1.000 | 0   | 5    | 5    | 3.4 | 1  | 3  | 4    | 1     | 1   | 20  | 9.0  |
| Rhode Island         | 11/26/2021 | *  | 31:03  | 7-13    | .538 | 2-3      | .667 | 1-2     | .500  | 0   | 1    | 1    | 3.0 | 5  | 3  | 3    | 0     | 2   | 17  | 10.3 |
| Richmond             | 11/28/2021 | *  | 40:00  | 9-15    | .600 | 0-5      | .000 | 2-5     | .400  | 2   | 1    | 3    | 3.0 | 4  | 2  | 4    | 0     | 2   | 20  | 11.7 |
| William & Mary       | 12/02/2021 | *  | 31:22  | 7-11    | .636 | 4-7      | .571 | 0-1     | .000  | 1   | 1    | 2    | 2.9 | 2  | 2  | 6    | 1     | 0   | 18  | 12.5 |
| at George Washington | 12/05/2021 | *  | 37:21  | 6-17    | .353 | 2-6      | .333 | 0-0     | .000  | 1   | 0    | 1    | 2.7 | 2  | 3  | 2    | 1     | 2   | 14  | 12.7 |
| American             | 12/07/2021 | *  | 40:00  | 6-12    | .500 | 0-4      | .000 | 0-0     | .000  | 1   | 1    | 2    | 2.6 | 3  | 5  | 5    | 0     | 2   | 12  | 12.6 |
| at NC State          | 12/19/2021 | *  | 35:28  | 8-14    | .571 | 4-8      | .500 | 0-0     | .000  | 0   | 4    | 4    | 2.7 | 4  | 1  | 5    | 0     | 1   | 20  | 13.3 |
| at Georgia Tech      | 01/09/2022 | *  | 38:03  | 2-10    | .200 | 2-4      | .500 | 2-2     | 1.000 | 0   | 1    | 1    | 2.6 | 3  | 3  | 3    | 1     | 0   | 8   | 12.8 |
| NC State             | 01/13/2022 | *  | 38:04  | 6-19    | .316 | 2-7      | .286 | 0-0     | .000  | 0   | 2    | 2    | 2.5 | 1  | 4  | 4    | 0     | 2   | 14  | 12.9 |
| at Virginia Tech     | 01/18/2022 | *  | 40:00  | 6-16    | .375 | 2-5      | .400 | 1-2     | .500  | 0   | 1    | 1    | 2.4 | 2  | 2  | 3    | 0     | 2   | 15  | 13.1 |
| at North Carolina    | 01/20/2022 | *  | 34:25  | 4-16    | .250 | 2-11     | .182 | 0-0     | .000  | 1   | 1    | 2    | 2.4 | 4  | 2  | 2    | 0     | 0   | 10  | 12.9 |
| at Duke              | 01/23/2022 | *  | 40:00  | 4-14    | .286 | 1-5      | .200 | 0-0     | .000  | 1   | 0    | 1    | 2.3 | 4  | 0  | 4    | 0     | 1   | 9   | 12.6 |
| Virginia Tech        | 01/27/2022 | *  | 40:00  | 5-12    | .417 | 3-5      | .600 | 0-0     | .000  | 0   | 2    | 2    | 2.3 | 1  | 0  | 0    | 0     | 1   | 13  | 12.6 |
| at Florida St.       | 01/30/2022 | *  | 37:33  | 4-11    | .364 | 2-6      | .333 | 0-0     | .000  | 0   | 2    | 2    | 2.3 | 1  | 3  | 6    | 0     | 4   | 10  | 12.5 |
| at Boston College    | 02/03/2022 | *  | 38:19  | 2-9     | .222 | 0-5      | .000 | 0-0     | .000  | 0   | 2    | 2    | 2.3 | 4  | 2  | 6    | 0     | 2   | 4   | 12.1 |
| Clemson              | 02/06/2022 | *  | 32:24  | 4-14    | .286 | 2-9      | .222 | 1-2     | .500  | 0   | 2    | 2    | 2.3 | 5  | 2  | 2    | 0     | 0   | 11  | 12.0 |
| Syracuse             | 02/08/2022 | *  | 40:00  | 6-13    | .462 | 4-8      | .500 | 2-2     | 1.000 | 1   | 1    | 2    | 2.2 | 4  | 4  | 4    | 0     | 0   | 18  | 12.3 |
| at Wake Forest       | 02/13/2022 | *  | 37:46  | 3-12    | .250 | 2-10     | .200 | 1-2     | .500  | 0   | 2    | 2    | 2.2 | 3  | 2  | 3    | 0     | 3   | 9   | 12.1 |
| Totals               |            | 22 | 809:33 | 104-277 | .375 | 42-141   | .298 | 17-28   | .607  | 11  | 38   | 49   | 2.2 | 60 | 53 | 83   | 5     | 28  | 267 | 12.1 |

| Games<br>Played | Minutes/<br>game | Points/<br>game | FG Pct | 3FG<br>Pct | FT Pct | Rebounds/<br>game | Assists/<br>game | Turnovers/<br>game | Assist/Turnover ratio | Steals/<br>game | Blocks/<br>game |
|-----------------|------------------|-----------------|--------|------------|--------|-------------------|------------------|--------------------|-----------------------|-----------------|-----------------|
| 22              | 36.8             | 12.1            | 37.5   | 29.8       | 60.7   | 2.2               | 2.4              | 3.8                | 0.6                   | 1.3             | 0.2             |





| AT, I | ауіог                                |  |  |   |  |  |                       |   |   |  |  |  |  |   |  |  |   |  |  |
|-------|--------------------------------------|--|--|---|--|--|-----------------------|---|---|--|--|--|--|---|--|--|---|--|--|
|       |                                      |  | Field G  | oals  | 3-Poir   | nt   | F-Thr                 | ows   |   | Rebo   | unds   |  |  |   |  |  |   | Sco  | ring   |
| TEAM  | GP-GS                                | MIN/AVG  | FG-FGA   | FG%   | 3FG-3FGA   | 3FG%   | FT-FTA                | FT%   | OFF   | DEF  | TOT  | AVG  | PF-FO  | Α   | то   | BLK  | STL   | PTS  | AVG  |
| Marq  | 20-0                                 | 86/4.3   | 6-10   | .600  | 1-3  | .333   | 1-4                   | .250  | 4   | 9  | 13   | 0.7  | 4-0  | 6   | 9  | 0  | 0   | 14   | 0.7  |
| Marq  | 26-0                                 | 514/19.8   | 59-120   | .492  | 2-12   | .167   | 14-26                 | .538  | 6   | 38   | 44   | 1.7  | 38-0   | 46  | 37   | 7  | 25  | 134  | 5.2  |
| UVa   | 21-21                                | 638/30.4   | 60-166   | .361  | 5-26   | .192   | 46-72                 | .639  | 15  | 53   | 68   | 3.2  | 45-2   | 76  | 62   | 0  | 28  | 171  | 8.1  |
| R UVa | 21-21                                | 638/30.4   | 60-166   | .361  | 5-26   | .192   | 46-72                 | .639  | 15  | 53   | 68   | 3.2  | 45-2   | 76  | 62   | 0  | 28  | 171  | 8.1  |
| \L    | 67-21                                | 1238/18.5  | 125-296  | .422  | 8-41   | .195   | 61-102                | .598  | 25  | 100  | 125  | 1.9  | 87-2   | 128   | 108  | 7  | 53  | 319  | 4.8  |
|       | TEAM<br>Marq<br>Marq<br>UVa<br>R UVa | Marq 20-0<br>Marq 26-0<br>UVa 21-21<br>R UVa 21-21 | TEAM GP-GS MIN/AVG Marq 20-0 86/4.3 Marq 26-0 514/19.8 UVa 21-21 638/30.4 R UVa 21-21 638/30.4 | TEAM         GP-GS         MIN/AVG         FG-FGA           Marq         20-0         86/4.3         6-10           Marq         26-0         514/19.8         59-120           UVa         21-21         638/30.4         60-166           R UVa         21-21         638/30.4         60-166 | TEAM         GP-GS         MIN/AVG         FG-FGA         FG-WGA           Marq         20-0         86/4.3         6-10         .60           Marq         26-0         514/19.8         59-12         .492           UVa         21-21         638/30.4         60-166         .361           R UVa         21-21         638/30.4         60-166         .361 | TEAM         GP-GS         MIN/AVG         Field Goals         3-Poir           Marq         20-0         86/4.3         6-10         .600         1-3           Marq         26-0         514/19.8         59-120         .492         2-12           Uvb         21-21         638/30.4         60-166         .361         5-26           R Uva         21-21         638/30.4         60-166         .361         5-26 | Field Goals   S-Point | TEAM         GP-GS         MINI/AVG         F6-IFG Goals         3-Point         F-Three           Marq         20-0         86/4.3         6-10.60         1-3         333         1-4           Marq         26-0         154/19.8         59-120         492         2-12         167         14-26           Uvb         21-21         638/30-4         60-16         361         5-26         1.92         46-72           R UVa         21-21         638/30-4         60-166         361         5-26         1.92         46-72 | Field Goals 3-Point F-Throws FG-FGA FG% 3-FG% 3-FG% FT-TA FT-TA FT% Marq 200 86/4,3 6-10, 600 1-3 333 1-4 250 Marq 26.0 154/19.8 59-120 492 2-12 1.67 14-26 538 Uvb 21-12 638/30.4 60-166 361 5-26 1.92 46-72 639 R UVb 21-21 638/30.4 60-166 361 5-26 1.92 46-72 639 | Field Gals   3-Point   F-Throws   F-Throws | Field Goals   S-Point   F-Throws   Rebotter   Rebotte | Field Goals   SP-09th   F-Throws   Rebounds   R-Throws   Rebounds   R-Throws   Rebounds   R-Throws   Rebounds   R-Throws   R-Throw | Field Gals   S-Point   F-Throws   Rebounds   R-Throws   Rebounds   R-Throws   Rebounds   R-Throws   R-Throws | Field Gals   S-Point   F-Throws   Rebounds   Reference   Refere | Field Goals   SP-676   F-776   F-776 | Field Goals   3-Point   F-Throws   Rebounds   Reference   Refere | Field Goals   3-Point   F-Th:rows   Rebounds   Rebounds   Responsible   Responsible | Field Goals 3-Point F-Throws Reburnds   Re | Field Goals 3-Point F-Throws   Rebounds   Teld Goals 3-Point F-Throws   Teld Goals 3-Point F-Throws   Rebounds   Teld Goals 3-Point F-Throws   Teld Goals 3-Point F-Throws   Rebounds   Teld Goals 3-Point F-Throws   Rebounds   Teld Goals 3-Point F-Throws   Rebounds   Teld Goals 3-Point F-Throws   Teld Goals 3-Point F-Throws |

| Statistic    | Value |  |
|--------------|-------|--|
| Points       | 18    | at North Carolina 01/20/22                       |
| Rebounds     | 8     | at North Carolina 01/20/22, vs American 12/07/21 |
| Assists      | 10    | vs Syracuse 02/08/22                             |
| Steals       | 5     | at UCLA 11/21/21                                 |
| Blocks       | 1     | 7 times  |
| FG Made      | 8     | at North Carolina 01/20/22                       |
| FG Attempts  | 14    | at Wake Forest 02/13/22                          |
| 3FG Made     | 1     | 8 times  |
| 3FG Attempts | 4     | vs Clemson 02/06/22, at Wake Forest 02/13/22     |
| FT Made      | 10    | at Virginia Tech 01/18/22                        |
| FT Attempts  | 13    | at Virginia Tech 01/18/22                        |

- Was in the starting lineup for her Cavalier debut at James Madison, playing 38 minutes in the game (11/9)
- Scored a team-high nine points against USC (11/14)
- Had her first double-digit scoring effort at UCLA, scoring 10 points, eight of which came in the second quarter (11/21)
- $\cdot$  Scored 10 points with six rebounds and six assists against Rhode Island (11/26)
- · Had a then career-high 13 points at GW (12/5)
- Scored a career-high 16 points at Virginia Tech, going 10-of-13 from the free throw line (1/18)
- Followed her 16-point performance by scoring 18 points at North Carolina, going 8-of-13 from the field. She also matched her season high in rebounding with 8 (1/20)
- Dished a career-high 10 assists against Syracuse (2/8)

#### **BEFORE UVA**

- · Played two seasons at Marquette (2019-21)
- As a sophomore, averaged 5.2 points, 1.8 assists and 1.7 rebounds per game, appearing in every game off the bench
- Had two double-digit scoring performances, scoring 12 points against Seton Hall (1/15/21) and Providence (2/13/21)
- As a freshman, appeared in 20 games, scoring 14 points with 13 rebounds
- · 2019-20 BIG EAST All-Academic Team

#### **BACKGROUND**

- Top-250 recruit
- All-Southland Athletic Conference
- · Guided Rich South High School to consecutive state tournaments
- Southtown All-Area special mention accolades and IBCA All-State special mention honors
- · Also ran track and was the Illinois State Champion in the 4×200
- Sociology major

### #2 VALLADAY, Taylor

|                      |            |    |        | Tota   | al   | 3-Point  | ers   | Free ti | nrows | F   | Rebo | unds | ;   |    |    |    |     |     |     |     |
|----------------------|------------|----|--------|--------|------|----------|-------|---------|-------|-----|------|------|-----|----|----|----|-----|-----|-----|-----|
| Opponent             | Date       | GS | MIN    | FG-FGA | PCT  | 3FG-3FGA | PCT   | FT-FTA  | PCT   | OFF | DEF  | тот  | AVG | PF | Α  | то | BLK | STL | PTS | AVG |
| at James Madison     | 11/09/2021 | *  | 38:04  | 1-8    | .125 | 1-2      | .500  | 1-4     | .250  | 0   | 3    | 3    | 3.0 | 1  | 6  | 3  | 0   | 1   | 4   | 4.0 |
| Southern California  | 11/14/2021 | *  | 28:48  | 2-10   | .200 | 0-0      | .000  | 5-6     | .833  | 0   | 1    | 1    | 2.0 | 2  | 3  | 2  | 0   | 1   | 9   | 6.5 |
| UCF                  | 11/17/2021 | *  | 29:45  | 0-3    | .000 | 0-2      | .000  | 0-0     | .000  | 0   | 3    | 3    | 2.3 | 1  | 2  | 6  | 0   | 0   | 0   | 4.3 |
| at UCLA              | 11/21/2021 | *  | 30:10  | 5-13   | .385 | 0-3      | .000  | 0-0     | .000  | 0   | 1    | 1    | 2.0 | 1  | 5  | 3  | 0   | 5   | 10  | 5.8 |
| at Cal St. Fullerton | 11/23/2021 | *  | 26:28  | 2-4    | .500 | 0-1      | .000  | 1-2     | .500  | 0   | 4    | 4    | 2.4 | 1  | 1  | 1  | 0   | 1   | 5   | 5.6 |
| Rhode Island         | 11/26/2021 | *  | 32:56  | 3-5    | .600 | 0-0      | .000  | 4-6     | .667  | 3   | 3    | 6    | 3.0 | 5  | 6  | 4  | 0   | 2   | 10  | 6.3 |
| Richmond             | 11/28/2021 | *  | 24:28  | 2-6    | .333 | 0-0      | .000  | 3-3     | 1.000 | 1   | 1    | 2    | 2.9 | 2  | 3  | 3  | 0   | 3   | 7   | 6.4 |
| William & Mary       | 12/02/2021 | *  | 16:22  | 1-3    | .333 | 0-0      | .000  | 1-4     | .250  | 0   | 1    | 1    | 2.6 | 4  | 4  | 3  | 0   | 1   | 3   | 6.0 |
| at George Washington | 12/05/2021 | *  | 30:12  | 4-6    | .667 | 1-1      | 1.000 | 4-7     | .571  | 1   | 0    | 1    | 2.4 | 3  | 5  | 1  | 0   | 2   | 13  | 6.8 |
| American             | 12/07/2021 | *  | 33:26  | 2-10   | .200 | 0-0      | .000  | 2-4     | .500  | 2   | 6    | 8    | 3.0 | 2  | 5  | 3  | 0   | 0   | 6   | 6.7 |
| at NC State          | 12/19/2021 | *  | 37:46  | 4-12   | .333 | 1-3      | .333  | 2-3     | .667  | 0   | 1    | 1    | 2.8 | 1  | 3  | 2  | 0   | 2   | 11  | 7.1 |
| NC State             | 01/13/2022 | *  | 17:03  | 3-7    | .429 | 0-1      | .000  | 1-1     | 1.000 | 1   | 3    | 4    | 2.9 | 1  | 0  | 0  | 0   | 0   | 7   | 7.1 |
| at Virginia Tech     | 01/18/2022 | *  | 35:44  | 3-10   | .300 | 0-0      | .000  | 10-13   | .769  | 1   | 5    | 6    | 3.2 | 5  | 6  | 2  | 0   | 0   | 16  | 7.8 |
| at North Carolina    | 01/20/2022 | *  | 33:37  | 8-13   | .615 | 0-0      | .000  | 2-4     | .500  | 3   | 5    | 8    | 3.5 | 0  | 2  | 8  | 0   | 2   | 18  | 8.5 |
| at Duke              | 01/23/2022 | *  | 36:15  | 4-7    | .571 | 0-1      | .000  | 1-2     | .500  | 0   | 0    | 0    | 3.3 | 3  | 1  | 1  | 0   | 2   | 9   | 8.5 |
| Virginia Tech        | 01/27/2022 | *  | 36:11  | 2-6    | .333 | 0-0      | .000  | 4-6     | .667  | 0   | 2    | 2    | 3.2 | 1  | 4  | 6  | 0   | 1   | 8   | 8.5 |
| at Florida St.       | 01/30/2022 | *  | 26:26  | 3-7    | .429 | 0-0      | .000  | 0-0     | .000  | 0   | 2    | 2    | 3.1 | 0  | 1  | 1  | 0   | 0   | 6   | 8.4 |
| at Boston College    | 02/03/2022 | *  | 20:15  | 3-7    | .429 | 1-2      | .500  | 0-1     | .000  | 1   | 1    | 2    | 3.1 | 3  | 1  | 1  | 0   | 1   | 7   | 8.3 |
| Clemson              | 02/06/2022 | *  | 34:02  | 3-10   | .300 | 1-4      | .250  | 1-2     | .500  | 1   | 6    | 7    | 3.3 | 1  | 4  | 2  | 0   | 0   | 8   | 8.3 |
| Syracuse             | 02/08/2022 | *  | 34:24  | 2-5    | .400 | 0-2      | .000  | 0-0     | .000  | 0   | 2    | 2    | 3.2 | 4  | 10 | 4  | 0   | 2   | 4   | 8.1 |
| at Wake Forest       | 02/13/2022 | *  | 35:08  | 3-14   | .214 | 0-4      | .000  | 4-4     | 1.000 | 1   | 3    | 4    | 3.2 | 4  | 4  | 6  | 0   | 2   | 10  | 8.1 |
| Totals               |            | 21 | 637:31 | 60-166 | .361 | 5-26     | .192  | 46-72   | .639  | 15  | 53   | 68   | 3.2 | 45 | 76 | 62 | 0   | 28  | 171 | 8.1 |

| Games<br>Played | Minutes/<br>game | Points/<br>game | FG Pct | 3FG<br>Pct | FT Pct | Rebounds/<br>game | Assists/<br>game | Turnovers/<br>game | Assist/Turnover ratio | Steals/<br>game | Blocks/<br>game |
|-----------------|------------------|-----------------|--------|------------|--------|-------------------|------------------|--------------------|-----------------------|-----------------|-----------------|
| 21              | 30.4             | 8.1             | 36.1   | 19.2       | 63.9   | 3.2               | 3.6              | 3.0                | 1.2                   | 1.3             | 0.0             |



## Official Basketball Box Score - Final Virginia at James Madison 09/21 Atlantic Union Bank Center, Harrisonb 2021-22 Women's Basketball

NC44 Southern California - 65

NO. Name

5 Jordan Sanders
32 Jordyn Jenkins
15 Angel Jackson
3 Tera Reed
24 Desiree Catwell
13 Rayah Marshall
22 Kyra White
12 Bella Perkins
10 Amaya Oliver
23 Madison Campbell
Team

Official Basketball Box Score - Final Southern California at Virginia 11/14/21 John Paul Jones Arena, Charlottesville UVA vs USC Women's Basketball

FG 3P
M-A M-A
4-13 2-5
1-6 0-1
2-5 0-0
3-8 2-4
2-10 0-2
3-7 0-0
8-14 0-1
0-0 0-0
0-2 0-2
0-0
0-0 0-0

F 33:33 F 19:01 C 16:45 G 35:29 G 33:24 20:17 22:22 06:36 09:23 01:35 01:35

3-3 1-4 1-2 5-7 1-2 4-6 0-1 0-0 0-0

Game Time: 1:00 PM Game Duration: 1:51 Attendance: 1,385

FG% 3PT% FT% 5-16 2-6 5-8 31.3% 33.3% 62.5%

| Virgi | ia - 69              |   | Re    | cord: 0- | 1    |       |    |     |      |    |     |     |    |      |      |     |       |     |                     |           |       |
|-------|----------------------|---|-------|----------|------|-------|----|-----|------|----|-----|-----|----|------|------|-----|-------|-----|---------------------|-----------|-------|
|       |                      |   |       | FG       | 3P   | FT    | Re | bou | ınds | Fo | uls | ΤP  | ۸. | то   | ет   | Blo | cks   | +/- | Shoo                | ting By P | eriod |
| NO.   | Name                 |   | Min   | M-A      | M-A  | M-A   | OR | DR  | TOT  | PF | FD  | 11- | AS | 10   | 31   | BS  | BA    | +/- | 1 <sup>st</sup> FG% | 7-16      | 43.8% |
| 20    | Camryn Taylor        | F | 27:06 | 10-15    | 0-0  | 7-10  | 3  | 4   | 7    | 3  | 10  | 27  | 2  | 6    | 0    | 0   | 1     | -9  | 3PT%                | 0-3       | 0.0%  |
| 34    | London Clarkson      | F | 11:27 | 2-2      | 0-0  | 0-0   | 0  | 1   | 1    | 4  | 0   | 4   | 1  | 0    | 1    | 0   | 0     | -10 | FT%                 | 3-6       | 50%   |
| 1     | Carole Miller        | G | 36:55 | 4-10     | 0-3  | 6-6   | 2  | 1   | 3    | 4  | 4   | 14  | 2  | 0    | 0    | 1   | 0     | -14 | 2 <sup>nd</sup> FG% | 7-17      | 41.2% |
| 2     | Taylor Valladay      | G | 38:04 | 1-8      | 1-2  | 1-4   | 0  | 3   | 3    | 1  | 2   | 4   | 6  | 3    | 1    | 0   | 0     | -15 | 3PT%                | 1-3       | 33.3% |
| 23    | Amandine Toi         | G | 32:13 | 1-10     | 0-7  | 2-4   | 0  | 3   | 3    | 2  | 2   | 4   | 2  | 2    | 0    | 0   | 0     | -15 | FT%                 | 6-8       | 75%   |
| 21    | Eleah Parker         |   | 23:06 | 6-9      | 0-0  | 0-3   | 5  | 4   | 9    | 2  | 4   | 12  | 0  | 2    | 1    | 4   | 0     | -10 | 3rd FG%             | 6-15      | 40.0% |
| 12    | Meg Jefferson        |   | 06:58 | 1-3      | 0-0  | 0-0   | 0  | 0   | 0    | 2  | 0   | 2   | 0  | 1    | 1    | 0   | 0     | 0   | 3PT%                | 0-5       | 0.0%  |
| 44    | Mckenna Dale         |   | 12:32 | 0-3      | 0-3  | 0-0   | 0  | 2   | 2    | 1  | 1   | 0   | 1  | 1    | 0    | 0   | 0     | 9   | FT%                 | 0-1       | 0%    |
| 5     | Tihana Stojsavljevic |   | 08:36 | 1-3      | 0-0  | 0-1   | 2  | 2   | 4    | 3  | 2   | 2   | 1  | 2    | 0    | 0   | 0     | -8  | 4th FG%             | 6-15      | 40.0% |
| 3     | Aaliyah Pitts        |   | 03:03 | 0-0      | 0-0  | 0-0   | 0  | 0   | 0    | 0  | 0   | 0   | 0  | 0    | 0    | 0   | 0     | -3  | 3PT%                | 0-4       | 0.0%  |
| Tear  | 1                    |   |       |          |      |       | 1  | 3   | 4    |    |     | 0   |    | 1    |      |     |       | .   | FT%                 | 7-13      | 53.8% |
| Tota  | ls                   |   |       | 26-63    | 1-15 | 16-28 | 13 | 23  | 36   | 22 | 25  | 69  | 15 | 18   | 4    | 5   | 1     | -15 | GM FG%              | 26-63     | 41.3% |
|       |                      |   |       |          |      |       |    |     |      |    |     |     | To | echr | ical | Fou | ls::N | ONE | 3PT%                | 1-15      | 6.7%  |
|       |                      |   |       |          |      |       |    |     |      |    |     |     |    |      |      |     |       |     | FT%                 | 16-28     | 57.1% |

|      |                   |   |       | FG    | 3P   | FT    | Re | bou | nds | Fo | uls |     |      |       |      | Blo  | cks                |      | She                | ootir | ng By Pe | riod  |
|------|-------------------|---|-------|-------|------|-------|----|-----|-----|----|-----|-----|------|-------|------|------|--------------------|------|--------------------|-------|----------|-------|
| NO.  | Name              |   | Min   | M-A   | M-A  | M-A   | OR | DR  | тот |    | FD  | TP  | AS   | то    | ST   | BS   | BA                 | +/-  | 1 <sup>st</sup> FG | %     | 6-17     | 35.3% |
| 14   | Annalicia Goodman | F | 21:18 | 2-3   | 0-0  | 3-6   | 5  | 1   | 6   | 5  | 3   | 7   | 0    | 1     | 1    | 0    | 0                  | 16   | 3P1                | 7%    | 1-3      | 33.3% |
| 2    | Jaylin Carodine   | G | 16:29 | 3-6   | 0-1  | 1-1   | 0  | 4   | 4   | 3  | 1   | 7   | 0    | 0     | 0    | 0    | 0                  | -5   | FT?                | 6     | 9-12     | 75%   |
| 4    | Madison Green     | G | 32:03 | 0-2   | 0-1  | 2-2   | 0  | 2   | 2   | 1  | 2   | 2   | 3    | 2     | 2    | 0    | 0                  | 12   | 2 <sup>nd</sup> FG | %     | 7-17     | 41.2% |
| 25   | Jamia Hazell      | G | 36:55 | 7-16  | 1-3  | 2-2   | 1  | 2   | 3   | 3  | 4   | 17  | 0    | 3     | 1    | 0    | 0                  | 16   | 3P1                | Г%    | 1-6      | 16.7% |
| 30   | Kiki Jefferson    | G | 35:08 | 10-23 | 1-4  | 10-11 | 2  | 9   | 11  | 3  | 6   | 31  | 0    | 4     | 1    | 0    | 3                  | 17   | FT9                | 6     | 7-8      | 87.5% |
| 11   | Claire Neff       |   | 25:26 | 4-7   | 3-5  | 3-4   | 3  | 4   | 7   | 4  | 4   | 14  | 0    | 3     | 1    | 0    | 0                  | 16   | 3rd FG             | %     | 11-19    | 57.9% |
| 33   | Steph Ouderkirk   |   | 15:54 | 2-6   | 0-0  | 0-2   | 2  | 2   | 4   | 2  | 1   | 4   | 0    | 0     | 1    | 0    | 2                  | 1    | 3P1                | Γ%    | 2-3      | 66.7% |
| 3    | Brianna Tinsley   |   | 08:41 | 0-0   | 0-0  | 0-0   | 0  | 0   | 0   | 2  | 0   | 0   | 0    | 2     | 0    | 0    | 0                  | 1    | FT                 |       | 3-7      | 42.9% |
| 5    | Bailey Williams   |   | 00:28 | 0-0   | 0-0  | 0-0   | 0  | 0   | 0   | 0  | 0   | 0   | 0    | 0     | 0    | 0    | 0                  | -2   | 4th FG             | %     | 5-12     | 41.7% |
| 23   | Mikaya Tynes      |   | 05:20 | 1-2   | 0-0  | 0-1   | 2  | 1   | 3   | 3  | 1   | 2   | 0    | 2     | 0    | 1    | 0                  | 2    | 3P1                |       | 1-2      | 50.0% |
| 12   | Sherese Pittman   |   | 02:18 | 0-0   | 0-0  | 0-0   | 0  | 1   | 1   | 0  | 0   | 0   | 0    | 0     | 0    | 0    | 0                  | 1    | FT                 | 16    | 2-2      | 100%  |
| ear  | n                 |   |       |       |      |       | 2  | 3   | 5   |    |     | 0   |      | 0     |      |      |                    |      | GM FG              | %     | 29-65    | 44.6% |
| Tota | ls                |   |       | 29-65 | 5-14 | 21-29 | 17 | 29  | 46  | 26 | 22  | 84  | 3    | 17    | 7    | 1    | 5                  | 15   | 3P1                |       | 5-14     | 35.7% |
|      |                   |   |       |       |      |       | •  |     |     |    |     | Tec | hnic | al Fo | uls: | Gree | en 4 <sup>th</sup> | 4:50 | FT9                | 16    | 21-29    | 72.4% |

| ouls:Green 4"'4:50 | 11/0 | 21-20     | 12   |
|--------------------|------|-----------|------|
|                    | Dead | Ball Rebo | unds |

| UVA                       | JMU  | Dointo from   | IIV/A   | INALL   | -   |  |  |  |  | _  |
|---------------------------|--|---|---|---|---|--|--|--|--|--|
| 0 (1 <sup>st</sup> 10:00) | 21 (3 <sup>rd</sup> 0:13)                            |   |   |   |   |  |  |  |  |  |
| 9(4 <sup>th</sup> 7:52)   | 7(1st 0:50)  | Paint   |   |   | +   | 1St  | 2na  | 3ra  | 4tn  | 101  |
| (1.102)                   | 0  | Second Chance   |   | 23  | UVA   | 17   | 21   | 12   | 19   | 69   |
|                           | 0  | Fast Breaks   | 4   | 6   | t   |  |  | _  |  |  |
| 00:00                     | 39:26  | Bench   | 16  | 20  | JMU   | 22   | 22   | 27   | 13   | 84   |
|                           | 0 (1 <sup>st</sup> 10:00)<br>9(4 <sup>th</sup> 7:52) | 0 (1 <sup>st</sup> 10:00) 21 (3 <sup>rd</sup> 0:13)<br>9(4 <sup>th</sup> 7:52) 7(1 <sup>st</sup> 0:50)<br>0 | 0 (1st 10:00) 21 (3rd 0:13)<br>9(4th 7:52) 7(1st 0:50) Turnovers<br>0 Points from<br>Turnovers<br>Paint<br>Second Chance<br>Fast Breaks | 0 (1 <sup>st</sup> 10:00) 21 (3 <sup>rd</sup> 0:13)<br>9(4 <sup>th</sup> 7:50) 7(1 <sup>st</sup> 0:50)<br>0 0 Faint 44<br>Second Chance 15<br>Fast Breaks 4 | 0 (1st 10:00) 21 (3'd 0:13) Turnovers 6 24 (94th 7:52) 7(1st 0:50) Paint 44 42 (9 Second Chance 15 23 Fast Breaks 4 6 | 0 (1st 10:00) 21 (3rd 0:13)   Points from UVA (MMU   Turnovers 6 24   9(4th 7:52)   7(1st 0:50)   Paint 44 42   Second Chance 15 23   O   Fast Breaks 4 6   MILLION (MILLION ( | 0 (1 <sup>st</sup> 10.00) 21 (3 <sup>st</sup> 0.13) Points from UVA JMU Period by 10 (1 <sup>st</sup> 10.00) 21 (3 <sup>st</sup> 0.13) Points 44 (42 (14 (14 (14 (14 (14 (14 (14 (14 (14 (14 | O   1 <sup>st</sup> 10.00   21 (3 <sup>rd</sup> 0.13)   Turnovers   6   24   Peliod by Pe   9(4 <sup>th</sup> 7.52)   7(1 <sup>st</sup> 0.50)   Peliod by Pe   15t 23   O   Peliod by Pe   15t 24   Peliod by Pe   15t 23   Peliod by Pe   15t 23   Peliod by Pe   15t 23   Peliod by Pe   15t 24   Peliod by Peli | 0 (1st 10.00   21 (3st 0.13)   9(4st 7.52)   7(1st 0.50)   2   2   2   2   2   2   2   2   2 | 0 (1st 10.00) 21 (3st 07.13)<br>9(4st 7.52) 7(1st 0.50)<br>0 Fast Breaks 4 6 1   1   1   1   1   1   1   1   1   1 |

| _  | oordan oandord  |        | 00.00  |   |   |  |                          |  | -  | -  |                                      |                            | -                          |                                  | "                      | _                                       |                                      |   | · · ·  | .,00  | 00.070   |
|--|---|--------|--|---|---|--|--------------------------|--|--|--|--------------------------------------|----------------------------|----------------------------|----------------------------------|------------------------|---|--------------------------------------|---|--|---|--|
| 32   | Jordyn Jenkins  | F      | 19:01  | 1-6   | 0-1   | 1-4  | 2                        | 0  | 2  | 1  | 4                                    | 3                          | 2                          | 3                                | 0                      | 1                                       | 1                                    | 2   | FT9  | % 5-8   | 62.5%  |
| 15   | Angel Jackson   | С      | 16:45  | 2-5   | 0-0   | 1-2  | 0                        | 1  | 1  | 3  | 2                                    | 5                          | 0                          | 0                                | 0                      | 3                                       | 0                                    | 4   | 2 <sup>nd</sup> FG   | % 5-12  | 41.7%  |
| 3  | Tera Reed   | G      | 35:29  | 3-8   | 2-4   | 5-7  | 0                        | 6  | 6  | 3  | 4                                    | 13                         | 2                          | 3                                | 4                      | 0                                       | 0                                    | 19  | 3P1  | T% 2-5  | 40.0%  |
| 24   | Desiree Caldwell  | G      | 33:24  | 2-10  | 0-2   | 1-2  | 4                        | 6  | 10   | 2  | 3                                    | 5                          | 4                          | 1                                | 0                      | 1                                       | 1                                    | 19  | FT9  | % 5-7   | 71.4%  |
| 34   | Clarice Akunwafo  |        | 20:17  | 3-7   | 0-0   | 4-6  | 3                        | 7  | 10   | 3  | 4                                    | 10                         | 0                          | 1                                | 0                      | 1                                       | 0                                    | 14  | 3rd FG   | % 7-22  | 31.8%  |
| 13   | Rayah Marshall  |        | 22:22  | 8-14  | 0-1   | 0-1  | 4                        | 5  | 9  | 0  | 2                                    | 16                         | 1                          | 1                                | 2                      | 0                                       | 0                                    | 14  | 3P1  | T% 0-2  | 0.0%   |
| 22   | Kyra White  |        | 06:36  | 0-0   | 0-0   | 0-0  | 0                        | 1  | 1  | 3  | 0                                    | 0                          | 1                          | 1                                | 0                      | 0                                       | 0                                    | -2  | FT9  | % 4-7   | 57.1%  |
| 12   | Bella Perkins   |        | 09:23  | 0-2   | 0-2   | 0-0  | 1                        | 1  | 2  | 0  | 0                                    | 0                          | 1                          | 0                                | 0                      | 0                                       | 0                                    | -7  | 4th FG   | % 6-15  | 40.0%  |
| 10   | Amaya Oliver  |        | 01:35  | 0-0   | 0-0   | 0-0  | 0                        | 2  | 2  | 0  | 0                                    | 0                          | 0                          | 1                                | 0                      | 0                                       | 0                                    | 0   | 3P1  | T% 0-2  | 0.0%   |
| 23   | Madison Campbell  |        | 01:35  | 0-0   | 0-0   | 0-0  | 0                        | 0  | 0  | 0  | 0                                    | 0                          | 0                          | 0                                | 0                      | 0                                       | 0                                    | 0   | FT <sup>9</sup>  |   | 33.3%  |
| Tear   | n   |        |  |   |   |  | 2                        | 2  | 4  |  |                                      | 0                          |                            | 0                                |                        |   |                                      |   | GM FG  |   | 35.4%  |
| Tota   | ls  |        |  | 23-65   | 4-15  | 15-25  | 17                       | 35   | 52   | 17   | 20                                   | 65                         | 13                         | 12                               | 12                     | 6                                       | 3                                    | 17  | 3P1  |   | 26.7%  |
|  |   | _      |  |   |   |  | <u> </u>                 |  |  | _  |                                      |                            | Te                         | echn                             | ical                   | Foul                                    | lau:NI                               | ONE   | FT <sup>o</sup>  | % 15-25   | 60.0%  |
|  |   |        |  |   |   |  |                          |  |  |  |                                      |                            |                            |                                  |                        |   |                                      |   | F13  |   |  |
|  |   |        |  |   |   |  |                          |  |  |  |                                      |                            |                            |                                  | ····                   |   | 15IV                                 | OIVL  |  | ead Ball Re   | oounds: 5, 0   |
|  | nia - 48  |        | Rei  | cord: 0-  | 2   |  |                          |  |  |  |                                      |                            |                            |                                  |                        | . 00                                    | 15IV                                 | OIVE  |  |   | oounds: 5, 0   |
|  | nia - 48  |        | Rec  | cord: 0-  | 2<br>3P   | FT   | Re                       | bou  | nds  | Fo   | uls                                  | TD                         |                            |                                  |                        | Blo                                     | cke                                  |   | Di   |   |  |
| Virgi  | nia - 48  |        | Red  |   |   | FT<br>M-A  |                          | bou<br>DR                                      |  |  | uls<br>FD                            | TP                         |                            |                                  | ST                     |   | cke                                  | +/-   | Di   | ead Ball Re   |  |
| Virgi  |   | F      |  | FG  | 3P  |  |                          |  |  |  |                                      | <b>TP</b>                  |                            |                                  |                        | Blo                                     | cks                                  |   | Sho  | ead Ball Re<br>ooting By I<br>% 6-18  | Period   |
| Virgir<br>NO.  | Name  | FC     | Min  | FG<br>M-A   | 3P<br>M-A<br>0-2<br>0-0   | M-A  | OR                       | 3<br>2   | тот  | PF   | FD                                   |                            | AS                         | <b>TO</b> 3 1                    | ST                     | Blo                                     | cks<br>BA                            | +/-<br>-20<br>-5                                | Sho<br>1st FG  | ead Ball Re<br>ooting By I<br>% 6-18<br>Г% 0-2  | Period<br>33.3%  |
| Virgir<br>NO.  | Name<br>Camryn Taylor   |        | Min<br>18:04   | FG<br>M-A<br>3-13   | 3P<br>M-A<br>0-2  | M-A<br>0-0   | OR<br>2                  | DR<br>3  | <b>тот</b>                                     | PF<br>3  | FD<br>2                              | 6                          | <b>AS</b>                  | <b>TO</b>                        | ST<br>1                | Blo<br>BS                               | cks<br>BA                            | +/-   | Sho<br>1 <sup>st</sup> FG <sup>o</sup><br>3P1  | ead Ball Re  ooting By I  % 6-18  Г% 0-2  % 4-6   | Period<br>33.3%<br>0.0%  |
| Virgir<br>NO.  | Name<br>Camryn Taylor<br>Eleah Parker   | C      | Min<br>18:04<br>08:55<br>20:39   | FG<br>M-A<br>3-13<br>0-2  | 3P<br>M-A<br>0-2<br>0-0   | M-A<br>0-0<br>0-0  | OR 2                     | 3<br>2   | тот<br>5<br>4                                  | 9F<br>3<br>5   | 2<br>0                               | 6                          | <b>AS</b>                  | <b>TO</b> 3 1                    | ST 1 0                 | Blo<br>BS<br>0                          | cks<br>BA<br>2<br>2                  | +/-<br>-20<br>-5                                | Sho<br>1 <sup>st</sup> FG9<br>3P1<br>FT9   | ead Ball Re  ooting By   % 6-18  \( \begin{align*} \text{T}\tilde{\text{0}} & 0-2 \\ \tilde{\text{4}} & 4-6 \\ \tilde{\text{8}} & 6-17 \end{align*} | Period<br>33.3%<br>0.0%<br>66.7%   |
| NO. 20 21 1  | Name Camryn Taylor Eleah Parker Carole Miller Taylor Valladay Amandine Toi  | C      | Min<br>18:04<br>08:55<br>20:39<br>28:48<br>34:13                                     | FG<br>M-A<br>3-13<br>0-2<br>2-4<br>2-10<br>2-8                                    | 3P<br>M-A<br>0-2<br>0-0<br>2-4<br>0-0<br>0-4                                    | M-A<br>0-0<br>0-0<br>0-0<br>5-6<br>0-0                             | OR 2 2 0 0 3             | 3<br>2<br>3<br>1<br>2                          | 5<br>4<br>3<br>1<br>5                          | PF 3 5 2 2 3   | 2<br>0<br>0<br>3                     | 6 0 6 9 4                  | 0<br>0<br>1                | TO<br>3<br>1<br>3<br>2<br>4      | ST<br>1<br>0           | Blo<br>BS<br>0<br>0                     | 2<br>2<br>0<br>2                     | +/-<br>-20<br>-5<br>-20<br>-21<br>-17           | Sho<br>1st FG <sup>o</sup><br>3PT<br>FT <sup>o</sup><br>2 <sup>nd</sup> FG <sup>o</sup>  | ead Ball Re  ooting By 1 % 6-18 Γ% 0-2 % 4-6 % 6-17 Γ% 1-4  | Period<br>33.3%<br>0.0%<br>66.7%<br>35.3%  |
| NO. 20 21 1 2  | Name Camryn Taylor Eleah Parker Carole Miller Taylor Valladay Amandine Toi Mckenna Dale   | G<br>G | Min<br>18:04<br>08:55<br>20:39<br>28:48<br>34:13<br>14:08                            | FG<br>M-A<br>3-13<br>0-2<br>2-4<br>2-10<br>2-8<br>1-4                             | 3P<br>M-A<br>0-2<br>0-0<br>2-4<br>0-0<br>0-4<br>0-2                             | 0-0<br>0-0<br>0-0<br>5-6<br>0-0                                    | OR 2 2 0 0 3 0           | 3<br>2<br>3<br>1<br>2<br>0                     | 5<br>4<br>3<br>1<br>5<br>0                     | PF 3 5 2 2   | 2<br>0<br>0<br>3<br>1                | 6 0 6 9 4 2                | 0<br>0<br>1<br>3           | TO<br>3<br>1<br>3<br>2<br>4<br>0 | ST<br>1<br>0           | Blo<br>BS<br>0<br>0                     | cks<br>BA<br>2<br>2<br>0<br>2<br>0   | +/-<br>-20<br>-5<br>-20<br>-21                  | Shot<br>1st FGG<br>3P1<br>FTS<br>2nd FGG<br>3P1  | ead Ball Re  ooting By   % 6-18 Γ% 0-2 % 4-6 % 6-17 Γ% 1-4 % 1-2  | Period<br>33.3%<br>0.0%<br>66.7%<br>35.3%<br>25.0%                                 |
| Virgin<br>NO.<br>20<br>21<br>1<br>2<br>23                              | Name Camryn Taylor Eleah Parker Carole Miller Taylor Valladay Amandine Toi  | G<br>G | Min<br>18:04<br>08:55<br>20:39<br>28:48<br>34:13                                     | FG<br>M-A<br>3-13<br>0-2<br>2-4<br>2-10<br>2-8<br>1-4<br>1-2                      | 3P<br>M-A<br>0-2<br>0-0<br>2-4<br>0-0<br>0-4                                    | M-A<br>0-0<br>0-0<br>0-0<br>5-6<br>0-0                             | OR 2 2 0 0 3             | 3<br>2<br>3<br>1<br>2                          | 5<br>4<br>3<br>1<br>5                          | PF 3 5 2 2 3   | 2<br>0<br>0<br>3                     | 6 0 6 9 4                  | 0<br>0<br>1<br>3           | TO<br>3<br>1<br>3<br>2<br>4<br>0 | ST 1 0 0 1 1 1         | Blo<br>BS<br>0<br>0<br>0<br>0           | 2<br>2<br>0<br>2                     | +/-<br>-20<br>-5<br>-20<br>-21<br>-17           | Sho<br>1st FG <sup>0</sup><br>3P1<br>FT <sup>0</sup><br>2nd FG <sup>0</sup><br>3P1<br>FT <sup>0</sup>  | ead Ball Re  ooting By I % 6-18 Γ% 0-2 % 4-6 % 6-17 Γ% 1-4 % 1-2 % 4-15   | Period<br>33.3%<br>0.0%<br>66.7%<br>35.3%<br>25.0%<br>50%                          |
| NO.<br>20<br>21<br>1<br>2<br>23<br>44                                  | Name Camryn Taylor Eleah Parker Carole Miller Taylor Valladay Amandine Toi Mckenna Dale   | G<br>G | Min<br>18:04<br>08:55<br>20:39<br>28:48<br>34:13<br>14:08<br>08:11<br>28:22          | FG<br>M-A<br>3-13<br>0-2<br>2-4<br>2-10<br>2-8<br>1-4                             | 3P<br>M-A<br>0-2<br>0-0<br>2-4<br>0-0<br>0-4<br>0-2                             | M-A<br>0-0<br>0-0<br>0-0<br>5-6<br>0-0<br>0-0<br>0-0<br>2-9        | OR 2 2 0 0 3 0           | 3<br>2<br>3<br>1<br>2<br>0                     | 5<br>4<br>3<br>1<br>5<br>0                     | PF 3 5 2 2 3 0                                       | 2<br>0<br>0<br>3<br>1                | 6 0 6 9 4 2                | 0<br>0<br>1<br>3<br>2      | TO<br>3<br>1<br>3<br>2<br>4<br>0 | ST 1 0 0 1 1 1 1       | Blo<br>BS<br>0<br>0<br>0<br>0           | cks<br>BA<br>2<br>2<br>0<br>2<br>0   | +/-<br>-20<br>-5<br>-20<br>-21<br>-17<br>8      | Sho<br>1st FG'<br>3PT<br>FT'<br>2nd FG'<br>3PT<br>FT'<br>3rd FG'   | ead Ball Re  ooting By I % 6-18 I % 0-2 % 4-6 % 6-17 I % 1-4 % 1-2 % 4-15 I % 1-4   | Period<br>33.3%<br>0.0%<br>66.7%<br>35.3%<br>25.0%<br>50%                          |
| NO.<br>20<br>21<br>1<br>2<br>23<br>44<br>5                             | Name Camryn Taylor Eleah Parker Carole Miller Taylor Valladay Amandine Toi Mckenna Dale Tihana Stojsavljevic  | G<br>G | Min<br>18:04<br>08:55<br>20:39<br>28:48<br>34:13<br>14:08<br>08:11                   | FG<br>M-A<br>3-13<br>0-2<br>2-4<br>2-10<br>2-8<br>1-4<br>1-2<br>3-7<br>2-6        | 3P<br>M-A<br>0-2<br>0-0<br>2-4<br>0-0<br>0-4<br>0-2<br>0-0                      | 0-0<br>0-0<br>0-0<br>5-6<br>0-0<br>0-0                             | OR 2 2 0 0 3 0 0         | 3<br>2<br>3<br>1<br>2<br>0<br>3                | 5<br>4<br>3<br>1<br>5<br>0<br>3                | PF 3 5 2 2 3 0 0                                     | 2<br>0<br>0<br>3<br>1<br>0           | 6<br>0<br>6<br>9<br>4<br>2 | 0<br>0<br>1<br>3<br>2<br>1 | TO<br>3<br>1<br>3<br>2<br>4<br>0 | ST 1 0 0 1 1 1 0 0     | Blo<br>BS<br>0<br>0<br>0<br>0<br>1<br>0 | 2<br>2<br>0<br>2<br>0<br>0           | +/-<br>-20<br>-5<br>-20<br>-21<br>-17<br>8<br>5 | Sho<br>1st FGG<br>3PT<br>FTG<br>2nd FGG<br>3PT<br>5rd FGG<br>3PT   | ead Ball Re  ooting By I % 6-18 Γ% 0-2 % 4-6 % 6-17 Γ% 1-4 % 1-2 % 4-15 Γ% 3-6  | Period<br>33.3%<br>0.0%<br>66.7%<br>35.3%<br>25.0%<br>50%<br>26.7%<br>25.0%        |
| NO.<br>20<br>21<br>1<br>2<br>23<br>44<br>5<br>34                       | Name Camryn Taylor Eleah Parker Carole Miller Taylor Valladay Amandine Toi Mckenna Dale Tihana Stojsavijevic London Clarkson                            | G<br>G | Min<br>18:04<br>08:55<br>20:39<br>28:48<br>34:13<br>14:08<br>08:11<br>28:22          | FG<br>M-A<br>3-13<br>0-2<br>2-4<br>2-10<br>2-8<br>1-4<br>1-2<br>3-7               | 3P<br>M-A<br>0-2<br>0-0<br>2-4<br>0-0<br>0-4<br>0-2<br>0-0<br>0-0               | M-A<br>0-0<br>0-0<br>0-0<br>5-6<br>0-0<br>0-0<br>0-0<br>2-9        | OR 2 2 0 0 3 0 0 3       | 3<br>2<br>3<br>1<br>2<br>0<br>3<br>3           | 5<br>4<br>3<br>1<br>5<br>0<br>3<br>6<br>4<br>9 | PF 3 5 2 2 3 0 0 1                                   | 2<br>0<br>0<br>3<br>1<br>0<br>6      | 6 0 6 9 4 2 2 8            | 0 0 1 3 2 1 0 2            | TO 3 1 3 2 4 0 0 2               | ST 1 0 0 1 1 1 0 0 0   | Blo BS 0 0 0 0 0 1 0 0 1 0 0            | 2<br>2<br>0<br>2<br>0<br>0<br>0      | +/20 -5 -20 -21 -17 8 5 -17                     | Shot 1st FG° 3P1 FT° 3rd FG° 3P1 FT° 5 FG° 3P1 FT° 5 FF° 5 F | ead Ball Re  ooting By   % 6-18 I'% 0-2 % 4-6 % 6-17 I'% 1-4 % 1-2 % 4-15 I'% 1-4 % 3-6 % 2-13  | Period<br>33.3%<br>0.0%<br>66.7%<br>35.3%<br>25.0%<br>50%<br>26.7%<br>25.0%<br>50% |
| NO. 20 21 1 2 23 44 5 34 12  | Name Camryn Taylor Eleah Parker Carole Miller Taylor Valladay Amandine Toi Mckenna Dale Thana Stojsavljevic London Clarkson Meg Jeffreson Kaydan Lawson | G<br>G | Min<br>18:04<br>08:55<br>20:39<br>28:48<br>34:13<br>14:08<br>08:11<br>28:22<br>16:28 | FG<br>M-A<br>3-13<br>0-2<br>2-4<br>2-10<br>2-8<br>1-4<br>1-2<br>3-7<br>2-6        | 3P<br>M-A<br>0-2<br>0-0<br>2-4<br>0-0<br>0-4<br>0-2<br>0-0<br>0-0<br>0-0        | M-A<br>0-0<br>0-0<br>0-0<br>5-6<br>0-0<br>0-0<br>0-0<br>2-9<br>2-2 | OR 2 2 0 0 3 0 0 3 1     | 3<br>2<br>3<br>1<br>2<br>0<br>3<br>3<br>3      | 5<br>4<br>3<br>1<br>5<br>0<br>3<br>6<br>4      | PF 3 5 2 2 3 0 0 1 1                                 | 2<br>0<br>0<br>3<br>1<br>0<br>6<br>3 | 6 0 6 9 4 2 2 8 6          | 0 0 1 3 2 1 0 2 0          | TO 3 1 3 2 4 0 0 2 0             | ST 1 0 0 1 1 1 0 0 0 0 | Blo BS 0 0 0 0 0 1 0 0 1 0 0            | 2<br>2<br>2<br>0<br>2<br>0<br>0<br>0 | +/20 -5 -20 -21 -17 8 5 -17                     | Shot Shot Shot Shot Shot Shot Shot Shot  | ead Ball Re  ooting By   % 6-18  F% 0-2 % 4-6 % 6-17  T% 1-4 % 1-2 % 4-15  F% 1-4 % 3-6 % 2-13  F% 0-3  | Period<br>33.3%<br>0.0%<br>66.7%<br>35.3%<br>25.0%<br>50%<br>26.7%<br>25.0%<br>50% |
| Virgin<br>NO.<br>20<br>21<br>1<br>2<br>23<br>44<br>5<br>34<br>12<br>14 | Name Camryn Taylor Eleah Parker Carole Miller Taylor Valladay Amandine Tol McKenna Dale Thana Stojsavljevic London Clarkson Meg Jefferson Kaydan Lawson | G<br>G | Min<br>18:04<br>08:55<br>20:39<br>28:48<br>34:13<br>14:08<br>08:11<br>28:22<br>16:28 | FG<br>M-A<br>3-13<br>0-2<br>2-4<br>2-10<br>2-8<br>1-4<br>1-2<br>3-7<br>2-6<br>2-7 | 3P<br>M-A<br>0-2<br>0-0<br>2-4<br>0-0<br>0-4<br>0-2<br>0-0<br>0-0<br>0-0<br>0-1 | M-A<br>0-0<br>0-0<br>0-0<br>5-6<br>0-0<br>0-0<br>0-0<br>2-9<br>2-2 | OR 2 2 0 0 3 0 0 3 1 2 2 | 3<br>2<br>3<br>1<br>2<br>0<br>3<br>3<br>3<br>7 | 5<br>4<br>3<br>1<br>5<br>0<br>3<br>6<br>4<br>9 | 9F<br>3<br>5<br>2<br>2<br>3<br>0<br>0<br>1<br>1<br>3 | 2<br>0<br>0<br>3<br>1<br>0<br>6<br>3 | 6 0 6 9 4 2 2 8 6 5        | 0 0 1 3 2 1 0 2 0          | TO 3 1 3 2 4 0 0 2 0 0           | ST 1 0 0 1 1 1 0 0 0 0 | Blo BS 0 0 0 0 0 1 0 0 1 0 0            | 2<br>2<br>2<br>0<br>2<br>0<br>0<br>0 | +/20 -5 -20 -21 -17 8 5 -17                     | She  | ead Ball Re  ooting By   % 6-18 F% 0-2 % 4-6 % 6-17 T1% 1-4 % 1-2 % 4-15 T1% 3-6 % 2-13 T1% 0-3 % 2-4   | Period 33.3% 0.0% 66.7% 35.3% 25.0% 50% 26.7% 25.0% 15.4% 0.0%                     |

| Technical | Fouls::NONE |
|-----------|-------------|
|           |             |

|   | 8   | 3 <sup>rd</sup> | FG%  | 4-15      | 26.7%      |
|---|-----|-----------------|------|-----------|------------|
|   | 5   |                 | зрт% | 1-4       | 25.0%      |
|   | -17 |                 | FT%  | 3-6       | 50%        |
|   | 3   | 4 <sup>th</sup> | FG%  | 2-13      | 15.4%      |
|   | -1  |                 | зрт% | 0-3       | 0.0%       |
|   |     |                 | FT%  | 2-4       | 50%        |
|   | -17 | GM              | FG%  | 18-63     | 28.6%      |
| Į | ONE |                 | 3PT% | 2-13      | 15.4%      |
|   |     |                 | FT%  | 10-18     | 55.6%      |
|   |     | _               | Dead | Ball Rebo | unds: 3, 0 |
|   |     |                 |      |           |            |
|   |     |                 |      |           |            |

|                  | USC                       | UVA                      | Points from   | 1100 | UVA      |       |     |     |     | _   |     |
|------------------|---------------------------|--------------------------|---------------|------|----------|-------|-----|-----|-----|-----|-----|
| Biggest lead     | 17 (4 <sup>th</sup> 2:30) | 1 (2 <sup>nd</sup> 9:01) | Turnovers     | 17   | UVA<br>7 | Perio |     |     |     |     |     |
| Best Scoring Run | ,                         | ,                        | Paint         | 30   | 20       | _     | 1st | 2nd | 3rd | 4th | TOT |
|                  | 11(1** 6:46)              | 5(1**0:48)               |               |      |          | usc   | 17  | 17  | 18  | 13  | 65  |
| Lead Changes     | 2                         | 2                        | Second Chance | 10   | 5        | 000   | .,  |     | .0  | ٥   | 3   |
| Times Tied       | 1                         |                          | Fast Breaks   | 12   | 4        | UVA   | 16  | 14  | 12  | 6   | 48  |
| Time with Lead   | 38:58                     | 00:20                    | Bench         | 26   | 23       | UVA   | 10  | 14  | 12  | O   | 40  |
|                  | •                         |                          |               |      |          |       |     |     |     |     |     |

Official Basketball Box Score - Final UCF at Virginia 11/17/21 John Paul Jones Arena, Charlottesville 2021-22 Women's Basketball

Officials: Ruslani Spurlock-Welsh, Talisa Green, Meadow Overstreet

| CF.  | - 59            |   | Re    | cord: 2 |     |       | _  |     |      |    | _   | _   | _  |    |    |     |     | _   |                   |           |              |                |
|------|-----------------|---|-------|---------|-----|-------|----|-----|------|----|-----|-----|----|----|----|-----|-----|-----|-------------------|-----------|--------------|----------------|
|      |                 |   |       | FG      | 3P  | FT    | Re | bou | ınds | Fo | uls | TP  | AC | то | ет | Blo | cks | +/- | 3                 | rootir    | ig By P      | eriod          |
| NO.  | Name            |   | Min   | M-A     | M-A | M-A   | OR | DR  | TOT  | PF | FD  | 112 | AS | 10 | 31 | BS  | BA  | T/- | 1st F             | 3%        | 7-11         | 63.6%          |
| 5    | Masseny Kaba    | F | 19:57 | 0-4     | 0-0 | 0-0   | 2  | 0   | 2    | 4  | 0   | 0   | 2  | 3  | 0  | 1   | 0   | 7   |                   | РΤ%       | 0-2          | 0.0%           |
| 33   | Destiny Thomas  | F | 25:13 | 1-4     | 0-0 | 0-0   | 3  | 6   | 9    | 4  | 1   | 2   | 0  | 0  | 1  | 1   | 0   | 10  |                   | Г%        | 2-2          | 100%           |
| 1    | Tay Sanders     | G | 28:45 | 6-10    | 0-0 | 3-3   | 0  | 3   | 3    | 0  | 3   | 15  | 0  | 6  | 2  | 0   | 0   | 10  | 2 <sup>nd</sup> F | 3%        | 7-12         | 58.3%          |
| 23   | Alisha Lewis    | G | 34:49 | 3-6     | 2-4 | 3-4   | 0  | 4   | 4    | 0  | 2   | 11  | 2  | 2  | 5  | 0   | 1   | 18  |                   | PT%       | 1-1          | 100.0%         |
| 25   | Ahna Burney     | G | 16:34 | 0-3     | 0-3 | 2-2   | 0  | 0   | 0    | 2  | 1   | 2   | 2  | 0  | 1  | 0   | 0   | 11  |                   | Г%        | 3-3          | 100%           |
| 32   | Brittney Smith  |   | 24:30 | 4-7     | 0-0 | 4-4   | 2  | 8   | 10   | 3  | 4   | 12  | 2  | 6  | 1  | 0   | 0   | 18  | 3rd F             |           | 3-14         | 21.4%          |
| 3    | Diamond Battles |   | 20:18 | 2-6     | 0-0 | 0-0   | 0  | 2   | 2    | 2  | 0   | 4   | 1  | 4  | 1  | 0   | 0   | 11  |                   | РΤ%       | 1-4          | 25.0%          |
| 31   | Shania Meertens |   | 18:25 | 2-3     | 0-1 | 1-2   | 0  | 3   | 3    | 0  | 2   | 5   | 1  | 2  | 0  | 1   | 0   | 10  |                   | Г%        | 6-8          | 75%            |
| 30   | Neila Luma      |   | 09:11 | 2-3     | 0-0 | 1-2   | 0  | 0   | 0    | 2  | 2   | 5   | 1  | 0  | 0  | 0   | 0   | 4   | 4th F             |           | 4-10         | 40.0%          |
| 0    | Laila Jewett    |   | 01:09 | 1-1     | 1-1 | 0-0   | 0  | 0   | 0    | 0  | 0   | 3   | 0  | 0  | 0  | 0   | 0   | 3   |                   | νт%       | 1-2          | 50.0%          |
| 11   | Rebecca Ripley  |   | 01:09 | 0-0     | 0-0 | 0-0   | 0  | 1   | 1    | 0  | 0   | 0   | 0  | 0  | 0  | 0   | 0   | 3   |                   | Г%        | 3-4          | 75%            |
| Tear | n               |   |       |         | _   |       | 2  | 3   | 5    |    |     | 0   |    | 0  | Г  |     |     |     | GM F              |           | 21-47        | 44.7%          |
| Fota |                 |   |       | 21-47   | 3-9 | 14-17 | 9  | 30  | 39   | 17 | 15  | 59  | 11 | 23 | 11 | 3   | 1   | 21  |                   | PT%<br>F% | 3-9<br>14-17 | 33.3%<br>82.4% |

| irginia - 38 |            |       | FO    | 3P   | FT   | Б.  | . In | ınds | E. |     |     |      |      |        | DI-   | -1     |      | 01                  | ng By Pe |       |
|--------------|------------|-------|-------|------|------|-----|------|------|----|-----|-----|------|------|--------|-------|--------|------|---------------------|----------|-------|
|              |            |       | FG    |      |      | ΙKE | pou  | ınas | FO | uls | TD  | 24   | то   | ST     | Blo   | CKS    | +/-  |                     |          |       |
| NO. Name     |            | Min   | M-A   | M-A  | M-A  | OR  | DR   | TOT  | PF | FD  |     | ~    |      | ٠.     | BS    | BA     | .,-  | 1st FG%             | 4-7      | 57.1% |
| 20 Camryr    | n Taylor F | 30:05 | 4-10  | 0-0  | 2-4  | 1   | 3    | 4    | 3  | 5   | 10  | 2    | 3    | 2      | 0     | 0      | -5   | 3PT%                | 2-3      | 66.7% |
| 21 Eleah F   | Parker C   | 14:42 | 2-3   | 0-0  | 1-2  | 0   | 4    | 4    | 2  | 1   | 5   | 1    | 1    | 0      | 0     | 0      | -6   | FT%                 | 1-2      | 50%   |
| 1 Carole     | Miller G   | 21:22 | 1-3   | 1-2  | 0-0  | 1   | 2    | 3    | 0  | 0   | 3   | 1    | 0    | 0      | 0     | 1      | -1   | 2 <sup>nd</sup> FG% | 4-11     | 36.4% |
| 2 Taylor \   | Valladay G | 29:45 | 0-3   | 0-2  | 0-0  | 0   | 3    | 3    | 1  | 4   | 0   | 2    | 6    | 0      | 0     | 0      | -23  | 3PT%                | 0-1      | 0.0%  |
| 23 Amandi    | ine Toi G  | 37:15 | 2-8   | 2-7  | 1-2  | 0   | 1    | 1    | 2  | 1   | 7   | 4    | 7    | 2      | 0     | 0      | -14  | FT%                 | 1-2      | 50%   |
| 14 Kaydan    | Lawson     | 22:21 | 1-7   | 1-3  | 0-0  | 1   | 3    | 4    | 1  | 0   | 3   | 1    | 2    | 2      | 1     | 1      | -18  | 3rd FG%             | 2-12     | 16.7% |
| 34 London    | Clarkson   | 23:24 | 2-3   | 0-0  | 1-3  | 1   | 1    | 2    | 5  | 4   | 5   | 1    | 1    | 2      | 0     | 0      | -15  | 3PT%                | 1-5      | 20.0% |
| 12 Meg Jel   | fferson    | 04:09 | 1-1   | 0-0  | 1-2  | 0   | 0    | 0    | 1  | 1   | 3   | 0    | 0    | 1      | 0     | 0      | -6   | FT%                 | 0-2      | 0%    |
| 44 Mckenr    | na Dale    | 13:04 | 0-4   | 0-4  | 0-2  | 0   | 1    | 1    | 0  | 1   | 0   | 0    | 0    | 0      | 0     | 0      | -11  | 4th FG%             | 4-14     | 28.6% |
| 13 Deia Br   | ristol     | 03:53 | 1-2   | 0-0  | 0-0  | 0   | 0    | 0    | 0  | 0   | 2   | 0    | 1    | 0      | 0     | 1      | -6   | 3PT%                | 1-9      | 11.1% |
| eam          |            |       |       |      |      | 1   | 0    | 1    | Ť  | _   | 0   | Ė    | 1    | _      | _     |        | _    | FT%                 | 1.0      | 44.4% |
| otals        |            |       | 14-44 | 4 40 | C 1E | 5   | 18   | 23   | 10 | 17  | 38  | 12   | 22   | 9      | 4     | 3      | -21  | GM FG%              | 14-44    | 31.8% |
| Otals        |            |       | 14-44 | 4-10 | 6-13 | 5   | 10   | 23   | 10 | 17  | 30  | 12   | 22   | 9      |       | 3      | -21  | 3PT%                | 4-18     | 22.2% |
|              |            |       |       |      |      |     |      |      |    | т   | ech | nica | ΙFου | ıls: ( | Coacl | h 3 rd | 4:12 | FT%                 | 6-15     | 40.0% |

| Technical Fouls: Coach 3 rd 4:1 | 2 |
|---------------------------------|---|
|---------------------------------|---|

| UCF            | UVA                      | Points from   | UCF | UVA | Peri | ad b | w Do | riod | 100 | rina |
|----------------|--------------------------|---------------|-----|-----|------|------|------|------|-----|------|
| 23 (3 rd 4:04) | 3 (1 st 9:02)            | Turnovers     | 24  | 13  |      |      |      |      |     | TOT  |
| 11 (2 nd 1:04) | 8 (4 <sup>th</sup> 5:55) | Paint         | 24  | 18  | -    |      | _    |      |     |      |
| 1              |                          | Second Chance | 12  | 4   | UCF  | 16   | 18   | 13   | 12  | 59   |
| 1              |                          | Fast Breaks   | 19  | 3   | UVA  | 44   | _    | 5    | 13  | 20   |
| 26:26          | 02:04                    | Ronch         | 20  | 12  | JUVA | 111  | 9    | 10   | 13  | 38   |

Biggest lead
Best Scoring Rui Lead Changes Times Tied

NC44

Official Basketball Box Score -Virginia at UCLA 11/21/21 Pauley Pavilion, Los Ang 2021-22 Women's Basketball

36.4% 0.0% 75% 53.3% 25.0%

28.6% 25.0% 100% 41.7% 33.3% 66.7% 40.4% 23.5% 73.3%

| /irgir | 11a - 5/        |      | нe  | cora: u- | 4    |       |    |      |      |    |     |     |      |      |      |       |                   |       |                 |         |            |
|--------|-----------------|------|-----|----------|------|-------|----|------|------|----|-----|-----|------|------|------|-------|-------------------|-------|-----------------|---------|------------|
|        |                 |      |     | FG       | 3P   | FT    | Re | ebou | ınds | Fo | uls | ΤP  | 40   | то   | СТ   | Blo   | cks               | +/-   |                 | Shootir | g By Per   |
| NO.    | Name            | M    | in  | M-A      | M-A  | M-A   | OR | DR   | TOT  | PF | FD  | IP  | AS   | 10   | 31   | BS    | BA                | +/-   | 1st             | FG%     | 4-11       |
| 20     | Camryn Taylor   | F 31 | :06 | 3-9      | 0-1  | 6-7   | 2  | 4    | 6    | 1  | 4   | 12  | 0    | 2    | 3    | 1     | 0                 | -9    |                 | 3PT%    | 0-2        |
| 21     | Eleah Parker    | C 25 | :37 | 3-5      | 0-0  | 0-0   | 1  | 5    | 6    | 2  | 2   | 6   | 1    | 4    | 0    | 0     | 2                 | 2     | - 1             | FT%     | 3-4        |
| 1      | Carole Miller   | G 24 | :23 | 5-8      | 2-4  | 2-2   | 3  | 1    | 4    | 1  | 2   | 14  | 1    | 1    | 1    | 0     | 0                 | -9    | 2 <sup>nd</sup> | FG%     | 8-15       |
| 2      | Taylor Valladay | G 30 | :10 | 5-13     | 0-3  | 0-0   | 0  | 1    | - 1  | 1  | 2   | 10  | 5    | 3    | 5    | 0     | 1                 | -2    |                 | 3PT%    | 2-8        |
| 23     | Amandine Toi    | G 36 | :03 | 4-9      | 2-6  | 0-0   | 0  | 3    | 3    | 0  | 3   | 10  | 2    | 4    | 0    | 0     | 0                 | -8    | 1               | FT%     | 0-0        |
| 44     | Mckenna Dale    | 06   | :44 | 0-0      | 0-0  | 0-0   | 1  | 0    | - 1  | 1  | 1   | 0   | 1    | 0    | 1    | 0     | 0                 | -3    | 3 <sup>rd</sup> | FG%     | 4-14       |
| 34     | London Clarkson | 15   | :46 | 0-2      | 0-0  | 0-0   | 1  | 0    | 1    | 1  | 0   | 0   | 1    | 1    | 0    | 0     | 0                 | -8    | Γ.              | зрт%    | 1-4        |
| 14     | Kaydan Lawson   | 17   | :02 | 0-4      | 0-3  | 2-4   | 0  | 1    | 1    | 2  | 2   | 2   | 1    | 3    | 1    | 0     | 0                 | -19   |                 | FT%     | 2-2        |
| 12     | Meg Jefferson   | 07   | :31 | 0-0      | 0-0  | 1-2   | 0  | 0    | 0    | 2  | 2   | 1   | 1    | 0    | 0    | 0     | 0                 | -9    | 4th             | FG%     | 5-12       |
| 3      | Aaliyah Pitts   | 05   | :38 | 1-2      | 0-0  | 0-0   | 0  | 0    | 0    | 0  | 0   | 2   | 0    | 1    | 0    | 0     | 0                 | 5     |                 | 3PT%    | 1-3        |
| Tear   | n               |      |     |          |      |       | 1  | 3    | 4    |    |     | 0   |      | 0    |      | •     |                   |       |                 | FT%     | 6-9        |
| Tota   | ls              |      |     | 21-52    | 4-17 | 11-15 | 9  | 18   | 27   | 12 | 18  | 57  | 13   | 19   | 11   | 1     | 3                 | -12   | GM              | FG%     | 21-52      |
|        |                 |      |     |          | •    |       |    |      |      |    |     | Tac | hnic | al E | ule  | Bon   | ch 4 <sup>t</sup> | h5:49 |                 | 3PT%    | 4-17       |
|        |                 |      |     |          |      |       |    |      |      |    |     | 100 |      | a    | Juis | .0011 | CII T             | 3.43  |                 | FT%     | 11-15      |
|        |                 |      |     |          |      |       |    |      |      |    |     |     |      |      |      |       |                   |       |                 | Dead B  | Ball Rebou |
|        |                 |      |     |          |      |       |    |      |      |    |     |     |      |      |      |       |                   |       |                 |         |            |

| UCLA | - 69             | Re    | cord: 3- | 0    |       |    |     |     |    |     |    |    |    |     |     |     |     |
|------|------------------|-------|----------|------|-------|----|-----|-----|----|-----|----|----|----|-----|-----|-----|-----|
|      |                  |       | FG       | 3P   | FT    | Re | bou | nds | Fo | uls | TP | AS | Τ0 | от. | Blo | cks | +/- |
| NO.  | Name             | Min   | M-A      | M-A  | M-A   | OR | DR  | TOT | PF | FD  | IP | AS | 10 | 31  | BS  | BA  | +/- |
| 24   | Ilmar'l Thomas F | 34:06 | 6-10     | 2-3  | 5-5   | 1  | 0   | 1   | 0  | 3   | 19 | 3  | 0  | 1   | 2   | 0   | 19  |
| 1    | Kayla Owens G    | 32:51 | 2-7      | 1-1  | 0-0   | 1  | 5   | 6   | 4  | 1   | 5  | 5  | 2  | 1   | 1   | 0   | 3   |
| 2    | Dominique Onu G  | 30:30 | 2-3      | 2-2  | 0-0   | 1  | 3   | 4   | 4  | 1   | 6  | 1  | 5  | 2   | 0   | 1   | 12  |
| 23   | Natalie Chou G   | 39:08 | 8-10     | 2-3  | 2-2   | 0  | 2   | 2   | 3  | 1   | 20 | 2  | 3  | 1   | 0   | 0   | 10  |
| 31   | Jaelynn Penn G   | 37:15 | 6-16     | 2-8  | 2-2   | 1  | 4   | 5   | 2  | 3   | 16 | 7  | 5  | 0   | 0   | 0   | 12  |
| 0    | Chantel Horvat   | 11:45 | 1-1      | 0-0  | 1-1   | 1  | 0   | 1   | 1  | 1   | 3  | 0  | 2  | 1   | 0   | 0   | -4  |
| 43   | Izzy Anstey      | 14:25 | 0-2      | 0-0  | 0-0   | 0  | 4   | 4   | 4  | 1   | 0  | 2  | 4  | 0   | 0   | 0   | 8   |
| Tear | n                |       | •        |      | •     | 1  | 6   | 7   |    |     | 0  |    | 0  |     |     |     |     |
| Tota | ls               |       | 25-49    | 9-17 | 10-10 | 6  | 24  | 30  | 18 | 11  | 69 | 20 | 21 | 6   | 3   | 1   | 12  |
|      |                  |       |          |      |       |    |     |     |    |     |    | Τ. |    |     |     | NI/ | ONE |

| U | 41 | ٥ | 3 |      | 12 |
|---|----|---|---|------|----|
|   |    |   |   | s::N |    |

| 5 | +/- |                 | Shooti | ng By P | eriod  |
|---|-----|-----------------|--------|---------|--------|
|   | +/- | 1 <sup>st</sup> | FG%    | 7-12    | 58.3%  |
|   | 19  |                 | 3PT%   | 2-3     | 66.7%  |
|   | 3   |                 | FT%    | 2-2     | 100%   |
|   | 12  | 2 <sup>nd</sup> | FG%    | 5-16    | 31.3%  |
|   | 10  |                 | зрт%   | 2-6     | 33.3%  |
|   | 12  |                 | FT%    | 2-2     | 100%   |
|   | -4  | 3rd             | FG%    | 5-8     | 62.5%  |
|   | 8   |                 | 3PT%   | 1-3     | 33.3%  |
|   |     |                 | FT%    | 2-2     | 100%   |
|   | 12  | 4 <sup>th</sup> | FG%    | 8-13    | 61.5%  |
| į | ONE |                 | зрт%   | 4-5     | 80.0%  |
|   |     |                 | FT%    | 4-4     | 100%   |
|   |     | GM              | FG%    | 25-49   | 51.0%  |
|   |     |                 | 3PT%   | 9-17    | 52.9%  |
|   |     |                 | FT%    | 10-10   | 100.0% |

| 1%   | 10   | -10 | 100.09    | 0 |
|------|------|-----|-----------|---|
| Dead | Ball | Reb | ounds: 0, | C |

|                  | VIRGIN                  | UCLA                      | Points from   | VIRGIN | LICI A |        |      | _    |      | _    |     |
|------------------|-------------------------|---------------------------|---------------|--------|--------|--------|------|------|------|------|-----|
| Biggest lead     | 0 (48] 0 50)            | 19 (4 <sup>th</sup> 5:46) |               |        |        | Period | i by | Peri | od S | scor | ing |
|                  | ,                       | - ( /                     | Turriovers    | 14     | 13     |        | 1st  | 2nd  | 3rd  | 4th  | TOT |
| Best Scoring Run | 8(4 <sup>th</sup> 1:11) | 10(4 <sup>th</sup> 8:52)  | Paint         | 20     | 14     |        |      |      |      |      |     |
| Lead Changes     |                         | 3                         | Second Chance | 9      | 9      | VIRGIN | 11   | 18   | 11   | 17   | 57  |
| Times Tied       |                         | 4                         | Fast Breaks   | 9      | 0      | UCLA   | 18   |      | 13   | 04   | 69  |
| Time with Lead   | 00:35                   | 37:14                     | Bench         | 5      | 3      | UCLA   | 10   | 14   | 13   | 24   | 69  |



## Official Basketball Box Score - Final Virginia at Cal St. Fullerton 11/23/21 Titan Gym, Fullerton 2021-22 Women's Basketball

## Official Basketball Box Score - Final **Rhode Island at Virginia** 11/26/21 John Paul Jones Arena, Charlottes UVA vs Rhode Island Women's Basketbal

Game Time: 12:00 R Game Duration: 2:0 Attendance: 1.49

41.7% 75.0% 75% 33.3% 0.0% 69.2% 66.7% 100.0% 90.9% 62.5% 50.0% 81.3% 48.8% 45.5% 79.6%

| ııgıı | nia - 60        |   | ne    | cord: 1-4 | _    |      | -  |    |     | -  |    | _  |    |      |      | ъ.  |       | _   | 01                  | n n      |          |
|-------|-----------------|---|-------|-----------|------|------|----|----|-----|----|----|----|----|------|------|-----|-------|-----|---------------------|----------|----------|
|       |                 |   |       | FG        | 3P   | FT   |    |    | nds |    |    | TP | AS | то   | ST   | -   | cks   | +/- |                     | ing By P |          |
| NO.   | Name            |   | Min   | M-A       | M-A  | M-A  | OR | DR | TOT | PF | FD |    |    |      |      | BS  | BA    |     | 1 <sup>st</sup> FG% | 6-14     | 42.99    |
| 20    | Camryn Taylor   | F | 27:45 | 8-14      | 0-1  | 1-1  | 2  | 7  | 9   | 1  | 4  | 17 | 1  | 4    | 0    | 0   | 0     | 11  | 3PT%                | 2-5      | 40.09    |
| 21    | Eleah Parker    | С | 17:22 | 2-5       | 0-0  | 2-2  | 2  | 10 | 12  | 0  | 1  | 6  | 1  | 2    | 0    | 1   | 0     | -5  | FT%                 | 2-2      | 1009     |
| 1     | Carole Miller   | G | 30:04 | 2-7       | 2-5  | 0-0  | 2  | 1  | 3   | 2  | 0  | 6  | 3  | 0    | 1    | 0   | 0     | 11  | 2 <sup>nd</sup> FG% | 7-17     | 41.29    |
| 2     | Taylor Valladay | G | 26:28 | 2-4       | 0-1  | 1-2  | 0  | 4  | 4   | 1  | 2  | 5  | 1  | 1    | 1    | 0   | 0     | 15  | 3PT%                | 3-8      | 37.59    |
| 23    | Amandine Toi    | G | 38:01 | 6-14      | 4-9  | 4-4  | 0  | 5  | 5   | 1  | 5  | 20 | 3  | 4    | 1    | 1   | 0     | 15  | FT%                 | 0-0      | 09       |
| 34    | London Clarkson |   | 26:06 | 0-4       | 0-0  | 1-2  | 0  | 2  | 2   | 3  | 2  | 1  | 0  | 0    | 1    | 2   | 1     | 11  | 3rd FG%             | 4-12     | 33.39    |
| 14    | Kaydan Lawson   |   | 09:02 | 2-5       | 1-3  | 0-0  | 1  | 2  | 3   | 1  | 0  | 5  | 1  | 1    | 1    | 0   | 1     | 10  | 3PT%                | 0-3      | 0.09     |
| 44    | Mckenna Dale    |   | 10:34 | 0-3       | 0-3  | 0-0  | 0  | 0  | 0   | 0  | 0  | 0  | 2  | 0    | 0    | 0   | 0     | -12 | FT%                 | 3-4      | 759      |
| 3     | Aaliyah Pitts   |   | 05:51 | 0-1       | 0-0  | 0-0  | 0  | 1  | 1   | 0  | 0  | 0  | 1  | 1    | 0    | 0   | 0     | -3  | 4th FG%             | 5-14     | 35.7%    |
| 12    | Meg Jefferson   |   | 08:47 | 0-0       | 0-0  | 0-0  | 0  | 2  | 2   | 0  | 0  | 0  | 1  | 2    | 1    | 0   | 0     | 7   | 3PT%                | 2-6      | 33.39    |
| Tear  | n               |   |       |           |      |      | 1  | 0  | 1   |    |    | 0  |    | 3    |      |     |       |     | FT%                 | 4-5      | 80%      |
| Tota  | ls              |   |       | 22-57     | 7-22 | 9-11 | 8  | 34 | 42  | 9  | 14 | 60 | 14 | 18   | 6    | 4   | 2     | 12  | GM FG%              | 22-57    | 38.69    |
|       |                 |   |       |           |      |      |    |    |     |    |    |    | Т  | echr | ical | Fou | ls::N | ONE | 3PT%                | 7-22     | 31.8%    |
|       |                 |   |       |           |      |      |    |    |     |    |    |    |    |      |      |     |       |     | FT%                 | 9-11     | 81.8%    |
|       |                 |   |       |           |      |      |    |    |     |    |    |    |    |      |      |     |       |     | Dear                | Rall Reb | nunde: 2 |

|        |                   | _     |           |      |     |    |     |      |    |     |    |    |      |       |     |        |      | Dea                 | d Ball Heb | oounas: 2, u |
|--------|-------------------|-------|-----------|------|-----|----|-----|------|----|-----|----|----|------|-------|-----|--------|------|---------------------|------------|--------------|
| Cal St | t. Fullerton - 48 | Rec   | cord: 2-3 |      | _   | _  |     |      | _  |     | _  |    |      |       |     |        | —    |                     |            |              |
|        |                   |       | FG        | 3P   | FT  | Re | bou | ınds | Fo | uls | ТР | 40 | то   | eT    | Blo | ocks   | +/-  | Shoo                | oting By P | eriod        |
| NO.    | Name              | Min   | M-A       | M-A  | M-A | OR | DR  | TOT  | PF | FD  | 1- | AS | 10   | 3.1   | BS  | BA     | +/-  | 1 <sup>st</sup> FG% | 5-16       | 31.3%        |
| 23     | Carolyn Gill F    | 27:18 | 2-7       | 0-1  | 0-0 | 2  | 7   | 9    | 2  | 1   | 4  | 4  | 0    | 1     | 1   | 2      | -9   | 3PT%                | 6 2-6      | 33.3%        |
| 24     | Kathryn Neff F    | 37:44 | 2-7       | 2-6  | 1-2 | 1  | 4   | 5    | 4  | 2   | 7  | 0  | 1    | 2     | 0   | 0      | -16  | FT%                 | 0-0        | 0%           |
| 32     | Ashlee Lewis C    | 25:49 | 4-8       | 0-0  | 0-0 | 1  | 2   | 3    | 3  | 0   | 8  | 0  | 0    | 0     | 0   | 0      | -8   | 2 <sup>nd</sup> FG% | 6-13       | 46.2%        |
| 3      | Lily Wahinekapu G | 32:02 | 5-16      | 2-6  | 1-2 | 0  | 5   | 5    | 1  | 2   | 13 | 3  | 2    | 2     | 0   | 0      | -6   | 3PT9                | % 1-1      | 100.0%       |
| 55     | Fujika Nimmo G    | 25:35 | 4-12      |      | 0-0 | 1  | 2   | 3    | 0  | 0   | 9  | 4  | 3    | 1     | 0   | 2      | -10  | FT%                 | 2-4        | 50%          |
| 1      | Una Jovanovic     | 21:14 | 1-3       | 1-1  | 1-2 | 2  | 1   | 3    | 2  | 1   | 4  | 1  | 2    | 0     | 0   | 0      | -6   | 3 <sup>rd</sup> FG% | 2-12       | 16.7%        |
| 13     | Aixchel Hernandez | 14:11 | 1-4       | 0-0  | 1-2 | 0  | 1   | 1    | 1  | 2   | 3  | 1  | 0    | 0     | 1   | 0      | -4   | 3PT9                |            | 25.0%        |
| 4      | Gabi Vidmar       | 16:01 | 0-3       | 0-2  | 0-0 | 0  | 1   | 1    | 0  | 1   | 0  | 0  | 1    | 1     | 0   | 0      | 3    | FT%                 | 0-0        | 0%           |
| 10     | Eliza de Vera     | 00:06 | 0-0       |      | 0-0 |    | 0   | 0    | 0  | 0   | 0  | 0  | 0    | 0     | 0   | 0      | -2   | 4th FG%             | 6-19       | 31.6%        |
| 54     | Brianna Furch     | 00:00 | 0-0       | 0-0  | 0-0 | 0  | 0   | 0    | 1  | 0   | 0  | 0  | 0    | 0     | 0   | 0      | -2   | 3PT9                |            | 25.0%        |
| Tean   | n                 |       |           |      |     | 0  | 3   | 3    | L  |     | 0  |    | 2    | L     |     |        |      | FT%                 |            | 50%          |
| Tota   | ls                |       | 19-60     | 6-19 | 4-8 | 7  | 26  | 33   | 14 | 9   | 48 | 13 | 11   | 7     | 2   | 4      | -12  | GM FG%              | 19-60      | 31.7%        |
|        |                   |       |           |      |     | _  | _   |      | _  | _   |    |    | echr | nical | Fou | ıls::N | IONE | 3PT9                | 6-19       | 31.6%        |
|        |                   |       |           |      |     |    |     |      |    |     |    |    | •••• |       |     |        | 0    | ETW.                | 4.0        | E0 09/       |

| FT% | 4-8 |  |
|-----|-----|--|
|     |     |  |

|                  | UVA                       | CSF         | Points from   | 111/4 | CSF | _    |      |      |      | _   |       |
|------------------|---------------------------|-------------|---------------|-------|-----|------|------|------|------|-----|-------|
| Biggest lead     | ml                        | nd          |               | UVA   | CSF | Peri | od b | y Pe | riod | Sco | oring |
| Diggest lead     | 13 (3 <sup>rd</sup> 3:27) | 2 (2" 5:00) | Turnovers     | 13    | 10  |      | 1st  | 2nd  | 3rd  | 4th | TOT   |
| Best Scoring Run | 8(2 <sup>nd</sup> 3:12)   | 5(1st 4:15) | Paint         | 26    | 22  |      |      | -    | -    | -   | _     |
| Lead Changes     | 2                         | 2           | Second Chance | 7     | -1  | UVA  | 16   | 17   | 11   | 16  | 60    |
| Times Tied       | 3                         | 3           | Fast Breaks   | 4     | 3   | CSF  | 40   | 45   | 5    | 16  | 48    |
| Time with Lead   | 37:28                     | 00:16       | Bench         | 6     | 7   | CSF  | 12   | 15   | э    | 16  | 46    |

| Rhoo  | le Island - 80       |   | Re    | cord: 7 | -0   |       |    |      |      |    |     |                 |      |      |       |       |      |      |                     |          |     |
|-------|----------------------|---|-------|---------|------|-------|----|------|------|----|-----|-----------------|------|------|-------|-------|------|------|---------------------|----------|-----|
|       |                      |   |       | FG      | 3P   | FT    | R  | ebou | ınds | Fo | uls | I <sub>TD</sub> | 40   | то   | СТ    | Blo   | cks  | +/-  | Shoot               | ing By P | eri |
| NO.   | Name                 |   | Min   | M-A     | M-A  | M-A   | OR | DR   | TOT  | PF | FD  | יין             | l~°  | 10   | 101   | BS    | BA   | +/-  | 1st FG%             | 5-12     |     |
| 2     | Marie-Paule Foppossi | F | 35:23 | 1-5     | 0-2  | 3-6   | 1  | 6    | 7    | 4  | 8   | 5               | 3    | 4    | 1     | 2     | 0    | 24   | 3PT%                | 3-4      |     |
| 31    | Emmanuelle Tahane    | F | 37:47 | 4-10    | 0-0  | 5-5   | 3  | 3    | 6    | 4  | 3   | 13              | 4    | 2    | 1     | 0     | 0    | 11   | FT%                 | 3-4      |     |
| 0     | Chanell Williams     | G | 24:01 | 2-5     | 1-2  | 14-15 | 0  | 4    | 4    | 4  | 10  | 19              | 3    | 4    | 2     | 0     | 0    | 5    | 2 <sup>nd</sup> FG% | 4-12     |     |
| 13    | Marta Vargas         | G | 17:48 | 1-4     | 0-1  | 0-0   | 0  | 1    | 1    | 0  | 1   | 2               | 2    | 2    | 1     | 0     | 1    | 1    | 3PT%                | 0-4      |     |
| 21    | Dez Elmore           | G | 36:49 | 7-10    | 0-0  | 8-10  | 0  | 7    | 7    | 3  | 6   | 22              | 1    | 1    | 2     | 1     | 0    | 7    | FT%                 | 9-13     |     |
| 3     | Dolly Cairns         |   | 29:14 | 3-5     | 2-4  | 2-2   | 0  | 1    | 1    | 1  | 2   | 10              | 1    | 1    | 0     | 0     | 0    | 16   | 3rd FG%             | 6-9      |     |
| 5     | Yanni Hendley        |   | 08:57 | 1-1     | 1-1  | 3-6   | 0  | 0    | 0    | 2  | 3   | 6               | 0    | 0    | 0     | 0     | 0    | -2   | 3PT%                | 1-1      | 1   |
| 33    | Emmi Rinat           |   | 07:48 | 1-1     | 1-1  | 0-0   | 0  | 1    | 1    | 1  | 0   | 3               | 0    | 1    | 1     | 0     | 0    | -11  | FT%                 | 10-11    |     |
| 20    | Mayé Touré           |   | 02:13 | 0-0     | 0-0  | 0-0   | 1  | 0    | 1    | 0  | 0   | 0               | 0    | 0    | 0     | 0     | 0    | -1   | 4th FG%             | 5-8      |     |
| Tea   | n                    |   |       |         |      |       | 1  | 3    | 4    |    |     | 0               |      | 0    |       |       |      |      | 3PT%                | 1-2      |     |
| Tota  | nle .                |   |       | 20.41   | 5.11 | 35-44 | 6  | 26   | 32   | 19 | 33  | 80              | 14   | 15   | 8     | 3     | 1    | 10   | FT%                 | 13-16    |     |
| 100   | 115                  | _ |       | 20-41   | 0-11 | 30-44 | 0  | 20   | 32   |    |     | _               | _    |      |       |       |      | _    | GM FG%              | 20-41    |     |
|       |                      |   |       |         |      |       |    |      |      |    | Tec | hnic            | al F | ouls | : Wil | liams | 2 no | 1:42 | 3PT%                | 5-11     |     |
|       |                      |   |       |         |      |       |    |      |      |    |     |                 |      |      |       |       |      |      | FT%                 | 35 44    |     |
|       |                      |   |       |         |      |       |    |      |      |    |     |                 |      |      |       |       |      |      | Dead                | Ball Reb | oun |
| Virai | nia - 70             |   | D,    | cord: 1 | -5   |       |    |      |      |    |     |                 |      |      |       |       |      |      |                     |          |     |

| Virgi | nia - 70        |   | Re    | cord: 1 | -5   |       |    |     |      |    |     |      |      |      |       |       |     |      |                     |          |             |
|-------|-----------------|---|-------|---------|------|-------|----|-----|------|----|-----|------|------|------|-------|-------|-----|------|---------------------|----------|-------------|
|       |                 |   |       | FG      | 3P   | FT    | Re | bou | ınds | Fo | uls | Τn   | 1    | то   | СТ    | Blo   | cks | +/-  | Shooti              | ng By P  | eriod       |
| NO.   | Name            |   | Min   | M-A     | M-A  | M-A   | OR | DR  | TOT  | PF | FD  | "    | ^    | 10   | 31    | BS    | BA  | +/-  | 1st FG%             | 6-15     | 40.0%       |
| 20    | Camryn Taylor   | F | 31:09 | 9-18    | 0-0  | 4-6   | 3  | 3   | 6    | 4  | 5   | 22   | 1    | 3    | 1     | 0     | 0   | -3   | 3PT%                | 0-3      | 0.0%        |
| 21    | Eleah Parker    | С | 20:25 | 3-3     | 0-0  | 1-2   | 0  | 4   | 4    | 2  | 2   | 7    | 1    | 0    | 1     | 1     | 0   | -9   | FT%                 | 2-4      | 50%         |
| 1     | Carole Miller   | G | 28:53 | 0-6     | 0-2  | 3-4   | 0  | 0   | 0    | 3  | 2   | 3    | 2    | 2    | 0     | 0     | 2   | -16  | 2 <sup>nd</sup> FG% | 7-13     | 53.8%       |
| 2     | Taylor Valladay | G | 32:56 | 3-5     | 0-0  | 4-6   | 3  | 3   | 6    | 5  | 3   | 10   | 6    | 4    | 2     | 0     | 0   | -7   | 3PT%                | 1-1      | 100.0%      |
| 23    | Amandine Toi    | G | 31:03 | 7-13    | 2-3  | 1-2   | 0  | 1   | 1    | 5  | 3   | 17   | 3    | 3    | 2     | 0     | 1   | 1    | FT%                 | 6-7      | 85.7%       |
| 34    | London Clarkson |   | 13:01 | 0-1     | 0-0  | 0-0   | 0  | 3   | 3    | 4  | 0   | 0    | 1    | 2    | 0     | 0     | 0   | -8   | 3rd FG%             | 4-15     | 26.7%       |
| 14    | Kaydan Lawson   |   | 17:33 | 1-4     | 1-3  | 2-2   | 0  | 1   | 1    | 4  | 2   | 5    | 2    | 1    | 0     | 0     | 0   | 6    | 3PT%                | 3-4      | 75.0%       |
| 44    | Mckenna Dale    |   | 12:13 | 2-4     | 2-2  | 0-0   | 0  | 1   | 1    | 4  | 0   | 6    | 1    | 0    | 0     | 0     | 0   | -9   | FT%                 | 2-4      | 50%         |
| 12    | Meg Jefferson   |   | 03:49 | 0-1     | 0-0  | 0-0   | 0  | 0   | 0    | 2  | 0   | 0    | 0    | 1    | 1     | 0     | 0   | -1   | 4th FG%             | 8-13     | 61.5%       |
| 3     | Aaliyah Pitts   |   | 01:53 | 0-0     | 0-0  | 0-0   | 0  | 1   | 1    | 1  | 0   | 0    | 0    | 0    | 0     | 0     | 0   | 2    | 3PT%                | 1-2      | 50.0%       |
| 13    | Deja Bristol    |   | 07:05 | 0-1     | 0-0  | 0-2   | 1  | 1   | 2    | 0  | 1   | 0    | 1    | 0    | 0     | 0     | 0   | -6   | FT%                 | 5-9      | 55.6%       |
| Tear  | n               |   |       |         |      |       | 4  | 0   | 4    |    |     | 0    |      | 0    |       |       |     | _    | GM FG%              | 25-56    | 44.6%       |
| Tota  | als             |   |       | 25-56   | 5-10 | 15-24 | 11 | 18  | 29   | 34 | 18  | 70   | 18   | 16   | 7     | 1     | 3   | -10  | 3PT%                | 5-10     | 50.0%       |
| . 0   |                 |   |       | 20 00   | 0 10 | 10 21 |    |     |      | _  |     | _    | _    | _    | ·     | ·     | _   | -    | FT%                 | 15-24    | 62.5%       |
|       |                 |   |       |         |      |       |    |     |      |    | Tec | hnic | ai F | ouls | : Val | laday | /2" | 1:42 | Dead                | Ball Reb | ounds: 3, 0 |

| <b>Technical Fouls:</b> | Valladay 2 nd 1:42 |
|-------------------------|--------------------|
|-------------------------|--------------------|

| URI                       | UVA   | Doints from   | LIDI  | LINA  | D  |  | _  |   |   |  |
|---------------------------|---|---|---|---|--|--|--|---|---|--|
| 18 (4 <sup>th</sup> 5:20) | 6 (2 <sup>nd</sup> 3:58)                              |   |   |   |  |  |  |   |   |  |
| 9 (1 <sup>ct</sup> 3:24)  | 9 (4 th 2:39)   |   | 24  | 38  |  |  |  |   | -   | -  |
|                           | 3   | Second Chance   | 5   | 7   | URI  | 16   | 17   | 23  | 24  | 80   |
|                           | 5   | Fast Breaks   | 19  | 13  | 10/4   |  | 24   | 40  | 20  | 70   |
| 29:13                     | 07:43   | Bench   | 19  | 11  | UVA  | 14   | 21   | 13  | 22  | /0   |
|                           | 18 (4 <sup>th</sup> 5:20)<br>9 (1 <sup>ct</sup> 3:24) | 18 (4 <sup>th</sup> 5:20) 6 (2 <sup>nd</sup> 3:58)<br>9 (1 <sup>et</sup> 3:24) 9 (4 <sup>th</sup> 2:39)<br>8<br>5 | 18 (4 <sup>th</sup> 5:20) 6 (2 <sup>nd</sup> 3:58) 9 (1 <sup>et</sup> 3:24) 9 (4 <sup>th</sup> 2:39)  8 | 18 (4 th 5:20) 6 (2 rd 3:58)   19 (1 et 3:24)   9 (4 th 2:39)   18   19 (4 th 2:39)   19 (4 th 2:39)   19 (4 th 2:39)   19 (4 th 2:39)   19 (1 th 2)   19 | 18 (4 th 5.20)   6 (2 nd 3.56)   Turnovers   22   20     9 (1 ct 3.24)   9 (4 th 2.39)     5   5   6   2 nd 3.56     Turnovers   22   20     Paint   24   38     Second Chance   5   7     Fast Breaks   19   13 | 18 (4 th 5.20)   6 (2 rd 3.58)   Points from   URI   UVA   Turnovers   22   20       9 (1 et 3.24)   9 (4 th 2.39)   Paint   24   38       8   Second Chance   5   7       Fast Breaks   19   13 | 18 (4   h 5.20) 6 (2   rd 3.58)   Points from URI UVA   Period t | 18 (4   h 5.20) 6 (2   rd 3.58)   Points from | Period by Period   Period by Period   Period by Period   Period | 18 (4 \( \hat{h} \) 5.20) (6 (7 \( \prec{n} \) 3.55)   Points from URI UVA     19 (1 \( \epsilon \) 3.24) (9 (4 \( \hat{h} \) 2.39)     20   Paint |

Official Basketball Box Score - Final **Richmond at Virginia** 11/28/21 John Paul Jones Arena, Charlottesv UVA vs URWorren's Basketball

Game Time: 3:301 Game Duration: 1: Attendance: 1,6

Officials: J Vaszily, K Viera, R Bulk

| Richn | nond - 74          | R     | ecord: 3 | -3    |       |    |     |     |    |     |    |    |      |       |     |       |     |                     |           |             |
|-------|--------------------|-------|----------|-------|-------|----|-----|-----|----|-----|----|----|------|-------|-----|-------|-----|---------------------|-----------|-------------|
|       |                    |       | FG       | 3P    | FT    | Re | bou | nds | Fo | uls | TD | 40 | то   | СТ    | Blo | cks   | +/- | Shooti              | ng By Pe  | eriod       |
| NO.   | Name               | Min   | M-A      | M-A   | M-A   | OR | DR  | TOT | PF | FD  | '' | Α3 | 10   | 31    | BS  | BA    | -/- | 1st FG%             | 5-13      | 38.5%       |
| 11    | Cayla Williams F   | 17:09 | 0-1      | 0-1   | 0-0   | 0  | 0   | 0   | 3  | 1   | 0  | 1  | 2    | 0     | 0   | 0     | 4   | 3PT%                | 2-4       | 50.0%       |
| 20    | Addie Budnik F     | 40:00 | 8-12     | 2-5   | 2-2   | 1  | 4   | 5   | 2  | 2   | 20 | 3  | 3    | 0     | 1   | 0     | 9   | FT%                 | 6-6       | 100%        |
| 1     | Grace Townsend G   | 36:48 | 7-13     | 1-1   | 4-6   | 0  | 5   | 5   | 2  | 5   | 19 | 9  | 3    | 0     | 0   | 2     | 5   | 2 <sup>nd</sup> FG% | 8-17      | 47.1%       |
| 24    | Kate Klimkiewicz G | 36:40 | 5-10     | 2-5   | 5-8   | 0  | 7   | 7   | 3  | 6   | 17 | 0  | 2    | 4     | 1   | 0     | 10  | 3PT%                | 3-7       | 42.9%       |
| 32    | Siobhan Ryan G     | 21:28 | 1-2      | 0-1   | 0-0   | 0  | 3   | 3   | 0  | 0   | 2  | 1  | 3    | 0     | 0   | 0     | 4   | FT%                 | 1-2       | 50%         |
| 15    | Emma Squires       | 19:32 | 3-4      | 2-2   | 0-0   | 2  | 1   | 3   | 3  | 0   | 8  | 0  | 3    | 1     | 0   | 0     | 8   | 3rd FG%             | 6-11      | 54.5%       |
| 21    | Kylee Lewandowski  | 15:26 | 1-4      | 1-4   | 0-2   | 0  | 0   | 0   | 0  | 1   | 3  | 0  | 3    | 1     | 1   | 0     | 1   | 3PT%                | 2-6       | 33.3%       |
| 12    | Claire Holt        | 03:52 | 0-0      | 0-0   | 2-2   | 0  | 1   | 1   | 0  | 1   | 2  | 0  | 0    | 0     | 0   | 0     | -1  | FT%                 | 0-2       | 0%          |
| 0     | Sydney Boone       | 03:12 | 0-2      | 0-0   | 0-0   | 1  | 0   | 1   | 1  | 0   | 0  | 0  | 0    | 0     | 0   | 1     | 4   | 4th FG%             | 7-9       | 77.8%       |
|       | Anivah Carpenter   | 05:53 | 1-2      | 1-2   | 0-0   | 0  | 1   | 1   | 0  | 0   | 3  | 0  | 0    | 0     | 0   | 0     | 1   | 3PT%                | 2-4       | 50.0%       |
| Tear  | 1                  |       |          |       |       | 1  | 2   | 3   |    |     | 0  | Ė  | 0    |       |     |       |     | FT%                 | 6-10      | 60%         |
| Tota  |                    |       | 26,50    | 9-21  | 13-20 | 5  | 24  | 29  | 14 | 16  | 74 | 14 | _    | 6     | 3   | 3     | 9   | GM FG%              | 26-50     | 52.0%       |
| 100   | 15                 |       | 20-00    | 0-Z I | 10-20 | J  | 24  | 23  | 14 | 10  | 74 |    |      | _     | -   | _     |     | 3PT%                | 9-21      | 42.9%       |
|       |                    |       |          |       |       |    |     |     |    |     |    | т  | echr | nical | Fou | ls: N | ONE | FT%                 | 13 20     | 65.0%       |
|       |                    |       |          |       |       |    |     |     |    |     |    |    |      |       |     |       |     | Dead                | Ball Rebo | ounds: 4, 0 |

|      | nia - 65        |   |       | FG    | 3P   | FT    | Re | bou | nds | Fo | uls |    |    |      |       | Blo | cks    |     | Shootii             | ng By P | eriod |
|------|-----------------|---|-------|-------|------|-------|----|-----|-----|----|-----|----|----|------|-------|-----|--------|-----|---------------------|---------|-------|
| NO.  | Name            |   | Min   | M-A   | M-A  | M-A   |    |     | TOT | PF |     | TP | AS | то   | ST    | BS  | BA     | +/- | 1st FG%             | 6-17    | 35.3% |
| 20   | Camryn Taylor   | F | 27:10 | 5-14  | 0-0  | 4-4   | 5  | 4   | 9   | 2  | 4   | 14 | 2  | 2    | 0     | 0   | 1      | 1   | 3PT%                | 3-6     | 50.0% |
| 34   | London Clarkson | F | 23:55 | 0-4   | 0-0  | 0-0   | 1  | 1   | 2   | 1  | 0   | 0  | 3  | 4    | 1     | 0   | 1      | -7  | FT%                 | 1-3     | 33.3% |
| 1    | Carole Miller   | G | 31:01 | 2-7   | 1-2  | 1-4   | 2  | 6   | 8   | 0  | 2   | 6  | 3  | 1    | 1     | 1   | 0      | -12 | 2 <sup>nd</sup> FG% | 6-15    | 40.0% |
| 2    | Taylor Valladay | G | 24:28 | 2-6   | 0-0  | 3-3   | 1  | 1   | 2   | 2  | 2   | 7  | 3  | 3    | 3     | 0   | 0      | -10 | 3PT%                | 1-6     | 16.7% |
| 23   | Amandine Toi    | G | 40:00 | 9-15  | 0-5  | 2-5   | 2  | 1   | 3   | 4  | 4   | 20 | 2  | 4    | 2     | 0   | 1      | -9  | FT%                 | 1-4     | 25%   |
| 12   | Meg Jefferson   |   | 04:47 | 1-1   | 0-0  | 0-0   | 1  | 0   | 1   | 0  | 0   | 2  | 0  | 0    | 0     | 0   | 0      | -1  | 3rd FG%             | 6-16    | 37.5% |
| 14   | Kaydan Lawson   |   | 28:45 | 3-7   | 1-4  | 3-4   | 1  | 5   | 6   | 3  | 2   | 10 | 2  | 3    | 0     | 2   | 0      | 1   | 3PT%                | 0-4     | 0.0%  |
| 44   | Mckenna Dale    |   | 19:08 | 2-9   | 2-7  | 0-0   | 4  | 3   | 7   | 4  | 0   | 6  | 0  | 2    | 2     | 0   | 0      | -7  | FT%                 | 2-2     | 100%  |
| 21   | Eleah Parker    |   | 00:46 | 0-0   | 0-0  | 0-0   | 0  | 0   | 0   | 0  | 0   | 0  | 0  | 0    | 0     | 0   | 0      | -1  | 4th FG%             | 6-15    | 40.0% |
| 3    | Aaliyah Pitts   |   | 00:00 | 0-0   | 0-0  | 0-0   | 0  | 0   | 0   | 0  | 0   | 0  | 0  | 0    | 0     | 0   | 0      | 0   | 3PT%                | 0-2     | 0.0%  |
| Tea  |                 |   | 00100 | 0.0   |      | 0.0   | 2  | 1   | 3   | Ť  | Ť   | 0  | Ť  | 1    | _     | _   |        |     | FT%                 | 9-11    | 81.8% |
| Tota |                 |   |       | 24.62 | 1 10 | 13-20 | 19 | 22  | 41  | 16 | 14  | 65 | 15 | 20   | 9     | 3   | 3      | -9  | GM FG%              | 24-63   | 38.1% |
| 100  | 115             |   |       | 24-03 | 4-10 | 13-20 | 19 | ~~  | 41  | 10 | 14  | 00 | _  |      | _     | -   | _      | -   | 3PT%                | 4-18    | 22.2% |
|      |                 |   |       |       |      |       |    |     |     |    |     |    | Т  | echr | nical | Fοι | ıls: N | ONE | FT%                 | 13-20   | 65.0% |

|                  | RIC                       | UVA                      |
|------------------|---------------------------|--------------------------|
| Biggest lead     | 12 (4 <sup>th</sup> 8:05) | 3 (1 st 9:47)            |
| Best Scoring Run | 9 (1 <sup>st</sup> 6:35)  | 7 (4 <sup>th</sup> 4:23) |
| Lead Changes     | 3                         |                          |
| Times Tied       | 5                         |                          |
| Time with Lead   | 32:49                     | 04:26                    |

| Points from   | RIC | UVA | Peri | od k | у Ре | rioc | Sc  | oring |
|---------------|-----|-----|------|------|------|------|-----|-------|
| Turnovers     | 19  | 14  |      | 1st  | 2nd  | 3rd  | 4th | TOT   |
| Paint         | 34  | 26  |      |      |      |      |     |       |
| Second Chance | 0   | 11  | RIC  | 18   | 20   | 14   | 22  | 74    |
| Fast Breaks   | 12  | 13  | UVA  | 40   | 4.4  |      | 24  | 65    |
| Bench         | 16  | 18  | UVA  | 16   | 14   | 14   | 21  | 65    |

Official Basketball Box Score - Final William & Mary at Virginia 12/02/21 John Paul Jones Arena, Charlotlesvi U/A vs W&MWcmen's Basketball

s: Denise Brooks, Nic Cappel, Rby Jackson

| Villia | ım & Mary - 44       |   | Re    | cord: 4 | -3   |       |    |     |      |    |     |    |    |      |       |     |        |        |                     |               |                |
|--------|----------------------|---|-------|---------|------|-------|----|-----|------|----|-----|----|----|------|-------|-----|--------|--------|---------------------|---------------|----------------|
|        |                      |   |       | FG      | 3P   | FT    | Re | bou | ınds | Fo | uls | ть | ۸0 | то   | от    | Blo | cks    | +/-    | Shoot               | ing By Pe     | eriod          |
| NO.    | Name                 |   | Min   | M-A     | M-A  | M-A   | OR | DR  | TOT  | PF | FD  | '' | ~  | 10   | 31    | BS  | BA     | -/-    | 1st FG%             | 4-15          | 26.7%          |
| 10     | Dani McTeer          | F | 21:29 | 2-6     | 0-0  | 3-6   | 2  | 2   | 4    | 1  | 5   | 7  | 0  | 1    | 1     | 0   | 1      | -18    | 3PT%                | 1-6           | 16.7%          |
| 20     | Bre Bellamy          | F | 26:02 | 2-4     | 1-3  | 2-2   | 5  | 3   | 8    | 3  | 4   | 7  | 1  | 4    | 3     | 1   | 0      | -21    | FT%                 | 3-4           | 75%            |
| 1      | Sydney Wagner        | G | 33:15 | 3-13    | 0-6  | 0-0   | 0  | 1   | 1    | 0  | 1   | 6  | 3  | 4    | 1     | 0   | 1      | -23    | 2 <sup>nd</sup> FG% | 2-13          | 15.4%          |
| 12     | Ruthie Montella      | G | 26:47 | 1-4     | 1-3  | 4-6   | 0  | 4   | 4    | 3  | 3   | 7  | 3  | 2    | 0     | 0   | 1      | -17    | 3PT%                | 1-7           | 14.3%          |
| 25     | Kate Sramac          | G | 35:07 | 1-12    | 0-4  | 0-0   | 0  | 5   | 5    | 2  | 3   | 2  | 1  | 8    | 2     | 1   | 1      | -25    | FT%                 | 1-4           | 25%            |
| 3      | Kayla Beckwith       |   | 12:56 | 0-0     | 0-0  | 0-0   | 0  | 3   | 3    | 3  | 0   | 0  | 0  | 1    | 0     | 1   | 0      | -1     | 3rd FG%             | 3-13          | 23.1%          |
| 14     | Rebekah Frisby-Smith |   | 12:21 | 2-6     | 1-1  | 2-2   | 1  | 0   | 1    | 1  | 2   | 7  | 0  | 1    | 1     | 0   | 1      | 3      | 3PT%                | 1-5           | 20.0%          |
| 24     | Ava Stevenson        |   | 17:13 | 2-5     | 2-4  | 0-0   | 0  | 1   | 1    | 0  | 0   | 6  | 1  | 1    | 1     | 0   | 0      | 6      | FT%                 | 2-2           | 100%           |
| 31     | Madison Magee        |   | 11:55 | 1-3     | 0-0  | 0-0   | 0  | 1   | 1    | 0  | 2   | 2  | 0  | 0    | 0     | 0   | 0      | 8      | 4th FG%             | 5-12          | 41.7%          |
| 4      | Lanni Brown          |   | 02:55 | 0-0     | 0-0  | 0-0   | 0  | 0   | 0    | 0  | 0   | 0  | 1  | 0    | 0     | 0   | 0      | 8      | 3PT%                | 2-3           | 66.7%          |
| Tear   | n                    |   |       |         |      |       | 4  | 3   | 7    |    |     | 0  |    | 0    |       |     |        | $\neg$ | FT%                 | 5-6           | 83.3%          |
| Tota   | ils                  |   |       | 14-53   | 5-21 | 11-16 | 12 | 23  | 35   | 13 | 20  | 44 | 10 | 22   | 9     | 3   | 5      | -16    | GM FG%<br>3PT%      | 14-53<br>5-21 | 26.4%<br>23.8% |
|        |                      |   |       |         |      |       |    |     |      |    |     |    | Т  | echi | nical | Fot | ıls: N | IONE   | FT%                 | 11-16         | 68.8%          |
|        |                      |   |       |         |      |       |    |     |      |    |     |    |    |      |       |     |        |        | Dead                | Ball Rebr     | ounds: 2, 0    |
| /irai: | nia - 60             |   | R     | cord: 2 | -S-  |       |    |     |      |    |     |    |    |      |       |     |        |        |                     |               |                |

| 'irginia - 60        |   | RE    | FG    | -6<br>3P | -    | D- | h  | ınds | F- | la |     |     |    |    | DI- | cks |           | Ch4i                | D. D     |             |
|----------------------|---|-------|-------|----------|------|----|----|------|----|----|-----|-----|----|----|-----|-----|-----------|---------------------|----------|-------------|
|                      |   |       |       |          | FT   |    |    |      |    |    | ΤР  | las | то | ST |     |     | +/-       |                     | ng By P  |             |
| NO. Name             |   | Min   | M-A   | M-A      | M-A  | OR | DR | TOT  | PF | FD | ••• |     |    |    | BS  | BA  |           | 1st FG%             | 7-19     | 36.8%       |
| 20 Camryn Taylor     | F | 32:13 | 6-13  | 0-1      | 2-4  | 4  | 8  | 12   | 3  | 2  | 14  | 3   | 2  | 3  | 1   | 0   | 21        | 3PT%                | 3-6      | 50.0%       |
| 34 London Clarkson   | F | 17:37 | 4-5   | 0-0      | 2-3  | 1  | 4  | 5    | 1  | 2  | 10  | 1   | 3  | 2  | 1   | 0   | 16        | FT%                 | 1-4      | 25%         |
| 1 Carole Miller      | G | 20:58 | 3-4   | 1-1      | 0-0  | 0  | 2  | 2    | 1  | 2  | 7   | 2   | 1  | 0  | 1   | 0   | 23        | 2 <sup>nd</sup> FG% | 5-13     | 38.5%       |
| 2 Taylor Valladay    | G | 16:22 | 1-3   | 0-0      | 1-4  | 0  | 1  | 1    | 4  | 2  | 3   | 4   | 3  | 1  | 0   | 0   | 21        | 3PT%                | 0-3      | 0.0%        |
| 23 Amandine Toi      | G | 31:22 | 7-11  | 4-7      | 0-1  | 1  | 1  | 2    | 2  | 2  | 18  | 2   | 6  | 0  | 1   | 0   | 25        | FT%                 | 0-1      | 0%          |
| 14 Kaydan Lawson     |   | 21:55 | 1-6   | 0-3      | 0-0  | 1  | 3  | 4    | 1  | 1  | 2   | 4   | 1  | 0  | 0   | 1   | -5        | 3rd FG%             | 9-12     | 75.0%       |
| 21 Eleah Parker      |   | 13:47 | 1-4   | 0-0      | 0-0  | 1  | 3  | 4    | 1  | 0  | 2   | 1   | 1  | 0  | 1   | 0   | 11        | 3PT%                | 2-2      | 100.0%      |
| 12 Meg Jefferson     |   | 07:45 | 0-4   | 0-0      | 0-0  | 1  | 1  | 2    | 1  | 0  | 0   | 0   | 0  | 0  | 0   | 1   | -8        | FT%                 | 3-5      | 60%         |
| 44 Mckenna Dale      |   | 12:18 | 1-3   | 0-1      | 0-0  | 2  | 2  | 4    | 0  | 0  | 2   | 0   | 1  | 1  | 0   | 0   | 10        | 4th FG%             | 4-15     | 26.7%       |
| 3 Aaliyah Pitts      |   | 10:19 | 0-2   | 0-0      | 0-0  | 0  | 0  | 0    | 2  | 0  | 0   | 0   | 2  | 0  | 0   | 0   | -16       | 3PT%                | 0-3      | 0.0%        |
| 13 Deia Bristol      |   | 08:38 | 1-2   | 0-0      | 0-0  | 1  | 1  | 2    | 1  | 1  | 2   | 0   | 1  | 0  | 0   | 1   | -8        | FT%                 | 1-4      | 25%         |
| 15 Annaliese Griffin |   | 06:46 | 0-2   | 0-1      | 0-2  | 1  | 1  | 2    | 3  | 1  | 0   | 0   | 1  | 0  | 0   | 0   | -10       | GM FG%              | 25-59    | 42.4%       |
| Team                 |   | 001.0 |       |          | 0.0  | 1  | 3  | 4    |    |    | 0   | Ť   | 1  |    |     | -   |           | 3PT%                | 5-14     | 35.7%       |
| Totals               |   |       | 25-59 | - 44     | r 44 | 14 | 30 | 44   | 20 | 40 |     | 17  | 23 | 7  | 5   | 3   | 40        | FT%                 | 5-14     | 35.7%       |
| lotais               |   |       | 25-59 | 5-14     | 5-14 | 14 | 30 | 44   | 20 | 13 | 60  |     |    |    | _   | _   | 16<br>ONE | Dead                | Ball Reb | ounds: 6, 0 |

|                |                |                |               |         |     |   |       |       |     | cui i | oui | 3.110  |
|----------------|----------------|----------------|---------------|---------|-----|---|-------|-------|-----|-------|-----|--------|
|                | W&M            | UVA            | Points from   | LAJS BA | UVA |   | D. d. | of to | . n | d     | 0   | alar a |
| gest lead      | a (4 St a aa)  | 26 (3 rd 3:16) |               |         | -   | ı | Perio |       |     |       |     |        |
|                |                |                |               | 16      | 17  | ı |       | 1st   | 2nd | 3rd   | 4th | TOT    |
| st Scoring Run | 10 (4 th 0:36) | 12 (3 rd 7:33) | Paint         | 12      | 32  | t |       |       | _   | _     |     |        |
| d Changes      |                | 5              | Second Chance | 5       | 6   | ľ | W&M   | 12    | 6   | 9     | 17  | 44     |
| nes Tied       |                | 3              | Fast Breaks   | 1       | 9   | ı | UVA   | 18    | 10  | 23    | 9   | 60     |
| ne with Lead   | 01:26          | 37:18          | Bench         | 15      | 8   | l | UVA   | 18    | 10  | 23    | 9   | 60     |
|                |                |                |               |         |     |   |       |       |     |       |     |        |

| 17 | 23  | /     | 5   | 3      | 1   |
|----|-----|-------|-----|--------|-----|
| Т  | ech | nical | For | ils: V | IOI |

Virginia - 62 NO. Name

20 Camryn Taylor

34 London Clarkson

1 Carole Miller

2 Taylor Valladay

23 Amandine Tol

14 Kaydan Lawson

14 Mckenn Dale

13 Deja Bristol

3 Aaliyah Pitts

Team FG M-A 4-9 1-1 4-5 4-6 6-17 0-0 4-6 0-2 0-1 FT M-A 0-0 0-2 0-0 4-7 0-0 1-4 2-4 2-2 0-0 Fouls PF FD TP

5 4 9
3 3 2
0 0 9
3 4 13
2 1 14
0 2 1
4 2 10
0 2 2
0 1 0
0 1 2 F 25:14 4-F 25:59 1-G 23:49 4-E G 30:12 4-6 G 37:21 6-17 18:13 0-0 23:48 4-6 06:05 0-2 06:24 0-1 02:55 0-0 OR DR TOT

1 1 2
0 4 4
1 1 2
1 0 1
1 0 1
0 3 3
2 6 8
1 0 1
1 0 1 FG% 3PT% FT% 6-11 2-5 0-3 5-13 1-2 6-12 7-13 1-2 2-2 5-10 1-2 3-4 23-47 5-11 54.59 40.09 9 2 2 2 0 0 9 0 1 3 0 0 9 0 1 3 0 0 3 5 1 2 0 0 1 3 2 2 1 0 1 0 1 0 1 0 0 0 1 0 0 0 0 0 0 0 0 0 0 0 0 0 0 0 0-0 1-2 1-1 2-6 0-0 0-1 0-0 0-0 38.5% 50.0% 50% 53.8% 2<sup>nd</sup> FG%
3PT%
FT%
3<sup>rd</sup> FG%
3PT%
FT%
4<sup>th</sup> FG%
3PT%
FT%
3M FG%
3PT% 50.0% FT% 2-2 100% FG% 5-10 50.0% 3PT% 1-2 50.0% FT% 3-4 75% FG% 23-47 48.9% 3PT% 5-11 45.5% FT% 11-21 52.4% Dead Ball Rebounds: 5,0

| modi i odioni conc | FT% | 11-21 | 52.4 |
|--------------------|-----|-------|------|
|                    |     |       |      |

|      |                |   |       | FG    | 3P   | FT   | Re | bou | nds | Fo | uls | ī  | •• | то | ~= | Blo | cks | ,   |
|------|----------------|---|-------|-------|------|------|----|-----|-----|----|-----|----|----|----|----|-----|-----|-----|
| NO.  | Name           |   | Min   | M-A   | M-A  | M-A  | OR | DR  | тот | PF | FD  | TP | AS | 10 | 51 | BS  | BA  | +/- |
| 31   | Mayowa Taiwo   | F | 33:02 | 3-6   | 0-0  | 0-4  | 7  | 6   | 13  | 3  | 3   | 6  | 2  | 5  | 1  | 0   | 0   | -13 |
| 3    | Aurea Gingras  | G | 32:54 | 3-12  | 2-4  | 0-4  | 0  | 3   | 3   | 3  | 5   | 8  | 1  | 8  | 1  | 0   | 1   | -10 |
| 10   | Nya Lok        | G | 38:33 | 10-17 | 4-8  | 2-2  | 1  | 2   | 3   | 3  | 3   | 26 | 0  | 3  | 1  | 0   | 1   | -9  |
| 15   | Taylor Webster | G | 27:33 | 0-5   | 0-2  | 1-2  | 1  | 3   | 4   | 1  | 2   | 1  | 1  | 2  | 0  | 0   | 0   | -5  |
| 32   | Essence Brown  | G | 35:16 | 2-4   | 1-2  | 0-0  | 2  | 4   | 6   | 2  | 1   | 5  | 2  | 4  | 2  | 0   | 0   | -10 |
| 23   | Faith Blethen  |   | 12:27 | 1-2   | 1-2  | 0-0  | 0  | 0   | 0   | 2  | 0   | 3  | 1  | 0  | 0  | 0   | 0   | -4  |
| 2    | Sierra Bell    |   | 13:17 | 1-1   | 1-1  | 0-0  | 0  | 2   | 2   | 5  | 2   | 3  | 3  | 3  | 1  | 0   | 0   | 2   |
| 33   | Sophie Haydon  |   | 06:58 | 0-0   | 0-0  | 1-2  | 0  | 0   | 0   | 1  | 1   | 1  | 1  | 0  | 0  | 0   | 0   | 4   |
| Tear | n              |   |       |       |      |      | 2  | 1   | 3   |    |     | 0  |    | 1  |    |     |     |     |
| Tota | ls             |   |       | 20-47 | 9-19 | 4-14 | 13 | 21  | 34  | 20 | 17  | 53 | 11 | 26 | 6  | 0   | 2   | -9  |

| +/- | Snoot               | ing By Pe | erioa |
|-----|---------------------|-----------|-------|
| +/- | 1st FG%             | 7-16      | 43.8% |
| -13 | 3PT%                | 2-7       | 28.6% |
| -10 | FT%                 | 0-0       | 0%    |
| -9  | 2 <sup>nd</sup> FG% | 5-12      | 41.7% |
| -5  | 3PT%                | 2-3       | 66.7% |
| -10 | FT%                 | 0-0       | 0%    |
| -4  | 3 <sup>rd</sup> FG% | 3-6       | 50.0% |
| 2   | 3PT%                | 2-3       | 66.7% |
| 4   | FT%                 | 1-8       | 12.5% |
|     | 4 <sup>th</sup> FG% | 5-13      | 38.5% |
| -9  | 3PT%                | 3-6       | 50.0% |
| ONE | FT%                 | 3-6       | 50%   |
|     | GM FG%              | 20-47     | 42.6% |
|     | 3PT%                | 9-19      | 47.4% |
|     | FT%                 | 4-14      | 28.6% |
|     |                     |           |       |

Dead Ball Rebounds: 7, 0

|                  | UVA                       | GW                       | Points from   | UVA | GW | Dori  | ad b | v Do | riod | Car | rina |
|------------------|---------------------------|--------------------------|---------------|-----|----|-------|------|------|------|-----|------|
| Biggest lead     | 11 (3 <sup>rd</sup> 0:30) | 6 (2 <sup>nd</sup> 4:12) | Turnovers     | 27  | 12 | Feile |      |      |      |     | TOT  |
| Best Scoring Run | 9(2 <sup>nd</sup> 0:18)   | 7(1st 4:10)              | Paint         | 28  | 14 |       |      |      |      |     |      |
| Lead Changes     | 6                         |                          | Second Chance | 10  | 10 | UVA   | 14   | 17   | 17   | 14  | 62   |
| Times Tied       | 2                         | !                        | Fast Breaks   | 8   | 4  | GW    | 16   | 12   | 9    | 40  | 53   |
| Time with Lead   | 23:08                     | 10:58                    | Bench         | 15  | 7  | GW    | 16   | 12   | 9    | 16  | 53   |

cord: 3-8 (0-1)

Official Basketball BoxScore - Final American at Virginia 12/07/21 John Paul Jones Arena, Charlottesville 2021-22 Women's Basketball

Game Time: 7:00 R Game Duration: 1:5

| <b>A</b> mer | ican - 69     |   | R     | ecord: 6 | 5-2   |       |    |     |     |    |     |    |    |     |      |     |       |     |                     |         |       |
|--------------|---------------|---|-------|----------|-------|-------|----|-----|-----|----|-----|----|----|-----|------|-----|-------|-----|---------------------|---------|-------|
|              |               |   |       | FG       | 3P    | FT    | Re | bou | nds | Fo | uls | тп | ۸6 | то  | ет   | Blo | cks   | +/- | Shooti              | ng By P | eriod |
| NO.          | Name          |   | Min   | M-A      | M-A   | M-A   | OR | DR  | TOT | PF | FD  | 11 | ~  | 10  | 31   | BS  | BA    | +/- | 1st FG%             | 6-15    | 40.0  |
| 14           | Taylor Brown  | F | 35:17 | 4-6      | 1-2   | 2-4   | 2  | 5   | 7   | 1  | 3   | 11 | 1  | 3   | 2    | 0   | 1     | 12  | 3PT%                | 4-5     | 80.0  |
| 23           | Lauren Stack  | F | 18:44 | 1-1      | 0-0   | 0-0   | 0  | 1   | 1   | 3  | 3   | 2  | 0  | 1   | 0    | 1   | 0     | -2  | FT%                 | 1-1     | 100°  |
| 4            | Emily Fisher  | G | 32:12 | 2-8      | 2-3   | 6-8   | 0  | 2   | 2   | 3  | 5   | 12 | 3  | 4   | 2    | 0   | 0     | 11  | 2 <sup>nd</sup> FG% | 5-8     | 62.59 |
| 10           | Jade Edwards  | G | 38:04 | 2-8      | 0-0   | 5-5   | 0  | 11  | 11  | 2  | 7   | 9  | 10 | 7   | 2    | 0   | 1     | 11  | 3PT%                | 1-3     | 33.3  |
| 21           | Maddie Doring | G | 21:56 | 4-10     | 2-4   | 0-0   | 0  | 2   | 2   | 2  | 0   | 10 | 1  | 0   | 0    | 0   | 2     | -2  | FT%                 | 1-2     | 50°   |
| 15           | Karla Vres    |   | 10:16 | 0-1      | 0-1   | 0-0   | 0  | 2   | 2   | 3  | 1   | 0  | 0  | 1   | 0    | 1   | 0     | 8   | 3rd FG%             | 7-11    | 63.6  |
| 22           | Riley DeRubbo |   | 20:00 | 4-6      | 4-6   | 0-0   | 1  | 0   | 1   | 3  | 0   | 12 | 0  | 2   | 0    | 0   | 0     | 17  | 3PT%                | 3-5     | 60.0  |
| 13           | Kayla Henning |   | 07:48 | 1-1      | 0-0   | 0-0   | 0  | 0   | 0   | 1  | 0   | 2  | 1  | 0   | 0    | 0   | 0     | 2   | FT%                 | 5-6     | 83.3  |
| 44           | Emily Johns   |   | 14:48 | 4-4      | 1-1   | 2-2   | 0  | 1   | 1   | 4  | 1   | 11 | 0  | 2   | 1    | 0   | 0     | 11  | 4th FG%             | 4-11    | 36.49 |
| 3            | Bailey Garbee |   | 00:55 | 0-0      | 0-0   | 0-0   | 0  | 0   | 0   | 0  | 0   | 0  | 0  | 0   | 0    | 0   | 0     | -3  | 3PT%                | 2-4     | 50.09 |
| Tear         |               |   |       |          |       |       | 2  | 2   | 4   |    |     | 0  |    | 1   |      |     |       |     | FT%                 | 8-10    | 809   |
| Tota         |               |   |       | 22-45    | 10-17 | 15-19 | 5  | 26  | 31  | 22 | 20  | 69 | 16 | 21  | 7    | 2   | 4     | 13  | GM FG%              | 22-45   | 48.9  |
| · Ott        |               |   |       | 22 40    | 10-17 | 10-10 | U  | 20  | 01  | ~~ | LU  | 00 | _  |     | iaal | _   | _     | ONE | 3PT%                | 10-17   | 58.89 |
|              |               |   |       |          |       |       |    |     |     |    |     |    | 16 | enr | ncai | rou | 15: N | ONE | FT%                 | 15 19   | 78.99 |

|      |                 |   |       | FG    | 3P   | FT   | Re | bou | nds | Fo | uls |    |    |    |    | Blo | cks |     | Shooti              | ng By Pe     | eriod         |
|------|-----------------|---|-------|-------|------|------|----|-----|-----|----|-----|----|----|----|----|-----|-----|-----|---------------------|--------------|---------------|
| NO.  | Name            |   | Min   | M-A   | M-A  | M-A  |    |     | TOT |    | FD  | TP | AS | то | ST | BS  | BA  | +/- | 1st FG%             | 4-15         | 26.7%         |
| 20   | Camryn Taylor   | F | 22:52 | 4-11  | 0-1  | 3-3  | 0  | 4   | 4   | 5  | 4   | 11 | 0  | 3  | 1  | 2   | 1   | 5   | 3PT%                | 1-5          | 20.0%         |
| 34   | London Clarkson | F | 31:15 | 1-3   | 0-1  | 1-2  | 5  | 2   | 7   | 5  | 2   | 3  | 1  | 2  | 1  | 1   | 0   | -8  | FT%                 | 2-2          | 100%          |
| 1    | Carole Miller   | G | 19:44 | 2-5   | 0-1  | 2-2  | 1  | 0   | 1   | 2  | 2   | 6  | 1  | 2  | 0  | 1   | 0   | -12 | 2 <sup>nd</sup> FG% | 5-10         | 50.0%         |
| 2    | Taylor Valladay | G | 33:26 | 2-10  | 0-0  | 2-4  | 2  | 6   | 8   | 2  | 5   | 6  | 5  | 3  | 0  | 0   | 0   | -3  | 3PT%                | 0-1          | 0.0%          |
| 23   | Amandine Toi    | G | 40:00 | 6-12  | 0-4  | 0-0  | 1  | 1   | 2   | 3  | 3   | 12 | 5  | 5  | 2  | 0   | 0   | -13 | FT%                 | 1-3          | 33.3%         |
| 14   | Kaydan Lawson   |   | 26:33 | 3-7   | 1-2  | 0-0  | 1  | 3   | 4   | 1  | 1   | 7  | 0  | 1  | 1  | 0   | 0   | -12 | 3rd FG%             | 7-20         | 35.0%         |
| 12   | Meg Jefferson   |   | 02:29 | 0-0   | 0-0  | 0-0  | 0  | 0   | 0   | 0  | 0   | 0  | 0  | 0  | 0  | 0   | 0   | -5  | 3PT%                | 0-2          | 0.0%          |
| 44   | Mckenna Dale    |   | 03:16 | 0-2   | 0-2  | 0-0  | 0  | 0   | 0   | 1  | 0   | 0  | 1  | 1  | 0  | 0   | 0   | -5  | FT%                 | 2-6          | 33.3%         |
| 13   | Deia Bristol    |   | 03:22 | 0-0   | 0-0  | 0-0  | 0  | 0   | 0   | 0  | 0   | 0  | 0  | 0  | 1  | 0   | 0   | -3  | 4th FG%             | 7-15         | 46.7%         |
| 3    | Aalivah Pitts   |   | 11:09 | 1-3   | 0-0  | 1-3  | 2  | 0   | 2   | 1  | 3   | 3  | 0  | 0  | 2  | 0   | 0   | -7  | 3PT%                | 0-3          | 0.0%          |
| 21   | Eleah Parker    |   | 05:54 | 4-7   | 0-0  | 0-2  | 2  | 1   | 3   | 0  | 2   | 8  | 1  | 0  | 0  | 0   | 1   | -2  | FT%                 | 4-5          | 80%           |
| Tear | n               |   |       |       |      | _    | 0  | 1   | 1   |    |     | 0  |    | 1  |    | _   |     |     | GM FG%              | 23-60        | 38.3%         |
| Tota |                 |   |       | 23-60 | 1-11 | 9-16 | _  | 18  | 32  | 20 | 22  | _  | 14 | 18 | 8  | 4   | 2   | -13 | 3PT%<br>FT%         | 1-11<br>9-16 | 9.1%<br>56.3% |

| AMC            | UVA   | Delate form  | 4440  | 10/4   |
|----------------|---|--|---|--|
| ed             | ct  | Points from  | AWIC  | UVA  |
|                |   |  | 9   | 25   |
| 11 (3 rd 0:44) | 7 (4 th 2:40)   | Paint  | 22  | 34   |
| 2              |   | Second Chan  | <b>De</b> 3   | 14   |
| 2              | :   | Fast Breaks  | 7   | 6  |
| 38:32          | 00:27   | Bench  | 25  | 18   |
|                | 15 (3 <sup>rd</sup> 0:44)<br>11 (3 <sup>rd</sup> 0:44)<br>2 | 15 (3 <sup>rd</sup> 0:44) 1 (1 <sup>st</sup> 2:29)<br>11 (3 <sup>rd</sup> 0:44) 7 (4 <sup>th</sup> 2:40)<br>2<br>2 | 15 (3 <sup>rd</sup> 0:44) 1 (1 <sup>st</sup> 2:29) 11 (3 <sup>rd</sup> 0:44) 7 (4 <sup>th</sup> 2:40) 2 Points from Turnovers Paint Second Chan Fast Breaks | 15 (3 <sup>rd</sup> 0.44) 1 (1 <sup>st</sup> 2.29) 11 (3 <sup>rd</sup> 0.44) 7 (4 <sup>th</sup> 2.40) Points from AMC Turnovers 9 Point 22 Second Chance 3 Fast Breaks 7 |

| nts from   | AMC | UVA | Perio | d b | y Pe | riod | Sco | ring |
|------------|-----|-----|-------|-----|------|------|-----|------|
| novers     | 9   | 25  |       | 1st | 2nd  | 3rd  | 4th | TOT  |
| nt         | 22  | 34  | AMC   |     | 40   |      |     |      |
| ond Chance | 3   | 14  | AWC   | 17  | 12   | 22   | 18  | 69   |
| t Breaks   | 7   | 6   | UVA   |     | 44   | 40   | 40  |      |
| nch        | 25  | 18  | UVA   | 11  | 11   | 10   | 18  | 96   |

NC44 Virginia - 55 Official Basketball Box Score - Final Virginia at NC State

|      | iiu - 00        |   | 0.0.00 |       |      |     |    |     |     |    |     |    |    |      |       |     |       |     |                     |         |        |
|------|-----------------|---|--------|-------|------|-----|----|-----|-----|----|-----|----|----|------|-------|-----|-------|-----|---------------------|---------|--------|
|      |                 |   |        | FG    | 3P   | FT  | Re | bou | nds | Fo | uls | TP | 40 | то   | СТ    | Blo | cks   | +/- | Shooti              | ng By F | eriod  |
| NO.  | Name            |   | Min    | M-A   | M-A  | M-A | OR | DR  | TOT | PF | FD  | IP | AS | 10   | 31    | BS  | ВА    | +/- | 1 <sup>st</sup> FG% | 6-15    | 40.0%  |
| 20   | Camryn Taylor   | Т | 33:28  | 2-13  | 1-2  | 1-2 | 0  | 5   | 5   | 4  | 5   | 6  | 1  | 4    | 0     | 0   | 1     | -23 | 3PT%                | 3-3     | 100.0% |
| 21   | Eleah Parker    | С | 19:44  | 2-4   | 0-0  | 0-0 | 1  | 0   | 1   | 3  | 2   | 4  | 1  | 2    | 0     | 3   | 1     | -16 | FT%                 | 0-0     | 0%     |
| 1    | Carole Miller   | G | 18:46  | 1-2   | 1-1  | 0-0 | 1  | 1   | 2   | 3  | 0   | 3  | 0  | 3    | 0     | 1   | 0     | -13 | 2 <sup>nd</sup> FG% | 6-14    | 42.9%  |
| 2    | Taylor Valladay | G | 37:46  | 4-12  | 1-3  | 2-3 | 0  | 1   | 1   | 1  | 3   | 11 | 3  | 2    | 2     | 0   | 1     | -23 | 3PT%                | 2-6     | 33.3%  |
| 23   | Amandine Toi    | G | 35:28  | 8-14  | 4-8  | 0-0 | 0  | 4   | 4   | 4  | 1   | 20 | 1  | 5    | 1     | 0   | 1     | -25 | FT%                 | 2-3     | 66.7%  |
| 34   | London Clarkson |   | 18:46  | 0-0   | 0-0  | 1-2 | 0  | 1   | 1   | 4  | 1   | 1  | 0  | 3    | 0     | 0   | 0     | -9  | 3rd FG%             | 4-10    | 40.0%  |
| 14   | Kaydan Lawson   |   | 29:04  | 4-6   | 2-4  | 0-0 | 3  | 3   | 6   | 2  | 1   | 10 | 2  | 1    | 1     | 0   | 0     | -22 | 3PT%                | 3-5     | 60.0%  |
| 3    | Aaliyah Pitts   |   | 02:06  | 0-0   | 0-0  | 0-0 | 0  | 0   | 0   | 0  | 0   | 0  | 0  | 0    | 0     | 0   | 0     | 0   | FT%                 | 1-2     | 50%    |
| 12   | Meg Jefferson   |   | 02:26  | 0-1   | 0-0  | 0-0 | 0  | 0   | 0   | 0  | 0   | 0  | 0  | 0    | 0     | 0   | 0     | -2  | 4th FG%             | 5-15    | 33.3%  |
| 44   | Mckenna Dale    |   | 02:26  | 0-2   | 0-2  | 0-0 | 1  | 0   | 1   | 0  | 0   | 0  | 0  | 0    | 1     | 0   | 0     | -2  | 3PT%                | 1-6     | 16.7%  |
| Tean | n               |   |        |       |      |     | 2  | 5   | 7   |    |     | 0  |    | 0    |       |     |       |     | FT%                 | 1-2     | 50%    |
| Tota | ls              |   |        | 21-54 | 9-20 | 4-7 | 8  | 20  | 28  | 21 | 13  | 55 | 8  | 20   | 5     | 4   | 4     | -27 | GM FG%              | 21-54   | 38.9%  |
|      |                 |   |        |       |      |     |    |     |     |    |     |    | 1  | echi | nical | Fou | ls::N | ONE | 3PT%                | 9-20    | 45.0%  |
|      |                 |   |        |       |      |     |    |     |     |    |     |    |    |      |       |     |       |     | FT%                 | 4-7     | 57.1%  |

| IC S | tate - 82          |   | Re    | cord: 11 | -2 (2-0 | )     |    |     |     |    |     |    |    |      |      |      |      |     |                | Deau    | Dun Mebe  | iulius. 0, 0 |
|------|--------------------|---|-------|----------|---------|-------|----|-----|-----|----|-----|----|----|------|------|------|------|-----|----------------|---------|-----------|--------------|
|      |                    |   |       | FG       | 3P      | FT    | Re | bou | nds | Fo | uls | TP |    | то   | СТ   | Blo  | cks  | +/- |                | Shootii | ng By Pe  | eriod        |
| NO.  | Name               |   | Min   | M-A      | M-A     | M-A   | OR | DR  | TOT | PF | FD  | IP | AS | 10   | 31   | BS   | BA   | +/- | 151            | FG%     | 7-15      | 46.7%        |
| 25   | Kayla Jones        | F | 14:03 | 2-6      | 1-4     | 0-0   | 1  | 2   | 3   | 2  | 0   | 5  | 2  | 0    | 0    | 0    | 0    | 11  |                | 3PT%    | 2-8       | 25.0%        |
| 33   | Elissa Cunane      | C | 24:13 | 6-10     | 0-1     | 5-5   | 3  | 3   | 6   | 1  | 6   | 17 | 1  | 1    | 2    | 0    | 1    | 14  |                | FT%     | 3-5       | 60%          |
| 2    | Raina Perez        | G | 33:39 | 6-6      | 3-3     | 1-2   | 0  | 4   | 4   | 0  | 2   | 16 | 3  | 1    | 1    | 0    | 0    | 23  | 2 <sup>n</sup> | d FG%   | 9-12      | 75.0%        |
| 3    | Kai Crutchfield    | G | 23:09 | 1-3      | 0-2     | 2-3   | 0  | 2   | 2   | 1  | 3   | 4  | 1  | 2    | 0    | 0    | 0    | 19  |                | 3PT%    | 2-3       | 66.7%        |
| 11   | Jakia Brown-Turner | G | 24:24 | 3-8      | 0-1     | 1-2   | 0  | 2   | 2   | 1  | 3   | 7  | 1  | 0    | 2    | 1    | 1    | 15  |                | FT%     | 3-4       | 75%          |
| 0    | Diamond Johnson    |   | 20:41 | 3-6      | 2-3     | 0-0   | 2  | 2   | 4   | 0  | 1   | 8  | 1  | 0    | 1    | 0    | 0    | 5   | 3rc            | FG%     | 7-17      | 41.2%        |
| 5    | Jada Boyd          |   | 19:36 | 3-7      | 0-2     | 0-2   | 0  | 5   | 5   | 3  | 2   | 6  | 0  | 1    | 1    | 1    | 1    | 12  | ľ              | 3PT%    | 1-2       | 50.0%        |
| 10   | Aziaha James       |   | 09:07 | 1-3      | 1-2     | 0-0   | 1  | 0   | 1   | 0  | 0   | 3  | 1  | 2    | 0    | 0    | 0    | 9   |                | FT%     | 4-6       | 66.7%        |
| 41   | Camille Hobby      |   | 11:01 | 3-5      | 0-1     | 4-4   | 1  | 0   | 1   | 3  | 2   | 10 | 0  | 1    | 1    | 1    | 1    | 9   | ∆tt            | FG%     | 6-14      | 42.9%        |
| 21   | Madison Hayes      |   | 06:21 | 1-2      | 0-0     | 2-2   | 1  | 3   | 4   | 0  | 1   | 4  | 0  | 2    | 1    | 0    | 0    | 4   | 1              | 3PT%    | 2-7       | 28.6%        |
| 23   | Jessica Timmons    |   | 05:08 | 0-2      | 0-1     | 0-0   | 0  | 1   | 1   | 0  | 0   | 0  | 1  | 0    | 0    | 0    | 0    | 6   |                | FT%     | 7-7       | 100%         |
| 32   | Sophie Hart        |   | 04:46 | 0-0      | 0-0     | 0-0   | 0  | 2   | 2   | 1  | 0   | 0  | 0  | 0    | 0    | 1    | 0    | 4   | GI             | IFG%    | 29-58     | 50.0%        |
| 1    | Genesis Bryant     |   | 03:52 | 0-0      | 0-0     | 2-2   | 0  | 1   | 1   | 1  | 1   | 2  | 0  | 0    | 1    | 0    | 0    | 4   | 1              | 3PT%    | 7-20      | 35.0%        |
| Tear | n                  |   |       |          |         |       | 1  | 1   | 2   |    |     | 0  |    | 0    |      |      |      |     |                | FT%     | 17-22     | 77.3%        |
| Γota | ls                 |   |       | 29-58    | 7-20    | 17-22 | 10 | 28  | 38  | 13 | 21  | 82 | 11 | 10   | 10   | 4    | 4    | 27  | _              | Dead    | Ball Rebo | unds: 4, 0   |
|      |                    |   |       |          |         |       |    |     |     |    |     |    | Τe | chni | ical | Foul | s::N | ONE |                |         |           |              |

|                  |                           |                           |               |     |      |       |    | CIII | iicai | · ou | 1314 | 01 |
|------------------|---------------------------|---------------------------|---------------|-----|------|-------|----|------|-------|------|------|----|
|                  | UVA                       | NCSU                      | Points from   | ΠVΛ | NCSU |       |    | _    |       | _    |      | 1  |
| Biggest lead     | 0 (1 <sup>st</sup> 10:00) | 27 (4 <sup>th</sup> 2:00) | Turnovers     | 6   | 16   | Perio |    | _    |       |      | TOT  | ł  |
| Best Scoring Run | 4(1 <sup>st</sup> 5:09)   | 9(2 <sup>nd</sup> 5:11)   |               | 20  | 34   |       |    |      |       | 401  |      | ŀ  |
| Lead Changes     |                           | Ö                         | Second Chance | 7   | 16   | UVA   | 15 | 16   | 12    | 12   | 55   |    |
| Times Tied       | -                         | )                         | Fast Breaks   | 5   | 6    | NCSU  | 10 | 23   | 19    | 21   | 82   | l  |
| Time with Lead   | 00:00                     | 38:50                     | Bench         | 11  | 33   | 14050 | 19 | 23   | 19    | اع   | 02   |    |



Official Basketball Box Score - Final **Virginia at Georgia Tech** 01/09/22 McCamish Pavilion, Atlanta Georgia Tech vs. Virginia

Officials: Rod Creech, Nic Cappel, Ashlee Goode

5-17 1-3 2-2 2-11 1-2 1-2 2-10 1-4 0-0 2-10 1-4 2-2 11-48 4-13 5-6

| Virgi | nia - 31          |   | Re    | cord: 3 | -9 (0-2) |     |    |      |       |    |     |    |     |       |       |       |        |     |                     |           |
|-------|-------------------|---|-------|---------|----------|-----|----|------|-------|----|-----|----|-----|-------|-------|-------|--------|-----|---------------------|-----------|
|       |                   |   |       | FG      | 3P       | FT  | Re | ebou | ınds  | Fo | uls | Τ. | **  | то    | от.   | Blo   | cks    | +/- | Shoot               | ing By Po |
| NO.   | Name              |   | Min   | M-A     | M-A      | M-A | OR | DR   | TOT   | PF | FD  | IP | AS  | 10    | 51    | BS    | BA     | +/- | 1st FG%             | 5-17      |
| 12    | Meg Jefferson     | F | 26:37 | 3-6     | 0-0      | 0-0 | 2  | 3    | 5     | 2  | 0   | 6  | 0   | 2     | 0     | 0     | 0      | -19 | 3PT%                |           |
| 34    | London Clarkson   | F | 26:28 | 2-5     | 0-0      | 0-0 | 0  | 3    | 3     | 4  | 0   | 4  | 2   | 4     | 0     | 1     | 1      | -24 | FT%                 | 2-2       |
| 1     | Carole Miller     | G | 29:51 | 2-9     | 1-1      | 3-4 | 0  | 2    | 2     | 0  | 4   | 8  | 1   | 1     | 1     | 0     | 1      | -30 | 2 <sup>nd</sup> FG% | 2-11      |
| 14    | Kaydan Lawson     | G | 33:03 | 1-9     | 0-4      | 0-0 | 0  | 4    | 4     | 4  | 1   | 2  | 1   | 4     | 1     | 1     | 0      | -35 | 3PT%                | 1-2       |
| 23    | Amandine Toi      | G | 38:03 | 2-10    | 2-4      | 2-2 | 0  | 1    | 1     | 3  | 2   | 8  | 3   | 3     | 0     | 1     | 2      | -31 | FT%                 | 1-2       |
| 3     | Aalivah Pitts     |   | 17:58 | 0-3     | 0-1      | 0-0 | 2  | 1    | 3     | 1  | 0   | 0  | 0   | 1     | 0     | 0     | 2      | -9  | 3rd FG%             | 2-10      |
| 13    | Deja Bristol      |   | 07:42 | 0-1     | 0-0      | 0-0 | 0  | 1    | 1     | 0  | 0   | 0  | 0   | 0     | 0     | 0     | 0      | -5  | 3PT%                | 1-4       |
| 44    | Mckenna Dale      |   | 19:11 | 1-5     | 1-3      | 0-0 | 2  | 3    | 5     | 0  | 0   | 3  | 1   | 0     | 1     | 0     | 0      | -25 | FT%                 | 0-0       |
| 15    | Annaliese Griffin |   | 01:07 | 0-0     | 0-0      | 0-0 | 0  | 0    | 0     | 0  | 0   | 0  | 0   | 0     | 0     | 0     | 0      | -2  | 4 <sup>th</sup> FG% | 2-10      |
| Tear  | n                 |   |       |         |          | -   | 3  | 2    | 5     |    |     | 0  |     | 3     |       |       |        | •   | 3PT%                | 1-4       |
| Tota  |                   |   |       | 11-48   | 1-13     | 5-6 | a  | 20   | 29    | 14 | 7   | 31 | 8   | 18    | 3     | 3     | 6      | -36 | FT%                 | 2-2       |
| 1011  | al 3              |   |       | 11-40   | 7-10     | 0-0 | J  | 20   | 23    | 17 |     | 51 |     |       |       | -     | _      |     | GM FG%              | 11-48     |
|       |                   |   |       |         |          |     |    |      |       |    |     |    |     | I ecr | ınıca | ll Fo | uis: N | ONE | 3F 1 70             | 4-13      |
|       |                   |   |       |         |          |     |    |      |       |    |     |    |     |       |       |       |        |     | FT%                 | 5-6       |
|       |                   |   |       |         |          |     |    |      |       |    |     |    |     |       |       |       |        |     | Dead                | Ball Rebo |
| Geor  | gia Tech - 67     |   | Re    | cord: 1 | 1-3 (2-1 |     |    |      |       |    |     |    |     |       |       |       |        |     |                     |           |
|       |                   |   |       | FG      | 3P       | FT  |    |      | ounds |    |     |    | ماد | тс    | 12    | . BI  | ocks   | +/- |                     | ing By Po |
| NIO   |                   |   |       |         |          |     |    | -    |       |    |     |    | 10  |       | , 3   |       |        |     | est FCO/            |           |

|      |                    |   |       | FG    | 3P   | FT    | Re | bou | ınds | Fo | uls | ΤP  | 40 | то | ет | Blo | cks | +/- |
|------|--------------------|---|-------|-------|------|-------|----|-----|------|----|-----|-----|----|----|----|-----|-----|-----|
| NO.  | Name               |   | Min   | M-A   | M-A  | M-A   | OR | DR  | TOT  | PF | FD  | 112 | AS | 10 | 31 | BS  | BA  | -/- |
| 13   | Lorela Cubaj       | F | 29:42 | 6-15  | 1-1  | 4-5   | 2  | 9   | 11   | 1  | 3   | 17  | 4  | 1  | 1  | 2   | 0   | 27  |
| 45   | Digna Strautmane   | F | 34:24 | 1-7   | 1-7  | 0-0   | 2  | 5   | 7    | 1  | 0   | 3   | 2  | 1  | 1  | 3   | 1   | 31  |
| 20   | Nerea Hermosa      | С | 33:11 | 8-14  | 0-0  | 4-4   | 3  | 4   | 7    | 1  | 2   | 20  | 1  | 2  | 0  | 1   | 1   | 32  |
| 24   | Eylia Love         | G | 31:21 | 2-7   | 2-3  | 3-4   | 3  | 6   | 9    | 3  | 4   | 9   | 5  | 4  | 3  | 0   | 1   | 21  |
| 31   | Lotta-Maj Lahtinen | G | 27:06 | 3-8   | 0-3  | 0-0   | 1  | 1   | 2    | 1  | 2   | 6   | 1  | 0  | 3  | 0   | 0   | 25  |
| 15   | Avyonce Carter     |   | 21:31 | 3-5   | 0-0  | 3-4   | 3  | 1   | 4    | 0  | 3   | 9   | 2  | 0  | 2  | 0   | 0   | 19  |
| 3    | Sarah Bates        |   | 22:45 | 1-3   | 1-3  | 0-0   | 0  | 1   | 1    | 0  | 0   | 3   | 1  | 0  | 0  | 0   | 0   | 25  |
| Tear | n                  |   |       |       |      |       | 0  | 2   | 2    |    |     | 0   |    | 1  |    |     |     |     |
| Tota | als                |   |       | 24-59 | 5-17 | 14-17 | 14 | 29  | 43   | 7  | 14  | 67  | 16 | 9  | 10 | 6   | 3   | 36  |

|                  | UVA           | GT                        | Points from   | UVA | GT |     |     | _   |     |     |       |
|------------------|---------------|---------------------------|---------------|-----|----|-----|-----|-----|-----|-----|-------|
| Biggest lead     | 0 (0 pd 7 40) | 37 (4 <sup>th</sup> 4:10) |               |     |    |     |     |     |     |     | oring |
|                  | , ,           | ,                         | I UI IIOVEI 3 | 3   | 14 |     | 1st | 2nd | 3rd | 4th | TOT   |
| Best Scoring Run | 5 (1 st 1:31) | 21 (4 th 8:35)            | Paint         | 6   | 28 |     |     | _   | _   | _   |       |
| Lead Changes     |               | 2                         | Second Chance | 2   | 11 | UVA | 13  | 6   | 5   | 1   | 31    |
| Times Tied       |               | 1                         | Fast Breaks   | 1   | 2  | GT  |     | 12  |     | 10  | 67    |
| Time with Lead   | 00:30         | 38:25                     | Bench         | 3   | 12 | GI  | 14  | 12  | 23  | 18  | 6/    |

29.4% 33.3% 100% 18.2% 50.0% 20.0% 25.0% 20.0% 25.0% 100% 22.9% 30.8% 83.3% unds: 0, 0 Dead Ball Rebounds: 0, 0

Shooting By Period

1st FG% 6-19 31.6%

3PT% 1-5 20.0%

FT% 1-5 20.0%

2nd FG% 4-18 22.2%

3PT% 2-2 100.0%

FT% 2-2 100.0%

FT% 3-3 100%

4th FG% 5-8 62.5%

3PT% 0-0 0.00%

FF% 8-10 80%

GMFG% 2-45-9 40.7%

3PT% 5-17 29.4%

FF% 1-17 29.4%

Dead Ball Rebounds: 4, 0

## Official Basketball Box Score - Final NC State at Virginia 01/13/22 John Paul Jones Arena, Charlottesville Virginia vs #4 NC. State Women's Basketball

Game Time: 7:00 PM Game Duration: 1:39

| NC State - 66 Record: 15-2 (6-0)    FG 3P FT Rebounds Fou |                    |   |       |       |      |       |    |     |     |    |     |    |    |     |    |     |     |     |                     |           |             |
|---|--------------------|---|-------|-------|------|-------|----|-----|-----|----|-----|----|----|-----|----|-----|-----|-----|---------------------|-----------|-------------|
|   |                    |   |       | FG    | 3P   | FT    | Re | bou | nds | Fo | uls | τn | 40 | то  | ет | Blo | cks | +/- | Shooti              | ng By Pe  | eriod       |
| NO.   | Name               |   | Min   | M-A   | M-A  | M-A   | OR | DR  | TOT | PF | FD  | '' | ~  | ١٠٠ | 31 | BS  | BA  | "'- | 1st FG%             | 3-16      | 18.8%       |
| 25  | Kayla Jones        | F | 13:10 | 2-7   | 1-4  | 0-0   | 1  | 2   | 3   | 0  | 0   | 5  | 1  | 1   | 0  | 0   | 0   | 17  | 3PT%                | 0-6       | 0.0%        |
| 33  | Elissa Cunane      | С | 19:17 | 3-8   | 0-0  | 4-4   | 1  | 9   | 10  | 1  | 3   | 10 | 0  | 1   | 1  | 1   | 3   | 17  | FT%                 | 5-6       | 83.3%       |
| 2   | Raina Perez        | G | 14:43 | 1-3   | 0-2  | 0-0   | 0  | 0   | 0   | 3  | 0   | 2  | 2  | 1   | 0  | 0   | 0   | 7   | 2 <sup>nd</sup> FG% | 6-15      | 40.0%       |
| 3   | Kai Crutchfield    | G | 30:00 | 3-6   | 1-2  | 1-1   | 0  | 2   | 2   | 1  | 2   | 8  | 3  | 0   | 2  | 1   | 0   | 20  | 3PT%                | 2-4       | 50.0%       |
| 11  | Jakia Brown-Turner | G | 22:52 | 1-5   | 1-4  | 5-6   | 3  | 3   | 6   | 3  | 5   | 8  | 2  | 3   | 1  | 1   | 0   | 15  | FT%                 | 4-7       | 57.1%       |
| 5   | Jada Boyd          |   | 16:50 | 4-7   | 0-1  | 0-0   | 4  | 3   | 7   | 0  | 0   | 8  | 0  | 3   | 1  | 2   | 1   | 3   | 3rd FG%             | 7-14      | 50.0%       |
| 0   | Diamond Johnson    |   | 16:18 | 2-9   | 2-5  | 0-0   | 0  | 0   | 0   | 2  | 1   | 6  | 3  | 2   | 1  | 0   | 1   | 1   | 3PT%                | 2-7       | 28.6%       |
| 41  | Camille Hobby      |   | 12:40 | 1-2   | 0-0  | 1-2   | 1  | 1   | 2   | 1  | 1   | 3  | 0  | 0   | 0  | 1   | 0   | 3   | FT%                 | 2-2       | 100%        |
| 10  | Aziaha James       |   | 22:03 | 4-7   | 1-2  | 0-4   | 1  | 1   | 2   | 2  | 3   | 9  | 2  | 0   | 0  | 0   | 0   | 26  | 4th FG%             | 8-14      | 57.1%       |
| 21  | Madison Haves      |   | 10:00 | 0-0   | 0-0  | 0-0   | 1  | 1   | 2   | 0  | 0   | 0  | 2  | 0   | 1  | 0   | 0   | 3   | 3PT%                | 2-3       | 66.7%       |
| 23  | Jessica Timmons    |   | 07:24 | 1-2   | 0-0  | 0-0   | 0  | 0   | 0   | 1  | 0   | 2  | 0  | 0   | 0  | 0   | 1   | -2  | FT%                 | 1-4       | 25%         |
| 32  | Sophie Hart        |   | 08:03 | 1-1   | 0-0  | 1-2   | 0  | 0   | 0   | 0  | 1   | 3  | 0  | 1   | 0  | 0   | 0   | 3   | GM FG%              | 24-59     | 40.7%       |
| 1   | Genesis Bryant     |   | 06:40 | 1-2   | 0-0  | 0-0   | 0  | 0   | 0   | 1  | 0   | 2  | 0  | 0   | 0  | 0   | 1   | 2   | 3PT%                | 6-20      | 30.0%       |
| Tear  | m                  |   |       |       |      |       |    | 2   | 4   | Ė  | i   | 0  | Ė  | 0   |    |     |     | -   | FT%                 | 12-19     | 63.2%       |
| Tota  | als                |   |       | 24-59 | 6-20 | 12-19 | 14 | 24  | 38  | 15 | 16  | 66 | 15 | 12  | 7  | 6   | 7   | 23  | Dead                | Ball Rebo | ounds: 4, 0 |

|        |                 |   |       |           |          |     |    |      |      |    |     |     |     | recn | inica | 1 FOL | IIS: N | NONE |                     |         |       |
|--------|-----------------|---|-------|-----------|----------|-----|----|------|------|----|-----|-----|-----|------|-------|-------|--------|------|---------------------|---------|-------|
| /irgir | nia - 43        |   | Re    | ecord: 3- | -10 (0-3 | 3)  |    |      |      |    |     |     |     |      |       |       |        |      |                     |         |       |
|        |                 |   |       | FG        | 3P       | FT  | Re | ebou | ınds | Fo | uls | ТР  | LAC | то   | СТ    | Blo   | cks    | +/-  | Shooti              | ng By P | eriod |
| NO.    | Name            |   | Min   | M-A       | M-A      | M-A | OR | DR   | TOT  | PF | FD  | 115 | AS  | 10   | 51    | BS    | BA     | +/-  | 1st FG%             | 6-15    | 40.09 |
| 20     | Camryn Taylor   | F | 19:45 | 2-10      | 0-2      | 2-2 | 2  | 2    | 4    | 4  | 1   | 6   | 0   | 0    | 2     | 1     | 0      | -1   | 3PT%                | 0-4     | 0.0%  |
| 34     | London Clarkson | F | 35:06 | 1-3       | 0-0      | 1-2 | 2  | 3    | 5    | 2  | 2   | 3   | 1   | 5    | 1     | 1     | 0      | -31  | FT%                 | 3-3     | 100%  |
| 1      | Carole Miller   | G | 33:27 | 1-3       | 0-0      | 1-2 | 0  | 2    | 2    | 1  | 3   | 3   | 0   | 3    | 1     | 0     | 1      | -21  | 2 <sup>nd</sup> FG% | 1-11    | 9.1%  |
| 2      | Taylor Valladay | G | 17:03 | 3-7       | 0-1      | 1-1 | 1  | 3    | 4    | 1  | 3   | 7   | 0   | 0    | 0     | 0     | 0      | -7   | 3PT%                | 0-2     | 0.09  |
| 23     | Amandine Toi    | G | 38:04 | 6-19      | 2-7      | 0-0 | 0  | 2    | 2    | 1  | 1   | 14  | 4   | 4    | 2     | 0     | 1      | -21  | FT%                 | 3-4     | 759   |
| 21     | Eleah Parker    |   | 20:54 | 2-3       | 0-0      | 2-2 | 1  | 8    | 9    | 2  | 1   | 6   | 1   | 2    | 0     | 5     | 1      | -13  | 3rd FG%             | 2-16    | 12.59 |
| 3      | Aaliyah Pitts   |   | 08:40 | 0-0       | 0-0      | 0-0 | 0  | 0    | 0    | 1  | 1   | 0   | 0   | 1    | 0     | 0     | 0      | -5   | 3PT%                | 2-4     | 50.09 |
| 14     | Kaydan Lawson   |   | 19:20 | 1-5       | 0-1      | 0-0 | 0  | 1    | 1    | 3  | 2   | 2   | 0   | 2    | 1     | 0     | 2      | -14  | FT%                 | 1-2     | 509   |
| 13     | Deja Bristol    |   | 04:15 | 0-0       | 0-0      | 0-0 | 0  | 0    | 0    | 1  | 0   | 0   | 0   | 0    | 0     | 0     | 0      | -1   | 4th FG%             | 8-10    | 80.09 |
| 44     | Mckenna Dale    |   | 03:26 | 1-2       | 0-0      | 0-0 | 0  | 1    | 1    | 0  | 1   | 2   | 0   | 1    | 0     | 0     | 1      | -1   | 3PT%                | 0-1     | 0.09  |
| Tean   | n               | _ |       |           | _        | _   | 2  | 2    | 4    |    | _   | 0   |     | 3    |       |       |        | —    | FT%                 | 0-0     | 09    |
| Tota   |                 | _ |       | 17-52     | 2-11     | 7-9 | 8  | 24   | 32   | 16 | 15  | 43  | 6   | 21   | 7     | 7     | 6      | -23  | GM FG%              | 17-52   | 32.79 |
|        |                 | _ |       | 11.02     | 2 11     | , 0 | ·  | 2.4  | OL.  | 10 | -10 | 40  |     |      | ÷     | ÷     | _      |      | 3PT%                | 2-11    | 18.29 |
|        |                 |   |       |           |          |     |    |      |      |    |     |     |     | Lecr |       | a Fot | JIS: N | NONE | FT%                 | 7.9     | 77.89 |

|                  | NCS                       | UVA            |
|------------------|---------------------------|----------------|
| Biggest lead     | 23 (4 <sup>th</sup> 1:02) | 9 (1 st 1:36)  |
| Best Scoring Run | 15 (2 nd 7:52)            | 13 (1 st 1:36) |
| Lead Changes     | 2                         | 2              |
| Times Tied       | 1                         | 1              |
| Time with Lead   | 31:31                     | 07:37          |

| Points from   | NCS | UVA | Per | iod t       | у Ре | riod | Sco | oring |
|---------------|-----|-----|-----|-------------|------|------|-----|-------|
| Turnovers     | 26  | 10  |     | 1st         | 2nd  | 3rd  | 4th | тот   |
| Paint         | 30  | 22  |     | S 11        |      |      |     |       |
| Second Chance | 8   | 8   | NC: | S 11        | 18   | 18   | 19  | 66    |
| Fast Breaks   | 8   | 6   |     | <b>A</b> 15 | -    | _    |     |       |
| Bench         | 33  | 10  | UV  | 15          | ٥    | l ′  | 16  | 43    |

NC44

## Official Basketball Box Score - Final Virginia at Virginia Tech 01/18/22 Cassell Colseum, Blacksburg, Va. 2021-22 Women's Basketball

| /irgir | nia - 52          | Re    | cord: 3- | 11 (0- | -4)   |    |     |      |    |      |    |    |      |       |     |        |     |                 |         |          |       |
|--------|-------------------|-------|----------|--------|-------|----|-----|------|----|------|----|----|------|-------|-----|--------|-----|-----------------|---------|----------|-------|
|        |                   |       | FG       | 3P     | FT    | Re | bou | ınds | Fo | ouls | TP | 40 | то   | СТ    | Blo | ocks   | +/- |                 | Shootin | ng By Pe | riod  |
| NO.    | . Name            | Min   | M-A      | M-A    | M-A   | OR | DR  | TOT  | PF | FD   | IP | AS | 10   | 51    | BS  | BA     | +/- | 1 <sup>st</sup> | FG%     | 4-9      | 44.4% |
| 34     | London Clarkson F | 28:20 | 0-2      | 0-0    | 0-0   | 1  | 5   | 6    | 2  | 1    | 0  | 2  | 6    | 0     | 0   | 1      | -11 |                 | зрт%    | 1-2      | 50.0% |
| 21     | Eleah Parker C    | 27:27 | 6-12     | 0-0    | 0-0   | 1  | 5   | 6    | 3  | 0    | 12 | 0  | 2    | 0     | 3   | 3      | -5  |                 | FT%     | 3-4      | 75%   |
| 1      | Carole Miller G   | 25:53 | 3-5      | 1-2    | 0-0   | 1  | 3   | 4    | 2  | 0    | 7  | 0  | 1    | 0     | 1   | 0      | -13 | 2 <sup>nd</sup> | FG%     | 3-13     | 23.1% |
| 2      | Taylor Valladay G | 35:44 | 3-10     | 0-0    | 10-13 | 1  | 5   | 6    | 5  | 8    | 16 | 6  | 2    | 0     | 0   | 3      | -14 |                 | 3PT%    | 1-3      | 33.3% |
| 23     | Amandine Toi G    | 40:00 | 6-16     | 2-5    | 1-2   | 0  | 1   | 1    | 2  | 2    | 15 | 2  | 3    | 2     | 0   | 0      | -17 |                 | FT%     | 2-2      | 100%  |
| 14     | Kaydan Lawson     | 29:24 | 0-4      | 0-1    | 2-2   | 1  | 4   | 5    | 4  | 3    | 2  | 1  | 0    | 3     | 0   | 0      | -12 | 3 <sup>rd</sup> | FG%     | 6-15     | 40.0% |
| 12     | Meg Jefferson     | 06:24 | 0-0      | 0-0    | 0-0   | 0  | 0   | 0    | 2  | 0    | 0  | 0  | 0    | 0     | 0   | 0      | -7  |                 | зрт%    | 0-1      | 0.0%  |
| 44     | Mckenna Dale      | 06:48 | 0-1      | 0-0    | 0-0   | 0  | 0   | 0    | 1  | 1    | 0  | 0  | 1    | 1     | 0   | 0      | -6  |                 | FT%     | 2-3      | 66.7% |
| Tear   | n                 |       |          |        | _     | 5  | 1   | 6    | Г  |      | 0  | Г  | 1    | Γ     | _   |        | _   | 4 <sup>th</sup> | FG%     | 5-13     | 38.5% |
| Tota   | ils               |       | 18-50    | 3-8    | 13-17 | 10 | 24  | 34   | 21 | 15   | 52 | 11 | 16   | 6     | 4   | 7      | -17 |                 | зрт%    | 1-2      | 50.0% |
|        |                   |       |          |        |       |    |     |      |    |      |    | T  | echr | nical | Fou | ıls::N | ONE |                 | FT%     | 6-8      | 75%   |
|        |                   |       |          |        |       |    |     |      |    |      |    |    |      |       |     |        |     | GM              | FG%     | 18-50    | 36.0% |
|        |                   |       |          |        |       |    |     |      |    |      |    |    |      |       |     |        |     |                 | 3PT%    | 3-8      | 37.5% |
|        |                   |       |          |        |       |    |     |      |    |      |    |    |      |       |     |        |     |                 | ET0/    | 10 17    | 70 FW |

|      |                  |   |       | FG    | 3P   | FT    | Re | bou | nds | Fo | uls |    |    |    |    | Blo | cks |     |
|------|------------------|---|-------|-------|------|-------|----|-----|-----|----|-----|----|----|----|----|-----|-----|-----|
| NO.  | Name             |   | Min   | M-A   | M-A  | M-A   | OR | DR  | тот | PF | FD  | TP | AS | то | ST | BS  | ВА  | +/- |
| 33   | Elizabeth Kitley | С | 38:35 | 10-18 | 0-0  | 4-4   | 3  | 7   | 10  | 2  | 4   | 24 | 2  | 2  | 1  | 6   | 1   | 19  |
| 2    | Aisha Sheppard   | G | 33:22 | 2-14  | 2-9  | 5-6   | 1  | 1   | 2   | 3  | 6   | 11 | 5  | 1  | 0  | 0   | 0   | 17  |
| 5    | Georgia Amoore   | G | 37:03 | 3-9   | 1-2  | 0-0   | 1  | 1   | 2   | 2  | 3   | 7  | 4  | 1  | 2  | 0   | 1   | 19  |
| 22   | Cayla King       | G | 29:24 | 2-6   | 2-5  | 2-2   | 2  | 3   | 5   | 4  | 3   | 8  | 2  | 1  | 0  | 0   | 0   | 10  |
| 23   | Kayana Traylor   | G | 32:20 | 5-10  | 2-5  | 5-5   | 0  | 1   | 1   | 2  | 5   | 17 | 1  | 1  | 0  | 0   | 2   | 11  |
| 15   | Azana Baines     |   | 21:16 | 1-2   | 0-0  | 0-0   | 1  | 6   | 7   | 2  | 0   | 2  | 2  | 1  | 0  | 1   | 0   | 15  |
| 11   | D'asia Gregg     |   | 04:59 | 0-0   | 0-0  | 0-0   | 1  | 1   | 2   | 0  | 0   | 0  | 1  | 1  | 1  | 0   | 0   | -4  |
| 24   | Emily Lytle      |   | 03:01 | 0-1   | 0-1  | 0-0   | 0  | 0   | 0   | 0  | 0   | 0  | 0  | 1  | 0  | 0   | 0   | -2  |
| Tear | n                |   |       |       |      |       | 4  | 3   | 7   |    |     | 0  |    | 0  |    |     |     | _   |
| Tota | ıls              |   |       | 23-60 | 7-22 | 16-17 | 13 | 23  | 36  | 15 | 21  | 69 | 17 | 9  | 4  | 7   | 4   | 17  |

Dead Ball Rebounds: 3,0

Shooting By Period

18 FG% 6-21 28.5%,
3PT% 15 20.0%,
FT% 22 100%,
28d FG% 6-13 46.2%,
3PT% 22 100%,
3PT% 22 100%,
3PT% 5-2 2 100%,
3PT% 5-2 2 100%,
3PT% 15 20.0%,
FT% 10 10 45.5%,
3PT% 15 20.0%,
4P FG% 5-11 45.5%,
3PT% 10 45.5%,
3PT% 10 45.5%,
3PT% 10 45.5%,
3PT% 22 100%,
3PT% 22 100%,
3PT% 22 100%,
3PT% 22 100%,
3PT% 10 45.5%,
3PT% 10 45

|                  | Cavs                    | Hokies                    |               |      |        |        |      |     |       |      |      |
|------------------|-------------------------|---------------------------|---------------|------|--------|--------|------|-----|-------|------|------|
| n                |                         |                           | Points from   | Cavs | Hokies | Perio  | d by | Per | iod S | Scor | rina |
|                  | ,                       | 18 (4 <sup>th</sup> 0:38) | Turnovers     | 4    | 16     |        |      |     |       |      | TOT  |
| Best Scoring Run | 8(3 <sup>rd</sup> 6:57) | 11(2 <sup>nd</sup> 0:25)  | Paint         | 16   | 26     |        | 40   |     |       | 4-7  |      |
| Lead Changes     |                         | 1                         | Second Chance | 11   | 6      | Cavs   | 12   | 9   | 14    | 17   | 52   |
| Times Tied       |                         | 1                         | Fast Breaks   | 10   | 9      | Hokies | 45   | 16  | 15    | ~    | 69   |
| Time with Lead   | 00:23                   | 37:55                     | Bench         | 2    | 2      | nokies | 15   | 16  | 15    | 23   | 69   |
|                  |                         |                           |               | _    |        |        | _    |     | _     | _    |      |

NC44

Official Basketball Box Score - Final Virginia at North Carolina 01/20/22 Carmichael Arena, Chapel Hill 2021-22 Women's Basketball

Game Time: 6:00 PM Game Duration: 1:57 Attendance: 1,513

| Virgi | nia - 52        |   | Re    | cord: 3- | 12 (0-5) | )    |    |     |      |    |     |    |    |      |       |     |       |      |                     |         |       |
|-------|-----------------|---|-------|----------|----------|------|----|-----|------|----|-----|----|----|------|-------|-----|-------|------|---------------------|---------|-------|
|       |                 |   |       | FG       | 3P       | FT   | Re | bοι | ınds | Fo | uls | Ŧ  | 40 | то   | СТ    | Blo | cks   | +/-  | Shooti              | ng By P | eriod |
| NO.   | Name            |   | Min   | M-A      | M-A      | M-A  | OR | DR  | TOT  | PF | FD  | IP | AS | 10   | 31    | BS  | BA    | +/-  | 1 <sup>st</sup> FG% | 8-17    | 47.1% |
| 34    | London Clarkson | F | 27:17 | 3-4      | 0-0      | 2-4  | 7  | 2   | 9    | 3  | 3   | 8  | 2  | 2    | 1     | 3   | 0     | -3   | 3PT%                | 0-3     | 0.0%  |
| 21    | Eleah Parker    | C | 32:26 | 4-6      | 0-0      | 0-0  | 1  | 5   | 6    | 2  | 1   | 8  | 1  | 3    | 1     | 3   | 1     | -5   | FT%                 | 0-2     | 0%    |
| 1     | Carole Miller   | G | 22:54 | 1-6      | 0-3      | 0-0  | 0  | 0   | 0    | 3  | 1   | 2  | 0  | 1    | 0     | 1   | 0     | -10  | 2 <sup>nd</sup> FG% | 2-14    | 14.3% |
| 2     | Taylor Valladay | G | 33:37 | 8-13     | 0-0      | 2-4  | 3  | 5   | 8    | 0  | 5   | 18 | 2  | 8    | 2     | 0   | 0     | -5   | 3PT%                | 0-5     | 0.0%  |
| 23    | Amandine Toi    | G | 34:25 | 4-16     | 2-11     | 0-0  | 1  | 1   | 2    | 4  | 0   | 10 | 2  | 2    | 0     | 0   | 0     | -6   | FT%                 | 0-0     | 0%    |
| 44    | Mckenna Dale    |   | 14:20 | 1-7      | 0-5      | 0-0  | 1  | 0   | 1    | 3  | 2   | 2  | 1  | 0    | 0     | 0   | 0     | -5   | 3rd FG%             | 5-15    | 33.3% |
| 14    | Kaydan Lawson   |   | 25:51 | 2-13     | 0-4      | 0-2  | 8  | 6   | 14   | 5  | 3   | 4  | 2  | 3    | 2     | 0   | 4     | -5   | 3PT%                | 1-5     | 20.0% |
| 3     | Aaliyah Pitts   |   | 02:59 | 0-2      | 0-2      | 0-0  | 0  | 0   | 0    | 1  | 0   | 0  | 0  | 0    | 0     | 0   | 0     | -2   | FT%                 | 3-6     | 50%   |
| 13    | Deja Bristol    |   | 03:44 | 0-1      | 0-0      | 0-0  | 1  | 1   | 2    | 0  | 0   | 0  | 0  | 0    | 0     | 0   | 1     | -6   | 4th FG%             | 8-23    | 34.8% |
| 12    | Meg Jefferson   |   | 02:27 | 0-1      | 0-0      | 0-0  | 0  | 1   | 1    | 0  | 0   | 0  | 0  | 1    | 0     | 0   | 0     | 2    | 3PT%                | 1-12    | 8.3%  |
| Tear  | n               |   |       |          |          |      | 1  | 3   | 4    |    |     | 0  |    | 0    |       |     |       |      | FT%                 | 1-2     | 50%   |
| Tota  | ls              |   |       | 23-69    | 2-25     | 4-10 | 23 | 24  | 47   | 21 | 15  | 52 | 10 | 20   | 6     | 7   | 6     | -9   | GM FG%              | 23-69   | 33.3% |
|       |                 |   |       |          |          |      |    |     |      |    |     |    | T  | echr | nical | Fou | ls::N | IONE | 3PT%                | 2-25    | 8.0%  |
|       |                 |   |       |          |          |      |    |     |      |    |     |    |    |      |       |     |       |      | FT%                 | 4-10    | 40.0% |

|      |                       |   |       | FG    | 3P   | FT    | Re | bou | ınds | Fo | uls | Ŧ  | AS | Τ0  | СТ   | Blo  | cks  | +/- | Shooti              | ing By Pe | eriod |
|------|-----------------------|---|-------|-------|------|-------|----|-----|------|----|-----|----|----|-----|------|------|------|-----|---------------------|-----------|-------|
| NO.  | Name                  |   | Min   | M-A   | M-A  | M-A   | OR | DR  | TOT  | PF | FD  | IP | AS | 10  | 31   | BS   | BA   | +/- | 1st FG%             | 6-14      | 42.9% |
| 31   | Anya Poole            | F | 14:37 | 1-5   | 0-0  | 0-0   | 3  | 1   | 4    | 1  | 0   | 2  | 1  | 1   | 1    | 1    | 2    | -1  | 3PT%                | 2-4       | 50.0% |
| 1    | Alyssa Ustby          | G | 24:41 | 4-11  | 0-0  | 1-5   | 4  | 1   | 5    | 0  | 4   | 9  | 3  | 3   | 4    | 0    | 3    | 4   | FT%                 | 6-7       | 85.7% |
| 2    | Carlie Littlefield    | G | 25:48 | 2-8   | 1-5  | 0-0   | 4  | 3   | 7    | 2  | 1   | 5  | 0  | 3   | 0    | 0    | 0    | 2   | 2 <sup>nd</sup> FG% | 3-16      | 18.8% |
| 3    | Kennedy Todd-Williams | G | 27:09 | 3-5   | 1-3  | 8-8   | 3  | 3   | 6    | 3  | 4   | 15 | 1  | 5   | 0    | 1    | 0    | 9   | 3PT%                | 2-9       | 22.2% |
| 25   | Deja Kelly            | G | 27:34 | 5-12  | 2-6  | 6-7   | 0  | 4   | 4    | 2  | 4   | 18 | 1  | 0   | 4    | 0    | 1    | 8   | FT%                 | 4-6       | 66.7% |
| 0    | Alexandra Zelaya      |   | 11:08 | 0-1   | 0-1  | 0-0   | 0  | 1   | 1    | 2  | 0   | 0  | 0  | 1   | 0    | 1    | 0    | 4   | 3rd FG%             | 7-13      | 53.8% |
| 10   | Eva Hodgson           |   | 27:03 | 1-8   | 0-5  | 1-1   | 0  | 1   | 1    | 0  | 3   | 3  | 4  | 2   | 0    | 0    | 0    | 7   | 3PT%                | 0-1       | 0.0%  |
| 20   | Destiny Adams         |   | 07:32 | 0-1   | 0-0  | 2-4   | 1  | 1   | 2    | 2  | 4   | 2  | 0  | 2   | 0    | 0    | 1    | 5   | FT%                 | 2-3       | 66.7% |
| 21   | Malu Tshitenge        |   | 20:29 | 2-4   | 0-0  | 0-0   | 1  | 4   | 5    | 2  | 1   | 4  | 0  | 1   | 3    | 3    | 0    | 4   | 4th FG%             | 3-17      | 17.6% |
| 24   | Morasha Wiggins       |   | 12:26 | 1-4   | 1-3  | 0-0   | 1  | 2   | 3    | 1  | 0   | 3  | 0  | 0   | 0    | 0    | 0    | 1   | 3PT%                | 1-9       | 11.1% |
| 30   | Jaelynn Murray        |   | 01:33 | 0-1   | 0-0  | 0-0   | 0  | 0   | 0    | 0  | 0   | 0  | 0  | 0   | 0    | 0    | 0    | 2   | FT%                 | 6-9       | 66.7% |
| Tear | n                     |   |       |       |      |       | 3  | 3   | 6    |    |     | 0  |    | 1   |      |      |      |     | GM FG%              | 19-60     | 31.7% |
| Tota | ls                    |   |       | 19-60 | 5-23 | 18-25 | 20 | 24  | 44   | 15 | 21  | 61 | 10 | 19  | 12   | 6    | 7    | 9   | 3PT%                | 5-23      | 21.7% |
|      |                       |   |       |       |      |       |    |     |      |    |     |    | Te | chn | ical | Foul | s::N | ONE | FT%                 | 18-25     | 72.0% |

|                  |                          |                           |               |      |     |       |    | 16 | CIIII | icai | rouis |
|------------------|--------------------------|---------------------------|---------------|------|-----|-------|----|----|-------|------|-------|
|                  | UVA                      | UNC                       | Points from   | IIVA | UNC |       |    | _  |       | _    |       |
| Biggest lead     | 4 (1 <sup>st</sup> 3:57) | 17 (3 <sup>rd</sup> 6:54) | Turnovers     | 18   | 24  | Perio |    |    |       |      | TOT   |
| Best Scoring Run | 8(1 <sup>st</sup> 3:57)  | 8(1 <sup>st</sup> 1:09)   | Paint         | 32   | 24  |       | -  |    |       | Ė    |       |
| Lead Changes     |                          | 3                         | Second Chance | 20   | 16  | UVA   | 16 | 4  | 14    | 18   | 52    |
| Times Tied       |                          | 4                         | Fast Breaks   | 4    | 8   | UNC   | 20 | 12 | 16    | 13   | 61    |
| Time with Lead   | 02:57                    | 34:48                     | Bench         | 6    | 12  | ONC   | 20 | 12 | 10    | 13   | 01    |

NC44

Official Basketball Box Score - Final Virginia at Duke 01/23/22 Cameron Indoor Stadum Durham 2021-22 Women's Basketball

Game Time: 6:00 Fl\
Game Duration: 1:51
Attendance: 2,126

| Virgin | nia - 48        |   | Re    | cord: 3- | 13 (0-6 | 5)  |    |     |     |     |     |      |      |      |        |      |                    |     |
|--------|-----------------|---|-------|----------|---------|-----|----|-----|-----|-----|-----|------|------|------|--------|------|--------------------|-----|
|        |                 | П |       | FG       | 3P      | FT  | Re | bou | nds | For | uls | TD   | AC.  | то   | ет     | Blo  | cks                | +/- |
| NO.    | Name            |   | Min   | M-A      | M-A     | M-A | OR | DR  | TOT | PF  | FD  | IF   | AS   | 10   | 31     | BS   | BA                 | +/- |
| 34     | London Clarkson | F | 24:28 | 1-1      | 0-0     | 1-2 | 2  | 3   | 5   | 5   | 1   | 3    | 1    | 3    | 1      | 0    | 0                  | 4   |
| 21     | Eleah Parker    | C | 17:08 | 2-9      | 0-0     | 0-0 | 5  | 6   | 11  | 1   | 0   | 4    | 1    | 2    | 1      | 0    | 3                  | -9  |
| 1      | Carole Miller   | G | 34:05 | 2-7      | 1-2     | 1-2 | 3  | 2   | 5   | 3   | 2   | 6    | 0    | 1    | 0      | 0    | 1                  | -6  |
| 2      | Taylor Valladay | G | 36:15 | 4-7      | 0-1     | 1-2 | 0  | 0   | 0   | 3   | 3   | 9    | 1    | 1    | 2      | 0    | 0                  | -10 |
| 23     | Amandine Toi    | G | 40:00 | 4-14     | 1-5     | 0-0 | 1  | 0   | 1   | 4   | 0   | 9    | 0    | 4    | 1      | 0    | 3                  | -9  |
| 14     | Kaydan Lawson   |   | 30:36 | 5-15     | 0-6     | 0-3 | 0  | 4   | 4   | 4   | 2   | 10   | 3    | 1    | 1      | 2    | 0                  | 6   |
| 44     | Mckenna Dale    |   | 13:17 | 3-7      | 1-3     | 0-0 | 3  | 0   | 3   | 0   | 0   | 7    | 1    | 0    | 1      | 0    | 0                  | -11 |
| 13     | Deja Bristol    |   | 04:11 | 0-0      | 0-0     | 0-0 | 0  | 0   | 0   | 1   | 0   | 0    | 0    | 0    | 0      | 0    | 0                  | -10 |
| Tean   | n               |   |       |          |         |     | 2  | 2   | 4   |     |     | 0    |      | 1    |        |      |                    |     |
| Tota   | ls              |   |       | 21-60    | 3-17    | 3-9 | 16 | 17  | 33  | 21  | 8   | 48   | 7    | 13   | 7      | 2    | 7                  | -9  |
|        |                 | _ |       |          |         |     |    |     |     |     | -   | Tech | nica | l Fo | uls: F | arke | er 4 <sup>th</sup> | 0:0 |

Shooting by Pt
1st FG% 2-15
3PT% 1-6
FT% 0-6
FT% 0-6
SPT% 2-6
FT% 1-2
3rd FG% 5-13
3PT% 0-3
FT% 1-3
3PT% 0-3
FT% 1-3
GM FG% 21-60
3PT% 3-7
FT% 3-0
Dead Ball Reb 13.3% 16.7% 0% 31.3% 33.3% 50% 38.5% 0.0% 25% 56.3% 0.0% 33.3% 35.0% 17.6% 33.3% ounds: 3,0

| Duke | - 57                |   | Re    | cord: 1 | 3-4 (4- | 3)    |    |     |      |    |     |    |    |      |      |     |       |     |
|------|---------------------|---|-------|---------|---------|-------|----|-----|------|----|-----|----|----|------|------|-----|-------|-----|
|      |                     |   |       | FG      | 3P      | FT    | Re | bou | ınds | Fo | uls | тп | ۸6 | то   | ет   | Blo | cks   | +/- |
| NO.  | Name                |   | Min   | M-A     | M-A     | M-A   | OR | DR  | TOT  | PF | FD  | '' | ۳3 | 10   | 31   | BS  | BA    | T/- |
| 24   | O. Akinbode-James   | F | 19:42 | 3-4     | 0-0     | 1-2   | 3  | 4   | 7    | 1  | 2   | 7  | 2  | 4    | 0    | 5   | 0     | 12  |
| 34   | Lexi Gordon         | F | 22:04 | 1-6     | 0-3     | 0-0   | 1  | 3   | 4    | 1  | 0   | 2  | 2  | 0    | 0    | 1   | 0     | 4   |
| 2    | Vanessa de Jesus    | G | 30:59 | 2-5     | 0-3     | 7-10  | 1  | 3   | 4    | 0  | 9   | 11 | 4  | 1    | 2    | 0   | 0     | 6   |
| 4    | Elizabeth Balogun   | G | 29:28 | 2-8     | 0-3     | 0-1   | 1  | 3   | 4    | 1  | 2   | 4  | 1  | 5    | 1    | 0   | 1     | 7   |
| 30   | Shayeann Day-Wilson | G | 32:26 | 6-12    | 0-2     | 1-3   | 0  | 1   | 1    | 2  | 5   | 13 | 3  | 3    | 3    | 0   | 0     | 6   |
| 25   | Jade Williams       |   | 20:10 | 3-4     | 0-0     | 1-2   | 2  | 3   | 5    | 0  | 1   | 7  | 1  | 2    | 1    | 1   | 1     | -3  |
| 31   | Nyah Green          |   | 22:30 | 3-3     | 2-2     | 0-0   | 0  | 3   | 3    | 3  | 1   | 8  | 0  | 3    | 0    | 0   | 0     | 7   |
| 33   | Jiselle Havas       |   | 16:35 | 2-4     | 1-1     | 0-0   | 2  | 0   | 2    | 0  | 0   | 5  | 1  | 0    | 0    | 0   | 0     | 6   |
| 13   | Lee Volker          |   | 06:06 | 0-0     | 0-0     | 0-0   | 0  | 0   | 0    | 0  | 0   | 0  | 0  | 0    | 0    | 0   | 0     | 0   |
| Tear | n                   |   |       |         |         |       | 1  | 5   | 6    |    |     | 0  |    | 1    |      |     |       |     |
| Tota | ls                  |   |       | 22-46   | 3-14    | 10-18 | 11 | 25  | 36   | 8  | 20  | 57 | 14 | 19   | 7    | 7   | 2     | 9   |
|      |                     |   |       |         |         |       |    |     |      |    |     |    |    | echr | ical | Fou | le: N | ONE |

|     | Shooti              | ng By P   | eriod       |
|-----|---------------------|-----------|-------------|
| +/- | 1st FG%             | 7-16      | 43.8%       |
| 12  | 3PT%                | 0-6       | 0.0%        |
| 4   | FT%                 | 0-1       | 0%          |
| 6   | 2 <sup>nd</sup> FG% | 7-11      | 63.6%       |
| 7   | 3PT%                | 1-2       | 50.0%       |
| 6   | FT%                 | 5-7       | 71.4%       |
| -3  | 3rd FG%             | 5-10      | 50.0%       |
| 7   | 3PT%                | 2-2       | 100.0%      |
| 6   | FT%                 | 0-0       | 0%          |
| ŏ   | 4th FG%             | 3-9       | 33.3%       |
| Ť   | 3PT%                | 0-4       | 0.0%        |
| 9   | FT%                 | 5-10      | 50%         |
|     | GM FG%              | 22-46     | 47.8%       |
| NE  | 3PT%                | 3-14      | 21.4%       |
|     | FT%                 | 10-18     | 55.6%       |
|     | Dead                | Ball Rebo | ounds: 4, 1 |

| UVA   DU   Points from   UVA   DU     Period by Period   Turnovers   15   11   1st 2nd 3rd | d Sc | arina |
|--|------|-------|
| Biggest lead 0 (1 st 10:00) 18 (3 rd 4:10) Turnovers 15 11 14st 2nd 2nd                    |      |       |
|  | 4th  | TOT   |
| Best Scoring Run 10 (4 th 2:33) 6 (1 st 7:39) Paint 28 28                                  | 1    |       |
| Lead Changes 0 Second Chance 14 11 UVA 5 13 11   | 19   | 48    |
| Times Tied 0 Fast Breaks 4 9 DU 14 20 12   | 1    | 57    |
| Time with Lead 00:00 38:46 Bench 17 20 DU 14 20 12   | 111  | 5/    |

NC44 Virginia - 37

NO. Name 34 London Clarkson

1 Carole Miller 2 Taylor Valladay 23 Amandine Toi 55 Mir McLean 44 McKenna Dale 3 Aaliyah Pitts 14 Kaydan Lawson 32 Nycerra Minnis 15 Annaliese Griffin

Florida State - 62

21 Eleah Parker 1 Carole Miller

1 1 2 2 0

0 0 0 0 0 7 25 6 7

41.7% 50.0% 0% 9.1% 0.0% 75% 22.2% 33.3% 0% 23.1% 0.0% 71.4% 24.4% 20.0% 65.0%

40.0% 0.0% 100% 31.3% 0.0% 80% 47.1% 33.3% 60% 42.9% 50.0% 0% 40.3% 25.0% 75.0%

1-11 0-2 3-4 2-9 1-3 0-2 3PT% FT% d FG%

FG% 3PT% FT% 5-12 1-2 0-0

3PT% FT%

1st FG%
3PT%
FT%
2nd FG%
3PT%
FT%
3rd FG%
3PT%
FT%
4th FG%
3PT%
FT%
GM FG%

3PT% FT%

FT% 0-2 th FG% 3-13 3PT% 0-3 FT% 10-14 GM FG% 11-45 3PT% 2-10 FT% 13-20 Dead Ball Rebo

Shooting By Period

6-15 0-2 2-2 5-16 0-3 4-5 8-17 1-3 3-5 6-14 2-4 0-0 25-62 3-12 9-12

|       |                  |   |       |          |           |       |    |     |      |    |     |    |     |     |    |     | Off | icials | bruc |
|-------|------------------|---|-------|----------|-----------|-------|----|-----|------|----|-----|----|-----|-----|----|-----|-----|--------|------|
| Virgi | nia Tech - 71    |   | R     | ecord: 1 | 15-5 (7-2 | )     |    |     |      |    |     |    |     |     |    |     |     |        |      |
|       |                  |   |       | FG       | 3P        | FT    | Re | bou | ınds | Fo | uls | ТР | 1   | то  | СТ | Blo | cks | +/-    | IГ   |
| NO    | Name             |   | Min   | M-A      | M-A       | M-A   | OR | DR  | TOT  | PF | FD  | '" | l~° | ١٠٠ | 31 | BS  | BA  | +/-    | 111  |
| 33    | Elizabeth Kitley | С | 08:11 | 2-5      | 0-0       | 2-2   | 2  | 3   | 5    | 0  | 2   | 6  | 3   | 0   | 0  | 2   | 0   | 10     | П    |
| 2     | Aisha Sheppard   | G | 31:52 | 6-11     | 5-9       | 3-3   | 0  | 5   | 5    | 2  | 4   | 20 | 3   | 4   | 1  | 0   | 1   | 17     | ıL   |
| 5     | Georgia Amoore   | G | 38:48 | 8-16     | 4-10      | 1-2   | 0  | 2   | 2    | 1  | 4   | 21 | 1   | 1   | 2  | 0   | 1   | 28     | 21   |
| 15    | Azana Baines     | G | 29:11 | 1-4      | 0-0       | 1-2   | 4  | 7   | 11   | 4  | 4   | 3  | 2   | 3   | 0  | 0   | 1   | 6      | Н    |
| 22    | Cayla King       | G | 19:58 | 2-6      | 2-6       | 0-0   | 1  | 1   | 2    | 2  | 0   | 6  | 1   | 0   | 1  | 1   | 0   | 13     | Ш    |
| 23    | Kayana Traylor   |   | 29:22 | 3-7      | 0-1       | 1-2   | 1  | 3   | 4    | 1  | 1   | 7  | 0   | 0   | 1  | 0   | 1   | 29     | 31   |
| 11    | D'asia Gregg     |   | 24:00 | 0-2      | 0-1       | 1-2   | 1  | 2   | 3    | 1  | 2   | 1  | 0   | 1   | 0  | 0   | 0   | 27     | П    |
| 24    | Emily Lytle      |   | 18:38 | 3-6      | 0-1       | 1-4   | 4  | 1   | 5    | 0  | 3   | 7  | 0   | 1   | 1  | 1   | 0   | 15     | Н.   |
| Tea   | m                |   |       |          |           |       | 1  | 0   | 1    |    |     | 0  |     | 0   |    |     |     |        | 41   |
| Tota  | als              |   |       | 25-57    | 11-28     | 10-17 | 14 | 24  | 38   | 11 | 20  | 71 | 10  | 10  | 6  | 4   | 4   | 29     | П    |

Technical Fouls: NON

|                   |     | ng By Pe | eriod |
|-------------------|-----|----------|-------|
| 1st F             | G%  | 8-16     | 50.0% |
| 3                 | PT% | 2-6      | 33.3% |
| F                 | т%  | 2-2      | 100%  |
| 2 <sup>nd</sup> F | G%  | 5-18     | 27.8% |
| 3                 | PT% | 1-10     | 10.0% |
| F                 | Т%  | 2-6      | 33.3% |
| 3rd F             | G%  | 8-14     | 57.1% |
| 3                 | PT% | 6-8      | 75.0% |
| F                 | т%  | 2-3      | 66.7% |
| 4 <sup>th</sup> F | G%  | 4-9      | 44.4% |
| 3                 | PT% | 2-4      | 50.0% |
| F                 | Т%  | 4-6      | 66.7% |
| GM F              | G%  | 25-57    | 43.9% |
| 3                 | PT% | 11-28    | 39.3% |
| F                 | т%  | 10-17    | 58.8% |

|   |       |          |       |     |    |     |      |    |     |    |    |      |      |      |        |     | FT%                 | 10-17        | 58.8%          |
|---|-------|----------|-------|-----|----|-----|------|----|-----|----|----|------|------|------|--------|-----|---------------------|--------------|----------------|
|   | р.    | cord: 3- | 44 (0 | 70  |    |     |      |    |     |    |    |      |      |      |        |     | Dead                | Ball Rebo    | ounds: 4, 0    |
|   | PCE   | FG       | 3P    | FT  | Re | bou | ınds | Fo | uls | I  |    |      |      | Blo  | cks    |     | Shooti              | ing By Pe    | eriod          |
|   | Min   | M-A      | M-A   | M-A | OR | DR  | TOT  | PF | FD  | TP | AS | то   | ST   | BS   | BA     | +/- | 1st FG%             | 3-10         | 30.0%          |
| F | 12:44 | 2-3      | 0-1   | 0-0 | 1  | 1   | 2    | 5  | 0   | 4  | 1  | 4    | 0    | 0    | 0      | -7  | 3PT%                | 2-3          | 66.7%          |
| C | 24:19 | 3-8      | 0-0   | 0-0 | 2  | 5   | 7    | 4  | 1   | 6  | 0  | 3    | 0    | 1    | 1      | -15 | FT%                 | 2-4          | 50%            |
| G | 28:13 | 0-4      | 0-0   | 0-0 | 0  | 1   | 1    | 3  | 1   | 0  | 0  | 2    | 0    | 0    | 1      | -26 | 2 <sup>nd</sup> FG% | 6-13         | 46.2%          |
| G | 36:11 | 2-6      | 0-0   | 4-6 | 0  | 2   | 2    | 1  | 3   | 8  | 4  | 6    | 1    | 0    | 1      | -28 | 3PT%                | 1-3          | 33.3%          |
| G | 40:00 | 5-12     | 3-5   | 0-0 | 0  | 2   | 2    | 1  | 1   | 13 | 0  | 0    | 1    | 0    | 0      | -29 | FT%                 | 0-0          | 0%             |
|   | 15:02 | 0-3      | 0-1   | 0-0 | 1  | 3   | 4    | 1  | 0   | 0  | 1  | 2    | 0    | 0    | 0      | -16 | 3rd FG%             | 5-14         | 35.7%          |
|   | 02:41 | 0-0      | 0-0   | 0-0 | 0  | 0   | 0    | 0  | 0   | 0  | 0  | 0    | 0    | 0    | 0      | -7  | 3PT%                | 0-1          | 0.0%           |
|   | 27:45 | 5-11     | 1-2   | 0-0 | 4  | 5   | 9    | 2  | 4   | 11 | 0  | 2    | 0    | 3    | 0      | -14 | FT%                 | 2-2          | 100%           |
|   | 06:04 | 0-2      | 0-0   | 0-0 | 1  | 0   | 1    | 2  | 1   | 0  | 0  | 0    | 0    | 0    | 1      | 0   | 4th FG%             | 3-12         | 25.0%          |
|   | 07:01 | 0-0      | 0-0   | 0-0 | 0  | 0   | 0    | 1  | 0   | 0  | 0  | 0    | 0    | 0    | 0      | -3  | 3PT%                | 1-2          | 50.0%          |
|   |       |          | _     | _   | 1  | 2   | 3    |    |     | 0  |    | 0    |      |      |        |     | FT%                 | 0-0          | 0%             |
|   |       | 17-49    | 4-9   | 4-6 | 10 | 21  | 31   | 20 | 11  | 42 | 6  | 19   | 2    | 4    | 4      | -29 | GM FG%<br>3PT%      | 17-49<br>4-9 | 34.7%<br>44.4% |
|   |       |          |       |     |    |     |      |    |     |    |    | Tech | nica | l Fo | uls: N | ONE | FT%                 | 4-6          | 66.7%          |
|   |       |          |       |     |    |     |      |    |     |    |    |      |      |      |        |     | Dead                | Rall Rebo    | unde: 0 (      |

| al Fouls: NONE | FT%  | 4-6      | 66     |
|----------------|------|----------|--------|
|                | Dood | Dall Dak | a a da |

|                  | VAT                       | UVA                      |
|------------------|---------------------------|--------------------------|
| Biggest lead     | 29 (4 <sup>th</sup> 6:52) | 3 (1 st 7:13)            |
| Best Scoring Run | 14 (3 rd 3:57)            | 5 (2 <sup>nd</sup> 5:31) |
| Lead Changes     | 4                         | ı                        |
| Times Tied       | 2                         | 2                        |
| Time with Lead   | 36:23                     | 02:16                    |

| oints from   | VAT | UVA | Peri | od b | у Ре | rioc | Sc  | oring |
|--------------|-----|-----|------|------|------|------|-----|-------|
| urnovers     | 23  | 7   |      | 1st  | 2nd  | 3rd  | 4th | TOT   |
| aint         | 22  | 22  | VAT  |      | 40   | ~4   |     | 74    |
| econd Chance | 9   | 7   | VAI  | 20   | 13   | 24   | 14  | /1    |
| ast Breaks   | 3   | 3   | UVA  | 40   | 40   | 40   | 7   | 40    |
| ench         | 15  | 11  | UVA  | 10   | 13   | 12   | l ′ | 42    |

| Florid | a State - 62       |   | Red   | ord: 10 |      |      |    |     |     |    |     |     |    |    |    |     |     |     |
|--------|--------------------|---|-------|---------|------|------|----|-----|-----|----|-----|-----|----|----|----|-----|-----|-----|
|        |                    |   |       | FG      | 3P   | FT   | Re | bou | nds | Fo | uls | ТР  | ۸. | то | ст | Blo | cks | +/- |
| NO.    | Name               |   | Min   | M-A     | M-A  | M-A  | OR | DR  | TOT | PF | FD  | 11- | AS | 10 | 31 | BS  | BA  | +/- |
| 14     | Erin Howard        | F | 23:30 | 3-7     | 0-3  | 0-0  | 2  | 1   | 3   | 3  | 0   | 6   | 2  | 1  | 3  | 0   | 1   | 5   |
| 32     | Valencia Myers     | F | 24:16 | 2-6     | 0-0  | 4-4  | 3  | 5   | 8   | 2  | 4   | 8   | 3  | 2  | 2  | 1   | 1   | 25  |
| 2      | Sammie Puisis      | G | 21:55 | 1-3     | 1-3  | 0-0  | 0  | 2   | 2   | 0  | 0   | 3   | 2  | 1  | 0  | 0   | 0   | 25  |
| 11     | O'Mariah Gordon    | G | 23:49 | 3-6     | 0-1  | 0-0  | 1  | 3   | 4   | 0  | 2   | 6   | 2  | 1  | 0  | 0   | 0   | 23  |
| 24     | Morgan Jones       | G | 23:58 | 7-15    | 0-0  | 2-4  | 2  | 5   | 7   | 0  | 5   | 16  | 0  | 2  | 2  | 3   | 1   | 17  |
| 4      | Sara Bejedi        |   | 16:11 | 2-5     | 0-2  | 0-0  | 0  | 1   | 1   | 2  | 2   | 4   | 4  | 2  | 1  | 0   | 0   | 2   |
| 0      | Bianca Jackson     |   | 17:24 | 3-4     | 2-2  | 0-0  | 0  | 0   | 0   | 1  | 0   | 8   | 1  | 2  | 0  | 0   | 0   | 15  |
| 10     | Kourtney Weber     |   | 10:17 | 0-2     | 0-0  | 2-2  | 0  | 0   | 0   | 1  | 2   | 2   | 0  | 0  | 0  | 0   | 0   | -3  |
| 21     | Makayla Timpson    |   | 18:17 | 4-9     | 0-0  | 1-2  | 5  | 0   | 5   | 1  | 2   | 9   | 0  | 3  | 0  | 0   | 2   | 20  |
| 1      | River Baldwin      |   | 08:39 | 0-3     | 0-0  | 0-0  | 0  | 1   | 1   | 1  | 0   | 0   | 0  | 0  | 0  | 0   | 2   | 0   |
| 5      | Mariana Valenzuela |   | 05:18 | 0-1     | 0-1  | 0-0  | 0  | 0   | 0   | 3  | 1   | 0   | 1  | 0  | 0  | 0   | 0   | 0   |
| 3      | Amaya Brown        |   | 03:13 | 0-1     | 0-0  | 0-0  | 0  | 1   | 1   | 0  | 0   | 0   | 0  | 0  | 0  | 0   | 0   | -2  |
| 33     | Izabela Nicoletti  |   | 03:13 | 0-0     | 0-0  | 0-0  | 0  | 1   | 1   | 1  | 0   | 0   | 0  | 1  | 0  | 0   | 0   | -2  |
| Tean   | n                  |   |       |         |      |      | 2  | 2   | 4   |    |     | 0   |    | 1  |    |     |     |     |
| Tota   | ls                 |   |       | 25-62   | 3-12 | 9-12 | 15 | 22  | 37  | 15 | 18  | 62  | 15 | 16 | 8  | 4   | 7   | 25  |

0-0

FG M-A 1-3 1-5 0-6 3-7 4-11 1-3 0-4 0-1 1-5 0-0 3P 0-0 0-0 0-2 0-0 2-6 0-0 0-2 0-0 0-0 0-0 FT M-A 3-6 0-0 0-0 0-0 5-8 2-2 1-2 2-2 0-0

F 30:41 C 11:48 G 23:57 G 26:26 G 37:33 21:01 19:32 03:15 19:24 03:56

Technical Fouls::NON

|                  | UVA                      | FSU                       | Points from   | ΠVΛ | FSU |       |     | _   |     | _   |     |
|------------------|--------------------------|---------------------------|---------------|-----|-----|-------|-----|-----|-----|-----|-----|
| Biggest lead     | 3 (1 <sup>st</sup> 5:22) | 31 (4 <sup>th</sup> 7:26) | Turnovers     | 8   | 25  | Perio |     |     |     |     |     |
|                  | ,                        | - ( -,                    | Turriovers    | _   | -   |       | 1st | 2nd | 3rd | 4th | TOT |
| Best Scoring Run | 5(15:5:22)               | 13(314 0:15)              | Paint         | 6   | 34  | UVA   | 11  | _   | 5   | 16  | 37  |
| Lead Changes     |                          | 5                         | Second Chance | 11  | 12  | UVA   |     | 3   | 3   | 10  | 31  |
| Times Tied       |                          | 3                         | Fast Breaks   | 9   | 10  | FSU   | 14  | 14  | 20  | 14  | 62  |
| Time with Lead   | 03:52                    | 33:04                     | Bench         | 14  | 23  | rsu   | 14  | 14  | 20  | 14  | 02  |

NO. Name

34 London Clarkson 21 Eleah Parker

21 Eleah Parker
1 Carole Miller
2 Taylor Valladay
23 Amandine Toi
14 Kaydan Lawson
44 Mckenna Dale
55 Mr McLean
13 Deja Bristol
3 Aaliyah Pitts
I eam

Virginia at Boston College

| /irgir | nia - 57        |   | Re    | cord: 3- | 16 (0-9 | )    |    |     |      |    |     |     |    |     |      |      |       |     |
|--------|-----------------|---|-------|----------|---------|------|----|-----|------|----|-----|-----|----|-----|------|------|-------|-----|
|        |                 |   |       | FG       | 3P      | FT   | Re | bou | ınds | Fo | uls | TP  | ۸. | то  | ст   | Blo  | cks   | +/- |
| NO.    | Name            |   | Min   | M-A      | M-A     | M-A  | OR | DR  | TOT  | PF | FD  | 11- | AS | 10  | 31   | BS   | BA    | +/- |
| 34     | London Clarkson | F | 11:18 | 1-3      | 0-0     | 0-0  | 2  | 1   | 3    | 5  | 2   | 2   | 1  | 1   | 0    | 0    | 0     | -6  |
| 1      | Carole Miller   | G | 33:10 | 2-7      | 0-2     | 1-2  | 2  | 7   | 9    | 3  | 2   | 5   | 1  | 2   | 0    | 0    | 0     | -3  |
| 2      | Taylor Valladay | G | 20:15 | 3-7      | 1-2     | 0-1  | 1  | 1   | 2    | 3  | 4   | 7   | 1  | 1   | 1    | 0    | 1     | -17 |
| 10     | Mir McLean      | G | 26:05 | 2-11     | 0-1     | 4-6  | 5  | 5   | 10   | 3  | 5   | 8   | 0  | 1   | 1    | 0    | 1     | -8  |
| 23     | Amandine Toi    | G | 38:19 | 2-9      | 0-5     | 0-0  | 0  | 2   | 2    | 4  | 0   | 4   | 2  | 6   | 2    | 0    | 1     | -5  |
| 14     | Kaydan Lawson   |   | 22:12 | 6-13     | 1-5     | 1-4  | 1  | 4   | 5    | 5  | 5   | 14  | 2  | 4   | 1    | 1    | 2     | 1   |
| 21     | Eleah Parker    |   | 25:09 | 4-6      | 0-0     | 0-0  | 4  | 4   | 8    | 4  | 0   | 8   | 1  | 2   | 0    | 2    | 0     | -3  |
| 3      | Aaliyah Pitts   |   | 02:07 | 0-1      | 0-0     | 0-0  | 0  | 0   | 0    | 0  | 0   | 0   | 0  | 0   | 0    | 0    | 0     | -2  |
| 44     | Mckenna Dale    |   | 19:29 | 3-4      | 3-3     | 0-0  | 1  | 2   | 3    | 2  | 1   | 9   | 0  | 5   | 0    | 1    | 0     | 2   |
| 13     | Deja Bristol    |   | 01:56 | 0-0      | 0-0     | 0-0  | 0  | 0   | 0    | 0  | 0   | 0   | 1  | 0   | 0    | 0    | 0     | 1   |
| Tear   | n               |   |       |          |         |      | 2  | 1   | 3    |    |     | 0   |    | 1   |      |      |       |     |
| Tota   | ıls             |   |       | 23-61    | 5-18    | 6-13 | 18 | 27  | 45   | 29 | 19  | 57  | 9  | 23  | 5    | 4    | 5     | -8  |
| _      |                 |   |       |          |         |      |    |     |      | _  |     |     | _  | oob | iool | East | lou:N | ONE |

|   |       |      |      | 2  | 1  | 3  |    |    | 0  |   | 1    |       |     |       |   |
|---|-------|------|------|----|----|----|----|----|----|---|------|-------|-----|-------|---|
| 3 | 23-61 | 5-18 | 6-13 | 18 | 27 | 45 | 29 | 19 | 57 | 9 | 23   | 5     | 4   | 5     |   |
|   |       |      |      |    |    |    |    |    |    | Т | echr | nical | Fou | ls::N | 0 |
|   |       |      |      |    |    |    |    |    |    |   |      |       |     |       |   |
|   |       |      |      |    |    |    |    |    |    |   |      |       |     |       |   |

| Shoot               | ing By Po | eriod  |
|---------------------|-----------|--------|
| 1 <sup>st</sup> FG% | 5-19      | 26.3%  |
| 3PT%                | 1-7       | 14.3%  |
| FT%                 | 4-9       | 44.4%  |
| 2 <sup>nd</sup> FG% | 8-13      | 61.5%  |
| 3PT%                | 2-4       | 50.0%  |
| FT%                 | 1-1       | 100%   |
| 3rd FG%             | 3-15      | 20.0%  |
| 3PT%                | 1-3       | 33.3%  |
| FT%                 | 0-1       | 0%     |
| 4th FG%             | 7-14      | 50.0%  |
| 3PT%                | 1-4       | 25.0%  |
| FT%                 | 1-2       | 50%    |
| GM FG%              | 23-61     | 37.7%  |
| 3PT%                | 5-18      | 27.8%  |
| ETW.                | 6 12      | 46 20/ |

| FT%  | 6-13      | 46.2%     |
|------|-----------|-----------|
| Dood | Pall Pake | undo: 4 0 |

|      | on College - 65   | _ | ne    | cord: 15 |      |       | _  | _   | _   | _  | _   | _  | _  | _  |    |     | _   |     |
|------|-------------------|---|-------|----------|------|-------|----|-----|-----|----|-----|----|----|----|----|-----|-----|-----|
|      |                   |   |       | FG       | 3P   | FT    | Re | bou | nds | Fo | uls | TP | ΔS | то | ST | Blo | cks | +/- |
| NO.  | Name              |   | Min   | M-A      | M-A  | M-A   | OR | DR  | TOT | PF | FD  |    | ~~ |    | ٠. | BS  | BA  | • / |
| 12   | Ally VanTimmeren  | П | 17:29 | 0-2      | 0-1  | 0-0   | 0  | 2   | 2   | 2  | 2   | 0  | 0  | 0  | 1  | 0   | 0   | 0   |
| 13   | Taylor Soule      | F | 35:02 | 2-10     | 0-1  | 6-10  | 3  | 4   | 7   | 2  | 12  | 10 | 4  | 3  | 3  | 0   | 1   | 10  |
| 5    | Maria Gakdeng     | С | 27:50 | 2-5      | 0-0  | 4-6   | 8  | 8   | 16  | 4  | 3   | 8  | 1  | 5  | 2  | 5   | 0   | 14  |
| 1    | Cameron Swartz    | G | 38:58 | 4-15     | 2-6  | 8-10  | 2  | 3   | 5   | 2  | 7   | 18 | 0  | 4  | 3  | 0   | 1   | 11  |
| 14   | Marnelle Garraud  | G | 36:33 | 3-12     | 3-10 | 5-6   | 1  | 2   | 3   | 4  | 3   | 14 | 4  | 1  | 0  | 0   | 0   | 13  |
| 10   | Makayla Dickens   |   | 17:44 | 2-7      | 2-6  | 3-3   | 1  | 1   | 2   | 2  | 1   | 9  | 0  | 2  | 0  | 0   | 1   | -1  |
| 2    | Kaylah Ivey       |   | 06:37 | 1-1      | 0-0  | 1-2   | 0  | 0   | 0   | 0  | 0   | 3  | 0  | 1  | 0  | 0   | 0   | -7  |
| 3    | Jaelyn Batts      |   | 12:58 | 0-1      | 0-0  | 1-2   | 1  | 1   | 2   | 2  | 1   | 1  | 0  | 0  | 1  | 0   | 0   | 1   |
| 0    | Dontavia Waggoner |   | 02:57 | 0-3      | 0-0  | 0-0   | 3  | 0   | 3   | 0  | 0   | 0  | 0  | 0  | 0  | 0   | 1   | -4  |
| 32   | Clara Ford        |   | 03:52 | 1-1      | 0-0  | 0-0   | 0  | 0   | 0   | 1  | 0   | 2  | 0  | 1  | 0  | 0   | 0   | 3   |
| Tear | n                 |   |       |          |      |       | 0  | 2   | 2   |    |     | 0  |    | 0  |    |     |     |     |
| Tota | ıls               |   |       | 15-57    | 7-24 | 28-39 | 19 | 23  | 42  | 19 | 29  | 65 | 9  | 17 | 10 | 5   | 4   | 8   |

| 1 | ຶ  | 17   | 10   | 5    | 4    | 8   |  |
|---|----|------|------|------|------|-----|--|
|   | Te | chni | ical | Foul | s::N | ONE |  |

| Shooti              | ng By Pe | eriod |
|---------------------|----------|-------|
| 1st FG%             | 3-12     | 25.0% |
| 3PT%                | 1-6      | 16.7% |
| FT%                 | 3-4      | 75%   |
| 2 <sup>nd</sup> FG% | 3-16     | 18.8% |
| 3PT%                | 2-6      | 33.3% |
| FT%                 | 7-12     | 58.3% |
| 3rd FG%             | 6-14     | 42.9% |
| 3PT%                | 2-6      | 33.3% |
| FT%                 | 10-11    | 90.9% |
| 4th FG%             | 3-15     | 20.0% |
| 3PT%                | 2-6      | 33.3% |
| FT%                 | 8-12     | 66.7% |
| GM FG%              | 15-57    | 26.3% |
| 3PT%                | 7-24     | 29.2% |
| FT%                 | 28-39    | 71.8% |

| ical Fouls::NONE | 3 |
|------------------|---|
|                  | _ |

|                  | UVA                       | BC                       | Points from   | UVA | ВС | -    |      |      |      | _   | _    |
|------------------|---------------------------|--------------------------|---------------|-----|----|------|------|------|------|-----|------|
| Biggest lead     | 12 (2 <sup>nd</sup> 1:55) | 0 (4th 7:40)             |               |     |    | Peri | od b | y Pe | riod | Sco | ring |
| Diggest lead     | 12 (2 1:55)               | 9 (4** 7:10)             | Turnovers     | 13  | 19 |      | 1st  | 2nd  | 3rd  | 4th | TOT  |
| Best Scoring Run | 7(1 <sup>st</sup> 4:02)   | 10(3 <sup>rd</sup> 6:27) | Paint         | 30  | 10 | +    | 1    | _    | -    | 40  |      |
| Lead Changes     | 4                         |                          | Second Chance | 9   | 15 | UVA  | 15   | 19   | /    | 16  | 57   |
| Times Tied       | 3                         |                          | Fast Breaks   | 14  | 9  | вс   | 10   | 45   | 24   | 40  | 65   |
| Time with Lead   | 18:10                     | 17:35                    | Bench         | 31  | 15 | ВС   | 10   | 15   | 24   | 10  | 60   |
|                  |                           |                          |               |     |    |      |      |      |      |     |      |

Official Basketball Box Score - Final Clemson at Virginia 02/06/22 John Paul Jones Arena, Charlottesville Virginia vs Clemson Women's Basketball

Game Time: 4:00 FM Game Duration: 2:06 Attendance: 1,796

| Clem | son - 59             | R     | ecord: 8 | -15 (2- | 10)   |    |     |     |    |     |     |    |      |      |      |       |     |
|------|----------------------|-------|----------|---------|-------|----|-----|-----|----|-----|-----|----|------|------|------|-------|-----|
|      |                      |       | FG       | 3P      | FT    | Re | bou | nds | Fo | uls | ΤP  | ۸0 | то   | ет   | Blo  | cks   | +/- |
| NO.  | Name                 | Min   | M-A      | M-A     | M-A   | OR | DR  | TOT | PF | FD  | 11- | ~  | 10   | 31   | BS   | BA    | T/- |
| 5    | Amari Robinson F     | 32:40 | 2-10     | 0-1     | 1-2   | 3  | 3   | 6   | 3  | 2   | 5   | 1  | 3    | 0    | 0    | 1     | 7   |
| 12   | Hannah Hank C        | 23:20 | 3-7      | 3-6     | 0-0   | 0  | 1   | 1   | 3  | 2   | 9   | 0  | 2    | 1    | 0    | 0     | 6   |
| 00   | Delicia Washington G | 34:58 | 7-15     | 2-4     | 7-8   | 1  | 6   | 7   | 3  | 10  | 23  | 1  | 2    | 2    | 0    | 1     | 2   |
| 2    | Daisha Bradford G    | 37:22 | 3-10     | 1-4     | 2-2   | 1  | 6   | 7   | 4  | 2   | 9   | 4  | 3    | 2    | 2    | 0     | 4   |
| 30   | Madi Ott G           | 25:41 | 0-4      | 0-3     | 2-2   | 0  | 2   | 2   | 3  | 2   | 2   | 1  | 1    | 1    | 0    | 0     | 3   |
| 15   | Kionna Gaines        | 14:49 | 1-2      | 0-0     | 1-2   | 0  | 1   | 1   | 0  | 2   | 3   | 0  | 0    | 0    | 0    | 0     | 4   |
| 1    | Eno Inyang           | 16:02 | 4-7      | 0-0     | 0-1   | 3  | 2   | 5   | 5  | 2   | 8   | 0  | 4    | 0    | 1    | 1     | -3  |
| 4    | Weronika Hipp        | 04:13 | 0-1      | 0-0     | 0-0   | 1  | 0   | 1   | 0  | 0   | 0   | 1  | 0    | 0    | 0    | 1     | -2  |
| 3    | MaKayla Elmore       | 07:58 | 0-2      | 0-2     | 0-0   | 0  | 0   | 0   | 0  | 0   | 0   | 1  | 1    | 1    | 0    | 0     | -2  |
| 25   | Sydney Standifer     | 02:57 | 0-0      | 0-0     | 0-0   | 0  | 0   | 0   | 0  | 0   | 0   | 0  | 0    | 0    | 0    | 0     | 1   |
| Tear | n                    |       |          |         |       | 4  | 4   | 8   |    |     | 0   |    | 0    |      |      |       |     |
| Tota | ls                   |       | 20-58    | 6-20    | 13-17 | 13 | 25  | 38  | 21 | 22  | 59  | 9  | 16   | 7    | 3    | 4     | 4   |
|      |                      |       |          |         |       |    |     |     |    |     |     | Т  | echr | ical | Foul | ls: N | ONE |
|      |                      |       |          |         |       |    |     |     |    |     |     |    |      |      |      |       |     |

|   |   | R     | ecord: 8 | -15 (2- | 10)   |     |      |     |     |     |      |    |     |       |     |         |      |                     |           |             |
|---|---|-------|----------|---------|-------|-----|------|-----|-----|-----|------|----|-----|-------|-----|---------|------|---------------------|-----------|-------------|
|   |   |       | FG       | 3P      | FT    | Re  | bou  | nds | Fo  | uls | ТР   | 1  | то  | СТ    | Blo | cks     | +/-  | Shooti              | ng By P   | eriod       |
|   |   | Min   | M-A      | M-A     | M-A   | OR  | DR   | TOT | PF  | FD  | יין  | AS | 10  | 31    | BS  | BA      | +/-  | 1st FG%             | 4-18      | 22.2%       |
|   | F | 32:40 | 2-10     | 0-1     | 1-2   | 3   | 3    | 6   | 3   | 2   | 5    | 1  | 3   | 0     | 0   | 1       | 7    | 3PT%                | 2-7       | 28.6%       |
|   | С | 23:20 | 3-7      | 3-6     | 0-0   | 0   | 1    | 1   | 3   | 2   | 9    | 0  | 2   | 1     | 0   | 0       | 6    | FT%                 | 2-2       | 100%        |
| 1 | G | 34:58 | 7-15     | 2-4     | 7-8   | 1   | 6    | 7   | 3   | 10  | 23   | 1  | 2   | 2     | 0   | 1       | 2    | 2 <sup>nd</sup> FG% | 4-16      | 25.0%       |
|   | G | 37:22 | 3-10     | 1-4     | 2-2   | 1   | 6    | 7   | 4   | 2   | 9    | 4  | 3   | 2     | 2   | 0       | 4    | 3PT%                | 1-8       | 12.5%       |
|   | G | 25:41 | 0-4      | 0-3     | 2-2   | 0   | 2    | 2   | 3   | 2   | 2    | 1  | 1   | 1     | 0   | 0       | 3    | FT%                 | 3-5       | 60%         |
|   |   | 14:49 | 1-2      | 0-0     | 1-2   | 0   | 1    | 1   | 0   | 2   | 3    | 0  | 0   | 0     | 0   | 0       | 4    | 3rd FG%             | 7-17      | 41.2%       |
|   |   | 16:02 | 4-7      | 0-0     | 0-1   | 3   | 2    | 5   | 5   | 2   | 8    | 0  | 4   | 0     | 1   | 1       | -3   | 3PT%                | 1-3       | 33.3%       |
|   |   | 04:13 | 0-1      | 0-0     | 0-0   | 1   | 0    | 1   | 0   | 0   | 0    | 1  | 0   | 0     | 0   | 1       | -2   | FT%                 | 0-0       | 0%          |
|   |   | 07:58 | 0-2      | 0-2     | 0-0   | 0   | 0    | 0   | 0   | 0   | 0    | 1  | 1   | 1     | 0   | 0       | -2   | 4th FG%             | 5-7       | 71.4%       |
|   |   | 02:57 | 0-0      | 0-0     | 0-0   | 0   | 0    | 0   | 0   | 0   | 0    | 0  | 0   | 0     | 0   | 0       | 1    | 3PT%                | 2-2       | 100.0%      |
|   |   |       |          |         |       | 4   | 4    | 8   |     |     | 0    | П  | 0   |       |     |         |      | FT%                 | 8-10      | 80%         |
|   |   |       | 20-58    | 6-20    | 13-17 | 13  | 25   | 38  | 21  | 22  | 59   | 9  | 16  | 7     | 3   | 4       | 4    | GM FG%              | 20-58     | 34.5%       |
|   |   |       | 20 00    | 0 20    | 10 11 | 10  |      |     |     |     | 00   | _  | _   | امما  | _   | la . NI | ONE  | 3PT%                | 6-20      | 30.0%       |
|   |   |       |          |         |       |     |      |     |     |     |      | ٠. | ecm | iicai | rou | 15: 14  | OINE | FT%                 | 13-17     | 76.5%       |
|   |   | R     | ecord: 3 | -17 (0- | 10)   |     |      |     |     |     |      |    |     |       |     |         |      | Dead                | Ball Rebo | ounds: 0, 0 |
|   |   |       | FG       | 3P      | FT    | Rel | ooui | nds | Fou | ıls | тр   | 40 | то  | СТ    | Blo | cks     | +/-  | Shooti              | ng By P   | eriod       |
|   |   | Min   | M-A      | M-A     | M-A   | OR  | DR   | тот | PF  | FD  | וייי | AS | 10  | 91    | BS  | BA      | +/-  | 1st FG%             | 5-10      | 50.0%       |

| Virgir | nia - 55          | R     | ecord: 3 | -17 (0- | 10)  |    |     |      |    |     |    |    |     |      |     |        |     |
|--------|-------------------|-------|----------|---------|------|----|-----|------|----|-----|----|----|-----|------|-----|--------|-----|
|        |                   |       | FG       | 3P      | FT   | Re | bou | ınds | Fo | uls | TP | 40 | то  | СТ   | Blo | cks    | +/- |
| NO.    | Name              | Min   | M-A      | M-A     | M-A  | OR | DR  | TOT  | PF | FD  | IP | AS | 10  | 31   | BS  | BA     | +/- |
| 34     | London Clarkson F | 24:50 | 1-4      | 0-0     | 3-6  | 4  | 3   | 7    | 2  | 4   | 5  | 0  | 2   | 3    | 0   | 0      | -6  |
| 1      | Carole Miller C   | 27:38 | 3-8      | 0-3     | 2-4  | 1  | 3   | 4    | 3  | 3   | 8  | 1  | 2   | 0    | 0   | 1      | -10 |
| 2      | Taylor Valladay 0 | 34:02 | 3-10     | 1-4     | 1-2  | 1  | 6   | 7    | 1  | 2   | 8  | 4  | 2   | 0    | 0   | 2      | -4  |
| 10     | Mir McLean 0      | 21:00 | 5-8      | 0-1     | 1-4  | 4  | 1   | 5    | 4  | 2   | 11 | 0  | 1   | 1    | 0   | 0      | 2   |
| 23     | Amandine Toi      | 32:24 | 4-14     | 2-9     | 1-2  | 0  | 2   | 2    | 5  | 3   | 11 | 2  | 2   | 0    | 0   | 0      | 5   |
| 21     | Eleah Parker      | 23:09 | 3-8      | 0-0     | 1-6  | 7  | 5   | 12   | 1  | 6   | 7  | 0  | 2   | 4    | 3   | 0      | -1  |
| 14     | Kaydan Lawson     | 17:17 | 0-2      | 0-2     | 0-2  | 2  | 3   | 5    | 5  | 1   | 0  | 2  | 3   | 0    | 1   | 0      | -5  |
| 44     | Mckenna Dale      | 16:26 | 2-4      | 1-3     | 0-0  | 0  | 5   | 5    | 1  | 0   | 5  | 1  | 3   | 0    | 0   | 0      | 1   |
| 13     | Deja Bristol      | 01:57 | 0-0      | 0-0     | 0-0  | 0  | 0   | 0    | 0  | 0   | 0  | 0  | 0   | 0    | 0   | 0      | -2  |
| 3      | Aaliyah Pitts     | 01:17 | 0-0      | 0-0     | 0-0  | 0  | 0   | 0    | 0  | 0   | 0  | 0  | 0   | 0    | 0   | 0      | 0   |
| Lear   | n                 |       |          |         |      | 1  | 1   | 2    |    |     | 0  |    | U   |      |     |        |     |
| Tota   | ıls               |       | 21-58    | 4-22    | 9-26 | 20 | 29  | 49   | 22 | 21  | 55 | 10 | 17  | 8    | 4   | 3      | -4  |
|        |                   |       |          |         |      |    |     |      |    |     |    |    | ech | nica | For | ıle: N | ONE |

|                  | CLM           | UVA                       | Points from   | CI M | UVA | D    |     | n . |     | 0.  |     |
|------------------|---------------|---------------------------|---------------|------|-----|------|-----|-----|-----|-----|-----|
| Biggest lead     | e (4 St 0.42) | 12 (3 <sup>rd</sup> 7:15) |               | -    |     | Peri |     |     |     |     |     |
|                  |               |                           |               | 13   | 13  |      | 1st | 2nd | 3rd | 4th | TOT |
| Best Scoring Run | 6 (4 th 9:02) | 13 (1 st 1:25)            | Paint         | 26   | 34  |      |     |     |     |     |     |
| Lead Changes     |               | 2                         | Second Chance | 13   | 20  | CLM  | 12  | 12  | 15  | 20  | 59  |
| Times Tied       |               | 3                         | Fast Breaks   | 7    | 7   | UVA  | 45  | 10  | 4.0 | 40  | 55  |
| Time with Lead   | 05:22         | 31:40                     | Bench         | 11   | 12  | UVA  | 15  | 18  | 10  | 12  | 55  |

| -/- | 1st FG%             | 5-10     | 50.0%       |
|-----|---------------------|----------|-------------|
| -6  | 3PT%                | 1-6      | 16.7%       |
| 10  | FT%                 | 4-8      | 50%         |
| 4   | 2 <sup>nd</sup> FG% | 7-17     | 41.2%       |
| 2   | 3PT%                | 3-7      | 42.9%       |
| 5   | FT%                 | 1-6      | 16.7%       |
| -1  | 3rd FG%             | 4-13     | 30.8%       |
| -5  | 3PT%                | 0-4      | 0.0%        |
| 1   | FT%                 | 2-8      | 25%         |
| -2  | 4th FG%             | 5-18     | 27.8%       |
| 0   | 3PT%                | 0-5      | 0.0%        |
|     | FT%                 | 2-4      | 50%         |
|     | GM FG%              | 21-58    | 36.2%       |
| -4  | 3PT%                | 4-22     | 18.2%       |
| NE  | FT%                 | 9-26     | 34.6%       |
|     | Dead                | Ball Reb | ounds: 9, 0 |

## Official Basketball Box Score - Final **Syracuse at Virginia** 02/08/22 John Paul Jones Arena, Charlottesville Virginia vs Syracuse Women's Basketball

Game Time: 6:00 PM Game Duration: 1:57 Attendance: 1,556

| racuse - 77        |   | Re    | ecord: 1 | 10-12 (3 | 3-9)  |    |     |      |    |     |     |      |       |       |       |       |        |         |            |       |
|--------------------|---|-------|----------|----------|-------|----|-----|------|----|-----|-----|------|-------|-------|-------|-------|--------|---------|------------|-------|
|                    |   |       | FG       | 3P       | FT    | Re | bou | ınds | Fo | uls | T-D | T40  | то    | CT.   | Blo   | ocks  | +/-    | Shoo    | oting By F | eriod |
| O. Name            |   | Min   | M-A      | M-A      | M-A   | OR | DR  | TOT  | PF | FD  | IIP | AS   | 10    | 31    | BS    | BA    | */-    | 1st FG% | 9-18       | 50.0% |
| Alaysia Styles     | F | 35:00 | 3-12     | 0-4      | 2-2   | 2  | 2   | 4    | 5  | 1   | 8   | 2    | 1     | 3     | 0     | 2     | 15     | 3PT%    |            | 40.0% |
| 5 Teisha Hyman     | G | 40:00 | 3-8      | 0-1      | 7-8   | 4  | 4   | 8    | 2  | 6   | 13  | 5    | 4     | 2     | 0     | 0     | 7      | FT%     |            | 0%    |
| Naie Murray        | G | 40:00 | 8-11     | 5-7      | 3-6   | 0  | 2   | 2    | 1  | 7   | 24  | 1    | 3     | 4     | 0     | 0     | 7      | 2nd FG% | 3-13       | 23.1% |
| 2 Chrislyn Carr    | G | 37:28 | 2-7      | 0-3      | 10-10 | 0  | 3   | 3    | 3  | 5   | 14  | 2    | 3     | 1     | 1     | 1     | 9      | 3PT%    |            | 0.0%  |
| 3 Christianna Carr | G | 23:08 | 3-12     | 2-8      | 2-2   | 0  | 4   | 4    | 4  | 3   | 10  | 1    | 2     | 0     | 0     | 0     | -4     | FT%     |            | 77.8% |
| 5 Alaina Rice      |   | 24:24 | 3-7      | 0-3      | 2-3   | 4  | 4   | 8    | 1  | 2   | 8   | 0    | 3     | 2     | 0     | 0     | 1      | 3rd FG% |            | 37.5% |
| am                 |   |       |          |          |       | 0  | 2   | 2    |    |     | 0   |      | 1     |       |       |       | $\neg$ | 3PT%    |            | 28.6% |
| otals              |   |       | 22-57    | 7-26     | 26-31 | 10 | 21  | 31   | 16 | 24  | 77  | 11   | 17    | 12    | 1     | 3     | 7      | FT%     |            | 50%   |
|                    | _ |       |          | 1        |       | -  |     |      |    |     | _   | _    |       |       | _     | . th  |        | 4th FG% |            | 40.0% |
|                    |   |       |          |          |       |    |     |      |    |     | Tec | hnic | al Fo | ouls: | . Car | T 4 " | 0:00   | 3PT%    | % 1-4      | 25.0% |
|                    |   |       |          |          |       |    |     |      |    |     |     |      |       |       |       |       |        | FT%     | 16-16      | 100%  |

| H-  |                 | 3110011      | ny by Fi | illou |
|-----|-----------------|--------------|----------|-------|
| -/- | 15              | t FG%        | 9-18     | 50.0% |
| 15  | Ш               | 3PT%         | 4-10     | 40.0% |
| 7   | Ш               | FT%          | 0-0      | 0%    |
| 7   | 2 <sup>n</sup>  | d FG%        | 3-13     | 23.1% |
| 9   | Ш               | 3PT%         | 0-5      | 0.0%  |
| 4   |                 | FT%          | 7-9      | 77.8% |
| 1   | 310             | FG%          | 6-16     | 37.5% |
|     | Ш               | 3PT%         | 2-7      | 28.6% |
| 7   | Ш               | FT%          | 3-6      | 50%   |
| /   | 4 <sup>th</sup> | FG%          | 4-10     | 40.0% |
| :00 |                 | 3PT%         | 1-4      | 25.0% |
|     |                 | FT%          | 16-16    | 100%  |
|     | GI              | <b>∥FG</b> % | 22-57    | 38.6% |
|     | 1               | 3PT%         | 7-26     | 26.9% |

| gir | nia - 70        |   | Re    | ecord: 3 | -18 (0- | 11)   |    |     |      |    |     |      |       |      |       |       |                  |        |                 |         |         |       |
|-----|-----------------|---|-------|----------|---------|-------|----|-----|------|----|-----|------|-------|------|-------|-------|------------------|--------|-----------------|---------|---------|-------|
| Т   |                 |   |       | FG       | 3P      | FT    | Re | bou | ınds | Fo | uls | T.D. | 40    | то   | ОТ    | Blo   | cks              | +/-    |                 | Shootii | ng By P | eriod |
| 0.  | Name            |   | Min   | M-A      | M-A     | M-A   | OR | DR  | TOT  | PF | FD  | ''   | ۳۵    | ١٠٠  | 31    | BS    | BA               | -/-    | 1 <sup>st</sup> | FG%     | 4-13    | 30.8% |
| 4   | London Clarkson | F | 17:27 | 3-4      | 0-0     | 1-1   | 0  | 3   | 3    | 4  | 3   | 7    | 0     | 5    | 0     | 0     | 0                | -11    | 1               | 3PT%    | 1-3     | 33.3% |
| 1   | Carole Miller   | G | 24:33 | 0-3      | 0-1     | 2-2   | 0  | 5   | 5    | 3  | 1   | 2    | 0     | 1    | 0     | 1     | 0                | -6     | _               | FT%     | 3-4     | 75%   |
| 2   | Taylor Valladay | G | 34:24 | 2-5      | 0-2     | 0-0   | 0  | 2   | 2    | 4  | 1   | 4    | 10    | 4    | 2     | 0     | 0                | -10    | 2 <sup>nc</sup> | FG%     | 6-12    | 50.0% |
| 0   | Mir McLean      | G | 22:42 | 8-12     | 0-0     | 4-5   | 1  | 3   | 4    | 4  | 4   | 20   | 2     | 1    | 3     | 0     | 1                | -11    |                 | 3PT%    | 1-4     | 25.0% |
| :3  | Amandine Toi    | G | 40:00 | 6-13     | 4-8     | 2-2   | 1  | 1   | 2    | 4  | 1   | 18   | 4     | 4    | 0     | 0     | 0                | -7     |                 | FT%     | 1-1     | 100%  |
| :1  | Eleah Parker    |   | 11:45 | 2-5      | 0-0     | 0-0   | 0  | 4   | 4    | 0  | 0   | 4    | 0     | 2    | 0     | 1     | 0                | -5     | 3rd             | FG%     | 6-15    | 40.0% |
| 4   | Kaydan Lawson   |   | 25:03 | 3-4      | 1-1     | 2-4   | 2  | 4   | 6    | 4  | 3   | 9    | 5     | 3    | 3     | 0     | 0                | 3      | 1               | 3PT%    | 1-3     | 33.3% |
| 3   | Aalivah Pitts   |   | 00:37 | 0-1      | 0-0     | 0-0   | 0  | 0   | 0    | 0  | 0   | 0    | 0     | 0    | 0     | 0     | 0                | -4     | _               | FT%     | 1-1     | 100%  |
| 4   | Mckenna Dale    |   | 21:00 | 2-7      | 2-4     | 0-0   | 2  | 4   | 6    | 1  | 2   | 6    | 1     | 1    | 2     | 1     | 0                | 12     | 4 <sup>th</sup> | ,-      | 10-14   | 71.4% |
| 3   | Deia Bristol    |   | 02:29 | 0-0      | 0-0     | 0-0   | 0  | 0   | 0    | 1  | 0   | 0    | 0     | 0    | 0     | 0     | 0                | 4      |                 | 3PT%    | 4-6     | 66.7% |
| ar  | m '             |   |       |          |         |       | 1  | 0   | 1    | -  |     | 0    | -     | 0    |       |       |                  | $\neg$ |                 | FT%     | 6-8     | 75%   |
|     | als             |   |       | 26-54    | 7-16    | 11-14 | 7  | 26  | 33   | 25 | 15  | 70   | 22    | 21   | 10    | 3     | -1               | -7     | GM              | 1FG%    | 26-54   | 48.1% |
| _   |                 |   |       | 2001     | , 10    |       | _  |     | -    | 20 |     |      |       |      |       | _     |                  |        | 1               | 3PT%    | 7-16    | 43.8% |
|     |                 |   |       |          |         |       |    |     |      |    | Te  | chni | cal F | ouls | s: Va | llada | y 4 <sup>u</sup> | 1:44   |                 | FT%     | 11-14   | 78.6% |

Dead Ball Rebounds: 3, 0

| SYR                       | UVA                       | Points from  | SVD   | IIV/A   | Davi  |   | D.   | -11  | 0  |   |
|---------------------------|---------------------------|--|---|---|---|---|--|--|--|---|
| 40 /2 rd e-2e)            | 0 /4 St 40-00)            |  |   |   |   |   |  |  |  |   |
|                           |                           |  | 9   | 10  |   | 1st   | 2nd  | 3rd  | 4th  | TOT   |
| 11 (3 <sup>rd</sup> 6:36) | 7 (2 <sup>nd</sup> 2:03)  | Paint  | 18  | 34  |   |   |  |  |  |   |
| (                         | )                         | Second Chance  | 11  | 4   | SYR   | 22  | 13   | 17   | 25   | 77  |
| 1                         | 1                         | Fast Breaks  | 15  | 18  |   | 40  |  |  |  | 70  |
| 38:13                     | 00:00                     | Bench  | 8   | 19  | UVA   | 12  | 14   | 14   | 30   | 70  |
|                           | 11 (3 <sup>rd</sup> 6:36) | 19 (3 <sup>rd</sup> 6:36) 0 (1 <sup>st</sup> 10:00)<br>11 (3 <sup>rd</sup> 6:36) 7 (2 <sup>rd</sup> 2:03)<br>0 | 19 (3 <sup>rd</sup> 6:36) 0 (1 <sup>st</sup> 10:00) 11 (3 <sup>rd</sup> 6:36) 7 (2 <sup>rd</sup> 2:03)  0 Points from Turnovers Paint Second Chance Fast Breaks | 19 (3 <sup>rd</sup> 6:36) 0 (1 <sup>st</sup> 10:00)<br>11 (3 <sup>rd</sup> 6:36) 7 (2 <sup>rd</sup> 2:03)<br>0 Paint 18<br>Second Chance 11<br>Fast Breaks 15 | 19 (3 <sup>rd</sup> 6:36) 0 (1 <sup>st</sup> 10:00) Turnovers 9 10 11 (3 <sup>rd</sup> 6:36) 7 (2 <sup>rd</sup> 2:03) Paint 18 34 Second Chance 1 1 4 Fast Breaks 15 18 | 19 (3 rd 6:36)   0 (1st 10:00)   Points from   SYR UVA   Turnovers   9   10   11 (3 rd 6:36)   7 (2 rd 2:03)   Paint   18   34   Second Chance   11   4   Fast Breaks   15   18   INA | 19 (3 nd 6:36)   0 (1 nd 10:00)   11 (3 nd 6:36)   7 (2 nd 2:03)   Points from   SYR   UVA   Period to   11 (3 nd 6:36)   7 (2 nd 2:03)   Paint   18   3 nd   14   Second Chance   11   4   SyR   22   14   Second Chance   15   18   SyR   22   14   Syr   22   14   Syr   22   14   Syr   22   14   Syr   22   Syr   24   S | 19 (3 rd 6:36)   0 (1 st 10:00)   Points from   SYR   UMA     Points from   SYR   UMA   Point   Strom   SYR   UMA   Point   Strom   SYR   UMA   Point   Strom   Strom   SYR   UMA   Point   Strom   Strom   SYR   UMA   Point   Strom   Stro | 19 (3 nd 6:36)   0 (1 st 10:00)   11 (3 nd 6:36)   7 (2 nd 2:03)   12 (3 nd 6:36)   7 (2 nd 2:03)   14 (3 nd 6:36)   7 (2 nd 2:03)   14 (3 nd 6:36)   15 (2 nd 6:36)   15 (2 nd 6:36)   15 (3 nd 6:36)   15 (3 nd 6:36)   15 (3 nd 6:36)   15 (3 nd 6:36)   16 (3 n | Points from   SVR   UVA   Period Svc   UVA   Period by Period Svc   Period Svc |



## Official Basketball Box Score - Final Virginia at Wake Forest 02/13/22 LJVM Colseum, Winston-Salem 2021-22 Women's Basketball

Officials: Bruce Morris, Linda Miles, Bobby Ray

| g    | nia - 53        |   | 110   | cord: 3- | 3P      | FT    | n. | L  | nds | <b>F</b> - | uls |    |    |     |      | Blo  | -1   |     | $\overline{}$  | Chasti | ng By Pe  | -11     |
|------|-----------------|---|-------|----------|---------|-------|----|----|-----|------------|-----|----|----|-----|------|------|------|-----|----------------|--------|-----------|---------|
|      |                 |   |       |          | -       |       |    |    |     |            | -   | TP | AS | то  | ST   |      |      | +/- |                |        |           |         |
| NO.  | Name            |   | Min   | M-A      | M-A     | M-A   | OR | DR | TOT | PF         | FD  |    |    |     |      | BS   | BA   |     | 151            | FG%    | 6-18      | 33.39   |
| 34   | London Clarkson | F | 32:05 | 3-10     | 0-0     | 5-6   | 2  | 5  | 7   | 4          | 6   | 11 | 1  | 2   | 0    | 0    | 1    | -22 |                | 3PT%   | 0-3       | 0.0     |
| 1    | Carole Miller   | G | 34:08 | 2-9      | 1-3     | 1-2   | 2  | 3  | 5   | 3          | 1   | 6  | 0  | 3   | 0    | 0    | 1    | -6  |                | FT%    | 0-0       | 09      |
| 2    | Taylor Valladay | G | 35:08 | 3-14     | 0-4     | 4-4   | 1  | 3  | 4   | 4          | 6   | 10 | 4  | 6   | 2    | 0    | 2    | -10 | 2 <sup>n</sup> | d FG%  | 6-17      | 35.39   |
| 10   | Mir McLean      | G | 35:14 | 5-12     | 0-1     | 1-2   | 5  | 6  | 11  | 4          | 5   | 11 | 0  | 1   | 3    | 0    | 1    | -4  |                | 3PT%   | 2-6       | 33.39   |
| 23   | Amandine Toi    | G | 37:46 | 3-12     | 2-10    | 1-2   | 0  | 2  | 2   | 3          | 2   | 9  | 2  | 3   | 3    | 0    | 0    | -15 |                | FT%    | 3-4       | 759     |
| 14   | Kaydan Lawson   |   | 07:58 | 0-1      | 0-1     | 0-0   | 0  | 1  | 1   | 0          | 0   | 0  | 2  | 0   | 0    | 0    | 0    | -14 | 3rc            | FG%    | 5-17      | 29.49   |
| 21   | Eleah Parker    |   | 12:41 | 3-4      | 0-0     | 0-0   | 1  | 1  | 2   | 0          | 1   | 6  | 0  | 2   | 0    | 3    | 0    | -4  | Γ              | 3PT%   | 1-4       | 25.09   |
| 44   | Mckenna Dale    |   | 05:00 | 0-0      | 0-0     | 0-0   | 0  | 1  | 1   | 0          | 0   | 0  | 0  | 0   | 0    | 0    | 0    | 0   |                | FT%    | 5-6       | 83.39   |
| Tean | n               |   |       |          |         |       | 2  | 1  | 3   |            |     | 0  |    | 0   |      |      |      |     | 4th            | FG%    | 2-10      | 20.09   |
| Tota | ls              |   |       | 19-62    | 3-19    | 12-16 | 13 | 23 | 36  | 18         | 21  | 53 | 9  | 17  | 8    | 3    | 5    | -15 | 1              | 3PT%   | 0-6       | 0.0     |
|      |                 |   |       |          |         |       |    |    |     |            |     |    | Te | chn | ical | Foul | s::N | ONE |                | FT%    | 4-6       | 66.79   |
|      |                 |   |       |          |         |       |    |    |     |            |     |    |    |     |      |      |      |     | GI             | /I FG% | 19-62     | 30.69   |
|      |                 |   |       |          |         |       |    |    |     |            |     |    |    |     |      |      |      |     |                | 3PT%   | 3-19      | 15.89   |
|      |                 |   |       |          |         |       |    |    |     |            |     |    |    |     |      |      |      |     |                | FT%    | 12-16     | 75.09   |
|      |                 |   |       |          |         |       |    |    |     |            |     |    |    |     |      |      |      |     | -              | Dead   | Ball Rebo | unds: 8 |
| Vako | Forest - 68     |   | Rec   | cord: 13 | L12 (3. | 11)   |    |    |     |            |     |    |    |     |      |      |      |     |                |        |           |         |

| /ake l       | Forest - 68        |   | Re    | cord: 13 | 3-12 (3- | 11)   |    |     |      |    |     |    |    |     |           |      |      |     | _  |        |           |       |
|--------------|--------------------|---|-------|----------|----------|-------|----|-----|------|----|-----|----|----|-----|-----------|------|------|-----|----|--------|-----------|-------|
|              |                    |   |       | FG       | 3P       | FT    | Re | bou | ınds | Fo | uls | TD | 40 | то  | <b>CT</b> | Blo  | cks  | +/- | ΙГ | Shooti | ng By Pe  | riod  |
| NO.          | Name               |   | Min   | M-A      | M-A      | M-A   | OR | DR  | TOT  | PF | FD  | IP | AS | 10  | 31        | BS   | BA   | +/- | 1  | st FG% | 8-13      | 61.5  |
| 14           | Niyah Becker       | F | 31:30 | 3-9      | 0-1      | 5-10  | 4  | 3   | 7    | 0  | 6   | 11 | 4  | 3   | 1         | 1    | 1    | 21  |    | 3PT%   | 3-5       | 60.0  |
| 20           | Olivia Summiel     | F | 38:11 | 5-8      | 2-4      | 2-2   | 2  | 1   | 3    | 3  | 1   | 14 | 2  | 2   | 0         | 1    | 0    | 17  |    | FT%    | 2-4       | 50    |
| 23           | Christina Morra    | F | 13:38 | 3-6      | 0-0      | 2-2   | 0  | 1   | 1    | 3  | 2   | 8  | 0  | 1   | 0         | 0    | 0    | -7  | 2  | nd FG% | 7-17      | 41.2  |
| 2            | Kaia Harrison      | G | 09:26 | 0-1      | 0-0      | 0-0   | 0  | 0   | 0    | 3  | 0   | 0  | 1  | 2   | 0         | 0    | 0    | 2   | Ш  | 3PT%   | 1-8       | 12.5  |
| 24           | Jewel Spear        | G | 37:49 | 5-12     | 2-7      | 5-5   | 0  | 3   | 3    | 3  | 4   | 17 | 3  | 4   | 1         | 1    | 1    | 15  | Ш  | FT%    | 0-0       |       |
| 21           | Elise Williams     |   | 30:34 | 2-5      | 0-1      | 4-4   | 0  | 6   | 6    | 3  | 2   | 8  | 5  | 3   | 3         | 1    | 0    | 13  | 3  | rd FG% | 2-7       | 28.   |
| 25           | Demeara Hinds      |   | 14:39 | 0-1      | 0-0      | 0-0   | 2  | 3   | 5    | 4  | 1   | 0  | 1  | 2   | 1         | 1    | 1    | 4   | Ш  | 3PT%   | 0-0       | 0.    |
| 32 .         | Alexandria Scruggs |   | 20:34 | 5-7      | 0-1      | 0-0   | 0  | 4   | 4    | 2  | 2   | 10 | 0  | 1   | 0         | 0    | 0    | 13  |    | FT%    | 8-9       | 88.   |
| 0            | Alyssa Andrews     |   | 02:36 | 0-1      | 0-1      | 0-0   | 0  | 0   | 0    | 0  | 0   | 0  | 1  | 0   | 0         | 0    | 0    | -1  | 4  | th FG% | 6-14      | 42.9  |
| 11           | Raegyn Conley      |   | 01:03 | 0-1      | 0-1      | 0-0   | 0  | 0   | 0    | 0  | 0   | 0  | 0  | 0   | 0         | 0    | 0    | -2  | П  | 3PT%   | 0-3       | 0.0   |
| Team         | 1                  |   |       |          |          |       | 0  | 5   | 5    |    |     | 0  |    | 0   |           |      |      |     | Ш  | FT%    | 8-10      | 80    |
| <b>Total</b> | s                  |   |       | 23-51    | 4-16     | 18-23 | 8  | 26  | 34   | 21 | 18  | 68 | 17 | 18  | 6         | 5    | 3    | 15  | d  | M FG%  | 23-51     | 45.1  |
|              |                    |   |       |          |          |       |    |     |      |    |     |    | Te | chn | ical      | Foul | s::N | ONE | 1  | 3PT%   | 4-16      | 25.0  |
|              |                    |   |       |          |          |       |    |     |      |    |     |    |    |     |           |      |      |     |    | FT%    | 18-23     | 78.3  |
|              |                    |   |       |          |          |       |    |     |      |    |     |    |    |     |           |      |      |     | -  | Dead   | Ball Rebo | unds: |

|                  | UVA                      | Wake F                    |               |     |        |        |      |      |      |      |     |
|------------------|--------------------------|---------------------------|---------------|-----|--------|--------|------|------|------|------|-----|
|                  | _                        |                           | Points from   | UVA | Wake F | Perio  | i by | Peri | od S | nooe | ina |
| Biggest lead     | 3 (3 <sup>rd</sup> 2:39) | 15 (4 <sup>th</sup> 1:13) | Turnovers     | 15  | 17     |        |      |      |      |      | TOT |
| Best Scoring Run | 13(3 <sup>rd</sup> 5:34) | 10(4 <sup>th</sup> 7:59)  | Paint         | 30  | 24     |        |      |      |      | Ė    |     |
| Lead Changes     |                          | 4                         | Second Chance | 9   | 6      | UVA    | 12   | 17   | 16   | 8    | 53  |
| Times Tied       |                          | 5                         | Fast Breaks   | 3   | 12     | Wake F | 0.1  | 45   | 12   | 00   | 68  |
| Time with Lead   | 02:30                    | 33:09                     | Bench         | 6   | 18     | wake r | 21   | 15   | 12   | 20   | 08  |
|                  |                          |                           |               |     |        |        |      |      |      |      | _   |



## 2021-22 Virginia Women's Basketball Combined Team Statistics All games

Page 1/1 **as of Feb 13, 2022** 

**Game Records** 

| Record         | Overall | Home | Away | Neutral |
|----------------|---------|------|------|---------|
| ALL GAMES      | 3-19    | 1-9  | 2-10 | 0-0     |
| CONFERENCE     | 0-12    | 0-4  | 0-8  | 0-0     |
| NON-CONFERENCE | 3-7     | 1-5  | 2-2  | 0-0     |

| Score by Periods |     |     |     |     |    |      |
|------------------|-----|-----|-----|-----|----|------|
| Team             | 1st | 2nd | 3rd | 4th | ОТ | тот  |
| Virginia         | 295 | 291 | 261 | 333 | 0  | 1180 |
| Opponents        | 356 | 336 | 368 | 389 | 0  | 1449 |

**Team Box Score** 

| NI - | DI                    |       |        |      | Total    |      | 3-Poi    | nt   | F-Thre  | ow   |     | Rebo | ounds | ;    |     |    |     |     |     |     |      |      |
|------|-----------------------|-------|--------|------|----------|------|----------|------|---------|------|-----|------|-------|------|-----|----|-----|-----|-----|-----|------|------|
| NO.  | Player                | GP-GS | MIN    | AVG  | FG-FGA   | FG%  | 3FG-3FGA | 3FG% | FT-FTA  | FT%  | OFF | DEF  | тот   | AVG  | PF  | DQ | Α   | то  | BLK | STL | PTS  | AVG  |
| 20   | TAYLOR, Camryn        | 12-12 | 325:58 | 27.2 | 60-149   | .403 | 2-11     | .182 | 32-43   | .744 | 25  | 48   | 73    | 6.1  | 38  | 2  | 14  | 34  | 5   | 15  | 154  | 12.8 |
| 23   | TOI, Amandine         | 22-22 | 809:33 | 36.8 | 104-277  | .375 | 42-141   | .298 | 17-28   | .607 | 11  | 38   | 49    | 2.2  | 60  | 2  | 53  | 83  | 5   | 28  | 267  | 12.1 |
| 10   | MCLEAN, Mir           | 6-4   | 153:48 | 25.6 | 26-57    | .456 | 1-5      | .200 | 15-25   | .600 | 21  | 22   | 43    | 7.2  | 21  | 0  | 2   | 13  | 4   | 8   | 68   | 11.3 |
| 2    | VALLADAY, Taylor      | 21-21 | 637:31 | 30.4 | 60-166   | .361 | 5-26     | .192 | 46-72   | .639 | 15  | 53   | 68    | 3.2  | 45  | 2  | 76  | 62  | 0   | 28  | 171  | 8.1  |
| 1    | MILLER, Carole        | 22-22 | 594:23 | 27.0 | 42-128   | .328 | 15-46    | .326 | 25-36   | .694 | 23  | 46   | 69    | 3.1  | 44  | 0  | 20  | 33  | 8   | 8   | 124  | 5.6  |
| 21   | PARKER, Eleah         | 21-11 | 375:16 | 17.9 | 53-108   | .491 | 0-0      | .000 | 8-23    | .348 | 37  | 80   | 117   | 5.6  | 36  | 1  | 14  | 36  | 36  | 10  | 114  | 5.4  |
| 14   | LAWSON, Kaydan        | 21-1  | 463:24 | 22.1 | 40-133   | .301 | 9-53     | .170 | 17-34   | .500 | 29  | 72   | 101   | 4.8  | 58  | 3  | 37  | 38  | 9   | 20  | 106  | 5.0  |
| 34   | CLARKSON, London      | 22-16 | 506:21 | 23.0 | 31-74    | .419 | 0-2      | .000 | 24-50   | .480 | 34  | 53   | 87    | 4.0  | 73  | 6  | 23  | 58  | 10  | 14  | 86   | 3.9  |
| 44   | DALE, Mckenna         | 22-0  | 253:38 | 11.5 | 19-77    | .247 | 12-49    | .245 | 4-6     | .667 | 20  | 28   | 48    | 2.2  | 22  | 0  | 12  | 19  | 2   | 11  | 54   | 2.5  |
| 5    | STOJSAVLJEVIC, Tihana | 2-0   | 16:47  | 8.4  | 2-5      | .400 | 0-0      | .000 | 0-1     | .000 | 2   | 5    | 7     | 3.5  | 3   | 0  | 1   | 2   | 1   | 0   | 4    | 2.0  |
| 12   | JEFFERSON, Meg        | 13-1  | 100:37 | 7.7  | 8-24     | .333 | 0-0      | .000 | 4-6     | .667 | 5   | 10   | 15    | 1.2  | 13  | 0  | 2   | 7   | 0   | 4   | 20   | 1.5  |
| 3    | PITTS, Aaliyah        | 16-0  | 86:48  | 5.4  | 2-16     | .125 | 0-3      | .000 | 4-7     | .571 | 4   | 3    | 7     | 0.4  | 8   | 0  | 1   | 6   | 0   | 4   | 8    | 0.5  |
| 13   | BRISTOL, Deja         | 13-0  | 61:40  | 4.7  | 2-10     | .200 | 0-0      | .000 | 0-2     | .000 | 5   | 4    | 9     | 0.7  | 6   | 0  | 2   | 2   | 0   | 1   | 4    | 0.3  |
| 32   | MINNIS, Nycerra       | 1-0   | 03:56  | 3.9  | 0-0      | .000 | 0-0      | .000 | 0-0     | .000 | 0   | 0    | 0     | 0.0  | 0   | 0  | 0   | 0   | 1   | 0   | 0    | 0.0  |
| 15   | GRIFFIN, Annaliese    | 3-0   | 10:20  | 3.4  | 0-2      | .000 | 0-1      | .000 | 0-2     | .000 | 1   | 2    | 3     | 1.0  | 3   | 0  | 0   | 1   | 0   | 0   | 0    | 0.0  |
| Tea  | m                     |       |        |      |          |      |          |      |         |      | 38  | 40   | 78    |      |     |    |     | 19  |     |     |      |      |
| Tot  | al                    | 22    | 4400   |      | 449-1226 | .366 | 86-337   | .255 | 196-335 | .585 | 270 | 504  | 774   | 35.2 | 430 | 16 | 257 | 413 | 81  | 151 | 1180 | 53.6 |
| Op   | ponents               | 22    | 4400   |      | 490-1206 | .406 | 136-405  | .336 | 333-459 | .725 | 258 | 558  | 816   | 37.1 | 356 | 4  | 279 | 359 | 84  | 178 | 1449 | 65.9 |

**Team Statistics** 

|                        | UVA      | OPF      |
|------------------------|----------|----------|
| Scoring                | 1180     | 1449     |
| Points per game        | 53.6     | 65.9     |
| Scoring margin         | -12.2    | -        |
| Field goals-att        | 449-1226 | 490-1206 |
| Field goal pct         | .366     | .406     |
| 3 point fg-att         | 86-337   | 136-405  |
| 3-point FG pct         | .255     | .336     |
| 3-pt FG made per game  | 3.9      | 6.2      |
| Free throws-att        | 196-335  | 333-459  |
| Free throw pct         | .585     | .725     |
| F-Throws made per game | 8.9      | 15.1     |
| Rebounds               | 774      | 816      |
| Rebounds per game      | 35.2     | 37.1     |
| Rebounding margin      | -1.9     | -        |
| Assists                | 257      | 279      |
| Assists per game       | 11.7     | 12.7     |
| Turnovers              | 413      | 359      |
| Turnovers per game     | 18.8     | 16.3     |
| Turnover margin        | -2.5     | -        |
| Assist/turnover ratio  | 0.6      | 0.8      |
| Steals                 | 151      | 178      |
| Steals per game        | 6.9      | 8.1      |
| Blocks                 | 81       | 84       |
| Blocks per game        | 3.7      | 3.8      |
| Winning streak         | 0        | -        |
| Home win streak        | 0        | -        |
| Attendance             | 16083    | 21926    |
| Home games-Avg/Game    | 10-1608  | 12-1827  |
| Neutral site-Avg/Game  | -        | 0-0      |

**Team Results** 

| Date       | Opponent             |   | Score | Att. |
|------------|----------------------|---|-------|------|
| 11/09/2021 | at James Madison     | L | 69-84 | 3766 |
| 11/14/2021 | Southern California  | L | 48-65 | 1385 |
| 11/17/2021 | UCF                  | L | 38-59 | 1432 |
| 11/21/2021 | at UCLA              | L | 57-69 | 1077 |
| 11/23/2021 | at Cal St. Fullerton | W | 60-48 | 283  |
| 11/26/2021 | Rhode Island         | L | 70-80 | 1498 |
| 11/28/2021 | Richmond             | L | 65-74 | 1670 |
| 12/02/2021 | William & Mary       | W | 60-44 | 1555 |
| 12/05/2021 | at George Washington | W | 62-53 | 364  |
| 12/07/2021 | American             | L | 56-69 | 1441 |
| 12/19/2021 | at NC State          | L | 55-82 | 4564 |
| 01/09/2022 | at Georgia Tech      | L | 31-67 | 1841 |
| 01/13/2022 | NC State             | L | 43-66 | 1969 |
| 01/18/2022 | at Virginia Tech     | L | 52-69 | 1518 |
| 01/20/2022 | at North Carolina    | L | 52-61 | 1513 |
| 01/23/2022 | at Duke              | L | 48-57 | 2126 |
| 01/27/2022 | Virginia Tech        | L | 42-71 | 1779 |
| 01/30/2022 | at Florida St.       | L | 37-62 | 2144 |
| 02/03/2022 | at Boston College    | L | 57-65 | 736  |
| 02/06/2022 | Clemson              | L | 55-59 | 1798 |
| 02/08/2022 | Syracuse             | L | 70-77 | 1556 |
| 02/13/2022 | at Wake Forest       | L | 53-68 | 1994 |





## 2021-22 Virginia Women's Basketball Season Box Score In Conference games

Page 1/1 **as of Feb 13, 2022** 

## **Game Records**

| Record         | Overall | Home | Away | Neutral |
|----------------|---------|------|------|---------|
| ALL GAMES      | 0-12    | 0-4  | 0-8  | 0-0     |
| CONFERENCE     | 0-12    | 0-4  | 0-8  | 0-0     |
| NON-CONFERENCE | 0-0     | 0-0  | 0-0  | 0-0     |

## **Team Box Score**

| NI. | Diaman             |       |        |      | Tota    | ı    | 3-Poir   | nt   | F-Thr   | ow    |     | Rebo | unds | ;    |     |    |     |     |     |     |     |      |
|-----|--------------------|-------|--------|------|---------|------|----------|------|---------|-------|-----|------|------|------|-----|----|-----|-----|-----|-----|-----|------|
| NO. | Player             | GP-GS | MIN    | AVG  | FG-FGA  | FG%  | 3FG-3FGA | 3FG% | FT-FTA  | FT%   | OFF | DEF  | TOT  | AVG  | PF  | DQ | Α   | то  | BLK | STL | PTS | AVG  |
| 23  | TOI, Amandine      | 12-12 | 452:02 | 37.7 | 54-160  | .338 | 26-83    | .313 | 7-10    | .700  | 3   | 20   | 23   | 1.9  | 36  | 1  | 25  | 42  | 1   | 16  | 141 | 11.8 |
| 10  | MCLEAN, Mir        | 6-4   | 153:48 | 25.6 | 26-57   | .456 | 1-5      | .200 | 15-25   | .600  | 21  | 22   | 43   | 7.2  | 21  | 0  | 2   | 13  | 4   | 8   | 68  | 11.3 |
| 2   | VALLADAY, Taylor   | 11-11 | 346:52 | 31.5 | 38-98   | .388 | 3-17     | .176 | 25-36   | .694  | 8   | 30   | 38   | 3.5  | 23  | 1  | 36  | 33  | 0   | 12  | 104 | 9.5  |
| 21  | PARKER, Eleah      | 11-6  | 226:29 | 20.6 | 32-70   | .457 | 0-0      | .000 | 3-8     | .375  | 24  | 44   | 68   | 6.2  | 22  | 0  | 5   | 23  | 28  | 7   | 67  | 6.1  |
| 20  | TAYLOR, Camryn     | 2-2   | 53:13  | 26.6 | 4-23    | .174 | 1-4      | .250 | 3-4     | .750  | 2   | 7    | 9    | 4.5  | 8   | 0  | 1   | 4   | 1   | 2   | 12  | 6.0  |
| 14  | LAWSON, Kaydan     | 12-1  | 274:14 | 22.9 | 23-80   | .288 | 4-30     | .133 | 7-19    | .368  | 20  | 41   | 61   | 5.1  | 38  | 3  | 22  | 26  | 5   | 14  | 57  | 4.8  |
| 34  | CLARKSON, London   | 12-11 | 289:29 | 24.1 | 18-42   | .429 | 0-1      | .000 | 17-29   | .586  | 22  | 32   | 54   | 4.5  | 45  | 4  | 12  | 40  | 6   | 6   | 53  | 4.4  |
| 1   | MILLER, Carole     | 12-12 | 336:35 | 28.0 | 17-69   | .246 | 5-20     | .250 | 11-18   | .611  | 11  | 29   | 40   | 3.3  | 29  | 0  | 4   | 22  | 4   | 2   | 50  | 4.2  |
| 44  | DALE, Mckenna      | 12-0  | 143:36 | 12.0 | 13-43   | .302 | 8-25     | .320 | 2-2     | 1.000 | 12  | 19   | 31   | 2.6  | 11  | 0  | 5   | 13  | 2   | 6   | 36  | 3.0  |
| 12  | JEFFERSON, Meg     | 4-1   | 37:54  | 9.5  | 3-8     | .375 | 0-0      | .000 | 0-0     | .000  | 2   | 4    | 6    | 1.5  | 4   | 0  | 0   | 3   | 0   | 0   | 6   | 1.5  |
| 3   | PITTS, Aaliyah     | 9-0   | 45:60  | 5.1  | 0-8     | .000 | 0-3      | .000 | 1-2     | .500  | 2   | 1    | 3    | 0.3  | 4   | 0  | 0   | 2   | 0   | 0   | 1   | 0.1  |
| 13  | BRISTOL, Deja      | 8-0   | 32:18  | 4.0  | 0-4     | .000 | 0-0      | .000 | 0-0     | .000  | 2   | 2    | 4    | 0.5  | 5   | 0  | 1   | 0   | 0   | 0   | 0   | 0.0  |
| 32  | MINNIS, Nycerra    | 1-0   | 03:56  | 3.9  | 0-0     | .000 | 0-0      | .000 | 0-0     | .000  | 0   | 0    | 0    | 0.0  | 0   | 0  | 0   | 0   | 1   | 0   | 0   | 0.0  |
| 15  | GRIFFIN, Annaliese | 2-0   | 03:34  | 1.8  | 0-0     | .000 | 0-0      | .000 | 0-0     | .000  | 0   | 1    | 1    | 0.5  | 0   | 0  | 0   | 0   | 0   | 0   | 0   | 0.0  |
| Tea | ım                 |       |        |      |         |      |          |      |         |       | 25  | 24   | 49   |      |     |    |     | 9   |     |     |     |      |
| Tot | al                 | 12    | 2400   |      | 228-662 | .344 | 48-188   | .255 | 91-153  | .595  | 154 | 276  | 430  | 35.8 | 246 | 9  | 113 | 230 | 52  | 73  | 595 | 49.6 |
| Op  | ponents            | 12    | 2400   |      | 271-684 | .396 | 71-242   | .293 | 191-257 | .743  | 161 | 294  | 455  | 37.9 | 176 | 2  | 154 | 172 | 58  | 99  | 804 | 67.0 |

## **Score by Periods**

| Team      | 1st | 2nd | 3rd | 4th | ОТ | TOT |
|-----------|-----|-----|-----|-----|----|-----|
| Virginia  | 151 | 139 | 127 | 178 | 0  | 595 |
| Opponents | 192 | 183 | 215 | 214 | 0  | 804 |



## 2021-22 Virginia Women's Basketball Points-rebounds-assists All games

Page 1/2 as of Feb 13, 2022

|                      |            | _     |   | 1          | 2          | 3          | 5          | 10         | 12         | 13         | 14         | 15         | 20         | 21         |
|----------------------|------------|-------|---|------------|------------|------------|------------|------------|------------|------------|------------|------------|------------|------------|
| Opponent             | Date       | Score |   | MILLER,CAR | VALLADAY,T | PITTS,AALI | STOJSAVLJE | MCLEAN,MIR | JEFFERSON, | BRISTOL,DE | LAWSON,KAY | GRIFFIN,AN | TAYLOR,CAM | PARKER,ELE |
| at James Madison     | 11/09/2021 | 69-84 | L | 14-3-2     | 4-3-6      | 0-0-0      | 2-4-1      | DNP        | 2-0-0      | DNP        | DNP        | DNP        | 27-7-2     | 12-9-0     |
| Southern California  | 11/14/2021 | 48-65 | L | 6-3-1      | 9-1-3      | DNP        | 2-3-0      | DNP        | 6-4-0      | DNP        | 5-9-3      | DNP        | 6-5-0      | 0-4-0      |
| UCF                  | 11/17/2021 | 38-59 | L | 3-3-1      | 0-3-2      | DNP        | DNP        | DNP        | 3-0-0      | 2-0-0      | 3-4-1      | DNP        | 10-4-2     | 5-4-1      |
| at UCLA              | 11/21/2021 | 57-69 | L | 14-4-1     | 10-1-5     | 2-0-0      | DNP        | DNP        | 1-0-1      | DNP        | 2-1-1      | DNP        | 12-6-0     | 6-6-1      |
| at Cal St. Fullerton | 11/23/2021 | 60-48 | W | 6-3-3      | 5-4-1      | 0-1-1      | DNP        | DNP        | 0-2-1      | DNP        | 5-3-1      | DNP        | 17-9-1     | 6-12-1     |
| Rhode Island         | 11/26/2021 | 70-80 | L | 3-0-2      | 10-6-6     | 0-1-0      | DNP        | DNP        | 0-0-0      | 0-2-1      | 5-1-2      | DNP        | 22-6-1     | 7-4-1      |
| Richmond             | 11/28/2021 | 65-74 | L | 6-8-3      | 7-2-3      | DNP        | DNP        | DNP        | 2-1-0      | DNP        | 10-6-2     | DNP        | 14-9-2     | 0-0-0      |
| William & Mary       | 12/02/2021 | 60-44 | W | 7-2-2      | 3-1-4      | 0-0-0      | DNP        | DNP        | 0-2-0      | 2-2-0      | 2-4-4      | 0-2-0      | 14-12-3    | 2-4-1      |
| at George Washington | 12/05/2021 | 62-53 | W | 9-2-0      | 13-1-5     | 2-0-0      | DNP        | DNP        | DNP        | 0-1-0      | 10-8-1     | DNP        | 9-2-2      | 1-3-3      |
| American             | 12/07/2021 | 56-69 | L | 6-1-1      | 6-8-5      | 3-2-0      | DNP        | DNP        | 0-0-0      | 0-0-0      | 7-4-0      | DNP        | 11-4-0     | 8-3-1      |
| at NC State          | 12/19/2021 | 55-82 | L | 3-2-0      | 11-1-3     | 0-0-0      | DNP        | DNP        | 0-0-0      | DNP        | 10-6-2     | DNP        | 6-5-1      | 4-1-1      |
| at Georgia Tech      | 01/09/2022 | 31-67 | L | 8-2-1      | DNP        | 0-3-0      | DNP        | DNP        | 6-5-0      | 0-1-0      | 2-4-1      | 0-0-0      | DNP        | DNP        |
| NC State             | 01/13/2022 | 43-66 | L | 3-2-0      | 7-4-0      | 0-0-0      | DNP        | DNP        | DNP        | 0-0-0      | 2-1-0      | DNP        | 6-4-0      | 6-9-1      |
| at Virginia Tech     | 01/18/2022 | 52-69 | L | 7-4-0      | 16-6-6     | DNP        | DNP        | DNP        | 0-0-0      | DNP        | 2-5-1      | DNP        | DNP        | 12-6-0     |
| at North Carolina    | 01/20/2022 | 52-61 | L | 2-0-0      | 18-8-2     | 0-0-0      | DNP        | DNP        | 0-1-0      | 0-2-0      | 4-14-2     | DNP        | DNP        | 8-6-1      |
| at Duke              | 01/23/2022 | 48-57 | L | 6-5-0      | 9-0-1      | DNP        | DNP        | DNP        | DNP        | 0-0-0      | 10-4-3     | DNP        | DNP        | 4-11-1     |
| Virginia Tech        | 01/27/2022 | 42-71 | L | 0-1-0      | 8-2-4      | 0-0-0      | DNP        | 11-9-0     | DNP        | 0-1-0      | 0-4-1      | DNP        | DNP        | 6-7-0      |
| at Florida St.       | 01/30/2022 | 37-62 | L | 0-1-1      | 6-2-1      | 1-0-0      | DNP        | 7-4-0      | DNP        | DNP        | 4-6-1      | 0-1-0      | DNP        | 2-2-0      |
| at Boston College    | 02/03/2022 | 57-65 | L | 5-9-1      | 7-2-1      | 0-0-0      | DNP        | 8-10-0     | DNP        | 0-0-1      | 14-5-2     | DNP        | DNP        | 8-8-1      |
| Clemson              | 02/06/2022 | 55-59 | L | 8-4-1      | 8-7-4      | 0-0-0      | DNP        | 11-5-0     | DNP        | 0-0-0      | 0-5-2      | DNP        | DNP        | 7-12-0     |
| Syracuse             | 02/08/2022 | 70-77 | L | 2-5-0      | 4-2-10     | 0-0-0      | DNP        | 20-4-2     | DNP        | 0-0-0      | 9-6-5      | DNP        | DNP        | 4-4-0      |
| at Wake Forest       | 02/13/2022 | 53-68 | L | 6-5-0      | 10-4-4     | DNP        | DNP        | 11-11-0    | DNP        | DNP        | 0-1-2      | DNP        | DNP        | 6-2-0      |



## 2021-22 Virginia Women's Basketball Points-rebounds-assists All games

Page 2/2 as of Feb 13, 2022

|                      |            | _     |   | 23         | 32         | 34         | 44         |
|----------------------|------------|-------|---|------------|------------|------------|------------|
| Opponent             | Date       | Score |   | TOI,AMANDI | MINNIS,NYC | CLARKSON,L | DALE,MCKEN |
| at James Madison     | 11/09/2021 | 69-84 | L | 4-3-2      | DNP        | 4-1-1      | 0-2-1      |
| Southern California  | 11/14/2021 | 48-65 | L | 4-5-2      | DNP        | 8-6-2      | 2-0-1      |
| UCF                  | 11/17/2021 | 38-59 | L | 7-1-4      | DNP        | 5-2-1      | 0-1-0      |
| at UCLA              | 11/21/2021 | 57-69 | L | 10-3-2     | DNP        | 0-1-1      | 0-1-1      |
| at Cal St. Fullerton | 11/23/2021 | 60-48 | W | 20-5-3     | DNP        | 1-2-0      | 0-0-2      |
| Rhode Island         | 11/26/2021 | 70-80 | L | 17-1-3     | DNP        | 0-3-1      | 6-1-1      |
| Richmond             | 11/28/2021 | 65-74 | L | 20-3-2     | DNP        | 0-2-3      | 6-7-0      |
| William & Mary       | 12/02/2021 | 60-44 | W | 18-2-2     | DNP        | 10-5-1     | 2-4-0      |
| at George Washington | 12/05/2021 | 62-53 | W | 14-1-3     | DNP        | 2-4-0      | 2-1-0      |
| American             | 12/07/2021 | 56-69 | L | 12-2-5     | DNP        | 3-7-1      | 0-0-1      |
| at NC State          | 12/19/2021 | 55-82 | L | 20-4-1     | DNP        | 1-1-0      | 0-1-0      |
| at Georgia Tech      | 01/09/2022 | 31-67 | L | 8-1-3      | DNP        | 4-3-2      | 3-5-1      |
| NC State             | 01/13/2022 | 43-66 | L | 14-2-4     | DNP        | 3-5-1      | 2-1-0      |
| at Virginia Tech     | 01/18/2022 | 52-69 | L | 15-1-2     | DNP        | 0-6-2      | 0-0-0      |
| at North Carolina    | 01/20/2022 | 52-61 | L | 10-2-2     | DNP        | 8-9-2      | 2-1-1      |
| at Duke              | 01/23/2022 | 48-57 | L | 9-1-0      | DNP        | 3-5-1      | 7-3-1      |
| Virginia Tech        | 01/27/2022 | 42-71 | L | 13-2-0     | DNP        | 4-2-1      | 0-0-0      |
| at Florida St.       | 01/30/2022 | 37-62 | L | 10-2-3     | 0-0-0      | 5-3-1      | 2-5-0      |
| at Boston College    | 02/03/2022 | 57-65 | L | 4-2-2      | DNP        | 2-3-1      | 9-3-0      |
| Clemson              | 02/06/2022 | 55-59 | L | 11-2-2     | DNP        | 5-7-0      | 5-5-1      |
| Syracuse             | 02/08/2022 | 70-77 | L | 18-2-4     | DNP        | 7-3-0      | 6-6-1      |
| at Wake Forest       | 02/13/2022 | 53-68 | L | 9-2-2      | DNP        | 11-7-1     | 0-1-0      |



## 2021-22 Virginia Women's Basketball Team Game-by-Game All games

Page 1/1 **as of Feb 13, 2022** 

|                      |            |       |   | Total    |      | 3-Point  | ers  | Free thr | ows  |     | Rebo | ounds |      |     |     |     |     |     |      |      |
|----------------------|------------|-------|---|----------|------|----------|------|----------|------|-----|------|-------|------|-----|-----|-----|-----|-----|------|------|
| Opponent             | Date       | Score |   | FG-FGA   | PCT  | 3FG-3FGA | PCT  | FT-FTA   | PCT  | OFF | DEF  | TOT   | AVG  | PF  | Α   | то  | BLK | STL | PTS  | AVG  |
| at James Madison     | 11/09/2021 | 69-84 | L | 26-63    | .413 | 1-15     | .067 | 16-28    | .571 | 13  | 23   | 36    | 36.0 | 22  | 15  | 18  | 5   | 4   | 69   | 69.0 |
| Southern California  | 11/14/2021 | 48-65 | L | 18-63    | .286 | 2-13     | .154 | 10-18    | .556 | 15  | 30   | 45    | 40.5 | 20  | 12  | 15  | 3   | 4   | 48   | 58.5 |
| UCF                  | 11/17/2021 | 38-59 | L | 14-44    | .318 | 4-18     | .222 | 6-15     | .400 | 5   | 18   | 23    | 34.7 | 15  | 12  | 22  | 1   | 9   | 38   | 51.7 |
| at UCLA              | 11/21/2021 | 57-69 | L | 21-52    | .404 | 4-17     | .235 | 11-15    | .733 | 9   | 18   | 27    | 32.8 | 11  | 13  | 19  | 1   | 11  | 57   | 53.0 |
| at Cal St. Fullerton | 11/23/2021 | 60-48 | W | 22-57    | .386 | 7-22     | .318 | 9-11     | .818 | 8   | 34   | 42    | 34.6 | 9   | 14  | 18  | 4   | 6   | 60   | 54.4 |
| Rhode Island         | 11/26/2021 | 70-80 | L | 25-56    | .446 | 5-10     | .500 | 15-24    | .625 | 11  | 18   | 29    | 33.7 | 34  | 18  | 16  | 1   | 7   | 70   | 57.0 |
| Richmond             | 11/28/2021 | 65-74 | L | 24-63    | .381 | 4-18     | .222 | 13-20    | .650 | 19  | 22   | 41    | 34.7 | 16  | 15  | 20  | 3   | 9   | 65   | 58.1 |
| William & Mary       | 12/02/2021 | 60-44 | W | 25-59    | .424 | 5-14     | .357 | 5-14     | .357 | 14  | 30   | 44    | 35.9 | 20  | 17  | 23  | 5   | 7   | 60   | 58.4 |
| at George Washington | 12/05/2021 | 62-53 | W | 23-47    | .489 | 5-11     | .455 | 11-21    | .524 | 8   | 17   | 25    | 34.7 | 17  | 14  | 14  | 2   | 13  | 62   | 58.8 |
| American             | 12/07/2021 | 56-69 | L | 23-60    | .383 | 1-11     | .091 | 9-16     | .563 | 14  | 18   | 32    | 34.4 | 20  | 14  | 18  | 4   | 8   | 56   | 58.5 |
| at NC State          | 12/19/2021 | 55-82 | L | 21-54    | .389 | 9-20     | .450 | 4-7      | .571 | 8   | 20   | 28    | 33.8 | 21  | 8   | 20  | 4   | 5   | 55   | 58.2 |
| at Georgia Tech      | 01/09/2022 | 31-67 | L | 11-48    | .229 | 4-13     | .308 | 5-6      | .833 | 9   | 20   | 29    | 33.4 | 14  | 8   | 18  | 3   | 3   | 31   | 55.9 |
| NC State             | 01/13/2022 | 43-66 | L | 17-52    | .327 | 2-11     | .182 | 7-9      | .778 | 8   | 24   | 32    | 33.3 | 16  | 6   | 21  | 7   | 7   | 43   | 54.9 |
| at Virginia Tech     | 01/18/2022 | 52-69 | L | 18-50    | .360 | 3-8      | .375 | 13-17    | .765 | 10  | 24   | 34    | 33.4 | 21  | 11  | 16  | 4   | 6   | 52   | 54.7 |
| at North Carolina    | 01/20/2022 | 52-61 | L | 23-69    | .333 | 2-25     | .080 | 4-10     | .400 | 23  | 24   | 47    | 34.3 | 21  | 10  | 20  | 7   | 6   | 52   | 54.5 |
| at Duke              | 01/23/2022 | 48-57 | L | 21-60    | .350 | 3-17     | .176 | 3-9      | .333 | 16  | 17   | 33    | 34.2 | 21  | 7   | 13  | 2   | 7   | 48   | 54.1 |
| Virginia Tech        | 01/27/2022 | 42-71 | L | 17-49    | .347 | 4-9      | .444 | 4-6      | .667 | 10  | 21   | 31    | 34.0 | 20  | 6   | 19  | 4   | 2   | 42   | 53.4 |
| at Florida St.       | 01/30/2022 | 37-62 | L | 11-45    | .244 | 2-10     | .200 | 13-20    | .650 | 12  | 21   | 33    | 33.9 | 18  | 7   | 25  | 7   | 6   | 37   | 52.5 |
| at Boston College    | 02/03/2022 | 57-65 | L | 23-61    | .377 | 5-18     | .278 | 6-13     | .462 | 18  | 27   | 45    | 34.5 | 29  | 9   | 23  | 4   | 5   | 57   | 52.7 |
| Clemson              | 02/06/2022 | 55-59 | L | 21-58    | .362 | 4-22     | .182 | 9-26     | .346 | 20  | 29   | 49    | 35.3 | 22  | 10  | 17  | 4   | 8   | 55   | 52.9 |
| Syracuse             | 02/08/2022 | 70-77 | L | 26-54    | .481 | 7-16     | .438 | 11-14    | .786 | 7   | 26   | 33    | 35.1 | 25  | 22  | 21  | 3   | 10  | 70   | 53.7 |
| at Wake Forest       | 02/13/2022 | 53-68 | L | 19-62    | .306 | 3-19     | .158 | 12-16    | .750 | 13  | 23   | 36    | 35.2 | 18  | 9   | 17  | 3   | 8   | 53   | 53.6 |
| Total                |            | 1180  |   | 449-1226 | .366 | 86-337   | .255 | 196-335  | .585 | 270 | 504  | 774   | 35.2 | 430 | 257 | 413 | 81  | 151 | 1180 | 53.6 |
| Opponents            |            | 1449  |   | 490-1206 | .406 | 136-405  | .336 | 333-459  | .725 | 258 | 558  | 816   | 37.1 | 356 | 279 | 359 | 84  | 178 | 1449 | 65.9 |

## **Virginia Averages**

| Games<br>Played | Points/<br>game | FG Pct | 3FG<br>Pct | FT Pct | Rebounds/<br>game | Assists/<br>game | Turnovers/<br>game | Assist/Turnover ratio | Steals/<br>game | Blocks/<br>game |
|-----------------|-----------------|--------|------------|--------|-------------------|------------------|--------------------|-----------------------|-----------------|-----------------|
| 22              | 53.6            | 36.6   | 25.5       | 58.5   | 35.2              | 11.7             | 18.8               | 0.6                   | 6.9             | 3.7             |



## 2021-22 Virginia Women's Basketball Season Schedule/Results & Leaders All games

## **Game Records**

| Record         | Overall | Home | Away | Neutral |
|----------------|---------|------|------|---------|
| ALL GAMES      | 3-19    | 1-9  | 2-10 | 0-0     |
| CONFERENCE     | 0-12    | 0-4  | 0-8  | 0-0     |
| NON-CONFERENCE | 3-7     | 1-5  | 2-2  | 0-0     |

## **Team Results**

| Date       | Opponent             |   | Score | Att. | High Points           | High Rebounds        |
|------------|----------------------|---|-------|------|-----------------------|----------------------|
| 11/09/2021 | at James Madison     | L | 69-84 | 3766 | (27) TAYLOR, Camryn   | (9) PARKER, Eleah    |
| 11/14/2021 | Southern California  | L | 48-65 | 1385 | (9) VALLADAY, Taylor  | (9) LAWSON, Kaydan   |
| 11/17/2021 | UCF                  | L | 38-59 | 1432 | (10) TAYLOR, Camryn   | (4) PARKER, Eleah    |
|            |                      | ' |       |      |                       | (4) TAYLOR, Camryn   |
|            |                      |   |       |      |                       | (4) LAWSON, Kaydan   |
| 11/21/2021 | at UCLA              | L | 57-69 | 1077 | (14) MILLER, Carole   | (6) PARKER, Eleah    |
|            |                      | • |       |      |                       | (6) TAYLOR, Camryn   |
| 11/23/2021 | at Cal St. Fullerton | W | 60-48 | 283  | (20) TOI, Amandine    | (12) PARKER, Eleah   |
| 11/26/2021 | Rhode Island         | L | 70-80 | 1498 | (22) TAYLOR, Camryn   | (6) TAYLOR, Camryn   |
|            |                      |   |       |      |                       | (6) VALLADAY, Taylor |
| 11/28/2021 | Richmond             | L | 65-74 | 1670 | (20) TOI, Amandine    | (9) TAYLOR, Camryn   |
| 12/02/2021 | William & Mary       | W | 60-44 | 1555 | (18) TOI, Amandine    | (12) TAYLOR, Camryn  |
| 12/05/2021 | at George Washington | W | 62-53 | 364  | (14) TOI, Amandine    | (8) LAWSON, Kaydan   |
| 12/07/2021 | American             | L | 56-69 | 1441 | (12) TOI, Amandine    | (8) VALLADAY, Taylor |
| 12/19/2021 | at NC State          | L | 55-82 | 4564 | (20) TOI, Amandine    | (6) LAWSON, Kaydan   |
| 01/09/2022 | at Georgia Tech      | L | 31-67 | 1841 | (8) TOI, Amandine     | (5) DALE, Mckenna    |
|            |                      |   |       |      | (8) MILLER, Carole    | (5) JEFFERSON, Meg   |
| 01/13/2022 | NC State             | L | 43-66 | 1969 | (14) TOI, Amandine    | (9) PARKER, Eleah    |
| 01/18/2022 | at Virginia Tech     | L | 52-69 | 1518 | (16) VALLADAY, Taylor | (6) PARKER, Eleah    |
|            |                      |   |       |      |                       | (6) VALLADAY, Taylor |
|            |                      |   |       |      |                       | (6) CLARKSON, London |
| 01/20/2022 | at North Carolina    | L | 52-61 | 1513 | (18) VALLADAY, Taylor | (14) LAWSON, Kaydan  |
| 01/23/2022 | at Duke              | L | 48-57 | 2126 | (10) LAWSON, Kaydan   | (11) PARKER, Eleah   |
| 01/27/2022 | Virginia Tech        | L | 42-71 | 1779 | (13) TOI, Amandine    | (9) MCLEAN, Mir      |
| 01/30/2022 | at Florida St.       | L | 37-62 | 2144 | (10) TOI, Amandine    | (6) LAWSON, Kaydan   |
| 02/03/2022 | at Boston College    | L | 57-65 | 736  | (14) LAWSON, Kaydan   | (10) MCLEAN, Mir     |
| 02/06/2022 | Clemson              | L | 55-59 | 1798 | (11) TOI, Amandine    | (12) PARKER, Eleah   |
|            |                      |   |       |      | (11) MCLEAN, Mir      |                      |
| 02/08/2022 | Syracuse             | L | 70-77 | 1556 | (20) MCLEAN, Mir      | (6) DALE, Mckenna    |
|            |                      |   |       |      |                       | (6) LAWSON, Kaydan   |
| 02/13/2022 | at Wake Forest       | L | 53-68 | 1994 | (11) CLARKSON, London | (11) MCLEAN, Mir     |
|            |                      |   |       |      | (11) MCLEAN, Mir      |                      |

## **Attendance Summary**

|         | Games | Attend | Avg/Game |
|---------|-------|--------|----------|
| Home    | 10    | 16083  | 1608     |
| Away    | 12    | 21926  | 1827     |
| Neutral | 0     | 0      | 0        |
| Total   | 22    | 38009  | 1728     |





## **MISCELLANEOUS STATS**

Mir McLean.....1

| VIRGINIA'S RECORD WHEN            | SCORING BENCHMARKS                      |
|-----------------------------------|---|
| Game decided by 10 pts or less1-7 |   |
| Leading at halftime               | GAMES WITH 20 OR MORE POINTS IN 21-22   |
| Trailing at halftime0-15          | Amandine Toi                            |
| Tied at halftime0-0               | Camryn Taylor                           |
| Went into overtime                | Mir McLean                              |
| Leading by 10 or more points      |   |
| Shot FG 50% or better0-0          | GAMES WITH 10 OR MORE POINTS IN 21-22   |
| Shot FG less than 50%             | Amandine Toi                            |
| Shot FG less than 40%             | Camryn Taylor                           |
| Shot FG 40% or better2-5          | Taylor Valladay                         |
| Holding opponent under 60 pts     | Kaydan Lawson                           |
| Scoring 30-39 points0-3           | Mir McLean                              |
| Scoring 40-49 points0-4           | Carole Miller                           |
| Scoring 50-59 points0-9           | Eleah Parker                            |
| Scoring 60-69 points3-2           | London Clarkson                         |
| Scoring 70-79 points0-2           |   |
| Scoring 80-89 points0-0           | GAMES WITH 10 OR MORE REBOUNDS IN 21-22 |
| Scoring 90-100 points0-0          | Eleah Parker                            |
| Scoring over 100 points0-0        | Mir McLean                              |
| Outrebounding opponent            | Kaydan Lawson                           |
| Being outrebounded                | Camryn Taylor                           |
| Tied in rebounding0-0             |   |
| Have fewer TOs than opponent1-3   | GAMES WITH 10 OR MORE ASSISTS IN 21-22  |
| Committing fewer than 15 TOs      | Taylor Valladay                         |
|                                   | DOUBLE DOUBLES IN 21-22                 |
|                                   | Compute Toulor                          |





#### **VIRGINIA INDIVIDUALS**

- Two UVA players with double-doubles in the same game: vs Syracuse (Willoughby 13p/12r; Jablonowski 12p/10r)
- Five Players in double figures: vs Cal 3/16/18 (Aiyeotan 16, Willoughby 13, Huland El 12, Brown 11, Toussaint 10)
- Six players in double figures: vs Norfolk State 11/16/15 (Randolph 17, Moses 12, Brown 11, Venson 10, Mason 10, Huland El 10, Jones 10)
- Seven players in double figures: vs Norfolk State 11/16/15 (Randolph 17, Moses 12, Brown 11, Venson 10, Mason 10, Huland El 10, Jones 10)
- Zero players in double figures: vs Louisville, 1/17/19
- Every Cavalier player scored: at Miami, 2/3/19
- **Scored 20 points:** 20, Amandine Toi at NC State, 12/19/20
- Scored 25 points: 27, Camryn Taylor at JMU, 11/9/21
- Scored 30 points: 31, Kylie Kornegay-Lucas vs ODU, 11/24/19
- Scored 40 points: \*\*48, Mimi Kennedy at North Carolina, 01/15/98
- A non-starter scored 20 or more points: 20, Shemera Williams at Louisville (1/23)
- Two or more Hoos scored 20 or more points in the same game: at Virginia Tech (Willoughby 29, Toussaint 29) 2/23/20
- Perfect from the field (5 attempts): 5-5, Khyasia Caldwell vs Coppin State, 12/2/18
- Perfect at FT line (10 attempts): 10-10 Jocelyn Willoughby vs Miami, 2/13/20
- Perfect at FT line (9 attempts): 10-10 Jocelyn Willoughby vs Miami, 2/13/20
- Perfect at FT line (8 attempts): 10-10 Jocelyn Willoughby vs Miami, 2/13/20
- Had 20 Free throw attempts: 20\*\*, Brandi Teamer at Wake Forest, 1/6/05
- Had 15 rebounds: 16, Jocelyn Willoughby vs JMU, 11/30/19
- Had 20 rebounds: 24, Sarah Imovbioh vs Ohio State 11/14/14
- Had 10 assists: 10, Taylor Valladay vs Syracuse, 02/08/22
- Had 6 steals: 9, Shemera Williams vs Duke, 1/9/20
- Blocked 5 shots: 5, Eleah Parker vs NC State, 1/13/22

## **VIRGINIA TEAM**

- UVA ranked in AP Top 25: #22, 11/21/12
  UVA ranked USA Today Top 25: #22, 3/8/10
- Played AP No. 1 team: #1 Duke, L 79-58, 3/2/07
- **Defeated AP No. 1 team:** #1 Maryland, 75-74, 2/11/92
- **Defeated AP Top 10 team:** #4 Florida State 60-51, 2/16/17
- **Defeated AP Top 25 team:** #4 Florida State 60-51, 2/16/17
- **Defeated USA Today 25 team:** #4 Florida State 60-51, 2/16/17

#### FIELD GOAL SHOOTING

- **Shot 60 percent:** .623 (33-53) vs Georgia Tech, 3/02/08
- **Shot 70 percent:** \*\*.700 (42-60) at Wake Forest, 1/07/87
- Made 40-49 field goals: 40 vs. Coppin State, 11/13/16
- Made 50 field goals: \*\*54 vs Cleveland State, 11/29/95
- **Attempted 60-69 FG:** 77 at Notre Dame, 3/3/19
- Attempted 70-79 FG: 77 at Notre Dame, 3/3/19
- Attempted 80 FG: 85 at NC State, 2/10/11

#### **THREE-POINT SHOOTING**

- **Shot 50 percent:** .500 (6-12) vs JMU 12/03/20
- **Shot 60 percent:** .600 (9-15) vs UNCG 12/2/17
- **Shot 70 percent:** .750 (6-8) vs Louisville 03/01/15
- **Shot 80 percent:** .857 (6-7) vs St. John's, 03/19/88
- Made 10 three-pt. field goals: 10 at Duke 1/14/18
- Attempted 20 three-pt. FG: 25 (made 6) at Notre Dame 3/3/19
- UVA failed to make at least one threepointer: 0-9 at UCF, 11/25/20
- Opponent failed to make at least one three-pointer: 0-9 at Louisville, 01/18/15

## FREE THROW SHOOTING

- **Shot 85 percent:** .917 (22-24) vs Miami, 2/13/20
- **Shot 90 percent:** .917 (22-24) vs Miami, 2/13/20
- **Shot 100 percent:** 1.000 (8-8) at Mich St 11/28/18
- Made 20 free throws: 20 at Virginia Tech, 2/23/20
- Made 30 free throws: 30 vs. North Carolina, 02/20/14
- Attempted 0 FT: at Duke 1/14/18
- Attempted 30 FT: 33 vs Louisville 03/01/15
- **Attempted 40 FT:** 44 vs. Indiana, 11/26/09
- **Attempted 50 FT:** \*\*54 at Wake Forest, 01/6/05

#### **SCORING**

- Scored 80 points: 86 at Virginia Tech,
- **Scored 90 points:** 90 vs Notre Dame, 1/26/20
- Scored 100 points: 103 vs CCSU, 11/12/17
- An opponent scored 100 points: 103 at Notre Dame 3/3/19

#### **REBOUNDING**

- Had 50 rebounds: 50 vs ODU. 11/24/19
- **Had 60 rebounds:** 63 at Alabama, 12/21/12
- Had 70 rebounds: \*\*77 vs. Rider, 12/19/96

#### **ASSISTS**

- Had 20 assists: 20 vs Bucknell, 11/5/19
- **Had 30 assists:** \*\*37 vs. Cleveland State, 11/29/95

#### STEALS

- Had 15 steals: 16 vs Duke, 1/9/20
- Had 20 steals: 22 vs UMES, 12/17/13
- Had 25 steals: 26 vs. Clemson, 02/12/12

#### **TURNOVERS**

- **UVA forced 30 turnovers:** 31 at Wake, 01/10/16
- UVA committed 30 turnovers: 30 at UCF, 11/25/30

#### **MISCELLANEOUS**

- UVA in OT: W, 56-53 vs ODU, 11/24/19
- UVA in 20T: L, 73-70 at Alabama, 12/21/12
- UVA in 30T: W, 105-100 at North Carolina, 01/15/98
- UVA shot 80% from the floor in a quarter: .800 (8-10) vs NC State, 1/13/22\*\*
- UVA shot 70% from the floor in a quarter: .714 (10-14) vs Syracuse, 2/8/22
- UVA shot 60% from the floor in first half: .619 (26-42) vs CCSU 11/12/17
- UVA shot 60% from the floor in second half: .608 (14-23) vs UIC 12/16/16
- UVA shot less than 20% from floor first half: .192 (5-26) vs NC State 1/13/19
- UVA shot less than 20% from floor second half: .187 (6-32) vs Syracuse 3/5/20
- UVA scored less than 15 points in first half: 13 at Florida State, 01/8/06
- UVA scored less than 15 points in second half: 12 at Georgia Tech, 01/09/22
- UVA held opp to less than 15 points first half: 14 vs Wake Forest 3/2/17
- UVA held opp to less than 15 points second half: 11 vs Virginia Tech, 01/26/17
  UVA held opp to less than 10 points first
- half: 6 vs. Norfolk State, 12/28/12UVA held opponent to less than 30
- points: 23 vs. Norfolk State, 12/28/12

<sup>\*\*</sup>school record



## **BROADCAST ROSTER**



1 Carole Miller 6-0 Guard Alexandria, Va,



2 Taylor Valladay 5-7 Guard Chicago, III.



3 Aaliyah Pitts 6-0 Guard Suitland, Md.



5 Tihana Stojsavljevic 6-3 Forward Zagreb, Croatia



10 Mir McLean 5-11 Forward Baltimore, Md.



13 Deja Bristol 6-1 Forward Upper Marlboro, Md.



14 Kaydan Lawson 6-0 Guard Cleveland, Ohio



15 Annaliese Griffin 6-1 Guard Joliet, III.



20 Camryn Taylor 6-2 Forward Peoria, III.



21 Eleah Parker 6-4 Forward Charlotte, N.C.




23 Amandine Toi 5-10 Guard Paris, France



32 Nycerra Minnis 6-3 Forward Riverdale, Md.



34 London Clarkson 6-2 Forward Pflugerville, Tex.



44 McKenna Dale 6-0 Guard Storrs, Conn.



Tina Thompson Head Coach 4th Season



Karleen Thompson Associate Head Coach 4th Season



Walter Pitts Assistant Coach 3rd Season



James Posey Assistant Coach 1st Season