

# 'GINIASOFIE

2023 VIRGINIA SOFTBALL GAME NOTES

@UVASOFTBALL #GoHoos

## 2023 **SCHEDULE**

FEBRUARY					
UNIVE	RSITY OF HOUSTON	TOURNAMENT (Houston, TX)	•		
9	vs. Lamar	W, 5-0	)		
9	at. Houston	W, 14-7 (completed 2/11)	)		
10	at. Sam Houston S	ate^ W, 3-0	)		
11	vs. Lamar	W, 4-1			
11	at. Houston	Canceled	l		
12	vs. Nebraska	L, 0-2			
16	at UNC Greensboro	W 6-2	)		
ACC/BIG 10 CHALLENGE (Chapel Hill, N.C.)					

1100/	DIG 10 OIMELLINGE (ONGDOLING, N.O.)	
17 <sup>′</sup>	vs. #23 Maryland `	L, 1-2
18	vs. Minnesota	W, 3-0 (9 Inn.)
18	vs. #23 Maryland	L, 4-6
19	vs. Minnesota	L, 1-2 (8 lnn.)
		, , ,

CAVALI	ER CLASSIC (Charlottesville, Va.)	
23	vs. Longwood	W, 5-1
24	vs. UMĚS	W, 10-2 (6 lnn.)
25	vs. St. John's	W, 8-0 (6 Inn.)
26	vs. Howard	W, 8-0 (6 Inn.)
26	vs. George Washington	W, 16-1 (5 Inn.)
28	vs. Radford	W, 7-0
28	vs. Radford	W, 10-2 (5 Inn.)

MADCH

IVIANU					
PALMER PARK CLASH (Charlottesville, Va.)					
4	vs. DePaul	W, 9-1 (6 Inn.)			
4	vs. Fairfield	W, 16-1 (5 Inn.)			
4 5 5 7	vs. St. Francis	W, 5-2			
5	vs. George Mason	W, 2-1			
7	at. Liberty	L, 2-6			
10	vs. Georgia Tech*	L, 2-5			
11	vs. Georgia Tech*	L, 2-5			
11	vs. Georgia Tech*	W, 3-0			
18	at #4 Clemson*	L, 1-4			
18	at #4 Clemson*	L, 0-1			
19	at #4 Clemson*	L, 0-2			

7	at. Liberty	L, 2-6
10	vs. Georgia Tech*	L, 2-5
11	vs. Georgia Tech*	L, 2-5
11	vs. Georgia Tech*	W, 3-0
18	at #4 Clemson*	L, 1-4
18	at #4 Clemson*	L, 0-1
19	at #4 Clemson*	L, 0-2
21	vs. Hofstra	W, 2-0
21	vs. Hofstra	W, 4-1
24	at Pitt*	W, 9-0 (5 Inn.)
25	at Pitt*	`W, 4-2
26	at Pitt*	W, 8-5
31	vs. North Carolina*	W, 3-0
APRIL		
4	Maudh Caualina*	W 1 0

APKIL		
1	vs. North Carolina*	W, 1-0
2	vs. North Carolina*	L, 3-5
6	vs. #13 Virginia Tech*	5 p.m.
7	vs. #13 Virginia Tech*	5 p.m.
8	vs. #13 Virginia Tech*	12 p.m.
11	vs. Liberty	6 p.m.
14	at FSU*	6 p.m.
15	at FSU*	1 p.m.
16	at FSU*	12 p.m.
18	vs. JMU	6 p.m.
21	vs. Louisville*	6 p.m.
22	vs. Louisville*	1 p.m.
23	vs. Louisville*	4 p.m.
28	at Syracuse*	3 p.m.
29	at Syracuse*	1 p.m.
30	at Syracuse*	12 p.m.
MΔV		

30	at Sylacuse	12 p.III.
MAY		
2	at Longwood	5 p.m.
	ACC CHAMPIONSHIPS (Notre Dame, Ind.)	`TBA

25-11. 6-6 ACC H: 16-3

VS.

CHARLOTTESVILLE, VA. PALMER PARK



N: 8-3 H: 12-3

## GAME **COVERAGE**

Live Video: ACCNX **Announcers:** Adam Hawes Live Stats: VirginiaSports.com

Date	Time (ET)/Score	Opponent
Thursday	5 p.m.	#13 Virginia Tech
Friday	5 p.m.	#13 Virginia Tech
Coturdou	10 n m	#12 Virginia Took

THIS WEEK'S SCHEDULE


# LEADING OFF

- · Virginia enters the weekend having won seven of its last eight games and back-to-back series in ACC competition with a sweep of Pittsburgh and a series win over North Carolina
- · Kelly Ayer (19) and Jade Hylton (19) are both tied for second in the ACC in steals. Both also rank 32nd nationally in steals. Ayer is the ACC leader in steals per game.
- •The Hoos have been aggressive on the basepath with 85 steals ranking 11th nationally and tops in the ACC. UVA is 85-of-98 on steal attempts this season.
- ·Hylton holds the team lead in home runs (8) and also leads the team in RBI (22) as eight players have tallied double digit RBI for the Hoos this season.
- Freshman RHP Eden Bigham ranks 13th nationally in fewest hits allowed per seven innings (3.63) and is second in the ACC and is second in the league in shutouts.
- · Bigham also ranks fourth in the ACC with her 92 strikeouts through 83.0 innings of work.
- · All three UVA starters rank in the to six in the ACC in ERA, while Molly Grube joins Bigham among the top four in the ACC in fewest hits allowed per seven innings.
- Jenny Bressler has been clutch for the Hoos in several roles, leading the ACC in saves (3) and holding a 7-1 record through her 20 appearances this season.
- · As a staff, the Hoos are second in the ACC in ERA (1.82) and shutouts (11) and total strikeouts (256) this season.

# HOO TO WATCH

## EDEN BIGHAM • FR • RHP

- · Bigham enters the weekend leading the team in IP (83.0) and strikeouts (92)
- ·The freshman RHP was named ACC Pitcher of the Week after a no-no in the season-opener
- · Bigham holds a 1.54 ERA through 18 appearances as she has allowed only 18 runs on 43 hits through those outings
- · Bigham struck out a career-high 10 batters against George Mason (3/5)
- · She has thrown seven complete games this season and five of them have been shutouts
- · Her 92 strikeouts is fourth in the ACC and her five shutouts is second in the league







## RECORD WHEN Overall ......25-11 Conference ......6-6 Non-Conference 19-5 Home Games......16-3 Away Games.......6-4 Night Games......4-0 vs. Right Starter ......22-9 2-Run Games......2-4 Extra Innings......2-1 Scoring 10+ Runs ......5-0 Opp. Scored in 1st......2-4 Scores First.......23-4 Opp. Scores First ......2-7 After 4 Leading ......20-3 After 6 Leading .......14-1 Tied ......3-0 2+ Home Runs ......9-0 Opp. Hit 0 Home Runs .......21-6 2+ Home Runs 1-2 Made 0 Errors 11-6 Opp. Made 0 Errors......8-7 Out-hit Opponent......24-2 Out-hit by Opponent ......1-8 Hits are Tied ......0-1 In Doubleheader......5-1 On Monday ......0-0 On Tuesday ......4-1 On Wednesday .......0-0 On Thursday .......4-0 On Saturday.....8-4 On Sunday......5-4 In March......11-6

# IN THE CIRCLE



· No. 35 overall recruit by Extra Inning Softball

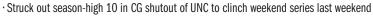
· No. 14 pitcher by Extra Inning Softball

· Regional Player of the Year

· 2x First Team All-Region selection

· Helped Appomattox HS claim 2021 softball state championship with a perfect game

# 6 JENNY BRESSLER | RHP | Gr. | Canton, Mich. | Plymouth/UNLV



· Posted a 78-22 record through 131 appearances at UNLV

·Tallied a career 1.90 ERA with 599 strikeouts and only allowed 213 walks through 617.1

· Second all-time at UNLV with 78 career wins and fourth all-time with 599 career strikeouts

· Set single-season record at UNLV with 225 strikeouts passing mark set by three-time Olympic champion Lori Harrigan

# 13 MADISON HARRIS | RHP | Jr. | Forest, Va. | Brookville · Has eight career saves and needs one more to tie the career saves record at UVA

· Single-season saves leader (6) with saves vs. Dartmouth, BC (x2), VT, NC State, Pitt in '22

· No. 91 Overall recruit in the class of 2020

· Struck out 182 batters in 119 innings as a HS junior to record a 0.82 ERA

· Pitched for the inaugural Team USA U17 squad in the Pan-American Games in 2019

· Struck out 22 batters in 11 innings to help the U.S. to a gold medal

# 14 EDEN BIGHAM | RHP | Fr. | Rustburg, Va. | Bassett



· Named ACC Pitcher of the Week following opening weekend at Houston Invitational

·Threw no-no in collegiate debut with nine strikeouts against Lamar (2/9) at Houston Invite

· Struck out career-high 10 batters in start against George Mason (3/5)

· No. 28 overall recruit by Extra Inning Softball and No. 10 pitcher by Extra Inning Softball

· Extra Inning Softball All-America honoree

· First-Team All-State selection

# 17 MOLLY GRUBE | RHP | Sr. | Chesterfield, Va. | Manchester

·Threw a CG in a 1-0 loss at No. 4 Clemson in game two of the weekend series ·Threw CG shutout with 9.0 IP in win over Minnesota at ACC/Big 10 Challenge

· 2022 wins came against No. 2 Virginia Tech (4/15), Pitt (4/22) and Bowling Green (5/22)

· Picked up wins in shutouts of NC State and Boston College in 2021 season

· 2018 & 2019 VHSL All-State selection

· 2019 Class 6, Region B Player of the Year

· 2019 Richmond-Times Dispatch All-Metro Player of the Year

# 19 MACKENZIE WOOTEN | RHP | Sr. | Windsor, Va. | Isle of Wight

· Made first start since 2/15/20 when she took circle for game two at BC (3/26) in 2022

· Had a 4-2 record last year to post a 7-4 career record in the circle primarily as a reliever

· Earned first collegiate win against Charlotte (2/7/20) throwing 4.2 scoreless relief innings

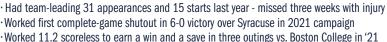
· 2018 & 2019 All-Metro Conference MVP

· Four-time All-Metro selection

· Helped IWA to 2018 state title with a 0.96 ERA in 116 2/3 innings while striking out 159

·Three-time VISAA Division II All-State selection

# 25 MIKAYLA HOUGE | RHP | Jr. | Collins, Iowa | Collins-Maxwell



· Struck out 12 in 6.1 innings in her start against Pittsburgh (2/20/21) for first career win

· 2019 Iowa Gatorade HS Player of the Year & 2019 Ames Tribune Female Athlete of the Year

· NFCA High School All-American and first team pitcher/4x first team All-State selection

· 103 career wins and 1.102 career strikeouts in HS at Collins-Maxwell







## NOTING THE **HOOS**

#### THE SERIES WITH VIRGINIA TECH

- · Virginia and Virginia Tech have faced each other 70 times with the Hokies holding a 48-22 lead in the series
- •The teams have played 30 games in Charlottesville with Virginia Tech leading those games 21-9
- $\cdot$  Virginia Tech won the series last season taking games one and three of the three-game set
- $\cdot$  Virginia's last series win came in the 2011 season with the Hoos taking games one and three of the series at home

#### LAST TIME OUT AGAINST THE HOKIES

- $\cdot$  Virginia and Virginia Tech battled in a tightly-contested series last year in Blacksburg a series won by the Hokies
- $\cdot$  Virginia Tech took game one 5-1 before the Cavaliers would take game two by a score of 5-3
- · Molly Grube picked up the win in 6.2 innings of work while Madi Harris took the save in a game the Hoos never trailed in and saw home runs from Gabby Baylog and Katie Goldberg
- $\cdot$  Virginia Tech claimed the series with a 5-4 win in eight innings in the finale in a game that saw each team hit two home runs including home runs for each side in the eighth inning

#### HARDIN PICKS UP 200TH CAREER COACHING WIN

- · Virginia head coach Joanna Hardin picked up her 200th career coaching victory against Radford (2/28) in game one of a doubleheader
- •The skipper had 79 wins at McNeese State before taking over the Virginia program in the 2017 season

#### **BRESSLER PICKS UP BACK-TO-BACK SAVES**

- · Jenny Bressler picked up two saves on March 5 as she closed out games against Saint Francis and George Mason for the Hoos
- · Bressler entered the game with the bases loaded and two outs in a 5-2 game against the Red Flash and got the strikeout to end the threat in the sixth inning
- ·Against George Mason, Bressler entered with two on and one out in the seventh of a 2-1 game for the save

#### **BIGHAM STRIKES OUT 10 AGAINST PATRIOTS**

- $\cdot$  Eden Bigham set a career-high with her 10 strikeouts against George Mason (3/5) in a 2-1 victory
- · Bigham struck out 10 through 6.1 innings of work
- $\cdot \text{The 10}$  strikeouts passed her previous mark of nine set in the season opener against Lamar

## GILBERT, HOLBROOK GO LONG BACK-TO-BACK

- · Fifth-year Tori Gilbert and sophomore Reece Holbrook delivered back-to-back home runs as pinch hitters in game two against Radford (2/28)
- •The duo's conescutive home runs delivered the run-rule win for the Hoos in the fifth inning at Palmer Park
- •The home run for Holbrook was her first collegiate home run and was the walk-off hit
- · It was the first back-to-back home runs since Gilbert and Sarah Coon did it against Bowling Green (5/22/22) last season at the National Softball Invitational Championship in Colorado

# HOOS GO BACK-TO-BACK AGAIN AND AGAIN IN FIVE HOME RUN GAME AT PITTSBURGH

- $\cdot$  The Hoos have now gone back-to-back with the long ball three times this season after doing it twice in the series finale at Pittsburgh
- $\cdot$  Gabby Baylog and Jade Hylton went back-to-back in the second inning to mark the second time this season the Hoos doubled up on home runs
- ·Tori Gilbert and Abby Weaver then went back-to-back in the fifth inning to make it twice in the game and three times on the year
- · Virginia hit five home runs overall in the game as Katie Goldberg homered in the first inning with a two-run shot to start the game scoring

#### FIVE HOME RUN GAME AT PITT MATCHES UVA RECORD

- · Virginia's five home run game at Pitt in the series finale was the fifth time in program history that the Hoos hit five home runs in a game
- · It was the first time for the Hoos to hit five home runs in a game since a win over UMBC on March 3 in the 2018 season

### **GILBERT CLIMBING UVA HOME RUN LIST**

- ·Tori Gilbert has delivered power to the UVA lineup over the past five seasons and has worked her way into the top five all-time in home runs
- · Gilbert enters the weekend holding 30 career home runs which puts her third all-time in home runs for the Hoos
- · She needs three more home runs to tie for second with Danni Ingraham (2015-18) on the all-time list
- · Sara Larquier sits atop the list with 35 home runs for her career

## 2023 POWER NUMBERS AMONG BEST IN UVA HISTORY

- · The Cavaliers' power numbers this season have been among the best in program history
- · With 37 home runs entering the weekend, Virginia currently sits eighth all-time for home runs in a season
- · With three more home runs, the Cavaliers can tie the 2009 team for seventh all-time with 40 home runs in a season
- $\cdot \text{The 2015}$  team set the program standard for home runs with 55 on the year that season

## **HOOS AGGRESSIVE ON THE BASEPATH**

- ·Virginia has been aggressive on the basepath in the 2023 season having stolen 85 bases on 98 attempts through 36 games to lead the ACC and rank 11th nationally
- •The Hoos lead the ACC in stolen bases per game (2.36) and rank 14th nationally in the category
- · Virginia stole 69 bases a year ago and passed that total in the doubleheader with Hofstra on March 21
- · Kelly Ayer leads the Hoos in steals with a 19-for-20 performance, while Jade Hylton is 19-for-21 and Gabby Baylog is 10-for-10
- · Ayer and Hylton are tied for second in the ACC in stolen bases and rank 32nd nationally
- $\cdot$  Ayer leads the ACC in steals per game (0.63) and is 28th nationally
- · UVA stole a program-high 10 bags vs. Howard (2/26)



Education

**College:** Biola University (La Mirada, Calif.)

Master's: Liberty University

#### **Coaching Experience**

2015-16	McNeese State (Head Coach)
2013-14	McNeese State (Assistant Coach)
2007-09	Liberty University (Assistant Coach)
2005-07	Whittier Christian HS (Head Coach)

#### **Playing Experience**

2002-05 Biola University

#### Accolades

2002	NAIA/NFCA 1st Team All-American
2002,04-05	Golden State Athletic Conference All-Conference
2013	Southland Conference Regular Season Champions
2014	Southland Conference Regular Season Champions
2016	Southland Conference Regular Season Champions
2016	Southland Conference Tournament Champions

#### **Hardin as a Head Coach**

Year	School	Record (Conf)	Postseason
2015	McNeese St.	36-20 (21-5)	Southland Tourney
2016	McNeese St.	43-14 (23-4)	NCAA Regional
2017	Virginia	22-32 (9-15)	ACC Quarterfinals
2018	Virginia	12-41 (3-21)	
2019	Virginia	22-31 (8-16)	ACC Tournament
2020	Virginia	10-12 (0-6)	
2021	Virginia	15-33 (10-27)	
2022	Virginia	28-26 (13-11)	ACC Tournament/NISC
2023	Virginia	25-11 (6-6)	-

133-186 at Virginia 213-220 Overall



#### VIRGINIA'S 83 STEALS IS AMONG TOP 10 FOR UVA

- $\cdot$ The Hoos have stolen 85 bases heading into the week and that mark is tied for sixth best in a season at UVA
- · With six more, the Hoos can tie the 1999 team for fifth all-time with 91 steals
- ·The 1980 team stole 133 bases to set the program high

#### **AYER, HYLTON MOVING UP SINGLE-SEASON STEAL LIST**

- ·Ayer's and Hylton's aggressiveness on the basepath have moved them into the top 10 in a season for steals
- ·With their performance this year, Ayer and Hylton moved to 19 steals on the year and are tied for ninth most in a season with Heather Field (2004) and Alison Pittman (2011)
- · Gina Cipolloni holds down the top two spots in the single-season list with 31 steals in 2012 and 32 steals in 2011

## PATIENCE DELIVERS FREE BASES FOR HOOS

- $\cdot \text{Virginia}$  has been patient at the plate which has led to lots of free bases this season with 121 walks
- · Virginia was buoyed by a 14-walk performance against UMES in which the Cavaliers drew 7 walks in one inning to seal the run-rule victory
- $\cdot$  Jade Hylton leads the Hoos with 17 walks, while Katie Goldberg and Abby Weaver both have 16 walks

#### **AYER'S 12-GAME HIT STREAK AMONG UVA TOP 10**

- · Kelly Ayer posted a 12-game hit streak earlier this season that put her tied for the ninth-longest hit streak in UVA history
- · Ayer hit safely from the game against Longwood (2/23) through Liberty (3/7)
- $\cdot$  She had the hit streak snapped in the series opener against Georgia Tech (3/10) as the Hoos began ACC play

#### **HOOS POST FOUR STRAIGHT RUN-RULE VICTORIES**

- ·Virginia closed out the Cavalier Classic with four straight run-rule victories over UMES, St. John's, Howard and George Washington
- •The four-straight run-rule wins for the Hoos is the most since Virginia posted four consecutive wins by run rule in the 2009 season (2/22/09 3/7/09)
- ·Virginia has five run-rule victories so far this season after

closing out the doublehader with Radford (2/28) via a five-inning win

#### **BIGHAM THROWS NO-NO IN COLLEGIATE DEBUT**

- $\cdot$  Freshman RHP Eden Bigham started her career with a bang, turning in a complete-game shutout and no-hitting Lamar in the season opener
- · Bigham struck out nine in the outing to kick off an outstanding weekend in the circle for the freshman

#### **BIGHAM NAMED ACC PITCHER OF THE WEEK**

- · Following her performance at the Houston Invitational in the opening weekend, Bigham was named ACC Pitcher of the Week
- · Bigham went 1-0 with a pair of saves following her no-hit shutout of Lamar on opening day
- •The freshman struck out 16 on the weekend and allowed only two hits on the weekend through three games
- · She was UVA's first ACC Pitcher of the Week since Erika Osherow in the 2017 season (3/25/17)

#### **EATON EXPLOSIVE TO START 2023 CAMPAIGN**

- · Freshman utility player MC Eaton burst out of the gates hitting .357 on the opening weekend with three home runs and seven RBI
- · Eaton's first collegiate hit was a two-run home run in the fifth inning against Lamar in the season opener
- · She followed it up with a two-RBI single in the first inning against Houston that evening and another two-RBI home run in the second game against Lamar
- · Eaton has a team-leading four home runs and 10 RBI and enters the week ranked second in the ACC in total home runs this season

#### EATON. HYLTON HOMER FOR FIRST COLLEGIATE HIT

- · Freshman MC Eaton's two-run home run against Lamar wasn't the only big debut for a freshman this season
- · Freshman Jade Hylton also hit a home run against Lamar for her first collegiate hit - a three-run shot in that same fifth inning

ACC <b>STANDINGS</b>					
School	Conf	Pct.	Overall	Pct.	Streak
Clemson	12-0	1.000	36-1	.973	W22
Florida State	8-1	.889	29-7	.806	W4
Louisville	9-2	.818	24-10	.706	W2
Virginia Tech	9-3	.750	29-8	.784	W3
Duke	10-5	.667	29-8	.784	W1
Virginia	6-6	.500	25-11	.694	L1
Notre Dame	5-6-1	.458	21-10-1	.696	W2
North Carolina	4-8	.333	15-24	.384	W1
NC State	4-8	.333	13-24	.351	L1
Pitt	2-7	.222	17-15	.531	W1
Georgia Tech	2-10	.167	18-18	.500	W1
Syracuse	1-9-1	.136	9-17-1	.352	L2
Boston College	1-8	.111	16-17	.485	L6

# **VERSUS RANKED FOES**

All-Tille vs. 10p-23 III NFCA Poli (1993-)	20-171
All-Time vs. Top-10 in NFCA Poll	5-59
vs. No. 1	0-7
Last win over ranked teamApril 15,	2022 - 5-3, at #2 Virginia Tech

Last win over top-10 team ........April 15,2022 - 5-3 at #2 Virginia Tech Last win over top-5 team .......April 15,2022 - 5-3 at #2 Virginia Tech

March 21, 2010 - 2-1 vs. #2 Arizona April 17, 2004 - 5-4 vs. #2 Florida St.

#### **VERSUS THE NFCA POLL (STARTED 1995)**

All Time vs. Top. 25 in NECA Boll (1005.)

No. 1	0-7
No. 2	3-7
No. 3	0-9
No. 4	1-7
No. 5	0-4
No. 6	0-9
No. 7	0-5 (1-0 prior to NFCA poll)
No. 8	0-3
No. 9	1-5
No. 10	0-7
No. 11	1-7
No. 12	0-4 (0-1 prior to NFCA poll)
No. 13	1-11
No. 14	3-7
No. 15	1-11
No. 16	0-5
No. 17	1-7
No. 18	1-6 (1-0 prior to NFCA poll)
No. 19	1-10
No. 20	0-6
No. 21	2-8
No. 22	4-13
No. 23	1-13
No. 24	2-2
No. 25	2-8

	NFCA <b>TOP 25</b>			
RK.	TEAM	2022 RECORD	POINTS	LAST WEEK
1	Oklahoma (32)	33-1	800	1
2	Oklahoma State	32-2	763	2
3	UCLA	32-4	728	2 3 5
4	Clemson	36-1	689	
5	Tennessee	29-3	687	4
6	Florida State	29-7	635	7
7	Stanford	28-6	594	6
8	Arkansas	27-9	564	10
9	Texas	30-8-1	505	9
10	Washington	26-8	488	8
11	Duke	28-8	444	13
12	LSU	31-6	435	14
13	Virginia Tech	27-8	419	12
14	Georgia	29-6	414	15
15	Florida	26-9	391	11
16	Alabama	26-11	315	17
17	Kentucky	21-9-1	292	16
18	Oregon	22-11	237	18
19	Auburn	28-10	224	19
20	Arizona	24-12	188	20
21	Baylor	27-9	139	21
22	Wichita State	30-7	122	23
23	Northwestern	20-9	107	22
24	Texas A&M	22-13	83	25
25	Arizona State	20-11	55	
OTHI	ERS RECEIVING VOT	ES:		

Utah (43), Louisiana (19), California (16), Indiana (4).



#### **GRUBE GOES THE DISTANCE AGAINST GOPHERS**

- Senior Molly Grube was electric in week two against Minnesota as she threw complete-game shutout of the Gophers
- · Grube tossed a career-long 9.0 IP with five strikeouts
- · It was her third career complete game and first since her freshman year against Bucknell (3/10/20)

#### **VIRGINIA PLAYS CHALLENGING SLATE IN 2023**

- $\cdot$  Virginia will again face a challenging schedule again this season with 15 games against teams ranked in the preseason top 25 or receiving votes.
- $\cdot$  Included in that are three series against teams ranked in the preseason top 11 two on the road at No. 5 FSU and No. 10 Clemson.
- $\cdot$  Virginia will also host a three-game set against No. 11 Virginia Tech at Palmer Park.
- $\cdot$  Heading into ACC play, the Cavaliers have seven teams in the top 50 of the RPI on the schedule including non-conference contests against No. 19 Maryland, No. 33 Minnesota and No. 38 Liberty
- ·Those eight teams will make up

#### **HOOS BACK IN 2023**

- $\cdot$  UVA returns 18 players from last year's squad, including 13 position players and five pitchers
- · Mikayla Houge tallied a team-leading 97.2 IP last year with 45 strikeouts and a .244 opponent batting average after missing three weeks with injury
- · Also back is Molly Grube who started 12 of 17 appearances and struck out 31 through 50.0 IP a year ago including five strikeouts through 6.2 IP in a win at No. 2 Virginia Tech
- $\cdot$  The Hoos return a bulk of the offense with the top five hitters from a year ago returning to the lineup
- The returning offensive players delivered 84 percent of the offense last season by producing 185 of 214 RBI and 42 of 43 home runs
- · Among those offensive producers are three All-Region selections (Leah Boggs, Tori Gilbert and Katie Goldberg) along with ACC All-Freshman selection Sarah Coon

### HARRIS CLOSING IN ON UVA CAREER SAVE MARK

- $\cdot$  Sophomore Madison Harris is closing in on the career save mark for the Hoos
- •The RHP has eight saves for her career and needs one more to tie Erin Horn (2003-06) for most in a UVA career
- · Harris set the single-season save mark at UVA last season with six saves in 2022

#### **HOOS WELCOME NO. 15 CLASS FOR 2023 CAMPAIGN**

- ·UVA pulled in the No. 15 ranked recruiting class in 2022 according to Extra Inning Softball and the group will take the field for the Hoos this season
- •The class is made up of six players who are all ranked in the top 103 players nationally
- · Included were four players ranked in the top 25 at their position nationally
- RHP Eden Bigham (No. 10 pitcher/No. 28 overall) and LHP Courtney Layne (No. 14 pitcher/No. 35 overall) are the two pitchers in the class
- · Also featured are: C/Util Mary Caroline Eaton (No. 53 overall), IF Jade Hylton (No. 56 overall), OF Kassidy Hudson (No. 92 overall) and IF Kelsey Hackett (No. 103

overall)

•The class follows on the heels of the No. 31 ranked class that took the field this season and the No. 30 class that is now juniors

#### HOOS ADD ARM WITH GRAD TRANSFER BRESSLER

- · Virginia added a new arm to the bullpen for the 2023 season with the addition of grad transfer Jenny Bressler to the rotation
- Bressler set a single-season record with 225 strikeouts a year ago and finished her career at UNLV with 599 strikeouts the fourth most in program history
- $\cdot$  She turned in career record of 79-23 with a 1.90 ERA and held opponents to a .220 batting average against.

2023 VIRGINIA SOFTBALL @UVASOFTBALL | #GO**HOOS** 



# A LOOK BACK AT **2022**

#### **HOOS POST BEST ACC START, SET FIRSTS IN 2022**

- $\cdot$  Virginia got off to the best start in ACC play in program history with its 8-1 start to the 2022 campaign
- •The previous best was a 7-2 start in the 2010 season
- · Virginia won three straight ACC series for the first time since that 2010 season to start the 2022 campaign
- The Hoos also swept consecutive three-game series in ACC play for the first time with sweeps of NC State, BC

#### **DEFENSIVE SUCCESS DEFINED 2022 HOOS**

- $\cdot$  The Hoos had a big lift from the defense last season and were second in the ACC with a .975 fielding percentage
- $\cdot$  The Cavaliers have been as high as fourth nationally in fielding percentage and finished rank among the top 20 teams nationally at No. 19
- The .976 fielding percentage set a new single-season mark for UVA

#### HARRIS SETS SINGLE-SEASON SAVE MARK

- · Sophomore Madi Harris set the single-season save mark when she picked up her sixth save of the season against Pitt in the series-clinching win
- $\cdot$  Harris passed Coty Tolar (2006) who posted five saves that season
- $\cdot$  Of her six saves last season, Harris posted five in ACC play (at NC State, 2x at Boston College, at Virginia Tech and vs. Pittsburgh)

#### MCBRIDE DELIVERS WALK-OFF IN THIRD ACC SWEEP

- · Senior Emma McBride deliverd the walk-off hit for the Cavaliers in a run-rule win over Pitt in the series finale
- $\cdot$  McBride came up with the RBI single up the middle to score Sarah Coon and give UVA the 10-2 win in 6 innings
- $\cdot \text{The win gave UVA}$  its third ACC sweep of the season as the Hoos have won four ACC series so far this year

#### HOOS TAKE DOWN NO. 2 FOR ONLY THE THIRD TIME

- · Virginia went on the road and posted a victory over the nation's No. 2 team for only the third time in program history in the series at Virginia Tech
- •The Hoos picked up a 5-3 victory at No. 2 Virginia Tech in the middle game of the three game series and had a 4-3 lead after the top of the eighth in the finale
- $\cdot$  UVA also previously defeated No. 2 FSU (2004) and No. 2 Arizona (2010) for the other two wins over the highest-ranked programs in program history. UVA has never defeated a top-ranked team

#### HOOS PICK UP BIG SERIES WIN VS. NO. 24 IRISH

- The series win over No. 24 Notre Dame hit some marks not seen in a while for the Cavaliers
- The game one win was the first over a ranked team for UVA since 2017 and the first over a ranked team at home since 2011
- The series win over the Irish was the first over a ranked opponent since the 2010 season in a win over UNC

#### **HOOS WIN CONSECUTIVE ACC SERIES - 1st SINCE 2017**

- · Virginia has won back-to-back series in ACC play for the first time since the 2017 season with the series sweep at NC State.
- · That season the Cavaliers defated Georgia Tech and Notre Dame in consecutive series.
- The back-to-back series wins have the Cavaliers sitting at 5-1 in league play, the best start since 2010 when UVA started conference play 6-0.
- •The last time UVA won three straight ACC series was the 2010 season (Maryland, Virginia Tech, North Carolina).

#### **GOLDBERG, GILBERT GO BACK-TO-BACK VS. PIONEERS**

- · Katie Goldberg and Tori Gilbert went back-to-back with solo home runs in the Sunday win over Sacred Heart
- Goldberg delivered a solo shot with one out in the fourth inning before Gilbert followed with her solo shot
- · It marked the first back-to-back home runs for the Hoos since Goldberg and Donna Friedman did it against Clemson (2/29/20)

#### **VANASCCHE, COON GO BACK-TO-BACK AT UNCG**

- · Lauren VanAssche and Sarah Coon then went back-to-back to open the game against UNCG (2/27).
- · VanAssche hit her solo shot to leadoff the game and was followed immediately by Coon with a solo shot that put the Cavaliers up 2-0 out of the gates
- $\cdot$  The leadoff home run from VanAssche was the first to open a game by a Cavaliers since Haley Busby did it against Notre Dame (4/19/19)

#### HOOS GO BACK-TO-BACK-TO-BACK

- · For the first time since the 2015 season, the Hoos hit three consecutive home runs in a 5-3 win over South Alabama (3/5)
- · Katie Goldberg, Tori Gilbert and Gabby Baylog each hit solo shots in the third inning vs. the Jaguars at the Tennessee Invitational
- · It was the first time the Hoos had done it since McKall Miller, Heidi Belk and Allison Davis did it at Longwood (4/15/15)
- · It was also the first time UVA had three home runs in an inning since the fifth inning against Tennessee Tech (2/23/20)

#### **GILBERT WALKS IT OFF WITH HOME RUN**

- $\cdot$  Tori Gilbert walked it off for the Hoos against South Alabama (3/4) to open the Tennessee Invitational
- · Gilbert hit a two-run shot to give UVA the 6-4 win
- $\cdot$  It was the first walkoff home run since Lacy Smith did it against Syracuse (3/17/18)

#### **WEAVER MAKES IT TWO WALK OFF HR FOR THE HOOS**

- · Abby Weaver gave Virginia the second walk-off home run of the season when she walked it off against Notre Dame
- · Weaver came to the plate with two on and two out in the seventh to cap a five-run inning
- · Weaver had an 0-2 count when she hit the three-run shot to the left field bullpen for her first home run of the season and third home run of her career

#### **WEAVER NAMED ACC PLAYER OF THE WEEK**

- $\cdot$  Abby Weaver was named ACC Player of the Week (3/15) after the series win over No. 24 Notre Dame
- $\cdot \text{Weaver}$  hit .500 as part of a 3-1 week that included a win over Maryland in the midweek
- ·Weaver hit the three-run walk off to cap a five-run seventh inning rally in game one, delivering the long ball with two outs and an 0-2 count in her at bat

# NO. 31 RANKED RECRUITING CLASS TOOK THE FIELD FOR CAVALIERS IN 2022

- · Virginia head coach Joanna Hardin followed up on the recruiting success for the 2020 class with a strong 2021 class that took the field for UVA last season
- The Cavaliers signed six players, including four players ranked among the top 50 nationally which tied Virginia for the most top-50 recruits in the ACC for the 2021 signing class.
- $\cdot$  Kailyn Jones (OF) was the No. 22 recruit overall and a top-10 outfielder. She hit .495 at Grayson High School this past season and has been an All-State selection.
- · Shelby Barbee (Util.) was the No. 28 player and helped lead her high school to the North Carolina state championship and twice earned All-State honors.
- · Reece Holbrook (IF) was the No. 45 player and has been an All-State selection as she helped lead Wesleyan High School to a pair of Georgia state championships.
- · Sydney Hartgove (C) was the No. 48 player and is also a two-time All-State selection who hit above .400 as both a freshman and a sophomore.

# PALMER PARK

- Virginia opened its new stadium, Palmer Park, on March 3, 2020 against JMU. Palmer Park is named after former Cavalier pitcher Lisa Palmer and her mother Fran. The Palmers were the lead contributors to the stadium project.
- The Cavaliers hosted a dedication ceremony for Palmer Park prior to Virginia's matchup against Virginia Tech on Friday, March 6, 2020.
- Palmer Park is a state-of-the-art facility which houses all of the Cavaliers' needs. Within the confines of Palmer Park is the team locker room and lounge, athletic training room, meeting rooms and a brand new indoor facility.
- Lisa Palmer pitched for the Cavaliers from 1986-89, establishing school records in wins (74), innings pitched (861.2), complete games (102) and games started (112). She still holds the UVA single-season records for wins (27), shutouts (14) and assists (221).
- The 2022 season is the first time it will be open to the full public for a full season.

@UVASOFTBALL | #GO**HOOS** 



# BATTING CAREER HIGHS

	1 KELSEY <b>HACKETT</b>	
	Date/Last Time	
AB	2x-Last: 3/26/23 at Pittsburgh	1
Runs	2/26/23 vs. Howard	1
Hits	3/04/23 vs. Fairfield	1
2B		0
3B		0
HR		0
RBIs	3/04/23 vs. Fairfield	1
SB	2/26/23 vs. Howard	1

Z IVIILIII JOILEO
Date/Last Time
5/1/22 at Louisville
3x-Last: 3/04/23 vs. DePaul
2/24/22 vo LIMES

AB	5/1/22 at Louisville	5
Runs	3x-Last: 3/04/23 vs. DePaul	2
Hits	2/24/23 vs. UMES	3
2B	6x-Last: 4/01/23 vs. North Carolina	1
3B	5x-Last: 3/05/23 vs. Saint Francis (PA)	1
HR	3/07/23 at Liberty	1
RBIs	2x-Last: 3/04/23 vs. Fairfield	3
SB	10x-Last: 3/21/2023 vs. Hofstra	1

# 4 TORI **GILBERT**

	Date/Last Time	
AB	2x - Last: 4/3/21 Boston College	
Runs	2x - Last 2/21/21 vs. Pittsburgh	3
Hits	4x - Last: 3/6/21 vs. Clemson	3
2B	2/28/20 at Clemson	2
3B	2x - Last: 4/30/22 at Louisville	1
HR	4/26/19 at NC State	2
RBIs	4/26/19 at NC State	5
SB	2x- Last: 2/15/22 vs. Towson	2

# 5 MIKAILA FOX

	Date/Last Time	
	2/7/20 at Charlotte	4
Runs	12x - Last: 5/2/21 at Georgia Tech	1
Hits	4x-Last: 4/24/21 Syracuse	2
2B	4x-Last: 4/24/21 Syracuse	1
3B		0
HR	2x- Last: 4/24/21 Syracuse	1
RBIs	2/29/20 at Clemson	2
	3x-Last: 2/22/20 vs. La Salle	

# 7 SARAH COON

	Date/Last Time	
AB	2/09/23 at Houston	
Runs	2x-Last: 2/26/23 vs. George Washington	3
Hits	2/25/22 vs. Bucknell	3
2B	2x-Last: 2/26/22 vs. Towson	2
3B		0
HR	17x-Last: 3/21/23 vs. Hofstra	1
RBIs	2x-Last: 2/26/22 vs. Towson	4
SB	2/26/23 vs. Howard	2

# 8 KASSIDY HUDSON

	Date/Last Time	
	3x-Last: 3/04/23 vs. Fairfield	
Runs	4x-Last: 3/26/23 at Pittsburgh	1
Hits		0
2B		0
3B		0
HR		0
RBIs		0
SB	2x-Last: 3/04/23 vs. DePaul	1

# 10 JADE **HYLTON**

	Date/Last Time	
AB	13x-Last: 3/26/23 at Pittsburgh	
Runs	8x-Last: 3/26/23 at Pittsburgh	2
Hits	4x-Last: 3/31/23 vs. North Carolina	3
2B	2/10/23 at Sam Houston	2
3B	3x-Last: 3/04/23 vs. Fairfield	1
HR	8x-Last: 3/26/23 at Pittsburgh	1
RBIs	2/26/23 vs. George Washington	5
SB	2/26/23 vs. Howard	3

# 11 ABBY **WEAVER**

	Date/Last Time	
AB	2x - Last: 4/3/21 Boston College	
Runs	3x - Last: 3/04/23 vs. Fairfield	2
Hits	8x - Last: 3/25/23 at Pittsburgh	2
2B	7x -Last: 3/24/23 at Pittsburgh	1
3B		0
HR	6x - Last: 3/36/23 at Pittsburgh	1
RBIs	2x - Last: 2/09/23 at Houston	3
SB	4x -Last: 2/26/23 vs. Howard	2

# 12 LAUREN VANASSCHE

	Date/Last Time	
AB	2x - Last: 2/26/22 vs. Loyola Chicago	5
Runs	2/12/22 vs. Geo. Washington	3
Hits	10x - Last: 3/26/23 at Pittsburgh	2
2B	13x -Last: 3/26/23 at Pittsburgh	1
3B	3/11/23 vs. Georgia Tech	1
HR	2x- Last: 3/5/22 vs. Dartmouth	1
RBIs	4x-Last: 2/26/23 vs. George Washington	2
SB	3/26/22 at Boston College	2

# 16 MARY CAROLINE **EATON**

	Date/Last Time	
AB	3x- Last: 2/18/23 at Minnesota	
Runs	2/09/23 at Houston	2
Hits	2/09/23 at Houston	2
2B	4x-Last: 2/28/23 vs. Radford	1
3B		0
HR	5x - Last: 2/26/23 vs. Howard	1
RBIs	2x-Last: 2/16/23 at UNCG	3
SB		0

# 20 SHELBY BARBEE

	Date/Last Time	
	2/26/23 vs. Howard	2
Runs	2/25/23 vs. St. John's (NY)	1
Hits	3x-Last: 3/04/23 vs. Fairfield	1
2B	3/04/23 vs. Fairfield	1
3B		0
HR		0
RBIs		1
SB		0

# **24 SYDNEY HARTGROVE**

	Date/Last Time	
	3/04/23 vs. Fairfield	
Runs	2/11/23 at Lamar University	1
Hits	4x-Last:3/21/23 vs. Hofstra	1
2B	2/25/23 vs. St. John's (NY)	1
3B		0
HR		0
RBIs	2x-Last: 3/04/23 vs. Fairfield	2
SB	, ,	0

# 27 KATIE GOLDBERG

	Date/Last Time	
AB	2/7/20 at Charlotte	
Runs	12x-Last: 3/24/23 at Pittsburgh	. 2
Hits	9x-Last: 3/24/23 at Pittsburgh	3
2B	3x-Last: 3/24/23 at Pittsburgh	2
3B	3x- Last: 2/26/23 vs. Howard	1
HR	2/20/22 vs. Sacred Heart	2
RBIs	8x-Last: 3/24/23 at Pittsburgh	3
SB		2

# 28 LEAH BOGGS

	Date/ Last Tille	
AB	4/30/22 at Louisville	5
Runs	2/25/22 vs. Towson	3
Hits	14x-Last: 3/25/23 at Pittsburgh	2
2B	17x-Last: 3/31/23 vs. North Carolina	1
3B	3x- Last: 2/25/23 vs. St. John's (NY)	1
HR	6x- Last: 2/28/23 vs. Radford	1
RBIs	5x- Last: 2/09/23 at Houston	3
SB	2/19/22 vs. Sacred Heart	3

## 30 GABBY **BAYLOG**

	Date/ Last Time	
AB	7x-Last: 5/1/22 at Louisville	
Runs	5x-Last:2/28/23 vs. Radford	2
Hits	10x-Last: 4/02//23 vs. North Carolina	2
2B	4/02/23 vs. North Carolina	2
3B	2/09/23 at Houston	1
HR	8x- Last: 3/26/23 at Pittsburgh	1
RBIs	5x-Last: 3/26/23 at Pittsburgh	2
SB	2x-Last: 2/17/23 vs. Marvland	2

2023 VIRGINIA SOFTBALL



# BATTING CAREER **HIGHS**

# 32 REECE HOLBROOK

	Date/Last Time	
	2x-Last 4/16/22 at Va. Tech	
Runs	3/04/23 vs. Fairfield	2
Hits	4/3/22 Florida State	2
2B	2x-Last: 3/04/23 vs. Fairfield	1
3B		0
HR	2/28/23 vs. Radford	1
RBIs	4x - Last: 2/28/23 vs. Radford	1
SB	2/26/22 vs. Towson	1

# 34 KELLY **AYER**

# Date/Last Time

AB	8x - Last: 3/10/23 vs. Georgia Tech	4
Runs	6x - Last: 3/24/23 at Pittsburgh	2
Hits	2/26/22 vs. Loyola Chicago	3
2B	7x-Last: 3/24/23 at Pittsburgh	1
3B		0
HR		0
RBIs	2/26/22 vs. Towson	3
SR	3/05/23 vs. Saint Francis (PA)	1

# 3 - Courtney Layne - LHP - Fr.

												, ,	-												
	ERA	W	L	APP	GS	CG	SH0	SV	IP	Н	R	ER	ВВ	S0	2B	3B	HR	BF	BAVG	WP	НВР	BK	SFA	SHA	
2023	4.47	2	0	7	1	0	0	0	15.2	16	12	10	4	19	3	1	1	70	.246	1	1	0	0	0	
TOTAL	4 47	2	0	7	1	0	Λ	Λ	15.0	1.0	10	10	4	10	2	1	1	70	246	-1	1	0			

		-			•	-
SE	$\Delta \sim$		M I	• 11	м	
JL					МΠ	ľ

IP	6.0	at Pittsburgh (3/26)
Н	6	vs. Radford (2/28/23)
R	5	at Houston (2/09/23)
ER	5	at Houston (2/09/23)
BB	2	at Houston (2/09/23)
K	6	vs. Radford (2/28/23)

## **CAREER HIGHS**

ΙP	6.0	at Pittsburgh (3/26/23)
Н	6	vs. Radford (2/28/23)
R	5	at Houston (2/09/23)
ER	5	at Houston (2/09/23)
BB	2	at Houston (2/09/23)
K	6	vs. Radford (2/28/23)

# THE LAST TIME IN STARTS

Shutout
Complete Game
Worked 5+ inn
5+ K'svs. Radford (2/28/23)
No Walksvs. Radford (2/28/23)
No-hitter
Perfect Game

## THE LAST TIME IN RELIEF

0 ER	vs. Fairfield	(3/04/23)
Worked 3+ inn .	at Pittsburgh	(3/26/23)
5+ K's		
No Walks	vs. Georgia Tech	(3/11/23)
Farned Save	_	

#### 2023 Season

Date	Opponent	GS	IP	Н	R	ER	BB	SO	DEC	
2/09	at Houston		0.2	4	5	5	2	1	-	
2/25	vs. St. John's (NY)		1.1	0	0	0	1	2	-	
2/26	vs. Howard		1.0	0	0	0	0	0	-	
2/28	vs. Radford	*	4.0	6	2	2	0	6	W	
3/04	vs. Fairfield		1.0	1	1	0	0	3	-	
3/11	vs. Georgia Tech		1.2	2	1	1	0	3	-	
3/26	at Pittsburgh		6.0	3	3	2	1	4	W	



									6 -	Jen	ny B	ressl	er - F	RHP -	Gr.									
	ERA	W	L	APP	GS	CG	SH0	SV	IP	Н	R	ER	ВВ	S0	2B	3B	HR	BF	BAVG	WP	НВР	ВК	SFA	SHA
2019	2.10	23	5	37	30	15	6	1	183.0	171	62	55	59	154	28	2	11	786	.285	3	19	0	4	10
2020	1.27	11	3	16	13	7	5	2	82.2	51	24	15	30	89	2	0	7	335	.179	3	8	0	1	11
2021	2.39	15	7	29	22	10	4	3	128.2	99	50	15	57	131	6	1	18	547	.209	4	11	0	2	4
2022	1.67	28	7	48	33	18	9	6	221.2	155	65	53	67	224	15	1	13	899	.193	12	16	0	4	9
2023	1.56	7	1	20	8	2	1	3	63.0	52	15	14	21	82	7	1	5	259	.201	2	2	0	0	3
TOTAL	1.87	84	23	150	106	52	25	15	679.0	528	216	181	234	680	58	5	54	2826	.213	24	56	0	11	37

SE			

ΙP	7.0	vs. North Carolina
(4/0)	1)	
Н	6	at Lamar U. (2/11)
R	3	at Maryland (2/18)
ER	3	at Maryland (2/18)
BB	4	2xMR:vs. SJU (2/23)
		CAREER HIGHS
IP	9.2	San Diego State (4/10/22)
Н	13	San Diego State (4/10/22)
R	5 2x	MR:San Diego St. (4/10/22)
ER	7	Utah (2/20/21)
BB	8	San Diego State (3/26/22)
K	13	Utah Valley (2/06/21)

## THE LAST TIME IN STARTS

Shutout	vs. UNC (4/01/23)
Complete Game	vs. UNC (4/01/23)
Worked 5+ inn	vs. UNC (4/01/23)
5+ K's	vs. UNC (4/01/23
No Walks	vs. DePaul (3/04/23)
No-hitter	
Perfect Game	

## THE LAST TIME IN RELIEF

0 ER	vs. UNC (4/02/23)
Worked 3+ inn	at Clemson (3/19/23)
5+ K's	vs. UNC (4/02/23)
No Walks	vs. UNC (4/02/23)
Earned Savevs. Ge	eorge Mason (3/05/23)

#### 2023 Season

Date	Opponent	GS	IP	Н	R	ER	BB	SO	DEC
2/09	at Houston	*	4.0	3	1	1	0	5	W
2/11	at Lamar University	*	5.0	6	1	1	2	7	W
2/12	vs. Nebraska		3.0	1	0	0	1	2	
2/16	at UNC Greensboro		2.1	2	1	1	4	5	-
2/18	vs. #23 Maryland	*	3.0	4	3	3	2	3	L
2/19	vs. Minnesota		0.2	1	0	0	0	1	
2/25	vs. St. John's (NY)	*	4.2	1	0	0	4	4	W
2/26	vs. George Washing	gton	1.0	0	0	0	0	0	-
2/28	vs. Radford	*	5.0	1	0	0	1	6	W
3/04	vs. DePaul	*	6.0	6	1	1	0	7	W
3/05	vs. Saint Francis		1.1	1	0	0	0	1	-
3/05	vs. George Mason		0.2	0	0	0	1	1	-
3/07	at Liberty		2.0	5	3	3	0	4	-
3/10	vs. Georgia Tech		1.1	1	1	1	0	2	-
3/11	vs. Georgia Tech		0.0	2	1	1	0	0	-
3/19	at Clemson		5.0	3	0	0	3	6	-
3/21	vs. Hofstra	*	5.2	5	1	0	1	8	W
3/25	at Pittsburgh		2.2	5	2	2	0	4	-
4/01	vs. North Carolina	*	7.0	3	0	0	2	10	W
4/02	vs. North Carolina		2.2	3	0	0	0	6	-



										13	- Ma	adiso	n Hai	rris -	RHP	- <b>S</b> o.	ı								
		ERA	W	L	APP	GS	CG	SH0	SV	IP	Н	R	ER	BB	S0	2B	3B	HR	BF	BAVG	WP	HBP	BK	SFA	SHA
20	21	5.06	2	3	21	0	0	0	2	27.2	27	26	20	17	25	6	1	1	135	.250	5	6	0	0	4
20	22	2.60	1	2	21	1	0	0	6	29.2	29	11	11	20	30	7	0	4	139	.255	2	2	0	0	0
20	23	0.00	0	0	3	0	0	0	0	2.0	1	0	0	0	4	0	0	0	9	.143	0	2	0	0	0
TO	TAL	3.66	3	5	47	1	0	0	8	59.1	57	37	31	37	59	13	1	5	283	.246	7	10	0	0	4

• • • • • • •	
	SEASON HIGHS
IP	1.0 2xMR: vs. Fairfield
Н	1 vs. Fairfield (3/04/23)
R	
ER	
BB	
K	1 2xMR: vs. Fairfield
	CAREER HIGHS
	CARLLE IIIGIIS
ΙP	3.1 #13 Duke (4/10/22)
Н	5 2x-Last: #13 Duke (4/10/22)
R	5 Liberty (4/6/21)
ER	4 vs. #2 FSU (4/3)
BB	5 at NC State (3/18/21)
K	3 6x-Last #13 Duke (4/10/22)

## THE LAST TIME IN STARTS

0 ER
Shutout
Complete Game
Worked 5+ inn
5+ K's
No Walks
No-hitter
Perfect Game

## THE LAST TIME IN RELIEF

0 ER	vs. Saint Francis (3/05/23)
Worked 3+ inn	4/10/22 #13 Duke
5+ K's	
No Walks	vs. Saint Francis (3/05/23)
Farned Save	4/23/22 vs. Pitt

	202	3 Sea	son					
Date	Opponent GS	IP	Н	R	ER	BB	S0	DEC
2/26	vs. George Washington	1.0	0	0	0	0	1	-
3/04	vs. Fairfield	1.0	0	0	0	0	3	-
3/05	vs. Saint Francis (PA)	0.0	1	0	0	0	0	-

		202	2 Sea	ason					
Date	Opponent	GS	IP	Н	R	ER	BB	S0	DEC
2/25	vs. Bucknell		1.0	0	0	0	0	3	-
2/26	vs. Loyola-Chicago		1.0	0	0	0	1	0	-
2/27	at UNCG		2.2	2	0	0	0	3	-
3/1	at Liberty		1.1	2	0	0	1	0	-
3/5	vs. Dartmouth		1.0	2	0	0	0	2	S, 1
3/6	at #18 Tennessee		2.1	3	0	0	0	2	-
3/13	#24 Notre Dame		1.2	2	1	1	0	0	L
3/15	North Dakota State		1.0	1	0	0	0	3	-
3/18	at NC State		1.2	0	0	0	5	3	W
3/19	at NC State		0.1	0	0	0	0	1	S, 2
3/20	at NC State		1.0	0	0	0	1	0	-
3/26	at Boston College		1.1	0	0	0	0	2	S, 3
3/27	at Boston College		2.0	2	1	1	0	1	S, 4
3/29	Longwood		1.2	1	0	0	2	1	-
4/3	#2 Florida State	*	1.0	4	4	4	2	0	L
4/6	JMU		1.0	0	0	0	0	2	-
4/10	#13 Duke		3.1	5	3	3	2	3	-
4/15	at #2 Va. Tech		0.1	0	0	0	1	0	S, 5
4/16	at #2 Va. Tech		0.1	1	0	0	1	1	-
4/23	Pittsburgh		0.1	0	0	0	1	0	S, 6
5/1	at Louisville		0.1	2	1	1	2	0	-
5/24	Central Ark.		1.0	0	0	0	1	2	-
5/25	at Kansas		2.0	2	1	1	0	1	-

# 2021 Season

Date	Opponent	GS	IP	Н	R	ER	BB	S0	DEC
2/13	at #14 Georgia		2.0	3	4	2	2	2	L
2/13	vs. S. Alabama		1.1	1	0	0	0	1	W
2/19	vs. Pittsburgh		2.1	5	3	3	0	2	L
2/20	vs. Louisville		1.1	2	2	2	1	0	L
2/27	G. Washington		0.1	1	0	0	1	1	S, 1
2/28	G. Washington		2.2	1	0	0	1	2	W
3/6	Clemson		1.2	1	0	0	1	3	-
3/6	Clemson		1.1	0	1	0	1	2	-
3/7	Clemson		1.0	2	3	2	0	0	-
3/13	at #13 Duke		1.2	3	3	3	1	0	-
3/22	NC State		0.0	0	0	0	2	0	-
3/30	#19 Va. Tech		3.0	3	1	1	1	2	-
4/1	Bo. College - Gm 2		1.0	0	0	0	0	2	-
4/2	Boston College		1.0	0	0	0	1	1	-
4/6	Liberty		1.1	4	5	3	1	1	-
4/11	at UNC - Gm 2		1.1	0	0	0	1	1	S, 2
4/16	at Notre Dame		0.0	1	3	3	1	0	-
4/25	Syracuse		1.0	0	0	0	1	0	-
4/30	at Ga. Tech - Gm 1		2.0	1	1	1	1	3	-
5/1	at Ga. Tech		0.1	0	0	0	0	1	-
5/2	at Ga. Tech		1.0	0	0	0	0	1	-



									14	4 - E	den E	3igha	ım - I	RHP ·	· Fr.									
	ERA	W	L	APP	GS	CG	SH0	SV	IP	Н	R	ER	ВВ	S0	2B	3B	HR	BF	BAVG	WP	НВР	ВК	SFA	SHA
2023	1.52	9	4	18	13	7	5	2	83.0	43	18	18	38	92	7	0	2	334	.154	2	7	0	0	9
TOTAL	1.52	9	4	18	13	7	5	2	83.0	43	18	18	38	92	7	0	2	334	.154	2	7	0	0	9

	S	EASON HIGHS			202	3 Sea	ason					
ΙP	7.0	5xMR vs. UNC (3/31)	Date	Opponent	GS	IP	Н	R	ER	BB	S0	DEC
H	7	•	2/09	vs. Lamar University	*	7.0	0	0	0	3	9	W
	-	vs. UNC (4/02)	2/10	at Sam Houston		2.0	2	0	0	1	3	S, 1
R	5	vs. UNC (4/02)	2/11	at Lamar University		2.0	0	0	0	3	4	S, 2
ER	5	vs. UNC (4/02)	2/17	vs. #23 Maryland	*	7.0	3	2	2	4	7	L
BB	5	vs. Minnesota (2/19)	2/19	vs. Minnesota	*	6.1	2	1	1	5	7	-
K	10	vs. George Mason (3/5)	2/23	vs. Longwood		2.0	1	0	0	1	3	-
۲۱	10	vs. deorge Mason (3/3)	2/24	vs. UMES	*	6.0	3	2	2	3	7	W
	•	AREER HIGHS	2/26	vs. Howard	*	4.0	2	0	0	1	4	W
ID			3/05	vs. George Mason	*	6.1	5	1	1	3	10	W
ΙP	7.0	5xMR vs. UNC (3/31)	3/10	vs. Georgia Tech	*	4.2	4	4	4	2	7	L
Н	7	vs. UNC (4/02)	3/11	vs. Georgia Tech	*	7.0	3	0	0	2	4	W
R	5	vs. UNC (4/02)	3/18	at Clemson	*	2.2	3	3	3	2	5	L
ER	5	vs. UNC (4/02)	3/19	at Clemson		0.2	0	0	0	1	0	-
	5		3/21	vs. Hofstra	*	7.0	1	0	0	1	9	W
BB	•	vs. Minnesota (2/19)	3/24	at Pittsburgh	*	5.0	4	0	0	2	2	W
K	10	vs. George Mason (3/5)	3/25	at Pittsburgh		2.0	0	0	0	0	2	W
			3/31	vs. North Carolina	*	7.0	3	0	0	3	4	W
	THE LA	AST TIME IN STARTS	4/02	vs. North Carolina	*	4.1	7	5	5	1	5	L
Shuto	out	vs. UNC (3/31/23)										
Comp	lete Game	evs. UNC (3/31/23)										
Worke	ed 5+ inn .	UNC (3/31/23)										
5+ K'	S	UNC (4/02/23)										
No W												

Perfect Game
THE LAST TIME IN RELIEF

No-hitter .....vs. Lamar U. (2/09/23)

	. at Pittsburgh (3/25/23)
5+ K's	. at Pittsburgh (3/25/23)
	vs. Lamar U (2/11/23)

2023 VIRGINIA SOFTBALL @UVASOFTBALL | #GOHOOS



									1	7 - N	Tolly	Grub	e - R	HP -	Sr.									
	ERA	W	L	APP	GS	CG	SH0	SV	IP	н	R	ER	ВВ	S0	2B	3B	HR	BF	BAVG	WP	НВР	BK	SFA	SHA
2020	3.63	2	7	12	9	3	0	0	46.1	50	32	24	22	42	8	0	4	222	.256	2	4	0	1	0
2021	3.95	2	4	15	10	0	0	0	44.1	45	27	25	32	32	10	3	3	215	.257	10	4	0	0	4
2022	4.76	3	4	14	12	0	0	0	50.0	70	45	34	15	31	18	3	3	200	.346	4	2	0	3	2
2023	1.60	7	6	14	13	2	1	0	57.0	38	17	13	15	35	4	1	3	224	.184	0	0	0	1	1
TOTAL	3.40	14	21	58	44	5	1	0	197.2	203	121	96	84	140	40	7	13	898	.256	16	10	0	5	7

		JEAJUN MIUMJ
IP	9.0	at Minnesota (2/18)
Н	3	2xMR at Clemson (3/19)
R	2	2xMR at Clemson (3/19)
ER	3	2xMR vs. Georgia Tech (3/11)
BB	3	2XMR: vs. Longwood (2/23)
K	8	vs. Longwood (2/23)

**CEACON HIGHE** 

#### **CAREER HIGHS**

ΙP	9.0	at Minnesota (2/18/23)
Н	10	at Clemson (2/29/20)
R	8	at Clemson (2/29/20)
ER	8	at Clemson (2/29/20)
BB	6	vs. NC State (3/21/21)
K	9	vs. La Salle (2/22/20)

## THE LAST TIME IN STARTS

0 ER	at Pittsburgh (3/25/23)
Shutout	Boston College (4/1/21)
Complete Game	at Minnesota (2/18/23)
Worked 5+ inn	at Clemson (3/18/23)
5+ K's	vs. Fairfield (3/04/23)
No Walks	at Pittsburgh (3/25/23)
No-hitter	
Perfect Game	

### THE LAST TIME IN RELIEF

0 ER	Syracuse (4/23/21)
Worked 3+ inn	#2 FSU (4/1/22)
5+ K's	
	at #2 Va. Tech (4/16/22)
Earned Save	

2023 Season									
Date	Opponent	GS	IP	Н	R	ER	BB	S0	DEC
2/10	at Sam Houston	*	4.2	1	0	0	1	1	W
2/12	vs. Nebraska	*	4.0	3	2	2	1	3	L
2/16	at UNC Greensboro	*	4.2	2	1	1	3	2	W
2/18	at Minnesota	*	9.0	3	0	0	1	5	W
2/19	vs. Minnesota		1.0	3	1	1	0	0	L
2/23	vs. Longwood	*	5.0	2	1	0	3	8	W
2/25	vs. St. John's		0.0	0	0	0	0	0	-
2/26	vs. George Washing	ton*	3.0	2	1	0	1	2	W
3/04	vs. Fairfield	*	3.0	2	0	0	0	5	W
3/05	vs. Saint Francis	*	5.2	4	2	2	1	2	W
3/07	at Liberty	*	3.0	4	3	3	0	3	L
3/11	vs. Georgia Tech	*	5.1	4	3	3	1	3	L
3/18	at Clemson	*	6.0	2	1	0	2	0	L
3/19	at Clemson	*	0.1	3	2	1	1	0	L
3/25	at Pittsburgh	*	2.1	3	0	0	0	1	-

		202	2 Sea	ason					
Date	Opponent	GS	IP	Н	R	ER	BB	SO	DEC
2/20	vs. Sacred Heart	*	2.2	3	0	0	0	5	-
2/26	vs. Towson	*	1.0	3	2	2	0	1	-
3/4	at #18 Tennessee	*	1.0	2	2	1	0	1	-
3/29	Longwood		2.0	4	3	1	0	2	-
4/1	#2 Florida State		4.0	7	6	6	2	0	-
4/3	#2 Florida State		2.1	2	1	1	4	2	-
4/9	#13 Duke - Gm 1	*	2.1	6	5	5	1	3	L
4/10	#13 Duke	*	2.2	5	7	2	1	1	L
4/15	at #2 Va. Tech	*	6.2	8	3	2	0	5	W
4/16	at #2 Va. Tech		4.0	6	4	3	0	1	L
4/22	Pittsburgh	*	6.0	5	2	1	1	4	W
4/24	Pittsburgh		2.0	4	1	1	1	0	-
4/29	at Louisville	*	3.0	5	3	3	1	1	-
5/1	at Louisville		1.1	3	2	2	1	0	-
5/22	vs. Bowling Green	*	4.0	1	0	0	1	2	-
5/25	at Kansas	*	1.0	2	2	2	1	1	-

2021 Season									
Date	Opponent	GS	IP	Н	R	ER	BB	SO	DEC
2/13	at #14 Georgia	*	4.0	4	1	1	0	2	-
2/19	vs. Pittsburgh	*	2.2	4	4	3	4	3	-
2/21	vs. Pittsburgh	*	3.1	4	3	3	1	3	-
2/28	G. Washington	*	2.0	4	3	3	2	0	-
3/6	Clemson	*	5.2	5	3	3	3	5	L
3/13	at #13 Duke	*	2.1	5	4	4	2	1	-
3/21	NC State	*	5.1	2	0	0	6	6	W
4/1	Bo. College - Gm 1	*	4.0	3	0	0	1	4	W
4/11	at UNC - Gm 1		1.0	0	1	1	2	0	L
4/16	at Notre Dame	*	6.0	7	4	3	4	5	L
4/18	at Notre Dame		1.2	1	0	0	1	0	-
4/23	Syracuse - Gm 1		2.0	1	0	0	2	1	-
4/30	at Ga. Tech - Gm 1		2.0	2	3	3	2	1	L
5/1	at Ga. Tech		1.1	1	0	0	1	1	-
5/2	at Ga. Tech		1.0	2	1	1	1	0	-

		202	0 Sea	ason					
Date	Opponent	GS	IP	Н	R	ER	BB	S0	DEC
2/7	at Charlotte		3.0	4	2	2	1	2	-
2/8	vs. App State	*	7.0	5	1	0	0	6	L
2/14	vs. UNCG	*	5.0	4	2	1	2	4	L
2/22	vs La Salle	*	5.0	4	2	0	2	9	W
2/23	vs Tennessee Tech	*	3.1	4	2	1	1	4	-
2/28	at Clemson		1.1	2	1	1	0	1	L
2/29	at Clemson	*	3.0	10	8	8	3	3	L
3/1	at Clemson	*	2.0	7	4	3	1	2	L
3/3	JMU	*	4.2	4	5	5	5	5	L
3/7	Virginia Tech	*	4.1	3	4	3	2	3	L
3/8	Virginia Tech		0.2	0	0	0	0	0	-
3/10	Bucknell	*	7.0	3	1	0	5	3	W



	19 - Mackenzie Wooten - RHP - Sr.																							
	ERA	W	L	APP	GS	CG	SH0	SV	IP	Н	R	ER	ВВ	S0	2B	3B	HR	BF	BAVG	WP	НВР	ВК	SFA	SHA
2020	5.13	2	0	15	2	0	0	1	28.2	29	21	21	11	19	2	1	4	133	.261	0	8	0	1	2
2021	5.35	1	2	22	0	0	0	1	34.0	48	35	26	21	19	6	6	3	170	.331	4	1	0	2	1
2022	2.63	4	2	21	1	0	0	1	42.2	48	17	16	15	19	14	1	1	188	.253	2	3	0	0	0
2023	3.00	0	0	2	0	0	0	0	2.1	2	1	1	1	2	0	0	0	11	.200	0	0	0	0	0
TOTAL	4.16	7	4	60	3	0	0	3	107.1	127	74	64	48	59	22	8	8	502	.291	6	12	0	3	3

		SEASON HIGHS
IP	1.1	at Houstson (2/09/23)
Н	2	at Houstson (2/09/23)
R	1	at Houstson (2/09/23)
ER	1	at Houstson (2/09/23)
BB	1	at Houstson (2/09/23)
K	1	at Houstson (2/09/23)
		CADEED HIGHE

CA	RE	ER	HIG	HS
_				

IP	4.2	3x-Last: vs. #2 FSU (4/2/22)
Н	10	Georgetown (2/15/20)
R	6	Georgetown (2/15/20)
ER	6	Georgetown (2/15/20)
BB	3	3x - Last #2 FSU (4/2/22)
K	3	5x-Last: vs. UNC (2/13/22)

# THE LAST TIME IN STARTS

Shutout	
Complete Game	
Worked 5+ inn	
5+ K's	
	Georgetown 2/15/20
No-hitter	
Perfect Game	

## THE LAST TIME IN RELIEF

0 ER	4/9/22 #13 Duke
Worked 3+ inn	4/30/22 at Louisville
5+ K's	
No Walks	4/14/22 at #2 VT
Earned Save	2/20/21 vs. Pittsburgh

		202	3 Sea	son					
Date	Opponent	GS	IP	Н	R	ER	BB	S0	DEC
2/09	at Houston		1.1	2	1	1	1	1	-
2/28	vs. Radford		1.0	0	0	0	0	1	-
		202	2 Sea	son					
Date	Opponent	GS	IP	Н	R	ER	BB	S0	DEC
2/10	at Charlotte		0.1	1	1	1	0	0	-
2/13	vs. N. Carolina		1.0	1	0	0	1	3	-
2/18	vs. Sacred Heart		2.0	2	0	0	0	0	-
2/19	vs. Sacred Heart		3.2	3	0	0	1	2	W
2/25	vs. Towson		1.0	0	0	0	0	1	-
2/26	vs. Towson		2.0	2	0	0	0	0	-
2/27	at UNCG		0.0	1	2	2	1	0	-
3/1	at Liberty		1.2	1	1	1	0	1	-
3/5	vs. South Alabama		1.1	3	1	1	0	1	-
3/15	North Dakota State		2.2	1	0	0	0	0	-
3/26	at Boston College	*	2.0	2	0	0	2	1	-
3/29	Longwood		1.1	1	0	0	1	2	-
4/2	#2 Florida State		4.2	3	2	1	3	1	-
4/6	JMU		2.2	3	0	0	1	1	W
4/9	#13 Duke - Gm 2		1.1	2	0	0	1	0	-
4/14	at #2 Va. Tech		0.1	3	2	2	0	0	-
4/24	Pittsburgh		3.2	2	1	1	2	2	W
4/30	at Louisville		4.0	5	1	1	1	2	W
5/1	at Louisville		3.0	2	3	3	1	0	L
5/22	vs. Bowling Green		1.0	3	2	2	0	1	-
5/25	at Kansas		3.0	7	1	1	0	1	-

	2021 Season									
Date	Opponent	GS	IP	Н	R	ER	BB	<b>SO</b>	DEC	
2/13	vs. S. Alabama		1.2	4	1	1	0	0	-	
2/20	vs. Louisville		1.0	2	0	0	1	2	-	
2/20	vs. Pittsburgh		0.2	0	0	0	0	1	S, 1	
2/21	vs. Louisville		1.0	0	0	0	0	1	-	
2/21	vs. Pittsburgh		1.2	0	0	0	0	1	W	
2/27	JMU		2.1	2	1	1	3	1	-	
2/28	G. Washington		4.1	2	0	0	1	3	-	
3/6	Clemson		1.0	2	4	4	2	0	L	
3/7	Clemson		1.0	1	2	0	1	0	-	
3/13	at #13 Duke		0.2	2	3	3	2	0	-	
3/14	at #13 Duke		1.0	1	0	0	1	0	-	
3/24	at #19 Va. Tech		1.0	2	2	1	0	2	-	
3/30	#19 Va Tech		0.0	4	3	3	0	0	-	
4/2	Boston College		2.2	3	3	1	1	3	L	
4/6	Liberty		0.2	2	3	3	2	0	-	
4/10	at UNC		3.1	6	3	3	1	2	-	
4/11	at UNC - Gm 1		0.2	2	3	1	1	0	-	
4/23	Syracuse - Game 1		2.1	2	0	0	1	2	-	
4/25	Syracuse		3.0	0	0	0	0	1	-	
4/30	at Ga. Tech - Gm 1		2.0	6	3	3	0	0	-	
5/1	at Ga. Tech		1.1	2	3	1	3	0	-	
5/2	at Ga. Tech		0.2	1	1	1	1	0	-	
		202	0 Se	ason						
					_					

Date	Opponent	GS	IP	Н	R	ER	BB	<b>SO</b>	DEC
2/7	at Charlotte		4.2	2	0	0	1	3	W
2/9	vs App State	*	0.0	3	4	4	0	0	-
2/14	vs UNCG		1.0	0	0	0	1	1	-
2/14	at Winthrop		1.1	0	0	0	0	1	-
2/15	vs Holy Cross		2.0	1	0	0	0	1	-
2/15	vs Georgetown	*	4.2	10	6	6	0	3	-
2/16	vs Boston		0.1	0	0	0	0	0	-
2/21	vs Maine		2.0	0	0	0	1	2	W
2/23	vs Tennessee Tech		1.0	0	0	0	0	0	-
2/28	at Clemson		2.0	3	3	3	4	3	-
3/1	at Clemson		3.0	5	4	4	1	2	-
3/6	Virginia Tech		2.2	2	2	2	1	1	-
3/8	Virginia Tech		0.2	1	2	2	0	0	-
3/10	Bucknell		1.0	0	0	0	0	1	S, 1



	25 - Mikayla Houge - RHP - Jr.																							
	ERA	W	L	APP	GS	CG	SH0	SV	IP	Н	R	ER	ВВ	S0	2B	3B	HR	BF	BAVG	WP	HBP	BK	SFA	SHA
2021	3.42	5	11	26	20	2	1	3	102.1	100	61	50	27	56	22	5	11	446	.251	14	8	0	5	7
2022	3.73	9	6	29	15	2	0	2	97.2	94	55	52	25	45	16	4	14	419	.237	7	4	0	1	4
2023	2.33	0	0	2	0	0	0	0	3.0	3	1	1	0	4	0	0	0	11	.273	0	0	0	0	0
TOTAL	3.55	14	17	59	35	4	1	5	203.0	197	117	103	52	105	38	9	25	876	.248	21	12	0	6	11

		SEASON HIGHS
IP	2.0	at Maryland (2/18)
Н	3	at Maryland (2/18)
R	1	at Maryland (2/18)
ER	1	at Maryland (2/18)
BB	-	
K	3	vs. Howard (2/26)
		CAREER HIGHS
IP	7.0	3x-Last: vs. GW (2/12)
Н	7	3x-MR: at Tennessee (3/6)
R	5	4x-MR: at Tennessee (3/6)
ER	5	2x-MR: at Tennessee (3/6)
BB	3	3x-Last: Bo. College (4/2)
K	12	vs. Pittsburgh (2/20)

## THE LAST TIME IN STARTS

0 ER	2/26/22 vs. Loyola
Shutout	2/26/22 vs. Loyola
Complete Game	3/26/22 at BC
Worked 5+ inn	3/26/22 at BC
5+ K's	2/26 vs. Loyola
No Walks	3/11 Notre Dame
No-hitter	
Perfect Game	

## THE LAST TIME IN RELIEF

0 ER	vs. Howard (2/26)
Worked 3+ inn	. 4/29/22 at Louisville
5+ K's	
No Walks	
Earned Save	. 4/30/22 at Louisville

Date	Opponent	GS	IP	Н	R	ER	BB	S0	DEC
2/18	vs. #23 Maryland		2.0	3	1	1	0	1	-
2/26	vs. Howard		1.0	0	0	0	0	3	-

		202	2 Sea	son					
Date	Opponent	GS	IP	Н	R	ER	BB	S0	DEC
2/10	at Charlotte		0.2	2	1	1	0	0	-
2/11	vs. Lipscomb		1.2	2	0	0	0	1	S, 1
2/11	at South Carolina		1.1	1	1	1	0	3	-
2/12	vs. G. Washington	*	7.0	5	1	1	0	2	W
2/18	vs. Sacred Heart		2.2	0	0	0	0	0	-
2/18	at Charleston So.	*	7.0	3	1	1	0	2	W
2/19	vs. Sacred Heart	*	3.1	5	4	4	2	2	-
2/20	vs. Sacred Heart		2.1	0	0	0	0	0	W
2/25	vs. Towson	*	4.0	6	2	2	0	5	W
2/26	vs. Loyola-Chicago	*	6.0	2	0	0	2	5	W
2/27	at UNCG	*	2.1	4	3	3	0	1	L
3/1	at Liberty		3.0	5	3	3	1	1	L
3/4	vs. South Alabama	*	5.1	4	4	4	2	2	-
3/5	vs. South Alabama	*	5.2	3	2	2	1	2	W
3/6	at #18 Tennessee	*	3.2	7	5	5	1	2	L
3/8	Maryland		2.0	1	0	0	1	0	-
3/11	#24 Notre Dame	*	5.2	6	3	2	0	0	-
3/13	#24 Notre Dame	*	0.1	2	2	2	1	1	-
3/15	North Dakota State	*	3.1	3	2	2	1	0	L
3/19	at NC State		3.1	1	0	0	2	2	W
3/20	at NC State		1.0	0	0	0	1	2	-
3/22	Liberty		3.1	2	2	1	2	2	-
3/25	at Boston College		6.0	5	2	1	0	2	W
3/26	at Boston College	*	5.0	9	4	4	2	3	W
4/23	Pittsburgh		1.0	2	1	1	1	0	-
4/24	Pittsburgh		0.1	1	0	0	0	0	-
4/29	at Louisville		3.0	1	2	2	2	2	L
4/30	at Louisville		1.2	1	0	0	0	0	S, 2
5/1	at Louisville	*	0.2	3	3	3	1	0	-
5/24	vs. Central Ark.	*	3.2	5	4	4	2	2	-

		202	1 Sea	ason					
Date	Opponent	GS	IP	Н	R	ER	BB	S0	DEC
2/13	vs. S. Alabama	*	3.0	5	2	2	0	3	-
2/20	vs. Pittsburgh	*	6.1	5	2	2	1	12	W
2/21	vs. Louisville		1.1	1	1	1	0	1	-
2/27	JMU	*	3.2	4	3	2	3	1	L
2/28	G. Washington	*	7.0	3	1	1	0	3	W
3/6	Clemson	*	4.1	2	1	1	2	3	-
3/7	Clemson	*	2.1	4	3	3	0	1	L
3/12	at #13 Duke	*	5.2	4	3	2	3	3	L
3/14	at #13 Duke	*	3.0	4	4	4	2	0	L
3/20	NC State	*	3.1	5	4	3	2	1	-
3/21	NC State		1.2	0	0	0	0	3	S, 1
3/24	at #19 Va. Tech	*	4.0	5	3	3	0	0	L
4/1	Bo. College - Gm 1		3.0	0	0	0	0	2	S, 2
4/2	Boston College	*	3.0	3	0	0	3	3	-
4/3	Boston College		5.2	3	0	0	2	2	W
4/6	Liberty		1.0	0	0	0	0	1	-
4/9	at UNC	*	5.2	5	4	2	0	1	-
4/11	at UNC - Gm 2	*	5.2	7	5	3	1	1	-
4/17	at Notre Dame Gm	1*	4.0	6	5	5	1	1	L
4/18	at Notre Dame		4.1	5	5	4	2	2	L
4/20	Radford		1.1	1	0	0	0	1	S, 3
4/21	at Liberty	*	4.2	7	3	3	2	1	L

4/23 Syracuse - Game 2 \* 4.0 4 4 1

4/30 at Ga. Tech - Gm 2 \* 4.0 6 4

\* 7.0 4

\* 3.1 6 4

4/24 Syracuse

5/2 at Ga. Tech

@UVASOFTBALL | #GOHOOS

0



26 - Savanah Henley - LHP - Jr.																								
	ERA	W	L	APP	GS	CG	SH0	SV	IP	Н	R	ER	ВВ	S0	2B	3B	HR	BF	BAVG	WP	HBP	BK	SFA	SHA
2021	3.18	5	7	24	11	4	1	0	72.2	73	47	33	37	56	15	2	4	338	.263	8	8	0	1	1
2022	5.14	6	7	19	8	0	0	0	49.0	61	43	36	28	38	15	5	5	235	.305	5	5	0	2	2
2023	2.92	0	0	9	1	0	0	1	12.0	10	5	5	6	18	1	0	1	51	.227	2	1	0	0	0
TOTA	L 3.88	11	14	50	20	4	1	1	133.2	144	95	74	71	112	31	7	10	624	.265	2	1	0	12	3

		SEASON HIGHS
IP	3.1	at Clemson (3/18)
Н	3	at Pittsburgh (3/26)
R	2	2xMR at Pittsburgh
(3/2)	26)	
ER	2	2xMR at Pittsburgh
(3/2)	26)	

#### **CAREER HIGHS**

IΡ	7.0	3x-Last: vs. IU (4/10/21)
Н	7	3x-MR at Tenn (3/4/22)
R	6	at Iowa (2/28/21)
ER	5	3x, MR vs. #2 FSU (4/2/22)
BB	5	2x-Mr: at USC (2/11/22)
K	13	at Minnesota (4/3/21)

# THE LAST TIME IN STARTS

0 ER	4/9/21 at Indiana
Shutout	4/3/21 at Minnesota
Complete Game	4/10/21 at Indiana
Worked 5+ inn	2/13/22 vs. UNC
5+ K's	3/19/22 at NC State
No Walks	3/29/22 Longwood
No-hitter	
Perfect Game	

# THE LAST TIME IN RELIEF

0 ER	vs. Hofstra (3/21/23)
Worked 3+ inn	at Clemson (3/18/23)
5+ K's	at Clemson (3/18/23)
No Walks	vs. Hofstra (3/21/23)
Earned Save	vs. Hofstra (3/21/23)

		202	3 Sea	ISON					
Date	Opponent	GS	IP	Н	R	ER	BB	SO	DEC
2/09	at Houston		1.0	1	0	0	3	1	-
2/10	at Sam Houston		0.1	0	0	0	0	0	-
2/18	vs. #23 Maryland		1.0	2	2	2	0	2	-
2/28	vs. Radford		2.0	0	0	0	0	3	-
3/07	at Liberty		1.0	0	0	0	0	3	-
3/11	vs. Georgia Tech		1.0	3	0	0	0	0	-
3/18	at Clemson		3.1	1	1	1	2	6	-
3/21	vs. Hofstra		1.1	0	0	0	0	2	-
3/26	at Pittsburgh	*	1.0	3	2	2	1	1	-

		202	1 Sea	son					
Date	Opponent	GS	IP	Н	R	ER	BB	S0	DEC
2/26	vs. Michigan	*	7.0	5	4	0	5	1	L
2/27	vs. Penn State		0.2	3	2	2	1	1	-
2/28	vs. Rutgers	*	0.2	1	1	0	3	1	-
3/11	vs. Maryland		1.1	1	0	0	0	2	-
3/12	vs. Maryland	*	3.0	3	3	3	0	1	L
3/13	vs. Nebraska		1.1	5	3	3	0	1	-
3/27	Iowa		5.1	3	2	1	2	5	-
3/28	Iowa	*	3.2	7	6	1	2	2	L
4/3	at Minnesota	*	7.0	1	0	0	4	13	W
4/4	at Minnesota		1.0	1	0	0	0	2	-
4/9	Indiana	*	2.1	1	0	0	2	4	-
4/10	Indiana	*	7.0	6	4	4	1	3	L
4/17	at Illinois	*	6.0	5	4	3	2	4	L
4/23	at Michigan State		2.2	4	2	2	0	3	-
4/23	at Michigan State		2.2	5	2	2	1	0	W
4/24	at Michigan State		6.0	3	2	0	2	7	W
4/25	at Michigan State		4.0	5	1	1	1	5	L
4/30	Ohio State	*	1.2	1	4	4	4	0	L
5/1	Ohio State		1.2	1	0	0	2	0	-
5/2	Ohio State	*	4.1	7	2	2	1	2	W
5/7	Northwestern	*	1.2	3	3	3	2	0	-
5/14	at Wisconsin		1.2	4	2	2	0	0	-

		202	2 Sea	son					
Date	Opponent	GS	IP	Н	R	ER	BB	S0	DEC
2/10	at Charlotte	*	1.0	4	5	5	3	1	L
2/11	at South Carolina	*	4.2	6	2	2	5	6	L
2/13	vs. North Carolina	*	5.0	5	3	3	0	3	L
2/18	vs. Sacred Heart	*	2.1	5	5	3	1	2	L
2/19	at Charleston So.		2.1	0	0	0	1	1	-
2/25	vs. Bucknell		3.2	2	0	0	1	1	W
2/26	vs. Towson		2.0	2	2	2	1	2	W
2/27	at UNCG		1.0	2	1	1	0	1	-
3/4	vs. South Alabama		1.2	2	0	0	0	2	-W
3/4	at #18 Tennessee		2.2	7	5	5	1	2	L
3/8	Maryland	*	3.0	2	2	1	2	1	W
3/11	#24 Notre Dame		1.1	1	2	0	3	0	W
3/19	at NC State	*	3.1	2	2	1	5	5	-
3/22	Liberty		3.0	3	1	1	0	2	-
3/26	at Boston College		3.2	4	2	2	2	1	-
3/29	Longwood	*	2.0	3	2	2	0	1	L
4/2	#2 Florida State	*	1.1	4	5	5	2	1	L
4/9	#13 Duke - Gm 1		2.2	3	3	1	2	3	-
5/24	vs. Central Ark.		2.1	3	1	1	1	1	-



# VIRGINIA IN THE POSTSEASON

AC	-	To		na	m	<u> </u>	2+
AC	•	-10	uı	Ha		CI	ΗL

1992	Tallahassee, Fla.
#3 Virginia vs. #2 North Carolina	L, 0-2
#3 Virginia vs. #4 Georgia Tech	W, 10-3
#3 Virginia vs. #2 North Carolina	w, 3-1
#3 Virginia vs. #1 Florida State	L, 1-11

1993	Tallahassee, Fla.
#3 Virginia vs. #2 North Carolina	W, 1-0
#3 Virginia vs. #1 Florida State	W, 1-0
#3 Virginia vs. #1 Florida State	L, 0-2
#3 Virginia vs. #1 Florida State	L, 2-4 <sup>⊤</sup>

1994	Tallahassee, Fla.
#2 Virginia vs. #3 North Carolina	W, 2-1 (12)
#2 Virginia vs. #1 Florida State	W, 2-0
#2 Virginia vs. #1 Florida State	L, O-1
#2 Virginia vs. #1 Florida State	W, 3-0 <sup>™</sup>

1995	Tallahassee, Fla.
#3 Virginia vs. #2 Georgia Tech	L, 1-3
#3 Virginia vs. #5 Maryland	W, 8-0
#3 Virginia vs. #4 North Carolina	w, 5-4
#3 Virginia vs. #2 Georgia Tech	1 7-4

1996	Raleigh, N.C.
#4 Virginia vs. #5 Maryland	L, 0-1
#4 Virginia vs. #3 Georgia Tech	W, 3-2
#4 Virginia vs. #1 North Carolina	L, 0-8

1997	Marietta, Ga.
#2 Virginia vs. #3 Maryland	L, 3-4
#2 Virginia vs. #4 Georgia Tech	L, 2-7

1998	Tallahassee, Fla.
#4 Virginia vs. #5 Georgia Tech	W, 3-1
#4 Virginia vs. #1 North Carolina	W, 2-1
#4 Virginia vs. #2 Florida State	L, 0-10
#4 Virginia vs. #1 North Carolina	W, 6-0
#4 Virginia vs. #2 Florida State	L, 1-2 <sup>⊤</sup>

1999	Tallahassee, Fla.
#4 Virginia vs. #5 Georgia Tech	W, 4-0
#4 Virginia vs. #1 Maryland	W, 1-0
#4 Virginia vs. #2 Florida State	L, 1-0
#4 Virginia vs. #1 Maryland	W, 3-1
#4 Virginia vs. #2 Florida State	L, 0-3 <sup>⊤</sup>

Tallahassee, Fla.
W, 7-6
W, 3-1
W, 4-2
L, 1-3
L, 0-2 <sup>⊤</sup>

2001	Raleigh, N.C.
#3 Virginia vs. #2 North Carolina	L, 3-7
#3 Virginia vs. #4 Georgia Tech	W, 3-2
#3 Virginia vs. #5 Maryland	L, 1-3

2002	Tallahassee, Fla.
#5 Virginia vs. #4 North Carolina	L, 0-6
#5 Virginia vs. #3 Maryland	W, 4-1
#5 Virginia vs. #4 North Carolina	a L, 1-2

2003	Tallahassee, Fla.
#4 Virginia vs. #5 Maryland	W, 4-0
#4 Virginia vs. #1 Florida State	L, 1-10
#4 Virginia vs. #5 Maryland	W, 6-3
#4 Virginia vs. #3 Georgia Tech	W, 4-3
#4 Virginia vs. #1 Florida State	L, 2-10 <sup>⊤</sup>

2004	Tallahassee, Fla.
#3 Virginia vs. #6 Maryland	L, 3-5
#3 Virginia vs. #4 Georgia Tech	L, 1-4

2005	College Park, Md.
#3 Virginia vs. #6 Maryland	W, 5-4
#3 Virginia vs. #7 Virginia Tech	w, 2-1
#3 Virginia vs. #1 Georgia Tech	L, 0-3
#3 Virginia vs. #7 Virginia Tech	n L, 1-2

2006	Chapel Hill, N.C.
#6 Virginia vs. #3 Virginia Tech	W, 3-0
#6 Virginia vs. #2 North Carolina	L, 0-1
#6 Virginia vs. #4 Georgia Tech	L, 2-11 (5)

2007	Tallahassee, Fla.
#8 Virginia vs. #1 Virginia Tech	L, 1-4
#8 Virginia vs. #5 North Carolin	a L, 0-8 (5)

2008 C	ollege Park, Md.
#8 Virginia vs. #1 North Carolina	L, 0-6
#8 Virginia vs. #4 Georgia Tech	L, 3-5

2009	Raleigh, N.C.
#8 Virginia vs. #1 Georgia Tech	L, 0-7

2010	Blacksburg, Va.
#2 Virginia vs. #7 Virginia Tech	L, 0-1 (8)
2011	Atlanta. Ga.

2011	Atlalita, Ga.
#8 Virginia vs. #1 Georgia Tech	W, 6-0
#8 Virginia vs. #4 Florida State	L, 5-12

2012	Chapel Hill, N.C.
#6 Virginia vs. #3 Georgia Tech	L, 4-6

2013	Tallahassee, Fla.
#7 Virginia vs. #2 NC State	L, 0-7

2017		Chapel Hill, N.C.
	#8 Virginia vs. #1 Florida Sta	te I 0-16 (5)

2019	Tallahassee, Fla.	
#10 Virginia vs. #7 Georgia Tech	L, 0-8 (5)	

2022	Pittsburgh, Pa.

# #6 Virginia vs. #7 Florida State L, 3-5

<sup>T</sup> ACC Championship Game

ACC Tournament was double-elimination from 1992-2008; moved to single-elimination in 2009

Record vs. Opponents in ACC Tourney

# **NCAA Tournament**

2010	Knoxville, Tenn.
Virginia vs. Louisville	W, 1-0
Virginia vs. Tennessee	L, 2-11
Virginia vs. Louisville	L, 4-7

Postseason Record vs. Opponents		
Boston College	0-0	
Bowling Green*	1-0	
Central Arkansas*	0-1	
Florida State	4-15	
Georgia Tech	8-9	
Kansas*	0-1	
Louisville**	1-1	
North Carolina	7-8	
N.C. State	0-1	
Notre Dame	0-0	
Pittsburgh	0-0	
Syracuse	0-0	
Tennessee	0-1	
Virginia Tech	2-3	
Maryland	7-4	

 ACC Tournament Record
 28-41 (.406)

 NCAA Tournament Record
 1-2 (.333)

 Virginia Postseason Record
 30-45 (.400)

# **ACC Tournament Record By Seed**

No. 1	0-0
No. 2 (1994,1997, 2010)	3-4
No. 3 (1992, 1993, 1995, 2001, 2004, 200	5) 9-12
No. 4 (1996, 1998, 1999, 2000, 2003)	13-10
No. 5 (2002)	1-2
No. 6 (2006, 2012, 2022)	1-4
No. 7 (2013)	0-1
No. 8 (2007, 2008, 2009, 2011, 2017)	1-7
No. 9	0-0
No. 10 (2019)	0-1

\*Virginia is the only No. 8 seed to defeat the No. 1 seed in the ACC Tournament (2011)

<sup>\*\*</sup>NCAA Tournament Games
\*NISC Games



One-Hitter

Two-Hitter

Combined No-Hitter Combined One-Hitter

# THE LAST **TIME**

A UVA BATTER(S) HAD		UVA AS A TEAM	
Pinch Hit Home Run	Kate Covington at Charlotte, 2/10/22		3-0 vs. Minnesota (9 Innings), 2/18/23
Pinch Hit Grand Slam		Lost in Extra Innings	1-2, vs. Minnesota (8 inn.), 2/19/23
Leadoff Home Run	Jade Hylton vs. Radford - Gm 1, 2/28/23		vs. Howard, George Washington, 2/26/23
Back-to-Back Home Runs	Gabby Baylog, Jade Hylton at Pittsburgh, 3/26/23	•	1-0 vs. North Carolina, 4/1/23
	Tori Gilbert, Abby Weaver at Pittsburgh, 3/26/23	At Home	1-0 vs. North Carolina, 4/1/23
Back-to-Back-to-Back Home	e Runs Katie Goldberg, Tori Gilbert, Gabby Baylog	On Road	9-0 at Pittsburgh, 3/24/23
	vs. South Alabama, 3/5/22	On Neutral Field	3-0 vs. Minnesota, 2/18/23
Inside the Park HR	Abigail Barber vs. Hampton, 4/30/19	Back-to-Back Shutouts	3-0 & 1-0, vs. North Carolina, 3/31/ - 4/1/23
Two Home Run Game	Katie Goldberg vs. Bowling Green, 5/22/22	Scored 20 Runs in a Game	21, vs. UMBC, 3/6/93
Three Home Run Game	Sarah Tacke vs Boston College, 4/24/10	At Home	21, vs. UMBC, 3/6/93
Grand Slam	Jade Hylton vs. George Washington, 2/26/23	On Road	22, at Ferrum, 4/1/81
Walk-Off Home Run	Reece Holbrook vs. Radford, 2/28/23	Scored 10 Runs in an Inning	never
Walk-Off Hit (non-run rule)	Kailyn Jones vs. North Carolina, 4/1/23	20 Hits in a Game	21, vs. UMBC, 3/6/91
Pinch Hit Walk-Off	Kailyn Jones vs. North Carolina, 4/1/23	5 Home Runs in a Game	5, at Pitt, 3/26/23
Walk-Off Sac Fly	unknown	3 Home Runs in an Inning	3rd vs. South Alabama, 3/5/22
Walk-Off BB	unknown	Hit for the Home Run Cycle	Never
Walk-Off WP	unknown	Drew 10+ Walks	14, vs. UMES, 2/24/23
Walk-off Error	vs. Bucknell, 3/10/20	Left 10-14 Runners on Base	12, UMES, 2/24/23
Four-Hit Game	Lacy Smith at Georgia Tech, 3/17/19	Left 15 Runners on Base	16, vs. Bethune-Cookman, 2/8/19
Three-Double Game	McKall Miller vs. Oregon, 2/9/17	Turned a Triple Play	vs. North Carolina, 4/3/1998
Two-Triple Game	Megan Harris vs. George Mason, 3/11/15		Lori Reese (SS) to Amy Peay (1B)
Four-Run Game	Allison Davis vs. Georgia Tech, 3/10/18	Hit Into a Triple Play	F9-5-4 TP vs. Pitt, 3/10/19
Five-Run Game	Weezy Calderone vs. Coppin St., 3/30/96	Longest Winning Streak	25 games, 3/19-4/17/88
Seven-RBI Game	Danni Ingraham at Louisville, 4/8/18	Won Against a Ranked Opponent at Home	6-1, vs. #24 Notre Dame, 3/11/22
Six-RBI Game	Katie Goldberg vs. Bowling. Green, 5/22/22	Won Against a Ranked Opponent on the Road	5-3, at #2 Virginia Tech, 4/15/21
Five-RBI Game	Tori Gilbert at NC State, 4/26/19	: Won Against a Ranked Opponent at Neutral Sit	
Hit for the Cycle	never	Lost to a Ranked Opponent	0-2 at #4 Clemson, 3/19/23
Stole Three Bases	Kelly Ayer vs. Saint Francis, 3/5/23	Defeated a No. 1 Ranked Opponent	Never
Home Run in 3-Straight Gar		Swept a No. 1 Ranked Opponent	Never
Home Run in 5-Straight Gar		Swept a Ranked Opponent, 3 Games	Never
Hit by a pitch twice in one i		Swept a Ranked Opponent on the Road	Never
, ,		Swept a Ranked Opponent at Home	Never
A UVA PITCHER HAD		Won Series vs. Ranked Opponent	#24 Notre Dame, 2022
A Complete Game	Jenny Bressler vs. North Carolina, 4/1/23	Swept by a Ranked Opponent	at #14 Clemson, 2023
At Home	Jenny Bressler vs. North Carolina, 4/1/23	Swept a Conference Opponent	at Pittsburgh, March 24-26, 2023
On Road	Eden Bigham at Pittsburgh, 3/24/23	Swept a Conference Opponent at Home	Pittsburgh, April 22-24, 2022
Neutral Site	Molly Grube vs. Minnesota, 2/18/23	Swept a Conference Opponent on the Road	at Pittsburgh, March 24-26, 2023
By a Freshman	Eden Bigham vs. North Carolina, 3/31/23	Rallied from a Five-Run Deficit	Down 5 vs. App State, 2/9/20
Consecutive Complete Gam	Aly Rayle at No. 20 JMU, 4/23/19	Committed Six or More Errors	6, vs. JMU, 3/3/20
	at NC State, 4/26/19	Did Not Commit an Error in 5-Straight Games	7 games, 4/29/12-2/15/13
A Shutout	Jenny Bressler vs. North Carolina, 4/1/23		
At Home	Jenny Bressler vs. North Carolina, 4/1/23	A UVA OPPONENT	
On Road	Eden Bigham at Pittsburgh, 3/24/23	Shutout UVA	0-2 at #4 Clemson, 3/19/23
Neutral Site	Molly Grube vs. Minnesota, 2/18/23	Shutout UVA in Two-Straight Games	0-1, 0-2 at #4 Clemson, 3/18-19/23
By a Freshman	Eden Bigham at Pittsburgh, 3/24/23	Hit a Grand Slam	Tricia Awald – Georgia Tech, 4/30/21
Consecutive Shutouts	Melanie Mitchell vs. Drexel (2/12/11) and Kent State (2/18/11)	: Threw a No-Hitter	Keely Rochard - Virginia Tech, 3/8/20
		Threw a One-Hitter	Alexa Romero - Syracuse, 4/25/21
10 Innings Pitched	Michelle Collins vs. UNC (12 inn.), 4/22/94	Hit Three HR in a Game	Caitlin Jordan - Georgia Tech, 4/23/11
19-Strikeout Game	Michelle Collins vs. George Mason, 4/5/94	: Hit an Inside-the-Park HR	JoJo McRae - Maryland, 3/19/19
17-Strikeout Game	Melanie Mitchell at Liberty, 5/3/11	Hit for The Cycle	Never
16-Strikeout Game	Melanie Mitchell vs. George Washington, 3/20/13	Scored 10 Runs in an Inning	Georgia Tech (5th inn.), 3/10/18
15-Strikeout Game	Melanie Mitchell vs. Liberty, 4/25/12	Had a Pinch-Hit HR	Sydney Lewis, #23 Maryland, 2/18/23
14-Strikeout Game	Erin Horn vs. JMU, 4/12/06	Threw a CG	Lilli Backes - North Carolina, 4/2/23
13-Strikeout Game	Melanie Mitchell vs. Boston College, 3/30/13	Threw a Shutout	Valerie Cagle - at #4 Clemson, 3/19/23
12-Strikeout Game	Mikayla Houge vs. Pitt, 2/20/21	Had 10+ Strikeouts	12 - Keely Rochard - #2 Virginia Tech, 4/14/22
11-Strikeout Game	Mikayla Houge vs. Pitt, 2/20/21	Had 15+ Strikeouts	Danielle Spaulding - UNC, 4/11/09
10-Strikeout Game	Jenny Bressler vs. North Carolina, 4/1/23	Walk-Off Home Run	Valerie Cagle – Clemson, 2/29/20
4 HBP in a Game	Eden Bigham vs. North Carolina, 4/2/23	Walk-Off Wild Pitch	Notre Dame - 4/17/21
		: Walk-Off Walk	Lipscomb, 2/16/18
Perfect Game	Michelle Collins vs. Coastal Carolina, 4/8/94		
Solo No-Hitter	Eden Bigham vs. Lamar, 2/9/23		
One-Hitter	Eden Righam vs. Hofstra, 3/21/23	•	

2023 VIRGINIA SOFTBALL #GO**H00S** 

Eden Bigham vs. Hofstra, 3/21/23 Molly Grube at #4 Clemson, 3/18/23

Alex Formby and Andie Formby vs. Virginia Tech, 4/8/15 Aly Rayle, Mikayla Houge and Madi Harris at NC State, 3/20/22



# SINGLE GAME **RECORDS**

	TEAM	
Offense		
At-Bats	46	vs. Pitt (2/28/15)
Runs	27	vs. Coppin State (3/30/96)
		vs. Lynchburg (1980)
Hits	21	vs. UMBC (3/6/93)
Doubles	7	vs. Delaware State (3/21/15)
Triples	5	vs. UMBC (3/6/93)
Home Runs	5	at Boston College (4/24/10)
		at Elon (2/19/17)
		vs. Georgetown (4/18/17)
		vs. UMBC (3/3/18)
		at Pitt (3/26/23)
Total Bases	36	vs. UMBC (3/6/93)
Runs Batted In	19	vs. UMBC (3/6/93)
Walks	14	vs. UMES (2/24/23)
Hit By Pitches	6	vs. Colgate (2/25/12)
Stolen Bases	10	vs. Howard (2/26/23)
Sacrifice Hits	7	vs. Portland St. (3/16/00)
Sacrifice Flies	3	vs. GW (2/21/15)
Strikeouts	18	vs. UNC (4/11/09)
		vs. Virginia Tech (3/18/06)
		vs. GW (3/20/13)
Defense		
Putouts:	42	vs. UNC (4/1/87)
Assists:	21	vs. NC State (3/28/04)
		at UNCW (3/6/16)
Errors:	8	vs. Delaware State (3/20/15)
Pitching		
Innings Pitched:	14	vs. UNC (4/1/87)
Strikeouts:	19	vs. George Mason (4/5/94)
		vs. Davis & Elkins (4/12/89)
Walks	13	Syracuse (3/13/11)
		vs. Boston University (2/15/03)
		George Mason (3/27/14)
Hits Allowed	22	vs. UNC (3/28/15)
HR Allowed	7	vs. UNC (3/28/15)
ER Allowed	24	vs. UNC (3/28/15)
Most Runs Allowed	24	vs. UNC (3/28/15)
Misc. Team		
Longest Game	14 innings	vs. UNC (4/1/87)
Largest Margin of Victory	27 (27-0)	vs. Lynchburg (1980)
Largest Losing Margin	21 (3-24)	vs. UNC (3/28/15)
Longest Win Streak	25 games	3/19-4/17/1988

# **INDIVIDUAL**

Offense		
At-Bats:	6	(Many times)
		Last: Bailey Winscott vs. Charlotte (2/7/20)
Runs:	5	Weezy Calderone vs. Coppin St. (3/30/96)
Hits:	4	(many times – last 5 times listed)
		Lacy Smith at Georgia Tech, 3/17/19
		Lacy Smith vs. Northern Kentucky, 2/15/19
		Allison Davis vs. Georgia Tech (3/10/18)
		Kaitlin Fitzgerald at Notre Dame (4/23/17)
		Allison Davis at N.C. State (3/18/17)
Doubles:	3	(4 times)
		McKall Miller vs. Oregon (2/9/17)
		Brooke Sorber vs. BC (3/31/07)
		Ruby Rojas vs. Bowling Green (3/16/03)
		Kelly Ritch vs. UNC Greensboro (2/25/94)
Triples:	2	(7 times - last 5 times listed)
		Megan Harris vs. George Mason (3/11/15)
		Gianna Cipolloni vs. UC Davis (3/15/12)
		Cynthia Javaras vs. Virginia Tech (4/16/11)
		Elea Crockett vs. NC State (4/24/04)
Hama Duna.	2	Jamie Hahn vs. Coppin State (3/30/95)
Home Runs: Total Bases:	3 12	Sarah Tacke vs. Boston College (4/24/10)
Runs Batted In:	12 7	Sarah Tacke vs. Boston College (4/24/10) Danni Ingraham at Louisville (4/8/18)
Rulis Dalleu III.	1	Jamie Hahn vs. Coppin State (3/30/95)
Walks:	4	(3 times)
. Wains.	4	Allison Davis vs. George Mason (3/11/15)
		Elysa Calderone vs. Coppin St.(3/30/96)
		Julie Amaon vs. Coppin State (3/30/96)
Hit By Pitches:	3	Kristen Hawkins vs. Colgate (2/25/12)
Stolen Bases:	4	Kelly Ayer vs. Saint Francis (3/5/23)
Sacrifice Hits:	3	Jody Smith vs. UNC (4/18/92)
		lyana Hughes at UNCW (3/6/16)
Sacrifice Flies:	2	Iyana Hughes vs. W. Michigan (2/10/17)
	_	Kaitlin Fitzgerald vs. GW (2/21/15)
		Sara Larquier vs. St. Joseph's (3/3/06)
Hitting Streak:	16	Lacy Smith (3/1-3/22/19)
J		, , , , ,
Defense		
Putouts:	21	Cristy Chiappe vs. Penn State (3/14/97)
Assists:	9	(4 times)
		Lauren Heintzelman vs. Radford (3/6/16)
		Marcy Bowdren vs. George Mason (3/27/14)
		Joanna Barstad vs. St. Mary's (3/13/02)
		Michelle Collins vs. Western Illinois (3/10/91)
Errors:	4	(3 times)
		Allison Davis vs. Delaware State (3/20/15)
		Carly Winter vs. North Florida (2/29/08)
		Karen Sock vs. Florida State (3/14/92)
Pitching		
· FILCHINZ		

Pitching		
Innings Pitched:	12	Michelle Collins vs. UNC (4/22/94)
		Michelle Collins vs. Yale (3/14/94)
Strikeouts:	19	Michelle Collins vs. George Mason (4/5/94)
		Lisa Palmer vs. Davis & Elkins (4/12/89)
Walks Allowed:	11	Jessica Edwards vs. Bowling Green (3/24/01)
Runs Allowed:	16	Alex Formby vs. GW (2/21/15)
Hits Allowed:	18	Aimee Chapdelaine vs. Syracuse (3/16/14)
		Allee Rife vs. Radford (3/24/08)
ER Allowed:	14	Alex Formby vs. Syracuse (4/25/15)
		Aimee Chapdelaine vs. Syracuse (3/16/14)
HR Allowed:	6	Alex Formby vs. Syracuse (4/25/15)



#### 2023 STAT TRACKER Total **Multiple Hit Games** 2 3 5+ Jade Hylton Katie Goldberg Sarah Coon 4 9 8 7 Kelly Ayer 6 6 Kailyn Jones 1 3 4 3 2 Gabby Baylog Leah Boggs Tori Gilbert 1 MC Eaton 1 Lauren VanAssche 1 1 **Abby Weaver** 1 **TEAM** 38 7 0 45 **Multiple RBI Games** 2 3 5+ **Total** 2 MC Eaton 6 Katie Goldberg 5 5 5 Jade Hylton 1 Kailyn Jones 3 2 Leah Boggs 4 1 Tori Gilbert Gabby Baylog 4 Sarah Coon 3 3 Abby Weaver 1 1 1 Sydney Hartgrove 1 Lauren VanAssche 1 **TEAM** 29 9 39

Hitting Streaks	Longest	Current
Kelly Ayer	12	-
MC Eaton	6	-
Tori Gilbert	6	-
Sarah Coon	5	-
Katie Goldberg	5	-
Gabby Baylog	4	4
Leah Boggs	4	3
Reece Holbrook	4	-
Jade Hylton	4	-
Lauren VanAssche	4	1
Kailyn Jones	3	3
Abby Weaver	3	2
Shelby Barbee	2	-
Sydney Hartgrove	2	2
Kelsey Hackett	1	-

Longest	Current
12	-
11	-
9	-
8	8
7	5
7	3
7	-
7	1
6	-
5	5
5	-
5	3
5	1
4	-
2	-
1	1
	12 11 9 8 7 7 7 7 6 5 5 5 5 4 2

# 2023 HOME RUN TRACKER

		2	023 HOME R	UNI	RACI	<b>LEK</b>			
No.	Name	Date	Opponent	On-Base	Inn	Outs	Count	Score	Final
1.	Jade Hylton	2/9	vs. Lamar	2	5th	1	2-2	3-0	5-0
2.	M.C. Eaton	2/9	vs. Lamar	1	5th	2	2-2	5-0	5-0
3.	M.C. Eaton	2/9*	at Houston	1	1st	2	0-2	2-0	14-7
4.	Abby Weaver	2/9*	at Houston	2	3rd	1	1-1	6-1	14-7
5.	Leah Boggs	2/9*	at Houston	1	3rd	2	2-1	8-1	14-7
6.	Sarah Coon	2/10	at Sam Houston	0	1st	2	0-1	1-0	3-0
7.	M.C. Eaton	2/11	vs. Lamar	1	6th	0	0-0	3-1	4-1
8.	Gabby Baylog	2/11	vs. Lamar	0	6th	2	1-0	4-1	4-1
9.	Tori Gilbert	2/11*	at Houston	0	5th	0	1-0	9-7	14-7
10.	M.C. Eaton	2/16	at UNCG	2	1st	0	3-1	3-0	6-2
11.	Sarah Coon	2/17	vs. Minnesota	0	9th	0	1-1	1-0	3-0
12	Sarah Coon	2/18	vs. #23 Maryland	0	5th	2	2-1	2-3	4-6
13.	Jade Hylton	2/23	LONGWOOD	0	3rd	0	0-0	2-1	5-1
14.	Gabby Baylog	2/23	LONGWOOD	0	5th	2	3-2	5-1	5-1
15.	Jade Hylton	2/25	ST. JOHN'S	0	1st	0	0-1	1-0	8-0
16.	Sarah Coon	2/26	GEORGE WASHINGTON	1	1st	2	0-1	2-0	16-1
17.	Jade Hylton	2/26	GEORGE WASHINGTON	3	4th	2	0-0	14-1	16-1
18.	M.C. Eaton	2/26	GEORGE WASHINGTON	0	4th	1	2-1	16-1	16-1
19.	Jade Hylton	2/28	RADFORD-Game 1	0	1st	0	0-0	1-0	7-0
20.	Leah Boggs	2/28	RADFORD-Game 2	1	2nd	2	0-0	2-0	10-2
21.	Sarah Coon	2/28	RADFORD-Game 2	1	4th	2	2-1	7-2	10-2
22.	Tori Gilbert	2/28	RADFORD-Game 2	1	5th	0	1-0	9-2	10-2
23.	Reece Holbrook	2/28	RADFORD-Game 2	0	5th	0	0-0	10-2	10-2
24.	Abby Weaver	3/4	DePaul	0	3rd	0	1-1	3-0	9-1
25.	Jade Hylton	3/4	DePaul	0	5th	1	0-0	4-1	9-1
26.	Jade Hylton	3/5	Saint Francis	1	5th	2	2-1	3-0	5-2
27.	Kailyn Jones	3/7	at Liberty	1	2nd	2	3-1	2-2	2-6
28.	Tori Gilbert	3/11	GEORGIA TECH - Game 1	. 0	6th	1	1-1	2-4	2-5
29.	Tori Gilbert	3/11	GEORGIA TECH - Game 2	2 0	2nd	0	3-1	1-0	3-0
30.	Sarah Coon	3/21	HOFSTRA - Game 1	0	1st	1	3-2	1-0	2-0
31.	Tori Gilbert	3/24	at Pitt	1	1st	1	3-2	3-0	9-0
32.	Katie Goldberg	3/24	at Pitt	0	4th	0	1-0	7-0	9-0
33.	Katie Goldberg	3/26	at Pitt	1	1st	1	1-1	2-0	8-5
34.	Gabby Baylog	3/26	at Pitt	1	2nd	1	1-0	4-2	8-5
35.	Jade Hylton	3/26	at Pitt	0	2nd	1	0-0	5-2	8-5
36.	Tori Gilbert	3/26	at Pitt	1	5th	1	0-0	7-2	8-5
37.	Abby Weaver	3/26	at Pitt	1	5th	0	1-1	8-2	8-5
	,	,							

<sup>\*</sup> Game started 2/9 and completed 2/11 after lights went out at Houston and were unable to be restored





# 2023 Virginia Softball Overall Statistics for Virginia (as of Apr 02, 2023) (All games Sorted by Batting avg)



Record: 25-11 Home: 17-3 Away: 5-4 Neutral: 3-4 ACC: 6-6

Player	avg	gp-gs	ab	r	h	2b	3b	hr	rbi	tb	slg%	bb	hp	so g	gdp	ob%	sf	sh	sb-att	ро	а	е	fld%
10 Jade Hylton	.310	36-36	116	25	36	4	3	8	22	70	.603	17	1	23	0	.400	1	0	19-21	57	50	3	.973
27 Katie Goldberg	.300	36-36	100	15	30	9	1	2	18	47	.470	16	0	7	2	.397	0	1	0-0	46	55	4	.962
30 Gabby Baylog	.286	35-31	70	19	20	3	1	3	13	34	.486	15	3	12	0	.427	1	2	10-10	158	4	2	.988
7 Sarah Coon	.257	35-35	105	19	27	4	0	6	17	49	.467	9	6	21	0	.347	1	0	7-9	40	36	3	.962
1 Kelsey Hackett	.500	8-0	2	1	1	0	0	0	1	1	.500	0	1	0	0	.667	0	0	2-2	0	0	1	.000
34 Kelly Ayer	.333	30-26	72	20	24	5	0	0	4	29	.403	13	0	7	0	.435	0	3	19-20	26	4	1	.968
20 Shelby Barbee	.300	11-1	10	1	3	1	0	0	1	4	.400	3	2	4	0	.533	0	0	0-0	8	0	0	1.000
2 Kailyn Jones	.295	35-30	78	16	23	4	4	1	16	38	.487	7	0	13	0	.349	1	0	8-10	39	1	4	.909
32 Reece Holbrook	.294	20-3	17	7	5	1	0	1	3	9	.529	2	0	5	1	.368	0	0	0-0	1	2	0	1.000
28 Leah Boggs	.278	32-28	72	13	20	4	1	2	12	32	.444	6	2	12	0	.346	1	1	6-9	190	19	1	.995
4 Tori Gilbert	.269	28-17	52	15	14	1	0	6	13	33	.635	9	2	17	1	.385	2	0	6-6	23	0	0	1.000
16 M.C. Eaton	.261	18-15	46	7	12	3	0	5	16	30	.652	2	0	8	1	.292	0	0	0-0	5	0	0	1.000
11 Abby Weaver	.242	29-25	62	11	15	3	0	3	9	27	.435	16	1	7	0	.405	0	0	5-6	17	2	0	1.000
12 Lauren VanAssche	.208	36-33	77	7	16	6	1	0	9	24	.312	4	0	15	0	.238	3	5	1-3	40	1	0	1.000
24 Sydney Hartgrove	.200	10-8	20	1	4	1	0	0	3	5	.250	1	1	4	0	.273	0	1	0-0	62	3	0	1.000
8 Kassidy Hudson	.000	11-0	3	4	0	0	0	0	0	0	.000	1	0	1	0	.250	0	0	2-2	0	0	0	.000
17 Molly Grube	.000	1-0	0	0	0	0	0	0	0	0	.000	0	0	0	0	.000	0	0	0-0	1	7	2	.800
Totals	.277	36	902	181	250	49	11	37	157	432	.479	121	19	156	5	.371	10	13	85-98	714	219	23	.976
Opponents	.193	36	856	69	165	22	3	12	62	229	.268	85	13	256	6	.275	1	14	16-27	685	238	42	.956

LOB - Team (199), Opp (186). DPs turned - Team (8), Opp (14).

# (All games Sorted by Earned run avg)

Player	era	w-l	app gs	cg	sho	sv	ip	h	r	er	bb	so	2b	3b	hr I	b/avg	wp	hp	bk s	sfa s	sha
14 Eden Bigham	1.52	9-4	18 13	7	5/2	2	83.0	43	18	18	38	92	7	0	2	.154	2	7	0	0	9
6 Jenny Bressler	1.56	7-1	20 8	2	1/2	3	63.0	52	15	14	21	82	7	1	5	.224	2	2	0	0	4
17 Molly Grube	1.60	7-6	14 13	2	1/1	0	57.0	38	17	13	15	35	4	1	3	.184	0	0	0	1	1
13 Madison Harris	0.00	0-0	3 0	0	0/0	0	2.0	1	0	0	0	4	0	0	0	.143	0	2	0	0	0
25 Mikayla Houge	2.33	0-0	2 0	0	0/1	0	3.0	3	1	1	0	4	0	0	0	.273	0	0	0	0	0
26 Savanah Henley	2.92	0-0	9 1	0	0/2	1	12.0	10	5	5	6	18	1	0	1	.227	2	1	0	0	0
19 Mackenzie Wooten	3.00	0-0	2 0	0	0/0	0	2.1	2	1	1	1	2	0	0	0	.200	0	0	0	0	0
3 Courtney Layne	4.47	2-0	7 1	0	0/2	0	15.2	16	12	10	4	19	3	1	1	.246	1	1	0	0	0
Totals	1.82	25-11	36 36	11	11/4	6	238.0	165	69	62	85	256	22	3	12	.193	7	13	0	1	14
Opponents	4.38	11-25	36 36	11	3/0	3	228.1	250	181	143	121	156	49	11	37	.277	7	19	0	10	13

PB - Team (1), L. Boggs 1, Opp (7). Pickoffs - Team (2), L. Boggs 2, Opp (1).

						2023 VIRGINIA CAVALIERS		
No.	Name	Pos.	B/T	Ht.	Yr.	Hometown/High School (Previous)	: PRO	NUNCIAT
1	Kelsey Hackett	IF	R/R	5-4	Fr.	Appomattox, Va./Appomattox County	2	Kailyn J
2	Kailyn Jones	OF	L/R	5-3	So.	Grayson, Ga./Grayson	10	Jade Hy
3	Courtney Layne	LHP	L/L	5-3	Fr.	Appomattox, Va./Appomattox County	12	Lauren \
4	Tori Gilbert	OF	R/R	5-7	Gr.	Mechanicsville, Va./Powhatan	17	Molly G
5	Mikaila Fox	IF	R/R	5-8	Sr.	Ocean Springs, Miss./Ocean Springs		-
6	Jenny Bressler	RHP	R/R	5-4	Gr.	Canton/Mich./Plymouth (UNLV)	25	Mikayla
7	Sarah Coon	C/UT	R/R	5-5	So.	Elmira, N.Y./Elmira	32	Kelly Ay
8	Kassidy Hudson	OF	L/L	5-9	Fr.	Chesapeake, Va./Hickory		
10	Jade Hylton	IF	R/R	5-5	Fr.	Martinsville, Va./Bassett		
11	Abby Weaver	IF	R/R	5-1	Jr.	Roanoke, Va./Cave Spring		
12	Lauren VanAssche	OF/IF	L/R	5-8	Jr.	Chesapeake, Va./Great Bridge		
13	Madison Harris	RHP	R/R	6-1	Jr.	Forest, Va./Brookville		
14	Eden Bigham	RHP	R/R	5-6	Fr.	Rustburg, Va./Rustburg		
16	MC Eaton	C/UT	R/R	5-9	Fr.	Charlotte, N.C./Charlotte Christian School		
17	Molly Grube	RHP	R/R	5-9	Sr.	Chesterfield, Va./Manchester		
19	Mackenzie Wooten	HP	R/R	5-8	Sr.	Windsor, Va./Isle of Wight		
20	Shelby Barbee	IF/C	R/R	5-9	So.	Oakboro, N.C./West Stanly		
25	Mikayla Houge	RHP	R/R	5-6	Jr.	Collins, Iowa/Collins-Maxwell		
26	Savanah Henley	LHP	L/L	5-6	Jr.	Mechanicsville, Va./Mechanicsville		
27	Katie Goldberg	IF	R/R	5-8	Sr.	Atlanta, Ga./Marist School		
28	Leah Boggs	C/UT	R/R	5-7	Jr.	Mansfield, Ohio/Madison Comp.		
30	Gabby Baylog	UT	R/R	5-7	Sr.	Waxhaw, N.C./Coastal Carolina		
32	Reece Holbrook	IF	R/R	5-8	So.	Cumming, Ga./Wesleyan		
34	Kelly Ayer	UT	L/R	5-4	So.	Mechanicsville, Va./Atlee		

#### **COACHING STAFF**

Head Coach: Joanna Hardin (Biola University, 2005/seventh season)

Associate Head Coach: Mike Roberts (second season)

Assistant Coach: Jake Sidwell (Davidson, 2017/fourth season) Volunteer Assistant Coach: Bella Norton (Indiana, 2021/first season)

Volunteer Video & Analytics: Nick Puglisi

PRO	NUNCIATION GUIDE	
2	Kailyn Jones	(KAY-lin)
10	Jade Hylton	(HILL-ton)
12	Lauren VanAssche	(van-ASH)
17	Molly Grube	(Grewb)
25	Mikayla Houge	rhymes with Vogue
32	Kelly Ayer	(AIR)