

VIRGINIA ATHLETICS MEDIA RELATIONS 295 Massie Road, Room 154 Charlottesville, VA 22904

Men's Basketball Contact: Erich Bacher **0:** (434) 982-5530 **C:** (720) 318-5538

E-mail: bacher@virginia.edu Web: VirginiaSports.com

Twitter: @UVAMensHoops, @ErichJBacher

25 NCAA TOURNAMENT APPEARANCES · 2019 NCAA CHAMPIONS · 3 NCAA FINAL FOURS · 11 ALL-AMERICANS · 27 ALL-ACC FIRST TEAM SELECTIONS

GAME INFORMATION

Date/Time: Monday, Feb. 19, 2024 / 7 p.m. Site: Blacksburg, Va./Cassell Coliseum (9,487)

TV: ESPN; Online: WatchESPN.com

Dave O'Brien (pxp), Cory Alexander (analyst), Angel Gray

Radio: Virginia Sports Radio Network John Freeman (pxp), Jimmy Miller (analyst) Satellite Radio: SiriusXM (137 or 193). SXM App (https://sxm.app.link/955) Live Stats: VirginiaSports.com

Twitter: @UVAMensHoops Virginia All-Time vs. Virginia Tech: 98-59 Charlottesville: 43-13 (12-4 at JPJ)

Blacksburg: 23-33 (9-19 at Cassell Coliseum)

Neutral: 32-13

First Meeting: Feb. 20, 1915 (@Virginia 39, VT 21) Last Meeting: Jan. 17, 2024 (@Virginia 65, VT 57)

Winning Streak: Virginia, 1 game

2023-24 SCHEDULE/RESULTS - 20-6, 11-4 ACC

	Onnonont T/	· · · · · · · · · · · · · · · · · · ·	
Date Nov. C	Opponent TV	Time/Res ACCNX	
Nov. 6	[RV] Tarleton State		W, 80-50
Nov. 10	[RV] vs. Florida (RV) #	ACCN	W, 73-70
Nov. 14	[RV] N.C. A&T	ACCNX	W, 80-51
Nov. 16	[RV] Texas Southern	ACCN	W, 62-33
Nov. 20	[24] vs. Wisconsin \$	FS1	L, 65-41
Nov. 22	[24] vs. West Virginia \$	FS1	W, 56-54
Nov. 29	[RV] Texas A&M (14) %	ESPN2	W, 59-47
Dec. 2	[RV] Syracuse *	ESPN2	W, 84-62
Dec. 5	[RV] NCCU	ACCNX	W, 77-47
Dec. 16	[22] Northeastern	ACCN	W, 56-54
Dec. 19	[22] at Memphis (23)	ESPN2	L, 77-54
Dec. 27	[RV] Morgan State	ACCN	W, 77-44
Dec. 30	[RV] at Notre Dame *	ACCN	L, 76-54
Jan. 3	Louisville *	ESPN2	W, 77-53
Jan. 6	at NC State *	ACCN	L, 76-60
Jan. 13	at Wake Forest (RV) *	ESPN2	L, 66-47
Jan. 17	Virginia Tech *	ESPNU	W, 65-57
Jan. 20	at Georgia Tech *	ACCN	W, 75-66
Jan. 24	NC State (RV) *	ACCN W,	59-53 OT
Jan. 27	at Louisville *	The CW	W, 69-52
Jan. 31	[RV] Notre Dame *	ESPN2	W, 65-53
Feb. 3	[RV] at Clemson *	ESPN	W, 66-65
Feb. 5	[RV] Miami *	ESPN	W, 60-38
Feb. 10	[RV] at Florida State *	The CW	W, 80-76
Feb. 13	[21] Pittsburgh *	ACCN	L, 74-63
Feb. 17	[21] Wake Forest *	ESPN2	W, 49-47
Feb. 19	[21] at Virginia Tech *	ESPN	7 p.m.
Feb. 24	North Carolina *	ESPN	4 p.m.
Feb. 28	at Boston College *	ESPN/2/L	J 9 p.m.
Mar. 2	at Duke *	ESPN	6 p.m.
Mar. 9	Georgia Tech *	ACCN	8 p.m.
Mar. 12-16	ACC Tournament **	Washingto	n, D.C.

Home games in Bold

All times Fastern

- Hall of Fame Series, Charlotte, N.C.

\$ - Fort Myers Tip-Off, Fort Myers, Fla.

% - ACC-SEC Challenge

* - ACC Game

PRONUNCIATION GUIDE

Andrew Rohde Roadie

[21/23] VIRGINIA CAVALIERS (20-6, 11-4 ACC)

Head Coach: Tony Bennett (Green Bay, 1992)

Virginia: 361-131 (15th season), Career: 430-164 (18th season)



VIRGINIA TECH HOKIES (14-11, 6-8 ACC)

Head Coach: Mike Young (Emory & Henry College, 1986)

Virginia Tech: 87-62 (5th season), Career Record: 386-306 (22nd season)

FOR OPENERS

No. 21 Virginia (20-6) is third in the ACC at 11-4, while Virginia Tech (14-11) is tied for 10th at 6-8.

The Virginia-Virginia Tech game is part of the Smithfield Commonwealth Clash, which is a head-to-head, points-based athletics competition between the schools.

· Virginia aims for its first season sweep vs. Virginia Tech since 2019-20.

· Five of UVA's six losses have been away from home and by 16 or more points.

· A win over Virginia Tech will give the Cavaliers their third straight 21-win season and 12th under head coach Tony Bennett. · UVA has won 11 ACC games for 12 straight seasons.

HOOS IN THE NATIONAL RANKINGS

· UVA ranks first nationally in turnovers per game (8.2) and assist/turnover ratio (1.93), third in scoring defense (57.8 ppg), seventh in turnover margin (4.7), ninth in field goal percentage defense (39.4), 10th in fouls per game (13.7), 17th in blocks per game (5.2), 22nd in 3-point percentage (37.6) and 42nd in assists per game (15.8).

HOOS IN THE ACC RANKINGS

Reece Beekman ranks first in the ACC in assists (6.0 apg) and steals (2.3), second in assist/turnover ratio (3.0) and 19th in scoring (14.2 ppg).
Ryan Dunn ranks first in blocked shots (2.4 bpg) and 11th in

rebounding (7.0 rpg) and steals (1.5 spg).

· Isaac McKneely ranks seventh in 3-pointers made per game (2.48)

Andrew Rohde ranks third in assist/turnover ratio (2.8).

LAST TIME OUT

Reece Beekman scored 20 points and Isaac McKneely added 12 as No. 21 Virginia (20-6, 11-4) held off Wake Forest 49-47 in ACC action on Feb. 17 at John Paul Jones Arena.

· Ryan Dunn blocked a career-high seven shots as UVA registered an ACC-high 13 rejections.

· Hunter Sallis scored 12 points for Wake Forest (16-9, 8-6 ACC) and Efton Reid added 10 points and 12 rebounds.

· UVA went 1 of 11 from the free throw line.

STOCK UP

· UVA has totaled 336 stocks (200 steals + 136 blocks).

· UVA is averaging 12.9 stocks per game (5.2 blocks and 7.7 steals) since 1976 when steals and blocks were first kept at UVA and 1985-86 when recognized by the NCAA.

·The school record for stocks in a season is 13.8 in 1998-99. ·The school record for blocks is 5.5 bpg in 1979-80, while the

school record for steals is 8.8 spg in 1999-2000. · UVA averaged 11.1 stocks per game last season (6.8 steals +

Ryan Dunn leads UVA with 100 stocks, ranking 10th nationally in blocks (2.4 bpg) along with 1.5 steals per game.
Reece Beekman ranks 18th nationally in steals (2.3 spg)

Dante Harris (Washington, D.C.)

10 Taine Murray (Auckland, N.Z.)

ALL-TIME VS. VIRGINIA TECH

·Virginia is 98-59 all-time vs. Virginia Tech, including a 23-33 mark in Blacksburg, in the series that dates to 1914-15.

·The teams split a two-game series last season.

· UVA is winless it its last three visits to Blacksburg and aims for its first win at Cassell Coliseum since Feb. 26, 2020.

·The Cavaliers are 3-2 in their last five games against the Hokies and 7-3 in their last 10.

· Head coach Tony Bennett is 19-9 all-time vs. Virginia Tech.

LAST TIME VS. THE HOKIES

Reece Beekman and Jordan Minor each scored 16 points to lead Virginia to a 65-57 win over Virginia Tech on Jan. 17.

· Minor recorded season highs in points (16), rebounds (5) and minutes (26) in his second consecutive start.

· Dante Harris returned to action with five points and five assists and helped limit the Hokies to 38.9 percent shooting.

· UVA shot 62.5 percent in the second half and owned a 36-20 advantage in points in the paint.

· Sean Pedulla led the Hokies with 18 points.

VIRGINIA RANKED NO. 21 IN LATEST AP POLL

· Virginia is ranked No. 21 in the latest AP Top-25 poll, returning to the rankings for the first time since a No. 22 ranking from

· UVA is 2-3 as a ranked team.

· UVA was not ranked in the AP preseason top-25 poll for the first time since 2017-18 when it received votes.

MORE ON THE COMMONWEALTH CLASH

·The Smithfield Commonwealth Clash is a rivalry between Virginia and Virginia Tech across all school-sponsored sports with 21 individual event points on the line.

·The school that accumulates 11 points or more will be crowned the winner of the Smithfield Commonwealth Clash trophy.

·The UVA-VT game is worth a half point in the Clash and the Cavaliers lead this year's Clash 5.5-1.5.

· UVA captured the Clash in 2015, 2016, 2019 and 2023, while Virginia Tech has won the Clash in 2017, 2018 and 2022. The 2020 and 2021 clashes were canceled due to the pandemic.

BEEKMAN AND DUNN NAMED TO NAISMITH DEFENSIVE PLAYER OF THE YEAR WATCHLIST

Reece Beekman and Ryan Dunn were among 15 players named to the Naismith Men's Defensive Player of the Year Watchlist.

· Beekman leads the ACC in steals, while Dunn leads the league in blocked shots

· Dunn ranks 10th nationally in blocked shots and Beekman ranks 18th in steals.

UVA boasts the third-ranked scoring defense at 57.8 ppg.

· Beekman was named the ACC Defensive Player of the Year in 2023 and to the All-ACC Defensive team in 2022 and 2023.

12 PTS (5-6 FG) vs. Louisville; 11 PTS vs. NCST; 12.5 mpg

VIRGINIA'S STARTING LINEUP VS. WAKE FOREST (2/17/24)

ı	Pos.	No.	Player (Hometown)	Yr.	Ht.	Wt.	PPG	RPG	NOTES
	G	2	Reece Beekman (Milwaukee, Wis.)	Sr.	6-3	194	14.2	6.0(a)	1,078 PTS; 579 AST, 219 STL; 10+ PTS in 22 gms; 4 20-PT gms
ı	G	4	Andrew Rohde (Milwaukee, Wis.)	So.	6-6	202	4.8	3.1(a)	8 PTS & 4 AST vs. TAMU; 10+ PTS in 3 games
ı	G	11	Isaac McKneely (Poca, W.Va.)	So.	6-4	188	12.4	3.1	4 20 PT games; 14 ppg & 48.1 3FG% in ACC play
ı	G	13	Ryan Dunn (Freeport, N.Y.)	Fr.	6-8	216	9.0	7.0	100 stocks (38 steals + 62 blocks); 10+ REB in 8 games
ı	F	22	Jordan Minor (Kingston, Mass.)	Gr.	6-8	242	4.3	2.9	UVA is 9-3 with Minor as starter; 31 of 58 FGs last 11 games
ı	0FF	THE	BENCH						
ı	F	34	Jake Groves (Spokane, Wash.)	Gr.	6-9	211	7.7	2.5	17 of 26 3's last 7 games; 10+ points in 11 games
1	F	0	Blake Buchanan (C'oeur d'Alene, Idaho)	Fr.	6-11	225	3.9	3.3	18p, 7r, 10/16 FTs vs. UF; 6 PTS, 7 REB, 2 BLK vs. Wake Forest

6-5 208 2.9 1.3

R-Jr. 6-0 171 2.4 1.9(a) 2 PTS & 4 AST at Florida State; 14.8 mpg

VIRGINIA HEAD COACH TONY BENNETT

· Dean and Markel Families Head Men's Basketball Coach Tony Bennett has a 361-131 mark in 15 seasons at UVA and 430-164 career mark in 18 seasons as a head coach.

· Bennett passed the late Terry Holland (326-173, 16 seasons) as UVA's winningest coach with the win over Syracuse (1/7/23)and recorded his 400th win at Wake Forest (1/21/23)

· Bennett has guided the Cavaliers to six ACC regular-season titles (2014, 2015, 2018, 2019, 2021, 2023), two ACC Tournament titles (2014 and 2018) and one NCAA national championshin (2019)

The three-time National (2007, 2015 and 2018) and four-time ACC Coach of the Year (2014, 2015, 2018 and 2019) guided UVA to its 11th consecutive postseason berth in 2022-23.

· In 2018-19, Bennett led the Cavaliers to their first NCAA national championship, a share of their ninth ACC regular-season

title and a school-record 35 wins.

Bennett is the third coach in ACC men's basketball history to lead his program to 12-straight winning conference seasons, joining North Carolina's Dean Smith (33) and Duke's Mike

· He has led UVA to outright ACC regular-season and tournament championships in the same season two times (2014 and 2018). · Bennett is the fifth coach in ACC history to win at least three outright ACC regular-season titles (Frank McGuire, Dean Smith, Mike Krzyzewski and Roy Williams).

· UVA is 187-79 (.703) in ACC play (108-26 at home & 79-53 away), 207-39 (.841) at home and 174-52 (.770) in nonconference action (98-10 at JPJ) under Bennett.

· Bennett ranks second all-time among ACC coaches in home winning percentage (Smith/UNC .838, Bennett/UVA .806, Krzykzewski/Duke .805, Williams/UNC .783).

· Bennett ranks fourth all-time in winning percentage (.703) among ACC head coaches with 100 or more ACC wins.

HOO ARE THESE CAVALIERS?

We play defense, take quality shots, pass the basketball, limit turnovers and transition points, rebound and play more defense. · UVA returns one starter - Reece Beekman (14.2 ppg, 6.0 apg, 3.2 rpg & 2.3 spg) - from last season's ACC regular-season champion and NCAA tournament team that finished 25-8.

Beekman, who earned All-ACC third-team honors last season, needs four steals to pass Othell Wilson (222 steals from 1981-84) for first all-time at UVA.

· Ryan Dunn (8.9 ppg) leads UVA in rebounding (7.0 rpg), and blocked shots (2.4 bpg), and team-high five double-doubles.

Isaac McKneely (12.4 ppg) leads the team in 3-pointers (62)

and 3-point percentage (46.6%).

McKneely averaged 6.7 points and shot a team-best 39.2 per-

cent from 3-point range last year, while Dunn tallied 2.6 points and 2.9 rebounds in 12.9 minutes per game.

· Jordan Minor (4.3 ppg, 2.9 rpg), Jake Groves (7.7 ppg, 49.4% 3FG), Andrew Rohde (4.8 ppg & 3.1 apg), Blake Buchanan (3.8 ppg, 3.3 rpg), Dante Harris (2.4 ppg), Taine Murray (2.9 ppg, 46.2% 3FG), Leon Bond III (4.6 ppg, 3.1 rpg) and Elijah Gertrude (3.5 ppg), are main contributors

· UVA is 8-2 in its last 10 games with Minor in the starting lineup (8-3 overall with Minor as a starter).

Harris missed 10 games with an ankle injury, and Gertrude had his redshirt lifted against Texas A&M.

· UVA is shooting 45.1 percent from the field, 37.8 percent from 3-point range and 65.7 percent from the free throw line.

OUR DEFENSE NEVER RESTS

· UVA ranks third nationally in scoring defense (57.8 ppg), ninth in field goal percentage defense (39.4), 10th in fouls per game (13.7) and 17th in blocks per game (5.2).

·The Cavaliers have ranked sixth nationally in scoring defense in each of the past three seasons.

· UVA has held two foes (Texas Southern & Miami) to fewer than 40 points and six foes (Miami, Morgan State, NC Central, Texas A&M, Texas Southern and Wake Forest) to fewer than 50 points. · UVA has held three opponents (Miami, Texas Southern and NC Central) to less than 30 percent field goal shooting.

·The Cavaliers have forced 21 shot clock violations and have averaged 27.6 shot clock violations since 2018-19.

· UVA has been out-rebounded in 14 contests and is 9-5 in those games

· UVA is 10-0 when out-rebounding its opponents and has limited 23 of its 26 foes to less than 50 percent shooting.

Bennett-coached teams have led the nation in scoring defense seven times and finished in the top-five nationally 11 times.

MCTHREELY DIALED IN FROM DISTANCE

· Isaac McKneely leads UVA in 3-point shooting at 46.6 percent. · McKneely's 12 3-pointers in back-to-back games against Syracuse and NCCU (career-best 6 in each game) were the most at UVA in a two-game span since Kyle Guy made 13 in 2019.

· McKneely added his third six 3-pointer game at Georgia Tech. · McKneely drilled five 3-pointers at Florida State and has made

2 or more 3-pointers in 17 of 25 games and four or more in seven contests.

NATIONAL DEFENSIVE POINTS PER GAME **RANKINGS UNDER TONY BENNETT**

Year	School	Pts/Gm	Rank
2006-07	Washington State	59.5	17th
2007-08	Washington State	56.4	3rd
2008-09	Washington State	55.4	1st
2009-10	Virginia	63.6	54th
2010-11	Virginia	62.4	36th
2011-12	Virginia	54.2	2nd
2012-13	Virginia	55.6	5th
2013-14	Virginia	55.7	1st
2014-15	Virginia	51.5	1st
2015-16	Virginia	60.1	2nd
2016-17	Virginia	56.4	1st
2017-18	Virginia	54.0	1st
2018-19	Virginia	56.1	1st
2019-20	Virginia	52.4	1st
2020-21	Virginia	60.5	6th
2021-22	Virginia	60.1	6th
2022-23	Virginia	60.5	6th
2023-24	Virginia	57.9	3rd

BEEKMAN NETS ACC PLAYER OF THE WEEK HONOR

Reece Beekman was named ACC Player of the Week for Jan. 22 after averaging 17.5 points, 7.5 assists, 5.0 rebounds and 3.0 steals in victories against in-state rival Virginia Tech (65-57) and Georgia Tech (75-66).

Beekman posted 16 points, four rebounds, four assists and four steals in the Cavaliers' home win against the Hokies on Jan. 17. · Beekman added his fourth career double-double with 19 points and 11 assists at Georgia Tech on Jan. 20 as the Cavaliers earned their first road win of the season.

THERE'S NO PLACE LIKE HOME

UVA is $\overline{245-55}$ (.817), including a 14-1 mark in 2023-24, in 18 seasons at John Paul Jones Arena.

·Virginia's recent 23-game home win streak (Feb. 28, 2022-Feb. 5, 2024) was its second longest at John Paul Jones Arena.

5, 2024) was its second onigest at John Paul Jones Arena.
The Cavaliers finished 10-0 at home in ACC league play last season and is 16-1 in its last 17 league home games.

UVA is 207-39 (.841) at JPJ under Bennett.

UVA has an ACC-leading 95 wins in league home games over the nast 11 seasons. Public is expond at 92 the past 11 seasons. Duke is second at 93.

· UVA has won 10+ home games for 15 straight seasons.

SUPER 70s AND AWESOME 80s

· Virginia is 166-11 all-time when scoring 70 or more points under Tony Bennett.

· UVA is 9-0 when scoring 70 or more points in 2023-24. · Virginia is 46-1 all-time when scoring 80 or more points (4-0 in 2023-24) under Bennett with their lone loss a 93-81 setback at

North Carolina in 2012-13. · Bennett was 4-0 when scoring 80+ at Washington State.

· UVA scored 100 points against Marshall (2018-19) for the first time under Tony Bennett and added 97 points against Coppin State (2018-19).

· UVA is 4-0 all-time when scoring 90 or more under Bennett.

WATCH OUT FOR REECE

Senior guard Reece Beekman was named to the Jersey Mike's Naismith Trophy Men's Preseason 50 Watch List and John R. Wooden Award Preseason Top-50 Watch List.

· Beekman has averaged 9.0 points, 4.9 assists and 3.2 rebounds in 116 career games (111 starts) for the Cavaliers.

SEASON STORYLINES

The Cavaliers return 28.1 percent of their scoring from last season compared to 91.4 percent from 2021-22

· Virginia's roster includes nine newcomers, including transfers Jake Groves (Oklahoma), Jordan Minor (Merrimack) and Andrew Rohde (St. Thomas), and freshmen Blake Buchanan and Elijah Gertrude.

Leon Bond III and Dante Harris (Georgetown) made their UVA

debuts after redshirting last season.

Redshirts Anthony Robinson, Christian Bliss and Desmond Roberts, and walk-ons Bryce Walker and Tristan How complete the roster.

· In addition to head coach Tony Bennett (Green Bay), UVA's roster includes Wisconsin natives Reece Beekman (Milwaukee), Bond III (Wauwatosa) and Rohde (Milwaukee).

Associate head coach Ron Sanchez returns to Virginia after serving the last five seasons as head coach at Charlotte from 2018-23. Sanchez served nine seasons on Bennett's staff from 2009-18, the last three as associate head coach.

HOLDING FOES UNDER 50

· UVA is 115-2, including a 6-0 mark in 2023-24, when limiting foes to fewer then 50 points during the Tony Bennett era. · Bennett-coached teams are 140-3 when holding opponents to

fewer than 50 points (25-1 in 3 years at Washington State). The Cavaliers are 29-0 when holding foes to fewer than 40 under Bennett.



TONY BENNETT

EDUCATION

College: Green Bay, 1992

COACHING EXPERIENCE

1999-00	Wisconsin (staff volunteer)
2000-01	Wisconsin (assistant coach)
2003-04	Washington State (assistant coach)
2004-06	Washington State (associate head coach
2006-09	Washington State (head coach)
2009-	Virginia (head coach)

THE BENNETT RECORD

Year	School	Record (Conf)	Postseason
2006-07	Washington St.	26-8 (13-5)	NCAA 2nd Round
2007-08	Washington St.	26-9 (11-7)	NCAA Sweet 16
2008-09	Washington St.	17-16 (8-10)	NIT 1st Round
2009-10	Virginia	15-16 (5-11)	
2010-11	Virginia	16-15 (7-9)	
2011-12	Virginia	22-10 (9-7)	NCAA 2nd Round
2012-13	Virginia	23-12 (11-7)	NIT Quarterfinals
2013-14	Virginia	30-7 (16-2)	NCAA Sweet 16
2014-15	Virginia	30-4 (16-2)	NCAA Third Round
2015-16	Virginia	29-8 (13-5)	NCAA Elite Eight
2016-17	Virginia	23-11 (11-7)	NCAA 2nd Round
2017-18	Virginia	31-3 (17-1)	NCAA 1st Round
2018-19	Virginia	35-3 (16-2)	NCAA Champions
2019-20	Virginia	23-7 (15-5)	N/A
2020-21	Virginia	18-7 (13-4)	NCAA First Round
2021-22	Virginia	21-14 (12-8)	NIT Quarterfinals
2022-23	Virginia	25-8 (15-5)	NCAA First Round
2023-24	Virginia	20-6 (11-4)	
Total	18 seasons	430-164	
Virginia	15 seasons	361-131	

BENNETT VS. 2023-24 OPPONENTS

Opponent	Career	Virginia
Boston College	13-6	13-6
Clemson	17-4	17-4
Duke	6-14	6-14
Florida	1-2	1-2
Florida State	12-11	12-11
Georgia Tech	18-2	18-2
Louisville	19-2	19-2
Memphis	1-1	1-1
Morgan State	4-0	4-0
Miami	13-6	13-6
North Carolina	14-11	14-10
NC A&T	2-0	1-0
NCCU	2-0	2-0
NC State	16-6	16-6
Northeastern	1-0	1-0
Notre Dame	14-3	13-3
Pitt	12-4	12-3
SMU	1-0	1-0
Syracuse	13-3	13-3
Tarleton State	1-0	1-0
Texas A&M	1-0	1-0
Texas Southern	1-0	1-0
Virginia Tech	19-9	19-9
Wake Forest	12-6	12-6
West Virginia	2-2	2-2
Wisconsin	3-2	3-2

VIRGINIA IN THE POLLS

Date	AP	Coaches	Date	AP	Coaches
Preseason	RV	RV	1/1/24	NR	NR
11/13/23	RV	RV	1/8/24	NR	NR
11/20/23	24	18	1/15/24	NR	NR
11/27/23	RV	RV	1/22/24	NR	NR
12/4/23	RV	23	1/29/24	RV	RV
12/11/23	22	21	2/5/24	RV	RV
12/18/23	22	20	2/12/24	21	23
12/25/23	RV	RV			

DID YOU KNOW?

- · Reece Beekman tested the NBA waters in the offseason and decided to return to Virginia for his senior season.
- · Ryan Dunn is the younger brother of Major League Baseball pitcher Justin Dunn.
- Isaac McKneely was named West Virginia Mr. Basketball in 2020 and 2021.
- · Taine Murray has competed for the Tall Blacks, New Zealand's national team.
- Andrew Rohde was the Summit League Freshman of the Year.
- · Dante Harris earned the Dave Gavitt Trophy as the Most Outstanding Player of the 2021 BIG EAST Tournament, averaging 11.8 ppg, 4.8 rpg and 3.3 apg in four games.
- · Leon Bond III won a state high school championship as a junior at Wauwatosa East in Wisconsin.
- Blake Buchanan participated in the 2023 Nike Hoop Summit, collecting eight points, eight rebounds and one steal in Team USA's 90-84 win over the International team.
- · Jake Groves' brother, Tanner, played three seasons at Eastern Washington (2018-21) and one at Oklahoma (2022-23). · Jordan Minor was the Northeast Conference Co-Player of the Year and NEC Defensive Player of the Year in 2022-23.

VIRGINIA PICKED FOURTH IN THE ACC

- · Virginia was fourth in the 2023-24 ACC Tipoff Preseason Poll. · Duke is the preseason favorite, followed by Miami, North Carolina, Virginia and Clemson in the top five.
- · ACC preseason voters selected Wake Forest sixth, followed by NC State, Virginia Tech, Pittsburgh and Syracuse. Florida State was picked 11th, while Boston College, Georgia Tech, Louisville and Notre Dame rounded out the voting.
- ·The Cavaliers were selected third in the 2022-23 ACC Preseason Poll and finished first (15-5) in the standings.
- ·The Cavaliers have finished at or higher than their predicted finish in 13 of the last 15 seasons.

BEEKMAN EARNS PRESEASON ALL-ACC HONORS

- Senior guard Reece Beekman was named to the preseason All-ACC first team.
- · In 2022-23, Beekman was named ACC Defensive Player of the Year, All-Defensive Team and All-ACC Third Team.
- · Beekman ranked second nationally and first in the ACC in assist/turnover ratio (3.36), and ranked second in steals (1.8 spg) and third in assists (5.3 apg).

UVA VS. RANKED OPPONENTS

vs. No. 1 North Carolina on Jan. 30, 1986).

· UVA is 52-46 against ranked foes in the Tony Bennett era. · UVA is 1-1 vs. ranked opponents in 2023-24, recording a win against then-No. 14 Texas A&M and a loss at No. 23 Memphis. · UVA's 11 ranked wins in 2018-19 marked a school record. · UVA is 164-339 vs. ranked opponents since 1953-54. · UVA is 1-31 all-time vs. No. 1-ranked opponents (86-73 win

CAVALIERS IN THE NBA

- Malcolm Brogdon (Portland), Anthony Gill (Washington), Sam Hauser (Boston), Jay Huff (Denver), De'Andre Hunter (Atlanta), Ty Jerome (Cleveland), Braxton Key (Denver) and Trey Murphy III (New Orleans) are former Cavaliers who are currently playing
- · In addition, Indiana head coach Rick Carlisle is a Virginia alum who led Dallas to an NBA title and helped the Cavaliers to an NCAA Final Four in 1984.
- · Mamadi Diakite signed a two-way contract with San Antonio.

CAVALIERS SIGN COFIE AND SHARMA TO NLIS

· Virginia signed Jacob Cofie (Seattle, Wash.) and Ishan Sharma (Milton, Ontario) to National Letters of Intent. Cofie and Sharma will join UVA for the 2024-25 season. · Cofie is a 6-10, 230-pound power forward who averaged 20.9 points, 11 rebounds and 5.2 assists during his junior season at Eastside Catholic School in 2022-23.

· Sharma is a 6-5, 185-pound skilled guard who served as team captain for Fort Erie International Academy, which was the second ranked team in Canada in 2022-23.

ON THE HORIZON

·Virginia hosts No. 7 North Carolina in ACC action on Saturday, Feb. 24. Tipoff at John Paul Jones Arena is 4 p.m. on ESPN.

RECORDS WATCH

No.	Name	Career Assists
1.	Kihei Clark (2019-23)	718
2.	John Crotty (1988-91)	683
3.	Jeff Jones (1979-82)	598
4.	Sean Singletary (2005-08)	587
5.	Reece Beekman (2021-)	579
	, ,	

No.	Name	Career Steals
1.	Othell Wilson (1981-84)	222
2.	Reece Beekman (2021-)	219

No.	Name	Season Steals
1.	Reece Beekman (2021-22)	73
2.	Othell Wilson (1983-84)	69
3.	Othell Wilson (1981-82)	61
4.	Sean Singletary (2007-08)	60
5.	Reece Beekman (2023-24)	59

No.	Name	Season Blocks
1.	Ralph Sampson (1979-80)	157
2.	Ralph Sampson (1982-83)	103
	Ralph Sampson (1980-81)	103
4.	Ralph Sampson (1981-82)	99
5.	Kris Hunter (1998-99)	88
6.	Kadin Shedrick (2021-22)	67
7.	Jay Huff (2020-21)	66
8.	Mamadi Diakite (2018-19)	63
9	Rvan Dunn (2023-24)	62

2023-24 Roster

No.	Name	Year	Pos.	Ht.	Wt.	Hometown/High School/Club/Previous School
0	Blake Buchanan	Fr.	F	6-11	225	Coeur d'Alene, Idaho/Lake City
1	Dante Harris	R-Jr.	G	6-0	171	Washington, D.C./Lakeway Christian/Georgetown
2	Reece Beekman ***	Sr.	G	6-3	194	Milwaukee, Wis./Scotlandville Magnet (La.)
4	Andrew Rohde	So.	G	6-6	202	Milwaukee, Wis./Brookfield Central/St. Thomas (Minn.)
5	Desmond Roberts	Fr.	G	6-4	206	Charlottesville, Va./St. Anne's-Belfield
10	Taine Murray **	Jr.	G	6-5	208	Auckland, N.Z./Rosmini College
11	Isaac McKneely *	So.	G	6-4	188	Poca, W.Va./Poca
12	Elijah Gertrude	Fr.	G	6-4	185	Jersey City, N.J./Hudson Catholic Regional
13	Ryan Dunn *	So.	G	6-8	216	Freeport, N.Y./Perkiomen School
21	Anthony Robinson	Fr.	F	6-10	238	Peachtree City, Ga./Christ School (N.C.)
22	Jordan Minor	Gr.	F	6-8	242	Kingston, Mass./Brimmer and May/Merrimack
24	Tristan How *	Sr.	F	6-7	210	Virginia Beach, Va./Norfolk Collegiate
30	Christian Bliss	Fr.	G	6-4	198	Queens, N.Y./George School (Pa.)
34	Jake Groves	Gr.	F	6-9	211	Spokane, Wash./Shadle Park/East. Wash./Oklahoma
35	Leon Bond III	R-Fr.	G/F	6-5	203	Wauwatosa, Wis./Wauwatosa East
42	Bryce Walker	Jr.	G	6-2	200	Beltsville, Md./New Hampton School
* De	enotes letters won					

Head Coach: Tony Bennett (Green Bay '92/15th season)

Associate Head Coaches: Ron Sanchez (SUNY Oneonta'97/10th season), Jason Williford (Virginia '95/15th season)

Assistant Coaches: Orlando Vandross (AIC '92/9th season), Johnny Carpenter (Virginia '13/9th season)

Assistant Coach: Isaiah Wilkins (Virginia'18/3rd season)

Director of Scouting: Brad Soderberg (UW-Stevens Point '85/9th season)

Director of Player Development: Larry Mangino (Montclair State '83/8th season)

Graduate Assistant: Chase Coleman (Virginia'23/1st season)

Associate AD for Basketball Administration/Operations: Ronnie Wideman (Washington State '06/15th season)

Program and Operations Assistant: Stelios Tzoutzis (Liberty '13/4th season) Strength and Conditioning Coach: Mike Curtis (Virginia '98/15th season)

Athletic Trainer: Ethan Saliba (Kansas '79/41st season)

UVA UNDER BENNETT

Playing in March 51-26 0-0 Playing in April 2-0 0-0	Leading at the half Trailing at the half Trailing at the half Tied at the half Tled at the half Playing Overtime Shooting 50% or better Shooting between 40-49.9% Shooting less than 40% Opponents shoot 50% or better Opponents shoot less than 50% UVA outrebounds its opponent Opponent outrebounds UVA Teams are tied in rebounds UVA has 10 or more steals UVA shoots 70% FT or better UVA shoots less than 70% FT Scoring less than 50 points Scoring 50-59 points Scoring 60-69 points Scoring 80-89 points Scoring more than 90 points Allowing fewer than 50 points Allowing fewer than 40 points Playing in John Paul Jones Arena Playing on the road Playing on a neutral court Game decided by 1-4 points Game decided by 11+ points Game decided by 11+ points Playing at night Playing in the afternoon Playing on Monday Playing on Tuesday Playing on Tuesday Playing on Tuesday Playing on Friday Playing on Saturday Playing in November Playing in January Playing in January Playing in February	All 286-33 65-92 10-5 13-10 138-12 179-48 45-71 27-36 334-95 246-39 105-87 10-5 35-5 218-69 142-63 11-23 52-49 132-47 120-10 42-1 4-0 207-39 95-66 59-26 57-50 91-35 213-46 250-89 111-42 35-16 58-16 64-17 23-11 38-11 105-50 37-10 84-16 62-19 89-31 73-38	2023-24 18-0 2-6 0-0 1-0 7-1 12-1 1-4 1-2 18-4 10-0 9-5 1-1 5-0 7-1 12-5 1-2 4-2 6-2 5-0 4-0 0-0 6-0 2-0 14-1 4-4 2-1 6-0 3-1 11-5 16-3 4-3 2-1 2-2 7-0 1-0 7-3 0-0 6-1 4-2 6-2 4-1
	Playing in February	73-38	4-1
	Playing in March	51-26	0-0

CAVALIERS IN THE PROS

Justin Anderson (2013-15), Valencia Basket (Spain)

Darion Atkins (2012-15), Reggio Emilia (Italy)

Malcolm Brogdon (2012-16), Portland (NBA)

Kihei Clark (2019-23), Milwaukee (G League) Mamadi Diakite (2016-20), San Antonio (NBA/G League)

Armaan Franklin (2022-23), Denver (G League)

Jayden Gardner (2022-23), Kortrijk(Belgium) Anthony Gill (2014-16), Washington (NBA)

Kyle Guy (2017-19), Lenovo Tenerife (Spain)

Devon Hall (2015-18), Milano (Italy) Joe Harris (2011-14), Detroit (NBA)

Sam Hauser (2021), Boston (NBA)

Jay Huff (2018-21), Denver (NBA) De'Andre Hunter (2017-19), Atlanta (NBA)

Ty Jerome (2017-19), Cleveland (NBA)

Nigel Johnson (2018), Spisski Rytieri Nova Ves (Slovakia)

Braxton Key (2019-20), Denver (NBA)

Sylvan Landesberg (2009-10), Gran Canaria (Spain)

Jerome Meyinsse (2007-10), Ironi Hai (Israel)

Laurynas Mikalauskas (2006-08), Neptunas-Akvaservis (Lithuania)

Akil Mitchell (2011-14), Ningbo R. (China)

Trey Murphy III (2021), New Orleans (NBA)

London Perrantes (2014-17), Kolossos HH (Greece)

Mike Scott (2008-12), ASVEL Lyon-Villeurbanne (France)

Kody Stattmann (2019-22), South East Melbourne (Australia)

Mike Tobey (2013-16), KK Crvena Zvezda (Serbia) Ben Vander Plas (2023), BC Siauliai (Lithuania)

Tomas Woldetensae (2020-21), Varese (Italy)

GAME 1 - VIRGINIA 80, TARLETON STATE 50



Official Basketball Box Score - Final **Tarleton St. at Virginia**11/06/23 John Paul Jones Arena, Charlottesville
UVA vs Tarleton State Men's Basketball

Tarlet	ton St 50		Re	cord: 0-	1													
				FG	3P	FT	Re	bou	nds	Fo	uls	TP	AS	то	СТ	Blo	cks	+/-
NO.	Name		Min	M-A	M-A	M-A	OR	DR	TOT	PF	FD	IP	AS	10	31	BS	BA	+/-
5	KiAndre Gaddy	F	19:56	2-6	0-0	0-0	2	2	4	3	2	4	2	0	0	0	1	-25
6	Jakorie Smith	F	31:27	2-7	0-2	3-5	1	4	5	4	2	7	2	1	3	0	1	-28
4	Lue Williams	G	33:19	2-12	0-3	3-5	0	2	2	4	4	7	0	0	2	0	2	-26
10	Adam Moussa	G	07:17	0-0	0-0	0-0	0	0	0	1	0	0	0	2	0	0	0	-9
11	Bubu Benjamin	G	37:36	3-6	1-1	1-1	0	1	1	4	1	8	3	4	0	2	0	-27
0	Izzy Miles		28:42	4-8	0-2	2-4	2	3	5	5	3	10	0	3	0	0	0	-20
9	Emmanuel Innocenti		21:31	1-4	1-3	0-0	0	5	5	4	2	3	1	3	1	1	0	-5
22	Jalen Thomas		01:55	0-0	0-0	0-0	0	0	0	1	0	0	0	1	0	0	0	0
13	Devon Barnes		15:02	2-4	1-2	6-6	0	1	1	1	5	11	0	0	0	0	0	-6
12	Nasan Ayala		03:16	0-1	0-0	0-0	0	1	1	1	0	0	0	1	0	0	1	-4
Tear	n	_					2	1	3			0		1				
Tota	ls			16-48	3-13	15-21	7	20	27	28	19	50	8	16	6	3	5	-30
													Te	echn	ical	Fou	ls::N	ONE

	Shooti	ng By Pe	eriod
-	1st FG%	7-22	31.8%
5	3PT%	1-5	20.0%
8	FT%	4-7	57.1%
6	2 nd FG%	9-26	34.6%
9	3PT%	2-8	25.0%
7	FT%	11-14	78.6%
0	GM FG%	16-48	33.3%
5	3PT%	3-13	23.1%
1	FT%	15-21	71.4%
ò	Dead	Ball Rebo	unds: 1, 0
ı			

Officials: Tony Henderson, Adam Flore, Anthony Eades

Virgi	nia - 80	Re	cord: 1-	0													
			FG	3P	FT	Re	bou	ınds	Fo	uls	ΤP	40	то	СТ	Blo	cks	+/-
NO.	. Name	Min	M-A	M-A	M-A	OR	DR	TOT	PF	FD	IP	AS	10	31	BS	ВА	+/-
34	Jacob Groves F	14:42	3-4	3-4	0-0	0	1	1	4	1	9	1	0	1	0	0	20
2	Reece Beekman G	27:27	5-9	0-3	6-7	0	4	4	2	7	16	7	0	3	1	0	34
4	Andrew Rohde G	25:56	2-8	2-5	0-0	0	3	3	0	0	6	1	2	0	0	2	20
11	Isaac McKneely G	28:47	4-8	4-8	3-4	0	4	4	3	3	15	4	3	1	0	0	12
13	Ryan Dunn G	21:04	2-3	1-2	4-8	2	5	7	2	6	9	1	0	1	2	0	5
0	Blake Buchanan	16:56	0-2	0-0	1-4	0	4	4	2	2	1	0	1	0	1	1	13
35	Leon Bond III	16:42	4-5	0-0	4-6	5	4	9	0	3	12	0	0	2	0	0	15
1	Dante Harris	23:31	1-3	0-0	5-8	1	2	3	3	5	7	1	0	1	0	0	13
10	Taine Murray	10:57	2-2	0-0	1-2	0	1	1	2	1	5	0	1	0	0	0	7
22	Jordan Minor	11:42	0-1	0-0	0-0	2	1	3	1	0	0	0	1	0	1	0	9
24	Tristan How	02:16	0-2	0-0	0-0	0	0	0	0	0	0	0	0	0	0	0	2
T							-				•						

_			
1	Shooti	ng By Pe	eriod
1	1st FG%	14-24	58.3%
1	3PT%	5-9	55.6%
L	FT%	10-13	76.9%
ı	2 nd FG%	9-23	39.1%
L	3PT%	5-13	38.5%
	FT%	14-26	53.8%
L	GM FG%	23-47	48.9%
ı	3PT%	10-22	45.5%
L	FT%	24-39	61.5%
ı	Dead	Ball Rebo	unds: 9, 0

J	0	١)	0	ш
TΛ	ohni	aal I	Eaul	01.010	7

	TSU	UVA
Biggest lead	0 (1 st 20:00)	30 (2 nd 0:48)
Best Scoring Run	8(2 nd 11:02)	9(2 nd 8:06)
Lead Changes	- ()
Times Tied	(0
Time with Lead	00:00	39:38

Points from	TSU	AVU	Р
Turnovers	9	14	F
Paint	22	24	T.
Second Chance	7	12	
Fast Breaks	4	8	Г
Bench	24	25	Ι'

ı	Period by Period Scoring													
1		1st	2nd	TOT										
1	TSU	19	31	50										
1	UVA	43	37	80										

GAME 2 - VIRGINIA 73, FLORIDA 70



Official Basketball Box Score - Final Virginia at Florida

11/10/23 Spectrum Center, Charlotte, N.C.
2023-24 Men's Basketball

Officials: Pat Adams, Lee Cassell, AJ Desai

Virgi	nia - 73		Re	cord: 2-	0													
				FG	3P	FT	Re	bou	ınds	Fo	uls	TP	۸۵	то	ст	Blo	cks	+/-
NO.	Name		Min	M-A	M-A	M-A	OR	DR	TOT	PF	FD	11-	AS	10	31	BS	BA	+/-
2	Reece Beekman	G	33:40	5-13	2-4	1-4	1	2	3	1	4	13	5	1	3	1	1	ç
4	Andrew Rohde	G	35:39	3-6	1-3	0-0	1	1	2	1	2	7	2	1	2	0	0	5
11	Isaac McKneely	G	35:24	3-10	2-4	1-2	0	6	6	2	2	9	1	1	0	1	0	6
13	Ryan Dunn	G	32:47	3-7	0-3	0-0	1	7	8	2	2	6	2	1	7	0	0	9
34	Jacob Groves	G	16:19	4-7	2-3	2-2	0	0	0	4	1	12	2	0	1	0	1	-8
0	Blake Buchanan		26:52	4-7	0-0	10-16	5	2	7	2	8	18	1	1	0	0	1	8
1	Dante Harris		15:17	3-5	0-1	0-0	0	0	0	1	0	6	2	0	2	0	0	1
35	Leon Bond III		04:02	1-3	0-0	0-0	1	0	1	1	0	2	0	0	0	0	1	-3
Tear	n						0	3	3			0		1				
Tota	ls			26-58	7-18	14-24	9	21	30	14	19	73	15	6	15	2	4	3
	Technical Fouls::NONE																	

,	Shootii	ng by Pe	erioa
-	1 st FG%	17-34	50.0%
3	3PT%	4-8	50.0%
	FT%	1-2	50%
	2 nd FG%	9-24	37.5%
	3PT%	3-10	30.0%
3	FT%	13-22	59.1%
	GM FG%	26-58	44.8%
	3PT%	7-18	38.9%
3	FT%	14-24	58.3%
	Dead	Ball Rebo	unds: 7, 0

Florid	da - 70		Re	cord: 1-	1													
				FG	3P	FT	Re	bou	nds	Fo	uls	TP	40	то	СТ	Blo	cks	
NO.	Name		Min	M-A	M-A	M-A	OR	DR	TOT	PF	FD	IP	AS	10	31	BS	BA	+/-
4	Tyrese Samuel	F	31:52	5-9	0-2	0-0	2	9	11	3	2	10	3	4	1	1	0	3
3	Micah Handlogten	С	26:23	7-10	0-0	0-0	8	6	14	5	0	14	2	1	1	2	0	7
1	Walter Clayton Jr.	G	34:32	3-11	1-6	5-6	0	4	4	1	3	12	5	5	0	1	0	-4
2	Riley Kugel	G	34:27	6-18	1-6	1-3	1	3	4	0	3	14	1	4	1	0	1	5
5	Will Richard	G	31:11	4-10	4-7	4-4	1	0	1	2	2	16	1	1	1	0	1	-1
10	Thomas Haugh		11:07	0-1	0-0	1-2	2	2	4	4	2	1	1	0	0	0	0	-6
11	Denzel Aberdeen		09:58	0-1	0-1	0-0	0	1	1	1	2	0	1	0	0	0	0	-7
21	Alex Condon		10:38	0-3	0-1	0-0	3	0	3	2	0	0	1	1	0	0	0	-10
23	Julian Rishwain		09:52	1-2	1-2	0-0	0	1	1	1	0	3	1	0	0	0	0	-2
Team								0	4			0		0				
Tota	als			26-65	7-25	11-15	21	26	47	19	14	70	16	16	4	4	2	-3
	Technical Fouls: NONE																	

Shootii	ng By Pe	riod
1st FG%	14-32	43.8%
3PT%	5-14	35.7%
FT%	2-2	100%
2 nd FG%	12-33	36.4%
3PT%	2-11	18.2%
FT%	9-13	69.2%
GM FG%	26-65	40.0%
3PT%	7-25	28.0%
FT%	11-15	73.3%

	UVA	UF	Points from	UVA	HE	Desile d	b D	!! C	
Biggest lead	11 (2 nd 14:42)	8 (1 st 15:31)	Turnovers	11	6	Period	1st	2nd	TOT
Best Scoring Run	11(1 st 11:09)	12(2 nd 8:15)	Paint	30	38				
Lead Changes	11		Second Chance	11	19	UVA	39	34	73
Times Tied	9		Fast Breaks	6	7	UF	35	35	70
Time with Lead	27:09	08:54	Bench	26	4	UF	33	33	70

GAME 3 - VIRGINIA 80, NORTH CAROLINA A&T 51



Biggest lead

Lead Changes Times Tied Time with Lead

0 (1st 20:00) 34 (2nd 5:44) Best Scoring Run 6(2nd 16:51) 10(1st 8:55) Official Basketball Box Score - Final N.C. A&T at Virginia

			FG	3P	FT	Re	bou	ınds	Fo	uls	TP	40	то	ет	Blo	cks	+/-
NO.	Name	Min	M-A	M-A	M-A	OR	DR	TOT	PF	FD	11-	АЗ	10	31	BS	BA	+/-
1	Jeremy Robinson F	28:52	1-6	0-3	0-0	0	5	5	1	0	2	0	0	0	0	1	-25
5	Evan Joyner F	20:37	3-6	1-3	0-0	2	3	5	3	1	7	1	1	0	0	1	-21
16	Nikolaos Chitikoudis F	27:30	3-5	0-0	1-3	0	4	4	3	3	7	1	2	2	2	0	-10
3	Camian Shell G	33:53	0-3	0-2	3-4	0	2	2	1	3	3	6	2	0	0	2	-28
7	Landon Glasper G	33:16	5-16	5-11	3-3	1	0	1	2	1	18	1	2	1	0	3	-26
0	Kyle Duke	24:25	3-9	0-5	2-2	1	0	1	2	1	8	1	3	1	0	2	-19
15	Jalal McKie	16:41	1-5	1-4	0-0	0	0	0	1	2	3	0	0	0	0	1	-13
10	Uchenna Kellman-Nicholes	13:36	1-3	1-3	0-0	0	0	0	0	0	3	1	0	0	0	0	-5
23	Ahmad Hamilton	01:10	0-0	0-0	0-0	0	0	0	0	0	0	0	0	0	0	0	2
Tear	n					2	4	6			0		1				

./-	Shootii	ng By Pe	eriod
-/-	1 st FG%	6-28	21.4%
25	3PT%	1-15	6.7%
21	FT%	6-9	66.7%
10	2 nd FG%	11-25	44.0%
28	3PT%	7-16	43.8%
26	FT%	3-3	100%
19	GM FG%	17-53	32.1%
13	3PT%	8-31	25.8%
5	FT%	9-12	75.0%
2	Dood	Pall Pake	undo: 2 C

												Te	chn	ical	Foul	s::N	ONE
/irgii	nia - 80	Re	cord: 3-	0													
			FG	3P	FT	Re	bou	nds	Fo	uls	TP	40	то	ст	Blo	cks	+/-
NO.	Name	Min	M-A	M-A	M-A	OR	DR	TOT	PF	FD	IP	AS	10	51	BS	BA	+/-
0	Blake Buchanan F	15:10	3-6	0-0	0-0	1	2	3	2	1	6	2	0	1	1	0	6
2	Reece Beekman G	20:52	2-9	1-3	0-0	0	4	4	0	1	5	7	0	1	0	1	18
4	Andrew Rohde G	23:14	3-7	0-3	0-0	0	3	3	0	0	6	5	2	0	0	1	17
11	Isaac McKneely G	14:28	3-4	2-2	0-0	0	1	1	1	2	8	1	0	0	1	0	22
13	Ryan Dunn G	21:13	4-5	0-0	5-6	4	7	11	1	3	13	1	0	2	3	0	25
1	Dante Harris	25:09	0-2	0-0	2-4	0	5	5	2	2	2	3	3	2	2	0	19
34	Jacob Groves	20:41	4-6	2-2	1-2	3	6	9	1	2	11	2	1	1	1	0	29
10	Taine Murray	22:35	2-4	1-2	2-2	0	0	0	1	1	7	1	0	0	1	0	10
35	Leon Bond III	18:47	8-10	0-0	0-0	2	1	3	0	0	16	0	1	0	1	0	4
22	Jordan Minor	12:14	2-3	0-0	2-2	1	1	2	2	1	6	0	1	0	0	0	2
42	Bryce Walker	03:10	0-1	0-1	0-0	0	0	0	0	0	0	0	0	0	0	0	-3
24	Tristan How	02:27	0-0	0-0	0-0	0	0	0	1	0	0	0	0	0	0	0	-4
Tear	n					0	1	1			0		0				
Tota	ls		31-57	6-13	12-16	11	31	42	11	13	80	22	8	7	10	2	29

n	6(2 nd 16:51)	10(1st 8	3:55)	Paint			10	4	0	١			_	. Т		1		
-	, ,	,	_	Turno	vers		7	6				1st	2n	ıd	TOT			
	0 (1 st 20:00)	34 (2nd					_	-	_	Pe	riod				corin			
	NCT	UV	Α .	D-i-A	s from		NCT	Lin	. A	_						_		
												Te	chn	ical	Foul	s::N	ONE	
			31-57	6-13	12-16	11	31	42	11	13	80	22	8	7	10	2	29	
						0	1	1			0		0					
		02:27	0-0	0-0	0-0	0	0	0	1	0	0	0	0	0	0	0	-4	
er		03:10	0-1	0-1	0-0	0	0	0	0	0	0	0	0	0	0	0	-3	
r		12:14	2-3	0-0	2-2	1	1	2	2	1	6	0	1	0	0	0	2	
II		18:47	8-10	0-0	0-0	2	1	3	0	0	16	0	1	0	1	0	4	
у		22:35	2-4	1-2	2-2	0	0	0	1	1	7	1	0	0	1	0	10	
95		20:41	4-6	2-2	1-2	3	6	9	1	2	11	2	1	1	1	0	29	
3		25:09	0-2	0-0	2-4	0	5	5	2	2	2	3	3	2	2	0	19	
		21:13	4-5	0-0	5-6	4	7	11	1	3	13	1	0	2	3	0	25	
e	ely C	3 14:28	3-4	2-2	0-0	0	1	1	1	2	8	1	0	0	1	0	22	

NCT 19 32

UVA

Shooting By Period									
1st FG%	18-28	64.3%							
3PT%	6-8	75.0%							
FT%	7-8	87.5%							
2 nd FG%	13-29	44.8%							
3PT%	0-5	0.0%							
FT%	5-8	62.5%							
GM FG%	31-57	54.4%							
3PT%	6-13	46.2%							
FT%	12-16	75.0%							

GAME 4 -	- VIRGINIA	62, TEXAS	SOUTHERN 33
----------	------------	-----------	-------------



Official Basketball Box Score - Final Texas Southern at Virginia

Officials: Doug Shows, Trey Styons, Isaac Barneti

exas	Southern - 33	Re	cord: 0-	3													
			FG	3P	FT	Re	bou	nds	Fo	uls	TP		то	от.	Blo	cks	
NO.	Name	Min	M-A	M-A	M-A	OR	DR	TOT	PF	FD	IP	AS	10	31	BS	BA	+/-
1	Kenny Hunter F	19:58	1-4	0-0	0-0	1	3	4	2	0	2	0	0	1	1	0	-11
2	Jahmar Young Jr. F	28:46	3-7	0-0	1-3	5	0	5	4	4	7	0	4	0	0	2	-21
3	PJ Henry G	24:22	3-10	1-3	0-0	1	1	2	1	0	7	1	3	1	0	2	-12
7	Deon Stroud G	18:53	1-4	0-1	2-2	0	3	3	0	3	4	0	3	4	0	1	-6
11	Jonathan Cisse G	21:18	2-5	1-2	1-2	0	1	1	1	2	6	1	1	0	0	2	-16
12	Zytarious Mortle	07:55	1-3	0-1	1-2	0	1	1	1	0	3	0	1	0	0	0	-9
32	Kehlin Farooq	16:46	1-3	1-3	0-0	1	2	3	4	2	3	0	1	1	0	1	-12
8	Shaqir O'Neal	19:10	0-1	0-1	1-2	0	1	1	0	2	1	0	0	0	2	0	-20
5	Jaylen Wysinger	15:39	0-4	0-2	0-0	0	3	3	1	0	0	1	5	0	0	2	-9
0	Kolby Granger	10:46	0-4	0-3	0-0	0	1	1	0	2	0	1	1	1	0	0	-12
4	Chris Craig	16:27	0-1	0-0	0-0	0	2	2	3	0	0	1	1	0	0	0	-17
Tean	n					5	3	8			0		0				
Tota	ls		12-46	3-16	6-11	13	21	34	17	15	33	5	20	8	3	10	-29
			•									_			_		0115

	2110011	ng By Pe	riou
1 st	FG%	5-24	20.8%
	3PT%	2-9	22.2%
	FT%	2-3	66.7%
2 nd	FG%	7-22	31.8%
	3PT%	1-7	14.3%
	FT%	4-8	50%
GM	FG%	12-46	26.1%
	зрт%	3-16	18.8%
	FT%	6-11	54.5%

Technical Fouls::NONE

Virai	nia - 62	Re	cord: 4-	0													
			FG	3P	FT	Re	bοι	nds	Fo	uls	TP	AS	то.	СТ	Blo	cks	
NO.	Name	Min	M-A	M-A	M-A	OR	DR	тот	PF	FD	IP	AS	10	31	BS	ВА	+/-
0	Blake Buchanan	22:00	1-2	0-0	3-5	2	2	4	2	3	5	0	1	1	3	0	6
1	Dante Harris C	27:03	2-6	2-2	0-0	0	4	4	2	3	6	2	2	1	0	0	11
2	Reece Beekman (27:22	4-11	0-4	0-0	0	3	3	3	1	8	4	3	4	3	0	20
4	Andrew Rohde 0	28:34	2-5	1-1	1-2	0	3	3	0	1	6	3	3	1	0	1	21
13	Ryan Dunn (24:47	3-5	1-3	8-9	2	3	5	2	5	15	2	0	3	4	0	16
34	Jacob Groves	16:33	3-6	0-3	1-1	1	1	2	2	2	7	0	0	0	0	0	23
10	Taine Murray	20:52	1-2	1-2	1-2	0	3	3	1	1	4	0	2	0	0	0	27
35	Leon Bond III	20:09	4-7	0-0	0-0	1	2	3	2	0	8	1	0	3	0	0	18
22	Jordan Minor	07:04	1-3	0-0	0-0	3	0	3	1	0	2	1	0	0	0	2	1
24	Tristan How	02:48	0-1	0-1	0-0	0	0	0	0	0	0	0	0	0	0	0	1
42	Bryce Walker	02:48	0-0	0-0	1-2	0	1	1	0	1	1	0	0	0	0	0	1
Tear	n					1	2	3			0		0				
Tota	ls		21-48	5-16	15-21	10	24	34	15	17	62	13	11	13	10	3	29

ng By Pe	erioa
9-22	40.9%
3-10	30.0%
5-7	71.4%
12-26	46.2%
2-6	33.3%
10-14	71.4%
21-48	43.8%
5-16	31.3%
15-21	71.4%
	9-22 3-10 5-7 12-26 2-6 10-14 21-48 5-16

							10	umica	Fouis
	TSU	UVA							
Biggest lead	0 (48] 40-40)	31 (2 nd 2:23)	Points from		UVA	Period	by P	eriod S	coring
	,	- (-/	Turriovers	8	21		1st	2nd	TOT
Best Scoring Run	6(2 nd 17:21)	14(2 nd 7:07)	Paint	14	28				
Lead Changes		1	Second Chance	3	15	TSU	14	19	33
Times Tied		1	Fast Breaks	6	8	UVA	26	36	62
Time with Lead	00:21	37:04	Bench	7	22	UVA	26	36	62

GAME 5 - WISCONSIN 65, NO. 24 VIRGINIA 41



Official Basketball Box Score - Final Wisconsin at Virginia
11/20/23 Suncoast Credit Union Arena, Fort Myers, Fla.
2023-24 Men's Basketball

Officials: Ted Valentine, Lee Cassell, KB Burdett

Wisco	onsin - 65		Rec	ord: 3-2	!														
		Т		FG	3P	FT	Re	bou	nds	Fo	uls	TP	AS	то	СТ	Blo	cks	+/-	ï
NO.	Name		Min	M-A	M-A	M-A	OR	DR	TOT	PF	FD	IP	AS	10	31	BS	BA	+/-	ıŀ
5	Tyler Wahl	F 2	25:32	4-13	0-0	1-2	7	3	10	1	1	9	2	0	1	0	3	8	il
22	Steven Crowl	F 2	27:38	7-10	1-1	0-0	4	6	10	0	0	15	2	3	0	1	2	18	ıl
2	AJ Storr	G 2	21:12	2-6	1-2	2-2	2	4	6	0	1	7	2	2	1	0	1	6	ıl
11	Max Klesmit	G 3	30:46	4-7	1-3	0-0	0	3	3	1	3	9	1	1	0	0	0	14	Н
23	Chucky Hepburn	G 2	29:30	1-8	1-4	0-0	0	0	0	2	2	3	6	0	1	0	1	17	Н
4	Kamari McGee	1	14:01	1-3	1-1	0-0	0	0	0	1	0	3	2	0	0	0	0	19	П
14	Carter Gilmore	1	13:25	2-2	0-0	0-0	1	3	4	0	0	4	0	1	0	0	0	16	ıl
25	John Blackwell	1	17:45	2-7	2-3	4-4	1	3	4	2	3	10	0	0	0	0	1	18	П
31	Nolan Winter	1	11:19	1-3	1-2	0-0	1	2	3	0	0	3	0	0	1	0	0	6	
3	Connor Essegian	(04:17	1-3	0-2	0-0	0	2	2	0	0	2	0	0	0	0	0	-2	
10	Isaac Lindsey	(01:03	0-0	0-0	0-0	1	0	1	0	0	0	0	0	0	0	0	0	
21	Chris Hodges	(01:03	0-0	0-0	0-0	0	0	0	0	0	0	0	0	0	0	0	0	
35	Markus Ilver	(01:03	0-0	0-0	0-0	0	0	0	0	0	0	0	0	0	0	0	0	
12	Luke Haertle	(00:43	0-0	0-0	0-0	0	1	1	0	0	0	0	0	0	0	0	0	
15	Isaac Gard	(00:43	0-0	0-0	0-0	0	0	0	0	0	0	0	0	0	0	0	0	
Tear	n						3	1	4			0		2					ĺ
Tota	ls			25-62	8-18	7-8	20	28	48	7	10	65	15	9	4	1	8	24	i

Shooti	ng By Pe	riod
1st FG%	10-33	30.3%
3PT%	3-8	37.5%
FT%	5-6	83.3%
2 nd FG%	15-29	51.7%
3PT%	5-10	50.0%
FT%	2-2	100%
GM FG%	25-62	40.3%
3PT%	8-18	44.4%
FT%	7-8	87.5%
Dead	Ball Rebo	unds: 0, 0

													T	echi	nical	Fou	ls::N	IONE
Virgir	nia - 41		Rec	ord: 4-1														
				FG	3P	FT	Re	bou	nds	Fo	uls	TP	40	то	СТ	Blo	cks	+/-
NO.	Name		Min	M-A	M-A	M-A	OR	DR	TOT	PF	FD	IP	AS	10	31	BS	BA	+/-
0	Blake Buchanan	F	14:29	0-2	0-0	0-0	2	1	3	1	1	0	0	1	0	2	1	-12
2	Reece Beekman	G	34:05	6-12	2-3	3-3	1	3	4	1	3	17	7	2	2	0	0	-23
4	Andrew Rohde	G	30:01	2-6	1-3	0-0	0	2	2	1	0	5	3	0	0	0	0	-16
11	Isaac McKneely	G	32:34	3-7	1-1	2-2	0	1	1	1	1	9	0	1	1	0	0	-9
13	Ryan Dunn	G	26:28	3-6	0-2	0-0	0	6	6	3	0	6	0	1	2	5	0	-5
1	Dante Harris		17:21	0-3	0-1	0-0	0	1	1	1	0	0	0	2	0	0	0	-21
22	Jordan Minor		04:55	0-0	0-0	0-0	0	0	0	1	1	0	0	0	0	0	0	-2
34	Jacob Groves		20:47	1-7	0-3	2-2	0	2	2	1	1	4	0	1	0	0	0	-14
35	Leon Bond III		13:21	0-1	0-0	0-0	0	0	0	0	0	0	0	0	0	1	0	-15
10	Taine Murray		05:59	0-2	0-1	0-0	0	0	0	0	0	0	0	0	0	0	0	-3
Tear	n						0	2	2			0		0				
Tota	ls			15-46	4-14	7-7	3	18	21	10	7	41	10	8	5	8	1	-24

,		Shooti	ng By P	eriod
-	1 st	FG%	5-21	23.8%
2		3PT%	2-7	28.6%
3		FT%	6-6	100%
6	2 nd	FG%	10-25	40.0%
9		3PT%	2-7	28.6%
5		FT%	1-1	100%
1	GM	FG%	15-46	32.6%
2		3PT%	4-14	28.6%
4		FT%	7-7	100.0%
5		Dead	Ball Reb	ounds: 0, 0

	0	9	0		-2-
T	echr	nical	Fou	ıls::N	ONE

	Wis	UVa
Biggest lead	24 (2 nd 3:21)	0 (1 st 20:00)
Best Scoring Run	11(2 nd 9:35)	5(1st 8:21)
Lead Changes	()
Times Tied	1	
Time with Lead	39:09	00:00

Points from	Wis	UVa	Perio
Turnovers	10	13	
Paint	30	14	
Second Chance	12	5	Wis
Fast Breaks	0	4	UVa
Bench	22	4	UVa

JVa	Period	by P	eriod S	Scoring
13		1st	2nd	TOT
14 5	Wis	28	37	65
4	UVa	18	23	41

GAME 6 - NO. 24 VIRGINIA 56, WEST VIRGINIA 54



NO. Name

Totals

Official Basketball Box Score - Final Unicial Basketball Box Score - Final
West Virginia at Virginia

11/22/23 Suncoast Credit Union Arena, Fort Myers, Fla.
2023-24 Men's Basketball

| Record: 2-3 | | Record: 2-3 | | Record: 2-3 | Record: 2-3 | | Record: 2-3 | Record: Officials: Brian Dorsey, Courtney Green, KB Burdett West Virginia - 54 11 Quinn Slazinski 22 Josiah Harris 7 Jesse Edwards 2 Kobe Johnson 14 Seth Wilson 24 Pat Suemnick

+/-	1st FG%	9-28	32.1%
5	3PT%	1-9	11.1%
-11	FT%	4-5	80%
-1	2 nd FG%	10-23	43.5%
-4	3PT%	6-12	50.0%
-1	FT%	5-8	62.5%
-1	GM FG%	19-51	37.3%
3	3PT%	7-21	33.3%
	FT%	9-13	69.2%
-2	Dead	Ball Rebo	ounds: 2, 0

Technical Fouls:Slazinski 2nd6:38

Virgin	ia - 56	Re	cord: 5-	1													
			FG	3P	FT	Re	bou	ınds	Fo	uls	ΤP	۸.	то	ет	Blo	cks	+/-
NO.	Name	Min	M-A	M-A	M-A	OR	DR	TOT	PF	FD	11	AS	10	31	BS	BA	+/-
0	Blake Buchanan F	13:55	0-2	0-0	2-2	0	2	2	5	2	2	0	1	0	2	1	5
2	Reece Beekman G	35:37	5-11	1-4	1-2	0	4	4	0	1	12	5	4	4	0	0	-1
4	Andrew Rohde G	28:30	2-4	0-1	2-4	0	1	1	0	2	6	1	0	0	0	0	3
11	Isaac McKneely G	35:39	2-9	2-5	2-2	0	5	5	1	2	8	2	2	1	0	1	10
13	Ryan Dunn G	28:58	5-11	0-3	3-6	2	3	5	3	5	13	0	1	2	1	0	3
22	Jordan Minor	01:40	1-1	0-0	0-0	0	0	0	2	0	2	0	0	0	0	0	0
35	Leon Bond III	21:05	4-8	0-1	0-0	4	3	7	1	0	8	2	1	0	0	0	0
34	Jacob Groves	21:01	2-5	1-3	0-0	0	0	0	2	0	5	0	0	1	0	0	-9
1	Dante Harris	08:35	0-1	0-1	0-0	0	2	2	1	0	0	0	0	0	0	0	-2
10	Taine Murray	05:00	0-0	0-0	0-0	0	0	0	0	0	0	0	0	0	0	0	1
Team	n					0	2	2			0		0				
Total	ls		21-52	4-18	10-16	6	22	28	15	12	56	10	9	8	3	2	2

-/-		Shooti	ng By Pe	eriod
	1 st	FG%	10-27	37.0%
5	[]	3PT%	3-11	27.3%
-1		FT%	3-4	75%
3	2 ^{nc}	FG%	11-25	44.0%
10		3PT%	1-7	14.3%
3		FT%	7-12	58.3%
0	GM	IFG%	21-52	40.4%
0		3PT%	4-18	22.2%
-9		FT%	10-16	62.5%
-2	_	Dead	Ball Rebo	unds: 2, 0
4				

Technical Fouls: McKneely 2nd6:38

2nd TOT 31 54

> 30 56

	WVU	UVa	Points from	wvu	IIVa	Period	D.
iggest lead	0 (48140.50)	10 (2 nd 13:18)		****		Perioa	Dy PE
iggest ieau	3 (1** 13:52)	10 (2.5 13:18)	Turnovers	4	18		1st
est Scoring Run	9(2 nd 8:41)	6(2 nd 16:47)	Paint	16	24		
ead Changes		16	Second Chance	8	7	wvu	23
imes Tied		11	Fast Breaks	8	4	UVa	26
ime with Lead	05:10	25:53	Bench	12	15	UVa	20

GAME 7 - VIRGINIA 59, NO. 14 TEXAS A&M 47



Official Basketball Box Score - Final Texas A&M at Virginia

Officials:	Roger	Ayers,	John	Gaffney,	James	Breedi

ı exas	3 A&M - 47		He	cora: 6-2	2													
				FG	3P	FT	Re	bou	nds	Fo	uls	TP	Λς.	то	ет	Blo	cks	+/-
NO.	Name		Min	M-A	M-A	M-A	OR	DR	TOT	PF	FD		70		٥.	BS	BA	T/-
10	Wildens Leveque	F	14:04	0-1	0-0	5-6	4	0	4	1	3	5	0	1	0	1	1	-17
15	Henry Coleman III	F	35:00	8-14	0-0	0-0	7	7	14	1	1	16	1	1	2	0	3	-10
0	Jace Carter	G	29:26	3-8	1-4	0-0	0	3	3	0	0	7	0	1	0	0	2	-13
2	Hayden Hefner	G	18:04	1-9	1-4	0-0	0	0	0	0	1	3	1	2	0	0	0	-4
4	Wade Taylor IV	G	35:42	2-10	1-6	4-6	0	4	4	3	5	9	4	5	0	0	1	-9
11	Andersson Garcia		27:52	1-1	0-0	0-0	1	4	5	2	0	2	1	2	2	0	0	6
5	Eli Lawrence		13:07	1-6	1-4	0-0	0	3	3	4	1	3	0	2	0	0	0	-1
13	Solomon Washington		16:17	1-4	0-3	0-0	1	2	3	0	0	2	0	0	2	0	1	-10
35	Manny Obaseki		08:36	0-3	0-2	0-0	0	0	0	1	0	0	0	1	0	0	0	-2
3	Bryce Lindsay		01:52	0-0	0-0	0-0	0	0	0	0	0	0	0	1	1	0	0	0
Team 5 1 6 0 0																		
Totals 17-56 4-23 9-12 18 24 42 12 11 47 7 16 7 1 8 -12																		
	Technical Foundation																	

10-27 2-11 4-5 7-29 2-12	37.0% 18.2% 80% 24.1%
4-5 7-29	80% 24.1%
7-29	24.1%
2-12	40.707
	16.7%
5-7	71.4%
17-56	30.4%
4-23	17.4%
9-12	75.0%
	17-56 4-23

													eciii	licai	rou	1514	OINE
irgir	ia - 59	Red	ord: 6-1														
			FG	3P	FT	Re	bou	nds	Fo	uls	ΤP	40	то	СТ	Blo	cks	+/-
NO.	Name	Min	M-A	M-A	M-A	OR	DR	TOT	PF	FD	11-	AS	10	31	BS	BA	+/-
2	Reece Beekman G	34:30	4-8	0-1	4-4	0	1	1	2	4	12	5	1	3	2	0	13
4	Andrew Rohde G	37:06	5-14	3-8	0-0	0	6	6	2	1	13	3	3	0	0	0	16
11	Isaac McKneely G	31:59	4-11	2-7	0-0	0	1	1	1	1	10	2	1	0	0	0	2
13	Ryan Dunn G	36:07	4-8	2-4	2-2	0	5	5	0	1	12	0	1	3	5	0	9
34	Jacob Groves G	31:30	5-8	2-4	0-0	1	3	4	2	2	12	3	0	0	0	0	12
35	Leon Bond III	07:41	0-2	0-0	0-0	0	0	0	0	1	0	0	0	1	0	1	1
0	Blake Buchanan	05:32	0-0	0-0	0-0	2	0	2	2	1	0	0	2	1	0	0	-2
12	Elijah Gertrude	07:37	0-1	0-1	0-0	0	1	1	1	1	0	0	0	0	1	0	-2
22	Jordan Minor	02:35	0-0	0-0	0-0	0	2	2	1	0	0	0	0	0	0	0	3
10	Taine Murray	05:23	0-1	0-0	0-0	0	1	1	0	0	0	1	0	0	0	0	8
ear	n			•		4	3	7			0		2				
ota	ls		22-53	9-25	6-6	7	23	30	11	12	59	14	10	8	8	1	12

Shoot	ting By P	eriod
1 st FG%	11-26	42.3%
3PT%	5-11	45.5%
FT%	0-0	0%
2 nd FG%	11-27	40.7%
3PT%	4-14	28.6%
FT%	6-6	100%
GM FG%	22-53	41.5%
3PT%	9-25	36.0%
FT%	6-6	100.0%
Dead	d Ball Reb	ounds: 0, 0

14	10	σ	σ	- 1	12	ı
Т	echr	ical	Fou	ls::N	JNE	

	TAM	UVA	Points from
Biggest lead	3 (1 st 5:08)	14 (2 nd 5:12)	Turnovers
Best Scoring Run	10(1 st 5:08)	10(2 nd 17:40)	Paint
Lead Changes		2	Second Chan
Times Tied		2	Fast Breaks
Time with Lead	05:10	32:49	Bench

oints from	TAM	UVA		Period	by Pe	eriod S	coring
urnovers	8	10	١.		1st	2nd	TOT
aint	24	20	١.	TAM	26	21	47
econd Chance	16	3		IAW	26	21	47
ast Breaks	3	3	١.	UVA	27	32	59
ench	7	0	1	UVA	21	32	59

GAME 8 - VIRGINIA 84, SYRACUSE 62



Official Basketball Box Score - Fir Syracuse at Virginia

Syrac	:use - 62	Re	cord: 5-	3 (0-1)														
			FG	3P	FT	Re	bou	nds	Fo	uls	Ŧ	•	то	СТ	Blo	cks	+/-	Shootin
NO.	Name	Min	M-A	M-A	M-A	OR	DR	TOT	PF	FD	IP	AS	10	51	BS	BA	+/-	1st FG%
4	Chris Bell F	26:55	2-9	1-5	0-0	0	2	2	1	0	5	1	1	1	0	1	-4	3PT%
10	Naheem McLeod C	15:14	2-2	0-0	2-2	0	2	2	0	1	6	0	2	0	0	0	-13	FT%
2	JJ Starling G	32:27	6-12	2-3	2-2	0	0	0	2	2	16	2	2	1	0	1	-8	2 nd FG%
3	Judah Mintz G	26:51	2-8	0-2	1-2	1	1	2	1	3	5	1	1	0	0	1	-28	3PT%
5	Justin Taylor G	27:51	1-6	1-6	0-0	0	5	5	2	0	3	3	3	0	0	0	-10	FT%
1	Maliq Brown	24:46	4-5	0-0	2-2	3	2	5	4	1	10	0	1	1	0	0	-9	GM FG%
13	Benny Williams	17:07	1-4	0-1	4-8	0	2	2	3	4	6	1	0	2	2	1	-16	3PT%
24	Quadir Copeland	22:48	3-5	0-0	2-3	4	2	6	1	2	8	2	3	1	0	0	-9	FT%
0	Kyle Cuffe, Jr.	06:01	1-3	1-3	0-0	0	0	0	0	0	3	0	1	0	0	0	-13	Dead B
Tear	n			•	-	2	1	3			0		0					
Tota	lls		22-54	5-20	13-19	10	17	27	14	13	62	10	14	6	2	4	-22	
				•		_								_			_	

ŀ	3PT%	3-8	37.5%
3	FT%	5-8	62.5%
3	2 nd FG%	14-32	43.8%
8	3PT%	2-12	16.7%
0	FT%	8-11	72.7%
)	GM FG%	22-54	40.7%
6	3PT%	5-20	25.0%
9	FT%	13-19	68.4%
3	Dead	Ball Rebo	ounds: 3, 0

Technical Fouls::NONE

Virgi	nia - 84	Re	cord: 7	-1 (1-0)																	
			FG	3P	FT	Re	bοι	ınds	Fo	uls	Τ.	AS	то.	от.	Blocks		+/-		Shooti	ng By Pe	riod
NO.	. Name	Min	M-A	M-A	M-A	OR	DR	тот	PF	FD	IP	AS	10	51	BS	ВА	+/-	1 st	FG%	13-23	56.5%
2	Reece Beekman G	25:49	5-7	1-1	2-2	0	1	1	0	1	13	8	0	1	1	0	24		3PT%	4-9	44.4%
4	Andrew Rohde G	30:54	4-8	2-4	0-0	0	3	3	0	0	10	4	1	1	0	0	23		FT%	7-8	87.5%
11	Isaac McKneely G	26:26	8-11	6-8	0-0	0	5	5	2	2	22	2	0	0	0	0	25	2 nd	FG%	17-32	53.1%
13	Ryan Dunn G	21:56	2-4	0-2	0-0	1	3	4	3	0	4	2	0	2	2	0	21		зрт%	8-12	66.7%
34	Jacob Groves G	23:06	2-4	1-2	3-4	1	2	3	1	3	8	1	1	0	0	0	21		FT%	5-7	71.4%
0	Blake Buchanan	12:41	2-3	0-0	2-2	1	0	1	1	1	6	0	1	1	0	1	15	GM	FG%	30-55	54.5%
12	Elijah Gertrude	18:04	2-5	0-1	2-2	0	1	1	1	2	6	1	3	2	1	0	4		3PT%	12-21	57.1%
35	Leon Bond III	18:04	2-7	0-0	2-2	2	4	6	2	1	6	2	2	0	0	0	1		FT%	12-15	80.0%
10	Taine Murray	11:58	2-3	2-3	1-2	1	1	2	0	3	7	0	1	1	0	0	-3	_	Dead	Ball Rebo	unds: 3, 0
22	Jordan Minor	07:19	0-2	0-0	0-0	1	0	1	3	0	0	0	0	0	0	1	-11				
42	Bryce Walker	02:13	0-0	0-0	0-0	0	0	0	0	0	0	1	0	0	0	0	-4				
24	Tristan How	01:30	1-1	0-0	0-1	1	0	1	0	1	2	0	0	0	0	0	-6				
Tea	m					0	5	5			0		1								
Tota	als		30-55	12-21	12-15	8	25	33	13	14	84	21	10	8	4	2	22				

1 st FG%	13-23	56.5%
3PT%	4-9	44.4%
FT%	7-8	87.5%
2 nd FG%	17-32	53.1%
3PT%	8-12	66.7%
FT%	5-7	71.4%
GM FG%	30-55	54.5%
3PT%	12-21	57.1%
FT%	12-15	80.0%

							160	iiiiicai	i ouis.
	SYR	UVA	Points from	CVD	UVA				
Biggest lead	5 (1 St 18:05)	33 (2 nd 7:33)		_	-	Period	,		
	,		Turriovers	14	18		1st	2nd	TOT
Best Scoring Run	10(2 nd 4:10)	13(2 nd 11:51)	Paint	30	30	SYR	24	38	62
Lead Changes		9	Second Chance	7	4	STR	24	36	62
Times Tied		4	Fast Breaks	6	11	UVA	37	47	84
Time with Lead	05:49	31:56	Bench	27	27	UVA	31	47	04

GAME 9 - VIRGINIA 77, NCCU 47



Official Basketball Box Score - Final N.C. Central at Virginia 12/05/23 John Paul Jones Arena, Charlottesville Virginia vs NC Central Men's Basketball

N.C. (Central - 47	Re	cord: 4-	6													
			FG	3P	FT	Re	bou	ounds		Fouls		AS	то	ет	Blo	cks	+/-
NO.	Name	Min	M-A	M-A	M-A	OR	DR	TOT	PF	FD	TP	AS	10	31	BS	BA	+/-
12	Perry Smith Jr. F	37:28	6-8	0-1	0-0	1	5	6	2	0	12	0	1	0	2	0	-32
3	Terrence Crawford G	06:36	0-1	0-1	0-0	0	0	0	0	0	0	1	0	0	0	0	-5
30	Josh Smith G	29:39	3-12	1-3	3-5	1	3	4	1	4	10	2	4	0	0	2	-29
31	Cobey Harraway G	19:45	0-3	0-2	1-2	1	2	3	1	1	1	0	0	0	0	0	-18
35	Po'Boigh King G	31:35	2-13	0-3	0-0	1	4	5	1	2	4	2	1	2	0	2	-31
11	Keishon Porter	33:24	2-6	0-1	4-5	3	4	7	3	4	8	0	0	0	1	2	-25
5	Timmy Adedire	10:32	0-1	0-1	0-0	0	1	1	0	1	0	1	0	2	0	0	-9
1	Guy Fauntleroy	23:39	2-7	2-5	5-5	0	1	1	2	3	11	1	3	0	0	0	-10
2	Kye Dickson	04:50	0-0	0-0	1-4	0	3	3	1	2	1	1	0	1	0	0	7
22	Chris Daniels	02:32	0-0	0-0	0-0	0	0	0	0	0	0	0	0	0	0	0	2
Team						0	0	0			0		0				
Tota	ls		15-51	3-17	14-21	7	23	30	11	17	47	8	9	5	3	6	-30

	Shooti	ng By Pe	eriod
-	1st FG%	7-24	29.2%
2	3PT%	1-7	14.3%
5	FT%	2-2	100%
9	2 nd FG%	8-27	29.6%
8	3PT%	2-10	20.0%
1	FT%	12-19	63.2%
5	GM FG%	15-51	29.4%
9	3PT%	3-17	17.6%
0	FT%	14-21	66.7%
	Dead	Ball Rebo	unds: 2, 0

Officials: Lamar Simpson, Joe Lindsay, Bart Lenox

												Т	echr	nical	Fou	ls::N	ONE
Virgi	nia - 77	Red	ord: 8-1														
			FG	3P	FT	Re	bou	nds	Fo	uls	TP	۸.	то	ST	Blo	cks	+/-
NO.	Name	Min	M-A	M-A	M-A	OR	DR	TOT	PF	FD	11	AS	10	31	BS	BA	+/-
2	Reece Beekman G	19:48	3-7	0-2	2-2	0	4	4	0	1	8	4	0	4	0	1	19
4	Andrew Rohde G	21:52	1-4	1-3	0-2	0	1	1	0	1	3	6	1	0	1	0	25
11	Isaac McKneely G	25:57	8-11	6-8	0-0	0	2	2	0	1	22	1	0	0	1	0	29
13	Ryan Dunn G	20:33	3-3	0-0	0-0	1	5	6	2	3	6	2	0	1	1	0	18
34	Jacob Groves G	13:29	1-3	0-2	0-0	0	1	1	2	0	2	2	0	0	0	0	12
0	Blake Buchanan	25:03	4-7	0-0	1-2	3	3	6	2	2	9	1	1	2	1	1	15
12	Elijah Gertrude	16:46	6-11	1-5	0-0	0	0	0	4	0	13	1	0	0	0	0	14
35	Leon Bond III	21:18	6-8	1-1	1-2	1	8	9	3	3	14	3	0	0	2	0	21
10	Taine Murray	16:43	0-0	0-0	0-0	0	4	4	2	0	0	1	1	0	0	0	6
22	Jordan Minor	11:41	0-4	0-0	0-0	0	3	3	2	0	0	2	2	0	0	1	-3
24	Tristan How	03:25	0-0	0-0	0-0	0	0	0	0	0	0	1	0	0	0	0	-3
42	Bryce Walker	03:25	0-1	0-0	0-0	0	0	0	0	0	0	0	0	0	0	0	-3
Tear	n					1	3	4			0		0				

Shoo	ting By Pe	eriod
1st FG%	17-29	58.6%
3PT%	7-15	46.7%
FT%	0-2	0%
2 nd FG%	15-30	50.0%
3PT%	2-6	33.3%
FT%	4-6	66.7%
GM FG%	32-59	54.2%
3PT%	9-21	42.9%
FT%	4-8	50.0%
Dea	d Ball Rebo	unds: 2,

	NCC	UVA	
Biggest lead	0 (1 st 20:00)	39 (2 nd 5:22)	
Best Scoring Run	6(2 nd 4:20)	12(1st 5:25)	
Lead Changes		0	
Times Tied		0	
Time with Lead	00:00	38:52	

Points from	NCC	UVA	
Turnovers	6	15	1
Paint	22	32	1
Second Chance	8	6	
Fast Breaks	10	22	
Bench	20	36	

32-59 9-21 4-8 6 34 40 17 11 77 24 5 7 6 3 30

١	Period	by Pe	eriod S	coring
1		1st	2nd	TOT
1	NCC	17	30	47
	UVA	41	36	77

GAME 10 - NO. 22 VIRGINIA 56, NORTHEASTERN 54



Official Basketball Box Score - Final Northeastern at Virginia
12/16/23 John Paul Jones Arena, Charlottesville
#22 Virginia vs Northeastern Men's Basketball

Officials: Roger Ayers, Tony Henderson, Adam Flore

North	eastern - 54		Rec	ord: 4-7	,																	
				FG	3P	FT	Rebounds F		Rebounds I		Rebounds Fouls		Rebounds Foul		uls	TP	40	то	СТ	Blo	cks	+/-
NO.	Name		Min	M-A	M-A	M-A	OR	DR	TOT	PF	FD	IP	AS	10	31	BS	BA	+/-				
33	Chris Doherty	H	35:22	6-10	0-0	0-0	2	7	9	1	2	12	5	6	0	0	2	6				
0	Joe Pridgen	G	32:51	5-12	1-4	0-2	1	12	13	4	1	11	4	5	0	1	2	-5				
1	Masai Troutman	G	26:12	4-7	1-3	0-0	2	3	5	5	2	9	2	1	1	0	0	12				
9	Luka Sakota	G	28:04	3-9	1-7	0-0	0	0	0	0	2	7	4	0	1	0	0	4				
13	Jared Turner	G	31:54	3-7	3-7	0-0	0	2	2	3	2	9	0	1	0	0	0	7				
4	Rashad King		14:02	0-1	0-1	0-0	0	1	1	1	0	0	1	0	1	1	0	-8				
10	Harold Woods		22:27	2-4	0-1	0-1	1	1	2	1	1	4	1	1	0	0	0	-9				
45	Collin Metcalf		02:38	0-0	0-0	0-0	0	0	0	2	0	0	1	2	0	0	0	-3				
2	Glen McClintock		01:58	0-0	0-0	0-0	0	0	0	0	0	0	0	1	0	0	0	-6				
21	Bryce Johnson		04:32	1-1	0-0	0-0	0	1	1	0	0	2	0	0	0	0	0	-8				
Tear	Team							1	2			0		0								
Tota	ls			24-51	6-23	0-3	7	28	35	17	10	54	18	17	3	2	4	-2				
Technical Fouls::NONE																						

	Shootii	ng By Pe	eriod
-	1st FG%	13-27	48.1%
	3PT%	4-13	30.8%
5	FT%	0-3	0%
2	2 nd FG%	11-24	45.8%
	3PT%	2-10	20.0%
	FT%	0-0	0%
3	GM FG%	24-51	47.1%
9	3PT%	6-23	26.1%
3	FT%	0-3	0.0%
6	Dead	Ball Rebo	unds: 1, 3

/irgii	nia - 56		Re	cord: 9-	1																
				FG	3P	FT	Re	bou	ınds	Fo	uls	TP	46	то	СТ	Blo	cks	+/-	Shoo	ting By P	eriod
NO.	Name		Min	M-A	M-A	M-A	OR	DR	TOT	PF	FD	IP	AS	10	31	BS	ВА	+/-	1st FG%	10-26	38.5%
2	Reece Beekman	G	33:45	9-18	0-2	3-4	2	4	6	1	3	21	5	1	2	0	0	-4	3PT9	6 0-3	0.0%
4	Andrew Rohde	G	31:28	0-5	0-3	0-1	0	2	2	1	1	0	6	0	0	0	0	-4	FT%	4-9	44.4%
11	Isaac McKneely	G	36:44	3-12	2-6	0-0	1	3	4	2	2	8	0	1	2	0	1	-5	2 nd FG%	12-27	44.4%
13	Ryan Dunn	G	28:45	2-5	0-1	1-2	1	3	4	1	2	5	1	2	0	2	1	-7	3PT%	6 2-11	18.2%
34	Jacob Groves	G	21:32	3-5	0-2	2-2	0	1	1	3	2	8	0	1	0	1	0	15	FT%	6-9	66.7%
0	Blake Buchanan		16:05	1-1	0-0	1-4	1	0	1	0	2	3	1	0	2	0	0	-16	GM FG%	22-53	41.5%
35	Leon Bond III		13:38	3-4	0-0	0-0	0	1	1	1	0	6	0	0	0	0	0	12	3PT9	6 2-14	14.3%
12	Elijah Gertrude		14:47	1-3	0-0	3-5	0	5	5	1	4	5	0	0	2	1	0	12	FT%	10-18	55.6%
10	Taine Murray		03:16	0-0	0-0	0-0	0	0	0	0	1	0	0	0	0	0	0	7	Dea	d Ball Reb	ounds: 2,
Tear	n						1	3	4			0		0							
Tota	ls			22-53	2-14	10-18	6	22	28	10	17	56	13	5	8	4	2	2			
Technical Fouls::NONE																					

	1st FG%	10-26	38.5%	
-4	3PT9	6 0-3	0.0%	
-4	FT%	4-9	44.4%	
-5	2 nd FG%	12-27	44.4%	
-7	3PT9	6 2-11	18.2%	
15	FT%	6-9	66.7%	
-16	GM FG%	22-53	41.5%	
12	3PT ⁹	6 2-14	14.3%	
12	FT%	10-18	55.6%	
7	Dea	ad Ball Reb	ounds: 2, 0	

							rec	nnıcal	Fouls:
	NUH	UVA	Points from	MIII	UVA				
Biggest lead	13 (2 nd 17:56)	3 (2 nd 5:43)	Turnovers	10	19	Period			
Best Scoring Run		, ,	Turriovers	_	-		1st	2nd	TOT
	9(1 st 1:34)	11(1st 4:32)		32	32	NUH	30	24	54
ead Changes	7		Second Chance	4	6	14011	50	2.4	J-7
imes Tied	5		Fast Breaks	6	5	UVA	24	32	56
ime with Lead	32:15	04:02	Bench	6	14	UVA	24	32	36
						•			

GAME 11 - NO. 23 MEMPHIS 77, NO. 22 VIRGINIA 54



Official Basketball Box Score - Final Virginia at Memphis 12/19/23 FedExForum, Memphis 2023-24 Men's Basketball

··	nia - 54	n-	cord: 9-2														
virgii	IIA - 34	ne	FG	3P	FT	Re	bou	ınds	Fo	uls					Blo	cks	
NO.	Name	Min	M-A	M-A	M-A	OR		тот		FD	TP	AS	то	ST	BS	ВА	+/-
2	Reece Beekman G	33:08	5-8	2-3	1-1	0	5	5	2	2	13	4	5	1	0	0	-22
4	Andrew Rohde G	22:21	0-5	0-4	0-0	0	2	2	3	1	0	4	1	1	0	0	-27
11	Isaac McKneely G	32:05	1-8	0-5	4-4	0	1	1	1	3	6	2	4	0	0	0	-15
13	Ryan Dunn G	26:20	5-14	0-1	1-3	8	3	11	2	3	11	0	1	2	2	1	-22
34	Jacob Groves G	25:45	5-7	2-3	0-0	0	3	3	2	1	12	0	0	2	0	0	-10
35	Leon Bond III	21:41	3-5	0-0	0-0	1	0	-1	0	2	6	0	1	0	0	0	-4
0	Blake Buchanan	06:00	0-1	0-0	0-0	0	2	2	2	0	0	1	1	0	0	0	-6
12	Elijah Gertrude	11:22	2-5	0-1	0-1	0	1	-1	2	1	4	0	3	2	0	0	-4
10	Taine Murray	18:00	0-2	0-2	0-0	0	2	2	2	0	0	3	1	0	0	1	-1
22	Jordan Minor	03:18	1-1	0-0	0-1	1	1	2	0	1	2	0	0	0	0	0	-4
Tear	n	•				1	1	2			0		1				
Tota	ls		22-56	4-19	6-10	11	21	32	16	14	54	14	18	8	2	2	-23

	Shooti	ng By Pe	riod
	1 st FG%	13-26	50.0%
2	3PT%	3-9	33.3%
7	FT%	3-5	60%
5	2 nd FG%	9-30	30.0%
2	3PT%	1-10	10.0%
)	FT%	3-5	60%
	GM FG%	22-56	39.3%
1	3PT%	4-19	21.1%
	FT%	6-10	60.0%
ı	Dead	Ball Rebo	unds: 1, 2

													Te	echn	ical	Foul	s::N	ONE
Memp	ohis - 77		Re	cord: 9-	2													
				FG	3P	FT	Re	bou	nds	Fo	uls	TP	40	то	СТ	Blo	cks	+/-
NO.	Name		Min	M-A	M-A	M-A	OR	DR	TOT	PF	FD	11-	AS	10	31	BS	BA	+/-
2	Nick Jourdain	F	21:30	1-3	0-1	0-0	0	2	2	3	2	2	2	0	3	0	0	8
8	David Jones	F	28:07	8-15	2-3	8-8	0	4	4	1	4	26	2	2	1	1	1	25
23	Malcolm Dandridge	С	21:04	3-4	0-0	3-5	2	6	8	2	4	9	2	1	3	0	0	26
10	Jaykwon Walton	G	26:24	3-8	0-3	0-0	2	3	5	1	2	6	1	2	2	0	0	18
11	Jahvon Quinerly	G	31:57	3-7	3-6	0-0	0	4	4	2	1	9	5	3	2	0	0	24
4	Ashton Hardaway		07:06	2-3	2-3	0-0	0	1	1	0	0	6	0	1	0	0	0	-4
9	Caleb Mills		25:59	4-7	2-3	1-2	0	0	0	3	2	11	0	1	2	1	0	14
1	Jayhlon Young		17:44	1-5	0-1	0-0	1	2	3	2	0	2	0	0	1	0	1	3
25	Jayden Hardaway		14:30	1-3	0-2	2-2	0	1	1	0	1	4	0	1	0	0	0	-2
5	Carl Cherenfant		02:19	0-0	0-0	0-0	0	0	0	0	0	0	0	0	1	0	0	1
0	Jonathan Pierre		01:40	0-1	0-1	0-0	0	0	0	0	0	0	0	0	0	0	0	1
30	JJ Taylor		01:40	0-0	0-0	0-0	0	1	1	0	0	0	0	0	0	0	0	1
Tean	n						1	2	3			2		1				
Tota	ls			27-57	9-23	14-17	6	26	32	14	16	77	12	12	15	2	2	23

s	+/-		Shooti	ng By Pe	riod
١	+/-	1 st	FG%	13-28	46.4%
	8		зрт%	5-11	45.5%
	25		FT%	7-8	87.5%
	26	2 nd	FG%	14-29	48.3%
	18		зрт%	4-12	33.3%
	24		FT%	7-9	77.8%
	-4	GM	FG%	27-57	47.4%
	14		зрт%	9-23	39.1%
	3		FT%	14-17	82.4%
	-2		Dead	Ball Rebo	unds: 4, 0
	1				
	1				



Official Basketball Box Score - Fin Morgan St. at Virginia ½7/23 John Paul Jones Arena, Charlott

Rec	cord: 4-	11		irginia vs Morgan	State Men	s Basi	ketball			Officials:	Roger A	Ayers, Clarence Armstrong, Adam Flore
	FG	3P	FT	Rebounds	Fouls	тр	Λς.	то	ет	Blocks	+/-	Shooting By Period

			FG	3P	FT	Re	bοι	ınds	Fo	uls	TP	AS TO ST Blocks		cks			
NO.	Name	Min	M-A	M-A	M-A	OR	DR	TOT	PF	FD	IP	AS	10	51	BS	BA	+/-
13	Trent Edwards F	32:24	3-4	0-1	2-3	3	2	5	3	2	8	0	1	0	0	0	-21
24	Allen Udemadu F	25:14	0-1	0-0	0-0	1	5	6	1	1	0	0	6	0	0	1	-14
0	Kamron Hobbs G	36:39	5-11	2-4	1-2	1	1	2	1	1	13	1	3	1	0	0	-32
3	Rob Lawson G	37:43	4-16	2-2	4-6	1	3	4	1	3	14	4	3	0	0	6	-31
11	Amahrie Simpkins G	31:30	1-6	0-2	2-4	0	6	6	3	2	4	0	3	2	0	0	-37
21	Christian Oliver	25:00	2-5	1-2	0-0	1	3	4	0	0	5	0	2	1	2	0	-20
15	Marvin Brimage	11:30	0-1	0-1	0-0	0	2	2	1	0	0	0	0	0	0	0	-20
Tean	n					3	1	4			0		1				
Tota	ls		15-44	5-12	9-15	10	23	33	10	9	44	5	19	4	2	7	-35
												Т	echi	nical	Fou	ls::N	IONE

-	1st FG%	6-23	26.1%
12	3PT%	1-3	33.3%
4	FT%	3-5	60%
2	2 nd FG%	9-21	42.9%
1	3PT%	4-9	44.4%
37	FT%	6-10	60%
02	GM FG%	15-44	34.1%
0	3PT%	5-12	41.7%
	FT%	9-15	60.0%
35	Dead	Ball Rebo	ounds: 3, 0

												16	CIIII	icai	roui	5IV	JIVE
Virgi	nia - 79	Re	cord: 10	-2													
			FG	3P	FT	Re	bou	nds	Fo	uls	ΤP	AS	то	ст	Blo	cks	+/-
NO.	Name	Min	M-A	M-A	M-A	OR	DR	TOT	PF	FD	11-	АЗ	10	31	BS	BA	+/-
2	Reece Beekman G	29:40	8-12	1-3	0-1	0	2	2	0	1	17	7	1	1	2	0	19
4	Andrew Rohde G	30:36	4-8	2-5	0-0	0	5	5	0	0	10	4	1	3	0	0	34
11	Isaac McKneely G	25:15	2-7	2-6	0-0	0	2	2	0	0	6	4	0	2	0	0	18
13	Ryan Dunn G	24:23	3-9	0-0	2-6	5	5	10	2	5	8	0	1	2	1	1	14
34	Jacob Groves G	14:36	3-6	3-4	1-2	1	0	1	2	1	10	0	0	2	0	0	5
0	Blake Buchanan	13:06	0-3	0-0	0-0	3	2	5	1	1	0	1	1	0	1	0	13
10	Taine Murray	16:27	1-4	1-4	0-0	0	1	1	1	0	3	2	0	1	0	0	14
35	Leon Bond III	18:42	4-9	0-0	2-2	2	5	7	1	1	10	2	0	1	1	1	22
22	Jordan Minor	11:49	3-5	0-0	0-0	2	0	2	0	1	6	1	1	1	0	0	18
12	Elijah Gertrude	12:52	2-3	0-0	0-0	1	0	1	2	0	4	1	0	0	2	0	8
24	Tristan How	01:17	1-1	0-0	0-0	0	0	0	0	0	2	0	0	0	0	0	5
42	Bryce Walker	01:17	1-1	1-1	0-0	0	0	0	0	0	3	0	0	0	0	0	5
Tear	n					3	0	3			0		0				
Tota	ls		32-68	10-23	5-11	17	22	39	9	10	79	22	5	13	7	2	35

Shooti	ng By Pe	riod
1 st FG%	18-34	52.9%
3PT%	5-11	45.5%
FT%	2-6	33.3%
2 nd FG%	14-34	41.2%
3PT%	5-12	41.7%
FT%	3-5	60%
GM FG%	32-68	47.1%
3PT%	10-23	43.5%
FT%	5-11	45.5%

							Tec	hnica	Fouls:
	MSU	UVA	Points from	MSU	UVA	Period	by De	ried C	ooring
		35 (2 nd 0:15)	Turnovers	6	22	renou	1st	2nd	TOT
Best Scoring Run	8(2 nd 17:46)	11(1st 0:48)	Paint	12	38				
Lead Changes		0	Second Chance	10	22	MSU	16	28	44
Times Tied		0	Fast Breaks	-1	4	UVA	43	36	79
Time with Lead	00:00	38:46	Bench	5	28	UVA	43	36	79

	UVA	MEM
Biggest lead	0 (1st 20:00)	25 (2 nd 1:26)
Best Scoring Run	8(1 st 13:41)	13(2 nd 8:54)
Lead Changes		0
Times Tied		0
Time with Lead	00:00	39:34

Points from	UVA	MEM
Turnovers	8	27
Paint	30	34
Second Chance	4	14
Fast Breaks	8	11
Rench	12	23

	rec	nnica	rouis:									
Period by Period Scoring												
	1st	2nd	TOT									
UVA	32	22	54									
мем	38	39	77									

GAME 13 - NOTRE DAME 76. VIRGINIA 54



Official Basketball Box Score - Final Utticial Basketball Box Score - Final
Virginia at Notre Dame
12/30/23 Purcell Pavilion at the Joyce Center, Notre Dame
2023-24 Men's Basketball

irgii	nia - 54	Re	cord: 10)-3 (1-1)												
			FG	3P	FT	Rebounds		Fo	uls	ΤD	AS	то	СТ	Blo	cks	+/-	
NO.	Name	Min	M-A	M-A	M-A	OR	DR	TOT	PF	FD	IP	AS	10	31	BS	BA	+/-
2	Reece Beekman (33:35	5-15	0-4	5-8	1	2	3	1	5	15	4	5	0	0	0	-20
4	Andrew Rohde (29:31	2-8	1-4	0-1	0	2	2	1	1	5	1	0	0	0	0	-18
11	Isaac McKneely C	33:24	2-7	1-3	2-3	0	4	4	2	1	7	2	1	2	0	0	-25
13	Ryan Dunn (24:09	6-9	0-0	1-2	4	1	5	3	2	13	1	2	1	0	0	-13
34	Jacob Groves (18:13	2-3	0-0	0-0	0	1	1	3	0	4	0	0	1	0	0	-11
35	Leon Bond III	19:17	0-3	0-0	0-0	1	2	3	0	2	0	2	0	2	0	0	-8
0	Blake Buchanan	08:34	0-3	0-0	0-0	0	1	1	3	0	0	0	0	0	1	0	1
10	Taine Murray	14:06	1-1	0-0	0-2	1	0	1	1	1	2	0	0	0	0	0	-8
12	Elijah Gertrude	10:34	2-4	0-0	2-2	0	3	3	0	1	6	0	2	2	0	0	-4
22	Jordan Minor	08:37	1-2	0-0	0-0	2	0	2	0	1	2	0	1	0	0	1	-4
Tear	n					1	1	2			0		0				
Tota	ls		21-55	2-11	10-18	10	17	27	14	14	54	10	11	8	1	1	-22
				•								Te	echn	ical	Fou	ls::N	ONE

1	Shooti	ng By Pe	riod
L	1st FG%	9-25	36.0%
1	3PT%	1-6	16.7%
L	FT%	5-7	71.4%
ı	2 nd FG%	12-30	40.0%
	3PT%	1-5	20.0%
ı	FT%	5-11	45.5%
L	GM FG%	21-55	38.2%
ı	3PT%	2-11	18.2%
	FT%	10-18	55.6%
ı	Dead	Ball Rebo	unds: 2, 0
L			

st FG% 16-23

3PT% FT% FG% 7-10 2-4 70.09

69.69

35.7% 30.8% 84.6% 51.0% 47.8% 10-28 3PT% 4-13 FT% 11-13 M FG% 26-51 3PT% 11-23

76.5% 13-17

Officials: Jamie Luckie, Ted Valentine, Isaac Barneti

													Te	chni	cal	Foul	s::NC	DNE
Notre	Dame - 76		Re	cord: 6-	7 (1-1)													
				FG	3P	FT	Re	bou	ınds	Fo	uls	ΤP	40	то	СТ	Blo	cks	+/-
NO.	Name		Min	M-A	M-A	M-A	OR	DR	TOT	PF	FD	11	AS	10	31	BS	ВА	+/-
0	Carey Booth	F	22:48	6-9	2-5	3-5	2	7	9	3	3	17	0	2	2	0	0	23
13	Tae Davis	F	12:56	1-1	0-0	0-0	2	3	5	0	1	2	1	1	1	0	0	1
14	Kebba Njie	F	30:36	3-5	0-0	4-4	2	4	6	3	3	10	1	1	0	1	0	23
3	Markus Burton	G	33:29	6-10	2-3	1-1	0	3	3	2	1	15	8	4	1	0	0	25
20	J.R. Konieczny	G	31:59	6-8	4-5	1-2	1	7	8	1	2	17	1	2	0	0	0	25
1	Julian Roper II		17:08	1-4	1-2	0-0	0	1	1	3	2	3	0	0	1	0	0	6
2	Logan Imes		13:48	0-2	0-1	2-2	0	1	1	0	1	2	0	0	1	0	0	14
11	Braeden Shrewsberry		17:04	1-4	1-4	2-3	0	0	0	1	1	5	1	1	2	0	0	6
25	Matt Zona		06:42	1-3	0-0	0-0	2	1	3	0	0	2	1	0	0	0	0	2
4	Alex Wade		02:42	0-0	0-0	0-0	0	0	0	0	0	0	1	1	0	0	0	-3
5	Raheem Braiton		02:42	0-0	0-0	0-0	0	0	0	0	0	0	0	0	0	0	0	-3
12	Tony Sanders Jr.		01:51	1-2	1-2	0-0	0	1	1	0	0	3	0	0	0	0	0	0
22	Thomas Crowe		02:42	0-1	0-0	0-0	0	0	0	1	0	0	0	0	0	0	1	-3
23	Zane Harbaugh		01:51	0-1	0-1	0-0	0	1	1	0	0	0	0	0	0	0	0	0
10	JT Kelly		00:51	0-0	0-0	0-0	0	0	0	0	0	0	0	0	0	0	0	-3

											Te	chni	cal	Foul	s::N	ONE
		26-51	11-23	13-17	10	30	40	14	14	76	14	14	8	1	1	22
					0	1	1			0		2				
	00:51	0-1	0-0	0-0	1	0	1	0	0	0	0	0	0	0	0	-3
	00:51	0-0	0-0	0-0	0	0	0	0	0	0	0	0	0	0	0	-3
	01:51	0-1	0-1	0-0	0	1	1	0	0	0	0	0	0	0	0	0
	02:42	0-1	0-0	0-0	0	0	0	1	0	0	0	0	0	0	1	-3
	01:51	1-2	1-2	0-0	0	1	1	0	0	3	0	0	0	0	0	0
	02:42	0-0	0-0	0-0	0	0	0	0	0	0	0	0	0	0	0	-3
	02:42	0-0	0-0	0-0	0	0	0	0	0	0	1	1	0	0	0	-3
	06:42	1-3	0-0	0-0	2	1	3	0	0	2	1	0	0	0	0	2
	17:04	1-4	1-4	2-3	0	0	0	1	1	5	1	1	2	0	0	6
	13:48	0-2	0-1	2-2	0	1	1	0	1	2	0	0	1	0	0	14
	17:08	1-4	1-2	0-0	0	1	1	3	2	3	0	0	1	0	0	6
G	31:59	6-8	4-5	1-2	1	7	8	1	2	17	1	2	0	0	0	25
G	33:29	6-10	2-3	1-1	0	3	3	2	1	15	8	4	1	0	0	25

	UVA	ND	Б
Biggest lead	0 (1 st 20:00)	28 (2 nd 1:43)	Ī
Best Scoring Run	9(2 nd 17:22)	13(1st 15:56)	Р
Lead Changes		0	S
Times Tied		0	F
Time with Lead	00:00	39:35	В
			_

15 Thomas Hattan

Points from	UVA	ND	Р
Turnovers	12	10	
Paint	30	22	l F.
Second Chance	8	5	Ш'
Fast Breaks	6	3	
Bench	10	15	L

				160	mica	rouis
	UVA	ND	Period	by Pe	eriod S	coring
	12	10		1st	2nd	TOT
	30	22		24		
e	8	5	UVA	24	30	54
Ī	6	3	ND	41	35	76
	10	15	ND	41	33	/6

GAME 14 - VIRGINIA 77, LOUISVILLE 53



Official Basketball Box Score - Final Louisville at Virginia

01/03/24 John Paul Jones Arena, Charlottes Virginia vs Louisville Men's Basketball

Officials: Ron Groover, Paul Szelc, Lee Cassell

ville - 53		Red	cord: 5-	B (0-2)													
			FG	3P	FT Rebounds F		Fouls		TD	40	то	СТ	Blo	cks	+/-		
Name		Min	M-A	M-A	M-A	OR	DR	TOT	PF	FD	IP	AS	10	31	BS	BA	+/-
Mike James	F	29:12	4-10	0-4	3-4	0	4	4	4	2	11	2	2	0	0	1	-14
Brandon Huntley-Hatfield	F	33:02	3-6	0-1	3-4	1	4	5	2	7	9	2	1	0	1	2	-13
Danilo Jovanovich	F	24:44	2-5	0-2	0-0	3	1	4	1	0	4	2	0	1	0	1	-17
Ty-Laur Johnson	G	25:56	2-5	0-2	2-3	1	2	3	2	4	6	1	4	0	1	0	-20
Skyy Clark	G	34:34	3-8	2-6	0-0	0	5	5	1	1	8	2	1	0	0	0	-19
Curtis Williams		26:04	5-12	4-10	0-0	0	0	0	0	0	14	0	0	0	0	0	-14
Kaleb Glenn		16:35	0-1	0-0	0-0	0	3	3	0	0	0	0	0	1	0	0	-11
Alexander Payne		04:00	0-0	0-0	0-0	0	2	2	0	0	0	0	0	0	0	0	-6
Hercy Miller		03:53	0-0	0-0	1-2	0	0	0	1	1	1	1	0	0	0	0	-5
Aidan McCool		02:00	0-0	0-0	0-0	0	0	0	0	0	0	0	0	0	0	0	-1
1	•			•		0	1	1			0		0				
s			19-47	6-25	9-13	5	22	27	11	15	53	10	8	2	2	4	-24
	Mike James Brandon Huntley-Hatfield Danilo Jovanovich Ty-Laur Johnson Skyy Clark Curtis Williams Kaleb Glenn Alexander Payne Hercy Miller Aidan McCool	Mike James F Brandon Huntley-Hatfield F Danilo Jovanovich F Ty-Laur Johnson G Skyy Clark G Curtis Williams Kaleb Glenn Alexander Payne Hercy Miller Aldan McCool	Mike James F 29:12 Brandon Huntley-Hatfield F 33:02 Daniilo Jovanovich F 24:44 Ty-Laur Johnson G 25:56 Skyy Clark G 34:24 Curtis Williams 26:04 Kaleb Glenn Harston Ha	Name Min Max Mike James F 29:12 4-10 Brandon Huntley-Hatfield F 30:20 3-6 Danilo Jovanovich F 24:44 2-5 Ty-Laur Johnson G 25:56 2-5 Skyy Clark G 34:34 3-8 Curlis Williams 26:04 5-12 Kaleb Glenn 16:35 0-1 Alexander Payne 04:00 0-0 Hercy Miller 03:53 0-0 Aldan McCool 02:00 0-0	Name Min M-A M-A Mike James F 29:12 4-10 0-4 Brandon Huntley-Hattled F 32:52 3-6 0-1 Danilo Jovanovich F 24:44 2-5 0-2 Ty-Laur Johnson G 25:56 2-5 0-2 Skyy Clark G 34:34 3-8 2-6 Curlis Williams 26:04 5-12 4-10 Kaleb Glenn 16:35 0-1 0-0 Alexander Payne 04:30 0-0 0-0 Hercy Miller 03:53 0-0 0-0 Aldon McCool 02:00 0-0 0-0	Name Min #A #A MA Mike James F 29:12 A 0.4 3.4 Brandon Huntley-Hattled F 33:02 3.6 0.1 3.4 Danilo Jovanovich F 24:44 2.5 0.2 0.0 Ty-Laur Johnson G 25:56 2.5 0.2 2.0 Skyy Clark G 34:34 3.8 2.6 0.0 Curlis Williams 26:04 5:12 4:10 0.0 Alexander Payne 04:00 0.0 0.0 0.0 Alexander Payne 04:00 0.0 0.0 0.0 Hercy Miller 03:53 0.0 0.0 1.2 Aldah McCool 02:00 0.20 0.0 0.0	Name Min Max Use Value Value<	Name Min M-A M-A 0R DR DR Mike James F 29:12 4-10 0-4 3-4 0 4 Brandon Huntley-Hatfield F 23:02 3-6 0-1 3-4 1 4 1 4 1 4 1 4 1 4 1 4 1 4 1 4 1 4 1 4 1 4 1 4 1 4 1 4 1 4 1 4 1 4 1 4 1 4 1 4 1 4 1 4 1 4 1 4 1 4 1 4 1 4 1 4 1 2 2 1 1 2 2 3 1 2 2 2 3 1 2 2 2 3 1 2 2 2 3 4 1 <td< td=""><td>Name Min Max Max June 0 to 1 0 to 2 0 to 2 0 to 2 0 to 2 0 to 4 3 to 4 4 to 3 0 to 4 4 to 3 0 to 4 4 to 3 0 to 4 4 to 4 5 to 4 1 to 4 5 to 2 0 to 3 1 to 4 5 to 2 0 to 3 1 to 4 5 to 2 0 to 2 0 to 3 1 to 4 5 to 2 0 to 3 1 to 4 5 to 2 0 to 3 1 to 4 5 to 2 0 to 3 1 to 4 5 to 2 0 to 3 1 to 2 3 to 3 1 to 4 5 to 2 0 to 3 1 to 2 3 to 3 1 to 4 5 to 2 0 to 3 1 to 2 3 to 3 1 to 2 4 to 3 4 to 3 4 to 3</td><td>Name Min M-A M-A M-A R-A 0.8 DR TOT PF Mike James F 29:12 4-10 0.4 3.4 0.4 4.5 2 Danilo Jovanovich 3:0 3:6 0:0 0.4 3.4 5 2 Danilo Jovanovich F 24:44 2.5 0:2 0:0 0 3 1 4 5 2 Skyy Clark G 34:34 3:8 2:6 0:0 0 5 5 1 Curlis Williams 26:04 5:12 4:10 0:0 0 0 0 0 0 0 0 0 0 0 0 0 0 0 0 0 0 0 0 0 0 0 0 0 0 0 0 0 0 0 0 0 0 0 0 0 0 0 0 0 0 0<</td><td>Name Min M-A M-A Use OR DR TOT FF FD Mike James F 29:12 4-10 0-4 3-4 4 4 4 2 2 7 2 1-4 4 4 4 2 2 2 7 3-4 1 4 4 4 2 2 2 0 0 3 1 4 1 2 2 2 0 0 0 1 4 1 4 1 2 2 2 0 0 0 1 4 1 4 1 2 2 2 0 0 0 1 2 3 1 4 1 2 3 1 4 1 2 3 1 4 1 2 3 1 4 1 2 3 1 4 1 2 3 3 1 4</td><td>Name Min MsA MsA OR DR TOT PF F0 TP Mike James F 2912 4:10 0:4 3:4 0 4:4 4 2 11 Brandon Huntley-Hatfield F 23:0 3:6 0:1 3:4 1 4:5 2:7 9 Danilo Jovanovich F 24:44 2:5 0:2 0:0 3:1 4:5 1 0 4 Ty-Laur Johnson G 25:56 2:5 0:2 0:2 3:3 1 4:5 1 0 4 4 4 1 0 4 6 1:0 1 2:3 1 1:0 4 1 0 0 0 0 2 2 1 0 0 0 0 0 1 4 1 0 0 0 0 0 0 0 0 0 0 0 0 0 0<td> Name</td><td> Name Min Max Max</td><td> Name</td><td> Name</td><td>Name Min M-A M-A M-A V-B V-B V-B TO ST U-B S-B BA Mike James F 29:12 4-10 0-4 3-4 4 4 4 2 11 2 2 0 0 1 2 2 1 0 1 2 2 1 0 1 2 2 1 0 1 2 2 1 0 1 2 2 1 0 1 2 2 1 0 1 2 2 1 0 1 2 2 1 0 1 0 1 2 2 7 9 1 0 0 1 0 4 4 4 2 0 1 1 2 2 2 1 0 0 0 0 0 0 0 0 0 0 0 0 0<</td></td></td<>	Name Min Max Max June 0 to 1 0 to 2 0 to 2 0 to 2 0 to 2 0 to 4 3 to 4 4 to 3 0 to 4 4 to 3 0 to 4 4 to 3 0 to 4 4 to 4 5 to 4 1 to 4 5 to 2 0 to 3 1 to 4 5 to 2 0 to 3 1 to 4 5 to 2 0 to 2 0 to 3 1 to 4 5 to 2 0 to 3 1 to 4 5 to 2 0 to 3 1 to 4 5 to 2 0 to 3 1 to 4 5 to 2 0 to 3 1 to 2 3 to 3 1 to 4 5 to 2 0 to 3 1 to 2 3 to 3 1 to 4 5 to 2 0 to 3 1 to 2 3 to 3 1 to 2 4 to 3 4 to 3 4 to 3	Name Min M-A M-A M-A R-A 0.8 DR TOT PF Mike James F 29:12 4-10 0.4 3.4 0.4 4.5 2 Danilo Jovanovich 3:0 3:6 0:0 0.4 3.4 5 2 Danilo Jovanovich F 24:44 2.5 0:2 0:0 0 3 1 4 5 2 Skyy Clark G 34:34 3:8 2:6 0:0 0 5 5 1 Curlis Williams 26:04 5:12 4:10 0:0 0 0 0 0 0 0 0 0 0 0 0 0 0 0 0 0 0 0 0 0 0 0 0 0 0 0 0 0 0 0 0 0 0 0 0 0 0 0 0 0 0 0<	Name Min M-A M-A Use OR DR TOT FF FD Mike James F 29:12 4-10 0-4 3-4 4 4 4 2 2 7 2 1-4 4 4 4 2 2 2 7 3-4 1 4 4 4 2 2 2 0 0 3 1 4 1 2 2 2 0 0 0 1 4 1 4 1 2 2 2 0 0 0 1 4 1 4 1 2 2 2 0 0 0 1 2 3 1 4 1 2 3 1 4 1 2 3 1 4 1 2 3 1 4 1 2 3 1 4 1 2 3 3 1 4	Name Min MsA MsA OR DR TOT PF F0 TP Mike James F 2912 4:10 0:4 3:4 0 4:4 4 2 11 Brandon Huntley-Hatfield F 23:0 3:6 0:1 3:4 1 4:5 2:7 9 Danilo Jovanovich F 24:44 2:5 0:2 0:0 3:1 4:5 1 0 4 Ty-Laur Johnson G 25:56 2:5 0:2 0:2 3:3 1 4:5 1 0 4 4 4 1 0 4 6 1:0 1 2:3 1 1:0 4 1 0 0 0 0 2 2 1 0 0 0 0 0 1 4 1 0 0 0 0 0 0 0 0 0 0 0 0 0 0 <td> Name</td> <td> Name Min Max Max</td> <td> Name</td> <td> Name</td> <td>Name Min M-A M-A M-A V-B V-B V-B TO ST U-B S-B BA Mike James F 29:12 4-10 0-4 3-4 4 4 4 2 11 2 2 0 0 1 2 2 1 0 1 2 2 1 0 1 2 2 1 0 1 2 2 1 0 1 2 2 1 0 1 2 2 1 0 1 2 2 1 0 1 2 2 1 0 1 0 1 2 2 7 9 1 0 0 1 0 4 4 4 2 0 1 1 2 2 2 1 0 0 0 0 0 0 0 0 0 0 0 0 0<</td>	Name	Name Min Max Max	Name	Name	Name Min M-A M-A M-A V-B V-B V-B TO ST U-B S-B BA Mike James F 29:12 4-10 0-4 3-4 4 4 4 2 11 2 2 0 0 1 2 2 1 0 1 2 2 1 0 1 2 2 1 0 1 2 2 1 0 1 2 2 1 0 1 2 2 1 0 1 2 2 1 0 1 2 2 1 0 1 0 1 2 2 7 9 1 0 0 1 0 4 4 4 2 0 1 1 2 2 2 1 0 0 0 0 0 0 0 0 0 0 0 0 0<

	Shooti	ng By Pe	eriod
1 st	FG%	9-22	40.9%
	3PT%	2-13	15.4%
	FT%	2-3	66.7%
2 ^{nc}	FG%	10-25	40.0%
	3PT%	4-12	33.3%
	FT%	7-10	70%
GM	IFG%	19-47	40.4%
	3PT%	6-25	24.0%
Ш	FT%	9-13	69.2%
	Dead	Ball Rebo	unds: 2, 0

Virgi	nia - 77	Re	cord: 11	-3 (2-1)													
			FG	3P	FT	Re	bοι	ınds	Fo	uls	TP	۸۵	то	ст	Blo	cks	+/-
NO.	Name	Min	M-A	M-A	M-A	OR	DR	TOT	PF	FD	IP	AS	10	31	BS	BA	+/-
2	Reece Beekman G	30:46	4-7	1-3	2-3	0	1	1	1	3	11	8	2	3	0	0	16
4	Andrew Rohde G	30:33	3-9	2-6	0-0	0	2	2	2	1	8	2	0	0	0	1	27
11	Isaac McKneely G	19:25	7-11	4-7	0-0	0	2	2	4	0	18	2	0	0	0	0	20
13	Ryan Dunn G	31:02	7-8	0-0	1-3	2	8	10	1	4	15	1	1	1	3	0	24
34	Jacob Groves G	33:43	2-8	1-5	2-2	3	6	9	3	1	7	1	0	0	0	0	18
0	Blake Buchanan	19:14	2-5	0-0	2-2	1	4	5	3	2	6	1	0	0	1	1	7
10	Taine Murray	18:15	5-6	2-3	0-0	0	0	0	0	0	12	2	0	1	0	0	7
12	Elijah Gertrude	07:06	0-3	0-2	0-0	0	0	0	1	0	0	1	0	0	0	0	-2
35	Leon Bond III	07:56	0-1	0-0	0-0	3	1	4	0	0	0	2	0	1	0	0	2
22	Jordan Minor	02:00	0-0	0-0	0-0	0	0	0	0	0	0	0	0	0	0	0	1
Tear	n					0	1	1			0		0				
Tota	ls		30-58	10-26	7-10	9	25	34	15	11	77	20	3	6	4	2	24

27	FT%	0-2	0%
20	2 nd FG%	14-27	51.9%
24	3PT%	5-14	35.7%
18	FT%	7-8	87.5%
7	GM FG%	30-58	51.7%
7	3PT%	10-26	38.5%
-2	FT%	7-10	70.0%
2	Dead	Ball Rebo	ounds: 0, 0
1			

Shooting By Period st FG%

3PT% 5-12

16-31

	00.0110.112	
y Period Sco	oring	

	LOU	UVA	
			Points fr
		24 (2 nd 6:02)	Turnove
Best Scoring Run	5(2 nd 5:19)	9(1 st 0:41)	Paint
Lead Changes		1	Second
Times Tied		2	Fast Bre
Time with Lead	01:30	36:22	Bench

from	LOU	UVA	Ì	Period	bv Pe	eriod S	corina
ers	5	11			1st	2nd	TOT
	22	30		LOU	22	31	53
d Chance	4	10				٥.	00
reaks	5	2		UVA	37	40	77
	15	18		UVA	3/	40	//

GAME 15 - NC STATE 76, VIRGINIA 60



Official Basketball Box Score - Final Virginia at NC State

Virgi	nia - 60	Re	cord: 11	-4 (2-2))												
			FG	3P	FT	Re	bou	nds	Fo	uls	ΤP	40	то	ет	Blo	cks	+/-
NO.	Name	Min	M-A	M-A	M-A	OR	DR	TOT	PF	FD	11-	АЗ	10	31	BS	BA	+/-
0	Blake Buchanan F	23:24	2-3	0-0	0-2	1	4	5	2	2	4	0	0	1	0	0	-4
2	Reece Beekman G	33:04	4-7	0-0	4-4	0	2	2	2	3	12	10	1	1	0	1	-13
4	Andrew Rohde G	30:59	1-6	0-3	0-0	0	3	3	0	0	2	2	3	0	0	0	-13
11	Isaac McKneely G	31:54	6-13	4-7	2-2	0	3	3	2	1	18	0	3	2	0	0	-28
13	Ryan Dunn G	32:11	7-9	1-2	1-3	2	5	7	3	2	16	1	1	1	1	0	-12
34	Jacob Groves	12:00	1-6	0-2	0-0	0	1	1	0	0	2	0	0	0	0	0	-12
10	Taine Murray	17:47	0-2	0-0	0-0	1	3	4	0	0	0	1	0	1	0	0	0
35	Leon Bond III	03:38	0-3	0-0	0-0	0	0	0	1	0	0	0	0	0	0	0	-7
12	Elijah Gertrude	07:32	0-2	0-1	0-0	0	1	1	1	0	0	0	0	0	1	1	5
22	Jordan Minor	07:31	2-2	0-0	2-2	1	2	3	0	1	6	0	0	0	0	0	4
Tear	n					0	2	2			0		0				
Tota	ls		23-53	5-15	9-13	5	26	31	11	9	60	14	8	6	2	2	-16

-			
-	1 st FG%	11-27	40.7%
1	3PT%	1-8	12.5%
3	FT%	5-7	71.4%
3	2 nd FG%	12-26	46.2%
8	3PT%	4-7	57.1%
2	FT%	4-6	66.7%
2	GM FG%	23-53	43.4%
)	3PT%	5-15	33.3%
7	FT%	9-13	69.2%
,	Dead	Ball Reb	ounds: 2, 0

												Te	chni	cal	Foul	s::N	ONE				
cs	State - 76	Re	cord: 11	1-3 (3-0)														_			
			FG	3P	FT	Re	bou	nds	Fo	uls	TP	AS	то	ст	Blo	cks	+/-		Shootii	ng By Pe	riod
10	. Name	Min	M-A	M-A	M-A	OR	DR	TOT	PF	FD	11-	AS	10	31	BS	BA	+/-	151	FG%	15-30	50.0
30	D.J. Burns Jr. F	21:58	3-6	0-0	0-1	0	2	2	2	1	6	4	1	1	0	0	15		3PT%	5-15	33.3
0	DJ Horne G	31:33	5-11	2-7	2-2	0	6	6	3	1	14	3	0	2	0	0	15		FT%	0-2	0
1	Jayden Taylor G	31:57	4-9	2-5	5-5	0	1	1	0	3	15	0	2	0	1	1	11	2 ⁿ	FG%	13-27	48.1
11	Dennis Parker, Jr. G	24:00	5-8	3-5	2-2	1	3	4	1	3	15	0	2	1	0	0	11		3PT%	5-13	38.5
14	Casey Morsell G	32:54	2-9	1-7	0-0	0	2	2	0	1	5	2	1	1	0	1	12		FT%	10-10	100
12	Michael O'Connell	26:56	2-5	1-2	1-2	0	3	3	1	2	6	5	0	0	0	0	11	GM	IFG%	28-57	49.1
34	Ben Middlebrooks	18:03	4-4	0-0	0-0	1	6	7	2	0	8	0	0	0	1	0	1		3PT%	10-28	35.7
23	Mohamed Diarra	02:37	0-1	0-0	0-0	1	2	3	0	0	0	0	0	0	0	0	1		FT%	10-12	83.3
3	MJ Rice	10:03	3-4	1-2	0-0	2	2	4	0	0	7	0	0	1	0	0	3		Dead	Ball Rebo	unds:
						^	^	^			0		^								

	3P	FT	Re	bou	nds	Fo	uls	TP	۸.	то	ст	Blo	cks	+/-		Shootii	ng By Pe	riod
	M-A	M-A	OR	DR	TOT	PF	FD	11-	AS	10	31	BS	BA	+/-	1 st	FG%	15-30	50.0%
	0-0	0-1	0	2	2	2	1	6	4	1	1	0	0	15		3PT%	5-15	33.3%
	2-7	2-2	0	6	6	3	1	14	3	0	2	0	0	15		FT%	0-2	0%
	2-5	5-5	0	1	1	0	3	15	0	2	0	1	1	11	2 nd	FG%	13-27	48.1%
	3-5	2-2	1	3	4	1	3	15	0	2	1	0	0	11		3PT%	5-13	38.5%
	1-7	0-0	0	2	2	0	1	5	2	1	1	0	1	12		FT%	10-10	100%
	1-2	1-2	0	3	3	1	2	6	5	0	0	0	0	11	GM	FG%	28-57	49.1%
	0-0	0-0	1	6	7	2	0	8	0	0	0	1	0	1		3PT%	10-28	35.7%
	0-0	0-0	1	2	3	0	0	0	0	0	0	0	0	1		FT%	10-12	83.3%
	1-2	0-0	2	2	4	0	0	7	0	0	1	0	0	3		Dead	Ball Rebo	unds: 0, 0
			0	0	0			0		0								
•	10-28	10-12	5	27	32	9	11	76	14	6	6	2	2	16				

	UVA	ST	Ī
Biggest lead	6 (1st 9:54)	21 (2 nd 11:49)	f
Best Scoring Run	7(2 nd 3:40)	8(1st 2:16)	F
Lead Changes		5	5
Times Tied		2	F
Time with Lead	10:31	27:17	E

					10	ciiiica	i i ouis
Points from	UVA	ST	Ħ	Period	by P	eriod S	coring
Turnovers	3	9	Ιİ		1st	2nd	TOT
Paint	34	30	li				
Second Chance	6	9	İΙ	UVA	28	32	60
Fast Breaks	2	7	Ħ	ST	35	41	76
Bench	8	21	İΙ	SI	35	41	76

GAME 16 - WAKE FOREST 66, VIRGINIA 47



Official Basketball Box Score - Fina Virginia at Wake Forest

Virgi	nia - 47		Re	cord: 11	-5 (2-3)												
				FG	3P	FT	Re	bou	nds	Fo	uls	TP	AS	Τ0	от.	Blo	cks	
NO.	Name		Min	M-A	M-A	M-A	OR	DR	TOT	PF	FD	IP	AS	10	31	BS	BA	+/-
22	Jordan Minor	Т	22:18	3-8	0-0	3-5	1	4	5	2	4	9	0	1	1	1	1	-14
2	Reece Beekman	G	30:25	3-12	2-5	2-2	0	2	2	3	4	10	4	1	1	0	1	-5
11	Isaac McKneely	G	35:43	2-10	0-2	4-4	0	5	5	2	3	8	0	0	0	0	1	-25
13	Ryan Dunn	G	23:02	1-4	0-0	2-2	0	1	1	0	2	4	0	1	3	1	1	-11
34	Jacob Groves	G	17:25	1-4	1-1	0-0	2	2	4	3	0	3	1	1	0	0	1	-14
0	Blake Buchanan		07:57	0-3	0-0	0-0	0	1	1	0	0	0	0	0	0	1	0	-3
4	Andrew Rohde		30:41	3-7	0-3	0-0	0	1	1	2	0	6	2	1	1	0	2	-14
10	Taine Murray		09:11	1-1	1-1	0-0	0	1	1	1	0	3	1	0	0	0	0	-5
35	Leon Bond III		20:52	2-7	0-0	0-2	2	2	4	2	2	4	0	1	1	0	1	-3
12	Elijah Gertrude		02:26	0-1	0-0	0-0	0	0	0	0	0	0	1	1	0	0	0	-1
Tear	n					2	1	3			0		0					
Tota	ls	16-57	4-12	11-15	7	20	27	15	15	47	9	7	7	3	8	-19		

	_	_			_	-					
ıls	TP	ΔS	то	ST		cks	+/-			ng By Pe	
FD				-	BS	BA		1 st	FG%	8-24	33.3%
4	9	0	1	1	1	1	-14		3PT%	1-4	25.0%
4	10	4	1	1	0	1	-5		FT%	4-8	50%
3	8	0	0	0	0	1	-25	2 nd	FG%	8-33	24.2%
2	4	0	1	3	1	1	-11		3PT%	3-8	37.5%
0	3	1	1	0	0	1	-14		FT%	7-7	100%
0	0	0	0	0	1	0	-3	GM	FG%	16-57	28.1%
0	6	2	1	1	0	2	-14	1	зрт%	4-12	33.3%
0	3	1	0	0	0	0	-5	1	FT%	11-15	73.3%
2	4	0	1	1	0	1	-3	_	Dead	Ball Rebo	unds: 3, 0
0	0	1	1	0	0	0	-1				
			0								
	0		U				- 1				
15	47	9	7	7	3	8	-19				
		-	7		-	_	-19 ONE				
	47	Т	7 echn	ical	Fou	_	ONE		Shooti	ng By Pe	eriod
15		Т	7		Fou	ls::N		1 st		ng By Pe	
15 Is	47	Т	7 echn	ical	Fou	ls::N	ONE	1 st			45.8%
15 Ils	47 TP	AS	7 echn	ical	Blo BS	ls::N	ONE	1 st	FG%	11-24	45.8% 45.5%
15 Ils FD	47 TP	AS 0	7 echn TO	ST 0	Blo BS	ls::N ocks BA	+/- 24		FG% 3PT%	11-24 5-11	45.8% 45.5%
15 Ils FD 3	47 TP 12 9	AS 0 1	7 echn TO 3 5	ST 0 0	Blo BS 1 5	Is::N DCKS BA 1	+/- 24 18	2 nd	FG% 3PT% FT%	11-24 5-11 0-0	45.8% 45.5% 0% 53.8%
15 Ils FD 3 1 6	47 TP 12 9 14	AS 0 1 7	7 echn 3 5 2	ST 0 0 2	Blo BS 1 5 0	Is::N OCKS BA 1 1	+/- 24 18	2 nd	FG% 3PT% FT% FG%	11-24 5-11 0-0 14-26	45.8% 45.5% 0% 53.8% 50.0%
15 Ils 3 1 6 3	47 TP 12 9 14 7	0 1 7 2	7 echn 3 5 2 2	ST 0 0 2	Blo BS 1 5 0	DCKS BA 1 1 1	+/- 24 18 16 22	2 nd	FG% 3PT% FT% FG% 3PT%	11-24 5-11 0-0 14-26 5-10	45.8% 45.5% 0% 53.8% 50.0% 85.7%
15 Is FD 3 1 6 3 1	12 9 14 7 21	0 1 7 2	7 echn 3 5 2 2	ST 0 0 2 0 1	BIG BS 1 5 0 1	1 1 1 0 0	+/- 24 18 16 22 21	2 nd	FG% 3PT% FT% FG% 3PT% FT%	11-24 5-11 0-0 14-26 5-10 6-7	45.8% 45.5% 0% 53.8% 50.0% 85.7% 50.0%
15 15 3 1 6 3 1	12 9 14 7 21 0	0 1 7 2 2	7 echn 3 5 2 2 1 2	ST 0 0 2 0 1 0	BIG BS 1 5 0 1 1 0	1 1 0 0 0	+/- 24 18 16 22 21 0	2 nd	FG% 3PT% FT% FG% 3PT% FT% FG%	11-24 5-11 0-0 14-26 5-10 6-7 25-50	45.8% 45.5% 0% 53.8% 50.0% 85.7% 50.0% 47.6%
15 FD 3 1 6 3 1 1 0	12 9 14 7 21 0 3	7 2 2 0 1	7 echn 3 5 2 1 2	ST 0 0 2 0 1 0 1	BIC BS 1 5 0 1 1 0 0	DCKS BA 1 1 1 0 0 0	+/- 24 18 16 22 21 0	2 nd	FG% 3PT% FG% 3PT% FT% FG% 3PT% FG% 3PT% FG%	11-24 5-11 0-0 14-26 5-10 6-7 25-50 10-21 6-7	45.8% 45.5% 0% 53.8% 50.0% 85.7% 50.0% 47.6% 85.7%
15 FD 3 1 6 3 1 1 0	12 9 14 7 21 0 3 0	7 2 2 0 1	7 echn 3 5 2 1 2 1 0	ST 0 0 2 0 1 0 1	BIC BS 1 5 0 1 1 0 0	DCKS BA 1 1 1 0 0 0	+/- 24 18 16 22 21 0	2 nd	FG% 3PT% FG% 3PT% FT% FG% 3PT% FG% 3PT% FG%	11-24 5-11 0-0 14-26 5-10 6-7 25-50 10-21 6-7	45.8% 45.5% 0% 53.8% 50.0% 85.7% 50.0% 47.6% 85.7%
15 FD 3 1 6 3 1 1 0	12 9 14 7 21 0 3 0	AS 0 1 7 2 2 0 1 0 13	7 TO 3 5 2 2 1 0 1	ST 0 0 2 0 1 0 1 0 4	Blc BS 1 5 0 1 1 0 0 0 0	1 1 1 0 0 0 0 0 0 0 3	+/- 24 18 16 22 21 0 -2 -4	2 nd	FG% 3PT% FG% 3PT% FT% FG% 3PT% FG% 3PT% FG%	11-24 5-11 0-0 14-26 5-10 6-7 25-50 10-21 6-7	45.8% 45.5% 0%

wake	Forest - 66			Hed			2-4 (4-1)							
					FG	ì	3P	FT	Re	bou	nds	Fo	uls	т
NO.	Name			Min	M-A	١	M-A	M-A	OR	DR	TOT	PF	FD	Ι.
11	Andrew Carr		F	34:15	4-9	9	1-2	3-4	2	10	12	3	3	1:
4	Efton Reid		С	32:15	4-6	6	1-1	0-0	1	7	8	3	1	9
0	Kevin Miller		G	37:56	5-1	0	1-3	3-3	0	0	0	3	6	1.
2	Cameron Hild	reth	G	35:11	3-1	1	1-6	0-0	0	4	4	4	3	7
23	Hunter Sallis		G	34:57	8-1	3	5-8	0-0	1	8	9	1	1	2
25	Zach Keller			11:08	0-0)	0-0	0-0	1	3	4	1	1	(
20	Parker Friedri	chsen		11:56	1-1		1-1	0-0	0	1	1	0	0	3
1	Marqus Mario	in		02:22	0-0)	0-0	0-0	0	0	0	0	0	(
Team	า								0	2	2	T		(
Total	ls				25-5	5(10-21	6-7	5	35	40	15	15	6
		UVA	Г	WAK	E					_	_			
Bigg	est lead	0 (1 st 20:00)	10	o nond o	.26)		Points 1			-	_	VAKE	1	Pei
		,	_		/-		Turnov	ers		16	_	5	4 L	
	Scoring Run	-()	-	(2 nd 17	:31)		Paint			10		28	41	u
	Changes		0				Second					5	ЦL	_
Time	s Tied		1				Fast Br	eaks		4		4	Ш	w
Timo	with Lead	00:00	ı	37:01			Bench			13	2	3		w

				ecnr	iicai F	ouis::r
	UVA	WAKE	Period b	y Per	iod S	coring
	16	5		1st	2nd	TOT
	10	28		21		
е	5	5	UVA	21	26	47
	4	4	WAKE	07	39	66
	13	3	WAKE	21	39	66

GAME 17 - VIRGINIA 65, VIRGINIA TECH 57

NC44

Official Basketball Box Score - Final Virginia Tech at Virginia

Virginia Tecn at vnym...
01/1724 John Pau Jose Arena, Charlottesville
11/1724 John Pau Jose Arena, Charlottesville
Virginia vs Virginia Tech Meris Basketball Commonwealth Clash
Officials: Bill Covington, Jr., Brian O'Connell, Tony Henderson

Period by Period Scoring

1st 2nd TOT

VAT 18 39 57

9	ia Tech - 57			cord: 10		_	_			_		_	_	_	_	_		_
				FG	3P	FT	Re	bou	ınds	Fo	uls	TΡ	۸.	то	ет	Blo	cks	+/-
NO.	Name		Min	M-A	M-A	M-A	OR	DR	TOT	PF	FD	11-	AS	10	31	BS	BA	+/-
31	Robbie Beran	F	18:39	4-7	2-4	0-0	0	6	6	4	1	10	0	2	0	1	0	-3
15	Lynn Kidd	С	16:13	1-3	0-0	0-0	0	2	2	0	0	2	2	1	0	0	0	-8
0	Hunter Cattoor	G	38:23	5-10	2-5	0-0	0	4	4	4	3	12	3	1	2	0	0	-6
2	MJ Collins	G	33:59	1-3	1-3	0-0	0	1	1	2	0	3	2	0	1	0	0	-3
3	Sean Pedulla	G	32:47	6-16	4-9	2-2	1	5	6	2	2	18	5	7	0	0	2	-4
4	Mekhi Long		08:39	1-3	0-1	0-0	0	2	2	0	0	2	0	0	0	0	0	-3
23	Tyler Nickel		23:57	2-8	2-7	2-2	0	4	4	0	2	8	1	3	0	0	0	-6
34	Mylyjael Poteat		20:10	1-3	0-0	0-0	3	2	5	2	3	2	1	1	0	0	0	-3
10	Brandon Rechsteiner		07:13	0-1	0-1	0-0	0	2	2	0	0	0	0	0	0	0	0	-4
Tean	n						0	0	0			0		0				
Γota	ls			21-54	11-30	4-4	4	28	32	14	11	57	14	15	3	1	2	-8

	Shooti	ng By P	eriod
+/-	1 st FG%	6-22	27.3%
-3	3PT%	4-12	33.3%
-8	FT%	2-2	100%
-6	2 nd FG%	15-32	46.9%
-3	3PT%	7-18	38.9%
-4	FT%	2-2	100%
-3	GM FG%	21-54	38.9%
-6	3PT%	11-30	36.7%
-3	FT%	4-4	100.0%
-4	Dead	Ball Reb	ounds: 0, 0

	recrinical Fours: NONE																
Virgi	nia - 65	Re	cord: 12	!-5 (3-3)												
			FG	3P	FT	Re	bou	ınds	Fo	uls	TP	AS	Τ0	СТ	Blo	cks	+/-
NO.	Name	Min	M-A	M-A	M-A	OR	DR	TOT	PF	FD	11-	AS	10	31	BS	BA	+/-
22	Jordan Minor	26:29	5-8	0-0	6-8	2	3	5	3	4	16	2	1	2	0	1	4
2	Reece Beekman C	37:48	6-13	2-3	2-3	0	4	4	0	3	16	4	4	4	0	0	3
4	Andrew Rohde C	24:59	0-4	0-3	0-0	0	2	2	1	1	0	3	0	1	0	0	6
11	Isaac McKneely C	34:21	3-8	0-2	2-2	0	2	2	1	1	8	3	1	1	0	0	7
13	Ryan Dunn (25:46	3-4	0-0	0-0	1	6	7	2	2	6	0	1	1	1	0	3
1	Dante Harris	16:57	2-5	0-2	1-3	0	2	2	3	2	5	5	0	1	1	0	5
0	Blake Buchanan	11:22	4-5	0-0	0-0	1	2	3	0	1	8	1	0	0	0	0	7
34	Jacob Groves	14:49	2-5	2-4	0-0	1	2	3	1	0	6	0	0	0	0	0	2
35	Leon Bond III	04:54	0-1	0-0	0-0	0	1	1	0	0	0	0	0	0	0	0	6
10	Taine Murray	02:34	0-1	0-0	0-0	0	0	0	0	0	0	0	0	0	0	0	-3
Tear	n					0	4	4			0		0				
Tota	ls		25-54	4-14	11-16	5	28	33	11	14	65	18	7	10	2	1	8
														11	F1	ah.l	ONIE

 Points from
 VAT
 UVA

 Turnovers
 6
 6

 Paint
 20
 36

 Second Chance
 6
 8

 Fast Breaks
 17
 4

 Bench
 12
 19

Bench

VAT UVA

4 (1st 18:34) 13 (2nd 16:25)

Best Scoring Run 8(2nd 13:34) 9(2nd 16:25)

Time with Lead 05:48 31:41

Lead Changes Times Tied

/-	Shootii	ng By Pe	riod
	1st FG%	10-30	33.3%
Ť	3PT%	4-10	40.0%
3	FT%	1-2	50%
ò	2 nd FG%	15-24	62.5%
,	3PT%	0-4	0.0%
3	FT%	10-14	71.4%
,	GM FG%	25-54	46.3%
,	3PT%	4-14	28.6%
2	FT%	11-16	68.8%
ò	Dead	Ball Rebo	unds: 1, 1
3			

4	3F176	4-10	40.07
3	FT%	1-2	50%
6	2 nd FG%	15-24	62.5%
7	3PT%	0-4	0.0%
3	FT%	10-14	71.4%
5	GM FG%	25-54	46.3%
7	3PT%	4-14	28.6%
2	FT%	11-16	68.8%
6	Dead	Ball Rebo	ounds: 1,
-3			

GAME 18 - VIRGINIA 75, GEORGIA TECH 66



Official Basketball Box Score - Final Virginia at Georgia Tech 01/20/24 McCamish Pavilion, Atlanta 2023-24 Men's Basketball

Officials: Bert Smith, Raymie Styons, Jeff Pon

Virgi	nia - 75	Re	cord: 13	-5 (4-3)													
			FG	3P	FT	Re	bou	ınds	Fo	uls	TP	46	то	СТ	Blo	cks	+/-
NO.	Name	Min	M-A	M-A	M-A	OR	DR	TOT	PF	FD	IP	AS	10	31	BS	BA	+/-
22	Jordan Minor	F 24:07	4-5	0-0	3-6	1	1	2	4	3	11	0	1	1	0	0	4
2	Reece Beekman	33:27	7-16	2-6	3-3	0	6	6	1	5	19	11	3	2	0	0	13
4	Andrew Rohde	31:05	2-6	1-3	0-0	0	0	0	2	0	5	4	0	1	0	1	8
11	Isaac McKneely	37:30	7-13	6-9	0-0	0	5	5	1	2	20	1	2	0	0	0	10
13	Ryan Dunn	32:11	4-4	1-1	0-2	5	5	10	2	2	9	2	1	0	3	0	15
0	Blake Buchanan	05:35	0-1	0-0	0-0	0	1	1	0	0	0	0	0	0	0	0	-5
1	Dante Harris	10:48	2-6	0-2	0-0	0	1	1	0	1	4	0	0	0	0	0	-6
34	Jacob Groves	12:56	2-5	1-2	0-0	1	0	1	2	0	5	0	1	0	0	1	-4
35	Leon Bond III	09:27	0-1	0-0	0-0	0	0	0	2	0	0	1	0	0	0	0	3
10	Taine Murray	02:54	1-1	0-0	0-0	0	0	0	0	0	2	0	0	0	0	0	7
Tear	n			•		2	1	3			0		1				
Tota	ls	29-58	11-23	6-11	9	20	29	14	13	75	19	9	4	3	2	9	
												т.		laal	Eaul	loNi	ONIE

+/-		Shooti	ng By Pe	eriod
	1 ^{S1}	FG%	13-26	50.0%
4		3PT%	5-9	55.6%
13		FT%	2-4	50%
8	2 ⁿ	d FG%	16-32	50.0%
10		3PT%	6-14	42.9%
15		FT%	4-7	57.1%
-5	GN	IFG%	29-58	50.0%
-6		3PT%	11-23	47.8%
-4		FT%	6-11	54.5%
3	_	Dead	Ball Rebo	unds: 3, 1
7				

11-25 3PT% FT% d FG%

12-26 3PT% 4-15 FT% 9-11 M FG% 23-51 3PT% 9-27

41.7% 5-12 2-4

46.2% 26.7% 81.8% 45.1% 33.3%

_							_			_							-	
				FG	3P	FT	Re	bou	ounds Fouls .		TP	45	то	ст	Blo	cks	+/-	
NO.	Name		Min	M-A	M-A	M-A	OR	DR	TOT	PF	FD		70		٠.	BS	BA	Τ/-
11	Baye Ndongo	Н	28:19	6-7	0-0	3-4	1	4	5	3	2	15	0	3	1	2	1	-10
10	Ebenezer Dowuona	С	07:12	0-0	0-0	0-0	0	0	0	0	0	0	0	0	0	0	0	2
2	Naithan George	G	33:09	4-8	1-4	6-6	0	1	1	3	4	15	9	3	0	0	0	1
13	Miles Kelly	G	30:09	3-11	2-7	0-0	0	5	5	3	0	8	1	2	1	0	1	-17
14	Kowacie Reeves	G	30:24	2-7	2-6	0-0	1	2	3	1	0	6	0	3	1	0	1	-15
1	Kyle Sturdivant		23:37	3-9	2-6	0-0	1	3	4	2	1	8	0	0	1	0	0	1
12	Tyzhaun Claude		22:37	2-2	0-0	2-3	3	1	4	1	2	6	1	1	0	0	0	-7
3	Dallan "Deebo" Coleman		12:58	2-5	1-2	0-2	1	1	2	0	3	5	0	1	0	0	0	4
5	Tafara Gapare		09:28	1-2	1-2	0-0	0	1	1	0	2	3	1	0	0	0	0	-3
23	Ibrahima Sacko		02:07	0-0	0-0	0-0	0	1	1	0	0	0	0	0	0	0	0	-1
Tear	n				-		1	2	3			0		0				•
Tota	ls			23-51	9-27	11-15	8	21	29	13	14	66	12	13	4	2	3	-9

	UVA	GaTech	Delete form	111/4	O-T				
Biggest lead	re cond = res	et a m .		UVA	GaTech	Period by	Per	iod So	coring
	15 (2 nd 7:45)	, ,	Turnovers	21	9		1st	2nd	TOT
Best Scoring Run	17(2 nd 18:10)	9(2 nd 1:39)	Paint	34	18				
Lead Changes	1		Second Chance	11	6	UVA	33	42	75
Times Tied	1		Fast Breaks	9	4	GaTech	29	37	66
Time with Lead	20:34	17:31	Bench	11	22	Garecn	29	3/	ьь

GAME 19 - VIRGINIA 59, NC STATE 53 OT



Official Basketball Box Score - Final NC State at Virginia

NC St	ate - 53	Red	ord: 13-	6 (5-3)													
			FG	3P	FT	Re	bou	nds	Fo	uls	TP	40	то	СТ	Blo	cks	+/-
NO.	Name	Min	M-A	M-A	M-A	OR	DR	TOT	PF	FD	11-	АЗ	10	31	BS	BA	+/-
30	D.J. Burns Jr. F	27:20	5-12	0-0	1-2	1	2	3	2	1	11	1	2	2	2	1	2
0	DJ Horne G	29:48	3-12	3-7	0-0	0	2	2	3	2	9	2	2	1	1	0	3
1	Jayden Taylor G	40:16	2-6	0-1	0-0	1	3	4	2	0	4	1	0	0	2	0	-12
11	Dennis Parker, Jr. G	19:07	0-2	0-1	0-0	1	3	4	1	0	0	0	2	1	0	0	-5
14	Casey Morsell G	32:15	5-14	1-3	2-2	0	2	2	3	2	13	2	2	3	1	2	8
12	Michael O'Connell	28:12	4-6	0-1	2-2	1	3	4	2	2	10	1	0	1	1	0	-8
23	Mohamed Diarra	20:00	2-4	0-0	0-0	0	8	8	1	0	4	0	0	1	0	2	0
34	Ben Middlebrooks	17:40	1-4	0-0	0-0	2	1	3	2	1	2	0	0	0	0	2	-8
10	Breon Pass	02:42	0-1	0-1	0-0	0	0	0	0	0	0	0	0	0	0	0	-5
2	Kam Woods	04:57	0-1	0-0	0-0	0	0	0	0	0	0	0	0	0	0	1	-10
4	LJ Thomas	02:43	0-1	0-0	0-0	0	1	1	0	0	0	0	0	1	0	1	5
Tear	n				1	0	1			0		1					
Tota	ls		22-63	4-14	5-6	7	25	32	16	8	53	7	9	10	7	9	-6

+/-	15	t FG%	6-24	25.0%
2		3PT%	0-3	0.0%
3		FT%	3-4	75%
-12	2 ⁿ	d FG%	14-30	46.7%
-5		3PT%	2-6	33.3%
8		FT%	2-2	100%
-8	:0	TFG%	2-9	22.2%
0		3PT%	2-5	40.0%
-8		FT%	0-0	0%
-5	GI	M FG%	22-63	34.9%
-10		3PT%	4-14	28.6%
5		FT%	5-6	83.3%
		Dead	Ball Rebo	unds: 1, 0
	1			

												т	echi	nical	Fou	ls::N	ONE		
rgi	nia - 59	Re	cord: 14	-5 (5-3))														
			FG	3P	FT	Re	bou	nds	Fo	uls	TP	40	то	ОТ.	Blo	cks		ıſ	Ī
Ю.	Name	Min	M-A	M-A	M-A	OR	DR	TOT	PF	FD	IP	AS	10	51	BS	BA	+/-	Н	15
22	Jordan Minor F	30:22	5-9	0-0	0-2	6	3	9	2	1	10	0	1	1	1	1	1	ıI	
2	Reece Beekman G	39:46	4-12	0-1	3-5	2	2	4	1	7	11	6	3	3	1	2	12	П	
4	Andrew Rohde G	11:55	0-2	0-2	0-0	0	1	1	1	1	0	0	2	0	0	0	-5	ılı	2 ⁿ
11	Isaac McKneely G	41:57	4-16	2-9	0-0	0	2	2	1	1	10	2	3	0	0	2	5	П	
13	Ryan Dunn G	35:30	6-10	0-1	1-2	4	8	12	0	1	13	1	1	0	6	0	14	Н	
0	Blake Buchanan	14:07	2-5	0-0	0-0	3	5	8	1	2	4	0	0	0	1	1	4	Ш	:0
1	Dante Harris	19:30	0-5	0-1	0-0	0	3	3	2	1	0	2	1	0	0	1	-11	П	
34	Jacob Groves	09:57	0-1	0-1	0-0	0	1	1	0	0	0	1	0	0	0	0	-8	ıI	
35	Leon Bond III	03:19	0-1	0-0	0-0	0	2	2	0	0	0	0	2	0	0	0	-1	ı	GI
10	Taine Murray	18:37	3-4	2-2	3-4	0	2	2	0	2	11	1	0	0	0	0	19	Н	
eai	m					5	5	10			0		2					ıL	
ota	nis		24-65	4-17	7-13	20	34	54	8	16	59	13	15	4	9	7	6		

(5-3)	,															
3P	FT	Re	bou	ınds	Fo	uls	TP	40	то	ST	Blo	cks	+/-	Sho	oting By P	eriod
I-A	M-A	OR	DR	TOT	PF	FD	IP	AS	10	51	BS	BA	+/-	1 st FG	6 12-34	35.3%
1-0	0-2	6	3	9	2	1	10	0	1	1	1	1	1	3PT	% 2-11	18.2%
)-1	3-5	2	2	4	1	7	11	6	3	3	1	2	12	FT9	6 1-3	33.3%
1-2	0-0	0	1	1	1	1	0	0	2	0	0	0	-5	2 nd FG	% 9-27	33.3%
-9	0-0	0	2	2	1	1	10	2	3	0	0	2	5	3РТ	% 1-5	20.0%
1-1	1-2	4	8	12	0	1	13	1	1	0	6	0	14	FT9	6 1-1	100%
1-0	0-0	3	5	8	1	2	4	0	0	0	1	1	4	:OT FG	% 3-4	75.0%
l-1	0-0	0	3	3	2	1	0	2	1	0	0	1	-11	3PT	% 1-1	100.0%
l-1	0-0	0	1	- 1	0	0	0	1	0	0	0	0	-8	FT9	6 5-9	55.6%
0-0	0-0	0	2	2	0	0	0	0	2	0	0	0	-1	GM FG	6 24-65	36.9%
2-2	3-4	0	2	2	0	2	11	1	0	0	0	0	19	3PT	% 4-17	23.5%
		5	5	10			0		2					FT9	6 7-13	53.8%
-17	7-13	20	34	54	8	16	59	13	15	4	9	7	6	De	ad Ball Reb	ounds: 2,
								Т	echr	nical	Fou	ls::N	IONE			
oint	s fror	n	N	ICS	UVA	i i	erio	d by	Per	iod \$	Scor	ina				
urn	overs			14	14	1 F			2nd							
aint				30	34	7 F		-			_	_				

GAIVIE 20	- VIRGINIA	69, LUUISVILLE	. 52



Biggest lead

Virgir	nia - 69		Rec	cord: 15	-5 (6-3													
				FG	3P	FT	Re	bou	nds	Fo	uls	ΤP	•	то	ОТ.	Blo	cks	+/-
NO.	Name		Min	M-A	M-A	M-A	OR	DR	TOT	PF	FD	IP	AS	10	51	BS	BA	+/-
22	Jordan Minor	F	09:44	2-4	0-0	0-0	0	4	4	4	0	4	0	1	0	0	0	5
2	Reece Beekman	G	30:15	3-9	0-3	3-4	0	0	0	2	6	9	9	2	5	1	1	31
4	Andrew Rohde	G	28:28	2-6	2-4	1-2	0	2	2	0	1	7	4	4	3	0	0	13
11	Isaac McKneely	G	30:15	3-8	3-4	0-0	0	2	2	3	1	9	1	1	1	0	1	25
13	Ryan Dunn	G	29:20	8-10	0-0	3-4	2	9	11	1	2	19	1	1	0	2	0	27
0	Blake Buchanan		13:50	2-2	0-0	0-0	0	1	1	5	1	4	0	1	2	1	0	4
35	Leon Bond III		13:20	2-4	0-0	0-0	2	1	3	1	0	4	0	0	2	0	0	-6
1	Dante Harris		08:39	0-2	0-0	0-0	0	1	1	1	0	0	2	1	0	0	0	-4
10	Taine Murray		17:27	1-2	0-1	0-0	0	2	2	1	2	2	1	0	0	1	0	-9
34	Jacob Groves		12:03	3-4	3-4	0-0	1	0	1	4	0	9	0	0	1	0	0	10
12	Elijah Gertrude		04:56	1-3	0-1	0-0	0	0	0	0	0	2	0	0	0	0	0	-5
24	Tristan How		01:43	0-0	0-0	0-0	0	0	0	0	0	0	0	0	0	0	0	-6
Tean	am						0	1	1			0		0				
Tota	ls	7-10	5	23	28	22	13	69	18	11	14	5	2	17				
															iool	Eaul	lau:Ni	ONIE

30 (1st 1:20) 0 (1st 20:00)

	Shooti	ng By Pe	riod
1 st	FG%	16-28	57.1%
	зрт%	4-9	44.4%
	FT%	5-6	83.3%
2 nd	FG%	11-26	42.3%
	3PT%	4-8	50.0%
	FT%	2-4	50%
GM	FG%	27-54	50.0%
	3PT%	8-17	47.1%
	FT%	7-10	70.0%
	Dead	Ball Rebo	unds: 2, 1
_			
		ng By Pe	
1St	FG%	4-20	20.0%

													Te	echn	ical	Fou	ls::N	ONE			
ouis	ville - 52		Re	cord: 6-	14 (1-8	3)															
				FG	3P	FT	Re	bou	nds	Fo	uls	TD	AS	τ0	ОТ.	Blo	cks	+/-		Shootir	ng By F
NO.	Name		Min	M-A	M-A	M-A	OR	DR	TOT	PF	FD	11-	AS	10	31	BS	BA	+/-	1 st	FG%	4-20
0	Mike James	F	32:47	1-8	0-2	6-6	0	2	2	0	4	8	1	4	0	1	1	-25		3PT%	1-5
5	Brandon Huntley-Hatfield	F	26:47	3-6	0-0	2-5	3	7	10	0	6	8	0	3	1	0	2	-24		FT%	4-7
1	Curtis Williams	G	21:51	2-5	2-5	0-0	1	2	3	2	0	6	0	4	0	0	0	-13	2 nd	FG%	11-22
22	Tre White	G	27:19	3-8	1-2	3-4	0	0	0	2	2	10	0	1	1	0	0	-19		3PT%	2-6
55	Skyy Clark	G	35:33	1-6	0-2	4-5	0	3	3	3	6	6	2	2	1	0	1	-15	1	FT%	15-17
4	Ty-Laur Johnson		13:55	1-4	0-0	2-2	0	1	1	5	3	4	1	2	1	0	1	-1	GM	FG%	15-42
10	Kaleb Glenn		18:55	2-3	0-0	0-0	2	5	7	0	0	4	0	1	0	0	0	-4		3PT%	3-11
23	Alexander Payne		09:41	0-0	0-0	0-0	0	0	0	1	0	0	1	0	0	0	0	4	- 1	FT%	19-24
13	Danilo Jovanovich		03:07	0-0	0-0	0-0	1	0	1	0	0	0	0	0	0	0	0	4		Dead B	Ball Rel
34	Emmanuel Okorafor		10:05	2-2	0-0	2-2	1	3	4	1	1	6	0	0	1	1	0	8			
Tear	n						0	0	0			0		1							
															_	_	_	-			

2	0-0	2-2	1	3	4	1	1	6	0	0	1	1	0	8
			0	0	0			0		1				
12	3-11	19-24	8	23	31	14	22	52	5	18	5	2	5	-17
							Т	echr	nical	Fou	ls:J	ohns	on 1 ^s	^{it} 5:24
1 .							_						_	
Ц	Points	s from		UVA	LC	U	Pe	riod	by P	erio	d S	corin	g	
H	Turno	vers		24	9	•			1st	2r	nd	TOT	7	
ΙĐ	Paint			30	18	В	٦.			_			1	
ŀ	Secor	nd Chan	ice	5	2	2	ľ	VA	41	2	8	69		
l	Fast E	Breaks		2	2	2		οu	13	3	0	52	1	
Ī	Bench	n		21	1-	4	10	UU	13	3	9	52		
				•	•				•	•				

								ecnn	icai F	ouis::
	NCS	UVA								
Biggest lead	4 (48] 40-40)	14 (2 nd 14:53)			UVA	Perio	d by	Peri	od Sc	oring
	,	,	Turnovers	14	14		1st	2nd	OT1	TOT
Best Scoring Run	9(2 nd 4:27)	11(1st 0:42)	Paint	30	34					
Lead Changes		5	Second Chance	6	10	NCS	15	32	6	53
Times Tied		1	Fast Breaks	8	7	UVA	07	20	12	59
Time with Lead	06:15	36:18	Bench	16	15	UVA	21	20	12	59
	•	•					•	•		•

GAME 21 - VIRGINIA 65, NOTRE DAME 53



Official Basketball Box Score - Final Notre Dame at Virginia 01/31/24 John Paul Jones Arena, Charlottesvii Virginia vs Notre Dame Men's Basketball

Notre	Dame - 53		Red	ord: 7-1	4 (2-8)													
				FG	3P	FT	Re	bou	nds	Fo	uls	TP	40	то	СТ	Blo	cks	+/-
NO.	Name		Min	M-A	M-A	M-A	OR	DR	TOT	PF	FD	11-	AS	10	31	BS	BA	+/-
13	Tae Davis	F	20:09	1-4	0-0	0-0	0	2	2	0	0	2	1	2	0	0	2	-4
14	Kebba Njie	F	18:35	0-1	0-0	0-0	3	1	4	1	1	0	0	4	0	0	1	-11
2	Logan Imes	G	29:54	1-4	1-2	0-0	0	5	5	1	1	3	3	1	1	0	1	-9
3	Markus Burton	G	33:28	6-10	1-2	4-5	0	2	2	1	5	17	4	3	4	0	2	-7
20	J.R. Konieczny	G	20:45	1-6	1-3	0-0	2	5	7	1	0	3	0	1	0	0	0	-12
11	Braeden Shrewsberry		32:59	6-11	4-8	0-0	0	1	1	0	0	16	1	2	1	0	0	-3
25	Matt Zona		19:00	1-1	1-1	0-0	0	1	1	0	0	3	0	2	1	0	0	-5
0	Carey Booth		09:42	2-3	0-0	0-1	1	0	1	1	1	4	1	0	0	0	0	-1
1	Julian Roper II		15:28	2-3	1-2	0-0	0	2	2	1	1	5	0	0	1	0	0	-8
Tean	n		-	-	•	•	2	1	3			0		3				
Tota	ls			20-43	9-18	4-6	8	20	28	6	9	53	10	18	8	0	6	-12

She	ooting By P	eriod
1 st FG	% 9-21	42.9%
3P1	Γ% 5-10	50.0%
FT9	6 0-0	0%
2 nd FG	% 11-22	50.0%
3P	Γ% 4-8	50.0%
FT	% 4-6	66.7%
GM FG	% 20-43	46.5%
3P1	Γ% 9-18	50.0%
FT	% 4-6	66.7%
D	ead Ball Reb	ounds: 2, 0

Officials: Pat Driscoll, Tim Clougherty, Matt Potter

												Te	echn	ical	Foul	s::NO	ONE
Virgir	nia - 65	Ren	cord: 16-	-5 (7-3)													
			FG	3P	FT	Re	bou	ınds	Fo	uls	TP		то	CT.	Blo	cks	+/-
NO.	Name	Min	M-A	M-A	M-A	OR	DR	TOT	PF	FD	Ir	AS	10	51	BS	ВА	+/-
22	Jordan Minor F	28:28	2-4	0-0	1-2	3	3	6	2	1	5	0	0	2	1	0	15
2	Reece Beekman G	33:33	7-13	4-7	3-4	0	0	0	1	3	21	6	5	4	0	0	11
4	Andrew Rohde G	12:29	0-3	0-2	0-0	0	0	0	0	0	0	3	0	0	0	0	-1
11	Isaac McKneely G	33:51	4-10	3-5	0-0	0	2	2	1	0	11	2	0	0	0	0	4
13	Ryan Dunn G	27:25	0-1	0-0	0-0	2	3	5	1	0	0	0	1	1	2	0	3
0	Blake Buchanan	09:07	1-2	0-0	0-0	3	2	5	0	0	2	1	1	0	0	0	1
10	Taine Murray	20:03	2-6	0-2	0-0	0	1	1	1	0	4	4	1	0	1	0	6
34	Jacob Groves	22:28	6-10	6-8	0-0	0	4	4	2	1	18	2	1	1	1	0	12
1	Dante Harris	12:36	2-4	0-1	0-0	0	0	0	1	1	4	3	0	0	1	0	9
Tear	n					2	0	2			0		1				
Tota	ls		24-53	13-25	4-6	10	15	25	9	6	65	21	10	8	6	0	12

Sho	oting By Po	eriod
1st FG%	14-27	51.9%
3PT	% 9-15	60.0%
FT%	1-2	50%
2 nd FG%	10-26	38.5%
3PT	% 4-10	40.0%
FT%	3-4	75%
GM FG%	24-53	45.3%
3PT ^c	% 13-25	52.0%
FT%	4-6	66.7%

	10	0	U	U	12
т.	anhn	iool	Eau	Lau NI	ZVII

	UND	UVA
Biggest lead	0 (1 st 20:00)	16 (2 nd 2:17)
Best Scoring Run	4(2 nd 18:19)	6(1st 12:55)
Lead Changes		0
Times Tied		1
Time with Lead	00:00	38:59

Points from	UND	UVA	Pe
Turnovers	13	20	Г
Paint	18	16	١.
Second Chance	7	9	u
Fast Breaks	7	4	u
Bench	28	28	

Period	by Pe	eriod S	coring
	1st	2nd	TOT
UND	23	30	53
UVA	38	27	65

GAME 22 - VIRGINIA 66, CLEMSON 65



Official Basketball Box Score - Final Virginia at Clemson 02/03/24 Littlejohn Colseum, Clemson 2023-24 Clemson Men's Basketball

Officials: Ted Valentine, Jeff Clark, Jemel Spearman Shooting By Period

Virgir	nia - 66	Re	cord: 17	-5 (8-3))															
			FG	3P	FT	Re	bou	ınds	Fo	uls	TD	40	то	СТ	Blo	cks	+/-	Shooti	ng By Pe	riod
NO.	Name	Min	M-A	M-A	M-A	OR	DR	TOT	PF	FD	IP	AS	10	31	BS	BA	+/-	1st FG%	13-31	41.9%
22	Jordan Minor F	29:31	4-7	0-0	1-2	4	5	9	5	1	9	0	1	0	2	0	-1	3PT%	3-9	33.3%
2	Reece Beekman G	35:36	5-17	0-4	4-4	0	0	0	0	3	14	4	0	3	0	1	0	FT%	5-6	83.3%
4	Andrew Rohde G	20:30	1-3	1-2	0-0	0	1	1	0	0	3	1	2	0	0	0	-6	2 nd FG%	13-28	46.4%
11	Isaac McKneely G	33:22	6-15	1-5	1-1	0	3	3	2	1	14	2	0	0	0	1	-3	3PT%	2-6	33.3%
13	Ryan Dunn G	27:21	2-5	0-0	1-2	4	6	10	3	2	5	0	1	0	1	0	-4	FT%	4-7	57.1%
0	Blake Buchanan	11:34	1-2	0-0	0-0	2	0	2	2	1	2	0	0	0	0	0	5	GM FG%	26-59	44.1%
10	Taine Murray	08:47	0-0	0-0	2-2	0	2	2	1	1	2	1	0	0	0	0	9	3PT%	5-15	33.3%
34	Jacob Groves	27:46	7-9	3-4	0-1	0	4	4	4	1	17	0	1	0	1	0	9	FT%	9-13	69.2%
1	Dante Harris	05:34	0-1	0-0	0-1	0	1	1	0	1	0	1	0	0	0	0	-4	Dead	Ball Rebo	unds: 2. 1
Tear	n					5	1	6			0		1							
Tota	ls		26-59	5-15	9-13	15	23	38	17	11	66	9	6	3	4	2	1			
												T	echn	ical	Foul	s::N	ONE			

-3	3PT%	2-6	33.3%	
-4	FT%	4-7	57.1%	
5	GM FG%	26-59	44.1%	
9	3PT%	5-15	33.3%	
9	FT%	9-13	69.2%	
-4	Dea	d Ball Reb	ounds: 2, 1	
1				
ONE				
	Shoo	ting By P	eriod	
+/-	481 EG%	11.21	25 5%	

Clem	son - 65		Re	cord: 14	-7 (4-6	i)												
				FG	3P	FT	Re	bou	nds	Fo	uls	TP	•	то	от.	Blo	cks	,
NO.	Name		Min	M-A	M-A	M-A	OR	DR	TOT	PF	FD	112	AS	10	31	BS	ВА	+/-
4	Ian Schieffelin	F	33:16	4-7	1-1	4-5	4	5	9	3	5	13	3	0	1	0	0	-2
21	Chauncey Wiggins	F	17:36	1-5	0-2	0-0	0	1	1	1	0	2	1	0	1	0	0	-5
24	PJ Hall	F	34:28	4-16	1-6	10-12	2	4	6	1	7	19	1	1	0	1	2	-2
1	Chase Hunter	G	28:05	4-8	0-2	4-4	0	2	2	1	2	12	0	2	0	1	0	-1
11	Joseph Girard III	G	31:32	5-8	4-6	0-0	0	1	1	1	0	14	1	1	0	0	1	1
0	Josh Beadle		16:08	2-4	1-1	0-0	0	1	1	2	0	5	0	0	0	0	0	-3
2	Dillon Hunter		09:19	0-0	0-0	0-0	0	0	0	0	0	0	0	0	1	0	0	4
5	Jack Clark		18:27	0-5	0-2	0-0	4	4	8	2	1	0	2	0	0	0	1	2
10	RJ Godfrey		11:10	0-3	0-0	0-0	0	1	1	0	2	0	1	0	0	0	0	1
Tea	n			•	•	•	3	1	4			0		0				
Tota	ls			20-56	7-20	18-21	13	20	33	11	17	65	9	4	3	2	4	-1
					•								Te	chn	ical	Foul	e··N	ONE

/-	Shooti	ng By Pe	eriod
-	1st FG%	11-31	35.5%
2	3PT%	3-9	33.3%
5	FT%	1-1	100%
2	2 nd FG%	9-25	36.0%
1	3PT%	4-11	36.4%
1	FT%	17-20	85%
3	GM FG%	20-56	35.7%
1	3PT%	7-20	35.0%
2	FT%	18-21	85.7%
1	Dead	Ball Rebo	unds: 2, 0

chnical Fouls::NONE	
---------------------	--

	UVA	CU		
			Points from	UVA
Biggest lead	12 (2 nd 18:37)	3 (1 st 16:47)	Turnovers	9
Best Scoring Run	9(1 st 5:39)	8(1st 2:47)	Paint	30
Lead Changes	4		Second Chance	10
Times Tied	2		Fast Breaks	4
Time with Lead	35:10	02:40	Bench	21

	UVA	CU	Period by Period Scoring										
	9	4		1st	2nd	TOT							
	30	22	UVA	34	32	66							
ce	10	13	UVA	34	32	00							
	4	6	CU	26	39	65							
	21	5	CU	26	39	65							

GAME 23 - VIRGINIA 60, MIAMI 38



Official Basketball Box Score - Final Miami (FL) at Virginia

Officials:	Ron	Groover,	Bert	Smith,	John	Gaffn

Miam	i (FL) - 38		Re	cord: 15	-8 (6-6)													
				FG	3P	FT	Re	bou	nds	Fo	uls	TP	40	то	ст	Blo	cks	+/-
NO.	Name		Min	M-A	M-A	M-A	OR	DR	TOT	PF	FD	11-	AS	10	31	BS	BA	+/-
15	Norchad Omier	Ŧ	29:11	5-11	0-2	1-3	4	9	13	1	3	11	1	3	1	0	1	-14
0	Matthew Cleveland	G	29:36	1-4	0-1	0-0	2	5	7	0	0	2	1	3	1	1	1	-23
5	Wooga Poplar	G	30:46	3-12	2-7	0-0	0	1	1	0	1	8	1	1	0	0	2	-14
7	Kyshawn George	G	03:41	0-1	0-0	0-0	0	0	0	0	0	0	0	0	0	0	0	0
24	Nijel Pack	G	32:51	0-8	0-5	2-2	0	1	1	1	3	2	5	1	0	0	1	-25
4	Bensley Joseph		33:26	3-8	0-3	1-2	0	2	2	2	2	7	1	1	0	2	2	-25
1	Michael Nwoko		07:09	2-2	0-0	2-4	1	2	3	1	2	6	0	0	0	0	0	-8
10	Paul Djobet		16:09	0-1	0-1	2-4	0	3	3	1	2	2	0	1	1	1	0	-7
3	Christian Watson		09:51	0-1	0-1	0-0	0	1	1	0	0	0	0	0	0	0	0	4
13	Jakai Robinson		03:40	0-1	0-0	0-0	0	0	0	0	0	0	0	0	0	0	1	2
23	AJ Casey		03:40	0-0	0-0	0-0	0	1	1	0	0	0	0	0	0	0	0	0
Tean	Team							1	3			0		1				
Tota	ls			14-49	2-20	8-15	9	26	35	6	13	38	9	11	3	4	8	-22

Shootii	ng By Pe	riod
1 st FG%	7-25	28.0%
3PT%	2-10	20.0%
FT%	1-2	50%
2 nd FG%	7-24	29.2%
3PT%	0-10	0.0%
FT%	7-13	53.8%
GM FG%	14-49	28.6%
3PT%	2-20	10.0%
FT%	8-15	53.3%
	1st FG% 3PT% FT% 2nd FG% 3PT% FT% GM FG% 3PT%	3PT% 2-10 FT% 1-2 2nd FG% 7-24 3PT% 0-10 FT% 7-13 GM FG% 14-49 3PT% 2-20

9	-	,	٢	0	-22	
T	echr	nical	Fou	ıls::N	ONE	

	Technical Fouls::NONE																	
Virgir	nia - 60		Rec	ord: 18-	5 (9-3)													
				FG	3P	FT	Re	bou	nds	Fo	uls	ΤP	•	то	СТ	Blo	cks	+/-
NO.	Name		Min	M-A	M-A	M-A	OR	DR	TOT	PF	FD	IP	AS	10	51	BS	BA	+/-
22	Jordan Minor	F	16:24	1-4	0-0	0-0	0	1	1	2	0	2	0	0	0	0	1	-1
2	Reece Beekman	G	26:39	6-11	1-1	3-4	0	4	4	2	3	16	7	1	0	1	1	15
4	Andrew Rohde	G	15:44	1-4	0-2	0-0	0	1	1	1	0	2	2	1	0	0	0	2
11	Isaac McKneely	G	30:03	4-9	1-3	0-0	2	4	6	2	2	9	4	0	2	0	0	27
13	Ryan Dunn	G	28:29	4-5	0-0	0-0	2	6	8	0	0	8	0	0	2	2	0	29
0	Blake Buchanan		22:25	3-7	0-0	0-0	0	2	2	3	0	6	0	0	1	2	1	25
34	Jacob Groves		17:30	5-9	2-4	0-2	0	1	1	0	1	12	0	0	0	1	0	4
1	Dante Harris		13:52	0-1	0-0	0-0	0	2	2	1	0	0	3	0	1	1	1	7
10	Taine Murray		19:12	1-1	1-1	0-0	0	3	3	0	0	3	4	0	1	0	0	10
12	Elijah Gertrude		03:40	1-2	0-0	0-0	0	2	2	1	0	2	0	1	0	1	0	-2
35	Leon Bond III		03:40	0-1	0-0	0-0	0	2	2	1	0	0	0	0	0	0	0	-2
24	Tristan How		01:11	0-0	0-0	0-0	0	0	0	0	0	0	0	0	0	0	0	-2
42	Bryce Walker		01:11	0-0	0-0	0-0	0	0	0	0	0	0	0	0	0	0	0	-2
Tean	Team					0	2	2			0		0					
Tota	ls			26-54	5-11	3-6	4	30	34	13	6	60	20	3	7	8	4	22

Blo	cks	+/-		Shooti	ng By Pe	eriod
BS	BA	+/-	1 st	FG%	12-25	48.0%
0	1	-1		3PT%	3-4	75.0%
1	1	15		FT%	2-4	50%
0	0	2	2 nd	FG%	14-29	48.3%
0	0	27		3PT%	2-7	28.6%
2	0	29		FT%	1-2	50%
2	1	25	GM	FG%	26-54	48.1%
1	0	4		3PT%	5-11	45.5%
1	1	7		FT%	3-6	50.0%
0	0	10	_	Dead	Ball Rebo	unds: 1, 0
1	0	-2				
0	0	-2				
0	0	-2				
0	0	-2				

GAME 24 - VIRGINIA 80, FLORIDA STATE 76



NC44

Official Basketball Box Score - Final Virginia at Florida State 02/10/24 Donald L. Tucker Center, Tallahas 2023-24 Men's Basketball

Officials: Jamie Luckie, Lee Cassell, Sean Hull

Virginia - 80		Re	cord: 19	9-5 (10-3)															
			FG	3P	FT	Re	bou	nds	Fo	uls		AS			Blo	cks	,	Shooti	ng By Pe	riod
NO. Name		Min	M-A	M-A	M-A	OR	DR	тот	PF	FD	IP	AS	10	SI	BS	BA	+/-	1st FG%	12-28	42.9%
22 Jordan Minor	F	11:31	1-2	0-0	0-0	1	0	1	3	0	2	0	0	0	0	0	8	3PT%	4-10	40.0%
2 Reece Beekman	G	36:14	7-16	0-3	7-11	1	3	4	4	9	21	5	3	2	0	2	-3	FT%	6-7	85.7%
4 Andrew Rohde	G	31:46	2-5	2-3	2-2	0	1	1	3	1	8	4	1	1	0	2	2	2 nd FG%	14-24	58.3%
11 Isaac McKneely	G	34:21	8-12	5-7	8-9	1	4	5	0	5	29	2	2	0	0	-1	11	3PT%	6-8	75.0%
13 Ryan Dunn	G	19:45	0-0	0-0	1-2	1	2	3	5	1	1	3	0	0	0	0	2	FT%	12-17	70.6%
34 Jacob Groves		22:11	4-8	2-2	0-0	1	2	3	4	2	10	0	0	2	0	-1	9	GM FG%	26-52	50.0%
 Blake Buchanan 		24:25	2-4	0-0	0-0	3	2	5	1	0	4	0	0	0	0	1	-9	3PT%	10-18	55.6%
10 Taine Murray		09:18	1-1	1-1	0-0	0	0	0	2	0	3	0	0	0	1	0	-1	FT%	18-24	75.0%
1 Dante Harris		10:29	1-4	0-2	0-0	1	2	3	1	0	2	4	2	0	0	1	1	Dead	Ball Rebo	unds: 2, 0
Team						0	2	2			0		0							
Totals			26-52	10-18	18-24	9	18	27	23	18	80	18	8	5	1	8	4			
						•			•		•	Ŧ-				N I				

	1st FG%	12-28	42.9%
	3PT%	4-10	40.0%
	FT%	6-7	85.7%
	2 nd FG%	14-24	58.3%
	3PT%	6-8	75.0%
	FT%	12-17	70.6%
	GM FG%	26-52	50.0%
	3PT%	10-18	55.6%
	FT%	18-24	75.0%
1	Dead	Ball Rebo	unds: 2, 0

0	٥	,			7
Ге	chni	cal l	Foul	s::N	ONE

				FG	3P	FT	Re	bou	nds	Fo	uls				~=	Blo	cks			Shootii	ng By Pe	riod
NO.	Name		Min	M-A	M-A	M-A	OR	DR	тот	PF	FD	TP	AS	то	SI	BS	BA	+/-	1 st	FG%	10-20	50.0%
2	Jamir Watkins	F	28:32	5-9	0-2	11-12	1	3	4	5	6	21	2	3	2	2	0	2		3PT%	0-5	0.0%
5	De'Ante Green	F	09:27	1-1	0-0	0-1	0	1	1	0	3	2	0	0	0	1	0	-5		FT%	10-11	90.9%
11	Baba Miller	F	26:07	3-3	1-1	1-2	0	3	3	2	3	8	2	1	0	3	0	2	2 nd	FG%	14-27	51.9%
1	Jalen Warley	G	25:49	2-7	0-1	2-4	2	5	7	5	2	6	2	1	0	0	1	2		3PT%	2-11	18.2%
22	Darin Green Jr.	G	23:31	2-9	0-6	1-1	1	1	2	0	1	5	0	0	0	0	0	-5		FT%	16-22	72.7%
0	Chandler Jackson		21:30	7-9	1-3	2-2	0	5	5	2	3	17	1	0	0	0	0	8	GM	IFG%	24-47	51.1%
3	Cameron Corhen		19:45	2-2	0-0	4-4	0	1	1	1	2	8	0	1	0	0	0	-4		3PT%	2-16	12.5%
10	Taylor Bol Bowen		07:29	0-1	0-1	0-0	0	0	0	2	0	0	0	1	1	1	0	-3		FT%	26-33	78.8%
20	Josh Nickelberry		10:17	1-3	0-2	0-0	0	1	1	0	0	2	0	0	0	0	0	-7	_	Dead	Ball Rebo	unds: 3.
23	Primo Spears		17:24	0-1	0-0	0-0	2	0	2	1	0	0	1	0	0	0	0	-5				
33	Jaylan Gainey		07:13	1-2	0-0	2-2	0	0	0	0	1	4	0	1	0	1	0	-3				
12	Tom House		02:56	0-0	0-0	3-5	1	0	1	0	2	3	0	1	0	0	0	-2				
Tear	n						2	0	2			0		0		•						
Tota	ls			24-47	2-16	26-33	9	20	29	18	23	76	8	9	3	8	1	-4				
										_			Τe	chn	ical	Foul	s::N	ONE				

1 st FG%	10-20	50.0%
3PT%	0-5	0.0%
FT%	10-11	90.9%
2 nd FG%	14-27	51.9%
3PT%	2-11	18.2%
FT%	16-22	72.7%
GM FG%	24-47	51.1%
3PT%	2-16	12.5%
FT%	26-33	78.8%
Doord	D-II D-k-	da. 0 4

	MIA	UVA	Points from
Biggest lead	5 (1St 14-48)	26 (2 nd 12:09)	
			Turnovers
Best Scoring Run	5(1st 14:48)	12(1st 9:39)	Paint
Lead Changes		1	Second Chance
Times Tied		1	Fast Breaks
Time with Lead	07:01	31:28	Bench

				reci	iiiicai	rouis
Points from	MIA	UVA	Period	by Pe	eriod S	Scoring
Turnovers	3	15		1st	2nd	TOT
Paint	18	32	MIA	17	21	
Second Chance	7	3	MIA	17	21	38
Fast Breaks	3	4	UVA	29	31	60
Bench	15	23	UVA	29	31	60

	UVA	FSU							
a			Points from	UVA	FSU	Period	by P	eriod S	corina
Biggest lead	12 (2 nd 14:19)	2 (1 st 18:10)	Turnovers	8	7		1st	2nd	TOT
Best Scoring Run	9(1st 10:52)	9(2 nd 8:24)	Paint	26	38				
Lead Changes	3		Second Chance	7	12	UVA	34	46	80
Times Tied	0		Fast Breaks	2	4	FSU	30	46	76
Time with Lead	36:24	01:46	Bench	19	34	F50	30	46	76

GAME 25 - PITTSBURGH 74, NO. 21 VIRGINIA 63



Official Basketball Box Score - Final
Pittsburgh at Virginia
02/13/24 John Paul Jones Arena, Charlottesville
#21 Virginia vs Pitt Men's Basketball

Officials: Clarence Armstrong, Brian O'Connell, Raymie Styons

Pittsb	urgh - 74		Re	cord: 16	-8 (7-6)																	
				FG	3P	FT	Re	bοι	ınds	Fo	uls	ΤP	AS	то	СТ	Blo	cks	.,		Shooti	ng By Pe	riod
NO.	Name		Min	M-A	M-A	M-A	OR	DR	TOT	PF	FD	IP	AS	10	31	BS	BA	+/-	1 ^s	FG%	12-27	44.4%
2	Blake Hinson	F	36:54	11-19	5-13	0-0	1	3	4	1	0	27	2	0	1	0	1	12		3PT%	8-19	42.1%
55	Zack Austin	F	17:32	1-2	1-2	0-0	0	0	0	1	0	3	0	0	0	0	0	-15		FT%	3-3	100%
33	Federiko Federiko	С	19:21	1-2	0-0	0-0	1	2	3	1	0	2	1	2	0	2	1	-4	2 ⁿ	d FG%	14-31	45.2%
7	Carlton Carrington	G	36:20	3-8	2-6	1-2	0	8	8	3	5	9	6	3	0	0	1	12		3PT%	6-13	46.2%
15	Jaland Lowe	G	36:54	5-11	2-3	0-1	2	2	4	0	5	12	2	1	0	0	1	12		FT%	5-8	62.5%
5	Ishmael Leggett		29:14	2-11	2-5	7-8	4	4	8	3	4	13	2	1	3	0	2	24	GI	/IFG%	26-58	44.8%
24	William Jeffress		03:06	0-0	0-0	0-0	0	0	0	1	0	0	0	0	0	0	0	-1		3PT%	14-32	43.8%
25	Guillermo Diaz Graham		20:39	3-5	2-3	0-0	1	3	4	1	0	8	1	0	1	0	0	15		FT%	8-11	72.7%
Tear	n						2	2	4			0		1		•			_	Dead	Ball Rebo	unds: 2,
Tota	ls			26-58	14-32	8-11	11	24	35	11	14	74	14	8	5	2	6	11				
				•			_						T	echn	ical	Fou	ls::N	ONE				

nia - 63		Re	cord: 19	-6 (10-	4)												
			FG	3P	FT	Re	bou	nds	Fo	uls	TD	40	то	СТ	Blo	cks	+/-
Name		Min	M-A	M-A	M-A	OR	DR	TOT	PF	FD	11	AS	10	31	BS	BA	+/-
Jordan Minor	Т	07:40	2-4	0-0	0-0	0	0	0	1	0	4	0	0	0	0	1	6
Reece Beekman	G	33:25	8-14	0-1	3-4	0	6	6	3	4	19	5	2	1	0	1	-7
Andrew Rohde	G	26:19	1-4	1-2	0-0	0	0	0	1	0	3	6	0	0	0	0	-1
Isaac McKneely	G	36:56	5-9	2-6	3-3	0	3	3	2	1	15	3	1	0	0	0	-13
Ryan Dunn	G	35:09	4-6	0-0	0-2	1	2	3	3	3	8	1	1	0	5	0	-9
Blake Buchanan		13:07	2-3	0-0	0-0	0	1	1	1	1	4	1	1	1	1	0	-11
Taine Murray		13:20	1-2	0-1	1-2	0	1	1	2	1	3	0	0	0	0	0	-9
Jacob Groves		24:04	2-6	1-4	2-2	0	3	3	1	1	7	1	0	1	0	0	-8
Dante Harris		10:00	0-2	0-0	0-0	0	2	2	0	0	0	2	0	1	0	0	-3
n						2	4	6			0		0				•
ls			25-50	4-14	9-13	3	22	25	14	11	63	19	5	4	6	2	-11
	Name Jordan Minor Reece Beekman Andrew Rohde Isaac McKneely Ryan Dunn Blake Buchanan Taine Murray Jacob Groves Dante Harris	Name Jordan Minor F Reece Beekman G Andrew Rohde G Isaac McKneely G Ryan Dunn G Blake Buchanan Taine Murray Jacob Groves Dante Harris	Name Min Jordan Minor F 07-40 Reece Beekman G 33:25 Andrew Rohde G 56:96 Isaac McKneely G 86:56 Ryan Dunn G 35:09 Blake Buchanan 13:07 Taine Murray 13:20 Jacob Groves 24:04 Dante Harris 10:00	Name Min Man MA Jordan Minor F 07.40 &A Recce Beekman G 33:25 8-14 Andrew Rohde G 36:56 5-9 Isaac McKneely G 36:56 5-9 Ryan Dunn G 35:09 4-6 Blake Buchanan 13:07 2-3 Taine Murray 13:20 1-2 Jacob Groves 24:04 2-6 Dantet Harris 10:00 0-2	Name Min Hs Ga 3P Jordan Minor F 07.40 2-4 0-0 Recce Beekman G 33:25 8-14 0-1 Andrew Rohde G 26:19 14 1-2 Isaac McKneely G 36:56 5-9 2-6 Ryan Dunn G 35:09 4-6 0-0 Blake Buchanan 13:07 2-3 0-0 Taine Murray 13:20 1-2 0-1 Jacob Groves 24:04 2-6 1-4 Jantte Harris 10:00 0-2 0-0	Name	Name	Mane Min FG 3 P Min T Min M Min M Min M M Min M Min M Min M Min M Min M Min M Min M Min M Min M Min M Min M Min M Min M Min M Min M Min M Min M Min M Min M Min M Min M Min M Min M Min M Min M Min M Min M Min M Min M Min M Min M Min M Min M Min M Min M Min M Min M Min M Min M Min M Min M Min M Min M Min M Min M Min M Min M Min M Min M Min M Min M Min M Min M Min M Min M Min M Min M Min M Min M Min M Min M Min M Min M Min M Min M Min M Min M Min M Min M Min M Min M Min M Min M Min M Min M Min M Min M Min M Min M Min M Min M Min M Min M Min M Min M Min M Min M Min M Min M Min M Min M Min M Min M Min M Min M Min M Min M Min M Min M Min M Min M Min M Min M Min M Min M Min M Min M Min M Min M Min M Min M Min M Min M Min M Min M Min M Min M Min M Min M Min M Min M Min M Min M Min M Min M Min M Min M Min M Min M Min M Min M Min M Min M Min M Min M Min M Min M Min M Min M Min M Min M Min M Min M Min M Min M Min M Min M Min M Min M Min M Min M Min M Min M Min M Min M Min M Min M Min M Min M Min M Min M Min M Min M Min M Min M Min M Min M Min M Min M Min M Min M Min M Min M Min M Min M Min M Min M Min M Min M Min M Min M Min M Min M Min M Min M Min M Min M Min M Min M Min M Min M Min M Min M Min M Min M Min M Min M Min M Min M Min M Min M Min M Min M Min M Min M Min M Min M Min M Min M Min M Min M Min M Min M Min M Min M Min M Min M Min M Min M Min M Min M Min M Min M Min M Min M Min M Min M Min M Min M Min M Min M Min M Min M Min M Min M Min M Min M Min M Min M Min M	Mane Min FG Min 3P Min FT Min BR-buruds Jordan Minor F 07.40 2-4 0-0 0-0 0-0 0-0 0-8 0-7 0-7 0-7 0-7 0-7 0-7 0-7 0-7 0-7 0-7 0-7 0-7 0-7 0-7 0-7 0-7 0-7 0-7 0-7 0-7 0-7 0-7 0-7 0-7 0-7 0-7 0-7 0-7 0-7 0-7 0-7 0-7 0-7 0-7 0-7 0-7 0-7 0-7 0-7 0-7 0-7 0-7 0-7 0-7 0-7 0-7 0-7 0-7 0-7 0-7 0-7 0-7 0-7 0-7 0-7 0-7 0-7 0-7 0-7 0-7 0-7 0-7 0-7 0-7 0-7 0-7 0-7 0-7 0-7 0-7 0-7 0-7 0-7 0-7 0-7 0-7 0-7 0-7 0-7 0-7 0-7 0-7 0-7 0-7 0-7 0-7 0-7 0-7 0-7 0-7 0-7 0-7 0-7 0-7 0-7 0-7 0-7 0-7 0-7 0-7 0-7 0-7 0-7 0-7 0-7 0-7 0-7 0-7 0-7 0-7 0-7 0-7 0-7 0-7 0-7 0-7 0-7 0-7 0-7 0-7 0-7 0-7 0-7 0-7 0-7 0-7 0-7 0-7 0-7 0-7 0-7 0-7 0-7 0-7 0-7 0-7 0-7 0-7 0-7 0-7 0-7 0-7 0-7 0-7 0-7 0-7 0-7 0-7 0-7 0-7 0-7 0-7 0-7 0-7 0-7 0-7 0-7 0-7 0-7 0-7 0-7 0-7 0-7 0-7 0-7 0-7 0-7 0-7 0-7 0-7 0-7 0-7 0-7 0-7 0-7 0-7 0-7 0-7 0-7 0-7 0-7 0-7 0-7 0-7 0-7 0-7 0-7 0-7 0-7 0-7 0-7 0-7 0-7 0-7 0-7 0-7 0-7 0-7 0-7 0-7 0-7 0-7 0-7 0-7 0-7 0-7 0-7 0-7 0-7 0-7 0-7 0-7 0-7 0-7 0-7 0-7 0-7 0-7 0-7 0-7 0-7 0-7 0-7 0-7 0-7 0-7 0-7 0-7 0-7 0-7 0-7 0-7 0-7 0-7 0-7 0-7 0-7 0-7 0-7 0-7 0-7 0-7 0-7 0-7 0-7 0-7 0-7 0-7 0-7 0-7 0-7 0-7 0-7 0-7 0-7 0-7 0-7 0-7 0-7 0-7 0-7 0-7 0-7 0-7 0-7 0-7 0-7 0-7 0-7 0-7 0-7 0-7 0-7 0-7 0-7 0-7 0-7 0-7 0-7 0-7 0-7 0-7 0-7 0-7 0-7 0-7 0-7 0-7 0-7 0-7 0-7 0-7 0-7 0-7 0-7 0-7 0	Name	Name Min FG 3P FT Rebounds Fouls Jordan Minor F 67.40 2-4 0.0 0 0 0 0 0 0 0 0 0 0 0 0 0 0 0 0 0 0 0 0 0 0 0 0 0 0 0 0 0 0 0 0 0 0 0 0 0 0 0 0 0 0 0 0 0 0 0 0 0 0 0 0 0 0 0 0 0 0 0 0 0 0 0 0 0 0 0 0 0 0 0 0 0 0 0 0 0 0 0 0 0 0 0 0 0 0 0 0 0 0 0 0	Name Min FG Min Jen Min FG Min Jen Min Min Min Min Min Min Min Min Min Min Min Min Min Min Min Min Min Min Min Min Min Min Min Min Min Min Min Min Min Min Min Min Min Min Min Min Min Min Min Min Min Min Min Min Min Min Min Min Min Min Min Min Min Min Min Min Min Min Min Min Min Min Min Min Min Min Min Min Min Min Min Min Min Min Min Min Min Min Min Min Min Min Min Min Min Min Min Min Min Min Min Min Min Min Min Min Min Min Min Min Min Min Min Min Min Min Min Min Min Min Min Min Min Min Min Min Min Min Min Min Min Min Min Min Min Min Min Min Min Min Min Min Min Min Min Min Min Min Min Min Min Min Min Min Min Min Min Min Min Min Min Min Min Min Min Min Min Min Min Min Min Min Min Min Min Min Min Min Min Min Min Min Min Min Min Min Min Min Min Min Min Min Min Min Min Min Min Min Min Min Min Min Min Min Min Min Min Min Min Min Min Min Min Min Min Min Min Min Min Min Min Min Min Min Min Min Min Min Min Min Min Min Min Min Min Min Min Min Min Min Min Min Min Min Min Min Min Min Min Min Min Min Min Min Min Min Min Min Min Min Min Min Min Min Min Min Min Min Min Min Min Min Min Min Min Min Min Min Min Min Min Min Min Min Min Min Min Min Min Min Min Min Min Min Min Min Min Min Min Min Min Min Min Min Min Min Min Min Min Min Min Min Min Min Min Min Min Min Min Min Min Min Min M	Name Min FG Name 3P Name FO Name Founds Founds </td <td> Min</td> <td> Name</td> <td>Name Min FG 3P FT Rebounds Foll Br Tell Br Rebounds Foll Br Rebounds Foll Br Rebounds Tell Br AS TO ST Blo Br Br Br Tell Br AS TO ST Blo Br Br AS TO ST Blo Br Br Br AS TO ST Blo Br Br Br AS TO ST Blo Br Rece Beekman G 33:25 81:44 0:1 3:4 0 0 0 0 1 0 4 0 0 0 0 0 0 3 0 3 0 0 0 0 0 0 0 0 0 0 0 0 0 0 0 0 0 0 0 0 0 0 0 0 0 0 0 0 0 0</td> <td>Name Image FG 3P FT Rebounds Fouls TP AS TO ST Blocks Jordan Minor F 67/40 2-4 0-0 0 0 0 0 0 0 0 0 0 0 0 0 0 0 0 0 0 0 0 0 0 0 0 0 0 0 0 0 0 0 0 0 0 0 0 0 0 0 0 0 0 0 0 0 0 0 0 0 0 0 0 0 0 0 0 0 0 0 0 0 0 0 0 0 0 0 0 0 0 0 0 0 0 0 0 0 0 0 0 0 0 0 0 0 0 0 <</td>	Min	Name	Name Min FG 3P FT Rebounds Foll Br Tell Br Rebounds Foll Br Rebounds Foll Br Rebounds Tell Br AS TO ST Blo Br Br Br Tell Br AS TO ST Blo Br Br AS TO ST Blo Br Br Br AS TO ST Blo Br Br Br AS TO ST Blo Br Rece Beekman G 33:25 81:44 0:1 3:4 0 0 0 0 1 0 4 0 0 0 0 0 0 3 0 3 0 0 0 0 0 0 0 0 0 0 0 0 0 0 0 0 0 0 0 0 0 0 0 0 0 0 0 0 0 0	Name Image FG 3P FT Rebounds Fouls TP AS TO ST Blocks Jordan Minor F 67/40 2-4 0-0 0 0 0 0 0 0 0 0 0 0 0 0 0 0 0 0 0 0 0 0 0 0 0 0 0 0 0 0 0 0 0 0 0 0 0 0 0 0 0 0 0 0 0 0 0 0 0 0 0 0 0 0 0 0 0 0 0 0 0 0 0 0 0 0 0 0 0 0 0 0 0 0 0 0 0 0 0 0 0 0 0 0 0 0 0 0 <

,	S	hooti	ng By P	eriod
-	1 st F	G%	13-27	48.1%
6	3	PT%	2-6	33.3%
7	F	T%	3-3	100%
1	2 nd F	G%	12-23	52.2%
3	3	PT%	2-8	25.0%
9	F	T%	6-10	60%
1	GM F	G%	25-50	50.0%
9	3	PT%	4-14	28.6%
8	F	T%	9-13	69.2%
3		Dead	Ball Reb	ounds: 2,

PIT	UVA	
14 (2 nd 3:02)	3 (1 st 17:03)	
8(2 nd 19:43)	9(2 nd 16:30)	
1	1	
9		
26:50	06:44	
	14 (2 nd 3:02) 8(2 nd 19:43) 1	14 (2 nd 3:02) 3 (1 st 17:03) 8(2 nd 19:43) 9(2 nd 16:30) 11

Points from PIT UVA Period by Period 5											
Turnovers	7	4		1st	2nd	TOT					
Paint	22	36									
Second Chance	13	2	PIT	35	39	74					
ast Breaks	6	2	UVA	31	32	63					
Bench	21	14	UVA	31	32	63					

GAME 26 VS. WAKE FOREST



Official Basketball Box Score - Final **Wake Forest at Virginia** 02/17/24 John Paul Jones Arena, Charlottesville #21 Virginia vs Wake Forest Men's Basketball

Officials: Bil Covington, Jr., Tony Henderson, Mark Schnur

Wake	Forest - 47		Red	ord: 16-	-9 (8-6)																
				FG	3P	FT	Re	bou	nds	Fo	uls	TP	40	то	СТ	Blo	cks	+/-	Shootii	ng By Pe	eriod
NO.	Name		Min	M-A	M-A	M-A	OR	DR	TOT	PF	FD	IP	AS	10	31	BS	BA	+/-	1st FG%	9-29	31.0%
11	Andrew Carr	F	22:47	1-7	0-3	2-2	3	5	8	0	2	4	0	1	0	0	2	-9	3PT%	2-10	20.0%
4	Efton Reid	С	36:19	5-11	0-2	0-0	6	6	12	2	2	10	2	2	0	1	1	2	FT%	2-2	100%
0	Kevin Miller	G	27:18	3-8	1-2	2-2	0	1	1	2	2	9	2	4	0	0	2	-5	2 nd FG%	10-26	38.5%
2	Cameron Hildreth	G	30:43	2-10	0-2	0-1	0	5	5	1	2	4	4	1	1	0	4	-2	3PT%	3-11	27.3%
23	Hunter Sallis	G	37:19	5-10	2-4	0-0	0	3	3	3	0	12	1	1	1	0	2	-7	FT%	2-3	66.7%
20	Parker Friedrichsen		24:40	2-5	1-4	0-0	0	2	2	1	0	5	1	0	0	0	1	8	GM FG%	19-55	34.5%
30	Damari Monsanto		17:13	1-4	1-4	0-0	0	6	6	3	2	3	1	0	1	1	1	7	3PT%	5-21	23.8%
33	Matthew Marsh		03:41	0-0	0-0	0-0	0	0	0	1	0	0	0	1	0	0	0	-4	FT%	4-5	80.0%
Tear	n				-		1	0	1			0		2					Dead	Ball Rebo	ounds: 1, 0
Tota	ls			19-55	5-21	4-5	10	28	38	13	10	47	11	12	3	2	13	-2			
	•											To	ohni	aal E	oulo	- NASIL	or one	0.11			

										Tec	chnic	al F	ouls	:Mille	er 2 nd	9:11				
Virgir	nia - 49	Re	cord: 20	-6 (11-4	1)							_								
			FG	3P	FT	Re	bou	nds	Fo	uls	TD	AS	то	СТ	Blo	cks	+/-	Shooti	ng By Pe	riod
NO.	Name	Min	M-A	M-A	M-A	OR	DR	TOT	PF	FD	IP	AS	10	31	BS	BA	+/-	1st FG%	10-24	41.7%
22	Jordan Minor	19:24	0-1	0-0	0-2	0	4	4	0	1	0	0	0	1	1	1	6	3PT%	1-6	16.7%
2	Reece Beekman (33:25	9-16	2-3	0-1	1	5	6	1	2	20	4	2	1	0	0	-2	FT%	0-2	0%
4	Andrew Rohde 0	26:50	1-6	1-3	0-0	0	2	2	0	0	3	4	0	0	1	0	4	2 nd FG%	12-30	40.0%
11	Isaac McKneely C	36:10	5-12	1-4	1-2	0	2	2	1	3	12	0	1	1	2	1	3	3PT%	3-7	42.9%
13	Ryan Dunn (32:03	3-8	0-2	0-3	3	6	9	1	2	6	1	0	1	7	0	11	FT%	1-9	11.1%
1	Dante Harris	11:46	1-2	0-0	0-0	0	1	1	3	1	2	0	2	1	0	0	3	GM FG%	22-54	40.7%
0	Blake Buchanan	20:36	3-7	0-0	0-3	4	3	7	2	2	6	0	1	0	2	0	-4	3PT%	4-13	30.8%
34	Jacob Groves	15:03	0-2	0-1	0-0	1	0	1	3	1	0	2	1	0	0	0	-5	FT%	1-11	9.1%
10	Taine Murray	04:43	0-0	0-0	0-0	0	1	1	0	0	0	0	0	0	0	0	-6	Dead	Ball Rebo	unds: 4, 0
Tear	n					1	2	3			0		1							
Tota	ls		22-54	4-13	1-11	10	26	36	11	12	49	11	8	5	13	2	2			

					Techn	ical Fouls	s:Tea	m 1 st 3	15Harr
	WFU	UVA	Points from	WFU	UVA	Period	hv Pe	eriod S	Scoring
	- (-/	7 (2 nd 9:12)	Tuttiovers	9	13	i cilou	1st	2nd	TOT
Best Scoring Run	8(1st 8:01)	7(2 nd 19:29)	Paint	24	26				
Lead Changes		7	Second Chance	8	7	WFU	22	25	47
Times Tied		2	Fast Breaks	7	2	UVA	21	28	49
Time with Lead	10:19	28:06	Bench	8	8	UVA	21	20	49

GAME 27 AT VIRGINIA TECH

GAME 28 VS. NORTH CAROLINA

THE LAST TIME

VIRGINIA INDIVIDUALS

- Scored 30 points: Kyle Guy vs. Marshall (12/31/18)
- Scored 40 points: Sean Singletary (41) at Miami (3/1/08)
- Two players with 20 points: Isaac McKneely (29) and Reece Beekman (21) vs. Florida State (2/10/24)
- •Three players with 20 points: Chris Williams (27), Roger Mason, Jr. (22) and Donald Hand (20) vs. Duke (1/5/00)
- Four players with 20 points: Chris Williams (23), Donald Hand (22), Adam Hall (21) and Travis Watson (20) vs.Georgetown (3/15/00)
- A player with back-to-back 25-point games: Joe Harris, 26 vs. Virginia Tech (2/12/13), 27 at North Carolina (2/16/13)
- One player scored in double figures: Ryan Dunn (19) at Louisville (1/27/24)
- No players scored in double figures: vs. Florida (3/18/17)
- Five players scored in double figures: Ryan Dunn (13), Taine Murray (11), Reece Beekman (11), Jordan Minor (10), Isaac McKneely (10) vs. NC State (1/24/24)
- Six players scored in double figures: Sean Singletary (27), Adrian Joseph (13), Jamil Tucker (13), Mamadi Diane (12), Calvin Baker (11) and Laurynas Mikalauskas (11) vs. Maryland (3/9/08)
- Seven players scored in double figures: Cornel Parker (20), Junior Burrough (15), Ted Jeffries (14), Cory Alexander (13), Jason Williford (12), Yuri Barnes (11) and Doug Smith (11) vs. Clemson (1/13/93)
- · Had 15 rebounds: Mike Tobey (20) vs. Louisville (3/5/16)
- · Had 20 rebounds: Mike Tobey (20) vs. Louisville (3/5/16)
- Had 25 rebounds: Bob Mortell (25) vs. Washington & Lee (2/27/60)
- Two players with 10 rebounds: Francisco Caffaro (12) and Jayden Gardner (10) at Notre Dame (1/29/22)
- Three players with 10 rebounds: Jay Huff (12), Kihei Clark (11) and Braxton Key (10) at Syracuse (11/6/19)
- **Double-Double:** Ryan Dunn (19 points, 11 rebounds) at Louisville (1/27/24)
- Two players had a double-double: Jayden Gardner (22 points, 10 rebounds) and Francisco Caffaro (11 points and 12 rebounds) at Notre
- Three players had a double-double: Jason Williford (10 pts, 15 rebs), Ted Jeffries (23 pts, 10 rebs), and Cornel Parker (11 pts, 11 rebs) at William & Mary (1/25/93)
- **Double-Double with points and assists:** Reece Beekman (19 points, 11 assists) at Georgia Tech (1/20/24)
- Triple-Double: Ralph Sampson (15 pts, 22 rebs, 10 blks) vs. Old Dominion (12/29/79)
- Three Double-Doubles in a row: Sam Hauser [3] (13 pts, 10 rebs) at Notre Dame (12/30/20), (16 pts, 11 rebs) vs. Wake Forest (1/6/21), (17 pts, 10 rebs) at Boston College (1/9/21)
- Four Double-Doubles in a row: Mike Scott [5] (27 pts, 15 rebs) vs. Oklahoma (11/23/10), (16 pts, 10 rebs) vs. Wichita State (11/24/10), (17 pts, 12 rebs) at Minnesota (11/29/10), (21 pts, 13 rebs) at Virginia Tech (12/5/10), (10 pts, 13 rebs) vs. Radford (12/7/10)
- **20 points and 20 rebounds:** Travis Watson (21 points, 20 rebounds) vs. Wofford (1/2/03)
- **20 points and 10 rebounds:** Jayden Gardner (23 points, 12 rebounds) vs. Clemson (3/10/23)
- · 13 assists: Kihei Clark (13) vs. Navy (12/29/19)
- 10 assists: Reece Beekman (11) at Georgia Tech (1/20/24)
- 5 blocked Shots: Ryan Dunn (7) vs. Wake Forest (2/17/24)
- 5 steals: Reece Beekman (5) at Louisville (1/27/24)
- **Led UVA in points, rebounds and assists:** Sam Hauser (15 points, 9 rebounds, 3 assists) vs. Ohio (3/20/21)
- Hit a last second shot to win a game: Reece Beekman at Duke (2/7/22) [3-pointer with 1.1 seconds remaining]
- Played more than 40 minutes: Reece Beekman (41) vs. Duke (2/11/23)
- Played all 40 minutes: Kihei Clark (40), vs. St. Bonaventure (3/22/22)

VIRGINIA TEAM


- Won in Overtime: 59-53 vs. NC State (1/24/24)
- Lost in Overtime: 63-55 vs. Syracuse (1/11/20)
- Played Two Overtimes: at Virginia Tech, 80-78 2 OT (2/12/17)
- Played Three Overtimes: vs. Georgetown, L 115-111 (3/15/00)
- Shot 70 percent for a half: 70.4% (19-27) vs. Austin Peay 1st Half (11/13/17)
- Shot 60 percent in a game: 60% (30-50) vs. Miami (2/5/22)
- Shot less than 30 percent in a game: 28.1% (16-57) at Wake Forest (1/13/24)
- \cdot Shot 100 percent from the free throw line: 100% (6-6) vs. Texas A&M (11/29/23)
- Shot 70 percent from 3-point line: 72% (18-25) at Syracuse (3/4/19)
- Shot less than 30 percent in a half: 24.2% (8-33) in 2nd Half at Wake Forest (1/13/24)
- Shot less than 20 percent in a half: 18.5% (5-27) in 1st Half vs. North Carolina (3/10/22)
- Shot 55 percent or better and lost: 58.5% (31-53) at North Carolina (2/16/13)
- \cdot Shot 50 percent or better and lost: 52.6%~(30-57)~vs. lowa (11/29/21)
- Attempted 50 FTs: 52 (made 34) vs. Howard (12/12/94)
- Attempted 35 3-pointers: 38 (11-38) vs. Va. Tech (2/10/18)
- Did Not Attempt a FT: 0 vs. Wisconsin (11/27/17)
- Made 30 FTs: 31 (31 of 36) vs. Tennessee (3/18/07)
- Made 15 3-pt FGs: 15 at Wake Forest (1/21/23)
- Failed to make a 3-pt FG: vs. Louisville (0 of 6) (3/9/22)
- · Had 50 rebounds: 54 vs. NC State (1/24/24)
- · Had 20 offensive rebounds: 20 vs. NC State (1/24/24)
- Had 25 assists: 26 vs. lowa State (3/25/16)
- Had 15 steals: 15 vs. Florida (11/10/23)
- · Had 10 blocks: 13 vs. Wake Forest (2/17/24)
- Had 10 steals & 10 blocks: 13 steals & 10 blocks vs. Texas Southern (11/16/23)
- Led by 30 points at halftime: 30 vs. North Carolina A&T (11/14/23)
- Scored 50 pts in a half: 56 vs. Baylor, 2nd half (11/18/22)
- Scored 60 pts in a half: 60 vs. Gonzaga, 1st half (1/3/07)
- Scored 70 pts in a half: 70 vs. Coastal Carolina, 2nd half (11/20/00)
- \cdot Scored 100 pts (ACC): 103 vs. Maryland (1/16/07)
- Scored 100 pts (non-conf): 100 vs. Marshall (12/31/18)
- Scored under 20 pts in 1st half: 18 vs. Wisconsin (11/20/23)
- Scored under 20 pts in 2nd half: 19 at North Carolina (2/18/17)
- $\boldsymbol{\cdot}$ Scored under 50 pts in a game: 49 vs. Wake Forest (2/17/24)
- Defeated top-5 opponent: 86-79 vs. #5 Baylor (11/18/22)
- Defeated top-5 opponent on the road: 65-63 at #4 Duke (1/27/18)
- **Defeated top-5 opponent at neutral site:** 86-79 vs. #5 Baylor (11/18/22)
- Defeated top-ranked opponent: 86-73 vs. #1 North Carolina (1/30/86)
- Won when trailing by 16 points: Trailed 32-16 during 63-61 vs. Ohio State (11/30/16)
- Won when trailing by 17 points: Trailed 31-14 during 61-58 overtime win vs. Maryland (3/10/13)
- \cdot All five starters scored all of the points: vs. Texas A&M (11/29/23)

OPPONENT INDIVIDUALS

- Scored 30 points: Buddy Boeheim (31), Syracuse (3/11/21)
- Scored 35 points: Carsen Edwards (42), Purdue (3/30/19)
- Scored 40 points: Carsen Edwards (42), Purdue (3/30/19)
- Scored 50 points: Len Chappell (50), Wake (2/12/62)
- •Two players with 20 points: Jericole Hellems (21) and Tarquavion Smith (20) at NC State (1/22/22)
- Two players with 25 points: Corey Kispert (32) and Drew Timme (29) vs. Gonzaga (12/26/20)
- Three players with 20 points: Jordan McRae (21), Jarnell Stokes (20) and Josh Richardson (20) at Tennessee (12/30/13)
- Two players with 30 points: Trevor Powell (31) and Tony Smith (31) at Marquette (2/3/90)
- No players scored in double figures: Texas Southern (11/16/23)
- Five players scored in double figures: Jarace Walker (17), Marcus Sasser (13), Tramon Mark (13), Jamal Shead (11), J'Wan Roberts (10) vs. Houston (12/17/22)
- Six players scored in double figures: C.J. Harris (15), Ari Stewart (12), Travis McKie (12), J.T. Terrell (11), Ty Walker (11), Gary Clark (10), at Wake Forest (1/29/11)
- Seven players scored in double figures: Stanley Burrell (15), Drew Lavender (13), C.J. Anderson (12), B.J. Raymond (12), Josh Duncan (11), Charles Bronson (11) and Jason Love (10), at Xavier (1/3/08)
- **Double-Double:** Efton Reid (10 points, 12 rebounds) vs. Wake Forest (2/17/24)
- **Double-Double with points and assists:** Keifer Sykes (21 pts, 10 assists) at Green Bay (12/7/13)
- Two players had a double-double: Marvin Bagley III (30 pts, 14 rebs) & Wendell Carter Jr. (14 pts. 15 rebs), Duke (1/27/18)
- Player had 20 points and 20 rebounds: Armando Bacot (29 points, 22 rebounds). North Carolina (1/8/222)
- Had 15 rebounds: Armando Bacot (16), North Carolina (2/20/20)
- Had 20 rebounds: Armando Bacot (22), North Carolina (1/8/22)
- · Had 10 assists: Keifer Sykes (10), at Green Bay (12/7/13)
- 5 Blocked Shots: Efton Reid (5), Wake Forest (1/13/24)
- **5 Steals:** Jordan Miller (7), Miami (2/5/22) & Jose Alvarado (6), Georgia Tech (1/23/21)
- Hit a last second shot to win a game: JP Pegues, Furman (3/16/23), 3-pointer with 2.2 seconds remaining

OPPONENT TEAM

- Shot less than 30 percent in a game: 28.6% (14-49), Miami
- Shot less than 30 percent in a game (ACC): 28.6% (14-49), Miami (2/5/24)
- Shot 60 percent in a game: 60% (30-50) at NC State (1/22/22)
- Shot 55 percent or better and lost: 55.3% (26-47), Cleveland State (11/25/09)
- Scored 100 pts: 106, Washington (11/22/10)
- Scored 90 pts in an ACC game: 93. North Carolina (2/16/13)
- $\boldsymbol{\cdot}$ Scored 60 pts in a half: 60, at Miami, 2nd half (3/1/08)
- Scored 50 pts in a half: 54, vs. Gonzaga, 2nd half (12/26/21) • Scored 45 pts in the first half: 45, at Florida State (2/15/21)
- Scored under 10 pts in 1st half: 7. at Pitt (2/24/18)
- Scored under 20 pts in 1st half: 17. vs. Miami (2/5/24)
- Scored under 20 pts in 2nd half: 19, vs. Texas Southern (11/16/23)
- Scored under 40 pts in a game: 38, vs. Miami (2/5/24)
- Had 25 assists: 27 at Xavier (1/3/08)
- · Had 20 offensvie rebounds: 20, vs. Wisconsin (11/20/23)
- Had 15 steals: 15, Memphis (12/19/23)
- Had 10 blocks: 10 at Maryland (3/5/11)
- · Failed to make a 3-pt FG: Georgia Tech (1/22/15)



BLAKE BUCHANAN

Fr. • F • 6-11 • 225 • C'ouer d'Alene, Idaho • Lake City

2023-24 SEASON

- Grabbed four rebounds in collegiate debut vs. Tarleton State (11/6/23)
- Tallied 18 points (10 of 16 FTs) and seven rebounds vs. Florida (11/10/23)
- Recorded six points and three rebounds in first career start vs. North Carolina A&T (11/14/23)
- Blocked three shots vs. Texas Southern (11/16/23)
- Collected nine points, six rebounds and two steals vs. NCCU (12/5/23)
- Recorded five rebounds and one blocked shot vs. Morgan State (12/27/23)
- Tallied six points and five rebounds vs. Louisville (1/3/24)
- Scored four points and had five rebounds in start at NC State (1/6/24) Registered eight points (4-5 FG) and three rebounds vs. Virginia Tech (1/17/24)
- Netted four points along with eight rebounds vs. NC State (1/24/24)
- Contributed four points, five rebounds and two steals at Louisville (1/27/24)
- Recorded two points and five rebounds vs. Notre Dame (1/31/24)
- Collected six points, two rebounds, two blocked shots and one steal vs. Miami (2/5/24)
- Tallied four points and five rebounds at Florida State (2/10/24)
- Registered six points, seven rebounds and two blocked shots vs. Wake Forest (2/17/24)

CAREER STATS/HIGHLIGHTS

			Field G	ioals	3-Poir	nt	F-Thr	ows	1	Rebo	unds	5						Sco	ring
SEASON TEAM	GP-GS	MIN/AVG	FG-FGA	FG%	3FG-3FGA	3FG%	FT-FTA	FT%	OFF	DEF	тот	AVG	PF-FO	Α	то	BLK	STL	PTS	AVG
2023-24 UVa	26-5	393/15.1	39-88	.443	0-0	.000	22-42	.524	38	49	87	3.3	45-2	11	15	21	13	100	3.8
TOTAL	26-5	393/15.1	39-88	.443	0-0	.000	22-42	.524	38	49	87	3.3	45-2	11	15	21	13	100	3.8

Single Game Highs

Single Gaine mg	1113	
Statistic	Value	
Points	18	vs Florida 11/10/23
Rebounds	8	vs NC State 01/24/24
Assists	2	vs N.C. A&T 11/14/23
Steals	2	vs N.C. Central 12/05/23, vs Northeastern 12/16/23, at Louisville 01/27/24
Blocks	3	vs Texas Southern 11/16/23
FG Made	4	vs Florida 11/10/23, vs N.C. Central 12/05/23, vs Virginia Tech 01/17/24
FG Attempts	7	4 times
FT Made	10	vs Florida 11/10/23
FT Attempts	16	vs Florida 11/10/23

2023-24 BUCHANAN GAME-BY-GAME

				Tot	al	3-Pointe	ers	Free ti	hrows	ı	Rebo	unds	5							
Opponent	Date	GS	MIN	FG-FGA	PCT	3FG-3FGA	PCT	FT-FTA	PCT	OFF	DEF	тот	AVG	PF	Α	то	BLK	STL	PTS	AVG
Tarleton St.	11/06/2023		16:56	0-2	.000	0-0	.000	1-4	.250	0	4	4	4.0	2	0	1	1	0	1	1.0
vs Florida	11/10/2023		26:52	4-7	.571	0-0	.000	10-16	.625	5	2	7	5.5	2	1	1	0	0	18	9.5
N.C. A&T	11/14/2023	*	15:10	3-6	.500	0-0	.000	0-0	.000	1	2	3	4.7	2	2	0	1	1	6	8.3
Texas Southern	11/16/2023	*	22:00	1-2	.500	0-0	.000	3-5	.600	2	2	4	4.5	2	0	1	3	1	5	7.5
vs Wisconsin	11/20/2023	*	14:29	0-2	.000	0-0	.000	0-0	.000	2	1	3	4.2	1	0	1	2	0	0	6.0
vs West Virginia	11/22/2023	*	13:55	0-2	.000	0-0	.000	2-2	1.000	0	2	2	3.8	5	0	1	2	0	2	5.3
Texas A&M	11/29/2023		05:32	0-0	.000	0-0	.000	0-0	.000	2	0	2	3.6	2	0	2	0	1	0	4.6
Syracuse	12/02/2023		12:41	2-3	.667	0-0	.000	2-2	1.000	1	0	1	3.3	1	0	1	0	1	6	4.8
N.C. Central	12/05/2023		25:03	4-7	.571	0-0	.000	1-2	.500	3	3	6	3.6	2	1	1	1	2	9	5.2
Northeastern	12/16/2023		16:05	1-1	1.000	0-0	.000	1-4	.250	1	0	1	3.3	0	1	0	0	2	3	5.0
at Memphis	12/19/2023		06:00	0-1	.000	0-0	.000	0-0	.000	0	2	2	3.2	2	1	1	0	0	0	4.5
Morgan St.	12/27/2023		13:06	0-3	.000	0-0	.000	0-0	.000	3	2	5	3.3	1	1	1	1	0	0	4.2
at Notre Dame	12/30/2023		08:34	0-3	.000	0-0	.000	0-0	.000	0	1	1	3.2	3	0	0	1	0	0	3.8
Louisville	01/03/2024		19:14	2-5	.400	0-0	.000	2-2	1.000	1	4	5	3.3	3	1	0	1	0	6	4.0
at NC State	01/06/2024	*	23:24	2-3	.667	0-0	.000	0-2	.000	1	4	5	3.4	2	0	0	0	1	4	4.0
at Wake Forest	01/13/2024		07:57	0-3	.000	0-0	.000	0-0	.000	0	1	1	3.3	0	0	0	1	0	0	3.8
Virginia Tech	01/17/2024		11:22	4-5	.800	0-0	.000	0-0	.000	1	2	3	3.2	0	1	0	0	0	8	4.0
at Georgia Tech	01/20/2024		05:35	0-1	.000	0-0	.000	0-0	.000	0	1	1	3.1	0	0	0	0	0	0	3.8
NC State	01/24/2024		14:07	2-5	.400	0-0	.000	0-0	.000	3	5	8	3.4	1	0	0	1	0	4	3.8
at Louisville	01/27/2024		13:50	2-2	1.000	0-0	.000	0-0	.000	0	1	1	3.3	5	0	1	1	2	4	3.8
Notre Dame	01/31/2024		09:07	1-2	.500	0-0	.000	0-0	.000	3	2	5	3.3	0	1	1	0	0	2	3.7
at Clemson	02/03/2024		11:34	1-2	.500	0-0	.000	0-0	.000	2	0	2	3.3	2	0	0	0	0	2	3.6
Miami (FL)	02/05/2024		22:25	3-7	.429	0-0	.000	0-0	.000	0	2	2	3.2	3	0	0	2	1	6	3.7
at Florida St.	02/10/2024		24:25	2-4	.500	0-0	.000	0-0	.000	3	2	5	3.3	1	0	0	0	0	4	3.8
Pittsburgh	02/13/2024		13:07	2-3	.667	0-0	.000	0-0	.000	0	1	1	3.2	1	1	1	1	1	4	3.8
Wake Forest	02/17/2024		20:36	3-7	.429	0-0	.000	0-3	.000	4	3	7	3.3	2	0	1	2	0	6	3.8
Totals		5	393:06	39-88	.443	0-0	.000	22-42	.524	38	49	87	3.3	45	11	15	21	13	100	3.8



1 DANTE HARRIS

R-Jr. • G • 6-0 • 171 • Washington, D.C. • Georgetown

2023-24 SEASON

- Scored seven points along with three assists in UVA debut vs. Tarleton State (11/6/23)
- Recorded six points and two assists vs. Florida (11/10/23)
- Totaled five rebounds, three assists, two steals and two blocked shots vs. North Carolina A&T (11/14/23)
- Scored six points on a pair of 3-pointers and added four rebounds vs. Texas Southern
- Tallied five points and five assists in return to action vs. Virginia Tech (1/17/24) after missing 10 games with an ankle injury

 Netted four points in road win at Georgia Tech (1/20/24)

 Tallied four points and three assists vs. Notre Dame (1/31/24)

- Dished out three assists vs. Miami (2/5/24)
- Recorded two points and four assists at Florida State (2/10/24)

CAREER STATS/HIGHLIGHTS

				Field G	oals	3-Poir	nt	F-Thre	ows		Rebo	unds							Sco	ring
SEASON	TEAM	GP-GS	MIN/AVG	FG-FGA	FG%	3FG-3FGA	3FG%	FT-FTA	FT%	OFF	DEF	TOT	AVG	PF-FO	Α	TO	BLK	STL	PTS	AVG
2020-21	GTown	26-21	789/30.4	76-218	.349	20-77	.260	35-39	.897	15	74	89	3.4	41-0	82	59	1	30	207	8.0
2021-22	GTown	29-29	934/32.2	130-347	.375	28-102	.275	56-75	.747	13	91	104	3.6	53-1	118	74	2	44	344	11.9
2023-24			237/14.8	14-52	.269	2-13	.154	8-16	.500	2	29	31	1.9	22-0	30	13	5	10	38	2.4
TOTAL FO	OR UVa	16-1	237/14.8	14-52	.269	2-13	.154	8-16	.500	2	29	31	1.9	22-0	30	13	5	10	38	2.4
тот	AL	71-51	1960/27.6	220-617	.357	50-192	.260	99-130	.762	30	194	224	3.2	116-1	230	146	8	84	589	8.3

Single Came Highs

Siligle Gaille rights		
Statistic	Value	
Points	23	at Creighton 02/14/22, vs UConn 02/27/22
Rebounds	9	vs St. John's (NY) 02/03/22
Assists	8	vs Seton Hall 02/20/21, at DePaul 02/09/22
Steals	5	vs Marquette 03/10/21
Blocks	2	vs N.C. A&T 11/14/23
FG Made	9	at Creighton 02/14/22
FG Attempts	24	at Creighton 02/14/22
3FG Made	3	4 times
3FG Attempts	7	vs Villanova 01/22/22
FT Made	9	vs Marquette 01/07/22
FT Attempts	10	vs Marquette 01/07/22

2023-24 HARRIS GAME-BY-GAME

				Tota	al	3-Point	ers	Free th	rows		Reboi	unds	5							
Opponent	Date	GS	MIN	FG-FGA	PCT	3FG-3FGA	PCT	FT-FTA	PCT	OFF	DEF	тот	AVG	PF	A	то	BLK	STL	PTS	AVG
Tarleton St.	11/06/2023		23:31	1-3	.333	0-0	.000	5-8	.625	1	2	3	3.0	3	1	0	0	1	7	7.0
vs Florida	11/10/2023		15:17	3-5	.600	0-1	.000	0-0	.000	0	0	0	1.5	1	2	0	0	2	6	6.5
N.C. A&T	11/14/2023		25:09	0-2	.000	0-0	.000	2-4	.500	0	5	5	2.7	2	3	3	2	2	2	5.0
Texas Southern	11/16/2023	*	27:03	2-6	.333	2-2	1.000	0-0	.000	0	4	4	3.0	2	2	2	0	1	6	5.3
vs Wisconsin	11/20/2023		17:21	0-3	.000	0-1	.000	0-0	.000	0	1	1	2.6	1	0	2	0	0	0	4.2
vs West Virginia	11/22/2023		08:35	0-1	.000	0-1	.000	0-0	.000	0	2	2	2.5	1	0	0	0	0	0	3.5
Virginia Tech	01/17/2024		16:57	2-5	.400	0-2	.000	1-3	.333	0	2	2	2.4	3	5	0	1	1	5	3.7
at Georgia Tech	01/20/2024		10:48	2-6	.333	0-2	.000	0-0	.000	0	1	1	2.3	0	0	0	0	0	4	3.8
NC State	01/24/2024		19:30	0-5	.000	0-1	.000	0-0	.000	0	3	3	2.3	2	2	1	0	0	0	3.3
at Louisville	01/27/2024		08:39	0-2	.000	0-0	.000	0-0	.000	0	1	1	2.2	1	2	1	0	0	0	3.0
Notre Dame	01/31/2024		12:36	2-4	.500	0-1	.000	0-0	.000	0	0	0	2.0	1	3	0	1	0	4	3.1
at Clemson	02/03/2024		05:33	0-1	.000	0-0	.000	0-1	.000	0	1	1	1.9	0	1	0	0	0	0	2.8
Miami (FL)	02/05/2024		13:52	0-1	.000	0-0	.000	0-0	.000	0	2	2	1.9	1	3	0	1	1	0	2.6
at Florida St.	02/10/2024		10:29	1-4	.250	0-2	.000	0-0	.000	1	2	3	2.0	1	4	2	0	0	2	2.6
Pittsburgh	02/13/2024		10:00	0-2	.000	0-0	.000	0-0	.000	0	2	2	2.0	0	2	0	0	1	0	2.4
Wake Forest	02/17/2024		11:46	1-2	.500	0-0	.000	0-0	.000	0	1	1	1.9	3	0	2	0	1	2	2.4
Totals		1	237:07	14-52	.269	2-13	.154	8-16	.500	2	29	31	1.9	22	30	13	5	10	38	2.4



2 REECE BEEKMAN

Sr. • G • 6-3 • 194 • Milwaukee, Wis. • Scotlandville Magnet (La.)

2023-24 SEASON

- Preseason All-ACC First Team
- Naismith Trophy Preseason 50 Watch List
- John R. Wooden Award Preseason Top-50 Watch List
- Fort Myers Tip-Off All-Tournament Team
- ACC Player of the Week (Jan. 22)
- Naismith Men's Defensive Player of the Year Watch List
- Tallied game-high 16 points, seven assists and three steals vs. Tarleton State (11/6/23)
- Registered 13 points, five assists and three steals vs. Florida (11/10/23)
- Scored eight points and added a career-high three blocked shots and four steals vs. Texas Southern (11/16/23)
- Scored team-high 17 points along with seven assists and two steals vs. Wisconsin (11/20/23)
- Tallied 12 points, four rebounds, five assists and four steals vs. West Virginia (11/22/23)
- Recorded 12 points, five assists, three steals and two blocks vs. No. 14 Texas A&M (11/29/23)
- Scored 13 points along with eight assists vs. Syracuse (12/2/23)
- Scored a career-high 21 points with six rebounds and five assists vs. Northeastern (12/16/23)
- Led Virginia with 13 points at No. 23 Memphis (12/19/23)
- Registered 17 points, seven assists and two blocked shots vs. Morgan State (12/27/23)
- Netted 15 points along with four assists at Notre Dame (12/30/23)
- Scored 11 points and had eight assists vs. Louisville (1/3/24)
- Scored 12 points along with 10 assists at NC State (1/6/24)
- Tallied 16 points, four assists and four steals vs. Virginia Tech (1/17/24)
- Recorded 19 points and matched a career high with 11 assists for fourth career double-double at Georgia Tech (1/20/24)
- Scored nine points along with nine assists and five steals at Louisville (1/27/24)
- Tied a career best with 21 points & added six assists & four steals vs. Notre Dame (1/31/24)
- Surpassed 1,000 career points with 14 at Clemson (2/3/24)
- Netted 16 points along with seven assists vs. Miami (2/5/24)
- Tied a career high with 21 points and added five assists at Florida State (2/10/24)
- Tallied 19 points, six rebounds and five assists vs. Pitt (2/13/24)
- Scored a game-high 20 points along with six rebounds vs. Wake Forest (2/17/24)

CAREER STATS/HIGHLIGHTS

				Field G	oals	3-Poi	nt	F-Thro	ws		Rebo	unds							Scor	ring
SEASON	TEAM	GP-GS	MIN/AVG	FG-FGA	FG%	3FG-3FGA	3FG%	FT-FTA	FT%	OFF	DEF	TOT	AVG	PF-FO	Α	то	BLK	STL	PTS	AVG
2020-21	UVa	25-20	733/29.3	42-110	.382	9-37	.243	25-33	.758	5	66	71	2.8	37-0	75	29	10	30	118	4.7
2021-22	UVa	35-35	1228/35.1	115-256	.449	22-65	.338	35-46	.761	15	121	136	3.9	62-2	181	50	25	73	287	8.2
2022-23	UVa	32-32	1044/32.6	104-257	.405	27-77	.351	69-87	.793	17	80	97	3.0	51-0	168	50	17	57	304	9.5
2023-24	UVa	26-26	824/31.7	139-303	.459	24-77	.312	67-90	.744	9	74	83	3.2	34-0	155	52	13	59	369	14.2
TOTA	AL	118-113	3830/32.5	400-926	.432	82-256	.320	196-256	.766	46	341	387	3.3	184-2	579	181	65	219	1078	9.1

Single Game Highs

Jingle Game mg	,,,,	
Statistic	Value	
Points	21	vs Northeastern 12/16/23, vs Notre Dame 01/31/24, at Florida St. 02/10/24
Rebounds	12	at Louisville 03/05/22
Assists	11	vs Louisville 01/24/22, vs Louisville 03/04/23, at Georgia Tech 01/20/24
Steals	6	vs Navy 11/09/21
Blocks	3	vs Texas Southern 11/16/23
FG Made	9	vs Northeastern 12/16/23, vs Wake Forest 02/17/24
FG Attempts	18	vs Northeastern 12/16/23
3FG Made	4	vs Notre Dame 01/31/24
3FG Attempts	7	vs Notre Dame 01/31/24
FT Made	7	at Florida St. 02/10/24
FT Attempts	11	at Florida St. 02/10/24

2023-24 BEEKMAN GAME-BY-GAME

				Tota	I	3-Point	ers	Free t	nrows		Rebo	unds	5							
Opponent	Date	GS	MIN	FG-FGA	PCT	3FG-3FGA	PCT	FT-FTA	PCT	OFF	DEF	тот	AVG	PF	Α	то	BLK	STL	PTS	AVG
Tarleton St.	11/06/2023	*	27:27	5-9	.556	0-3	.000	6-7	.857	0	4	4	4.0	2	7	0	1	3	16	16.0
vs Florida	11/10/2023	*	33:40	5-13	.385	2-4	.500	1-4	.250	1	2	3	3.5	1	5	1	1	3	13	14.5
N.C. A&T	11/14/2023	*	20:52	2-9	.222	1-3	.333	0-0	.000	0	4	4	3.7	0	7	0	0	1	5	11.3
Texas Southern	11/16/2023	*	27:22	4-11	.364	0-4	.000	0-0	.000	0	3	3	3.5	3	4	3	3	4	8	10.5
vs Wisconsin	11/20/2023	*	34:05	6-12	.500	2-3	.667	3-3	1.000	1	3	4	3.6	1	7	2	0	2	17	11.8
vs West Virginia	11/22/2023	*	35:37	5-11	.455	1-4	.250	1-2	.500	0	4	4	3.7	0	5	4	0	4	12	11.8
Texas A&M	11/29/2023	*	34:30	4-8	.500	0-1	.000	4-4	1.000	0	1	1	3.3	2	5	1	2	3	12	11.9
Syracuse	12/02/2023	*	25:49	5-7	.714	1-1	1.000	2-2	1.000	0	1	1	3.0	0	8	0	1	1	13	12.0
N.C. Central	12/05/2023	*	19:48	3-7	.429	0-2	.000	2-2	1.000	0	4	4	3.1	0	4	0	0	4	8	11.6
Northeastern	12/16/2023	*	33:45	9-18	.500	0-2	.000	3-4	.750	2	4	6	3.4	1	5	1	0	2	21	12.5
at Memphis	12/19/2023	*	33:08	5-8	.625	2-3	.667	1-1	1.000	0	5	5	3.5	2	4	5	0	1	13	12.5
Morgan St.	12/27/2023	*	29:40	8-12	.667	1-3	.333	0-1	.000	0	2	2	3.4	0	7	1	2	1	17	12.9
at Notre Dame	12/30/2023	*	33:35	5-15	.333	0-4	.000	5-8	.625	1	2	3	3.4	1	4	5	0	0	15	13.1
Louisville	01/03/2024	*	30:46	4-7	.571	1-3	.333	2-3	.667	0	1	1	3.2	1	8	2	0	3	11	12.9
at NC State	01/06/2024	*	33:04	4-7	.571	0-0	.000	4-4	1.000	0	2	2	3.1	2	10	1	0	1	12	12.9
at Wake Forest	01/13/2024	*	30:25	3-12	.250	2-5	.400	2-2	1.000	0	2	2	3.1	3	4	1	0	1	10	12.7
Virginia Tech	01/17/2024	*	37:48	6-13	.462	2-3	.667	2-3	.667	0	4	4	3.1	0	4	4	0	4	16	12.9
at Georgia Tech	01/20/2024	*	33:27	7-16	.438	2-6	.333	3-3	1.000	0	6	6	3.3	1	11	3	0	2	19	13.2
NC State	01/24/2024	*	39:46	4-12	.333	0-1	.000	3-5	.600	2	2	4	3.3	1	6	3	1	3	11	13.1
at Louisville	01/27/2024	*	30:15	3-9	.333	0-3	.000	3-4	.750	0	0	0	3.2	2	9	2	1	5	9	12.9
Notre Dame	01/31/2024	*	33:33	7-13	.538	4-7	.571	3-4	.750	0	0	0	3.0	1	6	5	0	4	21	13.3
at Clemson	02/03/2024	*	35:36	5-17	.294	0-4	.000	4-4	1.000	0	0	0	2.9	0	4	0	0	3	14	13.3
Miami (FL)	02/05/2024	*	26:39	6-11	.545	1-1	1.000	3-4	.750	0	4	4	2.9	2	7	1	1	0	16	13.4
at Florida St.	02/10/2024	*	36:14	7-16	.438	0-3	.000	7-11	.636	1	3	4	3.0	4	5	3	0	2	21	13.8
Pittsburgh	02/13/2024	*	33:25	8-14	.571	0-1	.000	3-4	.750	0	6	6	3.1	3	5	2	0	1	19	14.0
Wake Forest	02/17/2024	*	33:25	9-16	.563	2-3	.667	0-1	.000	1	5	6	3.2	1	4	2	0	1	20	14.2
Totals		26	823:41	139-303	.459	24-77	.312	67-90	.744	9	74	83	3.2	34	155	52	13	59	369	14.2



4 ANDREW ROHDE

So. • G • 6-6 • 202 • Milwaukee, Wis. • St. Thomas (Minn.)

2023-24 SEASON

- Tallied six points and three assists in UVA debut vs. Tarleton State (11/6/23)
- Recorded seven points, two rebounds, two assists and two steals vs. Florida (11/10/23)
- Totaled six points, five assists and three rebounds vs. North Carolina A&T (11/14/23)
- Recorded six points, three rebounds and three steals vs. Texas Southern (11/16/23)
- Totaled 13 points, six rebounds and three assists vs. No. 14 Texas A&M (11/29/23)
- Scored 10 points and added four assists and three rebounds vs. Syracuse (12/2/23) Dished out six assists vs. NCCU (12/5/23) and Northeastern (12/16/23)
- Collected 10 points, five rebounds, four assists and three steals vs. Morgan State (12/27/23) Scored eight points vs. Louisville (1/3/24)
- Netted six points at Wake Forest (1/13/24)
- Tallied five points, four assists and no turnovers at Georgia Tech (1/20/24)
- Scored seven points and added three steals at Louisville (1/27/24)
- Recorded eight points, four assists and one steal at Florida State (2/10/24) Handed out a team-high six assists vs. Pitt (2/13/24)
- Tallied three points and four assists vs. Wake Forest (2/17/24)

CAREER STATS/HIGHLIGHTS


				Field G	oals	3-Poi	nt	F-Thro	ws		Rebo	unds							Sco	ring
SEASON	TEAM	GP-GS	MIN/AVG	FG-FGA	FG%	3FG-3FGA	3FG%	FT-FTA	FT%	OFF	DEF	TOT	AVG	PF-FO	Α	то	BLK	STL	PTS	AVG
2022-23	UST	31-31	1019/32.9	189-422	.448	56-175	.320	97-119	.815	25	91	116	3.7	67-0	113	69	3	52	531	17.1
2023-24	UVa	26-25	698/26.8	47-153	.307	24-85	.282	6-14	.429	1	50	51	2.0	22-0	80	29	2	15	124	4.8
TOTAL FO	R UVa	26-25	698/26.8	47-153	.307	24-85	.282	6-14	.429	1	50	51	2.0	22-0	80	29	2	15	124	4.8
TOTA	AL	57-56	1717/30.1	236-575	.410	80-260	.308	103-133	.774	26	141	167	2.9	89-0	193	98	5	67	655	11.5

Single Game Highs

Single Game ing		
Statistic	Value	
Points	27	at North Dakota 02/25/23
Rebounds	9	at Montana St. 12/08/22
Assists	8	vs Merrimack 11/19/22, vs Omaha 01/07/23, vs South Dakota St. 01/26/23
Steals	5	at North Dakota St. 02/23/23
Blocks	1	5 times
FG Made	11	at North Dakota 02/25/23
FG Attempts	22	vs Oral Roberts 03/06/23
3FG Made	4	4 times
3FG Attempts	9	at South Dakota 12/29/22, vs South Dakota 01/28/23, vs Oral Roberts 03/06/23
FT Made	10	at Omaha 02/02/23
FT Attempts	10	at South Dakota 12/29/22, vs Omaha 01/07/23, at Omaha 02/02/23

2023-24 ROHDE GAME-BY-GAME

				Tota	al	3-Point	ers	Free th	irows		Rebo	unds	5							
Opponent	Date	GS	MIN	FG-FGA	PCT	3FG-3FGA	PCT	FT-FTA	PCT	OFF	DEF	тот	AVG	PF	Α	то	BLK	STL	PTS	AVG
Tarleton St.	11/06/2023	*	25:56	2-8	.250	2-5	.400	0-0	.000	0	3	3	3.0	0	1	2	0	0	6	6.0
vs Florida	11/10/2023	*	35:39	3-6	.500	1-3	.333	0-0	.000	1	1	2	2.5	1	2	1	0	2	7	6.5
N.C. A&T	11/14/2023	*	23:14	3-7	.429	0-3	.000	0-0	.000	0	3	3	2.7	0	5	2	0	0	6	6.3
Texas Southern	11/16/2023	*	28:34	2-5	.400	1-1	1.000	1-2	.500	0	3	3	2.8	0	3	3	0	1	6	6.3
vs Wisconsin	11/20/2023	*	30:01	2-6	.333	1-3	.333	0-0	.000	0	2	2	2.6	1	3	0	0	0	5	6.0
vs West Virginia	11/22/2023	*	28:30	2-4	.500	0-1	.000	2-4	.500	0	1	1	2.3	0	1	0	0	0	6	6.0
Texas A&M	11/29/2023	*	37:06	5-14	.357	3-8	.375	0-0	.000	0	6	6	2.9	2	3	3	0	0	13	7.0
Syracuse	12/02/2023	*	30:54	4-8	.500	2-4	.500	0-0	.000	0	3	3	2.9	0	4	1	0	1	10	7.4
N.C. Central	12/05/2023	*	21:52	1-4	.250	1-3	.333	0-2	.000	0	1	1	2.7	0	6	1	1	0	3	6.9
Northeastern	12/16/2023	*	31:28	0-5	.000	0-3	.000	0-1	.000	0	2	2	2.6	1	6	0	0	0	0	6.2
at Memphis	12/19/2023	*	22:21	0-5	.000	0-4	.000	0-0	.000	0	2	2	2.5	3	4	1	0	1	0	5.6
Morgan St.	12/27/2023	*	30:36	4-8	.500	2-5	.400	0-0	.000	0	5	5	2.8	0	4	1	0	3	10	6.0
at Notre Dame	12/30/2023	*	29:31	2-8	.250	1-4	.250	0-1	.000	0	2	2	2.7	1	1	0	0	0	5	5.9
Louisville	01/03/2024	*	30:33	3-9	.333	2-6	.333	0-0	.000	0	2	2	2.6	2	2	0	0	0	8	6.1
at NC State	01/06/2024	*	30:59	1-6	.167	0-3	.000	0-0	.000	0	3	3	2.7	0	2	3	0	0	2	5.8
at Wake Forest	01/13/2024		30:41	3-7	.429	0-3	.000	0-0	.000	0	1	1	2.6	2	2	1	0	1	6	5.8
Virginia Tech	01/17/2024	*	24:59	0-4	.000	0-3	.000	0-0	.000	0	2	2	2.5	1	3	0	0	1	0	5.5
at Georgia Tech	01/20/2024	*	31:05	2-6	.333	1-3	.333	0-0	.000	0	0	0	2.4	2	4	0	0	1	5	5.4
NC State	01/24/2024	*	11:55	0-2	.000	0-2	.000	0-0	.000	0	1	1	2.3	1	0	2	0	0	0	5.2
at Louisville	01/27/2024	*	28:28	2-6	.333	2-4	.500	1-2	.500	0	2	2	2.3	0	4	4	0	3	7	5.3
Notre Dame	01/31/2024	*	12:29	0-3	.000	0-2	.000	0-0	.000	0	0	0	2.2	0	3	0	0	0	0	5.0
at Clemson	02/03/2024	*	20:30	1-3	.333	1-2	.500	0-0	.000	0	1	1	2.1	0	1	2	0	0	3	4.9
Miami (FL)	02/05/2024	*	15:44	1-4	.250	0-2	.000	0-0	.000	0	1	1	2.1	1	2	1	0	0	2	4.8
at Florida St.	02/10/2024	*	31:46	2-5	.400	2-3	.667	2-2	1.000	0	1	1	2.0	3	4	1	0	1	8	4.9
Pittsburgh	02/13/2024	*	26:19	1-4	.250	1-2	.500	0-0	.000	0	0	0	2.0	1	6	0	0	0	3	4.8
Wake Forest	02/17/2024	*	26:50	1-6	.167	1-3	.333	0-0	.000	0	2	2	2.0	0	4	0	1	0	3	4.8
Totals		25	697:59	47-153	.307	24-85	.282	6-14	.429	1	50	51	2.0	22	80	29	2	15	124	4.8



10 TAINE MURRAY

Jr. • G • 6-5 • 208 • Auckland, N.Z. • Rosmini College

2023-24 SEASON

- Scored five points off the bench vs. Tarleton State (11/6/23)
- Netted seven points, one assist and one blocked shot
- vs. North Carolina A&T (11/14/23)

 Tallied four points and three rebounds vs. Texas Southern (11/16/23)
- Scored seven points and had two rebounds vs. Syracuse (12/2/23)
- Netted three points and two assists vs. Morgan State (12/27/23)

- Netted tiffee points and two assists vs. Morgan state (12/27/25)
 Scored 12 points (5-6 FG) vs. Louisville (1/3/24)
 Drilled a 3-pointe at Wake Forest (1/13/24)
 Contributed 11 points (3-4 FGs, 2-2 3FGs, 3-4 FTs) vs. NC State (1/24/24)
 Scored four points along with a career-best four assists vs. Notre Dame (1/31/24)
- Scored three points and tied a career high with four assists vs. Miami (2/5/24)
- Recorded three points and one blocked shot at Florida State (2/10/24)

CAREER STATS/HIGHLIGHTS

				Field G	oals	3-Poi	nt	F-Thr	ows		Rebo	und	5						Sco	ring
SEASON	TEAM	GP-GS	MIN/AVG	FG-FGA	FG%	3FG-3FGA	3FG%	FT-FTA	FT%	OFF	DEF	тот	AVG	PF-FO	Α	то	BLK	STL	PTS	AVG
2021-22	UVa	19-0	143/7.5	13-33	.394	8-23	.348	4-8	.500	6	11	17	0.9	14-0	2	4	1	2	38	2.0
2022-23	UVa	13-0	93/7.2	6-19	.316	2-12	.167	4-6	.667	0	12	12	0.9	5-0	3	3	2	0	18	1.4
2023-24	UVa	25-0	313/12.5	25-48	.521	12-26	.462	11-18	.611	3	29	32	1.3	18-0	23	7	4	5	73	2.9
TOTA	٩L	57-0	550/9.6	44-100	.440	22-61	.361	19-32	.594	9	52	61	1.1	37-0	28	14	7	7	129	2.3

Single Game Highs

omgre came mgm		
Statistic	Value	
Points	14	vs Iowa 11/29/21
Rebounds	4	vs UMES 11/25/22, vs N.C. Central 12/05/23, at NC State 01/06/24
Assists	4	vs Notre Dame 01/31/24, vs Miami (FL) 02/05/24
Steals	1	7 times
Blocks	1	7 times
FG Made	5	vs Iowa 11/29/21, vs Louisville 01/03/24
FG Attempts	7	vs lowa 11/29/21
3FG Made	4	vs Iowa 11/29/21
3FG Attempts	6	vs Iowa 11/29/21
FT Made	3	vs NC State 01/24/24
FT Attempts	4	vs NC State 01/24/24

2023-24 MURRAY GAME-BY-GAME

				Tot	al	3-Point	ers	Free th	nrows		Rebo	unds	5							
Opponent	Date	GS	MIN	FG-FGA	PCT	3FG-3FGA	PCT	FT-FTA	PCT	OFF	DEF	тот	AVG	PF	Α	то	BLK	STL	PTS	AVG
Tarleton St.	11/06/2023		10:57	2-2	1.000	0-0	.000	1-2	.500	0	1	1	1.0	2	0	1	0	0	5	5.0
N.C. A&T	11/14/2023		22:35	2-4	.500	1-2	.500	2-2	1.000	0	0	0	0.5	1	1	0	1	0	7	6.0
Texas Southern	11/16/2023		20:52	1-2	.500	1-2	.500	1-2	.500	0	3	3	1.3	1	0	2	0	0	4	5.3
vs Wisconsin	11/20/2023		05:59	0-2	.000	0-1	.000	0-0	.000	0	0	0	1.0	0	0	0	0	0	0	4.0
vs West Virginia	11/22/2023		05:00	0-0	.000	0-0	.000	0-0	.000	0	0	0	0.8	0	0	0	0	0	0	3.2
Texas A&M	11/29/2023		05:23	0-1	.000	0-0	.000	0-0	.000	0	1	1	0.8	0	1	0	0	0	0	2.7
Syracuse	12/02/2023		11:58	2-3	.667	2-3	.667	1-2	.500	1	1	2	1.0	0	0	1	0	1	7	3.3
N.C. Central	12/05/2023		16:43	0-0	.000	0-0	.000	0-0	.000	0	4	4	1.4	2	1	1	0	0	0	2.9
Northeastern	12/16/2023		03:16	0-0	.000	0-0	.000	0-0	.000	0	0	0	1.2	0	0	0	0	0	0	2.6
at Memphis	12/19/2023		18:00	0-2	.000	0-2	.000	0-0	.000	0	2	2	1.3	2	3	1	0	0	0	2.3
Morgan St.	12/27/2023		16:27	1-4	.250	1-4	.250	0-0	.000	0	1	1	1.3	1	2	0	0	1	3	2.4
at Notre Dame	12/30/2023		14:06	1-1	1.000	0-0	.000	0-2	.000	1	0	1	1.3	1	0	0	0	0	2	2.3
Louisville	01/03/2024		18:15	5-6	.833	2-3	.667	0-0	.000	0	0	0	1.2	0	2	0	0	1	12	3.1
at NC State	01/06/2024		17:47	0-2	.000	0-0	.000	0-0	.000	1	3	4	1.4	0	1	0	0	1	0	2.9
at Wake Forest	01/13/2024		09:11	1-1	1.000	1-1	1.000	0-0	.000	0	1	1	1.3	1	1	0	0	0	3	2.9
Virginia Tech	01/17/2024		02:34	0-1	.000	0-0	.000	0-0	.000	0	0	0	1.3	0	0	0	0	0	0	2.7
at Georgia Tech	01/20/2024		02:54	1-1	1.000	0-0	.000	0-0	.000	0	0	0	1.2	0	0	0	0	0	2	2.6
NC State	01/24/2024		18:36	3-4	.750	2-2	1.000	3-4	.750	0	2	2	1.2	0	1	0	0	0	11	3.1
at Louisville	01/27/2024		17:27	1-2	.500	0-1	.000	0-0	.000	0	2	2	1.3	1	1	0	1	0	2	3.1
Notre Dame	01/31/2024		20:03	2-6	.333	0-2	.000	0-0	.000	0	1	1	1.3	1	4	1	1	0	4	3.1
at Clemson	02/03/2024		08:47	0-0	.000	0-0	.000	2-2	1.000	0	2	2	1.3	1	1	0	0	0	2	3.0
Miami (FL)	02/05/2024		19:12	1-1	1.000	1-1	1.000	0-0	.000	0	3	3	1.4	0	4	0	0	1	3	3.0
at Florida St.	02/10/2024		09:18	1-1	1.000	1-1	1.000	0-0	.000	0	0	0	1.3	2	0	0	1	0	3	3.0
Pittsburgh	02/13/2024		13:20	1-2	.500	0-1	.000	1-2	.500	0	1	1	1.3	2	0	0	0	0	3	3.0
Wake Forest	02/17/2024		04:43	0-0	.000	0-0	.000	0-0	.000	0	1	1	1.3	0	0	0	0	0	0	2.9
Totals		0	313:24	25-48	.521	12-26	.462	11-18	.611	3	29	32	1.3	18	23	7	4	5	73	2.9



1 ISAAC MCKNEELY

So. • G • 6-4 • 188 • Poca, W.Va. • Poca

2023-24 SEASON

- Scored 15 points and made four 3-pointers vs. Tarleton State (11/6/23)
- · Scored nine points and matched career high with six rebounds vs. Florida (11/10/23)
- Had eight points before leaving with ankle injury vs. North Carolina A&T (11/14/23)
- Missed the Texas Southern game (11/16/23) with an ankle injury
- Scored nine points vs. Wisconsin (11/20/23)
- Tallied eight points and five rebounds vs. West Virginia (11/22/23)
- Scored 10 points vs. No. 14 Texas A&M (11/29/23)
- Netted (22) on a career-high six 3-pointers vs. Syracuse (12/2/23)
 Collected 22 points and tied a career best with six 3-pointers vs. NCCU (12/5/23)
- Scored 18 points (7-11 FG) vs. Louisville (1/3/24)
- Scored 18 points (4-7 3FG) at NC State (1/6/24)
- Tied a career high with six 3-pointers en route to 20 points at Georgia Tech (1/20/24)
- Scored 10 points vs. NC State (1/24/24)
- Netted nine points on a trio of 3-pointers at Louisville (1/27/24)
- Scored 11 points (3-5 3FG) vs. Notre Dame (1/31/24)
- Converted four-point play en route to 14 points at Clemson (2/3/24)
- Scored nine points along with six rebounds and four assists vs. Miami (2/5/24)
- Scored a career-high 29 points (8-12 FG, 5-7 3FG, 8-9 FT) at Florida State (2/10/24)
- Chipped in 15 points vs. Pitt (2/13/24)
- Netted 12 points vs. Wake Forest (2/17/24)

CAREER STATS/HIGHLIGHTS

				Field G	oals	3-Poi	nt	F-Thr	ows		Rebo	unds							Sco	ring
SEASON	TEAM	GP-GS	MIN/AVG	FG-FGA	FG%	3FG-3FGA	3FG%	FT-FTA	FT%	OFF	DEF	TOT	AVG	PF-FO	Α	то	BLK	STL	PTS	AVG
2022-23	UVa	33-1	708/21.5	77-182	.423	51-130	.392	17-24	.708	7	66	73	2.2	44-0	23	21	4	12	222	6.7
2023-24	UVa	25-25	795/31.8	107-251	.426	62-133	.466	35-40	.875	4	74	78	3.1	38-0	43	28	5	16	311	12.4
тот	AL	58-26	1503/25.9	184-433	.425	113-263	.430	52-64	.813	11	140	151	2.6	82-0	66	49	9	28	533	9.2

c:	-1-	Game	Himba
JING	лe	valile	nidiis

omgic dame mg	,	
Statistic	Value	
Points	29	at Florida St. 02/10/24
Rebounds	6	at North Carolina 02/25/23, vs Florida 11/10/23, vs Miami (FL) 02/05/24
Assists	4	vs Tarleton St. 11/06/23, vs Morgan St. 12/27/23, vs Miami (FL) 02/05/24
Steals	2	5 times
Blocks	2	vs NC State 02/07/23, vs Wake Forest 02/17/24
FG Made	8	vs Syracuse 12/02/23, vs N.C. Central 12/05/23, at Florida St. 02/10/24
FG Attempts	16	vs NC State 01/24/24
3FG Made	6	vs Syracuse 12/02/23, vs N.C. Central 12/05/23, at Georgia Tech 01/20/24
3FG Attempts	9	at Georgia Tech 01/20/24, vs NC State 01/24/24
FT Made	8	at Florida St. 02/10/24
FT Attempts	9	at Florida St. 02/10/24

2023-24 MCKNEELY GAME-BY-GAME

				Tota	l	3-Point	ers	Free th	nrows	F	Rebo	unds	5							
Opponent	Date	GS	MIN	FG-FGA	PCT	3FG-3FGA	PCT	FT-FTA	PCT	OFF	DEF	тот	AVG	PF	Α	то	BLK	STL	PTS	AVG
Tarleton St.	11/06/2023	*	28:47	4-8	.500	4-8	.500	3-4	.750	0	4	4	4.0	3	4	3	0	1	15	15.0
vs Florida	11/10/2023	*	35:24	3-10	.300	2-4	.500	1-2	.500	0	6	6	5.0	2	1	1	1	0	9	12.0
N.C. A&T	11/14/2023	*	14:28	3-4	.750	2-2	1.000	0-0	.000	0	1	1	3.7	1	1	0	1	0	8	10.7
vs Wisconsin	11/20/2023	*	32:34	3-7	.429	1-1	1.000	2-2	1.000	0	1	1	3.0	1	0	1	0	1	9	10.3
vs West Virginia	11/22/2023	*	35:39	2-9	.222	2-5	.400	2-2	1.000	0	5	5	3.4	1	2	2	0	1	8	9.8
Texas A&M	11/29/2023	*	31:59	4-11	.364	2-7	.286	0-0	.000	0	1	1	3.0	1	2	1	0	0	10	9.8
Syracuse	12/02/2023	*	26:26	8-11	.727	6-8	.750	0-0	.000	0	5	5	3.3	2	2	0	0	0	22	11.6
N.C. Central	12/05/2023	*	25:57	8-11	.727	6-8	.750	0-0	.000	0	2	2	3.1	0	1	0	1	0	22	12.9
Northeastern	12/16/2023	*	36:44	3-12	.250	2-6	.333	0-0	.000	1	3	4	3.2	2	0	1	0	2	8	12.3
at Memphis	12/19/2023	*	32:05	1-8	.125	0-5	.000	4-4	1.000	0	1	1	3.0	1	2	4	0	0	6	11.7
Morgan St.	12/27/2023	*	25:15	2-7	.286	2-6	.333	0-0	.000	0	2	2	2.9	0	4	0	0	2	6	11.2
at Notre Dame	12/30/2023	*	33:24	2-7	.286	1-3	.333	2-3	.667	0	4	4	3.0	2	2	1	0	2	7	10.8
Louisville	01/03/2024	*	19:25	7-11	.636	4-7	.571	0-0	.000	0	2	2	2.9	4	2	0	0	0	18	11.4
at NC State	01/06/2024	*	31:54	6-13	.462	4-7	.571	2-2	1.000	0	3	3	2.9	2	0	3	0	2	18	11.9
at Wake Forest	01/13/2024	*	35:43	2-10	.200	0-2	.000	4-4	1.000	0	5	5	3.1	2	0	0	0	0	8	11.6
Virginia Tech	01/17/2024	*	34:21	3-8	.375	0-2	.000	2-2	1.000	0	2	2	3.0	1	3	1	0	1	8	11.4
at Georgia Tech	01/20/2024	*	37:30	7-13	.538	6-9	.667	0-0	.000	0	5	5	3.1	1	1	2	0	0	20	11.9
NC State	01/24/2024	*	41:57	4-16	.250	2-9	.222	0-0	.000	0	2	2	3.1	1	2	3	0	0	10	11.8
at Louisville	01/27/2024	*	30:15	3-8	.375	3-4	.750	0-0	.000	0	2	2	3.0	3	1	1	0	1	9	11.6
Notre Dame	01/31/2024	*	33:51	4-10	.400	3-5	.600	0-0	.000	0	2	2	3.0	1	2	0	0	0	11	11.6
at Clemson	02/03/2024	*	33:22	6-15	.400	1-5	.200	1-1	1.000	0	3	3	3.0	2	2	0	0	0	14	11.7
Miami (FL)	02/05/2024	*	30:03	4-9	.444	1-3	.333	0-0	.000	2	4	6	3.1	2	4	0	0	2	9	11.6
at Florida St.	02/10/2024	*	34:21	8-12	.667	5-7	.714	8-9	.889	1	4	5	3.2	0	2	2	0	0	29	12.3
Pittsburgh	02/13/2024	*	36:56	5-9	.556	2-6	.333	3-3	1.000	0	3	3	3.2	2	3	1	0	0	15	12.5
Wake Forest	02/17/2024	*	36:10	5-12	.417	1-4	.250	1-2	.500	0	2	2	3.1	1	0	1	2	1	12	12.4
Totals		25	794:30	107-251	.426	62-133	.466	35-40	.875	4	74	78	3.1	38	43	28	5	16	311	12.4



12 ELIJAH GERTRUDE

Fr. • G • 6-4 • 185 • Jersey City, N.J. • Hudson Regional Catholic

2023-24 SEASON

- Made his collegiate debut vs. No. 14 Texas A&M
 Scored six points and had two steals vs. Syracuse (12/2/23)
- Scored season-high 13 points vs. NCCU (12/5/23)
 Tallied five points and five rebounds vs. Northeastern
- (12/16/23)
 Scored four points and blocked two shots vs. Morgan State (12/27/23)
- Tallied six points, three rebounds and two steals at Notre Dame (12/30/23)
- Scored two points at Louisville (1/27/24)
- Contributed two points and two rebounds vs. Miami (2/5/24)

CAREER STATS/HIGHLIGHTS

				Field G	ioals	3-Poir	nt	F-Thr	ows	1	Rebo	und	5						Sco	oring
SEASON TE	AM	GP-GS	MIN/AVG	FG-FGA	FG%	3FG-3FGA	3FG%	FT-FTA	FT%	OFF	DEF	тот	AVG	PF-FO	Α	то	BLK	STL	PTS	AVG
2023-24 U\	Va	12-0	118/9.8	17-43	.395	1-12	.083	7-10	.700	1	14	15	1.3	14-0	5	10	7	8	42	3.5
TOTAL		12-0	118/9.8	17-43	.395	1-12	.083	7-10	.700	1	14	15	1.3	14-0	5	10	7	8	42	3.5

Single Game Highs

Jiligie Gaille Highs	,	
Statistic	Value	
Points	13	vs N.C. Central 12/05/23
Rebounds	5	vs Northeastern 12/16/23
Assists	1	5 times
Steals	2	4 times
Blocks	2	vs Morgan St. 12/27/23
FG Made	6	vs N.C. Central 12/05/23
FG Attempts	11	vs N.C. Central 12/05/23
3FG Made	1	vs N.C. Central 12/05/23
3FG Attempts	5	vs N.C. Central 12/05/23
FT Made	3	vs Northeastern 12/16/23
FT Attempts	5	vs Northeastern 12/16/23

2023-24 GERTRUDE GAME-BY-GAME

				Tota	al	3-Pointe	ers	Free th	nrows		Rebo	und	5							
Opponent	Date	GS	MIN	FG-FGA	PCT	3FG-3FGA	PCT	FT-FTA	PCT	OFF	DEF	тот	AVG	PF	Α	то	BLK	STL	PTS	AVG
Texas A&M	11/29/2023		07:37	0-1	.000	0-1	.000	0-0	.000	0	1	1	1.0	1	0	0	1	0	0	0.0
Syracuse	12/02/2023		18:04	2-5	.400	0-1	.000	2-2	1.000	0	1	1	1.0	1	1	3	1	2	6	3.0
N.C. Central	12/05/2023		16:46	6-11	.545	1-5	.200	0-0	.000	0	0	0	0.7	4	1	0	0	0	13	6.3
Northeastern	12/16/2023		14:47	1-3	.333	0-0	.000	3-5	.600	0	5	5	1.8	1	0	0	1	2	5	6.0
at Memphis	12/19/2023		11:22	2-5	.400	0-1	.000	0-1	.000	0	1	1	1.6	2	0	3	0	2	4	5.6
Morgan St.	12/27/2023		12:52	2-3	.667	0-0	.000	0-0	.000	1	0	1	1.5	2	1	0	2	0	4	5.3
at Notre Dame	12/30/2023		10:34	2-4	.500	0-0	.000	2-2	1.000	0	3	3	1.7	0	0	2	0	2	6	5.4
Louisville	01/03/2024		07:06	0-3	.000	0-2	.000	0-0	.000	0	0	0	1.5	1	1	0	0	0	0	4.8
at NC State	01/06/2024		07:32	0-2	.000	0-1	.000	0-0	.000	0	1	1	1.4	1	0	0	1	0	0	4.2
at Wake Forest	01/13/2024		02:26	0-1	.000	0-0	.000	0-0	.000	0	0	0	1.3	0	1	1	0	0	0	3.8
at Louisville	01/27/2024		04:56	1-3	.333	0-1	.000	0-0	.000	0	0	0	1.2	0	0	0	0	0	2	3.6
Miami (FL)	02/05/2024		03:40	1-2	.500	0-0	.000	0-0	.000	0	2	2	1.3	1	0	1	1	0	2	3.5
Totals		0	117:42	17-43	.395	1-12	.083	7-10	.700	1	14	15	1.3	14	5	10	7	8	42	3.5



13 RYAN DUNN

So. • G • 6-8 • 216 • Freeport, N.Y. • Perkiomen School

2023-24 SEASON

- Nasmith Men's Defensive Player of the Year Watch List Collected nine points, seven rebounds, two blocks and one steal vs. Tarleton State (11/6/23)
- Tallied six points, eight rebounds along with school record-tying seven steals vs. Florida (11/10/23)
- Netted 13 points, 11 rebounds, three blocked shots

and two steals vs. North Carolina A&T (11/14/23)

- Scored 15 points along with career highs in free throws (8) and free throws attempted (9), and four blocked shots and three steals vs. Texas Southern (11/16/23)
- Had six points, six rebounds, two steals and five blocked shots vs. Wisconsin (11/20/23)
- Tallied 13 points, five rebounds, two steals and one blocked shot vs. West Virginia (11/22/23) • Tallied 12 points, five rebounds, five blocked shots and three steals vs. No. 14 Texas A&M
- Totaled 11 points, 11 rebounds, two blocked shots and two steals at No. 23 Memphis
- Scored eight points along with a game-high 10 rebounds vs. Morgan State (12/27/23)
- Had 13 points and five rebounds at Notre Dame (12/30/23)
- Recorded third double-double with 15 points and 10 rebounds along with three blocked shots vs. Louisville (1/3/24)
- Scored 16 points (7-9 FG) and added seven rebounds at NC State (1/6/24)
- Registered six points, seven rebounds, one block and one steal vs. Virginia Tech (1/17/24)
 Tallied nine points and game highs in rebounds (10) and blocks (3) at Georgia Tech (1/20/24)
- Recorded 13 points, 12 rebounds and six blocked shots vs. NC State (1/24/24)
- Collected 19 points and 11 rebounds for his fifth double-double at Louisville (1/27/24)
- Scored five points and pulled down 10 rebounds at Clemson (2/3/24)
- Tallied eight points, eight rebounds, two blocked shots and two steals vs. Miami (2/5/24)
- Blocked five shots and added eight points vs. Pitt (2/13/24)
- Registered six points, nine rebounds and career-high seven blocked shots vs. Wake Forest (2/17/24)

CAREER STATS/HIGHLIGHTS

				Field G	oals	3-Poi	nt	F-Thr	ows		Rebo	unds							Sco	ring
SEASO	N TEAM	GP-GS	MIN/AVG	FG-FGA	FG%	3FG-3FGA	3FG%	FT-FTA	FT%	OFF	DEF	TOT	AVG	PF-FO	Α	то	BLK	STL	PTS	AVG
2022-2	3 UVa	31-0	401/12.9	33-62	.532	5-16	.313	11-22	.500	19	72	91	2.9	41-1	9	14	33	13	82	2.6
2023-2	4 UVa	26-26	717/27.6	94-163	.577	6-27	.222	37-69	.536	60	123	183	7.0	48-1	23	20	62	38	231	8.9
TO	TAL	57-26	1118/19.6	127-225	.564	11-43	.256	48-91	.527	79	195	274	4.8	89-2	32	34	95	51	313	5.5

Single Game Highs

Siligle Gaille riigiis		
Statistic	Value	
Points	19	at Louisville 01/27/24
Rebounds	12	vs NC State 01/24/24
Assists	3	at Florida St. 02/10/24
Steals	7	vs Florida 11/10/23
Blocks	7	vs Wake Forest 02/17/24
FG Made	8	at Louisville 01/27/24
FG Attempts	14	at Memphis 12/19/23
3FG Made	2	vs Texas A&M 11/29/23
3FG Attempts	4	vs Texas A&M 11/29/23
FT Made	8	vs Texas Southern 11/16/23
FT Attempts	9	vs Texas Southern 11/16/23

2023-24 DUNN GAME-BY-GAME

				Tota	al	3-Point	ers	Free tl	hrows		Rebo	unds	3							
Opponent	Date	GS	MIN	FG-FGA	PCT	3FG-3FGA	PCT	FT-FTA	PCT	OFF	DEF	TOT	AVG	PF	Α	то	BLK	STL	PTS	AVG
Tarleton St.	11/06/2023	*	21:04	2-3	.667	1-2	.500	4-8	.500	2	5	7	7.0	2	1	0	2	1	9	9.0
vs Florida	11/10/2023	*	32:47	3-7	.429	0-3	.000	0-0	.000	1	7	8	7.5	2	2	1	0	7	6	7.5
N.C. A&T	11/14/2023	*	21:13	4-5	.800	0-0	.000	5-6	.833	4	7	11	8.7	1	1	0	3	2	13	9.3
Texas Southern	11/16/2023	*	24:47	3-5	.600	1-3	.333	8-9	.889	2	3	5	7.8	2	2	0	4	3	15	10.8
vs Wisconsin	11/20/2023	*	26:28	3-6	.500	0-2	.000	0-0	.000	0	6	6	7.4	3	0	1	5	2	6	9.8
vs West Virginia	11/22/2023	*	28:58	5-11	.455	0-3	.000	3-6	.500	2	3	5	7.0	3	0	1	1	2	13	10.3
Texas A&M	11/29/2023	*	36:07	4-8	.500	2-4	.500	2-2	1.000	0	5	5	6.7	0	0	1	5	3	12	10.6
Syracuse	12/02/2023	*	21:56	2-4	.500	0-2	.000	0-0	.000	1	3	4	6.4	3	2	0	2	2	4	9.8
N.C. Central	12/05/2023	*	20:33	3-3	1.000	0-0	.000	0-0	.000	1	5	6	6.3	2	2	0	1	1	6	9.3
Northeastern	12/16/2023	*	28:45	2-5	.400	0-1	.000	1-2	.500	1	3	4	6.1	1	1	2	2	0	5	8.9
at Memphis	12/19/2023	*	26:20	5-14	.357	0-1	.000	1-3	.333	8	3	11	6.5	2	0	1	2	2	11	9.1
Morgan St.	12/27/2023	*	24:23	3-9	.333	0-0	.000	2-6	.333	5	5	10	6.8	2	0	1	1	2	8	9.0
at Notre Dame	12/30/2023	*	24:09	6-9	.667	0-0	.000	1-2	.500	4	1	5	6.7	3	1	2	0	1	13	9.3
Louisville	01/03/2024	*	31:02	7-8	.875	0-0	.000	1-3	.333	2	8	10	6.9	1	1	1	3	1	15	9.7
at NC State	01/06/2024	*	32:11	7-9	.778	1-2	.500	1-3	.333	2	5	7	6.9	3	1	1	1	1	16	10.1
at Wake Forest	01/13/2024	*	23:02	1-4	.250	0-0	.000	2-2	1.000	0	1	1	6.6	0	0	1	1	3	4	9.8
Virginia Tech	01/17/2024	*	25:46	3-4	.750	0-0	.000	0-0	.000	1	6	7	6.6	2	0	1	1	1	6	9.5
at Georgia Tech	01/20/2024	*	32:11	4-4	1.000	1-1	1.000	0-2	.000	5	5	10	6.8	2	2	1	3	0	9	9.5
NC State	01/24/2024	*	35:30	6-10	.600	0-1	.000	1-2	.500	4	8	12	7.1	0	1	1	6	0	13	9.7
at Louisville	01/27/2024	*	29:20	8-10	.800	0-0	.000	3-4	.750	2	9	11	7.3	1	1	1	2	0	19	10.2
Notre Dame	01/31/2024	*	27:25	0-1	.000	0-0	.000	0-0	.000	2	3	5	7.1	1	0	1	2	1	0	9.7
at Clemson	02/03/2024	*	27:21	2-5	.400	0-0	.000	1-2	.500	4	6	10	7.3	3	0	1	1	0	5	9.5
Miami (FL)	02/05/2024	*	28:29	4-5	.800	0-0	.000	0-0	.000	2	6	8	7.3	0	0	0	2	2	8	9.4
at Florida St.	02/10/2024	*	19:45	0-0	.000	0-0	.000	1-2	.500	1	2	3	7.1	5	3	0	0	0	1	9.0
Pittsburgh	02/13/2024	*	35:09	4-6	.667	0-0	.000	0-2	.000	1	2	3	7.0	3	1	1	5	0	8	9.0
Wake Forest	02/17/2024	*	32:03	3-8	.375	0-2	.000	0-3	.000	3	6	9	7.0	1	1	0	7	1	6	8.9
Totals		26	716:45	94-163	.577	6-27	.222	37-69	.536	60	123	183	7.0	48	23	20	62	38	231	8.9



22 JORDAN MINOR

Gr. • F • 6-8 • 242 • Kingston, Mass. • Merrimack

2023-24 SEASON

- Collected three rebounds in UVA debut vs. Tarleton State (11/6/23)
- Scored six points along with two rebounds vs. North Carolina A&T (11/14/23)
- Totaled two rebounds vs. No. 14 Texas A&M (11/29/23)
- Tallied two points and two rebounds at No. 23

Memphis (12/19/23)

- Scored six points along with two rebounds vs. Morgan State (12/27/23)
- Tallied six points and three rebounds at NC State (1/6/24)
- Registered nine point and five rebounds in 22 minutes in first start at Wake Forest (1/13/24)
- Scored season-high 16 points along with five rebounds in 26 minutes vs. Virginia Tech
- Reached double figures with 11 points in third start at Georgia Tech (1/20/24)
 Tallied 10 points and nine rebounds in 30 minutes vs. NC State (1/24/24)
- Collected six points and five rebounds vs. Notre Dame (1/31/24)
- Scored nine points along with nine rebounds and two blocked shots at Clemson (2/3/24)

CAREER STATS/HIGHLIGHTS

				Field Go	als	3-Poi	nt	F-Thro	ws		Rebo	unds							Sco	ring
SEASON	TEAM	GP-GS	MIN/AVG	FG-FGA	FG%	3FG-3FGA	3FG%	FT-FTA	FT%	OFF	DEF	TOT	AVG	PF-FO	Α	то	BLK	STL	PTS	AVG
2019-20	Merri	31-0	505/16.3	70-137	.511	2-5	.400	50-90	.556	79	58	137	4.4	76-0	24	40	32	7	192	6.2
2020-21	Merri	18-18	527/29.3	83-173	.480	1-7	.143	49-84	.583	54	91	145	8.1	69-7	32	56	25	15	216	12.0
2021-22	Merri	30-30	910/30.3	182-346	.526	1-11	.091	88-143	.615	95	152	247	8.2	101-5	36	61	73	44	453	15.1
2022-23	Merri	28-28	935/33.4	186-361	.515	1-9	.111	115-196	.587	91	171	262	9.4	84-4	65	78	72	39	488	17.4
2023-24	UVa	24-11	318/13.3	40-80	.500	0-0	.000	18-32	.563	31	38	69	2.9	41-1	6	12	7	9	98	4.1
TOTAL FO	R UVa	24-11	318/13.3	40-80	.500	0-0	.000	18-32	.563	31	38	69	2.9	41-1	6	12	7	9	98	4.1
TOTA	AL.	131-87	3195/24.4	561-1097	.511	5-32	.156	320-545	.587	350	510	860	6.6	371-17	163	247	209	114	1447	11.0

Single Game Highs

Siligle Gaille Highs		_
Statistic	Value	
Points	28	vs Central Conn. St. 02/10/22
Rebounds	20	at Sacred Heart 02/18/23
Assists	7	vs LIU 02/02/23
Steals	6	vs Brown 12/07/21
Blocks	8	at Central Conn. St. 01/08/22, at Bucknell 12/18/22
FG Made	12	vs Central Conn. St. 02/10/22, at Sacred Heart 02/15/22
FG Attempts	19	at Gonzaga 12/09/21, vs Stonehill 02/09/23, at LIU 02/25/23
3FG Made	2	vs Jacksonville 11/17/19
3FG Attempts	3	vs Jacksonville 11/17/19, at Gonzaga 12/09/21
FT Made	11	at Wagner 12/31/22
FT Attempts	13	4 times

2023-24 MINOR GAME-BY-GAME

				Tot	al	3-Pointe	ers	Free th	rows	F	Rebo	unds	5							
Opponent	Date	GS	MIN	FG-FGA	PCT	3FG-3FGA	PCT	FT-FTA	PCT	OFF	DEF	тот	AVG	PF	Α	то	BLK	STL	PTS	AVG
Tarleton St.	11/06/2023		11:42	0-1	.000	0-0	.000	0-0	.000	2	1	3	3.0	1	0	1	1	0	0	0.0
N.C. A&T	11/14/2023		12:14	2-3	.667	0-0	.000	2-2	1.000	1	1	2	2.5	2	0	1	0	0	6	3.0
Texas Southern	11/16/2023		07:04	1-3	.333	0-0	.000	0-0	.000	3	0	3	2.7	1	1	0	0	0	2	2.7
vs Wisconsin	11/20/2023		04:55	0-0	.000	0-0	.000	0-0	.000	0	0	0	2.0	1	0	0	0	0	0	2.0
vs West Virginia	11/22/2023		01:40	1-1	1.000	0-0	.000	0-0	.000	0	0	0	1.6	2	0	0	0	0	2	2.0
Texas A&M	11/29/2023		02:35	0-0	.000	0-0	.000	0-0	.000	0	2	2	1.7	1	0	0	0	0	0	1.7
Syracuse	12/02/2023		07:19	0-2	.000	0-0	.000	0-0	.000	1	0	1	1.6	3	0	0	0	0	0	1.4
N.C. Central	12/05/2023		11:41	0-4	.000	0-0	.000	0-0	.000	0	3	3	1.8	2	2	2	0	0	0	1.3
at Memphis	12/19/2023		03:18	1-1	1.000	0-0	.000	0-1	.000	1	1	2	1.8	0	0	0	0	0	2	1.3
Morgan St.	12/27/2023		11:49	3-5	.600	0-0	.000	0-0	.000	2	0	2	1.8	0	1	1	0	1	6	1.8
at Notre Dame	12/30/2023		08:37	1-2	.500	0-0	.000	0-0	.000	2	0	2	1.8	0	0	1	0	0	2	1.8
Louisville	01/03/2024		02:00	0-0	.000	0-0	.000	0-0	.000	0	0	0	1.7	0	0	0	0	0	0	1.7
at NC State	01/06/2024		07:31	2-2	1.000	0-0	.000	2-2	1.000	1	2	3	1.8	0	0	0	0	0	6	2.0
at Wake Forest	01/13/2024	*	22:18	3-8	.375	0-0	.000	3-5	.600	1	4	5	2.0	2	0	1	1	1	9	2.5
Virginia Tech	01/17/2024	*	26:29	5-8	.625	0-0	.000	6-8	.750	2	3	5	2.2	3	2	1	0	2	16	3.4
at Georgia Tech	01/20/2024	*	24:07	4-5	.800	0-0	.000	3-6	.500	1	1	2	2.2	4	0	1	0	1	11	3.9
NC State	01/24/2024	*	30:22	5-9	.556	0-0	.000	0-2	.000	6	3	9	2.6	2	0	1	1	1	10	4.2
at Louisville	01/27/2024	*	09:44	2-4	.500	0-0	.000	0-0	.000	0	4	4	2.7	4	0	1	0	0	4	4.2
Notre Dame	01/31/2024	*	28:28	2-4	.500	0-0	.000	1-2	.500	3	3	6	2.8	2	0	0	1	2	5	4.3
at Clemson	02/03/2024	*	29:30	4-7	.571	0-0	.000	1-2	.500	4	5	9	3.2	5	0	1	2	0	9	4.5
Miami (FL)	02/05/2024	*	16:24	1-4	.250	0-0	.000	0-0	.000	0	1	1	3.0	2	0	0	0	0	2	4.4
at Florida St.	02/10/2024	*	11:31	1-2	.500	0-0	.000	0-0	.000	1	0	1	3.0	3	0	0	0	0	2	4.3
Pittsburgh	02/13/2024	*	07:40	2-4	.500	0-0	.000	0-0	.000	0	0	0	2.8	1	0	0	0	0	4	4.3
Wake Forest	02/17/2024	*	19:24	0-1	.000	0-0	.000	0-2	.000	0	4	4	2.9	0	0	0	1	1	0	4.1
Totals		11	318:22	40-80	.500	0-0	.000	18-32	.563	31	38	69	2.9	41	6	12	7	9	98	4.1



34 JAKE GROVES

Gr. • F • 6-9 • 211 • Spokane, Wash. • Oklahoma

2023-24 SEASON

- Scored nine points on 3 of 43-pointers vs. Tarleton State (11/6/23)
- Scored 12 points vs. Florida (11/10/23)
- Recorded 11 points and matched a career high with nine rebounds vs. North Carolina A&T (11/14/23)
- Registered 12 points, four rebounds and three assists

vs. No. 14 Texas A&M (11/29/23)

- Netted eight points vs. Syracuse (12/2/23) and Northeastern (12/16/23)

 -Tallied 12 points on 5 of 7 field goals at No. 23 Memphis (12/19/23)

 -Scored 10 points (3 of 4 3FG) vs. Morgan State (12/27/23)

- Recored seven points and matched a career high with nine rebounds vs. Louisville (1/3/24) Scored six points on a pair of 3-pointers vs. Virginia Tech (1/17/24)
- Scored five points, including key 3-pointer, at Georgia Tech (1/20/24)
- Contributed nine points on a trio of 3-pointers at Louisville (1/27/24)
- Drilled a career-high six 3-pointers en route to a season-high 18 points vs. Notre Dame (1/31/24)
- Scored team-high 17 points on 7 of 9 shooting (3 of 4 3FG) at Clemson (2/3/24)
- Netted 12 points on 5 of 9 shooting vs. Miami (2/5/24)
- Scored 10 points (2-2 3FG) and added three rebounds at Florida State (2/10/24)

CAREER STATS/HIGHLIGHTS

				Field G	oals	3-Poir	nt	F-Thre	ows		Rebo	unds							Sco	ring
SEASON	TEAM	GP-GS	MIN/AVG	FG-FGA	FG%	3FG-3FGA	3FG%	FT-FTA	FT%	OFF	DEF	TOT	AVG	PF-FO	Α	то	BLK	STL	PTS	AVG
2019-20	EWU	24-0	154/6.4	25-49	.510	2-14	.143	9-16	.563	11	26	37	1.5	23-0	7	15	0	6	61	2.5
2020-21	EWU	24-14	522/21.8	90-163	.552	16-44	.364	28-37	.757	23	77	100	4.2	60-2	22	29	3	11	224	9.3
2021-22	OU	34-12	587/17.3	60-139	.432	23-75	.307	14-23	.609	24	73	97	2.9	49-1	15	22	3	8	157	4.6
2022-23	OU	32-22	655/20.5	81-185	.438	37-97	.381	17-24	.708	17	64	81	2.5	38-0	26	27	2	13	216	6.8
2023-24	UVa	26-11	500/19.2	73-148	.493	38-77	.494	16-22	.727	17	47	64	2.5	56-0	19	9	5	14	200	7.7
TOTAL FO	R UVa	26-11	500/19.2	73-148	.493	38-77	.494	16-22	.727	17	47	64	2.5	56-0	19	9	5	14	200	7.7
TOTA	AL.	140-59	2419/17.3	329-684	.481	116-307	.378	84-122	.689	92	287	379	2.7	226-3	89	102	13	52	858	6.1

Single Game Highs

Statistic	Value	
Points	26	vs Central Ark. 12/17/22
Rebounds	9	5 times
Assists	3	6 times
Steals	3	4 times
Blocks	1	13 times
FG Made	10	vs Montana 03/12/21, vs Central Ark. 12/17/22
FG Attempts	16	at Washington St. 11/28/20
3FG Made	6	vs Notre Dame 01/31/24
3FG Attempts	9	vs Texas 12/31/22
FT Made	4	4 times
FT Attempts	6	vs Montana 01/09/20

2023-24 GROVES GAME-BY-GAME

				Tota	ıl	3-Point	ers	Free tl	nrows		Rebo	unds	5							
Opponent	Date	GS	MIN	FG-FGA	PCT	3FG-3FGA	PCT	FT-FTA	PCT	OFF	DEF	тот	AVG	PF	Α	то	BLK	STL	PTS	AVG
Tarleton St.	11/06/2023	*	14:42	3-4	.750	3-4	.750	0-0	.000	0	1	1	1.0	4	1	0	0	1	9	9.0
vs Florida	11/10/2023	*	16:19	4-7	.571	2-3	.667	2-2	1.000	0	0	0	0.5	4	2	0	0	1	12	10.5
N.C. A&T	11/14/2023		20:41	4-6	.667	2-2	1.000	1-2	.500	3	6	9	3.3	1	2	1	1	1	11	10.7
Texas Southern	11/16/2023		16:33	3-6	.500	0-3	.000	1-1	1.000	1	1	2	3.0	2	0	0	0	0	7	9.8
vs Wisconsin	11/20/2023		20:47	1-7	.143	0-3	.000	2-2	1.000	0	2	2	2.8	1	0	1	0	0	4	8.6
vs West Virginia	11/22/2023		21:01	2-5	.400	1-3	.333	0-0	.000	0	0	0	2.3	2	0	0	0	1	5	8.0
Texas A&M	11/29/2023	*	31:30	5-8	.625	2-4	.500	0-0	.000	1	3	4	2.6	2	3	0	0	0	12	8.6
Syracuse	12/02/2023	*	23:06	2-4	.500	1-2	.500	3-4	.750	1	2	3	2.6	1	1	1	0	0	8	8.5
N.C. Central	12/05/2023	*	13:29	1-3	.333	0-2	.000	0-0	.000	0	1	1	2.4	2	2	0	0	0	2	7.8
Northeastern	12/16/2023	*	21:32	3-5	.600	0-2	.000	2-2	1.000	0	1	1	2.3	3	0	1	1	0	8	7.8
at Memphis	12/19/2023	*	25:45	5-7	.714	2-3	.667	0-0	.000	0	3	3	2.4	2	0	0	0	2	12	8.2
Morgan St.	12/27/2023	*	14:36	3-6	.500	3-4	.750	1-2	.500	1	0	1	2.3	2	0	0	0	2	10	8.3
at Notre Dame	12/30/2023	*	18:13	2-3	.667	0-0	.000	0-0	.000	0	1	1	2.2	3	0	0	0	1	4	8.0
Louisville	01/03/2024	*	33:43	2-8	.250	1-5	.200	2-2	1.000	3	6	9	2.6	3	1	0	0	0	7	7.9
at NC State	01/06/2024		12:00	1-6	.167	0-2	.000	0-0	.000	0	1	1	2.5	0	0	0	0	0	2	7.5
at Wake Forest	01/13/2024	*	17:25	1-4	.250	1-1	1.000	0-0	.000	2	2	4	2.6	3	1	1	0	0	3	7.3
Virginia Tech	01/17/2024		14:49	2-5	.400	2-4	.500	0-0	.000	1	2	3	2.6	1	0	0	0	0	6	7.2
at Georgia Tech	01/20/2024		12:56	2-5	.400	1-2	.500	0-0	.000	1	0	1	2.6	2	0	1	0	0	5	7.1
NC State	01/24/2024		09:57	0-1	.000	0-1	.000	0-0	.000	0	1	1	2.5	0	1	0	0	0	0	6.7
at Louisville	01/27/2024		12:03	3-4	.750	3-4	.750	0-0	.000	1	0	1	2.4	4	0	0	0	1	9	6.8
Notre Dame	01/31/2024		22:28	6-10	.600	6-8	.750	0-0	.000	0	4	4	2.5	2	2	1	1	1	18	7.3
at Clemson	02/03/2024		27:46	7-9	.778	3-4	.750	0-1	.000	0	4	4	2.5	4	0	1	1	0	17	7.8
Miami (FL)	02/05/2024		17:30	5-9	.556	2-4	.500	0-2	.000	0	1	1	2.5	0	0	0	1	0	12	8.0
at Florida St.	02/10/2024		22:11	4-8	.500	2-2	1.000	0-0	.000	1	2	3	2.5	4	0	0	0	2	10	8.0
Pittsburgh	02/13/2024		24:04	2-6	.333	1-4	.250	2-2	1.000	0	3	3	2.5	1	1	0	0	1	7	8.0
Wake Forest	02/17/2024		15:03	0-2	.000	0-1	.000	0-0	.000	1	0	1	2.5	3	2	1	0	0	0	7.7
Totals		11	500:09	73-148	.493	38-77	.494	16-22	.727	17	47	64	2.5	56	19	9	5	14	200	7.7



35 LEON BOND III

R-Fr. • G/F • 6-5 • 203 • Wauwatosa, Wis. • Wauwatosa East

2023-24 SEASON

- Recorded 12 points, nine rebounds and two steals in collegiate debut vs. Tarleton State (11/6/23)

 • Scored 16 points on 8 of 10 field goals vs. North
- Carolina A&T (11/14/23) • Tallied eight points and three rebounds vs. Texas
- Southern (11/16/23)

 Registered eight points and team-high seven rebounds vs. West Virginia (11/22/23)
- Had six points and team-high six rebounds vs. Syracuse (12/2/23)
- Collected 14 points and a game-high nine rebounds and two blocked shots vs. NCCU
- Scored six points vs. Northeastern (12/16/23)
- Recorded 10 points and seven rebounds vs. Morgan State (12/27/23)
- Tallied four points, three rebounds and two steals at Louisville (1/27/24)

CAREER HIGHLIGHTS

			Field G	ioals	3-Poir	nt	F-Thr	ows		Rebo	und	5						Sco	ring
SEASON TEAM	GP-GS	MIN/AVG	FG-FGA	FG%	3FG-3FGA	3FG%	FT-FTA	FT%	OFF	DEF	тот	AVG	PF-FO	Α	то	BLK	STL	PTS	AVG
2023-24 UVa	21-0	282/13.4	43-91	.473	1-2	.500	9-14	.643	27	39	66	3.1	18-0	15	8	5	13	96	4.6
TOTAL	21-0	282/13.4	43-91	.473	1-2	.500	9-14	.643	27	39	66	3.1	18-0	15	8	5	13	96	4.6

Single Game Highs

Jiligie Gaille Highs		
Statistic	Value	
Points	16	vs N.C. A&T 11/14/23
Rebounds	9	vs Tarleton St. 11/06/23, vs N.C. Central 12/05/23
Assists	3	vs N.C. Central 12/05/23
Steals	3	vs Texas Southern 11/16/23
Blocks	2	vs N.C. Central 12/05/23
FG Made	8	vs N.C. A&T 11/14/23
FG Attempts	10	vs N.C. A&T 11/14/23
3FG Made	1	vs N.C. Central 12/05/23
3FG Attempts	1	vs N.C. Central 12/05/23, vs West Virginia 11/22/23
FT Made	4	vs Tarleton St. 11/06/23
FT Attempts	6	vs Tarleton St. 11/06/23

2023-24 BOND III GAME-BY-GAME

				Tota	al	3-Pointers Free throws		Rebounds												
Opponent	Date	GS	MIN	FG-FGA	PCT	3FG-3FGA	PCT	FT-FTA	PCT	OFF	DEF	тот	AVG	PF	Α	TO E	BLK	STL	PTS	AVG
Tarleton St.	11/06/2023		16:42	4-5	.800	0-0	.000	4-6	.667	5	4	9	9.0	0	0	0	0	2	12	12.0
vs Florida	11/10/2023		04:02	1-3	.333	0-0	.000	0-0	.000	1	0	1	5.0	1	0	0	0	0	2	7.0
N.C. A&T	11/14/2023		18:47	8-10	.800	0-0	.000	0-0	.000	2	1	3	4.3	0	0	1	1	0	16	10.0
Texas Southern	11/16/2023		20:09	4-7	.571	0-0	.000	0-0	.000	1	2	3	4.0	2	1	0	0	3	8	9.5
vs Wisconsin	11/20/2023		13:21	0-1	.000	0-0	.000	0-0	.000	0	0	0	3.2	0	0	0	1	0	0	7.6
vs West Virginia	11/22/2023		21:05	4-8	.500	0-1	.000	0-0	.000	4	3	7	3.8	1	2	1	0	0	8	7.7
Texas A&M	11/29/2023		07:41	0-2	.000	0-0	.000	0-0	.000	0	0	0	3.3	0	0	0	0	1	0	6.6
Syracuse	12/02/2023		18:04	2-7	.286	0-0	.000	2-2	1.000	2	4	6	3.6	2	2	2	0	0	6	6.5
N.C. Central	12/05/2023		21:18	6-8	.750	1-1	1.000	1-2	.500	1	8	9	4.2	3	3	0	2	0	14	7.3
Northeastern	12/16/2023		13:38	3-4	.750	0-0	.000	0-0	.000	0	1	1	3.9	1	0	0	0	0	6	7.2
at Memphis	12/19/2023		21:41	3-5	.600	0-0	.000	0-0	.000	1	0	1	3.6	0	0	1	0	0	6	7.1
Morgan St.	12/27/2023		18:42	4-9	.444	0-0	.000	2-2	1.000	2	5	7	3.9	1	2	0	1	1	10	7.3
at Notre Dame	12/30/2023		19:17	0-3	.000	0-0	.000	0-0	.000	1	2	3	3.8	0	2	0	0	2	0	6.8
Louisville	01/03/2024		07:56	0-1	.000	0-0	.000	0-0	.000	3	1	4	3.9	0	2	0	0	1	0	6.3
at NC State	01/06/2024		03:38	0-3	.000	0-0	.000	0-0	.000	0	0	0	3.6	1	0	0	0	0	0	5.9
at Wake Forest	01/13/2024		20:52	2-7	.286	0-0	.000	0-2	.000	2	2	4	3.6	2	0	1	0	1	4	5.8
Virginia Tech	01/17/2024		04:54	0-1	.000	0-0	.000	0-0	.000	0	1	1	3.5	0	0	0	0	0	0	5.4
at Georgia Tech	01/20/2024		09:27	0-1	.000	0-0	.000	0-0	.000	0	0	0	3.3	2	1	0	0	0	0	5.1
NC State	01/24/2024		03:19	0-1	.000	0-0	.000	0-0	.000	0	2	2	3.2	0	0	2	0	0	0	4.8
at Louisville	01/27/2024		13:20	2-4	.500	0-0	.000	0-0	.000	2	1	3	3.2	1	0	0	0	2	4	4.8
Miami (FL)	02/05/2024		03:40	0-1	.000	0-0	.000	0-0	.000	0	2	2	3.1	1	0	0	0	0	0	4.6
Totals		0	281:33	43-91	.473	1-2	.500	9-14	.643	27	39	66	3.1	18	15	8	5	13	96	4.6



2023-24 Virginia Men's Basketball Combined Team Statistics All games

Page 1/1 as of Feb 17, 2024

Game Records

Record	Overall	Home	Away	Neutral
ALL GAMES	20-6	14-1	4-4	2-1
CONFERENCE	11-4	7-1	4-3	0-0
NON-CONFERENCE	9-2	7-0	0-1	2-1

Score by Periods

Team	1st	2nd	ОТ	тот
Virginia	828	850	12	1690
Opponents	642	858	6	1506

Team Box Score

Na	Player				Tota	l	3-Poi	nt	F-Thre	ow	Rebounds											
NO.	Piayer	GP-GS	MIN	AVG	FG-FGA	FG%	3FG-3FGA	3FG%	FT-FTA	FT%	OFF	DEF	TOT	AVG	PF	DQ	Α	то	BLK	STL	PTS	AVG
2	BEEKMAN, Reece	26-26	823:41	31.7	139-303	.459	24-77	.312	67-90	.744	9	74	83	3.2	34	0	155	52	13	59	369	14.2
11	MCKNEELY, Isaac	25-25	794:30	31.8	107-251	.426	62-133	.466	35-40	.875	4	74	78	3.1	38	0	43	28	5	16	311	12.4
13	DUNN, Ryan	26-26	716:45	27.6	94-163	.577	6-27	.222	37-69	.536	60	123	183	7.0	48	1	23	20	62	38	231	8.9
34	GROVES, Jacob	26-11	500:09	19.2	73-148	.493	38-77	.494	16-22	.727	17	47	64	2.5	56	0	19	9	5	14	200	7.7
4	ROHDE, Andrew	26-25	697:59	26.8	47-153	.307	24-85	.282	6-14	.429	1	50	51	2.0	22	0	80	29	2	15	124	4.8
35	BOND III, Leon	21-0	281:33	13.4	43-91	.473	1-2	.500	9-14	.643	27	39	66	3.1	18	0	15	8	5	13	96	4.6
22	MINOR, Jordan	24-11	318:22	13.3	40-80	.500	0-0	.000	18-32	.563	31	38	69	2.9	41	1	6	12	7	9	98	4.1
0	BUCHANAN, Blake	26-5	393:06	15.1	39-88	.443	0-0	.000	22-42	.524	38	49	87	3.3	45	2	11	15	21	13	100	3.8
12	GERTRUDE, Elijah	12-0	117:42	9.8	17-43	.395	1-12	.083	7-10	.700	1	14	15	1.3	14	0	5	10	7	8	42	3.5
10	MURRAY, Taine	25-0	313:24	12.5	25-48	.521	12-26	.462	11-18	.611	3	29	32	1.3	18	0	23	7	4	5	73	2.9
1	HARRIS, Dante	16-1	237:07	14.8	14-52	.269	2-13	.154	8-16	.500	2	29	31	1.9	22	0	30	13	5	10	38	2.4
42	WALKER, Bryce	6-0	14:04	2.3	1-3	.333	1-2	.500	1-2	.500	0	1	1	0.2	0	0	1	0	0	0	4	0.7
24	HOW, Tristan	8-0	16:37	2.1	2-5	.400	0-1	.000	0-1	.000	1	0	1	0.1	1	0	1	0	0	0	4	0.5
Tea	ım										31	53	84					11				
Tot	al	26	5225		641-1428	.449	171-455	.376	237-370	.641	225	620	845	32.5	357	4	412	214	136	200	1690	65.0
Op	ponents	26	5225		536-1360	.394	171-548	.312	261-356	.733	249	632	881	33.9	346	6	277	337	70	136	1506	57.9

Team Statistics

	UVA	OPI
Scoring	1690	1506
Points per game	65.0	57.9
Scoring margin	+7.1	-
Field goals-att	641-1428	536-1360
Field goal pct	.449	.394
3 point fg-att	171-455	171-548
3-point FG pct	.376	.312
3-pt FG made per game	6.6	6.6
Free throws-att	237-370	261-356
Free throw pct	.641	.733
F-Throws made per game	9.1	10.0
Rebounds	845	881
Rebounds per game	32.5	33.9
Rebounding margin	-1.4	-
Assists	412	277
Assists per game	15.8	10.7
Turnovers	214	337
Turnovers per game	8.2	13.0
Turnover margin	+4.7	-
Assist/turnover ratio	1.9	0.8
Steals	200	136
Steals per game	7.7	5.2
Blocks	136	70
Blocks per game	5.2	2.7
Winning streak	1	
Home win streak	1	-
Attendance	209358	81300
Home games-Avg/Game	15-13957	8-10163
Neutral site-Avg/Game	-	3-4594

Team Results

Date	Opponent		Score	Att
11/06/2023	Tarleton St.	W	80-50	14080
11/10/2023	vs Florida	W	73-70	6783
11/14/2023	N.C. A&T	W	80-51	12905
11/16/2023	Texas Southern	W	62-33	13099
11/20/2023	vs Wisconsin	L	41-65	3500
11/22/2023	vs West Virginia	W	56-54	3500
11/29/2023	Texas A&M	W	59-47	14061
12/02/2023	Syracuse	W	84-62	14637
12/05/2023	N.C. Central	W	77-47	13459
12/16/2023	Northeastern	W	56-54	13676
12/19/2023	at Memphis	L	54-77	13554
12/27/2023	Morgan St.	W	79-44	14637
12/30/2023	at Notre Dame	L	54-76	7784
01/03/2024	Louisville	W	77-53	13703
01/06/2024	at NC State	L	60-76	14821
01/13/2024	at Wake Forest	L	47-66	9855
01/17/2024	Virginia Tech	W	65-57	14547
01/20/2024	at Georgia Tech	W	75-66	6380
01/24/2024	NC State	Wot	59-53	13947
01/27/2024	at Louisville	W	69-52	11381
01/31/2024	Notre Dame	W	65-53	13947
02/03/2024	at Clemson	W	66-65	9000
02/05/2024	Miami (FL)	W	60-38	14165
02/10/2024	at Florida St.	W	80-76	8525
02/13/2024	Pittsburgh	L	63-74	13858
02/17/2024	Wake Forest	W	49-47	14637





2023-24 Virginia Men's Basketball Combined Team Statistics In Conference games

Page 1/1 as of Feb 17, 2024

Game Records

Record	Overall	Home	Away	Neutral
ALL GAMES	11-4	7-1	4-3	0-0
CONFERENCE	11-4	7-1	4-3	0-0
NON-CONFERENCE	0-0	0-0	0-0	0-0

Score	by	Peri	ods

	Team	1st	2nd	ОТ	тот
l	Virginia	460	501	12	973
l	Opponents	377	531	6	914

Team Box Score

Na	Player				Tota	ıl	3-Poir	nt	F-Thr	ow		Rebo	unds									
NO.	riayei	GP-GS	MIN	AVG	FG-FGA	FG%	3FG-3FGA	3FG%	FT-FTA	FT%	OFF	DEF	TOT	AVG	PF	DQ	Α	то	BLK	STL	PTS	AVG
2	BEEKMAN, Reece	15-15	493:47	32.9	83-185	.449	15-45	.333	46-62	.742	5	38	43	2.9	22	0	95	34	4	31	227	15.1
11	MCKNEELY, Isaac	15-15	495:38	33.0	74-164	.451	39-81	.481	23-26	.885	3	48	51	3.4	26	0	26	15	2	9	210	14.0
13	DUNN, Ryan	15-15	425:20	28.4	57-87	.655	2-8	.250	11-27	.407	34	71	105	7.0	28	1	14	12	36	13	127	8.5
34	GROVES, Jacob	15-4	283:14	18.9	39-84	.464	23-44	.523	7-11	.636	11	29	40	2.7	31	0	9	6	3	6	108	7.2
22	MINOR, Jordan	15-11	251:24	16.8	32-62	.516	0-0	.000	16-29	.552	22	30	52	3.5	31	1	2	7	6	8	80	5.3
4	ROHDE, Andrew	15-14	382:42	25.5	23-81	.284	13-46	.283	3-5	.600	0	21	21	1.4	14	0	42	15	1	8	62	4.1
0	BUCHANAN, Blake	15-1	217:58	14.5	26-55	.473	0-0	.000	4-9	.444	19	29	48	3.2	24	1	4	5	10	6	56	3.7
10	MURRAY, Taine	15-0	188:12	12.5	19-31	.613	9-15	.600	7-12	.583	3	17	20	1.3	9	0	15	2	3	4	54	3.6
12	GERTRUDE, Elijah	7-0	54:18	7.8	6-20	.300	0-5	.000	4-4	1.000	0	7	7	1.0	4	0	3	7	3	4	16	2.3
1	HARRIS, Dante	10-0	120:11	12.0	8-32	.250	0-8	.000	1-4	.250	1	15	16	1.6	12	0	22	6	3	4	17	1.7
35	BOND III, Leon	10-0	104:27	10.4	6-29	.207	0-0	.000	2-4	.500	10	15	25	2.5	9	0	7	5	0	6	14	1.4
24	HOW, Tristan	3-0	04:24	1.5	1-1	1.000	0-0	.000	0-1	.000	1	0	1	0.3	0	0	0	0	0	0	2	0.7
42	WALKER, Bryce	2-0	03:24	1.7	0-0	.000	0-0	.000	0-0	.000	0	0	0	0.0	0	0	1	0	0	0	0	0.0
Tea	am										20	32	52					7				
Tot	tal	15	3025		374-831	.450	101-252	.401	124-194	.639	129	352	481	32.1	210	3	240	121	71	99	973	64.9
Op	ponents	15	3025		324-777	.417	108-326	.331	158-208	.760	122	366	488	32.5	185	3	160	176	45	73	914	60.9

Team Statistics

	UVA	OPF
Scoring	973	914
Points per game	64.9	60.9
Scoring margin	+3.9	-
Field goals-att	374-831	324-777
Field goal pct	.450	.417
3 point fg-att	101-252	108-326
3-point FG pct	.401	.331
3-pt FG made per game	6.7	7.2
Free throws-att	124-194	158-208
Free throw pct	.639	.760
F-Throws made per game	8.3	10.5
Rebounds	481	488
Rebounds per game	32.1	32.5
Rebounding margin	-0.5	-
Assists	240	160
Assists per game	16.0	10.7
Turnovers	121	176
Turnovers per game	8.1	11.7
Turnover margin	+3.7	-
Assist/turnover ratio	2.0	0.9
Steals	99	73
Steals per game	6.6	4.9
Blocks	71	45
Blocks per game	4.7	3.0
Winning streak	1	-
Home win streak	1	-
Attendance	113441	67746
Home games-Avg/Game	8-14180	7-9678
Neutral site-Avg/Game	1 -1	0-0

Team Results

Date	Opponent			
	Opponent	Score	Att.	
12/02/2023	Syracuse	W	84-62	14637
12/30/2023	at Notre Dame	L	54-76	7784
01/03/2024	Louisville	W	77-53	13703
01/06/2024	at NC State	L	60-76	14821
01/13/2024	at Wake Forest	L	47-66	9855
01/17/2024	Virginia Tech	W	65-57	14547
01/20/2024	at Georgia Tech	W	75-66	6380
01/24/2024	NC State	Wot	59-53	13947
01/27/2024	at Louisville	W	69-52	11381
01/31/2024	Notre Dame	W	65-53	13947
02/03/2024	at Clemson	w	66-65	9000
02/05/2024	Miami (FL)	W	60-38	14165
02/10/2024	at Florida St.	W	80-76	8525
02/13/2024	Pittsburgh	L	63-74	13858
02/17/2024	Wake Forest	W	49-47	14637





2023-24 Virginia Men's Basketball Team Game-by-Game All games

Page 1/1 **as of Feb 17, 2024**

				Total		3-Pointe	ers	Free th	rows	Rebounds										
Opponent	Date	Score		FG-FGA	PCT	3FG-3FGA	PCT	FT-FTA	PCT	OFF	DEF	тот	AVG	PF	Α	то	BLK	STL	PTS	AVG
Tarleton St.	11/06/2023	80-50	W	23-47	.489	10-22	.455	24-39	.615	10	30	40	40.0	19	15	8	5	9	80	80.0
vs Florida	11/10/2023	73-70	W	26-58	.448	7-18	.389	14-24	.583	9	21	30	35.0	14	15	6	2	15	73	76.5
N.C. A&T	11/14/2023	80-51	W	31-57	.544	6-13	.462	12-16	.750	11	31	42	37.3	11	22	8	10	7	80	77.7
Texas Southern	11/16/2023	62-33	W	21-48	.438	5-16	.313	15-21	.714	10	24	34	36.5	15	13	11	10	13	62	73.8
vs Wisconsin	11/20/2023	41-65	L	15-46	.326	4-14	.286	7-7	1.000	3	18	21	33.4	10	10	8	8	5	41	67.2
vs West Virginia	11/22/2023	56-54	W	21-52	.404	4-18	.222	10-16	.625	6	22	28	32.5	15	10	9	3	8	56	65.3
Texas A&M	11/29/2023	59-47	W	22-53	.415	9-25	.360	6-6	1.000	7	23	30	32.1	11	14	10	8	8	59	64.4
Syracuse	12/02/2023	84-62	W	30-55	.545	12-21	.571	12-15	.800	8	25	33	32.3	13	21	10	4	8	84	66.9
N.C. Central	12/05/2023	77-47	W	32-59	.542	9-21	.429	4-8	.500	6	34	40	33.1	17	24	5	6	7	77	68.0
Northeastern	12/16/2023	56-54	W	22-53	.415	2-14	.143	10-18	.556	6	22	28	32.6	10	13	5	4	8	56	66.8
at Memphis	12/19/2023	54-77	L	22-56	.393	4-19	.211	6-10	.600	11	21	32	32.5	16	14	18	2	8	54	65.6
Morgan St.	12/27/2023	79-44	W	32-68	.471	10-23	.435	5-11	.455	17	22	39	33.1	9	22	5	7	13	79	66.8
at Notre Dame	12/30/2023	54-76	L	21-55	.382	2-11	.182	10-18	.556	10	17	27	32.6	14	10	11	1	8	54	65.8
Louisville	01/03/2024	77-53	W	30-58	.517	10-26	.385	7-10	.700	9	25	34	32.7	15	20	3	4	6	77	66.6
at NC State	01/06/2024	60-76	L	23-53	.434	5-15	.333	9-13	.692	5	26	31	32.6	11	14	8	2	6	60	66.1
at Wake Forest	01/13/2024	47-66	L	16-57	.281	4-12	.333	11-15	.733	7	20	27	32.3	15	9	7	3	7	47	64.9
Virginia Tech	01/17/2024	65-57	W	25-54	.463	4-14	.286	11-16	.688	5	28	33	32.3	11	18	7	2	10	65	64.9
at Georgia Tech	01/20/2024	75-66	W	29-58	.500	11-23	.478	6-11	.545	9	20	29	32.1	14	19	9	3	4	75	65.5
NC State	01/24/2024	59-53	Wot	24-65	.369	4-17	.235	7-13	.538	20	34	54	33.3	8	13	15	9	4	59	65.2
at Louisville	01/27/2024	69-52	W	27-54	.500	8-17	.471	7-10	.700	5	23	28	33.0	22	18	11	5	14	69	65.4
Notre Dame	01/31/2024	65-53	W	24-53	.453	13-25	.520	4-6	.667	10	15	25	32.6	9	21	10	6	8	65	65.3
at Clemson	02/03/2024	66-65	W	26-59	.441	5-15	.333	9-13	.692	15	23	38	32.9	17	9	6	4	3	66	65.4
Miami (FL)	02/05/2024	60-38	W	26-54	.481	5-11	.455	3-6	.500	4	30	34	32.9	13	20	3	8	7	60	65.1
at Florida St.	02/10/2024	80-76	W	26-52	.500	10-18	.556	18-24	.750	9	18	27	32.7	23	18	8	1	5	80	65.8
Pittsburgh	02/13/2024	63-74	L	25-50	.500	4-14	.286	9-13	.692	3	22	25	32.4	14	19	5	6	4	63	65.6
Wake Forest	02/17/2024	49-47	W	22-54	.407	4-13	.308	1-11	.091	10	26	36	32.5	11	11	8	13	5	49	65.0
Total		1690		641-1428	.449	171-455	.376	237-370	.641	225	620	845	32.5	357	412	214	136	200	1690	65.0
Opponents		1506		536-1360	.394	171-548	.312	261-356	.733	249	632	881	33.9	346	277	337	70	136	1506	57.9

Virginia Averages

Games Played	Points/ game	IFG PCTI _ IF I PC		FT Pct	Rebounds/ game	Assists/ game	Turnovers/ game	Assist/Turnover ratio	Steals/ game	Blocks/ game	
26	65.0	44.9	37.6	64.1	32.5	15.8	8.2	1.9	7.7	5.2	





2023-24 Virginia Men's Basketball Opponents Game-by-Game All games

Page 1/1 **as of Feb 17, 2024**

				Total		3-Pointers		Free throws		Rebounds										
Opponent	Date	Score		FG-FGA	PCT	3FG-3FGA	PCT	FT-FTA	PCT	OFF	DEF	TOT	AVG	PF	Α	то	BLK	STL	PTS	AVG
Tarleton St.	11/06/2023	80-50	W	16-48	.333	3-13	.231	15-21	.714	7	20	27	27.0	28	8	16	3	6	50	50.0
vs Florida	11/10/2023	73-70	W	26-65	.400	7-25	.280	11-15	.733	21	26	47	37.0	19	16	16	4	4	70	60.0
N.C. A&T	11/14/2023	80-51	W	17-53	.321	8-31	.258	9-12	.750	6	18	24	32.7	13	11	11	2	4	51	57.0
Texas Southern	11/16/2023	62-33	W	12-46	.261	3-16	.188	6-11	.545	13	21	34	33.0	17	5	20	3	8	33	51.0
vs Wisconsin	11/20/2023	41-65	L	25-62	.403	8-18	.444	7-8	.875	20	28	48	36.0	7	15	9	1	4	65	53.8
vs West Virginia	11/22/2023	56-54	W	19-51	.373	7-21	.333	9-13	.692	12	29	41	36.8	13	12	16	2	3	54	53.8
Texas A&M	11/29/2023	59-47	W	17-56	.304	4-23	.174	9-12	.750	18	24	42	37.6	12	7	16	1	7	47	52.9
Syracuse	12/02/2023	84-62	W	22-54	.407	5-20	.250	13-19	.684	10	17	27	36.3	14	10	14	2	6	62	54.0
N.C. Central	12/05/2023	77-47	W	15-51	.294	3-17	.176	14-21	.667	7	23	30	35.6	11	8	9	3	5	47	53.2
Northeastern	12/16/2023	56-54	W	24-51	.471	6-23	.261	0-3	.000	7	28	35	35.5	17	18	17	2	3	54	53.3
at Memphis	12/19/2023	54-77	L	26-56	.464	9-23	.391	14-17	.824	6	26	32	35.2	14	12	12	2	15	77	55.5
Morgan St.	12/27/2023	79-44	W	15-44	.341	5-12	.417	9-15	.600	10	23	33	35.0	10	5	19	2	4	44	54.5
at Notre Dame	12/30/2023	54-76	L	26-51	.510	11-23	.478	13-17	.765	10	30	40	35.4	14	14	14	1	8	76	56.2
Louisville	01/03/2024	77-53	W	19-47	.404	6-25	.240	9-13	.692	5	22	27	34.8	11	10	8	2	2	53	55.9
at NC State	01/06/2024	60-76	L	28-57	.491	10-28	.357	10-12	.833	5	27	32	34.6	9	14	6	2	6	76	57.3
at Wake Forest	01/13/2024	47-66	L	25-50	.500	10-21	.476	6-7	.857	5	35	40	34.9	15	13	17	8	4	66	57.8
Virginia Tech	01/17/2024	65-57	W	21-54	.389	11-30	.367	4-4	1.000	4	28	32	34.8	14	14	15	1	3	57	57.8
at Georgia Tech	01/20/2024	75-66	W	23-51	.451	9-27	.333	11-15	.733	8	21	29	34.4	13	12	13	2	4	66	58.2
NC State	01/24/2024	59-53	Wot	22-63	.349	4-14	.286	5-6	.833	7	25	32	34.3	16	7	9	7	10	53	57.9
at Louisville	01/27/2024	69-52	W	15-42	.357	3-11	.273	19-24	.792	8	23	31	34.2	14	5	18	2	5	52	57.7
Notre Dame	01/31/2024	65-53	W	20-43	.465	9-18	.500	4-6	.667	8	20	28	33.9	6	10	18	0	8	53	57.4
at Clemson	02/03/2024	66-65	W	20-56	.357	7-20	.350	18-21	.857	13	20	33	33.8	11	9	4	2	3	65	57.8
Miami (FL)	02/05/2024	60-38	W	14-49	.286	2-20	.100	8-15	.533	9	26	35	33.9	6	9	11	4	3	38	56.9
at Florida St.	02/10/2024	80-76	W	24-47	.511	2-16	.125	26-33	.788	9	20	29	33.7	18	8	9	8	3	76	57.7
Pittsburgh	02/13/2024	63-74	L	26-58	.448	14-32	.438	8-11	.727	11	24	35	33.7	11	14	8	2	5	74	58.4
Wake Forest	02/17/2024	49-47	W	19-55	.345	5-21	.238	4-5	.800	10	28	38	33.9	13	11	12	2	3	47	57.9
Total		1506		536-1360	.394	171-548	.312	261-356	.733	249	632	881	33.9	346	277	337	70	136	1506	57.9
Virginia		1690		641-1428	.449	171-455	.376	237-370	.641	225	620	845	32.5	357	412	214	136	200	1690	65.0

Opponents Averages

Games Played	Points/ game	FG Pct	3FG Pct	FT Pct	Rebounds/ game	Assists/ game	Turnovers/ game	Assist/Turnover ratio	Steals/ game	Blocks/ game	
26	57.9	39.4	31.2	73.3	33.9	10.7	13.0	0.8	5.2	2.7	





2023-24 Virginia Men's Basketball



0 · Blake Buchanan Fr. · F · 6-11 · 225 Coeur d'Alene, Idaho



 $\begin{array}{l} \textbf{1} \cdot \textbf{Dante Harris} \\ \text{R-Jr.} \cdot \text{G} \cdot \text{6-0} \cdot 171 \\ \text{Washington, D.C.} \end{array}$




2 · Reece Beekman Sr. · G · 6-3 · 194 Milwaukee, Wis.




4 · Andrew Rohde So. · G · 6-6 · 202 Milwaukee, Wis.



5 · Desmond Roberts Fr. · G · 6-4 · 206 Charlottesville, Va.



10 · Taine Murray Jr. · G · 6-5 · 208 Auckland, N.Z.



11 · Isaac McKneely So. · G · 6-4 · 188 Poca, W.Va.



12 · Elijah Gertrude Fr. · G · 6-4 · 185 Jersey City, N.J.



13 · Ryan Dunn So. · G · 6-8 · 216 Freeport, N.Y.



21 · Anthony Robinson Fr. · F · 6-10 · 238 Peachtree City, Ga.



22 · Jordan Minor Gr. · F · 6-8 · 242 Kingston, Mass.



24 · Tristan How Sr. · F · 6-7 · 210 Virginia Beach, Va.



34 · Jake Groves Gr. · F · 6-9 · 211 Spokane, Wash.



30 · Christian Bliss Fr. · G · 6-4 · 198 Queens, N.Y.



35 · Leon Bond III R-Fr. · G/F · 6-5 · 203 Wauwatosa, Wis.



42 · Bryce WalkerJr. · G · 6-2 · 200
Beltsville, Md.



Tony Bennett Head Coach 15th Season