

VIRGINIA

VIRGINIA ATHLETICS MEDIA RELATIONS 295 Massie Road, Room 154 Charlottesville, VA 22904

Men's Basketball Contact: Erich Bacher **0:** (434) 982-5530 **C:** (720) 318-5538

E-mail: bacher@virginia.edu
Web: VirginiaSports.com

Twitter: @UVAMensHoops, @ErichJBacher

$25\ \text{NCAA TOURNAMENT APPEARANCES} \cdot 2019\ \text{NCAA CHAMPIONS} \cdot 3\ \text{NCAA FINAL FOURS} \cdot 11\ \text{ALL-AMERICANS} \cdot 27\ \text{ALL-ACC FIRST TEAM SELECTIONS}$

GAME INFORMATION

Date/Time: Saturday, March 9, 2024 / 8 p.m. **Site:** Charlottesville, Va./John Paul Jones Arena (14,623)

TV: ACC Network; **Online:** WatchESPN.com Mike Monaco (pxp), Randolph Childress (analyst)

Radio: Virginia Sports Radio Network John Freeman (pxp), Jimmy Miller (analyst) Satellite Radio: SiriusXM (371),

SXM App (https://sxm.app.link/SiriusXMACC)

Live Stats: VirginiaSports.com Twitter: @UVAMensHoops Virginia vs. Georgia Tech: 48-40

Charlottesville: 26-11 (9-1 John Paul Jones Arena)

Atlanta: 17-24 (5-2 McCamish Pavilion)

Neutral: 5-5

First: Dec. 20, 1947 (L, 50-48 in Atlanta) Last: Jan. 20, 2024 (W, 75-66 in Atlanta) Winning Streak: Virginia, 11 games

2023-24 SCHEDULE/RESULTS - 21-9, 12-7 ACC

Date	Opponent TV	Time/Res	ult
Nov. 6	[RV] Tarleton State	ACCNX	W, 80-50
Nov. 10	[RV] vs. Florida (RV) #	ACCN	W, 73-70
Nov. 14	[RV] N.C. A&T	ACCNX	W, 80-51
Nov. 16	[RV] Texas Southern	ACCN	W, 62-33
Nov. 20	[24] vs. Wisconsin \$	FS1	L, 65-41
Nov. 22	[24] vs. West Virginia \$	FS1	W, 56-54
Nov. 29	[RV] Texas A&M (14) %	ESPN2	W, 59-47
Dec. 2	[RV] Syracuse *	ESPN2	W, 84-62
Dec. 5	[RV] NCCU	ACCNX	W, 77-47
Dec. 16	[22] Northeastern	ACCN	W, 56-54
Dec. 19	[22] at Memphis (23)	ESPN2	L, 77-54
Dec. 27	[RV] Morgan State	ACCN	W, 77-44
Dec. 30	[RV] at Notre Dame *	ACCN	L, 76-54
Jan. 3	Louisville *	ESPN2	W, 77-53
Jan. 6	at NC State *	ACCN	L, 76-60
Jan. 13	at Wake Forest (RV) *	ESPN2	L, 66-47
Jan. 17	Virginia Tech *	ESPNU	W, 65-57
Jan. 20	at Georgia Tech *	ACCN	W, 75-66
Jan. 24	NC State (RV) *	ACCN W	, 59-53 OT
Jan. 27	at Louisville *	The CW	W, 69-52
Jan. 31	[RV] Notre Dame *	ESPN2	W, 65-53
Feb. 3	[RV] at Clemson *	ESPN	W, 66-65
Feb. 5	[RV] Miami *	ESPN	W, 60-38
Feb. 10	[RV] at Florida State *	The CW	W, 80-76
Feb. 13	[21] Pittsburgh *	ACCN	L, 74-63
Feb. 17	[21] Wake Forest *	ESPN2	W, 49-47
Feb. 19	[RV] at Virginia Tech *	ESPN	L, 75-41
Feb. 24	[RV] UNC (10) *	ESPN	L, 54-44
Feb. 28	at Boston College *	ESPNU	W, 72-68
Mar. 2	at Duke (10) *	ESPN	L, 73-48
Mar. 9	Georgia Tech *	ACCN	8 p.m.
Mar. 14-16	ACC Tournament **	Washingto	n, D.C.

Home games in Bold

All times Eastern

- Hall of Fame Series, Charlotte, N.C.

\$ - Fort Myers Tip-Off, Fort Myers, Fla.

% - ACC-SEC Challenge

* - ACC Game

PRONUNCIATION GUIDE

Andrew Rohde Roadie



VIRGINIA CAVALIERS (21-9, 12-7 ACC)

Head Coach: Tony Bennett (Green Bay, 1992)

Virginia: 362-134 (15th season), Career: 431-167 (18th season)



GEORGIA TECH (14-16, 7-12 ACC)

Head Coach: Damon Stoudamire (Arizona, 1995)

Georgia Tech: 14-16 (1st season), Career: 84-94 (6th season)

FOR OPENERS

- · Virginia (21-9) is third in the ACC at 12-7, while Georgia Tech (14-16) is tied for 11th at 7-12.
- UVA will honor Reece Beekman, Tristan How, Jordan Minor and Jake Groves and student managers Joe Busch, Brian Rodgers and Wayne Yen in pregame Senior Day ceremonies.
- \cdot Beekman became UVA's all-time steals leader at Duke.
- \cdot UVA has clinched a double-bye for the ACC Tournament.
- · UVA has scored fewer than 50 points in six contests, most since eight in 1947-48.

A WIN VS. GEORGIA TECH WOULD GIVE UVA:

- ·The No. 3 seed at the 2024 ACC Tournament.
- \cdot 22 wins for the 11th season under Tony Bennett.
- · 13 league wins for the sixth time in the last seven seasons. · Its 12th consecutive win vs. Georgia Tech.
- · A 15-2 record at John Paul Jones Arena this season.
- · A 49-40 all-time record vs. the Yellow Jackets.

HOOS IN THE NATIONAL RANKINGS

· UVA ranks second nationally in turnovers per game (8.3), third in scoring defense (59.1 ppg) and assist/turnover ratio (1.80), ninth in turnover margin (4.0), 11th in fouls per game (13.7), 13th in field goal percentage defense (40.0), 15th in blocks per game (5.2) and 38th in 3-point field goal percentage defense (31.1).

ALL-TIME VS. GEORGIA TECH

· Virginia is 48-40 all-time vs. Georgia Tech, including a 26-11 mark in Charlottesville, in a series that dates to 1947-48.

• The Cavaliers have a 11-game win streak in the series and nine-game home win streak against the Yellow Jackets.

 Georgia Tech's last win vs. the Cavaliers in the series was a 68-64 victory in Atlanta on Jan. 9, 2016.

· Virginia is 19-2 in its last 21 games against Georgia Tech, including an 18-2 mark under head coach Tony Bennett.

LAST TIME VS. THE YELLOW JACKETS

· Isaac McKneely scored 20 points and Reece Beekman added 19 points and career-high tying 11 assists to lead Virginia to a 75-66 win at Georgia Tech on Jan. 20, 2024.

• The Cavaliers gained their first road win by shooting 50 percent from the field, including 47.8 percent (11 of 23) from distance.

- $\,$ McKneely matched a career high with six 3-pointers and Ryan Dunn chipped in nine points, 10 rebounds and three blocks.
- · UVA's 17-0 run spanning halftime ignited the road win.
- Nathan George and Baye Ndongo had 15 points apiece for Georgia Tech.

LAST TIME OUT

- · Kyle Filipowski scored 21 points and Tyrese Proctor added 15 to lead then-No. 10 Duke to a 73-48 win over Virginia (21-9, 12-7 ACC) in ACC action on March 2 at Cameron Indoor Stadium.
- Reece Beekman led Virginia with 18 points and seven assists and became UVA's all-time steals leader with three steals.
- \cdot Duke raced to a 33-13 first-half lead and never looked back as UVA shot 23.1 percent (17 of 55) in the loss.
- \cdot Duke shot 49.2 percent (30 of 61) and out-rebounded Virginia 42-29.

HOOS IN THE ACC RANKINGS

- Reece Beekman ranks first in the ACC in assists (5.9 apg) and assist/turnover ratio (2.81), secpmd in steals (2.1 spg), 13th in field goal percentage (45.1%) and 17th in scoring (14.1 ppg).
- Ryan Dunn ranks first in blocked shots (2.4 bpg), 10th in rebounding (7.0 rpg) and 13th in steals (1.3 spg).
- \cdot Isaac McKneely ranks eighth in 3-pointers made per game (2.38).

STOCK UP

- · Virginia has totaled 372 stocks (215 steals + 157 blocks).
- · UVA is averaging 12.4 stocks per game (7.2 STL + 5.2 BLK).
- Steals and blocks were first kept by UVA in 1976 and recognized by the NCAA in 1985-86.
- ·The school record for stocks in a season is 13.8 in 1998-99.
- •The school record for blocks is 5.5 bpg in 1979-80, while the school record for steals is 8.8 spg in 1999-2000.
- \cdot UVA averaged 11.1 stocks per game last season (6.8 STL + 4.3 BLK).
- \cdot Ryan Dunn leads UVA with 111 stocks and is tied for eighth nationally in blocks (2.4 bpg).
- · Reece Beekman ranks 33rd nationally in steals (2.1 spg).

THERE'S NO PLACE LIKE HOME

- \cdot UVA is 245-56 (.814), including a 14-2 mark in 2023-24, in 18 seasons at John Paul Jones Arena.
- · Virginia's recent 23-game home win streak (Feb. 28, 2022-Feb. 5, 2024) was its second longest at John Paul Jones Arena.
- •The Cavaliers finished 10-0 at home in ACC league play last season and is 16-2 in its last 18 league home games.
- · UVA is 207-40 (.838) at JPJ under Bennett.
- · UVA has an ACC-leading 95 wins in league home games over the past 11 seasons. Duke is second at 94.

6 REB at Duke; 6 PTS, 3 REB, 2 AST, 2 STL at VT; 14.6 mpg

12 PTS (5-6 FG) vs. Louisville; 11 PTS vs. NCST; 11.8 mpg

· UVA has won 10+ home games for 15 straight seasons.

VIRGINIA'S STARTING LINEUP AT DUKE (3/2/24)

Dante Harris (Washington, D.C.)

10 Taine Murray (Auckland, N.Z.)

AIIV	GIIVI	A 3 SIANTING LINLOF AT DOKE (3/	2/27	')				
Pos.	No.	Player (Hometown)	Yr.	Ht.	Wt.	PPG	RPG	NOTES
G	2	Reece Beekman (Milwaukee, Wis.)	Sr.	6-3	194	14.1	5.9(a)	1,131 PTS; 408 REB, 601 AST, 223 STL; 4 20-PT games
G	11	Isaac McKneely (Poca, W.Va.)	So.	6-4	188	12.2	3.0	4 20 PT games; 13.4 ppg & 45.5 3FG% in ACC play
G	13	Ryan Dunn (Freeport, N.Y.)	Fr.	6-8	216	8.4	7.0	111 stocks (39 steals + 72 blocks); 10+ REB in 9 games
F	34	Jake Groves (Spokane, Wash.)	Gr.	6-9	211	7.3	2.5	21 of 36 3's last 11 games; 10+ PTS in 10 games
F	22	Jordan Minor (Kingston, Mass.)	Gr.	6-8	242	4.3	3.0	UVA is 10-5 with Minor as starter; 12 PTS, 10 REB vs. UNC
0FF	THE	BENCH						
G	4	Andrew Rohde (Milwaukee, Wis.)	So.	6-6	202	4.4	2.8(a)	5 PTS, 1 REB. 1 AST at BC; 10+ PTS in 3 games
F	0	Blake Buchanan (C'oeur d'Alene, Idaho)	Fr.	6-11	225	3.6	3.3	18p, 7r, 10/16 FTs vs. UF; 6 PTS, 7 REB, 2 BLK vs. Wake Fore

R-Jr. 6-0 171 2.5 2.3

6-5 208 2.7 1.2

VIRGINIA HEAD COACH TONY BENNETT

- Dean and Markel Families Head Men's Basketball Coach Tony Bennett has a 362-134 mark in 15 seasons at UVA and 431-167 career mark in 18 seasons as a head coach.
- · Bennett passed the late Terry Holland (326-173, 16 seasons) as UVA's winningest coach with the win over Syracuse (1/7/23) and recorded his 400th win at Wake Forest (1/21/23).
- · Bennett has guided the Cavaliers to six ACC regular-season titles (2014, 2015, 2018, 2019, 2021, 2023), two ACC Tournament titles (2014 and 2018) and one NCAA national championship (2019).
- •The three-time National (2007, 2015 and 2018) and four-time ACC Coach of the Year (2014, 2015, 2018 and 2019) guided UVA to its 11th consecutive postseason berth in 2022-23.
- · In 2018-19, Bennett led the Cavaliers to their first NCAA national championship, a share of their ninth ACC regular-season title and a school-record 35 wins.
- · Bennett is the third coach in ACC men's basketball history to lead his program to 12-straight winning conference seasons, joining Dean Smith (33) and Mike Krzyzewski (13).
- · He has led UVA to outright ACC regular-season and tournament championships in the same season two times (2014 and 2018).
- · Bennett is the fifth coach in ACC history to win at least three outright ACC regular-season titles (Frank McGuire, Dean Smith, Mike Krzyzewski and Roy Williams).
- · UVA is 188-82 (.696) in ACC play (108-27 at home & 80-55 away), 207-40 (.838) at home and 174-52 (.770) in non-conference action (98-10 at JPJ) under Bennett.
- Bennett ranks third all-time among ACC coaches in home winning percentage (Smith/UNC .838, Krzykzewski/Duke .805, Bennett/UVA .800, Williams/UNC .783).
- · Bennett ranks fourth all-time in winning percentage (.696) among ACC head coaches with 100 or more ACC wins.

HOO ARE THESE CAVALIERS?

- ·We play defense, take quality shots, pass the basketball, limit turnovers and transition points, rebound and play more defense. ·UVA returns one starter Reece Beekman (14.1 ppg, 5.9 apg, 3.5 rpg & 2.1 spg) from last season's ACC regular-season champion and NCAA tournament team that finished 25-8.
- · Beekman, who earned All-ACC third-team honors last season, recorded three steals at Duke to pass Othell Wilson (222 steals from 1981-84) for first all-time at UVA.
- · Ryan Dunn (8.4 ppg) leads UVA in rebounding (7.0 rpg), and blocked shots (2.4 bpg), and team-high five double-doubles. · Isaac McKneely (12.2 ppg) leads the team in 3-pointers (69)
- and 3-point percentage (45.1%).

 McKneely averaged 6.7 points and shot a team-best 39.2 per-
- McKneely averaged 6.7 points and shot a team-best 39.2 per cent from 3-point range last year, while Dunn tallied 2.6 points and 2.9 rebounds in 12.9 minutes per game.
- Jordan Minor (4.3 ppg, 3.0 rpg), Jake Groves (7.3 ppg, 48.3% 3FG), Andrew Rohde (4.4 ppg & 2.8 apg), Blake Buchanan (3.6 ppg, 3.3 rpg), Dante Harris (2.5 ppg), Taine Murray (2.7 ppg, 46.4% 3FG), Leon Bond III (4.3 ppg, 3.0 rpg) and Elijah Gertrude (3.5 ppg), are main contributors.
- \cdot UVA is 10-5 with Minor in the starting lineup.
- · Harris missed 10 games with an ankle injury, and Gertrude had his redshirt lifted against Texas A&M.
- · UVA is averaging 63.2 points and shooting 43.4 percent from the field, 36.2 percent from 3-point range and 64.9 percent from the free throw line.

OUR DEFENSE NEVER RESTS

- · UVA ranks third nationally in scoring defense (59.1 ppg), 11th in fouls per game (13.7), 13th in field goal percentage defense (40.0), 15th in blocks per game (5.2) and and 38th in 3-point field goal percentage defense (31.1).
- The Cavaliers have ranked sixth nationally in scoring defense in each of the past three seasons.
- · UVA has held two foes (Texas Southern & Miami) to fewer than 40 points and six foes (Miami, Morgan State, NC Central, Texas A&M, Texas Southern and Wake Forest) to fewer than 50 points.
- · UVA has held three opponents (Miami, Texas Southern and NC Central) to less than 30 percent field goal shooting.
- · UVA is 11-0 when out-rebounding its opponents and has limited 26 of its 30 foes to less than 50 percent shooting. · The Cavaliers have forced 25 shot clock violations and have
- The Cavallers have forced 25 shot clock violations and have averaged 27.6 shot clock violations since 2018-19.
- \cdot UVA has been out-rebounded in 17 contests and is 9-8 in those games.
- · Bennett-coached teams have led the nation in scoring defense seven times and finished in the top-five nationally 11 times.

NATIONAL DEFENSIVE POINTS PER GAME RANKINGS UNDER TONY BENNETT

Year	School	Pts/Gm	Rank
2006-07	Washington State	59.5	17th
2007-08	Washington State	56.4	3rd
2008-09	Washington State	55.4	1st
2009-10	Virginia	63.6	54th
2010-11	Virginia	62.4	36th
2011-12	Virginia	54.2	2nd
2012-13	Virginia	55.6	5th
2013-14	Virginia	55.7	1st
2014-15	Virginia	51.5	1st
2015-16	Virginia	60.1	2nd
2016-17	Virginia	56.4	1st
2017-18	Virginia	54.0	1st
2018-19	Virginia	56.1	1st
2019-20	Virginia	52.4	1st
2020-21	Virginia	60.5	6th
2021-22	Virginia	60.1	6th
2022-23	Virginia	60.5	6th
2023-24	Virginia	59.1	3rd

UNEVEN ROAD

- · UVA is 5-6 in true road games and 7-7 away from home overall. · Seven of Virginia's nine losses have been away from home and by 16 or more points.
- · Foes have averaged 72.6 points, shot 47.9 percent and +23.3 average margin of victory in UVA's seven losses away from home.
- \cdot UVA has averaged 49.3 points, while shooting 35 percent including 26 percent from 3-point range in the seven away losses.
- · UVA has yielded a +10.1 rebound margin to its foes in the seven losses away from home (38-27.9).
- \cdot UVA has averaged 72.4 points and shot 44 from 3-point range during its five true road wins.

UVA VS. RANKED OPPONENTS

- · UVA is 52-48 against ranked foes in the Tony Bennett era.
- · UVA is 1-3 vs. ranked opponents in 2023-24, recording a win against then-No. 14 Texas A&M and losses to then-No. 23 Memphis, then-No. 10 North Carolina and then-No. 10 Duke.
- UVA's 11 ranked wins in 2018-19 marked a school record.
- · UVA is 164-341 vs. ranked opponents since 1953-54.
- · UVA is 1-31 all-time vs. No. 1-ranked opponents (86-73 win vs. No. 1 North Carolina on Jan. 30, 1986).

BEEKMAN AND DUNN NAMED TO NAISMITH DEFENSIVE PLAYER OF THE YEAR WATCHLIST

- Reece Beekman and Ryan Dunn were among 15 players named to the Naismith Men's Defensive Player of the Year Watchlist.
- \cdot Dunn leads the ACC in blocked shots, while Beekman ranks third in steals.
- · Dunn ranks ninth nationally in blocked shots and Beekman ranks 35th in steals.
- · UVA boasts the third-ranked scoring defense at 59.1 ppg. · Beekman was named the ACC Defensive Player of the Year in 2023 and to the All-ACC Defensive team in 2022 and 2023.

MCTHREELY DIALED IN FROM DISTANCE

- · Isaac McKneely leads UVA in 3-point shooting at 45.1 percent. · McKneely's 12 3-pointers in back-to-back games against Syracuse and NCCU (career-best 6 in each game) were the most at UVA in a two-game span since Kyle Guy made 13 in 2019.
- · McKneely added his third six 3-pointer game at Georgia Tech. · McKneely drilled five 3-pointers at Florida State and has made two or more 3-pointers in 19 of 29 games and four or more in

BEEKMAN NETS ACC PLAYER OF THE WEEK HONOR

- · Reece Beekman was named ACC Player of the Week for Jan. 22 after averaging 17.5 points, 7.5 assists, 5.0 rebounds and 3.0 steals in victories against in-state rival Virginia Tech (65-57) and Georgia Tech (75-66).
- Beekman posted 16 points, four rebounds, four assists and four steals in the Cavaliers' home win against the Hokies on Jan. 17.
- Beekman added his fourth career double-double with 19 points and 11 assists at Georgia Tech on Jan. 20 as the Cavaliers earned their first road win of the season.

WATCH OUT FOR REECE

seven contests.

- · Senior guard Reece Beekman was named to the Jersey Mike's Naismith Trophy Men's Preseason 50 Watch List and John R. Wooden Award Preseason Top-50 Watch List.
- Beekman has averaged 9.3 points, 4.9 assists and 3.3 rebounds in 122 career games (117 starts) for the Cavaliers.



TONY BENNETT

EDUCATION

College: Green Bay, 1992

COACHING EXPERIENCE

1999-00	Wisconsin (staff volunteer)
2000-01	Wisconsin (assistant coach)
2003-04	Washington State (assistant coach)
2004-06	Washington State (associate head coach)
2006-09	Washington State (head coach)
2009-	Virginia (head coach)

THE BENNETT RECORD

Year	School	Record (Conf)	Postseason
2006-07	Washington St.	26-8 (13-5)	NCAA 2nd Round
2007-08	Washington St.	26-9 (11-7)	NCAA Sweet 16
2008-09	Washington St.	17-16 (8-10)	NIT 1st Round
2009-10	Virginia	15-16 (5-11)	
2010-11	Virginia	16-15 (7-9)	
2011-12	Virginia	22-10 (9-7)	NCAA 2nd Round
2012-13	Virginia	23-12 (11-7)	NIT Quarterfinals
2013-14	Virginia	30-7 (16-2)	NCAA Sweet 16
2014-15	Virginia	30-4 (16-2)	NCAA Third Round
2015-16	Virginia	29-8 (13-5)	NCAA Elite Eight
2016-17	Virginia	23-11 (11-7)	NCAA 2nd Round
2017-18	Virginia	31-3 (17-1)	NCAA 1st Round
2018-19	Virginia	35-3 (16-2)	NCAA Champions
2019-20	Virginia	23-7 (15-5)	N/A
2020-21	Virginia	18-7 (13-4)	NCAA First Round
2021-22	Virginia	21-14 (12-8)	NIT Quarterfinals
2022-23	Virginia	25-8 (15-5)	NCAA First Round
2023-24	Virginia	21-9 (12-7)	
Total	18 seasons	431-167	

362-134

BENNETT VS. 2023-24 OPPONENTS

15 seasons

Virginia

Opponent	Career	Virginia
Boston College	14-6	14-6
Clemson	17-4	17-4
Duke	6-15	6-15
Florida	1-2	1-2
Florida State	12-11	12-11
Georgia Tech	18-2	18-2
Louisville	19-2	19-2
Memphis	1-1	1-1
Morgan State	4-0	4-0
Miami	13-6	13-6
North Carolina	14-12	14-11
NC A&T	2-0	1-0
NCCU	2-0	2-0
NC State	16-6	16-6
Northeastern	1-0	1-0
Notre Dame	14-3	13-3
Pitt	12-4	12-3
SMU	1-0	1-0
Syracuse	13-3	13-3
Tarleton State	1-0	1-0
Texas A&M	1-0	1-0
Texas Southern	1-0	1-0
Virginia Tech	19-10	19-10
Wake Forest	12-6	12-6
West Virginia	2-2	2-2
Wisconsin	3-2	3-2

VIRGINIA IN THE POLLS

Date	AP	Coaches	Date	AP	Coaches
Preseason	RV	RV	1/8/24	NR	NR
11/13/23	RV	RV	1/15/24	NR	NR
11/20/23	24	18	1/22/24	NR	NR
11/27/23	RV	RV	1/29/24	RV	RV
12/4/23	RV	23	2/5/24	RV	RV
12/11/23	22	21	2/12/24	21	23
12/18/23	22	20	2/19/24	RV	RV
12/25/23	RV	RV	2/26/24	NR	NR
1/1/24	NR	NR	3/4/24	NR	NR

SUPER 70s AND AWESOME 80s

- \cdot Virginia is 167-11 all-time when scoring 70 or more points under Tony Bennett.
- · UVA is 10-0 when scoring 70 or more points in 2023-24.
- · Virginia is 46-1 all-time when scoring 80 or more points (4-0 in 2023-24) under Bennett with their lone loss a 93-81 setback at North Carolina in 2012-13.
- · Bennett was 4-0 when scoring 80+ at Washington State.
- · UVA scored 100 points against Marshall (2018-19) for the first time under Tony Bennett and added 97 points against Coppin State (2018-19).
- · UVA is 4-0 all-time when scoring 90 or more under Bennett.

SEASON STORYLINES

- •The Cavaliers return 28.1 percent of their scoring from last season compared to 91.4 percent from 2021-22.
- · Virginia's roster includes nine newcomers, including transfers Jake Groves (Oklahoma), Jordan Minor (Merrimack) and Andrew Rohde (St. Thomas), and freshmen Blake Buchanan and Flijah Gertrude.
- · Leon Bond III and Dante Harris (Georgetown) made their UVA debuts after redshirting last season.
- · Redshirts Anthony Robinson, Christian Bliss and Desmond Roberts, and walk-ons Bryce Walker and Tristan How complete the roster.
- · In addition to head coach Tony Bennett (Green Bay), UVA's roster includes Wisconsin natives Reece Beekman (Milwaukee), Bond III (Wauwatosa) and Rohde (Milwaukee).
- Associate head coach Ron Sanchez returns to Virginia after serving the last five seasons as head coach at Charlotte from 2018-23. Sanchez served nine seasons on Bennett's staff from 2009-18, the last three as associate head coach.

HOLDING FOES UNDER 50

Opponent

- · UVA is 115-2, including a 6-0 mark in 2023-24, when limiting foes to fewer then 50 points during the Tony Bennett era.
- Bennett-coached teams are 140-3 when holding opponents to fewer than 50 points (25-1 in 3 years at Washington State).
- •The Cavaliers are 29-0 when holding foes to fewer than 40 under Bennett.

CAVALIERS IN THE NBA

Malcolm Brogdon (Portland), Mamadi Diakite (San Antonio),
 Anthony Gill (Washington), Sam Hauser (Boston), Jay Huff
 (Denver), De'Andre Hunter (Atlanta), Ty Jerome (Cleveland),
 Braxton Key (Denver) and Trey Murphy III (New Orleans) are
 former Cavaliers who are currently playing in the NBA.

· In addition, Indiana head coach Rick Carlisle is a Virginia alum who led Dallas to an NBA title and helped the Cavaliers to an NCAA Final Four in 1984.

DID YOU KNOW?

- · Reece Beekman tested the NBA waters in the offseason and decided to return to Virginia for his senior season.
- Ryan Dunn is the younger brother of Major League Baseball pitcher Justin Dunn.
- \cdot Isaac McKneely was named West Virginia Mr. Basketball in 2020 and 2021.
- ·Taine Murray has competed for the Tall Blacks, New Zealand's national team.
- · Andrew Rohde was the Summit League Freshman of the Year.
 · Dante Harris earned the Dave Gavitt Trophy as the Most Outstanding Player of the 2021 BIG EAST Tournament, averaging
- 11.8 ppg, 4.8 rpg and 3.3 apg in four games.

 Leon Bond III won a state high school championship as a junior at Wauwatosa East in Wisconsin.
- · Blake Buchanan participated in the 2023 Nike Hoop Summit, collecting eight points, eight rebounds and one steal in Team USA's 90-84 win over the International team.
- · Jake Groves' brother, Tanner, played three seasons at Eastern Washington (2018-21) and one at Oklahoma (2022-23). · Jordan Minor was the Northeast Conference Co-Player of the
- Year and NEC Defensive Player of the Year in 2022-23.

VIRGINIA PICKED FOURTH IN THE ACC

- · Virginia was fourth in the 2023-24 ACC Tipoff Preseason Poll and will finish fourth or higher in the ACC standings.
- · Duke is the preseason favorite, followed by Miami, North Carolina, Virginia and Clemson in the top five.
- The Cavaliers were selected third in the 2022-23 ACC Preseason Poll and finished first (15-5) in the standings.
- \cdot Including this year, the Cavaliers have finished at or higher than their predicted finish in 14 of the last 16 seasons.

5

UVA UNDER BENNETT:

	All	2023-24
Leading at the half	287-33	19-0
Trailing at the half	65-95	2-9
Tied at the half	10-5	0-0
Playing Overtime	13-10	1-0
Shooting 50% or better	138-12	7-1
Shooting between 40-49.9%	180-48	13-1
Shooting less than 40%	45-74	1-7
Opponents shoot 50% or better	27-37	1-3
Opponents shoot less than 50%	335-97	19-6
UVA outrebounds its opponent	247-39	11-0
Opponent outrebounds UVA	105-90	9-8
Teams are tied in rebounds	10-5	1-1
UVA has 10 or more steals	35-5	5-0
UVA shoots 70% FT or better	219-70	8-2
UVA shoots less than 70% FT	142-65	12-7
Scoring fewer than 50 points	11-26	1-5
Scoring 50-59 points	52-49	4-2
Scoring 60-69 points	132-47	6-2
Scoring 70-79 points	121-10	6-0
Scoring 80-89 points	42-1	4-0
Scoring more than 90 points	4-0	0-0
Allowing fewer than 50 points	115-2	6-0
Allowing fewer than 40 points	29-0	2-0
Playing in John Paul Jones Arena	207-40	14-2
Playing on the road	96-68	5-6
Playing on a neutral court	59-26	2-1
Game decided by 1-4 points	58-50	7-0 3-2
Game decided by 5-10 points Game decided by 11+ points	91-36 213-48	3-2 11-7
Playing at night	213-46	17-7 17-5
Playing at hight	111-43	17-5 4-4
Playing on Monday	35-17	2-2
Playing on Tuesday	58-16	2-2
Playing on Wednesday	65-17	8-0
Playing on Thursday	23-11	1-0
Playing on Friday	38-11	1-0
Playing on Saturday	105-52	7-5
Playing on Sunday	37-10	0-0
Playing in November	84-16	6-1
Playing in December	62-19	4-2
Playing in January	89-31	6-2
Playing in February	74-40	5-3
Playing in March	51-27	0-1
Playing in April	2-0	0-0
· · · · · · · · · · · · · · · · · · ·		

2023-24 VIRGINIA STARTING LINEUPS

Tarleton State	Beekman	McKneely	Rohde	Dunn	Groves
vs. Florida	Beekman	McKneely	Rohde	Dunn	Groves
North Carolina A&T	Beekman	McKneely	Rohde	Dunn	Buchanan
Texas Southern	Beekman	Harris	Rohde	Dunn	Buchanan
vs. Wisconsin	Beekman	McKneely	Rohde	Dunn	Buchanan
vs. West Virginia	Beekman	McKneely	Rohde	Dunn	Buchanan
Texas A&M	Beekman	McKneely	Rohde	Dunn	Groves
Syracuse	Beekman	McKneely	Rohde	Dunn	Groves
NCCU	Beekman	McKneely	Rohde	Dunn	Groves
Northeastern	Beekman	McKneely	Rohde	Dunn	Groves
at Memphis	Beekman	McKneely	Rohde	Dunn	Groves
Morgan State	Beekman	McKneely	Rohde	Dunn	Groves
at Notre Dame	Beekman	McKneely	Rohde	Dunn	Groves
Louisville	Beekman	McKneely	Rohde	Dunn	Groves
at NC State	Beekman	McKneely	Rohde	Dunn	Buchanan
at Wake Forest	Beekman	McKneely	Groves	Dunn	Minor
Virginia Tech	Beekman	McKneely	Rohde	Dunn	Minor
at Georgia Tech	Beekman	McKneely	Rohde	Dunn	Minor
NC State	Beekman	McKneely	Rohde	Dunn	Minor
at Louisville	Beekman	McKneely	Rohde	Dunn	Minor
Notre Dame	Beekman	McKneely	Rohde	Dunn	Minor
at Clemson	Beekman	McKneely	Rohde	Dunn	Minor
Miami	Beekman	McKneely	Rohde	Dunn	Minor
at Florida State	Beekman	McKneely	Rohde	Dunn	Minor
Pittsburgh	Beekman	McKneely	Rohde	Dunn	Minor
Wake Forest	Beekman	McKneely	Rohde	Dunn	Minor
at Virginia Tech	Beekman	McKneely	Rohde	Dunn	Minor
North Carolina	Beekman	McKneely	Rohde	Dunn	Minor
at Boston College	Beekman	McKneely	Groves	Dunn	Minor
at Duke	Beekman	McKneely	Groves	Dunn	Minor

CAVALIERS IN THE PROS

Justin Anderson (2013-15), Valencia Basket (Spain)

Darion Atkins (2012-15), Reggio Emilia (Italy)

Malcolm Brogdon (2012-16), Portland (NBA)

Kihei Clark (2019-23), Milwaukee (G League)

Mamadi Diakite (2016-20), San Antonio (NBA/G League)

Armaan Franklin (2022-23), Denver (G League)

Jayden Gardner (2022-23), Kortrijk(Belgium) **Anthony Gill** (2014-16), Washington (NBA)

Anthony GIII (2014-16), washington (NBA)

Kyle Guy (2017-19), Lenovo Tenerife (Spain)

Devon Hall (2015-18), Milano (Italy) **Joe Harris** (2011-14), Detroit (NBA)

Sam Hauser (2021), Boston (NBA)

Sam Hauser (2021), Boston (NBA) Jay Huff (2018-21), Denver (NBA)

De'Andre Hunter (2017-19), Atlanta (NBA)

Ty Jerome (2017-19), Cleveland (NBA)

Nigel Johnson (2018), KK Kozuv AD Gevgelija (N. Macedonia)

Braxton Key (2019-20), Denver (NBA)

Sylvan Landesberg (2009-10), Gran Canaria (Spain)

Jerome Meyinsse (2007-10), Ironi Hai (Israel)

Laurynas Mikalauskas (2006-08), Neptunas-Akvaservis (Lithuania)

Akil Mitchell (2011-14), Criollos de Caguas (Puerto Rico)

Trey Murphy III (2021), New Orleans (NBA)

London Perrantes (2014-17), Kolossos HH (Greece)

Mike Scott (2008-12), ASVEL Lyon-Villeurbanne (France) Kody Stattmann (2019-22), South East Melbourne (Australia)

Mike Tobey (2013-16), KK Crvena Zvezda (Serbia) **Ben Vander Plas** (2023), BC Siauliai (Lithuania)

Tomas Woldetensae (2020-21), Varese (Italy)

ACC ANNOUCES 2024-25 LEAGUE OPPONENTS

- In 2024-25, Virginia will play Virginia Tech, Louisville and SMU both home and away. The remaining 14 opponents will be single games, seven at home and seven on the road.
- · Virginia will host Boston College, Clemson, Duke, Florida State, Georgia Tech, NC State and Notre Dame at John Paul Jones Arena.
- ·The Cavaliers will travel to Cal, Miami, North Carolina, Pitt, Stanford, Syracuse and Wake Forest.

BEEKMAN EARNS PRESEASON ALL-ACC HONORS

- \cdot Senior guard Reece Beekman was named to the preseason All-ACC first team.
- · In 2022-23, Beekman was named ACC Defensive Player of the Year, All-Defensive Team and All-ACC Third Team.
- · Beekman ranked second nationally and first in the ACC in assist/turnover ratio (3.36), and ranked second in steals (1.8 spg) and third in assists (5.3 apg).

CAVALIERS SIGN COFIE AND SHARMA TO NLIS

- Virginia signed Jacob Cofie (Seattle, Wash.) and Ishan Sharma (Milton, Ontario) to National Letters of Intent.
 Cofie and Sharma will join UVA for the 2024-25 season.
- · Cofie is a 6-10, 230-pound power forward who averaged 20.9 points, 11 rebounds and 5.2 assists during his junior season at Eastside Catholic School in 2022-23.
- · Sharma is a 6-5, 185-pound skilled guard who served as team captain for Fort Erie International Academy, which was the second ranked team in Canada in 2022-23.

VIRGINIA RANKED NO. 21 THIS SEASON

- · Virginia was ranked as high as No. 21 in the Feb. 12 AP-Top 25 poll.
- \cdot The Cavaliers were also ranked No. 22 in the Dec. 11 and Dec. 18 polls, respectively.
- · UVA is 3-3 as a ranked team.
- \cdot UVA was not ranked in the AP preseason top-25 poll for the first time since 2017-18 when it received votes.

ON THE HORIZON

· Virginia will compete at the ACC Tournament on Thursday, March 14 at Capital One Arena in Washington, D.C.

2023-24 Roster

No.	Name	Year	Pos.	Ht.	Wt.	Hometown/High School/Club/Previous School
0	Blake Buchanan	Fr.	F	6-11	225	Coeur d'Alene, Idaho/Lake City
1	Dante Harris	R-Jr.	G	6-0	171	Washington, D.C./Lakeway Christian/Georgetown
2	Reece Beekman ***	Sr.	G	6-3	194	Milwaukee, Wis./Scotlandville Magnet (La.)
4	Andrew Rohde	So.	G	6-6	202	Milwaukee, Wis./Brookfield Central/St. Thomas (Minn.)
5	Desmond Roberts	Fr.	G	6-4	206	Charlottesville, Va./St. Anne's-Belfield
10	Taine Murray **	Jr.	G	6-5	208	Auckland, N.Z./Rosmini College
11	Isaac McKneely *	So.	G	6-4	188	Poca, W.Va./Poca
12	Elijah Gertrude	Fr.	G	6-4	185	Jersey City, N.J./Hudson Catholic Regional
13	Ryan Dunn *	So.	G	6-8	216	Freeport, N.Y./Perkiomen School
21	Anthony Robinson	Fr.	F	6-10	238	Peachtree City, Ga./Christ School (N.C.)
22	Jordan Minor	Gr.	F	6-8	242	Kingston, Mass./Brimmer and May/Merrimack
24	Tristan How *	Sr.	F	6-7	210	Virginia Beach, Va./Norfolk Collegiate
30	Christian Bliss	Fr.	G	6-4	198	Queens, N.Y./George School (Pa.)
34	Jake Groves	Gr.	F	6-9	211	Spokane, Wash./Shadle Park/East. Wash./Oklahoma
35	Leon Bond III	R-Fr.	G/F	6-5	203	Wauwatosa, Wis./Wauwatosa East
42	Bryce Walker	Jr.	G	6-2	200	Beltsville, Md./New Hampton School
* De	enotes letters won					

Head Coach: Tony Bennett (Green Bay '92/15th season)

Associate Head Coach: Ron Sanchez (SUNY Oneonta'97/10th season)
Associate Head Coach: Jason Williford (Virginia '95/15th season)

Assistant Coaches: Orlando Vandross (AIC '92/9th season), Johnny Carpenter (Virginia '13/9th season)

Assistant Coach: Isaiah Wilkins (Virginia'18/3rd season)

Director of Scouting: Brad Soderberg (UW-Stevens Point '85/9th season)
Director of Player Development: Larry Mangino (Montclair State '83/8th season)

Graduate Assistant: Chase Coleman (Virginia'23/1st season)

 $\textbf{Associate AD for Basketball Administration/Operations}: \ \textbf{Ronnie Wideman (Washington State '06/15th season)}$

Program and Operations Assistant: Stelios Tzoutzis (Liberty '13/4th season)
Strength and Conditioning Coach: Mike Curtis (Virginia '98/15th season)
Athletic Trainer: Ethan Saliba (Kansas '79/41st season)

RECORDS WATCH

No.	Name	Career Assists
1.	Kihei Clark (2019-23)	
2.	John Crotty (1988-91)	
3.	Reece Beekman (2021-)	
٥.	Reece Beekillali (2021-)	601
No.	Name	Season Assists
1.	John Crotty (1989-90)	
2.	John Crotty (1988-89)	
3.	Ty Jerome (2018-19)	
	Sean Singletary (2007-08)	
5.	Jeff Jones (1979-80)	
6.	John Johnson (1986-87)	
7.	Reece Beekman (2021-22)	181
8.	Kihei Clark (2022-23)	
9.	Reece Beekman (2023-24)	
	` ,	
No.		Career Steals
1.	Reece Beekman (2021-)	
2.	Othell Wilson (1981-84)	222
No.	Name	Season Steals
1.	Reece Beekman (2021-22)	
2.	Othell Wilson (1983-84)	
3.	Reece Beekman (2023-24)	
٥.	Reece Beekinan (2023-24)	
No.	Name	Career Blocks
1.	Ralph Sampson (1980-83)	
2.	Jay Huff (2018-21)	
3.	Mamadi Diakite (2017-20)	
4.	Chris Alexander (1993-96)	
5.	Isaiah Wilkins (2015-18)	
6.	Travis Watson (2000-03)	
7.	Kris Hunter (1997-99)	
8.	Kadin Shedrick (2020-23)	
9.	Jason Clark (2002-05)	117
10.	Assane Sene (2009-12)	
10.	Steve Castellan (1976-79)	
12.	Ryan Dunn (2023-)	
12.	Nyun Dunn (2020)	
No.		Season Blocks
1.	Ralph Sampson (1979-80)	
2.	Ralph Sampson (1982-83)	103
	Ralph Sampson (1980-81)	103
4.	Ralph Sampson (1981-82)	99
5.	Kris Hunter (1998-99)	
6.	Ryan Dunn (2023-24)	72
No	Nama	Carpor Bointo
No. 37.	Name Kenny Turner (1988-91)	Career Points
38.	Jim Miller (1982-85)	
38. 39.	Mike Katos (1966-68)	
39. 40.	Joe Noertker (1947-50)	
40. 41.	Chip Conner (1962-64)	
41.	Olden Polynice (1984-86)	
42. 43.	Paul Adkins (1958-60)	1,131,1
43. 44.	Reece Beekman (2021-)	
→+.	Devin Smith (2003 05)	1,131 1 121

2023-24 HONORS

Reece Beekman......Presason All-ACC First Team Reece Beekman......ACC Player of the Week (1/22)

GAME 1 - VIRGINIA 80, TARLETON STATE 50



Official Basketball Box Score - Final **Tarleton St. at Virginia** 11/06/23 John Paul Jones Arena, Charlottesv UVA vs Tarleton State Men's Basketball

OVA vs. Laneton State Men's Basketball Officials: Tony H												enderson, Adar	n Flore, An	hony Eades							
Tarlet	on St 50		Re	cord: 0-	1																
				FG	3P	FT	Re	bοι	nds	Fo	uls	TD	AS	Τ0	СТ	Blo	cks	+/-	Shooti	ng By Pe	riod
NO.	Name		Min	M-A	M-A	M-A	OR	DR	TOT	PF	FD	IP	AS	10	31	BS	BA	+/-	1st FG%	7-22	31.8%
5	KiAndre Gaddy	F	19:56	2-6	0-0	0-0	2	2	4	3	2	4	2	0	0	0	1	-25	3PT%	1-5	20.0%
6	Jakorie Smith	F	31:27	2-7	0-2	3-5	1	4	5	4	2	7	2	1	3	0	1	-28	FT%	4-7	57.1%
4	Lue Williams	G	33:19	2-12	0-3	3-5	0	2	2	4	4	7	0	0	2	0	2	-26	2 nd FG%	9-26	34.6%
10	Adam Moussa	G	07:17	0-0	0-0	0-0	0	0	0	1	0	0	0	2	0	0	0	-9	3PT%	2-8	25.0%
11	Bubu Benjamin	G	37:36	3-6	1-1	1-1	0	1	1	4	1	8	3	4	0	2	0	-27	FT%	11-14	78.6%
0	Izzy Miles		28:42	4-8	0-2	2-4	2	3	5	5	3	10	0	3	0	0	0	-20	GM FG%	16-48	33.3%
9	Emmanuel Innocenti		21:31	1-4	1-3	0-0	0	5	5	4	2	3	1	3	1	1	0	-5	3PT%	3-13	23.1%
22	Jalen Thomas		01:55	0-0	0-0	0-0	0	0	0	1	0	0	0	1	0	0	0	0	FT%	15-21	71.4%
13	Devon Barnes		15:02	2-4	1-2	6-6	0	1	1	1	5	11	0	0	0	0	0	-6	Dead	Ball Rebo	unds: 1, 0
12	Nasan Ayala		03:16	0-1	0-0	0-0	0	1	1	1	0	0	0	1	0	0	1	-4			
Tear	n						2	1	3			0		1							
Tota	ls			16-48	3-13	15-21	7	20	27	28	19	50	8	16	6	3	5	-30			
										_											

	Shooti	ng By Pe	eriod
-	1st FG%	7-22	31.8%
5	3PT%	1-5	20.0%
8	FT%	4-7	57.1%
6	2 nd FG%	9-26	34.6%
9	3PT%	2-8	25.0%
7	FT%	11-14	78.6%
0	GM FG%	16-48	33.3%
5	3PT%	3-13	23.1%
1	FT%	15-21	71.4%
ò	Dead	Ball Rebo	unds: 1, 0
	I		

VI	-1- 00			•								ıe	cnnı	cai	roui	S::N	JNE
virgii	nia - 80	HE	cord: 1-	3P	FT	Da	h a	nds	E.	uls					Die	cks	
			-			-			-	-	TP	AS	то	ST			+/-
NO.	Name	Min	M-A	M-A	M-A	OR	DR	TOT	PF	FD					BS	BA	
34	Jacob Groves F	14:42	3-4	3-4	0-0	0	1	1	4	1	9	1	0	1	0	0	20
2	Reece Beekman G	27:27	5-9	0-3	6-7	0	4	4	2	7	16	7	0	3	1	0	34
4	Andrew Rohde G	25:56	2-8	2-5	0-0	0	3	3	0	0	6	1	2	0	0	2	20
11	Isaac McKneely G	28:47	4-8	4-8	3-4	0	4	4	3	3	15	4	3	1	0	0	12
13	Ryan Dunn G	21:04	2-3	1-2	4-8	2	5	7	2	6	9	1	0	1	2	0	5
0	Blake Buchanan	16:56	0-2	0-0	1-4	0	4	4	2	2	1	0	1	0	1	1	13
35	Leon Bond III	16:42	4-5	0-0	4-6	5	4	9	0	3	12	0	0	2	0	0	15
1	Dante Harris	23:31	1-3	0-0	5-8	1	2	3	3	5	7	1	0	1	0	0	13
10	Taine Murray	10:57	2-2	0-0	1-2	0	1	1	2	1	5	0	1	0	0	0	7
22	Jordan Minor	11:42	0-1	0-0	0-0	2	1	3	1	0	0	0	1	0	1	0	9
24	Tristan How	02:16	0-2	0-0	0-0	0	0	0	0	0	0	0	0	0	0	0	2
Tear	n	•	•			0	1	1			0		0				
Tota	ils		23-47	10-22	24-39	10	30	40	19	28	80	15	8	9	5	3	30
												Te	chni	cal	Foul	s::N	ONE

eriod	otin	Shoo	
58.3%		FG%	1 st
55.6%	%	3PT%	
76.9%		FT%	
39.1%		FG%	2 nd
38.5%	%	3PT%	
53.8%		FT%	
48.9%		FG%	GM
45.5%	6	3PT%	
61.5%		FT%	
		FT% Dea	

	TSU	UVA	Points from
Biggest lead	0 (1 st 20:00)	30 (2 nd 0:48)	Turnovers
Best Scoring Run	8(2 nd 11·02)	9(2 nd 8·06)	Paint
Lead Changes	(=)	0	Second Chance
Times Tied	- 1	0	Fast Breaks

oints from	TSU	UVA	F
urnovers	9	14	lt
aint	22	24	lt
econd Chance	7	12	
ast Breaks	4	8	П
ench	24	25	
			_

]	Period	by Po	eriod S	coring
l		1st	2nd	TOT
	TSU	19	31	50
	UVA	43	37	80

GAME 2 - VIRGINIA 73, FLORIDA 70



Official Basketball Box Score - Final Virginia at Florida

11/10/23 Spectrum Center, Charlotte, N.C.
2023-24 Men's Basketball

	e e							2023	24 Mei	us Ba	skett	xall										
																		Offic	ials: Pat	Adams,	Lee Cassi	ell, AJ Desai
Virgi	nia - 73		Re	cord: 2-	0																	
				FG	3P	FT	Re	bou	ınds	Fo	uls	Ŧ	AS	т0	СТ	Blo	cks	. /	S	hootir	ng By Pe	riod
NO.	Name		Min	M-A	M-A	M-A	OR	DR	TOT	PF	FD	IP	AS	10	31	BS	BA	+/-	1 st F	G%	17-34	50.0%
2	Reece Beekman	D	33:40	5-13	2-4	1-4	1	2	3	1	4	13	5	1	3	1	1	-3	3	PT%	4-8	50.0%
4	Andrew Rohde	G	35:39	3-6	1-3	0-0	1	1	2	1	2	7	2	1	2	0	0	5	F	T%	1-2	50%
11	Isaac McKneely	G	35:24	3-10	2-4	1-2	0	6	6	2	2	9	1	1	0	1	0	6	2 nd F	G%	9-24	37.5%
13	Ryan Dunn	G	32:47	3-7	0-3	0-0	1	7	8	2	2	6	2	1	7	0	0	9	3	PT%	3-10	30.0%
34	Jacob Groves	G	16:19	4-7	2-3	2-2	0	0	0	4	1	12	2	0	1	0	1	-8	F	Т%	13-22	59.1%
0	Blake Buchanan		26:52	4-7	0-0	10-16	5	2	7	2	8	18	1	1	0	0	1	8	GM F	G%	26-58	44.8%
1	Dante Harris		15:17	3-5	0-1	0-0	0	0	0	1	0	6	2	0	2	0	0	1	3	PT%	7-18	38.9%
35	Leon Bond III		04:02	1-3	0-0	0-0	1	0	1	1	0	2	0	0	0	0	1	-3	F	T%	14-24	58.3%
Tea	m						0	3	3			0		1		•				Dead I	Ball Rebo	unds: 7, 0
Tota	ils			26-58	7-18	14-24	9	21	30	14	19	73	15	6	15	2	4	3				
													Te	chn	ical	Foul	s::N	ONE				

	Shoo	ting By P	eriod
-	1 st FG%	17-34	50.0%
3	3PT%	6 4-8	50.0%
	FT%	1-2	50%
	2 nd FG%	9-24	37.5%
	3PT9	6 3-10	30.0%
3	FT%	13-22	59.1%
	GM FG%	26-58	44.8%
	3PT%	6 7-18	38.9%
3	FT%	14-24	58.3%
	Dea	d Ball Reb	ounds: 7, 0

Florid	da - 70		Re	cord: 1-	1													
				FG	3P	FT	Re	bou	nds	Fo	uls	TP	40	то	СТ	Blo	cks	
NO.	Name		Min	M-A	M-A	M-A	OR	DR	TOT	PF	FD	IP	AS	10	31	BS	BA	+/-
4	Tyrese Samuel	F	31:52	5-9	0-2	0-0	2	9	11	3	2	10	3	4	1	1	0	3
3	Micah Handlogten	С	26:23	7-10	0-0	0-0	8	6	14	5	0	14	2	1	1	2	0	7
1	Walter Clayton Jr.	G	34:32	3-11	1-6	5-6	0	4	4	1	3	12	5	5	0	1	0	-4
2	Riley Kugel	G	34:27	6-18	1-6	1-3	1	3	4	0	3	14	1	4	1	0	1	5
5	Will Richard	G	31:11	4-10	4-7	4-4	1	0	1	2	2	16	1	1	1	0	1	-1
10	Thomas Haugh		11:07	0-1	0-0	1-2	2	2	4	4	2	1	1	0	0	0	0	-6
11	Denzel Aberdeen		09:58	0-1	0-1	0-0	0	1	1	1	2	0	1	0	0	0	0	-7
21	Alex Condon		10:38	0-3	0-1	0-0	3	0	3	2	0	0	1	1	0	0	0	-10
23	Julian Rishwain		09:52	1-2	1-2	0-0	0	1	1	1	0	3	1	0	0	0	0	-2
Tear	m		•		•		4	0	4			0		0				
Tota	ıls			26-65	7-25	11-15	21	26	47	19	14	70	16	16	4	4	2	-3
													T,	ohr	iool	Eau	lo::N	ONE

Shootii	ng By Pe	riod
1st FG%	14-32	43.8%
3PT%	5-14	35.7%
FT%	2-2	100%
2 nd FG%	12-33	36.4%
3PT%	2-11	18.2%
FT%	9-13	69.2%
GM FG%	26-65	40.0%
3PT%	7-25	28.0%
FT%	11-15	73.3%

	UVA	UF	Po
Biggest lead	11 (2 nd 14:42)	8 (1 st 15:31)	
Best Scoring Run	11(1 st 11:09)	12(2 nd 8:15)	Pa
Lead Changes	11		Se
Times Tied	9		Fa
Time with Lead	27:09	08:54	В

ints from	UVA	UF	Period	by Pe	eriod S	coring
rnovers	11	6		1st	2nd	TOT
int	30	38	11374	39	0.4	70
cond Chance	11	19	UVA	39	34	73
st Breaks	6	7	UF	35	35	70
ench	26	4	UF	35	ან	/0

GAME 3 - VIRGINIA 80, NORTH CAROLINA A&T 51



 Biggest lead
 0 (1st 20:00)
 34 (2nd 5:44)

 Best Scoring Run
 6(2nd 16:51)
 10(1st 8:55)

Lead Changes Times Tied Time with Lead

Time with Lead

00:00 39:38

Official Basketball Box Score - Final N.C. A&T at Virginia

			FG	3P	FT	Re	bou	nds	Fo	uls	TP	40	то	ет	Blo	cks	+/-
NO.	Name	Min	M-A	M-A	M-A	OR	DR	TOT	PF	FD	11-	AS	10	31	BS	BA	+/-
1	Jeremy Robinson F	28:52	1-6	0-3	0-0	0	5	5	1	0	2	0	0	0	0	1	-25
5	Evan Joyner F	20:37	3-6	1-3	0-0	2	3	5	3	1	7	1	1	0	0	1	-21
16	Nikolaos Chitikoudis F	27:30	3-5	0-0	1-3	0	4	4	3	3	7	1	2	2	2	0	-10
3	Camian Shell G	33:53	0-3	0-2	3-4	0	2	2	1	3	3	6	2	0	0	2	-28
7	Landon Glasper G	33:16	5-16	5-11	3-3	1	0	1	2	1	18	1	2	1	0	3	-26
0	Kyle Duke	24:25	3-9	0-5	2-2	1	0	1	2	1	8	1	3	1	0	2	-19
15	Jalal McKie	16:41	1-5	1-4	0-0	0	0	0	1	2	3	0	0	0	0	1	-13
10	Uchenna Kellman-Nicholes	13:36	1-3	1-3	0-0	0	0	0	0	0	3	1	0	0	0	0	-5
23	Ahmad Hamilton	01:10	0-0	0-0	0-0	0	0	0	0	0	0	0	0	0	0	0	2
Tear	eam					2	4	6			0		1				
Tota	otals			8-31	9-12	6	18	24	13	11	51	11	11	4	2	10	-29

/-		Shooti	ng By Pe	riod
	1 st	FG%	6-28	21.4%
25		3PT%	1-15	6.7%
21		FT%	6-9	66.7%
10	2 nd	FG%	11-25	44.0%
28		3PT%	7-16	43.8%
26		FT%	3-3	100%
19	GM	FG%	17-53	32.1%
13		3PT%	8-31	25.8%
5		FT%	9-12	75.0%
2		Dead	Ball Rebo	unds: 2, 0

Shooting By Peri FG% 18-28 3PT% 6-8 FT% 7-8

| Shooting By Period | 18-28 | 64.3% | 3PT% | 6-8 | 75.0% | F% | 7-8 | 87.5% | 2nd FG% | 13-29 | 44.8% | 3PT% | 0-5 | 0.0% | F% | 5-8 | 62.5% | GM FG% | 31-57 | 54.4% | 3PT% | 6-13 | 46.2% | FF% | 12-16 | 75.0% | Deat Bill Belboundit | 1.0 | 1.0 | 1.0 | 1.0 | 1.0 | 1.0 | 1.0 | 1.0 | 1.0 | 1.0 | 1.0 | 1.0 | 1.0 | 1.0 | 1.0 | 1.0 | 1.0 | 1.0 | 1.0 | 1.0 | 1.0 | 1.0 | 1.0 | 1.0 | 1.0 | 1.0 | 1.0 | 1.0 | 1.0 | 1.0 | 1.0 | 1.0 | 1.0 | 1.0 | 1.0 | 1.0 | 1.0 | 1.0 | 1.0 | 1.0 | 1.0 | 1.0 | 1.0 | 1.0 | 1.0 | 1.0 | 1.0 | 1.0 | 1.0 | 1.0 | 1.0 | 1.0 | 1.0 | 1.0 | 1.0 | 1.0 | 1.0 | 1.0 | 1.0 | 1.0 | 1.0 | 1.0 | 1.0 | 1.0 | 1.0 | 1.0 | 1.0 | 1.0 | 1.0 | 1.0 | 1.0 | 1.0 | 1.0 | 1.0 | 1.0 | 1.0 | 1.0 | 1.0 | 1.0 | 1.0 | 1.0 | 1.0 | 1.0 | 1.0 | 1.0 | 1.0 | 1.0 | 1.0 | 1.0 | 1.0 | 1.0 | 1.0 | 1.0 | 1.0 | 1.0 | 1.0 | 1.0 | 1.0 | 1.0 | 1.0 | 1.0 | 1.0 | 1.0 | 1.0 | 1.0 | 1.0 | 1.0 | 1.0 | 1.0 | 1.0 | 1.0 | 1.0 | 1.0 | 1.0 | 1.0 | 1.0 | 1.0 | 1.0 | 1.0 | 1.0 | 1.0 | 1.0 | 1.0 | 1.0 | 1.0 | 1.0 | 1.0 | 1.0 | 1.0 | 1.0 | 1.0 | 1.0 | 1.0 | 1.0 | 1.0 | 1.0 | 1.0 | 1.0 | 1.0 | 1.0 | 1.0 | 1.0 | 1.0 | 1.0 | 1.0 | 1.0 | 1.0 | 1.0 | 1.0 | 1.0 | 1.0 | 1.0 | 1.0 | 1.0 | 1.0 | 1.0 | 1.0 | 1.0 | 1.0 | 1.0 | 1.0 | 1.0 | 1.0 | 1.0 | 1.0 | 1.0 | 1.0 | 1.0 | 1.0 | 1.0 | 1.0 | 1.0 | 1.0 | 1.0 | 1.0 | 1.0 | 1.0 | 1.0 | 1.0 | 1.0 | 1.0 | 1.0 | 1.0 | 1.0 | 1.0 | 1.0 | 1.0 | 1.0 | 1.0 | 1.0 | 1.0 | 1.0 | 1.0 | 1.0 | 1.0 | 1.0 | 1.0 | 1.0 | 1.0 | 1.0 | 1.0 | 1.0 | 1.0 | 1.0 | 1.0 | 1.0 | 1.0 | 1.0 | 1.0 | 1.0 | 1.0 | 1.0 | 1.0 | 1.0 | 1.0 | 1.0 | 1.0 | 1.0 | 1.0 | 1.0 | 1.0 | 1.0 | 1.0 | 1.0 | 1.0 | 1.0 | 1.0 | 1.0 | 1.0 | 1.0 | 1.0 | 1.0 | 1.0 | 1.0 | 1.0 | 1.0 | 1.0 | 1.0 | 1.0 | 1.0 | 1.0 | 1.0 | 1.0 | 1.0 | 1.0 | 1.0 | 1.0 | 1.0 | 1.0 | 1.0 | 1.0 | 1.0 | 1.0 | 1.0 | 1.0 | 1.0 | 1.0 | 1.0 | 1.0 | 1.0 | 1.0 | 1.0 | 1.0 | 1.0 | 1.0 | 1.0 | 1.0 | 1.0 | 1.0 | 1.0 | 1.0 | 1.0 | 1.0 | 1.0 | 1.0 | 1.0 | 1.0 | 1.0 | 1.0 | 1.0 | 1.0 | 1.0 | 1.0 | 1.0 | 1.0 | 1.0 | 1.0 | 1.0 | 1.0 | 1.0 | 1.0 | 1.0 | 1.0 | 1.0 | 1.0 | 1.0 | 1.0 | 1.0 | 1.0 | 1.0 | 1.0 | 1.0

									Τe	chn	ical	Foul	s::N	DNE			
/irgir	nia - 80	Rei	cord: 3-0	0													
			FG	3P	FT	Re	bou	ınds	Fo	uls	TP	۸.	то	ст	Blo	cks	+/-
NO.	Name	Min	M-A	M-A	M-A	OR	DR	TOT	PF	FD	IP	AS	10	51	BS	BA	+/-
0	Blake Buchanan F	15:10	3-6	0-0	0-0	1	2	3	2	1	6	2	0	1	1	0	6
2	Reece Beekman G	20:52	2-9	1-3	0-0	0	4	4	0	1	5	7	0	1	0	1	18
4	Andrew Rohde G	23:14	3-7	0-3	0-0	0	3	3	0	0	6	5	2	0	0	1	17
11	Isaac McKneely G	14:28	3-4	2-2	0-0	0	1	1	1	2	8	1	0	0	1	0	22
13	Ryan Dunn G	21:13	4-5	0-0	5-6	4	7	11	1	3	13	1	0	2	3	0	25
1	Dante Harris	25:09	0-2	0-0	2-4	0	5	5	2	2	2	3	3	2	2	0	19
34	Jacob Groves	20:41	4-6	2-2	1-2	3	6	9	1	2	11	2	1	1	1	0	29
10	Taine Murray	22:35	2-4	1-2	2-2	0	0	0	1	1	7	1	0	0	1	0	10
35	Leon Bond III	18:47	8-10	0-0	0-0	2	1	3	0	0	16	0	1	0	1	0	4
22	Jordan Minor	12:14	2-3	0-0	2-2	1	1	2	2	1	6	0	1	0	0	0	2
42	Bryce Walker	03:10	0-1	0-1	0-0	0	0	0	0	0	0	0	0	0	0	0	-3
24	Tristan How	02:27	0-0	0-0	0-0	0	0	0	1	0	0	0	0	0	0	0	-4
Tear	n					0	1	1			0		0				
Tota	le		31-57	6-13	12-16	11	31	42	11	13	80	22	8	7	10	2	29

_				Point:	s from		NC	TUV	A	Do	hair	har D	aria	40.	arin	~		
NO				-1		_						_						
								Te	chn	ical	Foul	s::N	ONE					
			31-57	6-13	12-16	11	31	42	11	13	80	22	8	7	10	2	29	
				•		0	1	1			0		0					
		02:27	0-0	0-0	0-0	0	0	0	1	0	0	0	0	0	0	0	-4	
ər		03:10	0-1	0-1	0-0	0	0	0	0	0	0	0	0	0	0	0	-3	
r		12:14	2-3	0-0	2-2	1	1	2	2	1	6	0	1	0	0	0	2	
II		18:47	8-10	0-0	0-0	2	1	3	0	0	16	0	1	0	1	0	4	
у		22:35	2-4	1-2	2-2	0	0	0	1	1	7	1	0	0	1	0	10	
es		20:41	4-6	2-2	1-2	3	6	9	1	2	11	2	1	1	1	0	29	
3		25:09	0-2	0-0	2-4	0	5	5	2	2	2	3	3	2	2	0	19	
	G	21:13	4-5	0-0	5-6	4	7	11	1	3	13	1	0	2	3	0	25	
eely	G	14:28	3-4	2-2	0-0	0	1	1	1	2	8	1	0	0	1	0	22	

6-13	12-16	11	31	42	11	13	80	22	8	7	10	2
								Te	chn	ical	Fouls	::N
oints	s from		NCT	U۷	Ά	Per	riod	by P	erio	d S	coring	ī
Turno	vers		7	6	ì			1st	2n		TOT	٦
Paint		ī	10	40	٥٦							1
Secor	nd Chan	ce	2	15	5	N	СТ	19	3:	2	51	1
ast E	Breaks		9	3	ı			49	3		80	1
Bench	1		14	42	2	UVA	49	3	٠	80		

GAME 4 - VIRGINIA 62, TEXAS SOUTHERN 33



Official Basketball Box Score - Final Texas Southern at Virginia

Doug Shows, Trey Styons, Isaac Barnett

																	Offic	cials: [
Texas	Southern - 33		Re	cord: 0-	3							_						
				FG	3P	FT	Re	bοι	ınds	Fo	uls	TP	•	то	СТ	Blo	cks	
NO.	Name		Min	M-A	M-A	M-A	OR	DR	TOT	PF	FD	IP	AS	10	51	BS	BA	+/-
1	Kenny Hunter	F	19:58	1-4	0-0	0-0	1	3	4	2	0	2	0	0	1	1	0	-11
2	Jahmar Young Jr.	F	28:46	3-7	0-0	1-3	5	0	5	4	4	7	0	4	0	0	2	-21
3	PJ Henry	G	24:22	3-10	1-3	0-0	1	1	2	1	0	7	1	3	1	0	2	-12
7	Deon Stroud	G	18:53	1-4	0-1	2-2	0	3	3	0	3	4	0	3	4	0	1	-6
11	Jonathan Cisse	G	21:18	2-5	1-2	1-2	0	1	1	1	2	6	1	1	0	0	2	-16
12	Zytarious Mortle		07:55	1-3	0-1	1-2	0	1	1	1	0	3	0	1	0	0	0	-9
32	Kehlin Farooq		16:46	1-3	1-3	0-0	1	2	3	4	2	3	0	1	1	0	1	-12
8	Shaqir O'Neal		19:10	0-1	0-1	1-2	0	1	1	0	2	1	0	0	0	2	0	-20
5	Jaylen Wysinger		15:39	0-4	0-2	0-0	0	3	3	1	0	0	1	5	0	0	2	-9
0	Kolby Granger		10:46	0-4	0-3	0-0	0	1	1	0	2	0	1	1	1	0	0	-12
4	Chris Craig		16:27	0-1	0-0	0-0	0	2	2	3	0	0	1	1	0	0	0	-17
Tear	n						5	3	8			0		0				
Totals 12-46 3-16							13	21	34	17	15	33	5	20	8	3	10	-29

FG%	5-24	20.8%							
3PT%	2-9	22.2%							
FT%	2-3	66.7%							
FG%	7-22	31.8%							
3PT%	1-7	14.3%							
FT%	4-8	50%							
FG%	12-46	26.1%							
3PT%	3-16	18.8%							
FT% 6-11 54.5%									
	3PT% FT% FG% 3PT% FT% FG% 3PT%	3PT% 2-9 FT% 2-3 FG% 7-22 3PT% 1-7 FT% 4-8 FG% 12-46 3PT% 3-16							

Technical Fouls::NONE

												•••			· • • • •		J
Virgir	nia - 62	Re	cord: 4-	0													
			FG	3P	FT	Re	bou	nds	Fo	uls	TP	40	то	ст	Blo	cks	+/-
NO.	Name	Min	M-A	M-A	M-A	OR	DR	TOT	PF	FD	11-	AS	10	31	BS	BA	+/-
0	Blake Buchanan F	22:00	1-2	0-0	3-5	2	2	4	2	3	5	0	1	1	3	0	6
1	Dante Harris G	27:03	2-6	2-2	0-0	0	4	4	2	3	6	2	2	1	0	0	11
2	Reece Beekman G	27:22	4-11	0-4	0-0	0	3	3	3	1	8	4	3	4	3	0	20
4	Andrew Rohde G	28:34	2-5	1-1	1-2	0	3	3	0	1	6	3	3	1	0	1	21
13	Ryan Dunn G	24:47	3-5	1-3	8-9	2	3	5	2	5	15	2	0	3	4	0	16
34	Jacob Groves	16:33	3-6	0-3	1-1	1	1	2	2	2	7	0	0	0	0	0	23
10	Taine Murray	20:52	1-2	1-2	1-2	0	3	3	1	1	4	0	2	0	0	0	27
35	Leon Bond III	20:09	4-7	0-0	0-0	1	2	3	2	0	8	1	0	3	0	0	18
22	Jordan Minor	07:04	1-3	0-0	0-0	3	0	3	1	0	2	1	0	0	0	2	1
24	Tristan How	02:48	0-1	0-1	0-0	0	0	0	0	0	0	0	0	0	0	0	1
42	Bryce Walker	02:48	0-0	0-0	1-2	0	1	1	0	1	1	0	0	0	0	0	1
Team						1	2	3			0		0				
Tota	ls		21-48	5-16	15-21	10	24	34	15	17	62	13	11	13	10	3	29

							Te	chnica	Fouls::
	TSU	UVA	Points from	TSII	UVA	Period	by D	oriod C	ooring
Biggest lead	2 (1st 19:10)	31 (2 nd 2:23)	Turnovers	8	21	renou	1st	2nd	TOT
Best Scoring Run	6(2 nd 17:21)	14(2 nd 7:07)	Paint	14	28				
Lead Changes		1	Second Chance	3	15	TSU	14	19	33
Times Tied		1	Fast Breaks	6	8	UVA	26	36	62
Time with Lead	00:21	37:04	Bench		22	UVA	26	36	62

	Shooti	ing By Pe	eriod						
1 st	FG%	9-22	40.9%						
	зрт%	3-10	30.0%						
	FT%	5-7	71.4%						
2 nd	FG%	12-26	46.2%						
	зрт%	2-6	33.3%						
	FT%	10-14	71.4%						
GM	FG%	21-48	43.8%						
	3PT%	5-16	31.3%						
	FT%	15-21	71.4%						
Dead Ball Rebounds: 2, 0									

GAME 5 - WISCONSIN 65, NO. 24 VIRGINIA 41



NO. Name

5 Tyler Wahl 22 Steven Crowl

11 Max Klesmit

23 Chucky Hepburn 4 Kamari McGee 14 Carter Gilmore

25 John Blackwell 31 Nolan Winter 3 Connor Essegian

10 Isaac Lindsey 21 Chris Hodges 35 Markus Ilver 12 Luke Haertle 15 Isaac Gard

AJ Storr

Official Basketball Box Score - Final Wisconsin at Virginia 11/20/23 Suncoast Credit Union Arena, Fort Myers, Fla. 2023-24 Men's Basketball

2023-24 Men's Basketball											Of	ficials:	Ted V	alentine I	ee Cassel	. KB Burdett				
	Red	ord: 3-2	:																	
		FG	3P	FT	Re	bou	nds	Fo	uls	TP	40	то	СТ	Blo	cks	+/-		Shooti	ng By Pe	riod
	Min	M-A	M-A	M-A	OR	DR	TOT	PF	FD	1	A	2	31	BS	ВА	+/-	1 st	FG%	10-33	30.3%
F	25:32	4-13	0-0	1-2	7	3	10	1	1	9	2	0	1	0	3	8		3PT%	3-8	37.5%
F	27:38	7-10	1-1	0-0	4	6	10	0	0	15	2	3	0	1	2	18		FT%	5-6	83.3%
G	21:12	2-6	1-2	2-2	2	4	6	0	1	7	2	2	1	0	1	6	2 nd	FG%	15-29	51.7%
G	30:46	4-7	1-3	0-0	0	3	3	1	3	9	1	1	0	0	0	14		3PT%	5-10	50.0%
G	29:30	1-8	1-4	0-0	0	0	0	2	2	3	6	0	1	0	1	17		FT%	2-2	100%
	14:01	1-3	1-1	0-0	0	0	0	1	0	3	2	0	0	0	0	19	GM	FG%	25-62	40.3%
	13:25 2-2 0-0 (1	3	4	0	0	4	0	1	0	0	0	16		3PT%	8-18	44.4%
	17:45 2-7 2-3					3	4	2	3	10	0	0	0	0	1	18		FT%	7-8	87.5%
	11:19	1-3	1-2	0-0	1	2	3	0	0	3	0	0	1	0	0	6		Dead	Ball Rebo	unds: 0, 0
	04:17	1-3	0-2	0-0	0	2	2	0	0	2	0	0	0	0	0	-2				
	01:03	0-0	0-0	0-0	1	0	1	0	0	0	0	0	0	0	0	0				
	01:03	0-0	0-0	0-0	0	0	0	0	0	0	0	0	0	0	0	0				
	01:03	0-0	0-0	0-0	0	0	0	0	0	0	0	0	0	0	0	0				
	00:43	0-0	0-0	0-0	0	1	1	0	0	0	0	0	0	0	0	0				
00:43 0-0 0-0 0-0 0 0									0	0	0	0	0	0	0	0				
3 1 4										0		2								
		25-62	8-18	7-8	20	28	48	7	10	65	15	9	4	1	8	24				
		. —						. —			Т	echr	ical	Foul	s::N	ONE				

Virginia - 41	Record: 4-1

			FG	3P	FT	Re	Rebounds		Fouls		TP	AS	24	то	ет	Blo	cks	+/-
NO.	Name	Min	M-A	M-A	M-A	OR	DR	TOT	PF	FD	IP	AS	10	31	BS	BA	+/-	
0	Blake Buchanan F	14:29	0-2	0-0	0-0	2	1	3	1	1	0	0	1	0	2	1	-12	
2	Reece Beekman G	34:05	6-12	2-3	3-3	1	3	4	1	3	17	7	2	2	0	0	-23	
4	Andrew Rohde G	30:01	2-6	1-3	0-0	0	2	2	1	0	5	3	0	0	0	0	-16	
11	Isaac McKneely G	32:34	3-7	1-1	2-2	0	1	1	1	1	9	0	1	1	0	0	-9	
13	Ryan Dunn G	26:28	3-6	0-2	0-0	0	6	6	3	0	6	0	1	2	5	0	-5	
1	Dante Harris	17:21	0-3	0-1	0-0	0	1	1	1	0	0	0	2	0	0	0	-21	
22	Jordan Minor	04:55	0-0	0-0	0-0	0	0	0	1	1	0	0	0	0	0	0	-2	
34	Jacob Groves	20:47	1-7	0-3	2-2	0	2	2	1	1	4	0	1	0	0	0	-14	
35	Leon Bond III	13:21	0-1	0-0	0-0	0	0	0	0	0	0	0	0	0	1	0	-15	
10	Taine Murray	05:59	0-2	0-1	0-0	0	0	0	0	0	0	0	0	0	0	0	-3	
Tean	n					0	2	2			0		0					
Tota	Is		15-46	4-14	7-7	3	18	21	10	7	41	10	8	5	8	1	-24	

.		3110011	iiy by F	eriou
ı	1 st	FG%	5-21	23.8%
2		3PT%	2-7	28.6%
3		FT%	6-6	100%
3	2 nd	FG%	10-25	40.0%
		3PT%	2-7	28.6%
		FT%	1-1	100%
١	GM	FG%	15-46	32.6%
		3PT%	4-14	28.6%
1		FT%	7-7	100.0%
5		Dead	Ball Reb	ounds: 0, 0

Technical Fouls::NONE

	Wis	UVa					
Biggest lead	24 (2 nd 3:21)	0 (1 st 20:00)					
Best Scoring Run	11(2 nd 9:35)	5(1st 8:21)					
Lead Changes	0						
Times Tied	1						
Time with Lead	39:09	00:00					

Points from	Wis	UVa	Period
Turnovers	10	13	
Paint	30	14	
Second Chance	12	5	Wis
Fast Breaks	0	4	111/-
Bench	22	4	UVa

JVa	Daviad	bu D	aulad C	Scoring
13	Period	1st		TOT
14 5	Wis	28	37	65
4				

GAME 6 - NO. 24 VIRGINIA 56, WEST VIRGINIA 54



NO. Name

Totals

11 Quinn Slazinski

22 Josiah Harris

7 Jesse Edwards 2 Kobe Johnson 14 Seth Wilson 24 Pat Suemnick

Official Basketball Box Score - Final West Virginia at Virginia

Suncoast Credit Union Arena, Fort Myers, Fla.

2023-24 Men's Basketball 11/22/23 Suno

9-28 32.19

Officials: Brian Dorsey, Courtney Green, KB Burdett FG 3P M-A M-A FT Rebounds Fouls TP AS TO ST Blocks BS BA Min st FG%

0 0 0 0 0 0 2 2 0 0 0 1 0 0 nd FG% 10-23 43.5% 3PT% 6-12 FT% 5-8 M FG% 19-51 GM FG% 37.3% 3PT% 7-21 FT% 9-13 33.3% 69.2% 19-51 7-21 9-13 12 29 41 13 14 54 12 16 3 2

Technical Fouls:Slazinski 2nd6:38

Virgir	nia - 56	Re	cord: 5-	1														
			FG	3P	FT	Rebounds Fouls			Fouls		Fouls		۸.	то	ет	Blo	cks	+/-
NO.	Name	Min	M-A	M-A	M-A	OR	DR	TOT	PF	FD	TP	AS	10	31	BS	BA	+/-	
0	Blake Buchanan	F 13:55	0-2	0-0	2-2	0	2	2	5	2	2	0	1	0	2	1	5	
2	Reece Beekman	35:37	5-11	1-4	1-2	0	4	4	0	1	12	5	4	4	0	0	-1	
4	Andrew Rohde	28:30	2-4	0-1	2-4	0	1	1	0	2	6	1	0	0	0	0	3	
11	Isaac McKneely	35:39	2-9	2-5	2-2	0	5	5	1	2	8	2	2	1	0	1	10	
13	Ryan Dunn	28:58	5-11	0-3	3-6	2	3	5	3	5	13	0	1	2	1	0	3	
22	Jordan Minor	01:40	1-1	0-0	0-0	0	0	0	2	0	2	0	0	0	0	0	0	
35	Leon Bond III	21:05	4-8	0-1	0-0	4	3	7	1	0	8	2	1	0	0	0	0	
34	Jacob Groves	21:01	2-5	1-3	0-0	0	0	0	2	0	5	0	0	1	0	0	-9	
1	Dante Harris	08:35	0-1	0-1	0-0	0	2	2	1	0	0	0	0	0	0	0	-2	
10	Taine Murray	05:00	0-0	0-0	0-0	0	0	0	0	0	0	0	0	0	0	0	1	
Tear	n	•				0	2	2			0		0					
Tota	ls		21-52	4-18	10-16	6	22	28	15	12	56	10	9	8	3	2	2	
																	_	

+/-		Shooting By Period													
	1 st	FG%	10-27	37.0%											
5		3PT%	3-11	27.3%											
-1		FT%	3-4	75%											
3	2 nd	FG%	11-25	44.0%											
10		3PT%	1-7	14.3%											
3		FT%	7-12	58.3%											
0	GM	FG%	21-52	40.4%											
0		3PT%	4-18	22.2%											
-9		FT%	10-16	62.5%											
-2		Dead	Ball Rebo	unds: 2, 0											

Technical Fouls: McKneely 2nd6:38

	WVU	UVa											
Discontinue			Points from	wvu	UVa	Period	Period by Period Scoring						
	,	10 (2 nd 13:18)	Turnovers	4	18		1st	2nd	TOT				
Best Scoring Run	9(2 nd 8:41)	6(2 nd 16:47)	Paint	16	24								
Lead Changes		16	Second Chance	8	7	wvu	23	31	54				
Times Tied	11		Fast Breaks	8	4	UVa	26	30	56				
Time with Lead	05:10	25:53	Bench	12	15	Uva	26	30	56				

GAME 7 - VIRGINIA 59, NO. 14 TEXAS A&M 47



Official Basketball Box Score - Final Texas A&M at Virginia

ls: Roger Avers. John Gaffney. James Breedin

Texas	A&M - 47	Re	cord: 6-2	2													
			FG	3P	FT	Rebounds Fouls			uls	TP	Λς.	то	ет	Blocks		+/-	
NO.	Name	Min	M-A	M-A	M-A	OR	DR	TOT	PF	FD		73		٥.	BS	BA	T/-
10	Wildens Leveque I	14:04	0-1	0-0	5-6	4	0	4	1	3	5	0	1	0	1	1	-17
15	Henry Coleman III I	35:00	8-14	0-0	0-0	7	7	14	1	1	16	1	1	2	0	3	-10
0	Jace Carter C	29:26	3-8	1-4	0-0	0	3	3	0	0	7	0	1	0	0	2	-13
2	Hayden Hefner C	18:04	1-9	1-4	0-0	0	0	0	0	1	3	1	2	0	0	0	-4
4	Wade Taylor IV	35:42	2-10	1-6	4-6	0	4	4	3	5	9	4	5	0	0	1	-9
11	Andersson Garcia	27:52	1-1	0-0	0-0	1	4	5	2	0	2	1	2	2	0	0	6
5	Eli Lawrence	13:07	1-6	1-4	0-0	0	3	3	4	1	3	0	2	0	0	0	-1
13	Solomon Washington	16:17	1-4	0-3	0-0	1	2	3	0	0	2	0	0	2	0	1	-10
35	Manny Obaseki	08:36	0-3	0-2	0-0	0	0	0	1	0	0	0	1	0	0	0	-2
3	Bryce Lindsay	01:52	0-0	0-0	0-0	0	0	0	0	0	0	0	1	1	0	0	0
Tean	n					5	1	6			0		0				
Tota	ls		17-56	4-23	9-12	18	24	42	12	11	47	7	16	7	1	8	-12

1 st	FG%	10-27	37.0%
	3PT%	2-11	18.2%
	FT%	4-5	80%
2 nd	FG%	7-29	24.1%
	3PT%	2-12	16.7%
	FT%	5-7	71.4%
GM	FG%	17-56	30.4%
	3PT%	4-23	17.4%
	FT%	9-12	75.0%

irginia - 59	Rec	ord: 6-1	
		FG	Г
NO. Name	Min	M-A	

			FG	3P	FT	Re	bou	nds	Fo	uls	ΤP	AS T	то	ет	Blocks		+/-
NO.	Name	Min	M-A	M-A	M-A	OR	DR	TOT	PF	FD	11-	AS	10	31	BS	BA	+/-
2	Reece Beekman G	34:30	4-8	0-1	4-4	0	1	1	2	4	12	5	1	3	2	0	13
4	Andrew Rohde G	37:06	5-14	3-8	0-0	0	6	6	2	1	13	3	3	0	0	0	16
11	Isaac McKneely G	31:59	4-11	2-7	0-0	0	1	1	1	1	10	2	1	0	0	0	2
13	Ryan Dunn G	36:07	4-8	2-4	2-2	0	5	5	0	1	12	0	1	3	5	0	9
34	Jacob Groves G	31:30	5-8	2-4	0-0	1	3	4	2	2	12	3	0	0	0	0	12
35	Leon Bond III	07:41	0-2	0-0	0-0	0	0	0	0	1	0	0	0	1	0	1	1
0	Blake Buchanan	05:32	0-0	0-0	0-0	2	0	2	2	1	0	0	2	1	0	0	-2
12	Elijah Gertrude	07:37	0-1	0-1	0-0	0	1	1	1	1	0	0	0	0	1	0	-2
22	Jordan Minor	02:35	0-0	0-0	0-0	0	2	2	1	0	0	0	0	0	0	0	3
10	Taine Murray	05:23	0-1	0-0	0-0	0	1	1	0	0	0	1	0	0	0	0	8
Tear	n					4	3	7			0		2				
Tota	ls		22-53	9-25	6-6	7	23	30	11	12	59	14	10	8	8	1	12
	Technical Fouls::NONE																

Shooti	ng By Pe	eriod
1 st FG%	11-26	42.3%
3PT%	5-11	45.5%
FT%	0-0	0%
2 nd FG%	11-27	40.7%
3PT%	4-14	28.6%
FT%	6-6	100%
GM FG%	22-53	41.5%
3PT%	9-25	36.0%
FT%	6-6	100.0%

14	10	σ	σ	- 1	12
т	echr	ical	Foul	le::Ni	JNE

	TAM	UVA	P
Biggest lead	3 (1 st 5:08)	14 (2 nd 5:12)	=
Best Scoring Run	10(1 st 5:08)	10(2 nd 17:40)	P
Lead Changes		2	S
Times Tied		2	F
Time with Lead	05:10	32:49	В

oints from	TAM	UVA	Period	by P	eriod S	corir
urnovers	8	10		1st	2nd	TO
aint	24	20	TAM	26	21	47
econd Chance	16	3	IAM	26	21	4/
ast Breaks	3	3	UVA	27	32	59
ench	7	0	UVA	21	32	39

GAME 8 - VIRGINIA 84, SYRACUSE 62



Official Basketball Box Score - Fin Syracuse at Virginia

Clarence Armstrong, Raymie Styons

															Of	ficials	:: Jam	ie Luck	ie, C
Syrac	use - 62		Re	cord: 5	3 (0-1)														
				FG	3P	FT	Re	bou	nds	Fo	uls	TP	•	то	от.	Blo	cks		
NO.	Name		Min	M-A	M-A	M-A	OR	DR	TOT	PF	FD	IP	AS	10	31	BS	BA	+/-	1
4	Chris Bell	П	26:55	2-9	1-5	0-0	0	2	2	1	0	5	1	1	1	0	1	-4	
10	Naheem McLeod	С	15:14	2-2	0-0	2-2	0	2	2	0	1	6	0	2	0	0	0	-13	
2	JJ Starling	G	32:27	6-12	2-3	2-2	0	0	0	2	2	16	2	2	1	0	1	-8	2
3	Judah Mintz	G	26:51	2-8	0-2	1-2	1	1	2	1	3	5	1	1	0	0	1	-28	
5	Justin Taylor	G	27:51	1-6	1-6	0-0	0	5	5	2	0	3	3	3	0	0	0	-10	
-1	Maliq Brown		24:46	4-5	0-0	2-2	3	2	5	4	1	10	0	1	1	0	0	-9	G
13	Benny Williams		17:07	1-4	0-1	4-8	0	2	2	3	4	6	1	0	2	2	1	-16	
24	Quadir Copeland		22:48	3-5	0-0	2-3	4	2	6	1	2	8	2	3	1	0	0	-9	
0	Kyle Cuffe, Jr.		06:01	1-3	1-3	0-0	0	0	0	0	0	3	0	1	0	0	0	-13	_
Tear	n						2	1	3			0		0					
Tota	ls			22-54	5-20	13-19	10	17	27	14	13	62	10	14	6	2	4	-22	

.		3PT%	3-8	37.5%
3		FT%	5-8	62.5%
	2 ⁿ	d FG%	14-32	43.8%
3		3PT%	2-12	16.7%
)		FT%	8-11	72.7%
1	GI	/I FG%	22-54	40.7%
3		3PT%	5-20	25.0%
1		FT%	13-19	68.4%
3		Dead	Ball Rebo	unds: 3, 0

Technical Fouls::NONE

NO. Name Min FG 3P FT Rebounds Fouls TP AS TO ST Blocks A	Virai	nia - 84										·oai	. Ju		OINE				
No. Name	J						FT	Re	bou	nds	Fo	uls	TD		то.	СТ	Blo	cks	.,
4 Andrew Rorde G 30.54 4-8 2-4 0.0 0 3 3-5 0 0 10 4 1 1 0 0 0 2 13 Ryan Dunn G 21.56 2-4 0.2 0.0 0 1 3 4 3 0 0 10 4 2 0 0 0 2 34 Jacob Groves G 23.66 2-4 1.2 3-4 1.2 3 1 3 8 1 1 0 0 0 2 35 Blake Buhanan 1241 2-3 0.0 2-2 2 2 4 6 2 1 1 6 0 1 0 1 0 1 12 Elijah Gertrude 18.04 2-5 0-1 2-2 2 2 4 6 2 1 6 0 3 2 1 0 1 13 Elan Bond III 18.04 2-5 0-1 2-2 2 2 4 6 2 1 6 2 2 2 0 0 0 2 10 Taine Murray 11.58 2-3 2-3 1-2 1 1 2 0 3 7 0 1 0 0 0 0 22 Jordan Minor 07.19 0-2 0-0 0-0 0 0 0 0 0 0 0	NO.	Name		Min	M-A	M-A	M-A	OR	DR	тот	PF	FD	IP	AS	10	51	BS	ВА	+/-
11 Isaac McKneely G 26:26 8-11 6-8 0.0 0 5 2 2 2 2 0 0 0 0 0 2 31 Ryan Dunn G 21:56 2-4 0-2 0 0 1 3 4 3 0 4 2 0 <td< td=""><td>2</td><td>Reece Beekman</td><td>G</td><td>25:49</td><td>5-7</td><td>1-1</td><td>2-2</td><td>0</td><td>1</td><td>1</td><td>0</td><td>1</td><td>13</td><td>8</td><td>0</td><td>1</td><td>1</td><td>0</td><td>24</td></td<>	2	Reece Beekman	G	25:49	5-7	1-1	2-2	0	1	1	0	1	13	8	0	1	1	0	24
13 Ryan Dunn	4	Andrew Rohde	G	30:54	4-8	2-4	0-0	0	3	3	0	0	10	4	1	1	0	0	23
34 Jacob Groves G 2306 2-4 1-2 3-4 1-2 3-4 1-2 3-3 1-3 8 1 1 1 0 0 0 2 2-6 1 0 1 1 1 1 1 1 1 1 1 1 1 1 1 1 1 1 1	11	Isaac McKneely	G	26:26	8-11	6-8	0-0	0	5	5	2	2	22	2	0	0	0	0	25
0 Blake Buchanan 12:41 2-3 0-0 2-2 1 0 1 1 1 1 6 0 1 1 1 0 1 0 1 1 1 1 2 Elijah Gertrude 18:04 2-5 0-1 2-2 0 1 1 1 1 2 Elijah Gertrude 18:04 2-5 0-1 2-2 0 1 1 1 1 2 Elijah Gertrude 18:04 2-7 0-0 2-2 2 4 6 2 1 6 2 1 6 2 2 0 0 0 0 0 1 1 0 0 4 3 5 Leon Bond III 10 Taine Murray 11:55 2-3 2-3 1-2 1 1 2 0 3 7 0 1 1 1 0 0 0 -5 2 2 Jordan Minor 07:19 0-2 0-0 0-0 1 1 0 0 1 3 0 0 0 0 0 0 0 0 0 0 0 0 0	13	Ryan Dunn	G	21:56	2-4	0-2	0-0	1	3	4	3	0	4	2	0	2	2	0	21
12 Elijah Gertrude 18:04 2-5 0-1 2-2 0 1 1 1 2 6 1 3 2 1 0 0 4 1 1 1 0 1 0 1 0 1 1 1 1 0 1 0 1	34	Jacob Groves	G	23:06	2-4	1-2	3-4	1	2	3	1	3	8	1	1	0	0	0	21
35 Leon Bond III	0	Blake Buchanan		12:41	2-3	0-0	2-2	1	0	1	1	1	6	0	1	1	0	1	15
10 Taine Murray 11:58 2-3 2-3 1-2 1 1 2 0 3 7 0 1 1 1 0 0 0 -3 2 2 2 2 2 2 2 2 2 2 2 2 2 2 2 2 2 2	12	Elijah Gertrude		18:04	2-5	0-1	2-2	0	1	1	1	2	6	1	3	2	1	0	4
22 Jordan Minor 07:19 0-2 0-0 0-0 1 0 1 0 1 0 0 0 0 0 0 1 -1 4 2 Bryce Walker 02:13 0-0 0-0 00 0 0 0 0 0 0 0 1 -1 4 2 Bryce Walker 02:13 0-0 0 0 0 0 0 0 0 0 0 0 0 0 0 0 0 0 0	35	Leon Bond III		18:04	2-7	0-0	2-2	2	4	6	2	1	6	2	2	0	0	0	1
42 Bryce Walker 02:13 0-0 0-0 0-0 0 0 0 0 0 0 0 1 0 0 0 0 0 0	10	Taine Murray		11:58	2-3	2-3	1-2	1	1	2	0	3	7	0	1	1	0	0	-3
24 Tristan How 01:30 1-1 0-0 0-1 1 0 1 0 1 2 0 0 0 0 0 0 0 - 4 Tristan How 01:30 1-1 0 0 1 0 1 2 0 0 0 0 2 0 0 0 4 Tristan How 10 1 0 1 0 1 0 1 0 1 0 1 0 1 0 1 0 1 0	22	Jordan Minor		07:19	0-2	0-0	0-0	1	0	1	3	0	0	0	0	0	0	1	-11
Team 0 5 5 0 0 1 1 Totals 30-55 12-21 12-15 8 25 33 13 14 84 21 10 8 4 2 2 2	42	Bryce Walker		02:13	0-0	0-0	0-0	0	0	0	0	0	0	1	0	0	0	0	-4
Totals 30-55 12-21 12-15 8 25 33 13 14 84 21 10 8 4 2 22	24	Tristan How		01:30	1-1	0-0	0-1	1	0	1	0	1	2	0	0	0	0	0	-6
	Tear	n		•			•	0	5	5			0		1				
Technical Fouls::NON	Tota	ls			30-55	12-21	12-15	8	25	33	13	14	84	21	10	8	4	2	22
														Te	chn	ical	Fou	ls::N	ONE

Shooti	ng By Pe	riod
1 st FG%	13-23	56.5%
3PT%	4-9	44.4%
FT%	7-8	87.5%
2 nd FG%	17-32	53.1%
3PT%	8-12	66.7%
FT%	5-7	71.4%
GM FG%	30-55	54.5%
3PT%	12-21	57.1%
FT%	12-15	80.0%

							160	iiiiicai	i ouis.
	SYR	UVA	Points from	CVD	UVA				
Biggest lead	5 (1 St 18:05)	33 (2 nd 7:33)		_	-	Period	,		
	,		Turriovers	14	18		1st	2nd	TOT
Best Scoring Run	10(2 nd 4:10)	13(2 nd 11:51)	Paint	30	30	SYR	24	38	62
Lead Changes		9	Second Chance	7	4	STR	24	36	62
Times Tied		4	Fast Breaks	6	11	UVA	37	47	84
Time with Lead	05:49	31:56	Bench	27	27	UVA	31	47	04

GAME 9 - VIRGINIA 77, NCCU 47



N.C. Central at Virginia

12/05/23 John Paul Jones Arena, Charlottesv Virginia vs NC Central Men's Basketball

N.C. (Central - 47	Re	cord: 4-	6													
			FG	3P	FT	Re	bou	nds	Fo	uls	TP	40	то	СТ	Blo	cks	+/-
NO.	Name	Min	M-A	M-A	M-A	OR	DR	TOT	PF	FD	IP	AS	10	31	BS	BA	+/-
12	Perry Smith Jr. F	37:28	6-8	0-1	0-0	1	5	6	2	0	12	0	1	0	2	0	-32
3	Terrence Crawford G	06:36	0-1	0-1	0-0	0	0	0	0	0	0	1	0	0	0	0	-5
30	Josh Smith G	29:39	3-12	1-3	3-5	1	3	4	1	4	10	2	4	0	0	2	-29
31	Cobey Harraway G	19:45	0-3	0-2	1-2	1	2	3	1	1	1	0	0	0	0	0	-18
35	Po'Boigh King G	31:35	2-13	0-3	0-0	1	4	5	1	2	4	2	1	2	0	2	-31
11	Keishon Porter	33:24	2-6	0-1	4-5	3	4	7	3	4	8	0	0	0	1	2	-25
5	Timmy Adedire	10:32	0-1	0-1	0-0	0	1	1	0	1	0	1	0	2	0	0	-9
1	Guy Fauntleroy	23:39	2-7	2-5	5-5	0	1	1	2	3	11	1	3	0	0	0	-10
2	Kye Dickson	04:50	0-0	0-0	1-4	0	3	3	1	2	1	1	0	1	0	0	7
22	Chris Daniels	02:32	0-0	0-0	0-0	0	0	0	0	0	0	0	0	0	0	0	2
Tear	n					0	0	0			0		0				
Tota	ls		15-51	3-17	14-21	7	23	30	11	17	47	8	9	5	3	6	-30
												Te	echn	ical	Fou	ls::N	ONE

,	Shooti	ng By Pe	eriod
-	1st FG%	7-24	29.2%
2	3PT%	1-7	14.3%
5	FT%	2-2	100%
9	2 nd FG%	8-27	29.6%
8	3PT%	2-10	20.0%
1	FT%	12-19	63.2%
5	GM FG%	15-51	29.4%
Э	3PT%	3-17	17.6%
0	FT%	14-21	66.7%
7	Dead	Ball Rebo	unds: 2, 0
>			

Officials: Lamar Simpson, Joe Lindsay, Bart Lenox

														.ou.			٠.,٠
Virgir	nia - 77	Rec	ord: 8-1														
			FG	3P	FT	Re	ebou	nds	Fo	uls	TP	AS	то	ST	Blo	cks	+/-
NO.	. Name	Min	M-A	M-A	M-A	OR	DR	TOT	PF	FD	1F	AJ	10	3.	BS	BA	+/-
2	Reece Beekman G	19:48	3-7	0-2	2-2	0	4	4	0	1	8	4	0	4	0	1	19
4	Andrew Rohde G	21:52	1-4	1-3	0-2	0	1	1	0	1	3	6	1	0	1	0	25
11	Isaac McKneely G	25:57	8-11	6-8	0-0	0	2	2	0	1	22	1	0	0	1	0	29
13	Ryan Dunn G	20:33	3-3	0-0	0-0	1	5	6	2	3	6	2	0	1	1	0	18
34	Jacob Groves G	13:29	1-3	0-2	0-0	0	1	1	2	0	2	2	0	0	0	0	12
0	Blake Buchanan	25:03	4-7	0-0	1-2	3	3	6	2	2	9	1	1	2	1	1	15
12	Elijah Gertrude	16:46	6-11	1-5	0-0	0	0	0	4	0	13	1	0	0	0	0	14
35	Leon Bond III	21:18	6-8	1-1	1-2	1	8	9	3	3	14	3	0	0	2	0	21
10	Taine Murray	16:43	0-0	0-0	0-0	0	4	4	2	0	0	1	1	0	0	0	6
22	Jordan Minor	11:41	0-4	0-0	0-0	0	3	3	2	0	0	2	2	0	0	1	-3
24	Tristan How	03:25	0-0	0-0	0-0	0	0	0	0	0	0	1	0	0	0	0	-3
42	Bryce Walker	03:25	0-1	0-0	0-0	0	0	0	0	0	0	0	0	0	0	0	-3
Tear	n					1	3	4			0		0				
Tota	le		32-50	0.21	1.8	6	3/1	40	17	11	77	24	5	7	6	3	30

Shootii	ng By Pe	riod								
1st FG%	17-29	58.6%								
3PT%	7-15	46.7%								
FT%	0-2	0%								
2 nd FG%	15-30	50.0%								
3PT%	2-6	33.3%								
FT%	4-6	66.7%								
GM FG%	32-59	54.2%								
3PT%	9-21	42.9%								
FT%	4-8	50.0%								
Dead Ball Rebounds: 2, 0										

	NCC	UVA	ſ
Biggest lead	0 (1 st 20:00)	39 (2 nd 5:22)	
Best Scoring Run	6(2 nd 4:20)	12(1st 5:25)	
Lead Changes		0	
Times Tied		0	
Times with I and	00.00	20.50	

Points from	NCC	UVA	l
Turnovers	6	15	lt
Paint	22	32	lt
Second Chance	8	6	
Fast Breaks	10	22	lt
Bench	20	36	

١	Period	by Pe	eriod S	coring
1		1st	2nd	TOT
1	NCC	17	30	47
	UVA	41	36	77

GAME 10 - NO. 22 VIRGINIA 56, NORTHEASTERN 54



Official Basketball Box Score - Final Northeastern at Virginia

12/16/23 John Paul Jones Arena, Charlottesville
#22 Virginia vs Northeastern Men's Basketball

Officials: Roger Ayers, Tony Henderson, Adam Flore

ioi uie	eastern - 54		1100	ord: 4-7	_	_				_		_				_		_
				FG	3P	FT	Re	bou	nds	Fo	uls	TP	۸.	то	ет	Blo	cks	+/-
NO.	Name		Min	M-A	M-A	M-A	OR	DR	TOT	PF	FD	11-	AS	10	31	BS	BA	+/-
33	Chris Doherty	H	35:22	6-10	0-0	0-0	2	7	9	1	2	12	5	6	0	0	2	6
0	Joe Pridgen	G	32:51	5-12	1-4	0-2	1	12	13	4	1	11	4	5	0	1	2	-5
1	Masai Troutman	G	26:12	4-7	1-3	0-0	2	3	5	5	2	9	2	1	1	0	0	12
9	Luka Sakota	G	28:04	3-9	1-7	0-0	0	0	0	0	2	7	4	0	1	0	0	4
13	Jared Turner	G	31:54	3-7	3-7	0-0	0	2	2	3	2	9	0	1	0	0	0	7
4	Rashad King		14:02	0-1	0-1	0-0	0	1	1	1	0	0	1	0	1	1	0	-8
10	Harold Woods		22:27	2-4	0-1	0-1	1	1	2	1	1	4	1	1	0	0	0	-9
45	Collin Metcalf		02:38	0-0	0-0	0-0	0	0	0	2	0	0	1	2	0	0	0	-3
2	Glen McClintock		01:58	0-0	0-0	0-0	0	0	0	0	0	0	0	1	0	0	0	-6
21	Bryce Johnson		04:32	1-1	0-0	0-0	0	1	1	0	0	2	0	0	0	0	0	-8
Team	1			•			1	1	2			0		0				
Total	ls			24-51	6-23	0-3	7	28	35	17	10	54	18	17	3	2	4	-2

,	Shooti	ng By Pe	eriod
-	1st FG%	13-27	48.1%
,	3PT%	4-13	30.8%
5	FT%	0-3	0%
2	2 nd FG%	11-24	45.8%
	3PT%	2-10	20.0%
'	FT%	0-0	0%
3	GM FG%	24-51	47.1%
9	3PT%	6-23	26.1%
3	FT%	0-3	0.0%
6	Dead	Ball Rebo	unds: 1, 3

/irgir	nia - 56		Re	cord: 9-	1													
				FG	3P	FT	Re	bou	ınds	Fo	uls	ΤP	•	то	от.	Blo	cks	+
NO.	Name		Min	M-A	M-A	M-A	OR	DR	TOT	PF	FD	IP	AS	10	51	BS	ВА	+
2	Reece Beekman	G	33:45	9-18	0-2	3-4	2	4	6	1	3	21	5	1	2	0	0	
4	Andrew Rohde	G	31:28	0-5	0-3	0-1	0	2	2	1	1	0	6	0	0	0	0	-4
11	Isaac McKneely	G	36:44	3-12	2-6	0-0	1	3	4	2	2	8	0	1	2	0	1	-
13	Ryan Dunn	G	28:45	2-5	0-1	1-2	1	3	4	1	2	5	1	2	0	2	1	-
34	Jacob Groves	G	21:32	3-5	0-2	2-2	0	1	1	3	2	8	0	1	0	1	0	1
0	Blake Buchanan		16:05	1-1	0-0	1-4	1	0	1	0	2	3	1	0	2	0	0	-1
35	Leon Bond III		13:38	3-4	0-0	0-0	0	1	1	1	0	6	0	0	0	0	0	1
12	Elijah Gertrude		14:47	1-3	0-0	3-5	0	5	5	1	4	5	0	0	2	1	0	1
10	Taine Murray		03:16	0-0	0-0	0-0	0	0	0	0	1	0	0	0	0	0	0	7
Tear	n						1	3	4			0		0				_
Tota	ls			22-53	2-14	10-18	6	22	28	10	17	56	13	5	8	4	2	2
													Te	echn	ical	Fou	ls::N	01

	1	U /0	10-20	30.376
-4	3	PT%	0-3	0.0%
-4	F	T%	4-9	44.4%
-5	2 nd F	G%	12-27	44.4%
-7	3	PT%	2-11	18.2%
15	F	T%	6-9	66.7%
-16	GM F	G%	22-53	41.5%
12	3	PT%	2-14	14.3%
12	F	T%	10-18	55.6%
7		Dead	Ball Reb	ounds: 2, 0

	NUH	UVA							
Biggest lead	to cond to so	e cend = ce		NUH	UVA	Period	by Po	eriod S	Scoring
	13 (2 nd 17:56)	3 (2.0 5:43)	Turnovers	10	19		1st	2nd	TOT
Best Scoring Run	9(1 st 1:34)	11(1st 4:32)	Paint	32	32				
Lead Changes	7		Second Chance	4	6	NUH	30	24	54
Times Tied	5		Fast Breaks	6	5	UVA	24	32	56
Time with Lead	32:15	04:02	Bench	6	14	UVA	24	32	56

GAME 11 - NO. 23 MEMPHIS 77, NO. 22 VIRGINIA 54

Rebounds Fouls
OR DR TOT PF FD



NO. Name

NO. Name

2 Nick Jourdain

8 David Jones

23 Malcolm Dandridge

10 Jaykwon Walton

11 Jahvon Quinerly

4 Ashton Hardaway

9 Caleb Mills

1 Jaython Young

25 Jayden Hardaway

5 Carl Cherenfant

0 Jonathan Pierre

30 JJ Taylor

Official Basketball Box Score - Final Virginia at Memphis

Virgi	nia - 54	Re	cord: 9-	2													
			FG	3P	FT	Re	bou	ınds	Fo	uls	TP	40	то	ет	Blo	cks	+/-
NO.	Name	Min	M-A	M-A	M-A	OR	DR	TOT	PF	FD	11-	AS	10	31	BS	BA	+/-
2	Reece Beekman G	33:08	5-8	2-3	1-1	0	5	5	2	2	13	4	5	1	0	0	-22
4	Andrew Rohde G	22:21	0-5	0-4	0-0	0	2	2	3	1	0	4	1	1	0	0	-27
11	Isaac McKneely G	32:05	1-8	0-5	4-4	0	1	1	1	3	6	2	4	0	0	0	-15
13	Ryan Dunn G	26:20	5-14	0-1	1-3	8	3	11	2	3	11	0	1	2	2	1	-22
34	Jacob Groves G	25:45	5-7	2-3	0-0	0	3	3	2	1	12	0	0	2	0	0	-10
35	Leon Bond III	21:41	3-5	0-0	0-0	1	0	-1	0	2	6	0	1	0	0	0	-4
0	Blake Buchanan	06:00	0-1	0-0	0-0	0	2	2	2	0	0	1	1	0	0	0	-6
12	Elijah Gertrude	11:22	2-5	0-1	0-1	0	1	-1	2	1	4	0	3	2	0	0	-4
10	Taine Murray	18:00	0-2	0-2	0-0	0	2	2	2	0	0	3	1	0	0	1	-1
22	Jordan Minor	03:18	1-1	0-0	0-1	1	1	2	0	1	2	0	0	0	0	0	-4
Tear	n					1	1	2			0		1				
Tota	ls		22-56	4-19	6-10	11	21	32	16	14	54	14	18	8	2	2	-23

FG M-A

Min

		Shooti	ing By Pe	eriod
1	1 st	FG%	13-26	50.0%
2		зрт%	3-9	33.3%
		FT%	3-5	60%
5	2 nd	FG%	9-30	30.0%
2		зрт%	1-10	10.0%
)		FT%	3-5	60%
	GM	FG%	22-56	39.3%
		зрт%	4-19	21.1%
		FT%	6-10	60.0%
		Dead	Ball Rebo	unds: 1, 2
.				

	Te	chn	ical	Foul	s::N	ONE									
Р	ΔS	то	ST	Blo	cks	+/-		Shooting By Period							
_	ì	?	;	BS	BA	• ,	1 st	FG%	13-28	46.4%					
2	2	0	3	0	0	8		3PT%	5-11	45.5%					
6	2	2	1	1	1	25		FT%	7-8	87.5%					
9	2	1	3	0	0	26	2 nd	FG%	14-29	48.3%					
6	1	2	2	0	0	18		3PT%	4-12	33.3%					
9	5	3	2	0	0	24		FT%	7-9	77.8%					
6	0	1	0	0	0	-4	GM	FG%	27-57	47.4%					
1	0	1	2	1	0	14		3PT%	9-23	39.1%					
2	0	0	1	0	1	3		FT%	14-17	82.4%					
1	0	1	0	0	0	-2	_	Dead	Ball Rebo	ounds: 4, 0					
)	0	0	1	0	0	1									
)	0	0	0	0	0	1									
)	0	0	0	0	0	1									
2		1													

GAME 12 - VIRGINIA 79, MORGAN STATE 44



NC44

Official Basketball Box Score - ross...

Morgan St. at Virginia
2/27/23 John Paul Jones Arena, Charlottesv
Virginia vs Morgan State Men's Basketball

Ayers, Clarence Armstrong, Adam Flore

`														Offi	cials:	Roger .	
org	jan St 44	Re	cord: 4-	11													
			FG	3P	FT	Re	bou	nds	Fo	uls	TP	40	то	от.	Blo	cks	
10	. Name	Min	M-A	M-A	M-A	OR	DR	TOT	PF	FD	IP	AS	10	51	BS	BA	+/-
13	Trent Edwards	F 32:24	3-4	0-1	2-3	3	2	5	3	2	8	0	1	0	0	0	-21
24	Allen Udemadu	F 25:14	0-1	0-0	0-0	1	5	6	1	1	0	0	6	0	0	1	-14
0	Kamron Hobbs 0	36:39	5-11	2-4	1-2	1	1	2	1	1	13	1	3	1	0	0	-32
3	Rob Lawson (37:43	4-16	2-2	4-6	1	3	4	1	3	14	4	3	0	0	6	-31
11	Amahrie Simpkins	31:30	1-6	0-2	2-4	0	6	6	3	2	4	0	3	2	0	0	-37
21	Christian Oliver	25:00	2-5	1-2	0-0	1	3	4	0	0	5	0	2	1	2	0	-20
15	Marvin Brimage	11:30	0-1	0-1	0-0	0	2	2	1	0	0	0	0	0	0	0	-20
ea	m					3	1	4			0		1				
nt:	ale		15.44	5.12	0.15	10	23	33	10	a	44	5	10	1	2	7	-35

	Shootii	ng By Pe	eriod
-	1st FG%	6-23	26.1%
1	3PT%	1-3	33.3%
4	FT%	3-5	60%
2	2 nd FG%	9-21	42.9%
1	3PT%	4-9	44.4%
7	FT%	6-10	60%
0	GM FG%	15-44	34.1%
0	3PT%	5-12	41.7%
	FT%	9-15	60.0%
5	Dead	Ball Rebo	unds: 3, 0

	Technical Fouls::NONE riginia - 79 Record: 10-2																
virgii	11a - 79	не			_	-			_	-							_
			FG	3P	FT			nds		uls	TP	AS	то	ST		cks	+/-
NO.	Name	Min	M-A	M-A	M-A	OR	DR	TOT	PF	FD				ï	BS	BA	
2	Reece Beekman G	29:40	8-12	1-3	0-1	0	2	2	0	1	17	7	1	1	2	0	19
4	Andrew Rohde G	30:36	4-8	2-5	0-0	0	5	5	0	0	10	4	1	3	0	0	34
11	Isaac McKneely G	25:15	2-7	2-6	0-0	0	2	2	0	0	6	4	0	2	0	0	18
13	Ryan Dunn G	24:23	3-9	0-0	2-6	5	5	10	2	5	8	0	1	2	1	1	14
34	Jacob Groves G	14:36	3-6	3-4	1-2	1	0	1	2	1	10	0	0	2	0	0	5
0	Blake Buchanan	13:06	0-3	0-0	0-0	3	2	5	1	1	0	1	1	0	1	0	13
10	Taine Murray	16:27	1-4	1-4	0-0	0	1	1	1	0	3	2	0	1	0	0	14
35	Leon Bond III	18:42	4-9	0-0	2-2	2	5	7	1	1	10	2	0	1	1	1	22
22	Jordan Minor	11:49	3-5	0-0	0-0	2	0	2	0	1	6	1	1	1	0	0	18
12	Elijah Gertrude	12:52	2-3	0-0	0-0	1	0	1	2	0	4	1	0	0	2	0	8
24	Tristan How	01:17	1-1	0-0	0-0	0	0	0	0	0	2	0	0	0	0	0	5
42	Bryce Walker	01:17	1-1	1-1	0-0	0	0	0	0	0	3	0	0	0	0	0	5
Tear	Team							3			0		0				
Tota	ls	5-11	17	22	39	9	10	79	22	5	13	7	2	35			

	Shooti	ng By Pe	eriod
1 st	FG%	18-34	52.9%
	зрт%	5-11	45.5%
	FT%	2-6	33.3%
2 nd	FG%	14-34	41.2%
	зрт%	5-12	41.7%
	FT%	3-5	60%
GM	FG%	32-68	47.1%
	3PT%	10-23	43.5%
	FT%	5-11	45.5%
	Dead	Ball Rebo	unds: 2, 0

							160	imica	rouis.
	MSU	UVA	Points from	MOII	UVA				
Biggest lead	0 (1 st 20:00)	35 (2 nd 0:15)	Turnovers	6	22	Period			
Best Scoring Run			Turriovers	-			1st	2nd	TOT
	8(2" 17:46)	11(15 0:48)	Paint	12	38	MSU	16	28	44
Lead Changes		0	Second Chance	10	22	WIGO	10	20	44
Times Tied		0	Fast Breaks	1	4	UVA	43	36	79
Time with Lead	00:00	38:46	Bench	5	28	UVA	43	30	19
								-	

	UVA	MEM
Biggest lead	0 (1st 20:00)	25 (2 nd 1:26)
Best Scoring Run	8(1 st 13:41)	13(2 nd 8:54)
Lead Changes		0
Times Tied		0
Time with Lead	00:00	39:34

Points from	UVA	MEM	Pe
Turnovers	8	27	
Paint	30	34	u
Second Chance	4	14	١٠
Fast Breaks	8	11	
Bench	12	23	IV.

		rec	nnica	rouis:
	Period	by Pe	riod S	coring
1		1st	2nd	TOT
	UVA	32	22	54
1	мем	38	39	77

GAME 13 - NOTRE DAME 76. VIRGINIA 54



Notre Dame - 76

Official Basketball Box Score - Final
Virginia at Notre Dame
12/30/23 Purcell Pavilion at the Joyce Center, Notre Dame
2023-24 Men's Basketball

Officials: Jamie Luckie, Ted Valentine, Isaac Barnett

ginia - 54 Record: 10-3 (1-1)																	
			FG	3P	FT	Re	bou	nds	Fouls		ΤP	40	то	СТ	Blo	cks	+/-
٥.	Name	Min	M-A	M-A	M-A	OR	DR	TOT	PF	FD	IP	AS	10	31	BS	ВА	+/-
2	Reece Beekman G	33:35	5-15	0-4	5-8	1	2	3	1	5	15	4	5	0	0	0	-20
1	Andrew Rohde G	29:31	2-8	1-4	0-1	0	2	2	1	1	5	1	0	0	0	0	-18
1	Isaac McKneely G	33:24	2-7	1-3	2-3	0	4	4	2	1	7	2	1	2	0	0	-25
3	Ryan Dunn G	24:09	6-9	0-0	1-2	4	1	5	3	2	13	1	2	1	0	0	-13
4	Jacob Groves G	18:13	2-3	0-0	0-0	0	1	1	3	0	4	0	0	1	0	0	-11
5	Leon Bond III	19:17	0-3	0-0	0-0	1	2	3	0	2	0	2	0	2	0	0	-8
)	Blake Buchanan	08:34	0-3	0-0	0-0	0	1	1	3	0	0	0	0	0	1	0	1
0	Taine Murray	14:06	1-1	0-0	0-2	1	0	1	1	1	2	0	0	0	0	0	-8
2	Elijah Gertrude	10:34	2-4	0-0	2-2	0	3	3	0	1	6	0	2	2	0	0	-4
2	Jordan Minor	08:37	1-2	0-0	0-0	2	0	2	0	1	2	0	1	0	0	1	-4
ar	n				•	1	1	2			0		0				
ıta	ale		21-55	2-11	10-18	10	17	27	14	14	54	10	11	8	1	1	-22

1	Shooti	ng By Pe	riod
L	1st FG%	9-25	36.0%
1	3PT%	1-6	16.7%
ı	FT%	5-7	71.4%
	2 nd FG%	12-30	40.0%
	3PT%	1-5	20.0%
ı	FT%	5-11	45.5%
	GM FG%	21-55	38.2%
ı	3PT%	2-11	18.2%
	FT%	10-18	55.6%
ı	Dead	Ball Rebo	unds: 2, 0

				. (,													
			FG	3P	FT	Re	bou	ınds	Fo	uls	ТР		то	СТ	Blo	cks	+/-
NO.	Name	Min	M-A	M-A	M-A	OR	DR	TOT	PF	FD	11	AS	10	31	BS	BA	+/-
0	Carey Booth F	22:48	6-9	2-5	3-5	2	7	9	3	3	17	0	2	2	0	0	23
13	Tae Davis F	12:56	1-1	0-0	0-0	2	3	5	0	1	2	1	1	1	0	0	1
14	Kebba Njie F	30:36	3-5	0-0	4-4	2	4	6	3	3	10	1	1	0	1	0	23
3	Markus Burton G	33:29	6-10	2-3	1-1	0	3	3	2	1	15	8	4	1	0	0	25
20	J.R. Konieczny G	31:59	6-8	4-5	1-2	1	7	8	1	2	17	1	2	0	0	0	25
1	Julian Roper II	17:08	1-4	1-2	0-0	0	1	1	3	2	3	0	0	1	0	0	6
2	Logan Imes	13:48	0-2	0-1	2-2	0	1	1	0	1	2	0	0	1	0	0	14
11	Braeden Shrewsberry	17:04	1-4	1-4	2-3	0	0	0	1	1	5	1	1	2	0	0	6
25	Matt Zona	06:42	1-3	0-0	0-0	2	1	3	0	0	2	1	0	0	0	0	2
4	Alex Wade	02:42	0-0	0-0	0-0	0	0	0	0	0	0	1	1	0	0	0	-3
5	Raheem Braiton	02:42	0-0	0-0	0-0	0	0	0	0	0	0	0	0	0	0	0	-3
12	Tony Sanders Jr.	01:51	1-2	1-2	0-0	0	1	1	0	0	3	0	0	0	0	0	0
22	Thomas Crowe	02:42	0-1	0-0	0-0	0	0	0	1	0	0	0	0	0	0	1	-3
23	Zane Harbaugh	01:51	0-1	0-1	0-0	0	1	1	0	0	0	0	0	0	0	0	0
10	JT Kelly	00:51	0-0	0-0	0-0	0	0	0	0	0	0	0	0	0	0	0	-3
15	Thomas Hattan	00:51	0-1	0-0	0-0	1	0	1	0	0	0	0	0	0	0	0	-3
Tear	n					0	1	1			0		2				
Tota	ls		26-51	11-23	13-17	10	30	40	14	14	76	14	14	8	1	1	22

Record: 6-7 (1-1)

Shooti	ng By Pe	riod			
1st FG%	16-23	69.6%			
3PT%	7-10	70.0%			
FT%	2-4	50%			
2 nd FG%	10-28	35.7%			
3PT%	4-13	30.8%			
FT%	11-13	84.6%			
GM FG%	26-51	51.0%			
3PT%	11-23	47.8%			
FT%	13-17	76.5%			

Technical	Fouls::No

	UVA	ND		Б		
Biggest lead	0 (1 st 20:00)	28 (2 nd 1:43)		T		
Best Scoring Run	9(2 nd 17:22)	13(1st 15:56)		Р		
Lead Changes		0		S		
Times Tied	0					
Time with Lead	00:00	39:35	ĺ	В		
Lead Changes Times Tied	1	0		į		

Points from	UVA	ND
Turnovers	12	10
Paint	30	22
Second Chance	8	5
Fast Breaks	6	3
Bench	10	15

Period by Period Scoring											
	1st	2nd	TOT								
UVA	24	30	54								
ND	41	35	76								

GAME 14 - VIRGINIA 77, LOUISVILLE 53



Official Basketball Box Score - Final **Louisville at Virginia**01/03/24 John Paul Jones Arena, Charlottesville
Virginia vs Louisville Men's Basketball

Officials: Ron Groover, Paul Szelc, Lee Cassell

Louis	ville - 53		Re	cord: 5-	B (0-2)													
FG 3P FT Rebounds Fouls TP							40	то	СТ	Blo	cks	+/-						
NO.	Name		Min	M-A	M-A	M-A	OR	DR	TOT	PF	FD	IP	AS	10	31	BS	BA	+/-
0	Mike James	F	29:12	4-10	0-4	3-4	0	4	4	4	2	11	2	2	0	0	1	-14
5	Brandon Huntley-Hatfield	F	33:02	3-6	0-1	3-4	1	4	5	2	7	9	2	1	0	1	2	-13
13	Danilo Jovanovich	F	24:44	2-5	0-2	0-0	3	1	4	1	0	4	2	0	1	0	1	-17
4	Ty-Laur Johnson	G	25:56	2-5	0-2	2-3	1	2	3	2	4	6	1	4	0	1	0	-20
55	Skyy Clark	G	34:34	3-8	2-6	0-0	0	5	5	1	1	8	2	1	0	0	0	-19
1	Curtis Williams		26:04	5-12	4-10	0-0	0	0	0	0	0	14	0	0	0	0	0	-14
10	Kaleb Glenn		16:35	0-1	0-0	0-0	0	3	3	0	0	0	0	0	1	0	0	-11
23	Alexander Payne		04:00	0-0	0-0	0-0	0	2	2	0	0	0	0	0	0	0	0	-6
15	Hercy Miller		03:53	0-0	0-0	1-2	0	0	0	1	1	1	1	0	0	0	0	-5
33	Aidan McCool		02:00	0-0	0-0	0-0	0	0	0	0	0	0	0	0	0	0	0	-1
Tear	n		•				0	1	1			0		0				
Tota	ls			19-47	6-25	9-13	5	22	27	11	15	53	10	8	2	2	4	-24

	Shooti	ng By Pe	eriod
1 st	FG%	9-22	40.9%
	3PT%	2-13	15.4%
	FT%	2-3	66.7%
2 nd	FG%	10-25	40.0%
	3PT%	4-12	33.3%
	FT%	7-10	70%
GM	IFG%	19-47	40.4%
	3PT%	6-25	24.0%
	FT%	9-13	69.2%
	Dead	Ball Rebo	unds: 2, 0

		recillical roulsvc
- 77	Record: 11-3 (2-1)	

Virgir	nia - 77	Re	cord: 11	-3 (2-1)													
			FG	3P	FT	Rebounds		Rebounds		uls	TP	AS	то	СТ	Blo	cks	+/-
NO.	Name	Min	M-A	M-A	M-A	OR	DR	TOT	PF	FD	IP	AS	10	31	BS	BA	+/-
2	Reece Beekman G	30:46	4-7	1-3	2-3	0	1	1	1	3	11	8	2	3	0	0	16
4	Andrew Rohde G	30:33	3-9	2-6	0-0	0	2	2	2	1	8	2	0	0	0	1	27
11	Isaac McKneely G	19:25	7-11	4-7	0-0	0	2	2	4	0	18	2	0	0	0	0	20
13	Ryan Dunn G	31:02	7-8	0-0	1-3	2	8	10	1	4	15	1	1	1	3	0	24
34	Jacob Groves G	33:43	2-8	1-5	2-2	3	6	9	3	1	7	1	0	0	0	0	18
0	Blake Buchanan	19:14	2-5	0-0	2-2	1	4	5	3	2	6	1	0	0	1	1	7
10	Taine Murray	18:15	5-6	2-3	0-0	0	0	0	0	0	12	2	0	1	0	0	7
12	Elijah Gertrude	07:06	0-3	0-2	0-0	0	0	0	1	0	0	1	0	0	0	0	-2
35	Leon Bond III	07:56	0-1	0-0	0-0	3	1	4	0	0	0	2	0	1	0	0	2
22	Jordan Minor	02:00	0-0	0-0	0-0	0	0	0	0	0	0	0	0	0	0	0	1
Tear	n					0	1	1			0		0				
Tota	ls		30-58	10-26	7-10	9	25	34	15	11	77	20	3	6	4	2	24

/-		Snooti	ng By Pe	riod
	1 st	FG%	16-31	51.6%
6	П	3PT%	5-12	41.7%
7		FT%	0-2	0%
0	2 nd	FG%	14-27	51.9%
4		3PT%	5-14	35.7%
8		FT%	7-8	87.5%
7	GM	FG%	30-58	51.7%
7	П	3PT%	10-26	38.5%
2		FT%	7-10	70.0%
2		Dead	Ball Rebo	unds: 0 0

Technical Fouls::NONE

	LOU	UVA	F
Biggest lead	3 (1 st 18:52)	24 (2 nd 6:02)	ľ
Best Scoring Run	5(2 nd 5:19)	9(1 st 0:41)	Ī
Lead Changes		1	,
Times Tied		2	Ī
Time with Lead	01:30	36:22	

nts from	LOU	UVA	Period by Period Scoring									
novers	5	11		1st 2nd TOT								
nt	22	30		LOU	22		==					
ond Chance	4	10		LOU	22	31	53					
t Breaks	5	2		UVA	37	40	77					
nch	15	18		UVA	3/	40	//					

GAME 15 - NC STATE 76, VIRGINIA 60



Official Basketball Box Score - Final Virginia at NC State

Virgi	nia - 60	Re	cord: 11	-4 (2-2)												
			FG	3P	FT	Re	Rebounds		ds Fouls		TP	40	то	ст	Blo	cks	+/-
NO.	Name	Min	M-A	M-A	M-A	OR	DR	TOT	PF	FD	11-	AS	10	31	BS	BA	+/-
0	Blake Buchanan F	23:24	2-3	0-0	0-2	1	4	5	2	2	4	0	0	1	0	0	-4
2	Reece Beekman G	33:04	4-7	0-0	4-4	0	2	2	2	3	12	10	1	1	0	1	-13
4	Andrew Rohde G	30:59	1-6	0-3	0-0	0	3	3	0	0	2	2	3	0	0	0	-13
11	Isaac McKneely G	31:54	6-13	4-7	2-2	0	3	3	2	1	18	0	3	2	0	0	-28
13	Ryan Dunn G	32:11	7-9	1-2	1-3	2	5	7	3	2	16	1	1	1	1	0	-12
34	Jacob Groves	12:00	1-6	0-2	0-0	0	1	1	0	0	2	0	0	0	0	0	-12
10	Taine Murray	17:47	0-2	0-0	0-0	1	3	4	0	0	0	1	0	1	0	0	0
35	Leon Bond III	03:38	0-3	0-0	0-0	0	0	0	1	0	0	0	0	0	0	0	-7
12	Elijah Gertrude	07:32	0-2	0-1	0-0	0	1	1	1	0	0	0	0	0	1	1	5
22	Jordan Minor	07:31	2-2	0-0	2-2	1	2	3	0	1	6	0	0	0	0	0	4
Tear	n			•		0	2	2			0		0				
Tota	ls		23-53	5-15	9-13	5	26	31	11	9	60	14	8	6	2	2	-16

_	1 st FG%	11-27	40.7%
1	3PT%	1-8	12.5%
3	FT%	5-7	71.4%
3	2 nd FG%	12-26	46.2%
8	3PT%	4-7	57.1%
2	FT%	4-6	66.7%
2	GM FG%	23-53	43.4%
)	3PT%	5-15	33.3%
7	FT%	9-13	69.2%
,	Dead	Ball Reb	ounds: 2, 0

0	0	1	1	5	
0	0	0	0	4	
0					
8	6	2	2	-16	

_		٥					
0	14	8	6	2	2	-16	
	Т	echr	nical	Fou	ls::N	ONE	

NC S	tate - 76	Re	cord: 11	-3 (3-0)													
			FG	FG 3P FT				nds	Fo	uls	TP	ΛQ	то	ςт	Blo	cks	+/-
NO.	Name	Min	M-A	M-A	M-A	OR	DR	TOT	PF	FD	11-	AS	10	31	BS	BA	+/-
30	D.J. Burns Jr. F	21:58	3-6	0-0	0-1	0	2	2	2	1	6	4	1	1	0	0	15
0	DJ Horne G	31:33	5-11	2-7	2-2	0	6	6	3	1	14	3	0	2	0	0	15
1	Jayden Taylor G	31:57	4-9	2-5	5-5	0	1	1	0	3	15	0	2	0	1	1	11
11	Dennis Parker, Jr. G	24:00	5-8	3-5	2-2	1	3	4	1	3	15	0	2	1	0	0	11
14	Casey Morsell G	32:54	2-9	1-7	0-0	0	2	2	0	1	5	2	1	1	0	1	12
12	Michael O'Connell	26:56	2-5	1-2	1-2	0	3	3	1	2	6	5	0	0	0	0	11
34	Ben Middlebrooks	18:03	4-4	0-0	0-0	1	6	7	2	0	8	0	0	0	1	0	1
23	Mohamed Diarra	02:37	0-1	0-0	0-0	1	2	3	0	0	0	0	0	0	0	0	1
3	MJ Rice	10:03	3-4	1-2	0-0	2	2	4	0	0	7	0	0	1	0	0	3
Tear	n	•				0	0	0			0		0				
Tota	ls		28-57	10-28	10-12	5	27	32	9	11	76	14	6	6	2	2	16

/-			Shoot	ng By Pe	eriod
/-		1 st	FG%	15-30	50.0%
5			3PT%	5-15	33.3%
5			FT%	0-2	0%
1		2 nd	FG%	13-27	48.1%
1			3PT%	5-13	38.5%
2			FT%	10-10	100%
1		GM	FG%	28-57	49.1%
1			зрт%	10-28	35.7%
1			FT%	10-12	83.3%
3	ľ		Dead	Ball Rebo	unds: 0, 0

Techni	cal	Fouls::NO	ONE

	UVA	ST							
	_	_	Points from	UVA	ST	Period	by Pe	eriod S	corina
	,	21 (2 nd 11:49)	Turnovers	3	9		1st	2nd	TOT
Best Scoring Run	7(2 nd 3:40)	8(1st 2:16)	Paint	34	30				
Lead Changes		5	Second Chance	6	9	UVA	28	32	60
Times Tied		2	Fast Breaks	2	7	ST	35	41	76
Time with Lead	10:31	27:17	Bench	8	21	51	33	41	76

GAME 16 - WAKE FOREST 66, VIRGINIA 47



Official Basketball Box Score - Final Virginia at Wake Forest 01/13/24 LJVM Coliseum, Winston-Salem 2023-24 Men's Basketball

Officials: Jamie Luckie, A.J. Desai, Jemel Spearman

/irgir	nia - 47		Re	cord: 11	-5 (2-3)													
				FG	3P	FT	Re	bou	nds	Fo	uls	TP	•	то	СТ	Blo	cks		lΓ
NO.	Name		Min	M-A	M-A	M-A	OR	DR	тот	PF	FD	IP	AS	10	SI	BS	ВА	+/-	1
22	Jordan Minor	F	22:18	3-8	0-0	3-5	1	4	5	2	4	9	0	1	1	1	1	-14	Н
2	Reece Beekman	G	30:25	3-12	2-5	2-2	0	2	2	3	4	10	4	1	1	0	1	-5	Н
11	Isaac McKneely	G	35:43	2-10	0-2	4-4	0	5	5	2	3	8	0	0	0	0	1	-25	2
13	Ryan Dunn	G	23:02	1-4	0-0	2-2	0	1	1	0	2	4	0	1	3	1	1	-11	Н
34	Jacob Groves	G	17:25	1-4	1-1	0-0	2	2	4	3	0	3	1	1	0	0	1	-14	Н
0	Blake Buchanan		07:57	0-3	0-0	0-0	0	1	1	0	0	0	0	0	0	1	0	-3	G
4	Andrew Rohde		30:41	3-7	0-3	0-0	0	1	1	2	0	6	2	1	1	0	2	-14	Н
10	Taine Murray		09:11	1-1	1-1	0-0	0	1	1	1	0	3	1	0	0	0	0	-5	Н
35	Leon Bond III		20:52	2-7	0-0	0-2	2	2	4	2	2	4	0	1	1	0	1	-3	-
12	Elijah Gertrude		02:26	0-1	0-0	0-0	0	0	0	0	0	0	1	1	0	0	0	-1	
Tear	n						2	1	3			0		0					
Tota	ls			16-57	4-12	11-15	7	20	27	15	15	47	9	7	7	3	8	-19	
													Te	echn	ical	Fou	ls::N	ONE	

	1st FG%	8-24	33.3%
14	3PT%	1-4	25.0%
5	FT%	4-8	50%
25	2 nd FG%	8-33	24.2%
11	3PT%	3-8	37.5%
14	FT%	7-7	100%
3	GM FG%	16-57	28.1%
14	3PT%	4-12	33.3%
5	FT%	11-15	73.3%
3	Dead	Ball Rebo	ounds: 3, 0

														CIIII	ICai	· oui	3V	OIVE				
Vake	Forest - 66		Re	cord: 12	4 (4-1)																	
				FG	3P	FT	Re	bou	nds	Fo	uls	TP	•	то	ОТ.	Blo	cks			Shooti	ng By Pe	riod
NO.	Name		Min	M-A	M-A	M-A	OR	DR	TOT	PF	FD	IP	AS	10	51	BS	BA	+/-	1 st	FG%	11-24	45.8%
11	Andrew Carr	F	34:15	4-9	1-2	3-4	2	10	12	3	3	12	0	3	0	1	1	24		зрт%	5-11	45.5%
4	Efton Reid	С	32:15	4-6	1-1	0-0	1	7	8	3	1	9	1	5	0	5	1	18		FT%	0-0	0%
0	Kevin Miller	G	37:56	5-10	1-3	3-3	0	0	0	3	6	14	7	2	2	0	1	16	2 nd	FG%	14-26	53.8%
2	Cameron Hildreth	G	35:11	3-11	1-6	0-0	0	4	4	4	3	7	2	2	0	1	0	22		3PT%	5-10	50.0%
23	Hunter Sallis	G	34:57	8-13	5-8	0-0	1	8	9	1	1	21	2	1	1	1	0	21		FT%	6-7	85.7%
25	Zach Keller		11:08	0-0	0-0	0-0	1	3	4	1	1	0	0	2	0	0	0	0	GM	FG%	25-50	50.0%
20	Parker Friedrichsen		11:56	1-1	1-1	0-0	0	1	1	0	0	3	1	1	1	0	0	-2		3PT%	10-21	47.6%
1	Marqus Marion		02:22	0-0	0-0	0-0	0	0	0	0	0	0	0	0	0	0	0	-4		FT%	6-7	85.7%
Tear	n						0	2	2			0		1						Dead	Ball Rebo	unds: 1, 0
Tota	ls			25-50	10-21	6-7	5	35	40	15	15	66	13	17	4	8	3	19				
													Te	echn	ical	Foul	s::N	ONE				

	1 st FG%	11-24	45.8%
24	3PT%	5-11	45.5%
18	FT%	0-0	0%
16	2 nd FG%	14-26	53.8%
22	3PT%	5-10	50.0%
21	FT%	6-7	85.7%
0	GM FG%	25-50	50.0%
-2	3PT%	10-21	47.6%
-4	FT%	6-7	85.7%
	Dead	Ball Rebo	ounds: 1, 0
19			

							ecnr	nicai F	ouis
	UVA	WAKE	Points from	IIV/A	WAKE		_		
Biggest lead	0 (4St 20:00)	19 (2 nd 2:26)				Period b	y Per	lod S	
			Turriovers	16	5		1st	2nd	TOT
Best Scoring Run	6(1st 5:50)	9(2 nd 17:31)	Paint	10	28				
Lead Changes		0	Second Chance	5	5	UVA	21	26	47
Times Tied		1	Fast Breaks	4	4	WAKE	27	39	66
Time with Lead	00:00	37:01	Bench	13	3	WAKE	21	39	00

GAME 17 - VIRGINIA 65, VIRGINIA TECH 57



Official Basketball Box Score - Final
Virginia Tech at Virginia
Oli1724 John Paul Jones Avens, Charlottesvile
Virginia vs Virginia Tech Men's Basketbal Commonweath Clash
Officials: Bill Covington, Jr., Brian O'Connell, Tony Henderson

Virgin	ia Tech - 57		Red	ord: 10	-7 (2-4)															
				FG	3P	FT	Re	bou	nds	Fouls		Fouls		TP	AS	то	СТ	Blocks		+/-
NO.	Name		Min	M-A	M-A	M-A	OR	DR	TOT	PF	FD	IP	AS	10	31	BS	BA	+/-		
31	Robbie Beran	Т	18:39	4-7	2-4	0-0	0	6	6	4	1	10	0	2	0	1	0	-3		
15	Lynn Kidd	С	16:13	1-3	0-0	0-0	0	2	2	0	0	2	2	1	0	0	0	-8		
0	Hunter Cattoor	G	38:23	5-10	2-5	0-0	0	4	4	4	3	12	3	1	2	0	0	-6		
2	MJ Collins	G	33:59	1-3	1-3	0-0	0	1	1	2	0	3	2	0	1	0	0	-3		
3	Sean Pedulla	G	32:47	6-16	4-9	2-2	1	5	6	2	2	18	5	7	0	0	2	-4		
4	Mekhi Long		08:39	1-3	0-1	0-0	0	2	2	0	0	2	0	0	0	0	0	-3		
23	Tyler Nickel		23:57	2-8	2-7	2-2	0	4	4	0	2	8	1	3	0	0	0	-6		
34	Mylyjael Poteat		20:10	1-3	0-0	0-0	3	2	5	2	3	2	1	1	0	0	0	-3		
10	Brandon Rechsteiner		07:13	0-1	0-1	0-0	0	2	2	0	0	0	0	0	0	0	0	-4		
Tean	n			-	-		0	0	0			0		0						
Tota	ls			21-54	11-30	4-4	4	28	32	14	11	57	14	15	3	1	2	-8		

+/-	Shootin	ng By P	eriod
+/-	1st FG%	6-22	27.3%
ဂု	3PT%	4-12	33.3%
-8	FT%	2-2	100%
-6	2 nd FG%	15-32	46.9%
-3	3PT%	7-18	38.9%
-4	FT%	2-2	100%
-3	GM FG%	21-54	38.9%
-6	3PT%	11-30	36.7%
-3	FT%	4-4	100.0%
-4	Dead I	Ball Reb	ounds: 0, 0

/irgir	rginia - 65 Record: 12-5 (3-3)																	
				FG	3P	FT	Re	bou	ınds	Fo	uls	ΤP	AS	то	СТ	Blo	cks	+/-
NO.	Name		Min	M-A	M-A	M-A	OR	DR	TOT	PF	FD	IP	AS	10	31	BS	BA	+/-
22	Jordan Minor	Т	26:29	5-8	0-0	6-8	2	3	5	3	4	16	2	1	2	0	1	4
2	Reece Beekman	G	37:48	6-13	2-3	2-3	0	4	4	0	3	16	4	4	4	0	0	3
4	Andrew Rohde	G	24:59	0-4	0-3	0-0	0	2	2	1	1	0	3	0	1	0	0	6
11	Isaac McKneely	G	34:21	3-8	0-2	2-2	0	2	2	1	1	8	3	1	1	0	0	7
13	Ryan Dunn	G	25:46	3-4	0-0	0-0	1	6	7	2	2	6	0	1	1	1	0	3
1	Dante Harris		16:57	2-5	0-2	1-3	0	2	2	3	2	5	5	0	1	1	0	5
0	Blake Buchanan		11:22	4-5	0-0	0-0	1	2	3	0	1	8	1	0	0	0	0	7
34	Jacob Groves		14:49	2-5	2-4	0-0	1	2	3	1	0	6	0	0	0	0	0	2
35	Leon Bond III		04:54	0-1	0-0	0-0	0	1	1	0	0	0	0	0	0	0	0	6
10	Taine Murray		02:34	0-1	0-0	0-0	0	0	0	0	0	0	0	0	0	0	0	-3
Tear	n						0	4	4			0		0				
Tota	Totals 25-54 4-14 11-16 5 28 33 11 14 65 18 7 10 2 1 8																	
	Technical Fouls::NONE																	

,	Shootii	ing By Period								
/-	1st FG%	10-30	33.3%							
1	3PT%	4-10	40.0%							
3	FT%	1-2	50%							
3	2 nd FG%	15-24	62.5%							
7	3PT%	0-4	0.0%							
3	FT%	10-14	71.4%							
5	GM FG%	25-54	46.3%							
7	3PT%	4-14	28.6%							
2	FT%	11-16	68.8%							
3	Dead	Ball Rebo	unds: 1, 1							
3										

	VAT	UVA	ı
Biggest lead	4 (1 st 18:34)	13 (2 nd 16:25)	ŀ
Best Scoring Run	8(2 nd 13:34)	9(2 nd 16:25)	ı
Lead Changes		3	,
Times Tied		3	ı
Time with Lead	05:48	31:41	ı

				1001	iiiicai	i ouis
Points from	VAT	UVA	Period	by Pe	eriod S	coring
Turnovers	6	6		1st	2nd	TOT
Paint	20	36				
Second Chance	6	8	VAT	18	39	57
Fast Breaks	17	4	UVA	25	40	65
Bench	12	19	UVA	25	40	65

GAME 18 - VIRGINIA 75, GEORGIA TECH 66



Official Basketball Box Score - Final Virginia at Georgia Tech 01/20/24 McCamish Pavilion, Atlanta 2023-24 Men's Basketball

Officials: Bert Smith, Raymie Styons, Jeff Pon

Virgir	nia - 75		Re	cord: 13	-5 (4-3)													
				FG	3P	FT	Re	bou	nds	Fo	uls	TP	46	то	СТ	Blo	cks	+/-
NO.	Name		Min	M-A	M-A	M-A	OR	DR	TOT	PF	FD	IP	AS	10	31	BS	BA	+/-
22	Jordan Minor	П	24:07	4-5	0-0	3-6	1	1	2	4	3	11	0	1	1	0	0	4
2	Reece Beekman	G	33:27	7-16	2-6	3-3	0	6	6	1	5	19	11	3	2	0	0	13
4	Andrew Rohde	G	31:05	2-6	1-3	0-0	0	0	0	2	0	5	4	0	1	0	1	8
11	Isaac McKneely	G	37:30	7-13	6-9	0-0	0	5	5	1	2	20	1	2	0	0	0	10
13	Ryan Dunn	G	32:11	4-4	1-1	0-2	5	5	10	2	2	9	2	1	0	3	0	15
0	Blake Buchanan		05:35	0-1	0-0	0-0	0	1	1	0	0	0	0	0	0	0	0	-5
1	Dante Harris		10:48	2-6	0-2	0-0	0	1	1	0	1	4	0	0	0	0	0	-6
34	Jacob Groves		12:56	2-5	1-2	0-0	1	0	1	2	0	5	0	1	0	0	1	-4
35	Leon Bond III		09:27	0-1	0-0	0-0	0	0	0	2	0	0	1	0	0	0	0	3
10	Taine Murray		02:54	1-1	0-0	0-0	0	0	0	0	0	2	0	0	0	0	0	7
Tear	n				•		2	1	3			0		1				
Totals 29-58 11-23 6-11 9 20 29 14 13 75 19 9 4 3 2 9																		
	Technical Fouls::NONE																	

-/-		Shooti	ng By Pe	riod
	1 ^S	t FG%	13-26	50.0%
4		3PT%	5-9	55.6%
13		FT%	2-4	50%
8	2 ⁿ	d FG%	16-32	50.0%
10		3PT%	6-14	42.9%
15		FT%	4-7	57.1%
-5	GI	M FG%	29-58	50.0%
-6		3PT%	11-23	47.8%
-4		FT%	6-11	54.5%
3		Dead	Ball Rebo	unds: 3, 1

Geor	gia Tech - 66		Re	cord: 9-	9 (2-5)													
				FG	3P	FT	Re	bou	ınds	Fo	uls	TP	40	то	СТ	Blo	cks	+/-
NO.	Name		Min	M-A	M-A	M-A	OR	DR	TOT	PF	FD	IP	AS	10	31	BS	BA	+/-
11	Baye Ndongo	F	28:19	6-7	0-0	3-4	1	4	5	3	2	15	0	3	1	2	1	-10
10	Ebenezer Dowuona	С	07:12	0-0	0-0	0-0	0	0	0	0	0	0	0	0	0	0	0	2
2	Naithan George	G	33:09	4-8	1-4	6-6	0	1	1	3	4	15	9	3	0	0	0	1
13	Miles Kelly	G	30:09	3-11	2-7	0-0	0	5	5	3	0	8	1	2	1	0	1	-17
14	Kowacie Reeves	G	30:24	2-7	2-6	0-0	1	2	3	1	0	6	0	3	1	0	1	-15
1	Kyle Sturdivant		23:37	3-9	2-6	0-0	1	3	4	2	1	8	0	0	1	0	0	1
12	Tyzhaun Claude		22:37	2-2	0-0	2-3	3	1	4	1	2	6	1	1	0	0	0	-7
3	Dallan "Deebo" Coleman		12:58	2-5	1-2	0-2	1	1	2	0	3	5	0	1	0	0	0	4
5	Tafara Gapare		09:28	1-2	1-2	0-0	0	1	1	0	2	3	1	0	0	0	0	-3
23	Ibrahima Sacko		02:07	0-0	0-0	0-0	0	1	1	0	0	0	0	0	0	0	0	-1
Tear	m						1	2	3			0		0				

Shooting By Period											
1st FG%	11-25	44.0%									
3PT%	5-12	41.7%									
FT%	2-4	50%									
2 nd FG%	12-26	46.2%									
3PT%	4-15	26.7%									
FT%	9-11	81.8%									
GM FG%	23-51	45.1%									
3PT%	9-27	33.3%									
FT%	11-15	73.3%									
Dead	Ball Rebo	unds: 3, 1									

TOT 75 66

	UVA	GaTech	Point
Biggest lead	15 (2 nd 7:45)	11 (1 st 9:51)	Turno
Best Scoring Run	17(2 nd 18:10)	9(2 nd 1:39)	Paint
Lead Changes	1		Secor
Times Tied	1		Fast E
Time with Lead	20:34	17:31	Bencl

nts from	UVA	GaTech	Period by	Peri	od S
novers	21	9		1st	2nd
ıt	34	18	UVA	33	42
ond Chance	11	6	UVA	33	42
Breaks	9	4	GaTech		37
ch	11	22	Garecn	29	3/

23-51 9-27 11-15 8 21 29 13 14 66 12 13 4 2 3 -9

GAME 19 - VIRGINIA 59, NC STATE 53 OT



Official Basketball Box Score - Final NC State at Virginia

NC S	NC State - 53 Record: 13-6 (5-3)																	
				FG	3P	FT	Re	bou	nds	Fo	uls	TP	40	то	ет	Blo	cks	+/-
NO.	Name		Min	M-A	M-A	M-A	OR	DR	TOT	PF	FD	11-	AS	10	31	BS	BA	+/-
30	D.J. Burns Jr.	F	27:20	5-12	0-0	1-2	1	2	3	2	1	11	1	2	2	2	1	2
0	DJ Horne	G	29:48	3-12	3-7	0-0	0	2	2	3	2	9	2	2	1	1	0	3
1	Jayden Taylor	G	40:16	2-6	0-1	0-0	1	3	4	2	0	4	1	0	0	2	0	-12
11	Dennis Parker, Jr.	G	19:07	0-2	0-1	0-0	1	3	4	1	0	0	0	2	1	0	0	-5
14	Casey Morsell	G	32:15	5-14	1-3	2-2	0	2	2	3	2	13	2	2	3	1	2	8
12	Michael O'Connell		28:12	4-6	0-1	2-2	1	3	4	2	2	10	1	0	1	1	0	-8
23	Mohamed Diarra		20:00	2-4	0-0	0-0	0	8	8	1	0	4	0	0	1	0	2	0
34	Ben Middlebrooks		17:40	1-4	0-0	0-0	2	1	3	2	1	2	0	0	0	0	2	-8
10	Breon Pass		02:42	0-1	0-1	0-0	0	0	0	0	0	0	0	0	0	0	0	-5
2	Kam Woods		04:57	0-1	0-0	0-0	0	0	0	0	0	0	0	0	0	0	1	-10
4	LJ Thomas		02:43	0-1	0-0	0-0	0	1	1	0	0	0	0	0	1	0	1	5
Tear	n				•		1	0	1			0		1				
Tota	ls			22-63	4-14	5-6	7	25	32	16	8	53	7	9	10	7	9	-6
													- 1	echi	nical	Fou	leV	ONE

-/-	1st FG%	6-24	25.0%
2	3PT%	0-3	0.0%
3	FT%	3-4	75%
12	2 nd FG%	14-30	46.7%
5	3PT%	2-6	33.3%
8	FT%	2-2	100%
8	:OT FG%	2-9	22.2%
0	3PT%	2-5	40.0%
8	FT%	0-0	0%
-5	GM FG%	22-63	34.9%
10	3PT%	4-14	28.6%
5	FT%	5-6	83.3%
	Dead	Ball Rebo	ounds: 1, 0

ʻirgir	nia - 59		Re	cord: 14														
				FG	3P	FT	Re	bou	nds	Fou	ls	тр	40	то	СТ	Blo	cks	+/-
NO.	Name		Min	M-A	M-A	M-A	OR	DR	TOT	PF I	FD	IP	AS	10	51	BS	BA	+/-
22	Jordan Minor		F 30:22	5-9	0-0	0-2	6	3	9	2	1	10	0	1	1	1	1	-1
2	Reece Beekm	nan (39:46	4-12	0-1	3-5	2	2	4	1	7	11	6	3	3	1	2	12
4	Andrew Rohd	е (3 11:55	0-2	0-2	0-0	0	1	1	1	1	0	0	2	0	0	0	-5
11	Isaac McKnee	ely (3 41:57	4-16	2-9	0-0	0	2	2	1	1	10	2	3	0	0	2	5
13	Ryan Dunn		35:30	6-10	0-1	1-2	4	8	12	0	1	13	1	1	0	6	0	14
0	Blake Buchan	an	14:07	2-5	0-0	0-0	3	5	8	1	2	4	0	0	0	1	1	4
1	Dante Harris		19:30	0-5	0-1	0-0	0	3	3	2	1	0	2	1	0	0	1	-1
34	Jacob Groves		09:57	0-1	0-1	0-0	0	1	1	0	0	0	1	0	0	0	0	-8
35	Leon Bond III		03:19	0-1	0-0	0-0	0	2	2	0	0	0	0	2	0	0	0	-1
10	Taine Murray		18:37	3-4	2-2	3-4	0	2	2	0	2	11	1	0	0	0	0	19
Tear	n						5	5	10			0		2				
Tota	ls			24-65	4-17	7-13	20	34	54	8	16	59	13	15	4	9	7	6
													Т	echr	nical	Fou	ls::N	101
		NCS	UV	Δ														
Dian	est lead	4 (1 st 18:10)			Point	ts fror	n			UVA	F	Perio	d by	Per	iod S	cor	ing	
-		,	_ \	/		overs		_	14	14	Г		1st	2nd	OT	1 T	ОТ	
Best	Scoring Run	9(2 nd 4:27)	11(1 st (0:42)	Paint	İ			30	34	T.	NCS	15	32	6	Τ,	53	
Lead	I Changes		5		Seco	nd Ch	nanc	e	6	10	ľ	NCS	15	32	ь	1	33	
Time	s Tied		1		Fast	Break	s		8	7	Ī.	JVA	27	20	12		59	
Time	with Lead	06:15	36:1	8	Benc	:h			16	15	- 1'	UVA	4/	20	12	15	פנ	

+/-	Shootii	ng By P	eriod
	1 st FG%	12-34	35.3%
1	3PT%	2-11	18.2%
12	FT%	1-3	33.3%
-5	2 nd FG%	9-27	33.3%
5	3PT%	1-5	20.0%
14	FT%	1-1	100%
4	:OT FG%	3-4	75.0%
11	3PT%	1-1	100.0%
-8	FT%	5-9	55.6%
-1	GM FG%	24-65	36.9%
19	3PT%	4-17	23.5%
	FT%	7-13	53.8%
6	Dead	Ball Reb	ounds: 2, 0

GAME 20 - VIRGINIA 69,	LOUISVILLE 52

NC44

Official Basketball Box Score - Fir Virginia at Louisville

Officials: Jamie Luckie, A.J. Desai, Jerry Heater

ʻirgir	nia - 69		Re	ord: 15	-5 (6-3													
				FG	3P	FT	Re	bou	nds	Fo	uls	TP	•	то	СТ	Blo	cks	+/
NO.	Name		Min	M-A	M-A	M-A	OR	DR	TOT	PF	FD	IP	AS	10	51	BS	BA	+/
22	Jordan Minor	F	09:44	2-4	0-0	0-0	0	4	4	4	0	4	0	1	0	0	0	5
2	Reece Beekman	G	30:15	3-9	0-3	3-4	0	0	0	2	6	9	9	2	5	1	1	31
4	Andrew Rohde	G	28:28	2-6	2-4	1-2	0	2	2	0	1	7	4	4	3	0	0	13
11	Isaac McKneely	G	30:15	3-8	3-4	0-0	0	2	2	3	1	9	1	1	1	0	1	25
13	Ryan Dunn	G	29:20	8-10	0-0	3-4	2	9	11	1	2	19	1	1	0	2	0	27
0	Blake Buchanan		13:50	2-2	0-0	0-0	0	1	1	5	1	4	0	1	2	1	0	4
35	Leon Bond III		13:20	2-4	0-0	0-0	2	1	3	1	0	4	0	0	2	0	0	-6
1	Dante Harris		08:39	0-2	0-0	0-0	0	1	1	1	0	0	2	1	0	0	0	-4
10	Taine Murray		17:27	1-2	0-1	0-0	0	2	2	1	2	2	1	0	0	1	0	-9
34	Jacob Groves		12:03	3-4	3-4	0-0	1	0	1	4	0	9	0	0	1	0	0	10
12	Elijah Gertrude		04:56	1-3	0-1	0-0	0	0	0	0	0	2	0	0	0	0	0	-5
24	Tristan How		01:43	0-0	0-0	0-0	0	0	0	0	0	0	0	0	0	0	0	-6
Tear	n						0	1	1			0		0				_
Tota	ls			27-54	8-17	7-10	5	23	28	22	13	69	18	11	14	5	2	17

1st FG%	16-28	57.1%
3PT%	4-9	44.4%
FT%	5-6	83.3%
2 nd FG%	11-26	42.3%
3PT%	4-8	50.0%
FT%	2-4	50%
GM FG%	27-54	50.0%
3PT%	8-17	47.1%
FT%	7-10	70.0%
Dead	Ball Rebo	unds: 2, 1

Louis	ville - 52		Red	cord: 6-	14 (1-8)													
				FG	3P	FT	Re	bou	ınds	Fo	uls	-	AS		~=	Blo	cks		l
NO.	Name		Min	M-A	M-A	M-A	OR	DR	TOT	PF	FD	IP	AS	10	51	BS	BA	+/-	l
0	Mike James	F	32:47	1-8	0-2	6-6	0	2	2	0	4	8	1	4	0	1	1	-25	l
5	Brandon Huntley-Hatfield	F	26:47	3-6	0-0	2-5	3	7	10	0	6	8	0	3	1	0	2	-24	ı
1	Curtis Williams	G	21:51	2-5	2-5	0-0	1	2	3	2	0	6	0	4	0	0	0	-13	l
22	Tre White	G	27:19	3-8	1-2	3-4	0	0	0	2	2	10	0	1	1	0	0	-19	ı
55	Skyy Clark	G	35:33	1-6	0-2	4-5	0	3	3	3	6	6	2	2	1	0	1	-15	l
4	Ty-Laur Johnson		13:55	1-4	0-0	2-2	0	1	-1	5	3	4	1	2	1	0	1	-1	l
10	Kaleb Glenn		18:55	2-3	0-0	0-0	2	5	7	0	0	4	0	1	0	0	0	-4	ı
23	Alexander Payne		09:41	0-0	0-0	0-0	0	0	0	1	0	0	1	0	0	0	0	4	l
13	Danilo Jovanovich		03:07	0-0	0-0	0-0	1	0	1	0	0	0	0	0	0	0	0	4	ı
34	Emmanuel Okorafor		10:05	2-2	0-0	2-2	1	3	4	1	1	6	0	0	1	1	0	8	1

	S	hooti	ng By Pe	eriod
	1st F	G%	4-20	20.0%
5	31	PT%	1-5	20.0%
4	F	Г%	4-7	57.1%
3	2 nd F	G%	11-22	50.0%
9	31	PT%	2-6	33.3%
5	F	Т%	15-17	88.2%
	GM F	G%	15-42	35.7%
	31	PT%	3-11	27.3%
	F	T%	19-24	79.2%
		Dead	Ball Rebo	ounds: 0, 0
_				

oints from	NCS	UVA	Perio	d by	Peri	od Sc	oring
urnovers	14	14		1st	2nd	OT1	TOT
aint	30	34	NCS				
econd Chance	6	10	NCS	15	32	ь	53
ast Breaks	8	7	UVA	07	00	12	59
ench	16	15	UVA	21	20	12	59

OT Limitalian O	toraro.	10.00		0 0			_				_		•				-
Team						0	0	0			0		1				
Totals			15-42	3-11	19-24	8	23	31	14	22	52	5	18	5	2	5	-17
										Te	echr	nical	Fou	ls:J	ohnso	n 1 st	5:2
	UVA	LO	J	Doint	s from		UV	110	111	_						7	
Biggest lead	30 (1st 1:20)	0 (1 st 20		Turno			24	_	9	Pe	rioa		•		coring	4	
Best Scoring Run	11(1st 15:04)	11/2 nd ;		Paint	74613		30		8	\vdash		1st	2r	na	TOT	4	
Lead Changes	(. 10.01))	J.L.1)		nd Cha	nce		_	2	U	۷A	41	2	8	69		
Times Tied	C)			Breaks		2		2	t.			١.			1	
Time with Lead	38:33	00:0	0	Benci	h		21	1	4	L	ΟU	13	3	9	52		

GAME 21 - VIRGINIA 65, NOTRE DAME 53



Official Basketball Box Score - Final Notre Dame at Virginia 01/31/24 John Paul Jones Arena, Charlottesvi Virginia vs Notre Dame Men's Basketball

Dame - 53		Rec	ord: 7-1	4 (2-8)													
			FG	3P	FT	Re	bou	nds	Fo	uls	тр	۸۵	то	ет	Blo	cks	+/-
Name		Min	M-A	M-A	M-A	OR	DR	TOT	PF	FD	11-	AS	10	31	BS	BA	+/-
Tae Davis	F	20:09	1-4	0-0	0-0	0	2	2	0	0	2	1	2	0	0	2	-4
Kebba Njie	F	18:35	0-1	0-0	0-0	3	1	4	1	1	0	0	4	0	0	1	-11
Logan Imes	G	29:54	1-4	1-2	0-0	0	5	5	1	1	3	3	1	1	0	1	-9
Markus Burton	G	33:28	6-10	1-2	4-5	0	2	2	1	5	17	4	3	4	0	2	-7
J.R. Konieczny	G	20:45	1-6	1-3	0-0	2	5	7	1	0	3	0	1	0	0	0	-12
Braeden Shrewsberry		32:59	6-11	4-8	0-0	0	1	1	0	0	16	1	2	1	0	0	-3
Matt Zona		19:00	1-1	1-1	0-0	0	1	1	0	0	3	0	2	1	0	0	-5
Carey Booth		09:42	2-3	0-0	0-1	1	0	1	1	1	4	1	0	0	0	0	-1
Julian Roper II		15:28	2-3	1-2	0-0	0	2	2	1	1	5	0	0	1	0	0	-8
n					•	2	1	3			0		3				
ls			20-43	9-18	4-6	8	20	28	6	9	53	10	18	8	0	6	-12
	Name Tae Davis Kebba Njie Logan limes Markus Burton J.R. Konieczny Braeden Shrewsberry Matt Zona Carey Booth Julian Roper II	Name Tae Davis F Kebba Njie F Logan Imes G Markus Burton G J.R. Konieczny G Braeden Shrewsberry Matt Zona Carey Booth Julian Roper II	Name Min Tae Davis F 20.09 Kebba Njie F 18.35 Logan Imes G 29.54 Markus Burton G 39.28 J.R. Konieczny G 20.45 Braeden Shrewsberry 32.59 Matt Zona 19.00 Carey Booth 09.42 Julian Roper II 15.28	Name	Name	Name	Name	Name Min FG 3P FT Rebout Tae Davis F 20:09 1:4 0:0 0:0 0:0 0.8 DR Kebba Njie F 18:35 0:1 0:0 0:0 0:0 0 <td>Name MIn FG 3P FT Rebounds Tae Davis F 20:09 1-4 0-0 0-0 0 2 2 Kebba Njie F 18:35 0-1 0-0 0-0 0 0 2 2 Kebba Njie F 18:35 0-1 0-0 0-0 3 1 4 Logan Imes G 39:54 1-4 1-2 0-0 0 5 5 J.R. Konieczny G 20:45 1-6 1-3 0-0 2 2 7 Braden Shrewsberry 32:59 6:11 4-8 0-0 0 1 1 Carey Booth 19:00 1-1 1-1 0-0 0 1 1 Julian Roper II 15:28 2-3 1-2 0-0 0 2 2</td> <td>Name Min FG 3P FT Rebounds FD Robust Rebounds FD Robust Rebounds FD Robust FD Robust FD Robust FD Robust FD Robust FD Robust FD 00 0 0 0 0 2 2 2 0 0 0 3 1 4 1 0 0 0 3 1 4 1 1 0 0 5 5 1 1 2 4.5 0 2 2 2 1 J. J. R. Konieczny G 20.45 1.6 1.3 0.0 2 5 7 1 Braded Shrewsberry 32:59 6-11 4.8 0.0 0 1 1 0 0 1 1 0 Carey Booth 09:42 2.3 0.0 0 1 1 0 0 0 0 0</td> <td>Name Min FG Min 3P FT Rebounds Fouls Fouls<td>Name Min FG Name 3P Name TR Name Pouls Profit Fouls Profit Pouls Profit Profit<!--</td--><td>Name Min FG Name 3P Name FOUND NAME TO 0 0 0 2 0 0 1 1 0 0 1 1 0 0 1 1 1 0 0 1 1 1 1 1 0 0 1 1 1 1 1 1 1 1 1 1 1</td><td>Name Min FG base 3P base T base Rebounds base Fouts for part for p</td><td>Name Min FG 3P TA Mah. Rebounds Fouls TP AS TO ST Tae Davis F 20:09 1-4 0-0 0-0 0.2 2 0 0 2 1 2 0 0 0 2 2 0 0 0 2 2 0 0 0 2 1 2 0 0 0 0 0 0 2 2 0</td><td>Name Min Max FG 3P FT Reb⊃unds FDUID TP AS TO ST BIO Tae Davis F 20.09 1-4 0-0 0 0 2 0 0 2 0 0 2 0 0 2 0 0 2 1 1 0 0 0 2 0 0 2 1 1 2 0 0 2 1 1 0<!--</td--><td>Name Min Mar. Min Max. Mode 3P FT (Max.) R Tot) Part Tot /td></td></td></td>	Name MIn FG 3P FT Rebounds Tae Davis F 20:09 1-4 0-0 0-0 0 2 2 Kebba Njie F 18:35 0-1 0-0 0-0 0 0 2 2 Kebba Njie F 18:35 0-1 0-0 0-0 3 1 4 Logan Imes G 39:54 1-4 1-2 0-0 0 5 5 J.R. Konieczny G 20:45 1-6 1-3 0-0 2 2 7 Braden Shrewsberry 32:59 6:11 4-8 0-0 0 1 1 Carey Booth 19:00 1-1 1-1 0-0 0 1 1 Julian Roper II 15:28 2-3 1-2 0-0 0 2 2	Name Min FG 3P FT Rebounds FD Robust Rebounds FD Robust Rebounds FD Robust FD Robust FD Robust FD Robust FD Robust FD Robust FD 00 0 0 0 0 2 2 2 0 0 0 3 1 4 1 0 0 0 3 1 4 1 1 0 0 5 5 1 1 2 4.5 0 2 2 2 1 J. J. R. Konieczny G 20.45 1.6 1.3 0.0 2 5 7 1 Braded Shrewsberry 32:59 6-11 4.8 0.0 0 1 1 0 0 1 1 0 Carey Booth 09:42 2.3 0.0 0 1 1 0 0 0 0 0	Name Min FG Min 3P FT Rebounds Fouls Fouls <td>Name Min FG Name 3P Name TR Name Pouls Profit Fouls Profit Pouls Profit Profit<!--</td--><td>Name Min FG Name 3P Name FOUND NAME TO 0 0 0 2 0 0 1 1 0 0 1 1 0 0 1 1 1 0 0 1 1 1 1 1 0 0 1 1 1 1 1 1 1 1 1 1 1</td><td>Name Min FG base 3P base T base Rebounds base Fouts for part for p</td><td>Name Min FG 3P TA Mah. Rebounds Fouls TP AS TO ST Tae Davis F 20:09 1-4 0-0 0-0 0.2 2 0 0 2 1 2 0 0 0 2 2 0 0 0 2 2 0 0 0 2 1 2 0 0 0 0 0 0 2 2 0</td><td>Name Min Max FG 3P FT Reb⊃unds FDUID TP AS TO ST BIO Tae Davis F 20.09 1-4 0-0 0 0 2 0 0 2 0 0 2 0 0 2 0 0 2 1 1 0 0 0 2 0 0 2 1 1 2 0 0 2 1 1 0<!--</td--><td>Name Min Mar. Min Max. Mode 3P FT (Max.) R Tot) Part Tot /td></td></td>	Name Min FG Name 3P Name TR Name Pouls Profit Fouls Profit Pouls Profit Profit </td <td>Name Min FG Name 3P Name FOUND NAME TO 0 0 0 2 0 0 1 1 0 0 1 1 0 0 1 1 1 0 0 1 1 1 1 1 0 0 1 1 1 1 1 1 1 1 1 1 1</td> <td>Name Min FG base 3P base T base Rebounds base Fouts for part for p</td> <td>Name Min FG 3P TA Mah. Rebounds Fouls TP AS TO ST Tae Davis F 20:09 1-4 0-0 0-0 0.2 2 0 0 2 1 2 0 0 0 2 2 0 0 0 2 2 0 0 0 2 1 2 0 0 0 0 0 0 2 2 0</td> <td>Name Min Max FG 3P FT Reb⊃unds FDUID TP AS TO ST BIO Tae Davis F 20.09 1-4 0-0 0 0 2 0 0 2 0 0 2 0 0 2 0 0 2 1 1 0 0 0 2 0 0 2 1 1 2 0 0 2 1 1 0<!--</td--><td>Name Min Mar. Min Max. Mode 3P FT (Max.) R Tot) Part Tot /td></td>	Name Min FG Name 3P Name FOUND NAME TO 0 0 0 2 0 0 1 1 0 0 1 1 0 0 1 1 1 0 0 1 1 1 1 1 0 0 1 1 1 1 1 1 1 1 1 1 1	Name Min FG base 3P base T base Rebounds base Fouts for part for p	Name Min FG 3P TA Mah. Rebounds Fouls TP AS TO ST Tae Davis F 20:09 1-4 0-0 0-0 0.2 2 0 0 2 1 2 0 0 0 2 2 0 0 0 2 2 0 0 0 2 1 2 0 0 0 0 0 0 2 2 0	Name Min Max FG 3P FT Reb⊃unds FDUID TP AS TO ST BIO Tae Davis F 20.09 1-4 0-0 0 0 2 0 0 2 0 0 2 0 0 2 0 0 2 1 1 0 0 0 2 0 0 2 1 1 2 0 0 2 1 1 0 </td <td>Name Min Mar. Min Max. Mode 3P FT (Max.) R Tot) Part Tot /td>	Name Min Mar. Min Max. Mode 3P FT (Max.) R Tot) Part Tot

_			
Ī	Shooti	ng By Pe	riod
	1st FG%	9-21	42.9%
Ī	3PT%	5-10	50.0%
	FT%	0-0	0%
	2 nd FG%	11-22	50.0%
	3PT%	4-8	50.0%
	FT%	4-6	66.7%
	GM FG%	20-43	46.5%
	3PT%	9-18	50.0%
	FT%	4-6	66.7%
	Dead	Ball Rebo	unds: 2, 0
Г			

Officials: Pat Driscoll, Tim Clougherty, Matt Potter

													Te	echn	ical	Foul	s::N	ONE
Virgi	nia - 65		Red	ord: 16	-5 (7-3)													
				FG	3P	FT	Re	bou	nds	Fo	uls	TP	40	то	ст	Blo	cks	+/-
NO.	Name		Min	M-A	M-A	M-A	OR	DR	TOT	PF	FD	IP	AS	10	31	BS	BA	+/-
22	Jordan Minor	F	28:28	2-4	0-0	1-2	3	3	6	2	1	5	0	0	2	1	0	15
2	Reece Beekman	G	33:33	7-13	4-7	3-4	0	0	0	1	3	21	6	5	4	0	0	11
4	Andrew Rohde	G	12:29	0-3	0-2	0-0	0	0	0	0	0	0	3	0	0	0	0	-1
11	Isaac McKneely	G	33:51	4-10	3-5	0-0	0	2	2	1	0	11	2	0	0	0	0	4
13	Ryan Dunn	G	27:25	0-1	0-0	0-0	2	3	5	1	0	0	0	1	1	2	0	3
0	Blake Buchanan		09:07	1-2	0-0	0-0	3	2	5	0	0	2	1	1	0	0	0	1
10	Taine Murray		20:03	2-6	0-2	0-0	0	1	1	1	0	4	4	1	0	1	0	6
34	Jacob Groves		22:28	6-10	6-8	0-0	0	4	4	2	1	18	2	1	1	1	0	12
1	Dante Harris		12:36	2-4	0-1	0-0	0	0	0	1	1	4	3	0	0	1	0	9
Tear	n						2	0	2			0		1				
Tota	ls			24-53	13-25	4-6	10	15	25	9	6	65	21	10	8	6	0	12
	Technical Fouls: NONE																	

Shoot	ing By Pe	eriod
1st FG%	14-27	51.9%
3PT%	9-15	60.0%
FT%	1-2	50%
2 nd FG%	10-26	38.5%
3PT%	4-10	40.0%
FT%	3-4	75%
GM FG%	24-53	45.3%
3PT%	13-25	52.0%
FT%	4-6	66.7%
Dead	Ball Rebo	unds: 1, 0

	UND	UVA	
Biggest lead	0 (1 st 20:00)	16 (2 nd 2:17)	
Best Scoring Run	4(2 nd 18:19)	6(1 st 12:55)	
Lead Changes		0	
Times Tied		1	
Time with Lead	00:00	38:59	

UND	UVA	Ī
13	20	ı
18	16	ı
7	9	1
7	4	Ī
28	28	1
	13 18 7 7	18 16 7 9 7 4

Technical Fouls:										
Period by Period Scoring										
	1st	2nd	TOT							
UND	23	30	53							
UVA	38	27	65							

GAME 22 - VIRGINIA 66, CLEMSON 65



Official Basketball Box Score - Final Virginia at Clemson 02/03/24 Littlejohn Colseum, Clemson 2023-24 Clemson Men's Basketball

Officials: Ted Valentine, Jeff Clark, Jemel Spearman

				FG	3P	FT	Re	bou	nds	Fo	uls	-				Blo	cks	-
NO.	Name		Min	M-A	M-A	M-A	OR	DR	тот	PF	FD	TP	AS	то	SI	BS	BA	+/-
22	Jordan Minor	F	29:31	4-7	0-0	1-2	4	5	9	5	1	9	0	1	0	2	0	-1
2	Reece Beekman	G	35:36	5-17	0-4	4-4	0	0	0	0	3	14	4	0	3	0	1	0
4	Andrew Rohde	G	20:30	1-3	1-2	0-0	0	1	1	0	0	3	1	2	0	0	0	-6
11	Isaac McKneely	G	33:22	6-15	1-5	1-1	0	3	3	2	1	14	2	0	0	0	1	-3
13	Ryan Dunn	G	27:21	2-5	0-0	1-2	4	6	10	3	2	5	0	1	0	1	0	-4
0	Blake Buchanan		11:34	1-2	0-0	0-0	2	0	2	2	1	2	0	0	0	0	0	5
10	Taine Murray		08:47	0-0	0-0	2-2	0	2	2	1	1	2	1	0	0	0	0	9
34	Jacob Groves		27:46	7-9	3-4	0-1	0	4	4	4	1	17	0	1	0	1	0	9
1	Dante Harris		05:34	0-1	0-0	0-1	0	1	1	0	1	0	1	0	0	0	0	-4
Tear	n			•	•	•	5	1	6			0		1				
Tota	ls			26-59	5-15	9-13	15	23	38	17	11	66	9	6	3	4	2	1

+/-	Shooti	ng By Pe	eriod
	1st FG%	13-31	41.9%
-1	3PT%	3-9	33.3%
0	FT%	5-6	83.3%
-6	2 nd FG%	13-28	46.4%
-3	3PT%	2-6	33.3%
-4	FT%	4-7	57.1%
5	GM FG%	26-59	44.1%
9	3PT%	5-15	33.3%
9	FT%	9-13	69.2%
-4	Dead	Ball Rebo	unds: 2, 1
	I		

Clems	son - 65		Re	cord: 14	-7 (4-6)												
				FG	3P	FT	Re	bou	nds	Fo	uls	ΤP	AS	то	СТ	Blo	cks	+/-
NO.	Name		Min	M-A	M-A	M-A	OR	DR	TOT	PF	FD	IP	AS	10	31	BS	BA	+/-
4	Ian Schieffelin	F	33:16	4-7	1-1	4-5	4	5	9	3	5	13	3	0	1	0	0	-2
21	Chauncey Wiggins	F	17:36	1-5	0-2	0-0	0	1	1	1	0	2	1	0	1	0	0	-5
24	PJ Hall	F	34:28	4-16	1-6	10-12	2	4	6	1	7	19	1	1	0	1	2	-2
1	Chase Hunter	G	28:05	4-8	0-2	4-4	0	2	2	1	2	12	0	2	0	1	0	-1
11	Joseph Girard III	G	31:32	5-8	4-6	0-0	0	1	1	1	0	14	1	1	0	0	1	1
0	Josh Beadle		16:08	2-4	1-1	0-0	0	1	1	2	0	5	0	0	0	0	0	-3
2	Dillon Hunter		09:19	0-0	0-0	0-0	0	0	0	0	0	0	0	0	1	0	0	4
5	Jack Clark		18:27	0-5	0-2	0-0	4	4	8	2	1	0	2	0	0	0	1	2
10	RJ Godfrey		11:10	0-3	0-0	0-0	0	1	1	0	2	0	1	0	0	0	0	1
Tean	n						3	1	4			0		0				
Tota	ls			20-56	7-20	18-21	13	20	33	11	17	65	9	4	3	2	4	-1

+/-	Shooti	ng By Pe	eriod
+/-	1st FG%	11-31	35.5%
-2	3PT%	3-9	33.3%
-5	FT%	1-1	100%
-2	2 nd FG%	9-25	36.0%
-1	3PT%	4-11	36.4%
1	FT%	17-20	85%
-3	GM FG%	20-56	35.7%
4	3PT%	7-20	35.0%
2	FT%	18-21	85.7%
1	Dead	Ball Rebo	unds: 2, 0

hnical Fouls::NONE	
--------------------	--

	UVA	CU	
Diament In and		-4	Points from
Biggest lead	12 (2 nd 18:37)	3 (1 st 16:47)	Turnovers
Best Scoring Run	9(1 st 5:39)	8(1st 2:47)	Paint
Lead Changes	4		Second Chance
Times Tied	2		Fast Breaks
Time with Lead	35:10	02:40	Bench

ints from	UVA	CU	Period	by Pe	eriod S	coring
rnovers	9	4		1st	2nd	TOT
int	30	22	11374	0.4	-00	00
cond Chance	10	13	UVA	34	32	66
st Breaks	4	6	CU	26	39	65
ench	21	5	CU	26	39	65

GAME 23 - VIRGINIA 60, MIAMI 38



Official Basketball Box Score - Final Miami (FL) at Virginia

Officials:	Ron	Groover,	Bert	Smith,	John	Gaffn

			FG	3P	FT	Re	bou	nds	Fo	uls	TP	40	то	СТ	Blo	cks	+/-
NO.	Name	Min	M-A	M-A	M-A	OR	DR	TOT	PF	FD	11-	АЗ	10	31	BS	BA	+/-
15	Norchad Omier F	29:11	5-11	0-2	1-3	4	9	13	1	3	11	1	3	1	0	1	-14
0	Matthew Cleveland G	29:36	1-4	0-1	0-0	2	5	7	0	0	2	1	3	1	1	1	-23
5	Wooga Poplar G	30:46	3-12	2-7	0-0	0	1	1	0	1	8	1	1	0	0	2	-14
7	Kyshawn George G	03:41	0-1	0-0	0-0	0	0	0	0	0	0	0	0	0	0	0	0
24	Nijel Pack G	32:51	0-8	0-5	2-2	0	1	1	1	3	2	5	1	0	0	1	-25
4	Bensley Joseph	33:26	3-8	0-3	1-2	0	2	2	2	2	7	1	1	0	2	2	-25
1	Michael Nwoko	07:09	2-2	0-0	2-4	1	2	3	1	2	6	0	0	0	0	0	-8
10	Paul Djobet	16:09	0-1	0-1	2-4	0	3	3	1	2	2	0	1	1	1	0	-7
3	Christian Watson	09:51	0-1	0-1	0-0	0	1	1	0	0	0	0	0	0	0	0	4
13	Jakai Robinson	03:40	0-1	0-0	0-0	0	0	0	0	0	0	0	0	0	0	1	2
23	AJ Casey	03:40	0-0	0-0	0-0	0	1	1	0	0	0	0	0	0	0	0	0
Tean	n					2	1	3			0		1				
Tota	ls		14-49	2-20	8-15	9	26	35	6	13	38	9	11	3	4	8	-22
															=		

Shootii	ng By Pe	riod
1 st FG%	7-25	28.0%
3PT%	2-10	20.0%
FT%	1-2	50%
2 nd FG%	7-24	29.2%
3PT%	0-10	0.0%
FT%	7-13	53.8%
GM FG%	14-49	28.6%
3PT%	2-20	10.0%
FT%	8-15	53.3%

Shooting By Period

1st FG% 12-25 48.0%

3PT% 3-4 75.0%

FT% 2-4 50%

2nd FG% 14-29 48.3%

3PT% 2-7 28.6%

FT% 1-2 50%

GM FG% 26-54 48.1%

3PT% 5-11 45.5%

FF% 3-6 50.0%

Dead Rail Rebrunds 1.0

Dead Rail Rebrunds 1.0

9	11	3	4	8	-22	
Т	echr	nical	Fou	le::N	ONE	

Virair	ia - 60		Rec	ord: 18-	5 (9-3)								-				IS::N	
				FG	3P	FT	Re	bou	nds	Fo	uls					Blo	cks	Π.
NO.	Name		Min	M-A	M-A	M-A	OR	DR	тот	PF	FD	TP	AS	то	ST	BS	BA	+/-
22	Jordan Minor	F	16:24	1-4	0-0	0-0	0	1	1	2	0	2	0	0	0	0	1	-1
2	Reece Beekman	G	26:39	6-11	1-1	3-4	0	4	4	2	3	16	7	1	0	1	- 1	15
4	Andrew Rohde	G	15:44	1-4	0-2	0-0	0	1	1	1	0	2	2	1	0	0	0	2
11	Isaac McKneely	G	30:03	4-9	1-3	0-0	2	4	6	2	2	9	4	0	2	0	0	27
13	Ryan Dunn	G	28:29	4-5	0-0	0-0	2	6	8	0	0	8	0	0	2	2	0	29
0	Blake Buchanan		22:25	3-7	0-0	0-0	0	2	2	3	0	6	0	0	1	2	-1	25
34	Jacob Groves		17:30	5-9	2-4	0-2	0	1	1	0	1	12	0	0	0	1	0	4
1	Dante Harris		13:52	0-1	0-0	0-0	0	2	2	1	0	0	3	0	1	1	-1	7
10	Taine Murray		19:12	1-1	1-1	0-0	0	3	3	0	0	3	4	0	1	0	0	10
12	Elijah Gertrude		03:40	1-2	0-0	0-0	0	2	2	1	0	2	0	1	0	1	0	-2
35	Leon Bond III		03:40	0-1	0-0	0-0	0	2	2	1	0	0	0	0	0	0	0	-2
24	Tristan How		01:11	0-0	0-0	0-0	0	0	0	0	0	0	0	0	0	0	0	-2
42	Bryce Walker		01:11	0-0	0-0	0-0	0	0	0	0	0	0	0	0	0	0	0	-2
Tean	n				•		0	2	2			0		0				
Tota	ls			26-54	5-11	3-6	4	30	34	13	6	60	20	3	7	8	4	22
													т	echr	nical	Fou	ls::N	ONE

	01:11	0-0	0-0	0-0	0	0	0	0	0	0	0	0	0	0 0) .
					0	2	2			0		0			
		26-54	5-11	3-6	4	30	34	13	6	60	20	3	7	8 4	1 2
											T	ech	nnical	Fouls:	:NO
MIA	UVA	١.	Doint	o fro	-	-1	MIA	111//	1 6			_			-1
5 (1 st 14·48)	26 (2nd 1	5.00)				Η,		-	4 1	Perio		-			1
,	-				•	_			41		1	st	2nd	TOT	
5(1st 14:48)	12(1 st 9	9:39)	Paint				18	32	11						1
	1		Seco	nd C	han	ce	7	3	11	MIA	1	17	21	38	
	1		Fast I	Brea	ks		З	4	۱ ۲			~	04		1
07:01	31:2	8	Benc	h			15	23	11	UVA	1 2	29	31	60	
	MIA 5 (1 st 14:48) 5(1 st 14:48)	MIA UV/ 5 (1 st 14:48) 26 (2 nd 1 5(1 st 14:48) 12(1 st 9 1	26-54 MIA UVA 5 (1st 14:48) 26 (2nd 12:09) 5(1st 14:48) 12(1st 9:39) 1 1	26-54 5-11 MIA UVA 5 (1 st 14:48) 26 (2 nd 12:09) Turn 5(1 st 14:48) 12(1 st 9:39) Paint 1 Seco 1 Fast Fast 1 Fast	26.54 5.11 3.6 MIA	26-54 5-11 3-6 4	26-54 5-11 3-6 4 30 2	26-54 5-11 3-6 4 30 34 34 34 35 4 30 34 35	26-54 5-11 3-6 4 30 34 13 MIA	26-54 5-11 3-6 4 30 34 13 6 MIA	26-54 5-11 3-6 4 30 34 13 6 60 MIA	26.54 5.11 3.6 4 30 34 13 6 60 20 MIA	26-54 5-11 3-6 4 30 34 13 6 60 20 3 3 3 3 3 3 3 3 3	26-54 5-11 3-6 4 30 34 13 6 60 20 3 7	26-54 5-11 3-6 4 30 34 13 6 60 20 3 7 8 4

GAME 24 - VIRGINIA 80, FLORIDA STATE 76

NC44

Official Basketball Box Score - Final Virginia at Florida State 02/10/24 Donald L. Tucker Center, Tallahas 2023-24 Men's Basketball

Officials: Jamie Luckie, Lee Cassell, Sean Hull

/irgi	nia - 80		Re	cord: 19	9-5 (10-3)												
				FG	3P	FT	Re	bou	ınds	Fo	uls	ΤP	AS	τ0	СТ	Blo	cks	. ,
NO.	Name		Min	M-A	M-A	M-A	OR	DR	TOT	PF	FD	IP	AS	10	51	BS	BA	+/-
22	Jordan Minor	П	11:31	1-2	0-0	0-0	1	0	1	3	0	2	0	0	0	0	0	8
2	Reece Beekman	G	36:14	7-16	0-3	7-11	1	3	4	4	9	21	5	3	2	0	2	-3
4	Andrew Rohde	G	31:46	2-5	2-3	2-2	0	1	1	3	1	8	4	1	1	0	2	2
11	Isaac McKneely	G	34:21	8-12	5-7	8-9	1	4	5	0	5	29	2	2	0	0	1	11
13	Ryan Dunn	G	19:45	0-0	0-0	1-2	1	2	3	5	1	1	3	0	0	0	0	2
34	Jacob Groves		22:11	4-8	2-2	0-0	1	2	3	4	2	10	0	0	2	0	1	9
0	Blake Buchanan		24:25	2-4	0-0	0-0	3	2	5	1	0	4	0	0	0	0	1	-9
10	Taine Murray		09:18	1-1	1-1	0-0	0	0	0	2	0	3	0	0	0	1	0	-1
1	Dante Harris		10:29	1-4	0-2	0-0	1	2	3	1	0	2	4	2	0	0	1	1
Tea	m					•	0	2	2			0		0		•		•
Tota	ıls			26-52	10-18	18-24	9	18	27	23	18	80	18	8	5	1	8	4

1	3PT%	4-10	40.0%
	FT%	6-7	85.7%
ı	2 nd FG%	14-24	58.3%
ı	3PT%	6-8	75.0%
Т	FT%	12-17	70.6%
ı	GM FG%	26-52	50.0%
П	3PT%	10-18	55.6%
ı	FT%	18-24	75.0%
	Dead	Ball Rebo	unds: 2, 0

													16	cnn	icai	rou	IS::IV	OINE			
Flori	da State - 76		Re	cord: 13	3-10 (7-	-5)															
				FG	3P	FT	Re	bοι	ınds	Fo	uls	TD	40	то	ОТ.	Blo	cks	+/-	Shooti	ng By Pe	eriod
NO.	Name		Min	M-A	M-A	M-A	OR	DR	тот	PF	FD	IP	AS	10	51	BS	BA	+/-	1 st FG%	10-20	50.0%
2	Jamir Watkins	F	28:32	5-9	0-2	11-12	1	3	4	5	6	21	2	3	2	2	0	2	3PT%	0-5	0.0%
5	De'Ante Green	F	09:27	1-1	0-0	0-1	0	1	1	0	3	2	0	0	0	1	0	-5	FT%	10-11	90.9%
11	Baba Miller	F	26:07	3-3	1-1	1-2	0	3	3	2	3	8	2	1	0	3	0	2	2 nd FG%	14-27	51.9%
1	Jalen Warley	G	25:49	2-7	0-1	2-4	2	5	7	5	2	6	2	1	0	0	-1	2	3PT%	2-11	18.2%
22	Darin Green Jr.	G	23:31	2-9	0-6	1-1	1	1	2	0	1	5	0	0	0	0	0	-5	FT%	16-22	72.7%
0	Chandler Jackson		21:30	7-9	1-3	2-2	0	5	5	2	3	17	1	0	0	0	0	8	GM FG%	24-47	51.1%
3	Cameron Corhen		19:45	2-2	0-0	4-4	0	1	1	1	2	8	0	1	0	0	0	-4	3PT%	2-16	12.5%
10	Taylor Bol Bowen		07:29	0-1	0-1	0-0	0	0	0	2	0	0	0	1	1	1	0	-3	FT%	26-33	78.8%
20	Josh Nickelberry		10:17	1-3	0-2	0-0	0	1	1	0	0	2	0	0	0	0	0	-7	Dead	Ball Rebo	ounds: 3, 1
23	Primo Spears		17:24	0-1	0-0	0-0	2	0	2	1	0	0	1	0	0	0	0	-5			
33	Jaylan Gainey		07:13	1-2	0-0	2-2	0	0	0	0	1	4	0	1	0	1	0	-3			
12	Tom House		02:56	0-0	0-0	3-5	1	0	1	0	2	3	0	1	0	0	0	-2			
Tear	n		•				2	0	2			0		0							
Tota	le .			24-47	2-16	26-33	a	20	20	18	23	76	Ω	a	3	Ω	- 1	-4			

1 st FG%	10-20	50.0%
3PT% FT%	0-5 10-11	0.0% 90.9%
2 nd FG%	14-27	51.9%
3PT% FT%	2-11 16-22	18.2% 72.7%
GM FG%	24-47	51.1%
3PT% FT%	2-16 26-33	12.5% 78.8%
		undo: 2 1

							160	iiiiicai	rouis
	UVA	FSU	Points from	UVA	EOII				
Biggest lead	12 (2 nd 14:19)	0 (48) 40 40)		UVA	F30	Period	by P	eriod S	Scoring
33		2 (1*** 18:10)	Turnovers	8	7		1st	2nd	TOT
Best Scoring Run	9(1 st 10:52)	9(2 nd 8:24)	Paint	26	38				
Lead Changes	3	•	Second Chance	7	12	UVA	34	46	80
Times Tied	0	<u> </u>	Fast Breaks	2	4	FSU	30	46	76
Time with Lead	36:24	01:46	Bench	19	34	FSU	30	46	76

GAME 25 - PITTSBURGH 74, NO. 21 VIRGINIA 63



Official Basketball Box Score - Final **Pittsburgh at Virginia** 02/13/24 John Paul Jones Arena, Charlottesville #21 Virginia vs Pitt Men's Basketball

ittsb	ourgh - 74		Re	cord: 16	-8 (7-6)														
				FG	3P	FT	Re	bou	nds	Fo	uls	ΤP	۸۵	то	ст	Blo	cks	+/-	
NO.	Name		Min	M-A	M-A	M-A	OR	DR	TOT	PF	FD	11	AS	10	31	BS	BA	+/-	1 st
2	Blake Hinson	H	36:54	11-19	5-13	0-0	1	3	4	1	0	27	2	0	1	0	1	12	
55	Zack Austin	F	17:32	1-2	1-2	0-0	0	0	0	1	0	3	0	0	0	0	0	-15	
33	Federiko Federiko	С	19:21	1-2	0-0	0-0	1	2	3	1	0	2	1	2	0	2	1	-4	2 nd
7	Carlton Carrington	G	36:20	3-8	2-6	1-2	0	8	8	3	5	9	6	3	0	0	1	12	
15	Jaland Lowe	G	36:54	5-11	2-3	0-1	2	2	4	0	5	12	2	1	0	0	1	12	
5	Ishmael Leggett		29:14	2-11	2-5	7-8	4	4	8	3	4	13	2	1	3	0	2	24	GM
24	William Jeffress		03:06	0-0	0-0	0-0	0	0	0	1	0	0	0	0	0	0	0	-1	
25	Guillermo Diaz Graham		20:39	3-5	2-3	0-0	1	3	4	1	0	8	1	0	1	0	0	15	
Геаг	n						2	2	4			0		1					
Γota	ls			26-58	14-32	8-11	11	24	35	11	14	74	14	8	5	2	6	11	

Ш	Shooti	ooting By Period								
1	st FG%	12-27	44.4%							
	3PT%	8-19	42.1%							
H	FT%	3-3	100%							
2	nd FG%	14-31	45.2%							
Ш	3PT%	6-13	46.2%							
Ш	FT%	5-8	62.5%							
G	M FG%	26-58	44.8%							
Ш	3PT%	14-32	43.8%							
Ш	FT%	8-11	72.7%							
1 -	Dead	Ball Rebo	unds: 2, 0							

ear	m						2	2	4			0		1					-
ota	ıls			26-58	14-32	8-11	11	24	35	11	14	74	14	8	5	2	6	11	
													Т	echr	nical	Fou	ls::N	ONE	
irgi	nia - 63		Re	cord: 19	-6 (10-4	1)													
				FG	3P	FT	Re	bou	nds	Fo	uls	TP	40	то	СТ	Blo	cks	+/-	Н
NO.	Name		Min	M-A	M-A	M-A	OR	DR	TOT	PF	FD	11	AS	10	31	BS	BA	+/-	Н
22	Jordan Minor	F	07:40	2-4	0-0	0-0	0	0	0	1	0	4	0	0	0	0	1	6	
2	Reece Beekman	n G	33:25	8-14	0-1	3-4	0	6	6	3	4	19	5	2	1	0	1	-7	Н
4	Andrew Rohde	G	26:19	1-4	1-2	0-0	0	0	0	1	0	3	6	0	0	0	0	-1	1
11	Isaac McKneely	G	36:56	5-9	2-6	3-3	0	3	3	2	1	15	3	1	0	0	0	-13	Н
13	Ryan Dunn	G	35:09	4-6	0-0	0-2	1	2	3	3	3	8	1	1	0	5	0	-9	Н
0	Blake Buchanar	1	13:07	2-3	0-0	0-0	0	1	1	1	1	4	1	1	1	1	0	-11	
10	Taine Murray		13:20	1-2	0-1	1-2	0	1	1	2	1	3	0	0	0	0	0	-9	Н
34	Jacob Groves		24:04	2-6	1-4	2-2	0	3	3	1	1	7	1	0	1	0	0	-8	
1	Dante Harris		10:00	0-2	0-0	0-0	0	2	2	0	0	0	2	0	1	0	0	-3	-
ear	m						2	4	6			0		0					
ota	ıls			25-50	4-14	9-13	3	22	25	14	11	63	19	5	4	6	2	-11	
													Т	echr	nical	Fou	ls::N	IONE	
		DIT	HW																

1	Shooti	ng By Pe	eriod
	1st FG%	13-27	48.1%
1	3PT%	2-6	33.3%
ı	FT%	3-3	100%
ı	2 nd FG%	12-23	52.2%
ı	3PT%	2-8	25.0%
ı	FT%	6-10	60%
ı	GM FG%	25-50	50.0%
ı	3PT%	4-14	28.6%
ı	FT%	9-13	69.2%
	Dead	Ball Rebo	unds: 2, 0

J	~		U		-/	1 1 /0	3-3	10
6	0	0	0	0	-1	2 nd FG%	12-23	52.
3	1	0	0	0	-13	3PT%	2-8	25.
1	1	0	5	0	-9	FT%	6-10	6
1	1	1	1	0	-11	GM FG%	25-50	50
0	0	0	0	0	-9	3PT%	4-14	28
1	0	1	0	0	-8	FT%	9-13	69
2	0	1	0	0	-3	Dead	Ball Rebo	unds
	0							
2	E	4	0	0	44			

Keit	idii		Offic	ials:	Claren	ce Arm	strong.	Brian O'C	Connell, Ra	ymie Styons
TD	AS	то	СТ	Blo	cks	. /		Shooti	ng By Pe	riod
IP	AS	10	31	BS	ВА	+/-	1 st	FG%	12-27	44.4%
27	2	0	1	0	1	12		3PT%	8-19	42.1%
3	0	0	0	0	0	-15		FT%	3-3	100%
2	1	2	0	2	1	-4	2 nd	FG%	14-31	45.2%
9	6	3	0	0	1	12		3PT%	6-13	46.2%
12	2	1	0	0	1	12		FT%	5-8	62.5%

 Dante Harris 		10:00	0-2	L
Team				
Totals			25-50	٠
<u> </u>				
	PIT	UVA	١.	Р
Biggest lead	14 (2 nd 3:02)	3 (1 st 17	7:03)	T
Best Scoring Run	8(2 nd 19:43)	9(2 nd 16	6:30)	P
Lead Changes	1	1		s
				=

Time with Lead 26:50 06:44

Points from	PIT	UVA	Pe
Turnovers	7	4	Г
Paint	22	36	Ε.
Second Chance	13	2	F
Fast Breaks	6	2	Ι.,
Bench	21	14	U

		160	Jillica	rouis.								
۷A	Period	Period by Period Scoring										
4		1st	2nd	TOT								
16 2	PIT	35	39	74								
4	UVA	31	32	63								

GAME 26 VS. WAKE FOREST



Official Basketball Box Score - Final **Wake Forest at Virginia** 02/17/24 John Paul Jones Arena, Charlottesville #21 Virginia vs Wake Forest Men's Basketball

Officials: Bill Covington, Jr., Tony Henderson, Mark Schnur

Vake	Forest - 47		Red	cord: 16	9 (8-6)													
				FG	3P	FT	Re	bou	ınds	Fo	uls	TP	AS	то	СТ	Blo	cks	. /
NO.	Name		Min	M-A	M-A	M-A	OR	DR	TOT	PF	FD	IP	AS	10	31	BS	BA	+/-
11	Andrew Carr	Т	22:47	1-7	0-3	2-2	3	5	8	0	2	4	0	1	0	0	2	-9
4	Efton Reid	С	36:19	5-11	0-2	0-0	6	6	12	2	2	10	2	2	0	1	1	2
0	Kevin Miller	G	27:18	3-8	1-2	2-2	0	1	1	2	2	9	2	4	0	0	2	-5
2	Cameron Hildreth	G	30:43	2-10	0-2	0-1	0	5	5	1	2	4	4	1	1	0	4	-2
23	Hunter Sallis	G	37:19	5-10	2-4	0-0	0	3	3	3	0	12	1	1	1	0	2	-7
20	Parker Friedrichsen		24:40	2-5	1-4	0-0	0	2	2	1	0	5	1	0	0	0	1	8
30	Damari Monsanto		17:13	1-4	1-4	0-0	0	6	6	3	2	3	1	0	1	1	1	7
33	Matthew Marsh		03:41	0-0	0-0	0-0	0	0	0	1	0	0	0	1	0	0	0	-4
Tear	n						1	0	1			0		2				
Tota	ls			19-55	5-21	4-5	10	28	38	13	10	47	11	12	3	2	13	-2
												ΤA	ohni	ool E	oulo	- NASIL	ar and	0.1

/-		Shooting By Period												
	1 st	FG%	9-29	31.0%										
9		3PT%	2-10	20.0%										
2		FT%	2-2	100%										
5	2 ^{no}	FG%	10-26	38.5%										
2		3РТ%	3-11	27.3%										
7		FT%	2-3	66.7%										
3	GN	FG%	19-55	34.5%										
7		3PT%	5-21	23.8%										
4		FT%	4-5	80.0%										
		Dead	Ball Rebo	unds: 1, 0										
2														

_							_			-								_
				FG	3P	FT	Re	bou	nds	Fo	uls	TP	45	то	ст	Blo	cks	+/-
NO.	Name		Min	M-A	M-A	M-A	OR	DR	TOT	PF	FD		70		٥.	BS	BA	Τ/-
22	Jordan Minor	T	19:24	0-1	0-0	0-2	0	4	4	0	1	0	0	0	1	1	1	6
2	Reece Beekman	G	33:25	9-16	2-3	0-1	1	5	6	1	2	20	4	2	1	0	0	-2
4	Andrew Rohde	G	26:50	1-6	1-3	0-0	0	2	2	0	0	3	4	0	0	1	0	4
11	Isaac McKneely	G	36:10	5-12	1-4	1-2	0	2	2	1	3	12	0	1	1	2	1	3
13	Ryan Dunn	G	32:03	3-8	0-2	0-3	3	6	9	1	2	6	1	0	1	7	0	11
1	Dante Harris		11:46	1-2	0-0	0-0	0	1	1	3	1	2	0	2	1	0	0	3
0	Blake Buchanan		20:36	3-7	0-0	0-3	4	3	7	2	2	6	0	1	0	2	0	-4
34	Jacob Groves		15:03	0-2	0-1	0-0	1	0	1	3	1	0	2	1	0	0	0	-5
10	Taine Murray		04:43	0-0	0-0	0-0	0	1	1	0	0	0	0	0	0	0	0	-6
Tear	n				•		1	2	3			0		1				
Tota	ls			22-54	4-13	1-11	10	26	36	11	12	49	11	8	5	13	2	2

	_		
+/-	Shootii	ng By Pe	riod
	1st FG%	10-24	41.7%
6	3PT%	1-6	16.7%
-2	FT%	0-2	0%
4	2 nd FG%	12-30	40.0%
3	3PT%	3-7	42.9%
11	FT%	1-9	11.1%
3	GM FG%	22-54	40.7%
-4	3PT%	4-13	30.8%
-5	FT%	1-11	9.1%
-6	Dead	Ball Rebo	unds: 4, 0

	WFU	UVA							
			Points from	WFU	UVA	Period	hy Do	riod S	coring
Biggest lead	5 (1st 2:20)	7 (2 nd 9:12)	Turnovers	9	13	i ciiou	1st	2nd	TOT
Best Scoring Run	8(1st 8:01)	7(2 nd 19:29)	Paint	24	26				
Lead Changes		7	Second Chance	8	7	WFU	22	25	47
Times Tied		2	Fast Breaks	7	2	UVA	01	28	49
Time with Lead	10:19	28:06	Bench	8	8	UVA	21	20	49

GAME 27 - VIRGINIA TECH 75, VIRGINIA 41



Official Basketball Box Score - Final Virginia at Virginia Tech

Virgir	nia - 41		Rec	ord: 20-	7 (11-5	5)												
				FG	3P	FT	Re	bou	nds	Fo	uls	ΤP	40	то	ет	Blo	cks	+/-
NO.	Name		Min	M-A	M-A	M-A	OR	DR	TOT	PF	FD	11-	АЗ	10	31	BS	BA	+/-
22	Jordan Minor	T	13:47	1-4	0-0	3-5	1	0	1	2	3	5	0	1	0	0	2	8-
2	Reece Beekman	G	30:15	3-10	1-3	0-0	0	3	3	2	1	7	2	3	0	0	1	-30
4	Andrew Rohde	G	15:56	0-2	0-2	0-0	0	1	1	1	0	0	1	2	0	0	0	-18
11	Isaac McKneely	G	29:08	4-8	1-4	2-2	0	2	2	2	1	11	1	0	0	0	0	-25
13	Ryan Dunn	G	21:54	1-2	0-0	0-0	1	4	5	3	0	2	0	1	0	1	0	-18
0	Blake Buchanan		17:19	0-5	0-0	0-0	1	4	5	3	0	0	0	0	0	2	0	-19
1	Dante Harris		24:04	3-8	0-2	0-0	0	3	3	0	1	6	2	1	2	0	0	-16
10	Taine Murray		13:05	1-3	0-0	0-0	1	0	1	0	0	2	0	0	0	0	1	-9
34	Jacob Groves		17:14	1-1	0-0	0-0	1	3	4	1	0	2	0	1	1	0	0	-16
35	Leon Bond III		09:46	1-4	0-0	0-0	1	1	2	2	0	2	0	1	0	0	0	-7
12	Elijah Gertrude		07:32	2-5	0-1	0-0	0	0	0	0	0	4	1	0	1	0	1	-4
Tear	n				•		1	0	1			0		2				
Tota	ls			17-52	2-12	5-7	7	21	28	16	6	41	7	12	4	3	5	-34
													Т	echi	nical	Fou	ls::N	ONE

	Shootin	ng By Pe	eriod
-	1 st FG%	8-25	32.0%
8	3PT%	0-5	0.0%
0	FT%	0-1	0%
8	2 nd FG%	9-27	33.3%
5	3PT%	2-7	28.6%
8	FT%	5-6	83.3%
9	GM FG%	17-52	32.7%
6	3PT%	2-12	16.7%
9	FT%	5-7	71.4%
6	Dead I	Ball Rebo	ounds: 3, 0
7			

													16	CIIII	ICai	roui	5141	DIVE
/irgir	nia Tech - 75		Re	cord: 15	-11 (7-	8)												
				FG	3P	FT	Re	bou	nds	Fo	uls	ΤP	40	то	ОТ.	Blo	cks	+/-
NO.	Name		Min	M-A	M-A	M-A	OR	DR	TOT	PF	FD	IP	AS	10	51	BS	ВА	+/-
31	Robbie Beran	F	28:06	4-4	2-2	3-3	1	3	4	0	1	13	0	1	0	3	0	33
15	Lynn Kidd	С	18:25	5-5	0-0	4-4	1	6	7	1	6	14	0	0	1	1	0	24
0	Hunter Cattoor	G	24:59	2-6	2-4	0-0	0	2	2	1	0	6	1	0	1	0	0	18
2	MJ Collins	G	36:28	2-9	0-3	0-0	1	4	5	1	0	4	5	3	0	0	0	36
3	Sean Pedulla	G	28:21	2-8	0-4	4-4	0	5	5	0	5	8	1	0	1	0	2	22
23	Tyler Nickel		26:29	5-9	2-5	1-2	0	4	4	1	1	13	6	1	0	0	0	31
34	Mylyjael Poteat		17:48	5-7	0-0	1-4	1	1	2	1	3	11	2	0	1	0	1	12
13	Jaydon Young		05:25	2-2	2-2	0-0	0	0	0	0	0	6	1	0	0	0	0	4
5	Patrick Wessler		03:47	0-0	0-0	0-0	0	0	0	1	0	0	0	0	0	1	0	-2
10	Brandon Rechsteiner		03:47	0-0	0-0	0-0	0	1	1	0	0	0	1	0	0	0	0	-2
11	John Camden		03:47	0-1	0-1	0-0	0	0	0	0	0	0	0	0	0	0	0	-2
33	Michael Ward		01:19	0-1	0-1	0-0	0	0	0	0	0	0	0	0	0	0	0	-2
55	Conner Venable		01:19	0-1	0-1	0-0	0	0	0	0	0	0	0	0	0	0	0	-2
Tear	n						1	1	2			0		2				
Tota	ls			27-53	8-23	13-17	5	27	32	6	16	75	17	7	4	5	3	34
				•									Ŧ-				N 14	ONIE

+/-	Shooti	ng By Pe	riod
	1st FG%	13-26	50.0%
33	3PT%	4-11	36.4%
24	FT%	6-9	66.7%
18	2 nd FG%	14-27	51.9%
36	3PT%	4-12	33.3%
22	FT%	7-8	87.5%
31	GM FG%	27-53	50.9%
12	3PT%	8-23	34.8%
4	FT%	13-17	76.5%
-2	Dead	Ball Rebo	unds: 4, 0

GAME 28 - NO	. 10 NORTH	CAROLINA 54,	VIRGINIA 44



Official Basketball Box Score - Final North Carolina at Virginia

Jamie Luckie, Matt Potter, Tony Chiazza

																Offic	iais: J	amı
lorth	Carolina - 54	Re	cord: 21	-6 (13-	3)													
			FG	3P	FT	Re	bou	nds	Fo	uls	TP	AS	то	СТ	Blo	cks		Г
NO.	Name	Min	M-A	M-A	M-A	OR	DR	TOT	PF	FD	IP	AS	10	51	BS	BA	+/-	1
5	Armando Bacot F	26:35	4-7	0-0	2-2	5	8	13	3	2	10	2	1	0	2	3	7	
55	Harrison Ingram F	33:50	3-6	0-1	1-3	2	8	10	2	4	7	1	1	1	0	0	0	
2	Elliot Cadeau G	26:42	2-8	0-2	0-0	0	2	2	3	2	4	6	1	0	0	1	6	2
3	Cormac Ryan G	33:47	6-12	6-11	0-0	0	1	1	4	0	18	0	1	0	1	0	10	
4	RJ Davis G	37:01	1-14	1-8	9-10	1	3	4	2	6	12	1	3	1	2	2	7	П
7	Seth Trimble	14:24	0-1	0-0	0-0	0	2	2	1	0	0	1	0	0	0	1	10	c
24	Jae'Lyn Withers	11:55	0-1	0-0	2-2	1	4	5	0	2	2	0	0	0	1	0	11	П
13	Jalen Washington	12:00	0-1	0-0	1-2	0	6	6	1	1	1	0	2	0	4	0	7	П
8	Paxson Wojcik	02:21	0-0	0-0	0-0	0	0	0	0	0	0	0	0	0	0	0	-4	
32	James Okonkwo	01:25	0-0	0-0	0-0	0	0	0	2	0	0	0	0	0	0	0	-4	
Tea	n					0	0	0			0		1					
Tota	lls		16-50	7-22	15-19	9	34	43	18	17	54	11	10	2	10	7	10	
												Te	chn	ical	Foul	s::N	ONE	

Snooti	ng By Pe	erioa
1 st FG%	10-27	37.0%
3PT%	5-12	41.7%
FT%	1-3	33.3%
2 nd FG%	6-23	26.1%
3PT%	2-10	20.0%
FT%	14-16	87.5%
GM FG%	16-50	32.0%
3PT%	7-22	31.8%
FT%	15-19	78.9%
Dead	Rall Reho	unds: 1 (

												Te	echn	ical	Fou	ls::N	ONE
Virgi	nia - 44	Re	cord: 20	-8 (11-	6)												
			FG	3P	FT	Re	bοι	ınds	Fo	uls	TP	**	то	от.	Blo	cks	+/-
NO.	Name	Min	M-A	M-A	M-A	OR	DR	TOT	PF	FD	IP	AS	10	31	BS	BA	+/-
22	Jordan Minor F	24:52	5-9	0-0	2-3	6	4	10	4	3	12	0	0	0	1	2	2
2	Reece Beekman G	37:05	4-14	0-1	2-2	0	7	7	3	5	10	5	2	1	1	2	-10
4	Andrew Rohde G	14:31	1-4	1-4	0-0	0	0	0	0	0	3	0	1	0	0	0	-6
11	Isaac McKneely G	35:14	2-9	1-5	2-2	0	1	1	2	1	7	0	2	0	0	1	-12
13	Ryan Dunn G	23:30	1-5	0-1	0-0	0	4	4	3	2	2	0	0	0	3	1	-3
0	Blake Buchanan	15:08	1-3	0-0	0-0	0	1	1	1	1	2	0	0	0	1	0	-12
34	Jacob Groves	19:24	0-3	0-1	0-0	0	2	2	2	1	0	0	0	0	1	1	-7
1	Dante Harris	09:22	1-4	0-0	0-0	2	2	4	0	0	2	0	0	2	0	2	0
10	Taine Murray	01:55	0-0	0-0	0-0	0	1	1	0	0	0	0	0	0	0	0	-3
12	Elijah Gertrude	18:59	1-7	0-2	4-8	1	2	3	2	5	6	0	0	2	0	1	1
Tear	n					2	4	6			0		1				
Tota	ıls		16-58	2-14	10-15	11	28	39	17	18	44	5	6	5	7	10	-10

Shootii	ng By Pe	eriod
1st FG%	5-30	16.7%
3PT%	0-6	0.0%
FT%	6-8	75%
2 nd FG%	11-28	39.3%
3PT%	2-8	25.0%
FT%	4-7	57.1%
GM FG%	16-58	27.6%
3PT%	2-14	14.3%
FT%	10-15	66.7%

							Te	chnica	al Fouls
	UNC	UVA	Points from	UNC	UVA	Period	by D	viod C	ooring
Biggest lead	13 (1 st 4:48)	2 (1 st 19:21)		7	11	renou	1st	2nd	TOT
Best Scoring Run	7(1st 11:30)	6(1st 2:10)	Paint	18	22				
Lead Changes	1		Second Chance	10	10	UNC	26	28	54
Times Tied	1	_	Fast Breaks	8	3	UVA	16	28	44
Time with Lead	38:31	00:13	Bench	3	10	UVA	16	28	44

	Cavs	Hokies
Biggest lead	1 (1st 12:40)	36 (2 nd 4:02)
Best Scoring Run	5(2 nd 16:57)	20(1st 1:02)
Lead Changes		2
Times Tied		3
Time with Lead	00:16	37:42

				BCIIII	icai r	ouis::iv
Points from	Cavs	Hokies	Period by	y Per	iod S	coring
Turnovers	4	24		1st	2nd	TOT
Paint	26	36	_	16	25	
Second Chance	3	6	Cavs	16	25	41
Fast Breaks	4	4	Hokies	36	39	75
Bench	16	30	nokies	36	39	/5

Min FG
F 21:07 1-6
G 32:27 5-8
G 33:54 4-8
G 28:14 3-9
G 29:46 5-11
18:24 2-3
10:18 1-2
18:40 2-5
07:10 1-2

UVA BC

32:36

9 (1st 13:32) 3 (2nd 8:25) Best Scoring Run 11(2nd 4:35) 7(2nd 12:52)

GAME 29 - VIRGINIA 72, BOSTON COLLEGE 68



NO. Name 22 Jordan Minor 2 Reece Beekman 11 Isaac McKneely

Biggest lead

Lead Changes Times Tied

13 Ryan Dunn 34 Jacob Groves 0 Blake Buchanan 1 Dante Harris 4 Andrew Rohde 10 Taine Murray Team

Official Basketball Box Score - Final Virginia at Boston College 8/24 Silvio O. Conte Forum, Chestnut Hill, Mass. Virginia at Boston College

												Oilii	ciais.	HUII G	loover	, bii Covingion a	i., Glarence	e Aminstru
le	cord: 21	-8 (12-	6)															
	FG	3P	FT	Re	bou	ınds	Fo	uls	TP	40	то	СТ	Blo	cks	+/-	Shooti	ng By Pe	riod
	M-A	M-A	M-A	OR	DR	TOT	PF	FD	IP	AS	10	31	BS	BA	+/-	1st FG%	11-28	39.3%
7	1-6	0-0	2-2	2	3	5	1	2	4	1	0	0	0	3	2	3PT%	2-9	22.2%
7	5-8	0-1	8-10	0	5	5	1	6	18	8	2	0	1	1	7	FT%	3-4	75%
4	4-8	3-6	3-4	0	4	4	1	3	14	0	0	2	0	0	10	2 nd FG%	13-26	50.0%
4	3-9	0-2	2-4	3	10	13	1	2	8	1	2	1	1	0	2	3PT%	6-12	50.0%
ô	5-11	3-6	0-0	1	3	4	1	1	13	0	0	0	0	0	3	FT%	13-18	72.2%
4	2-3	0-0	1-2	1	1	2	5	1	5	0	0	0	2	0	1	GM FG%	24-54	44.4%
В	1-2	0-1	0-0	0	1	1	3	0	2	0	0	0	0	0	-7	3PT%	8-21	38.1%
0	2-5	1-3	0-0	0	1	1	0	0	5	1	0	0	0	0	2	FT%	16-22	72.7%
0	1-2	1-2	0-0	0	1	1	0	0	3	1	1	0	0	0	0	Dead	Ball Rebo	unds: 4, 0
				0	1	1			0		0							
Ī	24-54	8-21	16-22	7	30	37	13	15	72	12	5	3	4	4	4			

Shooting By Period FG% 3PT% FT% 10-29 2-11 1-4

3PT% 3-11 FT% 14-14

24-58 5-22 15-18 41.4% 22.7% 83.3%

18.2% 25%

48.3% 27.3% 100%

Totals

Officials: Ron Groover, Bill Covington Jr., Clarence Armstrong

	Foule::NO	

Bosto	n College - 68	F	ecord: 1	5-13 (6	-11)													
			FG	3P	FT	Re	bou	nds	Fo	uls	TP	•	то	от.	Blo	cks	,	ıſ
NO.	Name	Min	M-A	M-A	M-A	OR	DR	тот	PF	FD	IP	AS	10	51	BS	BA	+/-	ıŀ
12	Quinten Post	F 37:3	6-14	1-4	11-11	1	9	10	3	5	24	2	1	1	2	1	-5	П
21	Devin McGlockton	F 24:5	4-6	0-0	1-1	1	0	1	5	1	9	0	0	0	0	0	-4	П
1	Claudell Harris Jr.	30:0	3-9	1-5	1-2	0	1	1	1	1	8	2	0	0	0	1	-13	ı
3	Jaeden Zackery	37:3	5-9	1-1	1-1	0	6	6	3	3	12	4	1	3	0	1	-5	П
45	Mason Madsen	35:0	4-14	1-10	1-1	2	2	4	1	1	10	4	2	0	1	0	-2	П
13	Donald Hand Jr.	13:5	1-3	1-2	0-0	0	2	2	1	0	3	0	0	0	0	0	9	ı
2	Armani Mighty	02:2	0-1	0-0	0-2	2	0	2	0	1	0	0	0	0	0	1	1	П
10	Prince Aligbe	18:2	2 1-2	0-0	0-0	0	3	3	1	1	2	0	0	1	1	0	-1	П
Tear	n					0	1	1			0		0					Ī
Tota	ls		24-58	5-22	15-18	6	24	30	15	13	68	12	4	5	4	4	-4	ì

	24-58	5-22	15-18	6	24	30	15	13	68	12	4	5	4	4	-4
										Te	chn	ical	Fouls	::N	ONE
BC		Points	from		UVA	В	С	Per	iod	by P	erio	d So	coring	1	
3 (2 nd 8		Turno	vers	1	10)	Г		1st	2n	d	TOT	İ		
7(2 nd 12	:52)	Paint			28	30)		,,	07	4,	. 1	70	İ	
3		Secon	d Chan	ce	12	8		U١	/A	27	45	1	72		
1		Fast B	reaks		3	2		ь	С	23	45	.	68		
02:26	ŝ	Bench	15	5		B	C	23	4:	1	00				
						•					•			•	

NC44

GAME 30 - NO. 10 DUKE 73, VIRGINIA 48

Official Basketball Box Score - Final Virginia at Duke 03/02/24 Cameron Indoor Stadium, Durham, NC 2023-24 Men's Basketball

Officials: Brian O'Connell, Lamar Simpson, Brent Hampton

Virgi	nia - 48		Re	cord: 21	-9 (12-	7)												
				FG	3P M-A	FT	Re	bou	nds	Fo	uls	TP	40	то	СТ	Blo	cks	.,
NO.	Name		Min	M-A	M-A	M-A	OR	DR	TOT	PF	FD	IP	AS	10	31	BS	BA	+/-
22	Jordan Minor	F	12:42	0-1	0-0	0-0	0	0	0	2	0	0	1	1	0	0	1	-15
2	Reece Beekman	G	34:44	7-15	1-3	3-3	3	3	6	0	4	18	7	4	3	1	1	-22
11	Isaac McKneely	G	33:51	3-11	2-5	4-4	1	1	2	1	3	12	1	1	0	0	0	-21
13	Ryan Dunn	G	30:49	4-9	1-2	0-0	3	3	6	3	0	9	0	2	0	5	1	-23
34	Jacob Groves	G	23:21	2-5	1-3	0-0	1	1	2	1	1	5	0	0	0	1	0	-21
4	Andrew Rohde		23:29	0-3	0-3	1-2	0	1	1	0	1	1	3	2	0	0	0	-11
0	Blake Buchanan		17:04	1-4	0-0	0-2	1	3	4	1	1	2	0	0	0	0	0	-7
1	Dante Harris		10:41	0-3	0-1	1-2	0	6	6	0	1	1	0	1	0	0	0	-4
10	Taine Murray		07:11	0-2	0-0	0-0	0	1	1	0	0	0	0	0	0	0	1	-4
12	Elijah Gertrude		03:39	0-2	0-0	0-0	0	0	0	1	0	0	0	0	0	0	0	1
35	Leon Bond III		02:29	0-0	0-0	0-0	0	0	0	0	0	0	0	0	0	0	0	2
Tea	n		•	-	•		1	0	1			0		1				
Tota	ls			17-55	5-17	9-13	10	19	29	9	11	48	12	12	3	7	4	-25
													т	ochr	nical	Fou	leN	IONE

				_			
то	СТ	Blo	cks	+/-	Shoot	ng By Pe	riod
	٥.	BS	BA	T/-	1st FG%	6-26	23.1%
1	0	0	1	-15	3PT%	1-6	16.7%
4	3	1	1	-22	FT%	5-7	71.4%
1	0	0	0	-21	2 nd FG%	11-29	37.9%
2	0	5	1	-23	3PT%	4-11	36.4%
0	0	1	0	-21	FT%	4-6	66.7%
2	0	0	0	-11	GM FG%	17-55	30.9%
0	0	0	0	-7	3PT%	5-17	29.4%
1	0	0	0	-4	FT%	9-13	69.2%
0	0	0	1	-4	Dead	Ball Rebo	unds: 2,
0	0	0	0	1			
			^				

Duke	- 73	Red	ord: 23	-6 (14-	4)																
			FG	3P	FT	Re	bou	nds	Fo	uls	TP	AS	то	СТ	Blo	cks	+/-		Shootin	ng By Pe	riod
NO.	Name	Min	M-A	M-A	M-A	OR	DR	TOT	PF	FD	IP	AS	10	31	BS	BA	+/-	1 st	FG%	17-29	58.6%
25	Mark Mitchell F	25:22	3-5	0-0	4-7	2	3	5	1	4	10	1	1	0	2	2	21		3PT%	3-9	33.3%
30	Kyle Filipowski C	28:51	9-14	1-1	2-2	3	4	7	1	1	21	2	2	3	1	3	24		FT%	3-3	100%
0	Jared McCain G	30:34	3-8	0-3	1-1	0	6	6	1	2	7	0	1	2	0	0	18	2 ^{no}	d FG%	13-32	40.6%
3	Jeremy Roach G	34:55	3-9	0-4	0-0	0	2	2	0	0	6	5	1	1	0	1	23		3PT%	3-10	30.0%
5	Tyrese Proctor G	29:00	6-8	3-4	0-0	0	4	4	3	1	15	5	2	0	0	0	24		FT%	4-7	57.1%
12	TJ Power	13:24	2-5	2-5	0-0	0	0	0	1	0	6	0	0	0	0	0	11	GN	IFG%	30-61	49.2%
13	Sean Stewart	14:38	3-6	0-0	0-0	2	6	8	1	0	6	1	1	1	1	1	4		3PT%	6-19	31.6%
15	Ryan Young	09:45	1-2	0-0	0-0	0	1	1	0	0	2	3	0	0	0	0	3		FT%	7-10	70.0%
2	Jaylen Blakes	08:23	0-3	0-1	0-0	2	0	2	0	0	0	0	0	1	0	0	-1		Dead I	Ball Rebo	unds: 3, 0
55	Spencer Hubbard	03:44	0-1	0-1	0-0	0	0	0	3	1	0	0	1	0	0	0	0				
20	Neal Begovich	01:24	0-0	0-0	0-0	1	0	1	0	0	0	0	0	0	0	0	-2				
ř																					

30-61 6-19 7-10 12 30 42 11 9 73 17 10 8 4 7 25

							160	iiiiicai	rouis
	UVA	Duke	Points from	IIV/A	Duke				
Biggest lead	a (18t 10 01)	29 (2 nd 6:49)		UVA	Duke	Period	by Pe	eriod S	coring
	,	- ()	Turnovers	9	16		1st	2nd	TOT
Best Scoring Run	5(2 nd 18:47)	8(1 st 6:55)	Paint	18	44				
Lead Changes		1	Second Chance	4	8	UVA	18	30	48
Times Tied		1	Fast Breaks	8	10	Duke	40	-00	73
Time with Lead	00:15	39:16	Bench		14	Duke	40	33	/3

GAME 31 VS. GEORGIA TECH

GAME 32 AT ACC TOURNAMENT

THE LAST TIME

VIRGINIA INDIVIDUALS

- Scored 30 points: Kyle Guy vs. Marshall (12/31/18)
- Scored 40 points: Sean Singletary (41) at Miami (3/1/08)
- Two players with 20 points: Isaac McKneely (29) and Reece Beekman (21) vs. Florida State (2/10/24)
- •Three players with 20 points: Chris Williams (27), Roger Mason, Jr. (22) and Donald Hand (20) vs. Duke (1/5/00)
- Four players with 20 points: Chris Williams (23), Donald Hand (22), Adam Hall (21) and Travis Watson (20) vs.Georgetown (3/15/00)
- A player with back-to-back 25-point games: Joe Harris, 26 vs. Virginia Tech (2/12/13), 27 at North Carolina (2/16/13)
- One player scored in double figures: Isaac McKneely (11) at Virginia Tech (2/19/24)
- No players scored in double figures: vs. Florida (3/18/17)
- Five players scored in double figures: Ryan Dunn (13), Taine Murray (11), Reece Beekman (11), Jordan Minor (10), Isaac McKneely (10) vs. NC State (1/24/24)
- Six players scored in double figures: Sean Singletary (27), Adrian Joseph (13), Jamil Tucker (13), Mamadi Diane (12), Calvin Baker (11) and Laurynas Mikalauskas (11) vs. Maryland (3/9/08)
- Seven players scored in double figures: Cornel Parker (20), Junior Burrough (15), Ted Jeffries (14), Cory Alexander (13), Jason Williford (12), Yuri Barnes (11) and Doug Smith (11) vs. Clemson (1/13/93)
- · Had 15 rebounds: Mike Tobey (20) vs. Louisville (3/5/16)
- · Had 20 rebounds: Mike Tobey (20) vs. Louisville (3/5/16)
- Had 25 rebounds: Bob Mortell (25) vs. Washington & Lee (2/27/60)
- Two players with 10 rebounds: Francisco Caffaro (12) and Jayden Gardner (10) at Notre Dame (1/29/22)
- Three players with 10 rebounds: Jay Huff (12), Kihei Clark (11) and Braxton Key (10) at Syracuse (11/6/19)
- **Double-Double:** Jordan Minor (12 points, 10 rebounds) vs. North Carolina (2/24/24)
- Two players had a double-double: Jayden Gardner (22 points, 10 rebounds) and Francisco Caffaro (11 points and 12 rebounds) at Notre
- Three players had a double-double: Jason Williford (10 pts, 15 rebs), Ted Jeffries (23 pts, 10 rebs), and Cornel Parker (11 pts, 11 rebs) at William & Mary (1/25/93)
- **Double-Double with points and assists:** Reece Beekman (19 points, 11 assists) at Georgia Tech (1/20/24)
- Triple-Double: Ralph Sampson (15 pts, 22 rebs, 10 blks) vs. Old Dominion (12/29/79)
- Three Double-Doubles in a row: Sam Hauser [3] (13 pts, 10 rebs) at Notre Dame (12/30/20), (16 pts, 11 rebs) vs. Wake Forest (1/6/21), (17 pts, 10 rebs) at Boston College (1/9/21)
- Four Double-Doubles in a row: Mike Scott [5] (27 pts, 15 rebs) vs. Oklahoma (11/23/10), (16 pts, 10 rebs) vs. Wichita State (11/24/10), (17 pts, 12 rebs) at Minnesota (11/29/10), (21 pts, 13 rebs) at Virginia Tech (12/5/10), (10 pts, 13 rebs) vs. Radford (12/7/10)
- **20 points and 20 rebounds:** Travis Watson (21 points, 20 rebounds) vs. Wofford (1/2/03)
- **20 points and 10 rebounds:** Jayden Gardner (23 points, 12 rebounds) vs. Clemson (3/10/23)
- •13 assists: Kihei Clark (13) vs. Navy (12/29/19)
- 10 assists: Reece Beekman (11) at Georgia Tech (1/20/24)
- 5 blocked Shots: Ryan Dunn (5) at Duke (3/2/24)
- 5 steals: Reece Beekman (5) at Louisville (1/27/24)
- **Led UVA in points, rebounds and assists:** Sam Hauser (15 points, 9 rebounds, 3 assists) vs. Ohio (3/20/21)
- Hit a last second shot to win a game: Reece Beekman at Duke (2/7/22) [3-pointer with 1.1 seconds remaining]
- Played more than 40 minutes: Reece Beekman (41) vs. Duke (2/11/23)
- Played all 40 minutes: Kihei Clark (40), vs. St. Bonaventure (3/22/22)

VIRGINIA TEAM

- Won in Overtime: 59-53 vs. NC State (1/24/24)
- Lost in Overtime: 63-55 vs. Syracuse (1/11/20)
- · Played Two Overtimes: at Virginia Tech, 80-78 2 OT (2/12/17)
- Played Three Overtimes: vs. Georgetown, L 115-111 (3/15/00)
- Shot 70 percent for a half: 70.4% (19-27) vs. Austin Peay 1st Half (11/13/17)
- Shot 60 percent in a game: 60% (30-50) vs. Miami (2/5/22)
- Shot less than 30 percent in a game: 27.6% (16-58) vs. North Carolina (2/24/24)
- \cdot Shot 100 percent from the free throw line: 100% (6-6) vs. Texas A&M (11/29/23)
- Shot 70 percent from 3-point line: 72% (18-25) at Syracuse (3/4/19)
- \cdot Shot less than 30 percent in a half: 23.1% (6-26) in 1st Half at Duke (3/2/24)
- \cdot Shot less than 20 percent in a half: 16.7% (5-30) in 1st Half vs. North Carolina (2/24/24)
- Shot 55 percent or better and lost: 58.5% (31-53) at North Carolina (2/16/13)
- Shot 50 percent or better and lost: 52.6% (30-57) vs. lowa (11/29/21)
- Attempted 50 FTs: 52 (made 34) vs. Howard (12/12/94)
- Attempted 35 3-pointers: 38 (11-38) vs. Va. Tech (2/10/18)
- Did Not Attempt a FT: 0 vs. Wisconsin (11/27/17)
- Made 30 FTs: 31 (31 of 36) vs. Tennessee (3/18/07)
- Made 15 3-pt FGs: 15 at Wake Forest (1/21/23)
- Failed to make a 3-pt FG: vs. Louisville (0 of 6) (3/9/22)
- · Had 50 rebounds: 54 vs. NC State (1/24/24)
- · Had 20 offensive rebounds: 20 vs. NC State (1/24/24)
- Had 25 assists: 26 vs. lowa State (3/25/16)
- Had 15 steals: 15 vs. Florida (11/10/23)
- · Had 10 blocks: 13 vs. Wake Forest (2/17/24)
- Had 10 steals & 10 blocks: 13 steals & 10 blocks vs. Texas Southern (11/16/23)
- Led by 30 points at halftime: 30 vs. North Carolina A&T (11/14/23)
- Scored 50 pts in a half: 56 vs. Baylor, 2nd half (11/18/22)
- Scored 60 pts in a half: 60 vs. Gonzaga, 1st half (1/3/07)
- Scored 70 pts in a half: 70 vs. Coastal Carolina, 2nd half (11/20/00)
- \cdot Scored 100 pts (ACC): 103 vs. Maryland (1/16/07)
- Scored 100 pts (non-conf): 100 vs. Marshall (12/31/18)
- · Scored under 20 pts in 1st half: 18 at Duke (3/2/24)
- Scored under 20 pts in 2nd half: 19 at North Carolina (2/18/17)
- Scored under 50 pts in a game: 48 at Duke (3/2/24)
- Defeated top-5 opponent: 86-79 vs. #5 Baylor (11/18/22)
- Defeated top-5 opponent on the road: 65-63 at #4 Duke (1/27/18)
- Defeated top-5 opponent at neutral site: 86-79 vs. #5 Baylor (11/18/22)
- Defeated top-ranked opponent: 86-73 vs. #1 North Carolina (1/30/86)
- Won when trailing by 16 points: Trailed 32-16 during 63-61 vs. Ohio State (11/30/16)
- Won when trailing by 17 points: Trailed 31-14 during 61-58 overtime win vs. Maryland (3/10/13)
- \cdot All five starters scored all of the points: vs. Texas A&M (11/29/23)

OPPONENT INDIVIDUALS

- Scored 30 points: Buddy Boeheim (31), Syracuse (3/11/21)
- Scored 35 points: Carsen Edwards (42), Purdue (3/30/19)
- Scored 40 points: Carsen Edwards (42), Purdue (3/30/19)
- Scored 50 points: Len Chappell (50), Wake (2/12/62)
- \cdot Two players with 20 points: Jericole Hellems (21) and Tarquavion Smith (20) at NC State (1/22/22)
- Two players with 25 points: Corey Kispert (32) and Drew Timme (29) vs. Gonzaga (12/26/20)
- Three players with 20 points: Jordan McRae (21), Jarnell Stokes (20) and Josh Richardson (20) at Tennessee (12/30/13)
- Two players with 30 points: Trevor Powell (31) and Tony Smith (31) at Marquette (2/3/90)
- No players scored in double figures: Texas Southern (11/16/23)
- Five players scored in double figures: Jarace Walker (17), Marcus Sasser (13), Tramon Mark (13), Jamal Shead (11), J'Wan Roberts (10) vs. Houston (12/17/22)
- Six players scored in double figures: C.J. Harris (15), Ari Stewart (12), Travis McKie (12), J.T. Terrell (11), Ty Walker (11), Gary Clark (10), at Wake Forest (1/29/11)
- Seven players scored in double figures: Stanley Burrell (15), Drew Lavender (13), C.J. Anderson (12), B.J. Raymond (12), Josh Duncan (11), Charles Bronson (11) and Jason Love (10), at Xavier (1/3/08)
- **Double-Double:** Quinten Post (24 points, 10 rebounds) at Boston College (2/28/24)
- **Double-Double with points and assists:** Keifer Sykes (21 pts, 10 assists) at Green Bay (12/7/13)
- Two players had a double-double: Marvin Bagley III (30 pts, 14 rebs) & Wendell Carter Jr. (14 pts. 15 rebs). Duke (1/27/18)
- Player had 20 points and 20 rebounds: Armando Bacot (29 points, 22 rebounds). North Carolina (1/8/222)
- Had 15 rebounds: Armando Bacot (16), North Carolina (2/20/20)
- Had 20 rebounds: Armando Bacot (22), North Carolina (1/8/22)
- · Had 10 assists: Keifer Sykes (10), at Green Bay (12/7/13)
- 5 Blocked Shots: Efton Reid (5), Wake Forest (1/13/24)
- **5 Steals:** Jordan Miller (7), Miami (2/5/22) & Jose Alvarado (6), Georgia Tech (1/23/21)
- Hit a last second shot to win a game: JP Pegues, Furman (3/16/23), 3-pointer with 2.2 seconds remaining

OPPONENT TEAM

- Shot less than 30 percent in a game: 28.6% (14-49), Miami (2/5/24)
- Shot less than 30 percent in a game (ACC): 28.6% (14-49), Miami (2/5/24)
- Shot 60 percent in a game: 60% (30-50) at NC State (1/22/22)
- Shot 55 percent or better and lost: 55.3% (26-47), Cleveland State (11/25/09)
- Scored 100 pts: 106, Washington (11/22/10)
- Scored 90 pts in an ACC game: 93. North Carolina (2/16/13)
- Scored 60 pts in a half: 60. at Miami, 2nd half (3/1/08)
- Scored 50 pts in a half: 54, vs. Gonzaga, 2nd half (12/26/21)
- Scored 45 pts in the first half: 45, at Florida State (2/15/21) • Scored under 10 pts in 1st half: 7. at Pitt (2/24/18)
- Scored under 20 pts in 1st half: 17 vs Miami (2/5/24)
- Scored under 20 pts in 2nd half: 19, vs. Texas Southern (11/16/23)
- Scored under 40 pts in a game: 38, vs. Miami (2/5/24)
- Had 25 assists: 27 at Xavier (1/3/08)
- · Had 20 offensvie rebounds: 20, vs. Wisconsin (11/20/23)
- Had 15 steals: 15, Memphis (12/19/23)
- Had 10 blocks: 10 at Maryland (3/5/11)
- Failed to make a 3-pt FG: Georgia Tech (1/22/15)

JOHN PAUL JONES ARENA RECORDS

VIRGINIA PLAYERS
Points:
Rebounds:
Field Goal Attempts:
3-Point Field Goals:
12, Sean Singletary vs. Georgia Tech, 2/24/07 3-Point Field Goal Percentage: 1.000 (5-5), Malcolm Brogdon vs. Boston College, 2/3/16
1.000 (5-5), Justin Anderson vs. Tennessee State, 11/25/14 1.000 (4-4), De'Andre Hunter vs. Coppin State, 11/16/18
1.000 (4-4), London Perrantes vs. Miami, 2/26/14 1.000 (4-4), Joe Harris vs. Hampton, 11/26/13
Free Throws Made:
Free Throw Attempts:
1.000 (12-12), Malcolm Brogdon vs. Villanova, 12/19/15 Assists:
Steals: 7, Sean Singletary vs. NC State, 2/24/08 Blocks: 10, by Jay Huff vs. Duke, 2/29/20
VIRGINIA TEAM
Most Points: 108 vs. Gonzaga, 1/3/07 Fewest Points: 38 vs. Wisconsin, 12/4/13
Most 1st Half:
Fewest 1st Half:
Fewest 2nd Half: 15 vs. Duke, 2/16/11 Rebounds: 54 vs. UMES, 11/26/06
Field Goals:
Field Goal Attempts: 82 vs. UNC, 1/15/09 Field Goal Pct.: .667 (32-48) vs. Howard, 1/4/11
3-Point Field Goals: 18 vs. Gonzaga, 1/3/07 3-Point Field Goal Attempts: 38 vs. Virginia Tech, 2/10/18
3-Point Field Goal Percentage.:
Free Throws: .39 vs. Maryland, 1/16/07 FT Attempted: .49 vs. Maryland, 1/16/07
Fewest Free Throws Attempted:
Assists:
Steals:
Most Turnovers:
Fewest Turnovers: 2 vs. Louisville, 2/7/15
MISCELLANEOUS Biggest Comeback:
Biggest Lead Given up in a Loss:
Largest Lead:
Biggest Deficit:
56 points vs. Grambling State, 11/22/16 Largest Margin of Defeat: 31 points vs. Clemson, 2/7/08 Overtime Games (Record): 14 (8-6); Last: 59-53 win vs. NC State, 1/24/24
2.5.5.5.5 (1.555.4)

Most 1st Half Points:	by DeWayne Jackson, Morgan State, 12/19/12 9, DeWayne Jackson, Morgan State, 12/19/12 28, Talor Battle, Penn State, 11/30/09 2x last by Jamelle Hagins, Delaware, 11/13/12
1	1.000 (7-7), Roy Devyn Marble, Iowa, 3/27/13
	11, Cliff Hammonds, Clemson, 2/7/08
	y Mouhamadou Gueye, Stony Brook, 12/18/19
blocks	/ Would induou dueye, Story Blook, 12/16/19
ODDONENT TEAM	
OPPONENT TEAM	07.1/841 44.440.400
Most 2nd Half:	61, Gonzaga, 1/3/07
Fewest 2nd Half:	11, JMU, 11/10/19
Rebounds:	
Field Goals:	
Field Goal Attempts:	
Field Goal Percentage:	
	39, Hartford, 12/30/07
Zero Free Inrow Attempts:	Miami, 2/5/22
Blocks:	10, Radford, 11/21/08
	10, North Carolina, 1/15/09
Fewest Turnovers:	
RECORD AT JOHN PAUL JONES ARENA	
2006-07 to present	301 games - 245-56 (.814)

LONGEST WINNING STREAKS

OPPONENT PLAYERS

24 games from 2/7/15 vs. Louisville through 11/30/16 vs. Ohio State 23 games from 12/28/22 vs. UAlbany through 2/5/24 vs. Miami


21 games from 12/21/13 vs. Northern lowa through 1/22/15 vs. Georgia Tech

LONGEST ACC WINNING STREAK

21 games from 1/6/13 vs. North Carolina through 1/22/15 vs. Georgia Tech

LONGEST LOSING STREAK

4 games from 2/6/10 vs. Wake Forest through 3/6/10 vs. Maryland



BLAKE BUCHANAN

Fr. • F • 6-11 • 225 • C'ouer d'Alene, Idaho • Lake City

2023-24 SEASON

- Grabbed four rebounds in collegiate debut vs. Tarleton State (11/6/23)
- Tallied 18 points (10 of 16 FTs) and seven rebounds vs. Florida (11/10/23)
- Recorded six points and three rebounds in first career start vs. North Carolina A&T (11/14/23)
- Blocked three shots vs. Texas Southern (11/16/23)
- Collected nine points, six rebounds and two steals vs. NCCU (12/5/23)
- Recorded five rebounds and one blocked shot vs. Morgan State (12/27/23)
- Tallied six points and five rebounds vs. Louisville (1/3/24)
- Scored four points and had five rebounds in start at NC State (1/6/24) Registered eight points (4-5 FG) and three rebounds vs. Virginia Tech (1/17/24)
- Netted four points along with eight rebounds vs. NC State (1/24/24)
- Contributed four points, five rebounds and two steals at Louisville (1/27/24)
- Recorded two points and five rebounds vs. Notre Dame (1/31/24)
- Collected six points, two rebounds, two blocked shots and one steal vs. Miami (2/5/24)
 Tallied four points and five rebounds at Florida State (2/10/24)
- Registered six points, seven rebounds and two blocked shots vs. Wake Forest (2/17/24)
- Chipped in five points, two rebounds and two blocked shots at Boston College (2/28/24)

CAREER STATS/HIGHLIGHTS

			Field G	ioals	3-Poi	nt	F-Thr	ows	1	Rebo	unds	5						Sco	ring
SEASON TEA	M GP-GS	MIN/AVG	FG-FGA	FG%	3FG-3FGA	3FG%	FT-FTA	FT%	OFF	DEF	тот	AVG	PF-FO	Α	то	BLK	STL	PTS	AVG
2023-24 UV	a 30-5	461/15.4	43-103	.417	0-0	.000	23-46	.500	41	58	99	3.3	55-3	11	15	26	13	109	3.6
TOTAL	30-5	461/15.4	43-103	.417	0-0	.000	23-46	.500	41	58	99	3.3	55-3	11	15	26	13	109	3.6

Single Game Highs

Single Gaine mg	1113	
Statistic	Value	
Points	18	vs Florida 11/10/23
Rebounds	8	vs NC State 01/24/24
Assists	2	vs N.C. A&T 11/14/23
Steals	2	vs N.C. Central 12/05/23, vs Northeastern 12/16/23, at Louisville 01/27/24
Blocks	3	vs Texas Southern 11/16/23
FG Made	4	vs Florida 11/10/23, vs N.C. Central 12/05/23, vs Virginia Tech 01/17/24
FG Attempts	7	4 times
FT Made	10	vs Florida 11/10/23
FT Attempts	16	vs Florida 11/10/23

2023-24 BUCHANAN GAME-BY-GAME

				Tot	al	3-Pointe	ers	Free th	nrows		Rebo	und	5							
Opponent	Date	GS	MIN	FG-FGA	PCT	3FG-3FGA	PCT	FT-FTA	PCT	OFF	DEF	TOT	AVG	PF	Α	то	BLK	STL	PTS	AVG
Tarleton St.	11/06/2023		16:56	0-2	.000	0-0	.000	1-4	.250	0	4	4	4.0	2	0	1	1	0	1	1.0
vs Florida	11/10/2023		26:52	4-7	.571	0-0	.000	10-16	.625	5	2	7	5.5	2	1	1	0	0	18	9.5
N.C. A&T	11/14/2023	*	15:10	3-6	.500	0-0	.000	0-0	.000	1	2	3	4.7	2	2	0	1	1	6	8.3
Texas Southern	11/16/2023	*	22:00	1-2	.500	0-0	.000	3-5	.600	2	2	4	4.5	2	0	1	3	1	5	7.5
vs Wisconsin	11/20/2023	*	14:29	0-2	.000	0-0	.000	0-0	.000	2	1	3	4.2	1	0	1	2	0	0	6.0
vs West Virginia	11/22/2023	*	13:55	0-2	.000	0-0	.000	2-2	1.000	0	2	2	3.8	5	0	1	2	0	2	5.3
Texas A&M	11/29/2023		05:32	0-0	.000	0-0	.000	0-0	.000	2	0	2	3.6	2	0	2	0	1	0	4.6
Syracuse	12/02/2023		12:41	2-3	.667	0-0	.000	2-2	1.000	1	0	1	3.3	1	0	1	0	1	6	4.8
N.C. Central	12/05/2023		25:03	4-7	.571	0-0	.000	1-2	.500	3	3	6	3.6	2	1	1	1	2	9	5.2
Northeastern	12/16/2023		16:05	1-1	1.000	0-0	.000	1-4	.250	1	0	1	3.3	0	1	0	0	2	3	5.0
at Memphis	12/19/2023		06:00	0-1	.000	0-0	.000	0-0	.000	0	2	2	3.2	2	1	1	0	0	0	4.5
Morgan St.	12/27/2023		13:06	0-3	.000	0-0	.000	0-0	.000	3	2	5	3.3	1	1	1	1	0	0	4.2
at Notre Dame	12/30/2023		08:34	0-3	.000	0-0	.000	0-0	.000	0	1	1	3.2	3	0	0	1	0	0	3.8
Louisville	01/03/2024		19:14	2-5	.400	0-0	.000	2-2	1.000	1	4	5	3.3	3	1	0	1	0	6	4.0
at NC State	01/06/2024	*	23:24	2-3	.667	0-0	.000	0-2	.000	1	4	5	3.4	2	0	0	0	1	4	4.0
at Wake Forest	01/13/2024		07:57	0-3	.000	0-0	.000	0-0	.000	0	1	1	3.3	0	0	0	1	0	0	3.8
Virginia Tech	01/17/2024		11:22	4-5	.800	0-0	.000	0-0	.000	1	2	3	3.2	0	1	0	0	0	8	4.0
at Georgia Tech	01/20/2024		05:35	0-1	.000	0-0	.000	0-0	.000	0	1	1	3.1	0	0	0	0	0	0	3.8
NC State	01/24/2024		14:07	2-5	.400	0-0	.000	0-0	.000	3	5	8	3.4	1	0	0	1	0	4	3.8
at Louisville	01/27/2024		13:50	2-2	1.000	0-0	.000	0-0	.000	0	1	1	3.3	5	0	1	1	2	4	3.8
Notre Dame	01/31/2024		09:07	1-2	.500	0-0	.000	0-0	.000	3	2	5	3.3	0	1	1	0	0	2	3.7
at Clemson	02/03/2024		11:34	1-2	.500	0-0	.000	0-0	.000	2	0	2	3.3	2	0	0	0	0	2	3.6
Miami (FL)	02/05/2024		22:25	3-7	.429	0-0	.000	0-0	.000	0	2	2	3.2	3	0	0	2	1	6	3.7
at Florida St.	02/10/2024		24:25	2-4	.500	0-0	.000	0-0	.000	3	2	5	3.3	1	0	0	0	0	4	3.8
Pittsburgh	02/13/2024		13:07	2-3	.667	0-0	.000	0-0	.000	0	1	1	3.2	1	1	1	1	1	4	3.8
Wake Forest	02/17/2024		20:36	3-7	.429	0-0	.000	0-3	.000	4	3	7	3.3	2	0	1	2	0	6	3.8
at Virginia Tech	02/19/2024		17:19	0-5	.000	0-0	.000	0-0	.000	1	4	5	3.4	3	0	0	2	0	0	3.7
North Carolina	02/24/2024		15:08	1-3	.333	0-0	.000	0-0	.000	0	1	1	3.3	1	0	0	1	0	2	3.6
at Boston College	02/28/2024		18:24	2-3	.667	0-0	.000	1-2	.500	1	1	2	3.3	5	0	0	2	0	5	3.7
at Duke	03/02/2024		17:04	1-4	.250	0-0	.000	0-2	.000	1	3	4	3.3	1	0	0	0	0	2	3.6
Totals		5	461:01	43-103	.417	0-0	.000	23-46	.500	41	58	99	3.3	55	11	15	26	13	109	3.6



1 DANTE HARRIS

R-Jr. • G • 6-0 • 171 • Washington, D.C. • Georgetown

2023-24 SEASON

- Scored seven points along with three assists in UVA debut vs. Tarleton State (11/6/23)
- Recorded six points and two assists vs. Florida (11/10/23)
- Totaled five rebounds, three assists, two steals and two blocked shots vs. North Carolina A&T (11/14/23)
- Scored six points on a pair of 3-pointers and added four rebounds vs. Texas Southern
- Tallied five points and five assists in return to action vs. Virginia Tech (1/17/24) after missing 10 games with an ankle injury

 Netted four points in road win at Georgia Tech (1/20/24)

 Tallied four points and three assists vs. Notre Dame (1/31/24)

- Dished out three assists vs. Miami (2/5/24)
- Recorded two points and four assists at Florida State (2/10/24)
- Registered six points, three rebounds, two assists and two steals at Virginia Tech (2/19/24)
- Grabbed a season-high six rebounds at No. 10 Duke (3/2/24)

CAREER STATS/HIGHLIGHTS

				Field G	oals	3-Poi	nt	F-Thro	ws		Rebo	unds	;						Sco	ring
SEASON	TEAM	GP-GS	MIN/AVG	FG-FGA	FG%	3FG-3FGA	3FG%	FT-FTA	FT%	OFF	DEF	TOT	AVG	PF-FO	Α	TO	BLK	STL	PTS	AVG
2020-21	GTown	26-21	789/30.4	76-218	.349	20-77	.260	35-39	.897	15	74	89	3.4	41-0	82	59	1	30	207	8.0
2021-22	GTown	29-29	934/32.2	130-347	.375	28-102	.275	56-75	.747	13	91	104	3.6	53-1	118	74	2	44	344	11.9
2023-24	UVa	20-1	292/14.6	19-69	.275	2-17	.118	9-18	.500	4	41	45	2.3	25-0	32	15	5	14	49	2.5
TOTAL FO	OR UVa	20-1	292/14.6	19-69	.275	2-17	.118	9-18	.500	4	41	45	2.3	25-0	32	15	5	14	49	2.5
тот	AL	75-51	2015/26.9	225-634	.355	50-196	.255	100-132	.758	32	206	238	3.2	119-1	232	148	8	88	600	8.0

Single Game Highs

Single Game Highs		
Statistic	Value	
Points	23	at Creighton 02/14/22, vs UConn 02/27/22
Rebounds	9	vs St. John's (NY) 02/03/22
Assists	8	vs Seton Hall 02/20/21, at DePaul 02/09/22
Steals	5	vs Marquette 03/10/21
Blocks	2	vs N.C. A&T 11/14/23
FG Made	9	at Creighton 02/14/22
FG Attempts	24	at Creighton 02/14/22
3FG Made	3	4 times
3FG Attempts	7	vs Villanova 01/22/22
FT Made	9	vs Marquette 01/07/22
FT Attempts	10	vs Marguette 01/07/22

2023-24 HARRIS GAME-BY-GAME

				Tota	al	3-Point	ers	Free th	rows		Rebo	und	S							
Opponent	Date	GS	MIN	FG-FGA	PCT	3FG-3FGA	PCT	FT-FTA	PCT	OFF	DEF	тот	AVG	PF	Α	то	BLK	STL	PTS	AVG
Tarleton St.	11/06/2023		23:31	1-3	.333	0-0	.000	5-8	.625	1	2	3	3.0	3	1	0	0	1	7	7.0
vs Florida	11/10/2023		15:17	3-5	.600	0-1	.000	0-0	.000	0	0	0	1.5	1	2	0	0	2	6	6.5
N.C. A&T	11/14/2023		25:09	0-2	.000	0-0	.000	2-4	.500	0	5	5	2.7	2	3	3	2	2	2	5.0
Texas Southern	11/16/2023	*	27:03	2-6	.333	2-2	1.000	0-0	.000	0	4	4	3.0	2	2	2	0	1	6	5.3
vs Wisconsin	11/20/2023		17:21	0-3	.000	0-1	.000	0-0	.000	0	1	1	2.6	1	0	2	0	0	0	4.2
vs West Virginia	11/22/2023		08:35	0-1	.000	0-1	.000	0-0	.000	0	2	2	2.5	1	0	0	0	0	0	3.5
Virginia Tech	01/17/2024		16:57	2-5	.400	0-2	.000	1-3	.333	0	2	2	2.4	3	5	0	1	1	5	3.7
at Georgia Tech	01/20/2024		10:48	2-6	.333	0-2	.000	0-0	.000	0	1	1	2.3	0	0	0	0	0	4	3.8
NC State	01/24/2024		19:30	0-5	.000	0-1	.000	0-0	.000	0	3	3	2.3	2	2	1	0	0	0	3.3
at Louisville	01/27/2024		08:39	0-2	.000	0-0	.000	0-0	.000	0	1	1	2.2	1	2	1	0	0	0	3.0
Notre Dame	01/31/2024		12:36	2-4	.500	0-1	.000	0-0	.000	0	0	0	2.0	1	3	0	1	0	4	3.1
at Clemson	02/03/2024		05:33	0-1	.000	0-0	.000	0-1	.000	0	1	1	1.9	0	1	0	0	0	0	2.8
Miami (FL)	02/05/2024		13:52	0-1	.000	0-0	.000	0-0	.000	0	2	2	1.9	1	3	0	1	1	0	2.6
at Florida St.	02/10/2024		10:29	1-4	.250	0-2	.000	0-0	.000	1	2	3	2.0	1	4	2	0	0	2	2.6
Pittsburgh	02/13/2024		10:00	0-2	.000	0-0	.000	0-0	.000	0	2	2	2.0	0	2	0	0	1	0	2.4
Wake Forest	02/17/2024		11:46	1-2	.500	0-0	.000	0-0	.000	0	1	1	1.9	3	0	2	0	1	2	2.4
at Virginia Tech	02/19/2024		24:04	3-8	.375	0-2	.000	0-0	.000	0	3	3	2.0	0	2	1	0	2	6	2.6
North Carolina	02/24/2024		09:22	1-4	.250	0-0	.000	0-0	.000	2	2	4	2.1	0	0	0	0	2	2	2.6
at Boston College	02/28/2024		10:18	1-2	.500	0-1	.000	0-0	.000	0	1	1	2.1	3	0	0	0	0	2	2.5
at Duke	03/02/2024		10:41	0-3	.000	0-1	.000	1-2	.500	0	6	6	2.3	0	0	1	0	0	1	2.5
Totals		1	291:32	19-69	.275	2-17	.118	9-18	.500	4	41	45	2.3	25	32	15	5	14	49	2.5



2 REECE BEEKMAN

Sr. • G • 6-3 • 194 • Milwaukee, Wis. • Scotlandville Magnet (La.)

2023-24 SEASON

- Preseason All-ACC First Team
- Naismith Trophy Preseason 50 Watch List
- John R. Wooden Award Preseason Top-50 Watch List
- Fort Myers Tip-Off All-Tournament Team
- ACC Player of the Week (Jan. 22)
- Naismith Men's Defensive Player of the Year Watch List
- Tallied game-high 16 points, seven assists and three steals vs. Tarleton State (11/6/23)
- Registered 13 points, five assists and three steals vs. Florida (11/10/23)
- Scored eight points and added a career-high three blocked shots and four steals vs. Texas Southern (11/16/23)
- Scored team-high 17 points along with seven assists and two steals vs. Wisconsin (11/20/23)
- Tallied 12 points, four rebounds, five assists and four steals vs. West Virginia (11/22/23)
- Recorded 12 points, five assists, three steals and two blocks vs. No. 14 Texas A&M (11/29/23)
- Scored 13 points along with eight assists vs. Syracuse (12/2/23)
- Scored a career-high 21 points with six rebounds and five assists vs. Northeastern (12/16/23)
- Registered 17 points, seven assists and two blocked shots vs. Morgan State (12/27/23)
- Netted 15 points along with four assists at Notre Dame (12/30/23)
- Scored 11 points and had eight assists vs. Louisville (1/3/24)
- Scored 12 points along with 10 assists at NC State (1/6/24)
- Tallied 16 points, four assists and four steals vs. Virginia Tech (1/17/24)
- Recorded 19 points and matched a career high with 11 assists for fourth career double-double at Georgia Tech (1/20/24)
- Scored nine points along with nine assists and five steals at Louisville (1/27/24)
- Tied a career best with 21 points & added six assists & four steals vs. Notre Dame (1/31/24)
- Surpassed 1,000 career points with 14 at Clemson (2/3/24)
- Netted 16 points along with seven assists vs. Miami (2/5/24)
- Tied a career high with 21 points and added five assists at Florida State (2/10/24)
- Tallied 19 points, six rebounds and five assists vs. Pitt (2/13/24)
- Scored a game-high 20 points along with six rebounds vs. Wake Forest (2/17/24)
- Recorded 10 points, seven rebounds and five assists vs. North Carolina (2/24/24)
- Registered 18 points, five rebounds and eight assists at Boston College (2/28/24)
- Tallied 18 points, six rebounds, seven assists and three steals at No. 10 Duke (3/2/24)

CAREER STATS/HIGHLIGHTS

				Field G	oals	3-Poi	nt	F-Thro	ws		Rebo	unds							Scor	ring
SEASON	TEAM	GP-GS	MIN/AVG	FG-FGA	FG%	3FG-3FGA	3FG%	FT-FTA	FT%	OFF	DEF	TOT	AVG	PF-FO	Α	TO	BLK	STL	PTS	AVG
2020-21	UVa	25-20	733/29.3	42-110	.382	9-37	.243	25-33	.758	5	66	71	2.8	37-0	75	29	10	30	118	4.7
2021-22	UVa	35-35	1228/35.1	115-256	.449	22-65	.338	35-46	.761	15	121	136	3.9	62-2	181	50	25	73	287	8.2
2022-23	UVa	32-32	1044/32.6	104-257	.405	27-77	.351	69-87	.793	17	80	97	3.0	51-0	168	50	17	57	304	9.5
2023-24	UVa	30-30	958/31.9	158-350	.451	26-85	.306	80-105	.762	12	92	104	3.5	40-0	177	63	16	63	422	14.1
тот	AL	122-117	3964/32.5	419-973	.431	84-264	.318	209-271	.771	49	359	408	3.3	190-2	601	192	68	223	1131	9.3

Single Game Highs

Jingle Game mig	,,,,	
Statistic	Value	
Points	21	vs Northeastern 12/16/23, vs Notre Dame 01/31/24, at Florida St. 02/10/24
Rebounds	12	at Louisville 03/05/22
Assists	11	vs Louisville 01/24/22, vs Louisville 03/04/23, at Georgia Tech 01/20/24
Steals	6	vs Navy 11/09/21
Blocks	3	vs Texas Southern 11/16/23
FG Made	9	vs Northeastern 12/16/23, vs Wake Forest 02/17/24
FG Attempts	18	vs Northeastern 12/16/23
3FG Made	4	vs Notre Dame 01/31/24
3FG Attempts	7	vs Notre Dame 01/31/24
FT Made	8	at Boston College 02/28/24
FT Attempts	11	at Florida St. 02/10/24

2023-24 BEEKMAN GAME-BY-GAME

				Tota	I	3-Point	ers	Free th	rows		Rebo	unds	5							
Opponent	Date	GS	MIN	FG-FGA	PCT	3FG-3FGA	PCT	FT-FTA	PCT	OFF	DEF	TOT	AVG	PF	Α	то	BLK	STL	PTS	AVG
Tarleton St.	11/06/2023	*	27:27	5-9	.556	0-3	.000	6-7	.857	0	4	4	4.0	2	7	0	1	3	16	16.0
vs Florida	11/10/2023	*	33:40	5-13	.385	2-4	.500	1-4	.250	1	2	3	3.5	1	5	1	1	3	13	14.5
N.C. A&T	11/14/2023	*	20:52	2-9	.222	1-3	.333	0-0	.000	0	4	4	3.7	0	7	0	0	1	5	11.3
Texas Southern	11/16/2023	*	27:22	4-11	.364	0-4	.000	0-0	.000	0	3	3	3.5	3	4	3	3	4	8	10.5
vs Wisconsin	11/20/2023	*	34:05	6-12	.500	2-3	.667	3-3	1.000	1	3	4	3.6	1	7	2	0	2	17	11.8
vs West Virginia	11/22/2023	*	35:37	5-11	.455	1-4	.250	1-2	.500	0	4	4	3.7	0	5	4	0	4	12	11.8
Texas A&M	11/29/2023	*	34:30	4-8	.500	0-1	.000	4-4	1.000	0	1	1	3.3	2	5	1	2	3	12	11.9
Syracuse	12/02/2023	*	25:49	5-7	.714	1-1	1.000	2-2	1.000	0	1	1	3.0	0	8	0	1	1	13	12.0
N.C. Central	12/05/2023	*	19:48	3-7	.429	0-2	.000	2-2	1.000	0	4	4	3.1	0	4	0	0	4	8	11.6
Northeastern	12/16/2023	*	33:45	9-18	.500	0-2	.000	3-4	.750	2	4	6	3.4	1	5	1	0	2	21	12.5
at Memphis	12/19/2023	*	33:08	5-8	.625	2-3	.667	1-1	1.000	0	5	5	3.5	2	4	5	0	1	13	12.5
Morgan St.	12/27/2023	*	29:40	8-12	.667	1-3	.333	0-1	.000	0	2	2	3.4	0	7	1	2	1	17	12.9
at Notre Dame	12/30/2023	*	33:35	5-15	.333	0-4	.000	5-8	.625	1	2	3	3.4	1	4	5	0	0	15	13.1
Louisville	01/03/2024	*	30:46	4-7	.571	1-3	.333	2-3	.667	0	1	1	3.2	1	8	2	0	3	11	12.9
at NC State	01/06/2024	*	33:04	4-7	.571	0-0	.000	4-4	1.000	0	2	2	3.1	2	10	1	0	1	12	12.9
at Wake Forest	01/13/2024	*	30:25	3-12	.250	2-5	.400	2-2	1.000	0	2	2	3.1	3	4	1	0	1	10	12.7
Virginia Tech	01/17/2024	*	37:48	6-13	.462	2-3	.667	2-3	.667	0	4	4	3.1	0	4	4	0	4	16	12.9
at Georgia Tech	01/20/2024	*	33:27	7-16	.438	2-6	.333	3-3	1.000	0	6	6	3.3	1	11	3	0	2	19	13.2
NC State	01/24/2024	*	39:46	4-12	.333	0-1	.000	3-5	.600	2	2	4	3.3	1	6	3	1	3	11	13.1
at Louisville	01/27/2024	*	30:15	3-9	.333	0-3	.000	3-4	.750	0	0	0	3.2	2	9	2	1	5	9	12.9
Notre Dame	01/31/2024	*	33:33	7-13	.538	4-7	.571	3-4	.750	0	0	0	3.0	1	6	5	0	4	21	13.3
at Clemson	02/03/2024	*	35:36	5-17	.294	0-4	.000	4-4	1.000	0	0	0	2.9	0	4	0	0	3	14	13.3
Miami (FL)	02/05/2024	*	26:39	6-11	.545	1-1	1.000	3-4	.750	0	4	4	2.9	2	7	1	1	0	16	13.4
at Florida St.	02/10/2024	*	36:14	7-16	.438	0-3	.000	7-11	.636	1	3	4	3.0	4	5	3	0	2	21	13.8
Pittsburgh	02/13/2024	*	33:25	8-14	.571	0-1	.000	3-4	.750	0	6	6	3.1	3	5	2	0	1	19	14.0
Wake Forest	02/17/2024	*	33:25	9-16	.563	2-3	.667	0-1	.000	1	5	6	3.2	1	4	2	0	1	20	14.2
at Virginia Tech	02/19/2024	*	30:15	3-10	.300	1-3	.333	0-0	.000	0	3	3	3.2	2	2	3	0	0	7	13.9
North Carolina	02/24/2024	*	37:05	4-14	.286	0-1	.000	2-2	1.000	0	7	7	3.3	3	5	2	1	1	10	13.8
at Boston College	02/28/2024	*	32:27	5-8	.625	0-1	.000	8-10	.800	0	5	5	3.4	1	8	2	1	0	18	13.9
at Duke	03/02/2024	*	34:44	7-15	.467	1-3	.333	3-3	1.000	3	3	6	3.5	0	7	4	1	3	18	14.1
Totals		30	958:12	158-350	.451	26-85	.306	80-105	.762	12	92	104	3.5	40	177	63	16	63	422	14.1



4 ANDREW ROHDE

So. • G • 6-6 • 202 • Milwaukee, Wis. • St. Thomas (Minn.)

2023-24 SEASON

- Tallied six points and three assists in UVA debut vs. Tarleton State (11/6/23)
- Recorded seven points, two rebounds, two assists and two steals vs. Florida (11/10/23)
- Totaled six points, five assists and three rebounds vs. North Carolina A&T (11/14/23)
- Recorded six points, three rebounds and three steals vs. Texas Southern (11/16/23)
- Totaled 13 points, six rebounds and three assists vs. No. 14 Texas A&M (11/29/23)
- Scored 10 points and added four assists and three rebounds vs. Syracuse (12/2/23) Dished out six assists vs. NCCU (12/5/23) and Northeastern (12/16/23)
- Collected 10 points, five rebounds, four assists and three steals vs. Morgan State (12/27/23) Scored eight points vs. Louisville (1/3/24)
- Netted six points at Wake Forest (1/13/24)
- Tallied five points, four assists and no turnovers at Georgia Tech (1/20/24)
- Scored seven points and added three steals at Louisville (1/27/24)
- Recorded eight points, four assists and one steal at Florida State (2/10/24) Handed out a team-high six assists vs. Pitt (2/13/24)
- Tallied three points and four assists vs. Wake Forest (2/17/24)
- Scored five points off the bench at Boston College (2/28/24)

CAREER STATS/HIGHLIGHTS


				Field G	oals	3-Poi	nt	F-Thro	ws		Rebo	unds							Sco	ring
SEASON	TEAM	GP-GS	MIN/AVG	FG-FGA	FG%	3FG-3FGA	3FG%	FT-FTA	FT%	OFF	DEF	TOT	AVG	PF-FO	Α	TO	BLK	STL	PTS	AVG
2022-23	UST	31-31	1019/32.9	189-422	.448	56-175	.320	97-119	.815	25	91	116	3.7	67-0	113	69	3	52	531	17.1
2023-24	UVa	30-27	771/25.7	50-167	.299	26-97	.268	7-16	.438	1	53	54	1.8	23-0	85	34	2	15	133	4.4
TOTAL FO	OR UVa	30-27	771/25.7	50-167	.299	26-97	.268	7-16	.438	1	53	54	1.8	23-0	85	34	2	15	133	4.4
TOTA	AL	61-58	1790/29.3	239-589	.406	82-272	.301	104-135	.770	26	144	170	2.8	90-0	198	103	5	67	664	10.9

Single Game Highs

Statistic	Value	
Points	27	at North Dakota 02/25/23
Rebounds	9	at Montana St. 12/08/22
Assists	8	vs Merrimack 11/19/22, vs Omaha 01/07/23, vs South Dakota St. 01/26/23
Steals	5	at North Dakota St. 02/23/23
Blocks	1	5 times
FG Made	11	at North Dakota 02/25/23
FG Attempts	22	vs Oral Roberts 03/06/23
3FG Made	4	4 times
3FG Attempts	9	at South Dakota 12/29/22, vs South Dakota 01/28/23, vs Oral Roberts 03/06/23
FT Made	10	at Omaha 02/02/23
FT Attempts	10	at South Dakota 12/29/22, vs Omaha 01/07/23, at Omaha 02/02/23

2023-24 ROHDE GAME-BY-GAME

-				Tota	al	3-Point	ers	Free th	irows		Rebo	unds	5							
Opponent	Date	GS	MIN	FG-FGA	PCT	3FG-3FGA	PCT	FT-FTA	PCT	OFF	DEF	тот	AVG	PF	Α	то	BLK	STL	PTS	AVG
Tarleton St.	11/06/2023	*	25:56	2-8	.250	2-5	.400	0-0	.000	0	3	3	3.0	0	1	2	0	0	6	6.0
vs Florida	11/10/2023	*	35:39	3-6	.500	1-3	.333	0-0	.000	1	1	2	2.5	1	2	1	0	2	7	6.5
N.C. A&T	11/14/2023	*	23:14	3-7	.429	0-3	.000	0-0	.000	0	3	3	2.7	0	5	2	0	0	6	6.3
Texas Southern	11/16/2023	*	28:34	2-5	.400	1-1	1.000	1-2	.500	0	3	3	2.8	0	3	3	0	1	6	6.3
vs Wisconsin	11/20/2023	*	30:01	2-6	.333	1-3	.333	0-0	.000	0	2	2	2.6	1	3	0	0	0	5	6.0
vs West Virginia	11/22/2023	*	28:30	2-4	.500	0-1	.000	2-4	.500	0	1	1	2.3	0	1	0	0	0	6	6.0
Texas A&M	11/29/2023	*	37:06	5-14	.357	3-8	.375	0-0	.000	0	6	6	2.9	2	3	3	0	0	13	7.0
Syracuse	12/02/2023	*	30:54	4-8	.500	2-4	.500	0-0	.000	0	3	3	2.9	0	4	1	0	1	10	7.4
N.C. Central	12/05/2023	*	21:52	1-4	.250	1-3	.333	0-2	.000	0	1	1	2.7	0	6	1	1	0	3	6.9
Northeastern	12/16/2023	*	31:28	0-5	.000	0-3	.000	0-1	.000	0	2	2	2.6	1	6	0	0	0	0	6.2
at Memphis	12/19/2023	*	22:21	0-5	.000	0-4	.000	0-0	.000	0	2	2	2.5	3	4	1	0	1	0	5.6
Morgan St.	12/27/2023	*	30:36	4-8	.500	2-5	.400	0-0	.000	0	5	5	2.8	0	4	1	0	3	10	6.0
at Notre Dame	12/30/2023	*	29:31	2-8	.250	1-4	.250	0-1	.000	0	2	2	2.7	1	1	0	0	0	5	5.9
Louisville	01/03/2024	*	30:33	3-9	.333	2-6	.333	0-0	.000	0	2	2	2.6	2	2	0	0	0	8	6.1
at NC State	01/06/2024	*	30:59	1-6	.167	0-3	.000	0-0	.000	0	3	3	2.7	0	2	3	0	0	2	5.8
at Wake Forest	01/13/2024		30:41	3-7	.429	0-3	.000	0-0	.000	0	1	1	2.6	2	2	1	0	1	6	5.8
Virginia Tech	01/17/2024	*	24:59	0-4	.000	0-3	.000	0-0	.000	0	2	2	2.5	1	3	0	0	1	0	5.5
at Georgia Tech	01/20/2024	*	31:05	2-6	.333	1-3	.333	0-0	.000	0	0	0	2.4	2	4	0	0	1	5	5.4
NC State	01/24/2024	*	11:55	0-2	.000	0-2	.000	0-0	.000	0	1	1	2.3	1	0	2	0	0	0	5.2
at Louisville	01/27/2024	*	28:28	2-6	.333	2-4	.500	1-2	.500	0	2	2	2.3	0	4	4	0	3	7	5.3
Notre Dame	01/31/2024	*	12:29	0-3	.000	0-2	.000	0-0	.000	0	0	0	2.2	0	3	0	0	0	0	5.0
at Clemson	02/03/2024	*	20:30	1-3	.333	1-2	.500	0-0	.000	0	1	1	2.1	0	1	2	0	0	3	4.9
Miami (FL)	02/05/2024	*	15:44	1-4	.250	0-2	.000	0-0	.000	0	1	1	2.1	1	2	1	0	0	2	4.8
at Florida St.	02/10/2024	*	31:46	2-5	.400	2-3	.667	2-2	1.000	0	1	1	2.0	3	4	1	0	1	8	4.9
Pittsburgh	02/13/2024	*	26:19	1-4	.250	1-2	.500	0-0	.000	0	0	0	2.0	1	6	0	0	0	3	4.8
Wake Forest	02/17/2024	*	26:50	1-6	.167	1-3	.333	0-0	.000	0	2	2	2.0	0	4	0	1	0	3	4.8
at Virginia Tech	02/19/2024	*	15:56	0-2	.000	0-2	.000	0-0	.000	0	1	1	1.9	1	1	2	0	0	0	4.6
North Carolina	02/24/2024	*	14:31	1-4	.250	1-4	.250	0-0	.000	0	0	0	1.9	0	0	1	0	0	3	4.5
at Boston College	02/28/2024		18:40	2-5	.400	1-3	.333	0-0	.000	0	1	1	1.8	0	1	0	0	0	5	4.6
at Duke	03/02/2024		23:29	0-3	.000	0-3	.000	1-2	.500	0	1	1	1.8	0	3	2	0	0	1	4.4
Totals		27	770:35	50-167	.299	26-97	.268	7-16	.438	1	53	54	1.8	23	85	34	2	15	133	4.4



10 TAINE MURRAY

Jr. • G • 6-5 • 208 • Auckland, N.Z. • Rosmini College

2023-24 SEASON

- Scored five points off the bench vs. Tarleton State (11/6/23)
- Netted seven points, one assist and one blocked shot vs. North Carolina A&T (11/14/23)
- Tallied four points and three rebounds vs. Texas Southern (11/16/23)
- Scored seven points and had two rebounds vs. Syracuse (12/2/23)
- Netted three points and two assists vs. Morgan State (12/27/23)

- Netted tiffee points and two assists vs. Morgan state (12/27/25)
 Scored 12 points (5-6 FG) vs. Louisville (1/3/24)
 Drilled a 3-pointe at Wake Forest (1/13/24)
 Contributed 11 points (3-4 FGs, 2-2 3FGs, 3-4 FTs) vs. NC State (1/24/24)
 Scored four points along with a career-best four assists vs. Notre Dame (1/31/24)
- Scored three points and tied a career high with four assists vs. Miami (2/5/24)
- Recorded three points and one blocked shot at Florida State (2/10/24)
- Drilled a 3-pointer at Boston College (2/28/24)

CAREER STATS/HIGHLIGHTS


				Field G	oals	3-Poi	nt	F-Thr	ows		Rebo	und	5						Sco	ring
SEASON	TEAM	GP-GS	MIN/AVG	FG-FGA	FG%	3FG-3FGA	3FG%	FT-FTA	FT%	OFF	DEF	тот	AVG	PF-FO	Α	то	BLK	STL	PTS	AVG
2021-22	UVa	19-0	143/7.5	13-33	.394	8-23	.348	4-8	.500	6	11	17	0.9	14-0	2	4	1	2	38	2.0
2022-23	UVa	13-0	93/7.2	6-19	.316	2-12	.167	4-6	.667	0	12	12	0.9	5-0	3	3	2	0	18	1.4
2023-24	UVa	29-0	343/11.8	27-55	.491	13-28	.464	11-18	.611	4	32	36	1.2	18-0	24	8	4	5	78	2.7
TOTA	٩L	61-0	579/9.5	46-107	.430	23-63	.365	19-32	.594	10	55	65	1.1	37-0	29	15	7	7	134	2.2

Single Game Highs

Jingie Game ingiis		
Statistic	Value	
Points	14	vs Iowa 11/29/21
Rebounds	4	vs UMES 11/25/22, vs N.C. Central 12/05/23, at NC State 01/06/24
Assists	4	vs Notre Dame 01/31/24, vs Miami (FL) 02/05/24
Steals	1	7 times
Blocks	1	7 times
FG Made	5	vs Iowa 11/29/21, vs Louisville 01/03/24
FG Attempts	7	vs lowa 11/29/21
3FG Made	4	vs Iowa 11/29/21
3FG Attempts	6	vs Iowa 11/29/21
FT Made	3	vs NC State 01/24/24
FT Attempts	4	vs NC State 01/24/24

2023-24 MURRAY GAME-BY-GAME

				Tot	al	3-Point	ers	Free th	irows	F	Rebo	unds	5						
Opponent	Date	GS	MIN	FG-FGA	PCT	3FG-3FGA	PCT	FT-FTA	PCT	OFF	DEF	тот	AVG	PF	Α	то в	LK ST	L PTS	AVG
Tarleton St.	11/06/2023		10:57	2-2	1.000	0-0	.000	1-2	.500	0	1	1	1.0	2	0	1	0) 5	5.0
N.C. A&T	11/14/2023		22:35	2-4	.500	1-2	.500	2-2	1.000	0	0	0	0.5	1	1	0	1	7	6.0
Texas Southern	11/16/2023		20:52	1-2	.500	1-2	.500	1-2	.500	0	3	3	1.3	1	0	2	0) 4	5.3
vs Wisconsin	11/20/2023		05:59	0-2	.000	0-1	.000	0-0	.000	0	0	0	1.0	0	0	0	0	0	4.0
vs West Virginia	11/22/2023		05:00	0-0	.000	0-0	.000	0-0	.000	0	0	0	0.8	0	0	0	0	0	3.2
Texas A&M	11/29/2023		05:23	0-1	.000	0-0	.000	0-0	.000	0	1	1	0.8	0	1	0	0	0	2.7
Syracuse	12/02/2023		11:58	2-3	.667	2-3	.667	1-2	.500	1	1	2	1.0	0	0	1	0	L 7	3.3
N.C. Central	12/05/2023		16:43	0-0	.000	0-0	.000	0-0	.000	0	4	4	1.4	2	1	1	0	0	2.9
Northeastern	12/16/2023		03:16	0-0	.000	0-0	.000	0-0	.000	0	0	0	1.2	0	0	0	0	0	2.6
at Memphis	12/19/2023		18:00	0-2	.000	0-2	.000	0-0	.000	0	2	2	1.3	2	3	1	0	0	2.3
Morgan St.	12/27/2023		16:27	1-4	.250	1-4	.250	0-0	.000	0	1	1	1.3	1	2	0	0	L 3	2.4
at Notre Dame	12/30/2023		14:06	1-1	1.000	0-0	.000	0-2	.000	1	0	1	1.3	1	0	0	0) 2	2.3
Louisville	01/03/2024		18:15	5-6	.833	2-3	.667	0-0	.000	0	0	0	1.2	0	2	0	0	L 12	3.1
at NC State	01/06/2024		17:47	0-2	.000	0-0	.000	0-0	.000	1	3	4	1.4	0	1	0	0	L 0	2.9
at Wake Forest	01/13/2024		09:11	1-1	1.000	1-1	1.000	0-0	.000	0	1	1	1.3	1	1	0	0) 3	2.9
Virginia Tech	01/17/2024		02:34	0-1	.000	0-0	.000	0-0	.000	0	0	0	1.3	0	0	0	0	0	2.7
at Georgia Tech	01/20/2024		02:54	1-1	1.000	0-0	.000	0-0	.000	0	0	0	1.2	0	0	0	0) 2	2.6
NC State	01/24/2024		18:36	3-4	.750	2-2	1.000	3-4	.750	0	2	2	1.2	0	1	0	0) 11	3.1
at Louisville	01/27/2024		17:27	1-2	.500	0-1	.000	0-0	.000	0	2	2	1.3	1	1	0	1) 2	3.1
Notre Dame	01/31/2024		20:03	2-6	.333	0-2	.000	0-0	.000	0	1	1	1.3	1	4	1	1) 4	3.1
at Clemson	02/03/2024		08:47	0-0	.000	0-0	.000	2-2	1.000	0	2	2	1.3	1	1	0	0) 2	3.0
Miami (FL)	02/05/2024		19:12	1-1	1.000	1-1	1.000	0-0	.000	0	3	3	1.4	0	4	0	0	L 3	3.0
at Florida St.	02/10/2024		09:18	1-1	1.000	1-1	1.000	0-0	.000	0	0	0	1.3	2	0	0	1) 3	3.0
Pittsburgh	02/13/2024		13:20	1-2	.500	0-1	.000	1-2	.500	0	1	1	1.3	2	0	0	0	3	3.0
Wake Forest	02/17/2024		04:43	0-0	.000	0-0	.000	0-0	.000	0	1	1	1.3	0	0	0	0	0	2.9
at Virginia Tech	02/19/2024		13:05	1-3	.333	0-0	.000	0-0	.000	1	0	1	1.3	0	0	0	0) 2	2.9
North Carolina	02/24/2024		01:55	0-0	.000	0-0	.000	0-0	.000	0	1	1	1.3	0	0	0	0	0	2.8
at Boston College	02/28/2024		07:10	1-2	.500	1-2	.500	0-0	.000	0	1	1	1.3	0	1	1	0) 3	2.8
at Duke	03/02/2024		07:11	0-2	.000	0-0	.000	0-0	.000	0	1	1	1.2	0	0	0	0	0	2.7
Totals		0	342:45	27-55	.491	13-28	.464	11-18	.611	4	32	36	1.2	18	24	8	4 !	78	2.7



1 ISAAC MCKNEELY

So. • G • 6-4 • 188 • Poca, W.Va. • Poca

2023-24 SEASON

- Scored 15 points and made four 3-pointers vs. Tarleton State (11/6/23)
- · Scored nine points and matched career high with six rebounds vs. Florida (11/10/23)
- Had eight points before leaving with ankle injury vs. North Carolina A&T (11/14/23)
- Missed the Texas Southern game (11/16/23) with an ankle injury
- Scored nine points vs. Wisconsin (11/20/23)
- Tallied eight points and five rebounds vs. West Virginia (11/22/23)
- Scored 10 points vs. No. 14 Texas A&M (11/29/23)
- Netted (22) on a career-high six 3-pointers vs. Syracuse (12/2/23)
 Collected 22 points and tied a career best with six 3-pointers vs. NCCU (12/5/23)
- Scored 18 points (7-11 FG) vs. Louisville (1/3/24)
- Scored 18 points (4-7 3FG) at NC State (1/6/24)
- Tied a career high with six 3-pointers en route to 20 points at Georgia Tech (1/20/24)
- Scored 10 points vs. NC State (1/24/24)
- Netted nine points on a trio of 3-pointers at Louisville (1/27/24)
- Scored 11 points (3-5 3FG) vs. Notre Dame (1/31/24)
- Converted four-point play en route to 14 points at Clemson (2/3/24)
- Scored nine points along with six rebounds and four assists vs. Miami (2/5/24)
- Scored a career-high 29 points (8-12 FG, 5-7 3FG, 8-9 FT) at Florida State (2/10/24) Chipped in 15 points vs. Pitt (2/13/24)
- Netted 12 points vs. Wake Forest (2/17/24)
- Scored 14 points along with four rebounds at Boston College (2/28/24)
- Scored 12 points at No. 10 Duke (3/2/24)

CAREER STATS/HIGHLIGHTS

				Field G	oals	3-Poi	nt	F-Thr	ows		Rebo	unds	i						Sco	ring
SEASON	TEAM	GP-GS	MIN/AVG	FG-FGA	FG%	3FG-3FGA	3FG%	FT-FTA	FT%	OFF	DEF	TOT	AVG	PF-FO	Α	то	BLK	STL	PTS	AVG
2022-23	UVa	33-1	708/21.5	77-182	.423	51-130	.392	17-24	.708	7	66	73	2.2	44-0	23	21	4	12	222	6.7
2023-24	UVa	29-29	927/32.0	120-287	.418	69-153	.451	46-52	.885	5	82	87	3.0	44-0	45	31	5	18	355	12.2
TOT	AL	62-30	1635/26.4	197-469	.420	120-283	.424	63-76	.829	12	148	160	2.6	88-0	68	52	9	30	577	9.3

Single Game Highs

Siligle Gaille Hig	113	
Statistic	Value	
Points	29	at Florida St. 02/10/24
Rebounds	6	at North Carolina 02/25/23, vs Florida 11/10/23, vs Miami (FL) 02/05/24
Assists	4	vs Tarleton St. 11/06/23, vs Morgan St. 12/27/23, vs Miami (FL) 02/05/24
Steals	2	6 times
Blocks	2	vs NC State 02/07/23, vs Wake Forest 02/17/24
FG Made	8	vs Syracuse 12/02/23, vs N.C. Central 12/05/23, at Florida St. 02/10/24
FG Attempts	16	vs NC State 01/24/24
3FG Made	6	vs Syracuse 12/02/23, vs N.C. Central 12/05/23, at Georgia Tech 01/20/24
3FG Attempts	9	at Georgia Tech 01/20/24, vs NC State 01/24/24
FT Made	8	at Florida St. 02/10/24
FT Attempts	9	at Florida St. 02/10/24

2023-24 MCKNEELY GAME-BY-GAME

				Tota	I	3-Point	ers	Free th	nrows		Rebo	unds	5							
Opponent	Date	GS	MIN	FG-FGA	PCT	3FG-3FGA	PCT	FT-FTA	PCT	OFF	DEF	тот	AVG	PF	Α	то	BLK	STL	PTS	AVG
Tarleton St.	11/06/2023	*	28:47	4-8	.500	4-8	.500	3-4	.750	0	4	4	4.0	3	4	3	0	1	15	15.0
vs Florida	11/10/2023	*	35:24	3-10	.300	2-4	.500	1-2	.500	0	6	6	5.0	2	1	1	1	0	9	12.0
N.C. A&T	11/14/2023	*	14:28	3-4	.750	2-2	1.000	0-0	.000	0	1	1	3.7	1	1	0	1	0	8	10.7
vs Wisconsin	11/20/2023	*	32:34	3-7	.429	1-1	1.000	2-2	1.000	0	1	1	3.0	1	0	1	0	1	9	10.3
vs West Virginia	11/22/2023	*	35:39	2-9	.222	2-5	.400	2-2	1.000	0	5	5	3.4	1	2	2	0	1	8	9.8
Texas A&M	11/29/2023	*	31:59	4-11	.364	2-7	.286	0-0	.000	0	1	1	3.0	1	2	1	0	0	10	9.8
Syracuse	12/02/2023	*	26:26	8-11	.727	6-8	.750	0-0	.000	0	5	5	3.3	2	2	0	0	0	22	11.6
N.C. Central	12/05/2023	*	25:57	8-11	.727	6-8	.750	0-0	.000	0	2	2	3.1	0	1	0	1	0	22	12.9
Northeastern	12/16/2023	*	36:44	3-12	.250	2-6	.333	0-0	.000	1	3	4	3.2	2	0	1	0	2	8	12.3
at Memphis	12/19/2023	*	32:05	1-8	.125	0-5	.000	4-4	1.000	0	1	1	3.0	1	2	4	0	0	6	11.7
Morgan St.	12/27/2023	*	25:15	2-7	.286	2-6	.333	0-0	.000	0	2	2	2.9	0	4	0	0	2	6	11.2
at Notre Dame	12/30/2023	*	33:24	2-7	.286	1-3	.333	2-3	.667	0	4	4	3.0	2	2	1	0	2	7	10.8
Louisville	01/03/2024	*	19:25	7-11	.636	4-7	.571	0-0	.000	0	2	2	2.9	4	2	0	0	0	18	11.4
at NC State	01/06/2024	*	31:54	6-13	.462	4-7	.571	2-2	1.000	0	3	3	2.9	2	0	3	0	2	18	11.9
at Wake Forest	01/13/2024	*	35:43	2-10	.200	0-2	.000	4-4	1.000	0	5	5	3.1	2	0	0	0	0	8	11.6
Virginia Tech	01/17/2024	*	34:21	3-8	.375	0-2	.000	2-2	1.000	0	2	2	3.0	1	3	1	0	1	8	11.4
at Georgia Tech	01/20/2024	*	37:30	7-13	.538	6-9	.667	0-0	.000	0	5	5	3.1	1	1	2	0	0	20	11.9
NC State	01/24/2024	*	41:57	4-16	.250	2-9	.222	0-0	.000	0	2	2	3.1	1	2	3	0	0	10	11.8
at Louisville	01/27/2024	*	30:15	3-8	.375	3-4	.750	0-0	.000	0	2	2	3.0	3	1	1	0	1	9	11.6
Notre Dame	01/31/2024	*	33:51	4-10	.400	3-5	.600	0-0	.000	0	2	2	3.0	1	2	0	0	0	11	11.6
at Clemson	02/03/2024	*	33:22	6-15	.400	1-5	.200	1-1	1.000	0	3	3	3.0	2	2	0	0	0	14	11.7
Miami (FL)	02/05/2024	*	30:03	4-9	.444	1-3	.333	0-0	.000	2	4	6	3.1	2	4	0	0	2	9	11.6
at Florida St.	02/10/2024	*	34:21	8-12	.667	5-7	.714	8-9	.889	1	4	5	3.2	0	2	2	0	0	29	12.3
Pittsburgh	02/13/2024	*	36:56	5-9	.556	2-6	.333	3-3	1.000	0	3	3	3.2	2	3	1	0	0	15	12.5
Wake Forest	02/17/2024	*	36:10	5-12	.417	1-4	.250	1-2	.500	0	2	2	3.1	1	0	1	2	1	12	12.4
at Virginia Tech	02/19/2024	*	29:08	4-8	.500	1-4	.250	2-2	1.000	0	2	2	3.1	2	1	0	0	0	11	12.4
North Carolina	02/24/2024	*	35:14	2-9	.222	1-5	.200	2-2	1.000	0	1	1	3.0	2	0	2	0	0	7	12.2
at Boston College	02/28/2024	*	33:54	4-8	.500	3-6	.500	3-4	.750	0	4	4	3.0	1	0	0	0	2	14	12.3
at Duke	03/02/2024	*	33:51	3-11	.273	2-5	.400	4-4	1.000	1	1	2	3.0	1	1	1	0	0	12	12.2
Totals		29	926:37	120-287	.418	69-153	.451	46-52	.885	5	82	87	3.0	44	45	31	5	18	355	12.2



12 ELIJAH GERTRUDE

Fr. • G • 6-4 • 185 • Jersey City, N.J. • Hudson Regional Catholic

2023-24 SEASON

- Made his collegiate debut vs. No. 14 Texas A&M
 Scored six points and had two steals vs. Syracuse (12/2/23)
- Scored season-high 13 points vs. NCCU (12/5/23)
 Tallied five points and five rebounds vs. Northeastern
- (12/16/23)
 Scored four points and blocked two shots vs. Morgan State (12/27/23)
- Tallied six points, three rebounds and two steals at Notre Dame (12/30/23)
- Scored two points at Louisville (1/27/24)
- Contributed two points and two rebounds vs. Miami (2/5/24)
- \bullet Recorded six points, three rebounds and two steals in 19 minutes vs. North Carolina (2/24/24)

CAREER STATS/HIGHLIGHTS

			Field G	ioals	3-Poir	nt	F-Thr	ows		Rebo	unds	6						Sco	ring
SEASON TEA	M GP-GS	MIN/AVG	FG-FGA	FG%	3FG-3FGA	3FG%	FT-FTA	FT%	OFF	DEF	тот	AVG	PF-FO	Α	то	BLK	STL	PTS	AVG
2023-24 UV	15-0	148/9.9	20-57	.351	1-15	.067	11-18	.611	2	16	18	1.2	17-0	6	10	7	11	52	3.5
TOTAL	15-0	148/9.9	20-57	.351	1-15	.067	11-18	.611	2	16	18	1.2	17-0	6	10	7	11	52	3.5

Single Game Highs

Single Game Highs		
Statistic	Value	
Points	13	vs N.C. Central 12/05/23
Rebounds	5	vs Northeastern 12/16/23
Assists	1	6 times
Steals	2	5 times
Blocks	2	vs Morgan St. 12/27/23
FG Made	6	vs N.C. Central 12/05/23
FG Attempts	11	vs N.C. Central 12/05/23
3FG Made	1	vs N.C. Central 12/05/23
3FG Attempts	5	vs N.C. Central 12/05/23
FT Made	4	vs North Carolina 02/24/24
FT Attempts	8	vs North Carolina 02/24/24

2023-24 GERTRUDE GAME-BY-GAME

				Tota	al	3-Point	ers	Free ti	hrows	I	Rebo	unds	5							
Opponent	Date	GS	MIN	FG-FGA	PCT	3FG-3FGA	PCT	FT-FTA	PCT	OFF	DEF	тот	AVG	PF	Α	то	BLK	STL	PTS	AVG
Texas A&M	11/29/2023		07:37	0-1	.000	0-1	.000	0-0	.000	0	1	1	1.0	1	0	0	1	0	0	0.0
Syracuse	12/02/2023		18:04	2-5	.400	0-1	.000	2-2	1.000	0	1	1	1.0	1	1	3	1	2	6	3.0
N.C. Central	12/05/2023		16:46	6-11	.545	1-5	.200	0-0	.000	0	0	0	0.7	4	1	0	0	0	13	6.3
Northeastern	12/16/2023		14:47	1-3	.333	0-0	.000	3-5	.600	0	5	5	1.8	1	0	0	1	2	5	6.0
at Memphis	12/19/2023		11:22	2-5	.400	0-1	.000	0-1	.000	0	1	1	1.6	2	0	3	0	2	4	5.6
Morgan St.	12/27/2023		12:52	2-3	.667	0-0	.000	0-0	.000	1	0	1	1.5	2	1	0	2	0	4	5.3
at Notre Dame	12/30/2023		10:34	2-4	.500	0-0	.000	2-2	1.000	0	3	3	1.7	0	0	2	0	2	6	5.4
Louisville	01/03/2024		07:06	0-3	.000	0-2	.000	0-0	.000	0	0	0	1.5	1	1	0	0	0	0	4.8
at NC State	01/06/2024		07:32	0-2	.000	0-1	.000	0-0	.000	0	1	1	1.4	1	0	0	1	0	0	4.2
at Wake Forest	01/13/2024		02:26	0-1	.000	0-0	.000	0-0	.000	0	0	0	1.3	0	1	1	0	0	0	3.8
at Louisville	01/27/2024		04:56	1-3	.333	0-1	.000	0-0	.000	0	0	0	1.2	0	0	0	0	0	2	3.6
Miami (FL)	02/05/2024		03:40	1-2	.500	0-0	.000	0-0	.000	0	2	2	1.3	1	0	1	1	0	2	3.5
at Virginia Tech	02/19/2024		07:32	2-5	.400	0-1	.000	0-0	.000	0	0	0	1.2	0	1	0	0	1	4	3.5
North Carolina	02/24/2024		18:59	1-7	.143	0-2	.000	4-8	.500	1	2	3	1.3	2	0	0	0	2	6	3.7
at Duke	03/02/2024		03:39	0-2	.000	0-0	.000	0-0	.000	0	0	0	1.2	1	0	0	0	0	0	3.5
Totals		0	147:52	20-57	.351	1-15	.067	11-18	.611	2	16	18	1.2	17	6	10	7	11	52	3.5



13 RYAN DUNN

So. • G • 6-8 • 216 • Freeport, N.Y. • Perkiomen School

2023-24 SEASON

- Nasmith Men's Defensive Player of the Year Watch List Collected nine points, seven rebounds, two blocks and one steal vs. Tarleton State (11/6/23)
- Tallied six points, eight rebounds along with school record-tying seven steals vs. Florida (11/10/23)

• Netted 13 points, 11 rebounds, three blocked shots

and two steals vs. North Carolina A&T (11/14/23)

- Scored 15 points along with career highs in free throws (8) and free throws attempted (9), and four blocked shots and three steals vs. Texas Southern (11/16/23)
- Had six points, six rebounds, two steals and five blocked shots vs. Wisconsin (11/20/23)
- Tallied 13 points, five rebounds, two steals and one blocked shot vs. West Virginia (11/22/23) • Tallied 12 points, five rebounds, five blocked shots and three steals vs. No. 14 Texas A&M
- Totaled 11 points, 11 rebounds, two blocked shots and two steals at No. 23 Memphis
- Scored eight points along with a game-high 10 rebounds vs. Morgan State (12/27/23)
- Had 13 points and five rebounds at Notre Dame (12/30/23)
- Recorded third double-double with 15 points and 10 rebounds along with three blocked shots vs. Louisville (1/3/24)
- Scored 16 points (7-9 FG) and added seven rebounds at NC State (1/6/24)
- Registered six points, seven rebounds, one block and one steal vs. Virginia Tech (1/17/24)
 Tallied nine points and game highs in rebounds (10) and blocks (3) at Georgia Tech (1/20/24)
- Recorded 13 points, 12 rebounds and six blocked shots vs. NC State (1/24/24)
- Collected 19 points and 11 rebounds for his fifth double-double at Louisville (1/27/24)
- Scored five points and pulled down 10 rebounds at Clemson (2/3/24)
- Tallied eight points, eight rebounds, two blocked shots and two steals vs. Miami (2/5/24)
- Blocked five shots and added eight points vs. Pitt (2/13/24)
- Registered six points, nine rebounds and career-high seven blocked shots vs. Wake Forest (2/17/24)
- Recorded eight points, 13 rebounds, one steal and one block at Boston College (2/28/24)
- Collected nine points, six rebounds and five blocked shots at No. 10 Duke (3/2/24)

CAREER STATS/HIGHLIGHTS

				Field G	oals	3-Poir	nt	F-Thr	ows		Rebo	unds							Sco	ring
SEASON	TEAM	GP-GS	MIN/AVG	FG-FGA	FG%	3FG-3FGA	3FG%	FT-FTA	FT%	OFF	DEF	TOT	AVG	PF-FO	Α	то	BLK	STL	PTS	AVG
2022-23	UVa	31-0	401/12.9	33-62	.532	5-16	.313	11-22	.500	19	72	91	2.9	41-1	9	14	33	13	82	2.6
2023-24	UVa	30-30	821/27.4	103-188	.548	7-32	.219	39-73	.534	67	144	211	7.0	58-1	24	25	72	39	252	8.4
TOT	AL	61-30	1222/20.0	136-250	.544	12-48	.250	50-95	.526	86	216	302	5.0	99-2	33	39	105	52	334	5.5

Single Came Highs

Single Game Highs		
Statistic	Value	
Points	19	at Louisville 01/27/24
Rebounds	13	at Boston College 02/28/24
Assists	3	at Florida St. 02/10/24
Steals	7	vs Florida 11/10/23
Blocks	7	vs Wake Forest 02/17/24
FG Made	8	at Louisville 01/27/24
FG Attempts	14	at Memphis 12/19/23
3FG Made	2	vs Texas A&M 11/29/23
3FG Attempts	4	vs Texas A&M 11/29/23
FT Made	8	vs Texas Southern 11/16/23
FT Attempts	9	vs Texas Southern 11/16/23

2023-24 DUNN GAME-BY-GAME

				Tota	ıl	3-Point	ers	Free th	rows		Rebo	unds	;							
Opponent	Date	GS	MIN	FG-FGA	PCT	3FG-3FGA	PCT	FT-FTA	PCT	OFF	DEF	TOT	AVG	PF	Α	то	BLK	STL	PTS	AVG
Tarleton St.	11/06/2023	*	21:04	2-3	.667	1-2	.500	4-8	.500	2	5	7	7.0	2	1	0	2	1	9	9.0
vs Florida	11/10/2023	*	32:47	3-7	.429	0-3	.000	0-0	.000	1	7	8	7.5	2	2	1	0	7	6	7.5
N.C. A&T	11/14/2023	*	21:13	4-5	.800	0-0	.000	5-6	.833	4	7	11	8.7	1	1	0	3	2	13	9.3
Texas Southern	11/16/2023	*	24:47	3-5	.600	1-3	.333	8-9	.889	2	3	5	7.8	2	2	0	4	3	15	10.8
vs Wisconsin	11/20/2023	*	26:28	3-6	.500	0-2	.000	0-0	.000	0	6	6	7.4	3	0	1	5	2	6	9.8
vs West Virginia	11/22/2023	*	28:58	5-11	.455	0-3	.000	3-6	.500	2	3	5	7.0	3	0	1	1	2	13	10.3
Texas A&M	11/29/2023	*	36:07	4-8	.500	2-4	.500	2-2	1.000	0	5	5	6.7	0	0	1	5	3	12	10.6
Syracuse	12/02/2023	*	21:56	2-4	.500	0-2	.000	0-0	.000	1	3	4	6.4	3	2	0	2	2	4	9.8
N.C. Central	12/05/2023	*	20:33	3-3	1.000	0-0	.000	0-0	.000	1	5	6	6.3	2	2	0	1	1	6	9.3
Northeastern	12/16/2023	*	28:45	2-5	.400	0-1	.000	1-2	.500	1	3	4	6.1	1	1	2	2	0	5	8.9
at Memphis	12/19/2023	*	26:20	5-14	.357	0-1	.000	1-3	.333	8	3	11	6.5	2	0	1	2	2	11	9.1
Morgan St.	12/27/2023	*	24:23	3-9	.333	0-0	.000	2-6	.333	5	5	10	6.8	2	0	1	1	2	8	9.0
at Notre Dame	12/30/2023	*	24:09	6-9	.667	0-0	.000	1-2	.500	4	1	5	6.7	3	1	2	0	1	13	9.3
Louisville	01/03/2024	*	31:02	7-8	.875	0-0	.000	1-3	.333	2	8	10	6.9	1	1	1	3	1	15	9.7
at NC State	01/06/2024	*	32:11	7-9	.778	1-2	.500	1-3	.333	2	5	7	6.9	3	1	1	1	1	16	10.1
at Wake Forest	01/13/2024	*	23:02	1-4	.250	0-0	.000	2-2	1.000	0	1	1	6.6	0	0	1	1	3	4	9.8
Virginia Tech	01/17/2024	*	25:46	3-4	.750	0-0	.000	0-0	.000	1	6	7	6.6	2	0	1	1	1	6	9.5
at Georgia Tech	01/20/2024	*	32:11	4-4	1.000	1-1	1.000	0-2	.000	5	5	10	6.8	2	2	1	3	0	9	9.5
NC State	01/24/2024	*	35:30	6-10	.600	0-1	.000	1-2	.500	4	8	12	7.1	0	1	1	6	0	13	9.7
at Louisville	01/27/2024	*	29:20	8-10	.800	0-0	.000	3-4	.750	2	9	11	7.3	1	1	1	2	0	19	10.2
Notre Dame	01/31/2024	*	27:25	0-1	.000	0-0	.000	0-0	.000	2	3	5	7.1	1	0	1	2	1	0	9.7
at Clemson	02/03/2024	*	27:21	2-5	.400	0-0	.000	1-2	.500	4	6	10	7.3	3	0	1	1	0	5	9.5
Miami (FL)	02/05/2024	*	28:29	4-5	.800	0-0	.000	0-0	.000	2	6	8	7.3	0	0	0	2	2	8	9.4
at Florida St.	02/10/2024	*	19:45	0-0	.000	0-0	.000	1-2	.500	1	2	3	7.1	5	3	0	0	0	1	9.0
Pittsburgh	02/13/2024	*	35:09	4-6	.667	0-0	.000	0-2	.000	1	2	3	7.0	3	1	1	5	0	8	9.0
Wake Forest	02/17/2024	*	32:03	3-8	.375	0-2	.000	0-3	.000	3	6	9	7.0	1	1	0	7	1	6	8.9
at Virginia Tech	02/19/2024	*	21:54	1-2	.500	0-0	.000	0-0	.000	1	4	5	7.0	3	0	1	1	0	2	8.6
North Carolina	02/24/2024	*	23:30	1-5	.200	0-1	.000	0-0	.000	0	4	4	6.9	3	0	0	3	0	2	8.4
at Boston College	02/28/2024	*	28:14	3-9	.333	0-2	.000	2-4	.500	3	10	13	7.1	1	1	2	1	1	8	8.4
at Duke	03/02/2024	*	30:49	4-9	.444	1-2	.500	0-0	.000	3	3	6	7.0	3	0	2	5	0	9	8.4
Totals		30	821:12	103-188	.548	7-32	.219	39-73	.534	67	144	211	7.0	58	24	25	72	39	252	8.4



22 JORDAN MINOR

Gr. • F • 6-8 • 242 • Kingston, Mass. • Merrimack

2023-24 SEASON

- Collected three rebounds in UVA debut vs. Tarleton State (11/6/23)
- Scored six points along with two rebounds vs. North Carolina A&T (11/14/23)
- Totaled two rebounds vs. No. 14 Texas A&M (11/29/23)
- Tallied two points and two rebounds at No. 23

Memphis (12/19/23)

- Scored six points along with two rebounds vs. Morgan State (12/27/23)
- Tallied six points and three rebounds at NC State (1/6/24)
- Registered nine point and five rebounds in 22 minutes in first start at Wake Forest (1/13/24)
- Scored season-high 16 points along with five rebounds in 26 minutes vs. Virginia Tech
- Reached double figures with 11 points in third start at Georgia Tech (1/20/24)
 Tallied 10 points and nine rebounds in 30 minutes vs. NC State (1/24/24)
- Collected six points and five rebounds vs. Notre Dame (1/31/24)
- Scored nine points along with nine rebounds and two blocked shots at Clemson (2/3/24)
- Recorded 12 points and 10 rebounds for his first double-double at UVA vs. North Carolina (2/24/24)
- Totaled four points and five rebounds at Boston College (2/28/24)

CAREER STATS/HIGHLIGHTS

					Field Go	als	3-Poi	nt	F-Thro	ws		Rebo	unds							Scor	ring
SEA	SON	TEAM	GP-GS	MIN/AVG	FG-FGA	FG%	3FG-3FGA	3FG%	FT-FTA	FT%	OFF	DEF	TOT	AVG	PF-FO	Α	то	BLK	STL	PTS	AVG
201	9-20	Merri	31-0	505/16.3	70-137	.511	2-5	.400	50-90	.556	79	58	137	4.4	76-0	24	40	32	7	192	6.2
202	0-21	Merri	18-18	527/29.3	83-173	.480	1-7	.143	49-84	.583	54	91	145	8.1	69-7	32	56	25	15	216	12.0
202	1-22	Merri	30-30	910/30.3	182-346	.526	1-11	.091	88-143	.615	95	152	247	8.2	101-5	36	61	73	44	453	15.1
202	2-23	Merri	28-28	935/33.4	186-361	.515	1-9	.111	115-196	.587	91	171	262	9.4	84-4	65	78	72	39	488	17.4
202	3-24	UVa	28-15	391/14.0	47-100	.470	0-0	.000	25-42	.595	40	45	85	3.0	50-1	8	14	8	9	119	4.3
TOT	AL FO	R UVa	28-15	391/14.0	47-100	.470	0-0	.000	25-42	.595	40	45	85	3.0	50-1	8	14	8	9	119	4.3
	TOTA	\L	135-91	3267/24.2	568-1117	.509	5-32	.156	327-555	.589	359	517	876	6.5	380-17	165	249	210	114	1468	10.9

Cinala Cama Highs

Single Game Highs		
Statistic	Value	
Points	28	vs Central Conn. St. 02/10/22
Rebounds	20	at Sacred Heart 02/18/23
Assists	7	vs LIU 02/02/23
Steals	6	vs Brown 12/07/21
Blocks	8	at Central Conn. St. 01/08/22, at Bucknell 12/18/22
FG Made	12	vs Central Conn. St. 02/10/22, at Sacred Heart 02/15/22
FG Attempts	19	at Gonzaga 12/09/21, vs Stonehill 02/09/23, at LIU 02/25/23
3FG Made	2	vs Jacksonville 11/17/19
3FG Attempts	3	vs Jacksonville 11/17/19, at Gonzaga 12/09/21
FT Made	11	at Wagner 12/31/22
FT Attempts	13	4 times

2023-24 MINOR GAME-BY-GAME

				Tota	al	3-Pointe	ers	Free th	rows	ı	Rebo	unds	5							
Opponent	Date	GS	MIN	FG-FGA	PCT	3FG-3FGA	PCT	FT-FTA	PCT	OFF	DEF	тот	AVG	PF	Α	то	BLK S	STL	PTS	AVG
Tarleton St.	11/06/2023		11:42	0-1	.000	0-0	.000	0-0	.000	2	1	3	3.0	1	0	1	1	0	0	0.0
N.C. A&T	11/14/2023		12:14	2-3	.667	0-0	.000	2-2	1.000	1	1	2	2.5	2	0	1	0	0	6	3.0
Texas Southern	11/16/2023		07:04	1-3	.333	0-0	.000	0-0	.000	3	0	3	2.7	1	1	0	0	0	2	2.7
vs Wisconsin	11/20/2023		04:55	0-0	.000	0-0	.000	0-0	.000	0	0	0	2.0	1	0	0	0	0	0	2.0
vs West Virginia	11/22/2023		01:40	1-1	1.000	0-0	.000	0-0	.000	0	0	0	1.6	2	0	0	0	0	2	2.0
Texas A&M	11/29/2023		02:35	0-0	.000	0-0	.000	0-0	.000	0	2	2	1.7	1	0	0	0	0	0	1.7
Syracuse	12/02/2023		07:19	0-2	.000	0-0	.000	0-0	.000	1	0	1	1.6	3	0	0	0	0	0	1.4
N.C. Central	12/05/2023		11:41	0-4	.000	0-0	.000	0-0	.000	0	3	3	1.8	2	2	2	0	0	0	1.3
at Memphis	12/19/2023		03:18	1-1	1.000	0-0	.000	0-1	.000	1	1	2	1.8	0	0	0	0	0	2	1.3
Morgan St.	12/27/2023		11:49	3-5	.600	0-0	.000	0-0	.000	2	0	2	1.8	0	1	1	0	1	6	1.8
at Notre Dame	12/30/2023		08:37	1-2	.500	0-0	.000	0-0	.000	2	0	2	1.8	0	0	1	0	0	2	1.8
Louisville	01/03/2024		02:00	0-0	.000	0-0	.000	0-0	.000	0	0	0	1.7	0	0	0	0	0	0	1.7
at NC State	01/06/2024		07:31	2-2	1.000	0-0	.000	2-2	1.000	1	2	3	1.8	0	0	0	0	0	6	2.0
at Wake Forest	01/13/2024	*	22:18	3-8	.375	0-0	.000	3-5	.600	1	4	5	2.0	2	0	1	1	1	9	2.5
Virginia Tech	01/17/2024	*	26:29	5-8	.625	0-0	.000	6-8	.750	2	3	5	2.2	3	2	1	0	2	16	3.4
at Georgia Tech	01/20/2024	*	24:07	4-5	.800	0-0	.000	3-6	.500	1	1	2	2.2	4	0	1	0	1	11	3.9
NC State	01/24/2024	*	30:22	5-9	.556	0-0	.000	0-2	.000	6	3	9	2.6	2	0	1	1	1	10	4.2
at Louisville	01/27/2024	*	09:44	2-4	.500	0-0	.000	0-0	.000	0	4	4	2.7	4	0	1	0	0	4	4.2
Notre Dame	01/31/2024	*	28:28	2-4	.500	0-0	.000	1-2	.500	3	3	6	2.8	2	0	0	1	2	5	4.3
at Clemson	02/03/2024	*	29:30	4-7	.571	0-0	.000	1-2	.500	4	5	9	3.2	5	0	1	2	0	9	4.5
Miami (FL)	02/05/2024	*	16:24	1-4	.250	0-0	.000	0-0	.000	0	1	1	3.0	2	0	0	0	0	2	4.4
at Florida St.	02/10/2024	*	11:31	1-2	.500	0-0	.000	0-0	.000	1	0	1	3.0	3	0	0	0	0	2	4.3
Pittsburgh	02/13/2024	*	07:40	2-4	.500	0-0	.000	0-0	.000	0	0	0	2.8	1	0	0	0	0	4	4.3
Wake Forest	02/17/2024	*	19:24	0-1	.000	0-0	.000	0-2	.000	0	4	4	2.9	0	0	0	1	1	0	4.1
at Virginia Tech	02/19/2024	*	13:47	1-4	.250	0-0	.000	3-5	.600	1	0	1	2.8	2	0	1	0	0	5	4.1
North Carolina	02/24/2024	*	24:52	5-9	.556	0-0	.000	2-3	.667	6	4	10	3.1	4	0	0	1	0	12	4.4
at Boston College	02/28/2024	*	21:07	1-6	.167	0-0	.000	2-2	1.000	2	3	5	3.1	1	1	0	0	0	4	4.4
at Duke	03/02/2024	*	12:42	0-1	.000	0-0	.000	0-0	.000	0	0	0	3.0	2	1	1	0	0	0	4.3
Totals		15	390:50	47-100	.470	0-0	.000	25-42	.595	40	45	85	3.0	50	8	14	8	9	119	4.3



34 JAKE GROVES

Gr. • F • 6-9 • 211 • Spokane, Wash. • Oklahoma

2023-24 SEASON

- Scored nine points on 3 of 4 3-pointers vs. Tarleton State (11/6/23)
- Scored 12 points vs. Florida (11/10/23)
- Recorded 11 points and matched a career high with nine rebounds vs. North Carolina A&T (11/14/23)
- Registered 12 points, four rebounds and three assists

vs. No. 14 Texas A&M (11/29/23)

- Netted eight points vs. Syracuse (12/2/23) and Northeastern (12/16/23)

 -Tallied 12 points on 5 of 7 field goals at No. 23 Memphis (12/19/23)

 -Scored 10 points (3 of 4 3FG) vs. Morgan State (12/27/23)

- Recored seven points and matched a career high with nine rebounds vs. Louisville (1/3/24) Scored six points on a pair of 3-pointers vs. Virginia Tech (1/17/24)
- Scored five points, including key 3-pointer, at Georgia Tech (1/20/24)
- Contributed nine points on a trio of 3-pointers at Louisville (1/27/24)
- Drilled a career-high six 3-pointers en route to a season-high 18 points vs. Notre Dame (1/31/24)
- Scored team-high 17 points on 7 of 9 shooting (3 of 4 3FG) at Clemson (2/3/24)
- Netted 12 points on 5 of 9 shooting vs. Miami (2/5/24)
- Scored 10 points (2-2 3FG) and added three rebounds at Florida State (2/10/24)
- Scored 13 points (3-6 3FG) at Boston College (2/28/24)

CAREER STATS/HIGHLIGHTS

				Field G	oals	3-Poir	nt	F-Thre	ows		Rebo	unds							Sco	ring
SEASON	TEAM	GP-GS	MIN/AVG	FG-FGA	FG%	3FG-3FGA	3FG%	FT-FTA	FT%	OFF	DEF	TOT	AVG	PF-FO	Α	то	BLK	STL	PTS	AVG
2019-20	EWU	24-0	154/6.4	25-49	.510	2-14	.143	9-16	.563	11	26	37	1.5	23-0	7	15	0	6	61	2.5
2020-21	EWU	24-14	522/21.8	90-163	.552	16-44	.364	28-37	.757	23	77	100	4.2	60-2	22	29	3	11	224	9.3
2021-22	ΟU	34-12	587/17.3	60-139	.432	23-75	.307	14-23	.609	24	73	97	2.9	49-1	15	22	3	8	157	4.6
2022-23	OU	32-22	655/20.5	81-185	.438	37-97	.381	17-24	.708	17	64	81	2.5	38-0	26	27	2	13	216	6.8
2023-24	UVa	30-13	590/19.7	81-168	.482	42-87	.483	16-22	.727	20	56	76	2.5	61-0	19	10	7	15	220	7.3
TOTAL FO	R UVa	30-13	590/19.7	81-168	.482	42-87	.483	16-22	.727	20	56	76	2.5	61-0	19	10	7	15	220	7.3
TOTA	AL.	144-61	2508/17.4	337-704	.479	120-317	.379	84-122	.689	95	296	391	2.7	231-3	89	103	15	53	878	6.1

Single Game Highs

Statistic	Value	
Points	26	vs Central Ark. 12/17/22
Rebounds	9	5 times
Assists	3	6 times
Steals	3	4 times
Blocks	1	15 times
FG Made	10	vs Montana 03/12/21, vs Central Ark. 12/17/22
FG Attempts	16	at Washington St. 11/28/20
3FG Made	6	vs Notre Dame 01/31/24
3FG Attempts	9	vs Texas 12/31/22
FT Made	4	4 times
FT Attempts	6	vs Montana 01/09/20

2023-24 GROVES GAME-BY-GAME

				Tota	al	3-Point	ers	Free tl	nrows		Rebo	unds	5							
Opponent	Date	GS	MIN	FG-FGA	PCT	3FG-3FGA	PCT	FT-FTA	PCT	OFF	DEF	тот	AVG	PF	Α	то	BLK	STL	PTS	AVG
Tarleton St.	11/06/2023	*	14:42	3-4	.750	3-4	.750	0-0	.000	0	1	1	1.0	4	1	0	0	1	9	9.0
vs Florida	11/10/2023	*	16:19	4-7	.571	2-3	.667	2-2	1.000	0	0	0	0.5	4	2	0	0	1	12	10.5
N.C. A&T	11/14/2023		20:41	4-6	.667	2-2	1.000	1-2	.500	3	6	9	3.3	1	2	1	1	1	11	10.7
Texas Southern	11/16/2023		16:33	3-6	.500	0-3	.000	1-1	1.000	1	1	2	3.0	2	0	0	0	0	7	9.8
vs Wisconsin	11/20/2023		20:47	1-7	.143	0-3	.000	2-2	1.000	0	2	2	2.8	1	0	1	0	0	4	8.6
vs West Virginia	11/22/2023		21:01	2-5	.400	1-3	.333	0-0	.000	0	0	0	2.3	2	0	0	0	1	5	8.0
Texas A&M	11/29/2023	*	31:30	5-8	.625	2-4	.500	0-0	.000	1	3	4	2.6	2	3	0	0	0	12	8.6
Syracuse	12/02/2023	*	23:06	2-4	.500	1-2	.500	3-4	.750	1	2	3	2.6	1	1	1	0	0	8	8.5
N.C. Central	12/05/2023	*	13:29	1-3	.333	0-2	.000	0-0	.000	0	1	1	2.4	2	2	0	0	0	2	7.8
Northeastern	12/16/2023	*	21:32	3-5	.600	0-2	.000	2-2	1.000	0	1	1	2.3	3	0	1	1	0	8	7.8
at Memphis	12/19/2023	*	25:45	5-7	.714	2-3	.667	0-0	.000	0	3	3	2.4	2	0	0	0	2	12	8.2
Morgan St.	12/27/2023	*	14:36	3-6	.500	3-4	.750	1-2	.500	1	0	1	2.3	2	0	0	0	2	10	8.3
at Notre Dame	12/30/2023	*	18:13	2-3	.667	0-0	.000	0-0	.000	0	1	1	2.2	3	0	0	0	1	4	8.0
Louisville	01/03/2024	*	33:43	2-8	.250	1-5	.200	2-2	1.000	3	6	9	2.6	3	1	0	0	0	7	7.9
at NC State	01/06/2024		12:00	1-6	.167	0-2	.000	0-0	.000	0	1	1	2.5	0	0	0	0	0	2	7.5
at Wake Forest	01/13/2024	*	17:25	1-4	.250	1-1	1.000	0-0	.000	2	2	4	2.6	3	1	1	0	0	3	7.3
Virginia Tech	01/17/2024		14:49	2-5	.400	2-4	.500	0-0	.000	1	2	3	2.6	1	0	0	0	0	6	7.2
at Georgia Tech	01/20/2024		12:56	2-5	.400	1-2	.500	0-0	.000	1	0	1	2.6	2	0	1	0	0	5	7.1
NC State	01/24/2024		09:57	0-1	.000	0-1	.000	0-0	.000	0	1	1	2.5	0	1	0	0	0	0	6.7
at Louisville	01/27/2024		12:03	3-4	.750	3-4	.750	0-0	.000	1	0	1	2.4	4	0	0	0	1	9	6.8
Notre Dame	01/31/2024		22:28	6-10	.600	6-8	.750	0-0	.000	0	4	4	2.5	2	2	1	1	1	18	7.3
at Clemson	02/03/2024		27:46	7-9	.778	3-4	.750	0-1	.000	0	4	4	2.5	4	0	1	1	0	17	7.8
Miami (FL)	02/05/2024		17:30	5-9	.556	2-4	.500	0-2	.000	0	1	1	2.5	0	0	0	1	0	12	8.0
at Florida St.	02/10/2024		22:11	4-8	.500	2-2	1.000	0-0	.000	1	2	3	2.5	4	0	0	0	2	10	8.0
Pittsburgh	02/13/2024		24:04	2-6	.333	1-4	.250	2-2	1.000	0	3	3	2.5	1	1	0	0	1	7	8.0
Wake Forest	02/17/2024		15:03	0-2	.000	0-1	.000	0-0	.000	1	0	1	2.5	3	2	1	0	0	0	7.7
at Virginia Tech	02/19/2024		17:14	1-1	1.000	0-0	.000	0-0	.000	1	3	4	2.5	1	0	1	0	1	2	7.5
North Carolina	02/24/2024		19:24	0-3	.000	0-1	.000	0-0	.000	0	2	2	2.5	2	0	0	1	0	0	7.2
at Boston College	02/28/2024	*	29:46	5-11	.455	3-6	.500	0-0	.000	1	3	4	2.6	1	0	0	0	0	13	7.4
at Duke	03/02/2024	*	23:21	2-5	.400	1-3	.333	0-0	.000	1	1	2	2.5	1	0	0	1	0	5	7.3
Totals		13	589:54	81-168	.482	42-87	.483	16-22	.727	20	56	76	2.5	61	19	10	7	15	220	7.3



35 LEON BOND III

R-Fr. • G/F • 6-5 • 203 • Wauwatosa, Wis. • Wauwatosa East

2023-24 SEASON

- Recorded 12 points, nine rebounds and two steals in collegiate debut vs. Tarleton State (11/6/23)

 • Scored 16 points on 8 of 10 field goals vs. North
- Carolina A&T (11/14/23) • Tallied eight points and three rebounds vs. Texas
- Southern (11/16/23)

 Registered eight points and team-high seven rebounds vs. West Virginia (11/22/23)
- Had six points and team-high six rebounds vs. Syracuse (12/2/23)
- Collected 14 points and a game-high nine rebounds and two blocked shots vs. NCCU
- Scored six points vs. Northeastern (12/16/23)
 Recorded 10 points and seven rebounds vs. Morgan State (12/27/23)
- Tallied four points, three rebounds and two steals at Louisville (1/27/24)

CAREER HIGHLIGHTS

			Field G	ioals	3-Poir	nt	F-Thr	ows		Rebo	und	5						Sco	ring
SEASON TEA	4 GP-GS	MIN/AVG	FG-FGA	FG%	3FG-3FGA	3FG%	FT-FTA	FT%	OFF	DEF	тот	AVG	PF-FO	Α	то	BLK	STL	PTS	AVG
2023-24 UVa	23-0	294/12.8	44-95	.463	1-2	.500	9-14	.643	28	40	68	3.0	20-0	15	9	5	13	98	4.3
TOTAL	23-0	294/12.8	44-95	.463	1-2	.500	9-14	.643	28	40	68	3.0	20-0	15	9	5	13	98	4.3

Single Game Highs

Single Game Highs		
Statistic	Value	
Points	16	vs N.C. A&T 11/14/23
Rebounds	9	vs Tarleton St. 11/06/23, vs N.C. Central 12/05/23
Assists	3	vs N.C. Central 12/05/23
Steals	3	vs Texas Southern 11/16/23
Blocks	2	vs N.C. Central 12/05/23
FG Made	8	vs N.C. A&T 11/14/23
FG Attempts	10	vs N.C. A&T 11/14/23
3FG Made	1	vs N.C. Central 12/05/23
3FG Attempts	1	vs N.C. Central 12/05/23, vs West Virginia 11/22/23
FT Made	4	vs Tarleton St. 11/06/23
FT Attempts	6	vs Tarleton St. 11/06/23

2023-24 BOND III GAME-BY-GAME

				Tota	al	3-Point	ers	Free t	hrows		Rebo	unds	5							
Opponent	Date	GS	MIN	FG-FGA	PCT	3FG-3FGA	PCT	FT-FTA	PCT	OFF	DEF	тот	AVG	PF	Α	TO E	3LK	STL	PTS	AVG
Tarleton St.	11/06/2023		16:42	4-5	.800	0-0	.000	4-6	.667	5	4	9	9.0	0	0	0	0	2	12	12.0
vs Florida	11/10/2023		04:02	1-3	.333	0-0	.000	0-0	.000	1	0	1	5.0	1	0	0	0	0	2	7.0
N.C. A&T	11/14/2023		18:47	8-10	.800	0-0	.000	0-0	.000	2	1	3	4.3	0	0	1	1	0	16	10.0
Texas Southern	11/16/2023		20:09	4-7	.571	0-0	.000	0-0	.000	1	2	3	4.0	2	1	0	0	3	8	9.5
vs Wisconsin	11/20/2023		13:21	0-1	.000	0-0	.000	0-0	.000	0	0	0	3.2	0	0	0	1	0	0	7.6
vs West Virginia	11/22/2023		21:05	4-8	.500	0-1	.000	0-0	.000	4	3	7	3.8	1	2	1	0	0	8	7.7
Texas A&M	11/29/2023		07:41	0-2	.000	0-0	.000	0-0	.000	0	0	0	3.3	0	0	0	0	1	0	6.6
Syracuse	12/02/2023		18:04	2-7	.286	0-0	.000	2-2	1.000	2	4	6	3.6	2	2	2	0	0	6	6.5
N.C. Central	12/05/2023		21:18	6-8	.750	1-1	1.000	1-2	.500	1	8	9	4.2	3	3	0	2	0	14	7.3
Northeastern	12/16/2023		13:38	3-4	.750	0-0	.000	0-0	.000	0	1	1	3.9	1	0	0	0	0	6	7.2
at Memphis	12/19/2023		21:41	3-5	.600	0-0	.000	0-0	.000	1	0	1	3.6	0	0	1	0	0	6	7.1
Morgan St.	12/27/2023		18:42	4-9	.444	0-0	.000	2-2	1.000	2	5	7	3.9	1	2	0	1	1	10	7.3
at Notre Dame	12/30/2023		19:17	0-3	.000	0-0	.000	0-0	.000	1	2	3	3.8	0	2	0	0	2	0	6.8
Louisville	01/03/2024		07:56	0-1	.000	0-0	.000	0-0	.000	3	1	4	3.9	0	2	0	0	1	0	6.3
at NC State	01/06/2024		03:38	0-3	.000	0-0	.000	0-0	.000	0	0	0	3.6	1	0	0	0	0	0	5.9
at Wake Forest	01/13/2024		20:52	2-7	.286	0-0	.000	0-2	.000	2	2	4	3.6	2	0	1	0	1	4	5.8
Virginia Tech	01/17/2024		04:54	0-1	.000	0-0	.000	0-0	.000	0	1	1	3.5	0	0	0	0	0	0	5.4
at Georgia Tech	01/20/2024		09:27	0-1	.000	0-0	.000	0-0	.000	0	0	0	3.3	2	1	0	0	0	0	5.1
NC State	01/24/2024		03:19	0-1	.000	0-0	.000	0-0	.000	0	2	2	3.2	0	0	2	0	0	0	4.8
at Louisville	01/27/2024		13:20	2-4	.500	0-0	.000	0-0	.000	2	1	3	3.2	1	0	0	0	2	4	4.8
Miami (FL)	02/05/2024		03:40	0-1	.000	0-0	.000	0-0	.000	0	2	2	3.1	1	0	0	0	0	0	4.6
at Virginia Tech	02/19/2024		09:46	1-4	.250	0-0	.000	0-0	.000	1	1	2	3.1	2	0	1	0	0	2	4.5
at Duke	03/02/2024		02:29	0-0	.000	0-0	.000	0-0	.000	0	0	0	3.0	0	0	0	0	0	0	4.3
Totals		0	293:48	44-95	.463	1-2	.500	9-14	.643	28	40	68	3.0	20	15	9	5	13	98	4.3



2023-24 Virginia Men's Basketball Combined Team Statistics All games

Page 1/1 as of Mar 03, 2024

Game Records

Record	Overall	Home	Away	Neutral
ALL GAMES	21-9	14-2	5-6	2-1
CONFERENCE	12-7	7-2	5-5	0-0
NON-CONFERENCE	9-2	7-0	0-1	2-1

core	by	Pe	rio	ds

Team	1st	2nd	ОТ	тот
Virginia	905	978	12	1895
Opponents	767	1003	6	1776

Team Box Score

NI.	Diaman				Tota	I	3-Poir	nt	F-Thre	ow		Reb	ounds									
NO.	Player	GP-GS	MIN	AVG	FG-FGA	FG%	3FG-3FGA	3FG%	FT-FTA	FT%	OFF	DEF	TOT	AVG	PF	DQ	Α	то	BLK	STL	PTS	AVG
2	BEEKMAN, Reece	30-30	958:12	31.9	158-350	.451	26-85	.306	80-105	.762	12	92	104	3.5	40	0	177	63	16	63	422	14.1
11	MCKNEELY, Isaac	29-29	926:37	32.0	120-287	.418	69-153	.451	46-52	.885	5	82	87	3.0	44	0	45	31	5	18	355	12.2
13	DUNN, Ryan	30-30	821:12	27.4	103-188	.548	7-32	.219	39-73	.534	67	144	211	7.0	58	1	24	25	72	39	252	8.4
34	GROVES, Jacob	30-13	589:54	19.7	81-168	.482	42-87	.483	16-22	.727	20	56	76	2.5	61	0	19	10	7	15	220	7.3
4	ROHDE, Andrew	30-27	770:35	25.7	50-167	.299	26-97	.268	7-16	.438	1	53	54	1.8	23	0	85	34	2	15	133	4.4
35	BOND III, Leon	23-0	293:48	12.8	44-95	.463	1-2	.500	9-14	.643	28	40	68	3.0	20	0	15	9	5	13	98	4.3
22	MINOR, Jordan	28-15	390:50	14.0	47-100	.470	0-0	.000	25-42	.595	40	45	85	3.0	50	1	8	14	8	9	119	4.3
0	BUCHANAN, Blake	30-5	461:01	15.4	43-103	.417	0-0	.000	23-46	.500	41	58	99	3.3	55	3	11	15	26	13	109	3.6
12	GERTRUDE, Elijah	15-0	147:52	9.9	20-57	.351	1-15	.067	11-18	.611	2	16	18	1.2	17	0	6	10	7	11	52	3.5
10	MURRAY, Taine	29-0	342:45	11.8	27-55	.491	13-28	.464	11-18	.611	4	32	36	1.2	18	0	24	8	4	5	78	2.7
1	HARRIS, Dante	20-1	291:32	14.6	19-69	.275	2-17	.118	9-18	.500	4	41	45	2.3	25	0	32	15	5	14	49	2.5
42	WALKER, Bryce	6-0	14:04	2.3	1-3	.333	1-2	.500	1-2	.500	0	1	1	0.2	0	0	1	0	0	0	4	0.7
24	HOW, Tristan	8-0	16:37	2.1	2-5	.400	0-1	.000	0-1	.000	1	0	1	0.1	1	0	1	0	0	0	4	0.5
Tea	m										35	58	93					15				
Tot	al	30	6025		715-1647	.434	188-519	.362	277-427	.649	260	718	978	32.6	412	5	448	249	157	215	1895	63.2
Op	ponents	30	6025		633-1582	.400	197-634	.311	311-420	.740	281	747	1028	34.3	396	7	334	368	93	155	1776	59.2

Team Statistics

	UVA	OPP
Scoring	1895	1776
Points per game	63.2	59.2
Scoring margin	+4.0	-
Field goals-att	715-1647	633-1582
Field goal pct	.434	.400
3 point fg-att	188-519	197-634
3-point FG pct	.362	.311
3-pt FG made per game	6.3	6.6
Free throws-att	277-427	311-420
Free throw pct	.649	.740
F-Throws made per game	9.2	10.4
Rebounds	978	1028
Rebounds per game	32.6	34.3
Rebounding margin	-1.7	-
Assists	448	334
Assists per game	14.9	11.1
Turnovers	249	368
Turnovers per game	8.3	12.3
Turnover margin	+4.0	-
Assist/turnover ratio	1.8	0.9
Steals	215	155
Steals per game	7.2	5.2
Blocks	157	93
Blocks per game	5.2	3.1
Winning streak	0	-
Home win streak	0	-
Attendance	223995	104390
Home games-Avg/Game	16-14000	11-9490
Neutral site-Avg/Game	-	3-4594

Team Results

Date	Opponent		Score	Att.
11/06/2023	Tarleton St.	W	80-50	14080
11/10/2023	vs Florida	W	73-70	6783
11/14/2023	N.C. A&T	w	80-51	12905
11/16/2023	Texas Southern	W	62-33	13099
11/20/2023	vs Wisconsin	L	41-65	3500
11/22/2023	vs West Virginia	W	56-54	3500
11/29/2023	Texas A&M	W	59-47	14061
12/02/2023	Syracuse	w	84-62	14637
12/05/2023	N.C. Central	w	77-47	13459
12/16/2023	Northeastern	w	56-54	13676
12/19/2023	at Memphis	L	54-77	13554
12/27/2023	Morgan St.	w	79-44	14637
12/30/2023	at Notre Dame	L	54-76	7784
01/03/2024	Louisville	W	77-53	13703
01/06/2024	at NC State	L	60-76	14821
01/13/2024	at Wake Forest	L	47-66	9855
01/17/2024	Virginia Tech	w	65-57	14547
01/20/2024	at Georgia Tech	W	75-66	6380
01/24/2024	NC State	Wot	59-53	13947
01/27/2024	at Louisville	W	69-52	11381
01/31/2024	Notre Dame	w	65-53	13947
02/03/2024	at Clemson	W	66-65	9000
02/05/2024	Miami (FL)	w	60-38	14165
02/10/2024	at Florida St.	W	80-76	8525
02/13/2024	Pittsburgh	L	63-74	13858
02/17/2024	Wake Forest	W	49-47	14637
02/19/2024	at Virginia Tech	L	41-75	8925
02/24/2024	North Carolina	L	44-54	14637
02/28/2024	at Boston College	w	72-68	4851
03/02/2024	at Duke	L	48-73	9314





2023-24 Virginia Men's Basketball Combined Team Statistics In Conference games

Page 1/1 as of Mar 03, 2024

Game Records

Record	Overall	Home	Away	Neutral
ALL GAMES	12-7	7-2	5-5	0-0
CONFERENCE	12-7	7-2	5-5	0-0
NON-CONFERENCE	0-0	0-0	0-0	0-0

Score by Periods

l	Team	1st	2nd	ОТ	тот
l	Virginia	537	629	12	1178
l	Opponents	502	676	6	1184

Team Box Score

Na	Player				Tota	l	3-Poir	nt	F-Thre	ow		Rebo	unds	,								
NO.	riayer	GP-GS	MIN	AVG	FG-FGA	FG%	3FG-3FGA	3FG%	FT-FTA	FT%	OFF	DEF	TOT	AVG	PF	DQ	Α	то	BLK	STL	PTS	AVG
2	BEEKMAN, Reece	19-19	628:18	33.1	102-232	.440	17-53	.321	59-77	.766	8	56	64	3.4	28	0	117	45	7	35	280	14.7
11	MCKNEELY, Isaac	19-19	627:45	33.0	87-200	.435	46-101	.455	34-38	.895	4	56	60	3.2	32	0	28	18	2	11	254	13.4
13	DUNN, Ryan	19-19	529:47	27.9	66-112	.589	3-13	.231	13-31	.419	41	92	133	7.0	38	1	15	17	46	14	148	7.8
34	GROVES, Jacob	19-6	372:60	19.6	47-104	.452	27-54	.500	7-11	.636	14	38	52	2.7	36	0	9	7	5	7	128	6.7
22	MINOR, Jordan	19-15	323:52	17.0	39-82	.476	0-0	.000	23-39	.590	31	37	68	3.6	40	1	4	9	7	8	101	5.3
4	ROHDE, Andrew	19-16	455:18	24.0	26-95	.274	15-58	.259	4-7	.571	0	24	24	1.3	15	0	47	20	1	8	71	3.7
0	BUCHANAN, Blake	19-1	285:53	15.0	30-70	.429	0-0	.000	5-13	.385	22	38	60	3.2	34	2	4	5	15	6	65	3.4
10	MURRAY, Taine	19-0	217:33	11.5	21-38	.553	10-17	.588	7-12	.583	4	20	24	1.3	9	0	16	3	3	4	59	3.1
12	GERTRUDE, Elijah	10-0	84:28	8.4	9-34	.265	0-8	.000	8-12	.667	1	9	10	1.0	7	0	4	7	3	7	26	2.6
1	HARRIS, Dante	14-0	174:36	12.5	13-49	.265	0-12	.000	2-6	.333	3	27	30	2.1	15	0	24	8	3	8	28	2.0
35	BOND III, Leon	12-0	116:42	9.7	7-33	.212	0-0	.000	2-4	.500	11	16	27	2.3	11	0	7	6	0	6	16	1.3
24	HOW, Tristan	3-0	04:24	1.5	1-1	1.000	0-0	.000	0-1	.000	1	0	1	0.3	0	0	0	0	0	0	2	0.7
42	WALKER, Bryce	2-0	03:24	1.7	0-0	.000	0-0	.000	0-0	.000	0	0	0	0.0	0	0	1	0	0	0	0	0.0
Tea	ım										24	37	61					11				
Tot	al	19	3825		448-1050	.427	118-316	.373	164-251	.653	164	450	614	32.3	265	4	276	156	92	114	1178	62.0
Op	ponents	19	3825		421-999	.421	134-412	.325	208-272	.765	154	481	635	33.4	235	4	217	207	68	92	1184	62.3

Team Statistics

	UVA	OPF
Scoring	1178	1184
Points per game	62.0	62.3
Scoring margin	-0.3	-
Field goals-att	448-1050	421-999
Field goal pct	.427	.421
3 point fg-att	118-316	134-412
3-point FG pct	.373	.325
3-pt FG made per game	6.2	7.1
Free throws-att	164-251	208-272
Free throw pct	.653	.765
F-Throws made per game	8.6	10.9
Rebounds	614	635
Rebounds per game	32.3	33.4
Rebounding margin	-1.1	-
Assists	276	217
Assists per game	14.5	11.4
Turnovers	156	207
Turnovers per game	8.2	10.9
Turnover margin	+2.7	-
Assist/turnover ratio	1.8	1.0
Steals	114	92
Steals per game	6.0	4.8
Blocks	92	68
Blocks per game	4.8	3.6
Winning streak	0	-
Home win streak	0	-
Attendance	128078	90836
Home games-Avg/Game	9-14231	10-9084
Neutral site-Avg/Game	-	0-0

Team Results

ream Results				
Date	Opponent		Score	Att.
12/02/2023	Syracuse	W	84-62	14637
12/30/2023	at Notre Dame	L	54-76	7784
01/03/2024	Louisville	w	77-53	13703
01/06/2024	at NC State	L	60-76	14821
01/13/2024	at Wake Forest	L	47-66	9855
01/17/2024	Virginia Tech	W	65-57	14547
01/20/2024	at Georgia Tech	w	75-66	6380
01/24/2024	NC State	Wot	59-53	13947
01/27/2024	at Louisville	w	69-52	11381
01/31/2024	Notre Dame	W	65-53	13947
02/03/2024	at Clemson	w	66-65	9000
02/05/2024	Miami (FL)	W	60-38	14165
02/10/2024	at Florida St.	w	80-76	8525
02/13/2024	Pittsburgh	L	63-74	13858
02/17/2024	Wake Forest	w	49-47	14637
02/19/2024	at Virginia Tech	L	41-75	8925
02/24/2024	North Carolina	L	44-54	14637
02/28/2024	at Boston College	W	72-68	4851
03/02/2024	at Duke	L	48-73	9314





2023-24 Virginia Men's Basketball Team Game-by-Game All games

Page 1/1 **as of Mar 03, 2024**

				Total		3-Pointe	ers	Free th	rows		Reb	ounds								
Opponent	Date	Score		FG-FGA	PCT	3FG-3FGA	PCT	FT-FTA	PCT	OFF	DEF	TOT	AVG	PF	Α	то	BLK	STL	PTS	AVG
Tarleton St.	11/06/2023	80-50	W	23-47	.489	10-22	.455	24-39	.615	10	30	40	40.0	19	15	8	5	9	80	80.0
vs Florida	11/10/2023	73-70	W	26-58	.448	7-18	.389	14-24	.583	9	21	30	35.0	14	15	6	2	15	73	76.5
N.C. A&T	11/14/2023	80-51	W	31-57	.544	6-13	.462	12-16	.750	11	31	42	37.3	11	22	8	10	7	80	77.7
Texas Southern	11/16/2023	62-33	W	21-48	.438	5-16	.313	15-21	.714	10	24	34	36.5	15	13	11	10	13	62	73.8
vs Wisconsin	11/20/2023	41-65	L	15-46	.326	4-14	.286	7-7	1.000	3	18	21	33.4	10	10	8	8	5	41	67.2
vs West Virginia	11/22/2023	56-54	W	21-52	.404	4-18	.222	10-16	.625	6	22	28	32.5	15	10	9	3	8	56	65.3
Texas A&M	11/29/2023	59-47	W	22-53	.415	9-25	.360	6-6	1.000	7	23	30	32.1	11	14	10	8	8	59	64.4
Syracuse	12/02/2023	84-62	W	30-55	.545	12-21	.571	12-15	.800	8	25	33	32.3	13	21	10	4	8	84	66.9
N.C. Central	12/05/2023	77-47	W	32-59	.542	9-21	.429	4-8	.500	6	34	40	33.1	17	24	5	6	7	77	68.0
Northeastern	12/16/2023	56-54	W	22-53	.415	2-14	.143	10-18	.556	6	22	28	32.6	10	13	5	4	8	56	66.8
at Memphis	12/19/2023	54-77	L	22-56	.393	4-19	.211	6-10	.600	11	21	32	32.5	16	14	18	2	8	54	65.6
Morgan St.	12/27/2023	79-44	W	32-68	.471	10-23	.435	5-11	.455	17	22	39	33.1	9	22	5	7	13	79	66.8
at Notre Dame	12/30/2023	54-76	L	21-55	.382	2-11	.182	10-18	.556	10	17	27	32.6	14	10	11	1	8	54	65.8
Louisville	01/03/2024	77-53	W	30-58	.517	10-26	.385	7-10	.700	9	25	34	32.7	15	20	3	4	6	77	66.6
at NC State	01/06/2024	60-76	L	23-53	.434	5-15	.333	9-13	.692	5	26	31	32.6	11	14	8	2	6	60	66.1
at Wake Forest	01/13/2024	47-66	L	16-57	.281	4-12	.333	11-15	.733	7	20	27	32.3	15	9	7	3	7	47	64.9
Virginia Tech	01/17/2024	65-57	W	25-54	.463	4-14	.286	11-16	.688	5	28	33	32.3	11	18	7	2	10	65	64.9
at Georgia Tech	01/20/2024	75-66	W	29-58	.500	11-23	.478	6-11	.545	9	20	29	32.1	14	19	9	3	4	75	65.5
NC State	01/24/2024	59-53	Wot	24-65	.369	4-17	.235	7-13	.538	20	34	54	33.3	8	13	15	9	4	59	65.2
at Louisville	01/27/2024	69-52	W	27-54	.500	8-17	.471	7-10	.700	5	23	28	33.0	22	18	11	5	14	69	65.4
Notre Dame	01/31/2024	65-53	W	24-53	.453	13-25	.520	4-6	.667	10	15	25	32.6	9	21	10	6	8	65	65.3
at Clemson	02/03/2024	66-65	W	26-59	.441	5-15	.333	9-13	.692	15	23	38	32.9	17	9	6	4	3	66	65.4
Miami (FL)	02/05/2024	60-38	W	26-54	.481	5-11	.455	3-6	.500	4	30	34	32.9	13	20	3	8	7	60	65.1
at Florida St.	02/10/2024	80-76	W	26-52	.500	10-18	.556	18-24	.750	9	18	27	32.7	23	18	8	1	5	80	65.8
Pittsburgh	02/13/2024	63-74	L	25-50	.500	4-14	.286	9-13	.692	3	22	25	32.4	14	19	5	6	4	63	65.6
Wake Forest	02/17/2024	49-47	W	22-54	.407	4-13	.308	1-11	.091	10	26	36	32.5	11	11	8	13	5	49	65.0
at Virginia Tech	02/19/2024	41-75	L	17-52	.327	2-12	.167	5-7	.714	7	21	28	32.3	16	7	12	3	4	41	64.1
North Carolina	02/24/2024	44-54	L	16-58	.276	2-14	.143	10-15	.667	11	28	39	32.6	17	5	6	7	5	44	63.4
at Boston College	02/28/2024	72-68	W	24-54	.444	8-21	.381	16-22	.727	7	30	37	32.7	13	12	5	4	3	72	63.7
at Duke	03/02/2024	48-73	L	17-55	.309	5-17	.294	9-13	.692	10	19	29	32.6	9	12	12	7	3	48	63.2
Total		1895		715-1647	.434	188-519	.362	277-427	.649	260	718	978	32.6	412	448	249	157	215	1895	63.2
Opponents		1776		633-1582	.400	197-634	.311	311-420	.740	281	747	1028	34.3	396	334	368	93	155	1776	59.2

Virginia Averages

	Games Played	Points/ game	FG Pct	3FG Pct	FT Pct	Rebounds/ game	Assists/ game	Turnovers/ game	Assist/Turnover ratio	Steals/ game	Blocks/ game
Ī	30	63.2	43.4	36.2	64.9	32.6	14.9	8.3	1.8	7.2	5.2





2023-24 Virginia Men's Basketball Opponents Game-by-Game All games

Page 1/1 as of Mar 03, 2024

				Total		3-Pointe	ers	Free th	rows		Reb	ounds								
Opponent	Date	Score		FG-FGA	PCT	3FG-3FGA	PCT	FT-FTA	PCT	OFF	DEF	TOT	AVG	PF	Α	то	BLK	STL	PTS	AVG
Tarleton St.	11/06/2023	80-50	W	16-48	.333	3-13	.231	15-21	.714	7	20	27	27.0	28	8	16	3	6	50	50.0
vs Florida	11/10/2023	73-70	W	26-65	.400	7-25	.280	11-15	.733	21	26	47	37.0	19	16	16	4	4	70	60.0
N.C. A&T	11/14/2023	80-51	W	17-53	.321	8-31	.258	9-12	.750	6	18	24	32.7	13	11	11	2	4	51	57.0
Texas Southern	11/16/2023	62-33	W	12-46	.261	3-16	.188	6-11	.545	13	21	34	33.0	17	5	20	3	8	33	51.0
vs Wisconsin	11/20/2023	41-65	L	25-62	.403	8-18	.444	7-8	.875	20	28	48	36.0	7	15	9	1	4	65	53.8
vs West Virginia	11/22/2023	56-54	W	19-51	.373	7-21	.333	9-13	.692	12	29	41	36.8	13	12	16	2	3	54	53.8
Texas A&M	11/29/2023	59-47	W	17-56	.304	4-23	.174	9-12	.750	18	24	42	37.6	12	7	16	1	7	47	52.9
Syracuse	12/02/2023	84-62	W	22-54	.407	5-20	.250	13-19	.684	10	17	27	36.3	14	10	14	2	6	62	54.0
N.C. Central	12/05/2023	77-47	W	15-51	.294	3-17	.176	14-21	.667	7	23	30	35.6	11	8	9	3	5	47	53.2
Northeastern	12/16/2023	56-54	W	24-51	.471	6-23	.261	0-3	.000	7	28	35	35.5	17	18	17	2	3	54	53.3
at Memphis	12/19/2023	54-77	L	26-56	.464	9-23	.391	14-17	.824	6	26	32	35.2	14	12	12	2	15	77	55.5
Morgan St.	12/27/2023	79-44	W	15-44	.341	5-12	.417	9-15	.600	10	23	33	35.0	10	5	19	2	4	44	54.5
at Notre Dame	12/30/2023	54-76	L	26-51	.510	11-23	.478	13-17	.765	10	30	40	35.4	14	14	14	1	8	76	56.2
Louisville	01/03/2024	77-53	W	19-47	.404	6-25	.240	9-13	.692	5	22	27	34.8	11	10	8	2	2	53	55.9
at NC State	01/06/2024	60-76	L	28-57	.491	10-28	.357	10-12	.833	5	27	32	34.6	9	14	6	2	6	76	57.3
at Wake Forest	01/13/2024	47-66	L	25-50	.500	10-21	.476	6-7	.857	5	35	40	34.9	15	13	17	8	4	66	57.8
Virginia Tech	01/17/2024	65-57	W	21-54	.389	11-30	.367	4-4	1.000	4	28	32	34.8	14	14	15	1	3	57	57.8
at Georgia Tech	01/20/2024	75-66	W	23-51	.451	9-27	.333	11-15	.733	8	21	29	34.4	13	12	13	2	4	66	58.2
NC State	01/24/2024	59-53	Wot	22-63	.349	4-14	.286	5-6	.833	7	25	32	34.3	16	7	9	7	10	53	57.9
at Louisville	01/27/2024	69-52	W	15-42	.357	3-11	.273	19-24	.792	8	23	31	34.2	14	5	18	2	5	52	57.7
Notre Dame	01/31/2024	65-53	W	20-43	.465	9-18	.500	4-6	.667	8	20	28	33.9	6	10	18	0	8	53	57.4
at Clemson	02/03/2024	66-65	W	20-56	.357	7-20	.350	18-21	.857	13	20	33	33.8	11	9	4	2	3	65	57.8
Miami (FL)	02/05/2024	60-38	W	14-49	.286	2-20	.100	8-15	.533	9	26	35	33.9	6	9	11	4	3	38	56.9
at Florida St.	02/10/2024	80-76	W	24-47	.511	2-16	.125	26-33	.788	9	20	29	33.7	18	8	9	8	3	76	57.7
Pittsburgh	02/13/2024	63-74	L	26-58	.448	14-32	.438	8-11	.727	11	24	35	33.7	11	14	8	2	5	74	58.4
Wake Forest	02/17/2024	49-47	W	19-55	.345	5-21	.238	4-5	.800	10	28	38	33.9	13	11	12	2	3	47	57.9
at Virginia Tech	02/19/2024	41-75	L	27-53	.509	8-23	.348	13-17	.765	5	27	32	33.8	6	17	7	5	4	75	58.6
North Carolina	02/24/2024	44-54	L	16-50	.320	7-22	.318	15-19	.789	9	34	43	34.1	18	11	10	10	2	54	58.4
at Boston College	02/28/2024	72-68	W	24-58	.414	5-22	.227	15-18	.833	6	24	30	34.0	15	12	4	4	5	68	58.7
at Duke	03/02/2024	48-73	L	30-61	.492	6-19	.316	7-10	.700	12	30	42	34.3	11	17	10	4	8	73	59.2
Total		1776		633-1582	.400	197-634	.311	311-420	.740	281	747	1028	34.3	396	334	368	93	155	1776	59.2
Virginia		1895		715-1647	.434	188-519	.362	277-427	.649	260	718	978	32.6	412	448	249	157	215	1895	63.2

Opponents Averages

Games Played	Points/ game	FG Pct	3FG Pct	FT Pct	Rebounds/ game	Assists/ game	Turnovers/ game	Assist/Turnover ratio	Steals/ game	Blocks/ game
30	59.2	40.0	31.1	74.0	34.3	11.1	12.3	0.9	5.2	3.1





2023-24 Virginia Men's Basketball



0 · Blake Buchanan Fr. · F · 6-11 · 225 Coeur d'Alene, Idaho



 $\begin{array}{l} \textbf{1} \cdot \textbf{Dante Harris} \\ \text{R-Jr.} \cdot \text{G} \cdot \text{6-0} \cdot 171 \\ \text{Washington, D.C.} \end{array}$




2 · Reece Beekman Sr. · G · 6-3 · 194 Milwaukee, Wis.



4 · Andrew Rohde So. · G · 6-6 · 202 Milwaukee, Wis.



5 · Desmond Roberts Fr. · G · 6-4 · 206 Charlottesville, Va.



10 · Taine Murray Jr. · G · 6-5 · 208 Auckland, N.Z.



11 · Isaac McKneely So. · G · 6-4 · 188 Poca, W.Va.



12 · Elijah Gertrude Fr. · G · 6-4 · 185 Jersey City, N.J.



13 · Ryan Dunn So. · G · 6-8 · 216 Freeport, N.Y.



21 · Anthony Robinson Fr. · F · 6-10 · 238 Peachtree City, Ga.



22 · Jordan Minor Gr. · F · 6-8 · 242 Kingston, Mass.



24 · Tristan How Sr. · F · 6-7 · 210 Virginia Beach, Va.



34 · Jake Groves Gr. · F · 6-9 · 211 Spokane, Wash.



30 · Christian Bliss Fr. · G · 6-4 · 198 Queens, N.Y.



35 · Leon Bond III R-Fr. · G/F · 6-5 · 203 Wauwatosa, Wis.



42 · Bryce WalkerJr. · G · 6-2 · 200
Beltsville, Md.



Tony Bennett Head Coach 15th Season