

# VIRGINIA

VIRGINIA ATHLETICS MEDIA RELATIONS 295 Massie Road, Room 154 Charlottesville, VA 22904

**Men's Basketball Contact:** Erich Bacher **0:** (434) 982-5530 **C:** (720) 318-5538

**E-mail:** bacher@virginia.edu **Web:** VirginiaSports.com

Twitter: @UVAMensHoops, @ErichJBacher

#### $25\ \text{NCAA TOURNAMENT APPEARANCES} \cdot 2019\ \text{NCAA CHAMPIONS} \cdot 3\ \text{NCAA FINAL FOURS} \cdot 11\ \text{ALL-AMERICANS} \cdot 27\ \text{ALL-ACC FIRST TEAM SELECTIONS}$

#### **GAME INFORMATION**

**Date/Time:** Thursday, March 14, 2024 / 9:30 p.m. **Site:** Washington, D.C./Capital One Arena (20,000)

TV: ESPN/2; Online: WatchESPN.com

Dave O'Brien (pxp), Cory Alexander (analyst), Angel Gray

(reporter)

**Radio**: Virginia Sports Radio Network John Freeman (pxp), Jimmy Miller (analyst)

Satellite Radio: SiriusXM (371),

SXM App (https://sxm.app.link/SiriusXMACC)

Live Stats: VirginiaSports.com Twitter: @UVAMensHoops Virginia vs. Clemson: 83-53

2023-24: 1-0 (W 66-65 at Clemson)

ACC Tournament: 8-1 (0-0 in Washington, D.C.)

Virginia vs. Boston College: 20-9 2023-24: (W 72-68 at Boston College)

ACC Tournament: 1-1 (0-0 in Washington, D.C.)

#### 2023-24 SCHEDULE/RESULTS - 22-9, 13-7 ACC

Date	Opponent TV	Time/Res	ult
Nov. 6	[RV] Tarleton State	ACCNX	W, 80-50
Nov. 10	[RV] vs. Florida (RV) #	ACCN	W, 73-70
Nov. 14	[RV] N.C. A&T	ACCNX	W, 80-51
Nov. 16	[RV] Texas Southern	ACCN	W, 62-33
Nov. 20	[24] vs. Wisconsin \$	FS1	L, 65-41
Nov. 22	[24] vs. West Virginia \$	FS1	W, 56-54
Nov. 29	[RV] Texas A&M (14) %	ESPN2	W, 59-47
Dec. 2	[RV] Syracuse *	ESPN2	W, 84-62
Dec. 5	[RV] NCCU	ACCNX	W, 77-47
Dec. 16	[22] Northeastern	ACCN	W, 56-54
Dec. 19	[22] at Memphis (23)	ESPN2	L, 77-54
Dec. 27	[RV] Morgan State	ACCN	W, 77-44
Dec. 30	[RV] at Notre Dame *	ACCN	L, 76-54
Jan. 3	Louisville *	ESPN2	W, 77-53
Jan. 6	at NC State *	ACCN	L, 76-60
Jan. 13	at Wake Forest (RV) *	ESPN2	L, 66-47
Jan. 17	Virginia Tech *	ESPNU	W, 65-57
Jan. 20	at Georgia Tech *	ACCN	W, 75-66
Jan. 24	NC State (RV) *	ACCN W	59-53 OT
Jan. 27	at Louisville *	The CW	W, 69-52
Jan. 31	[RV] Notre Dame *	ESPN2	W, 65-53
Feb. 3	[RV] at Clemson *	ESPN	W, 66-65
Feb. 5	[RV] Miami *	ESPN	W, 60-38
Feb. 10	[RV] at Florida State *	The CW	W, 80-76
Feb. 13	[21] Pittsburgh *	ACCN	L, 74-63
Feb. 17	[21] Wake Forest *	ESPN2	W, 49-47
Feb. 19	[RV] at Virginia Tech *	ESPN	L, 75-41
Feb. 24	[RV] UNC (10) *	ESPN	L, 54-44
Feb. 28	at Boston College *	ESPNU	W, 72-68
Mar. 2	at Duke (10) *	ESPN	L, 73-48
Mar. 9	Georgia Tech *	ACCN	W, 72-57
Mar. 14	vs. Clemson/BC/Miami	ESPN/2	9:30 p.m.

#### Home games in Bold

All times Eastern

# - Hall of Fame Series, Charlotte, N.C.

\$ - Fort Myers Tip-Off, Fort Myers, Fla.

% - ACC-SEC Challenge

\* - ACC Game

\*\* - ACC Tournament

#### **PRONUNCIATION GUIDE**

Andrew Rohde Roadie

# V

# **VIRGINIA CAVALIERS (22-9, 13-7 ACC)**

Head Coach: Tony Bennett (Green Bay, 1992)

Virginia: 363-134 (15th season), Career: 432-167 (18th season)

# (5) CLEMSON (21-10) OR (11) BOSTON COLLEGE (18-14)

#### FOR OPENERS

VS.

- No. 3 seed Virginia (22-9) will play No. 5 seed Clemson (21-10) or No. 11 seed Boston College (18-14) in the quarterfinals of the 2024 ACC Tournament on Thursday, March 14. Tipoff at Capital One Arena is set for 9:30 p.m.
- Reece Beekman was named ACC Defensive Player of the Year, All-ACC Second Team and All-Defensive.
- · Ryan Dunn was named All-ACC Honorable Mention and All-Defensive.
- Tony Bennett will coach his 600th career game on March 14.

#### **UVA ALL-TIME IN THE ACC TOURNAMENT**

- · Virginia is the No. 3 seed for the ACC Tournament for the fifth time (1972, 1979, 1989 and 2000).
- · UVA has posted a 2-4 mark as the No. 3 seed in tournament. ·The Cavaliers are 46-65 all-time in the ACC Tournament and 3-2
- in Washington, D.C., reaching the title game in 2016.
- · UVA captured ACC Tournament titles as the No. 6 seed in 1976, No. 1 seed in 2014 and No. 1 seed in 2018.
- · UVA is 27-37 in the ACC quarterfinals.
- $\cdot$  UVA has advanced to the ACC Tournament semifinals in seven of the last nine ACC tournaments.
- · Bennett is 15-10 all-time in the ACC Tournament.

#### AN ACC QUARTERFINAL WIN WOULD GIVE:

- · UVA 23 or more wins for the 10th time under Tony Bennett.
- · UVA its 28th win in the ACC Tournament quarterfinals.
- $\cdot$  UVA an 8-7 record away from home, including a 3-1 mark on neutral courts.
- $\cdot$  UVA a program-best one win in each of the last nine ACC tournaments.
- · Bennett a 16-10 record in the ACC Tournament.

#### **HOOS IN THE NATIONAL RANKINGS**

· UVA ranks first nationally in assist/turnover ratio (1.83), turnovers per game (8.2), third in scoring defense (59.1 ppg), eighth in fouls per game (13.6), ninth in turnover margin (4.1), 12th in field goal percentage defense (40.0), 15th in blocks per game (5.2) and 26th in 3-point field goal percentage defense (30.7).

#### ALL-TIME VS. CLEMSON

· Virginia is 83-53 all-time vs. Clemson, including an 8-1 record in the ACC Tournament, in a series that dates to 1935-36.

- The Cavaliers would meet the Tigers in the ACC Tournament for the first time since posting a 64-58 win in the 2018 semifinals in Brooklyn, N.Y.
- UVA has a four-game win streak vs. Clemson, including a 66-65 road win on Feb. 3.
- · UVA has won 15 of the last 16 meetings in the series.
- · UVA is 17-3 in its last 20 meetings against the Tigers.

10 Taine Murray (Auckland, N.Z.)

4 Andrew Rohde (Milwaukee, Wis.)

· Head coach Tony Bennett is 17-4 all-time vs. Clemson.

#### **ALL-TIME VS. BOSTON COLLEGE**

- ·Virginia is 20-9 all-time vs. Boston College, including a 1-1 mark in the ACC Tournament, in a series that dates to 1971-72. ·The Cavaliers would meet the Tigers in the ACC Tournament for the first time since posting a 68-62 win in the 2010 first round in Greensboro, N.C.
- · UVA posted a 72-68 win at Boston College on Feb. 28.
- · UVA has won 13 of the last 16 games in the series.
- $\cdot$  UVA has limited Boston College to 58 or fewer points in eight of the last 12 meetings.
- $\cdot$  Head coach Tony  $\bar{\mbox{B}}\mbox{ennett}$  is 14-6 all-time against Boston College.

#### **LAST TIME OUT**

- Reece Beekman tied a career high with 21 points to defeat Georgia Tech 72-57 during Senior Day on March 9 at John Paul Jones Arena.
- · Beekman added a game-high nine assists and six rebounds for the Cavaliers, who finished 15-2 at JPJ.
- · Isaac McKneely added 16 points and Taine Murray chipped in 12 in a career-high 28 minutes off the bench.
- · UVA shot 51.8 percent and drilled 12 of 26 3-pointers.
- · Baye Ndongo led Georgia Tech (14-17, 7-13 ACC) with 21 points and nine rebounds.

#### **HOOS AMONG ACC LEADERS**

6-5 208 3.0 1.2 12 PTS vs. GT & LOU; 11 PTS vs. NCST; 12.4 mpg

So. 6-6 202 4.4 2.8(a) 5 PTS, 1 REB. 1 AST at BC; 10+ PTS in 3 games; DNP vs. GT

- · UVA leads the ACC in scoring defense (59.1), field goal percentage defense (40%), 3-point field goal percentage defense (30.7%), blocked shots (5.2 bpg), turnover margin (4.1), assist/turnover ratio (1.83).
- · Reece Beekman ranks first in the ACC in assists (6.0 apg) and assist/turnover ratio (2.91), second in steals (2.1 spg), 11th in field goal percentage (46.1%) and 15th in scoring (14.3 ppg).
- Ryan Dunn ranks first in blocked shots (2.4 bpg), 11th in rebounding (6.9 rpg) and 14th in steals (1.3 spg).
- · Isaac McKneely ranks eighth in 3-pointers per game (2.43).

#### **UNEVEN ROAD**

- · UVA is 5-6 in true road games and 7-7 away from home overall. · Seven of Virginia's nine losses have been away from home and by 16 or more points.
- Foes have averaged 72.6 points, shot 47.9 percent and +23.3 average margin of victory in UVA's seven losses away from home.
- · UVA has averaged 49.3 points, while shooting 35 percent including 26 percent from 3-point range in the seven away losses.
- · UVA has yielded a +10.1 rebound margin to its foes in the seven losses away from home (38-27.9).
- · UVA has averaged 72.4 points and shot 44 from 3-point range during its five true road wins.

#### VIRGINIA'S STARTING LINEUP VS. GEORGIA TECH (3/9/24)

Pos.	No.	Player (Hometown)	Yr.	Ht.	Wt.	PPG	RPG	NOTES
G	2	Reece Beekman (Milwaukee, Wis.)	Sr.	6-3	194	14.3	6.0(a)	1,152 PTS; 414 REB, 610 AST, 226 STL; 5 20-PT games
G	11	Isaac McKneely (Poca, W.Va.)	So.	6-4	188	12.4	3.0	4 20 PT games; 13.5 ppg & 45.9 3FG% in ACC play
G	13	Ryan Dunn (Freeport, N.Y.)	Fr.	6-8	216	8.2	6.9	114 stocks (41 steals + 73 blocks); 10+ REB in 9 games
F	34	Jake Groves (Spokane, Wash.)	Gr.	6-9	211	7.4	2.6	24 of 43 3's last 12 games; 10+ PTS in 10 games
F	22	Jordan Minor (Kingston, Mass.)	Gr.	6-8	242	4.2	2.9	UVA is 11-5 with Minor as starter; 12 PTS, 10 REB vs. UNC
0FF	THE	BENCH						
F	0	Blake Buchanan (C'oeur d'Alene, Idaho)	Fr.	6-11	225	3.6	3.3	18p, 7r, 10/16 FTs vs. UF; 6 PTS, 7 REB, 2 BLK vs. Wake Fore
G	1	Dante Harris (Washington, D.C.)	R-Jr.	6-0	171	2.5	2.2	6 REB at Duke; 6 PTS, 3 REB, 2 AST, 2 STL at VT; 14.7 mpg

#### VIRGINIA HEAD COACH TONY BENNETT

- Dean and Markel Families Head Men's Basketball Coach Tony Bennett has a 362-134 mark in 15 seasons at UVA and 431-167 career mark in 18 seasons as a head coach.
- Bennett passed the late Terry Holland (326-173, 16 seasons) as UVA's winningest coach with the win over Syracuse (1/7/23) and recorded his 400th win at Wake Forest (1/21/23).
- · Bennett has guided the Cavaliers to six ACC regular-season titles (2014, 2015, 2018, 2019, 2021, 2023), two ACC Tournament titles (2014 and 2018) and one NCAA national championship (2019).
- The three-time National (2007, 2015 and 2018) and four-time ACC Coach of the Year (2014, 2015, 2018 and 2019) guided UVA to its 11th consecutive postseason berth in 2022-23.
- · In 2018-19, Bennett led the Cavaliers to their first NCAA national championship, a share of their ninth ACC regular-season title and a school-record 35 wins.
- · Bennett is the third coach in ACC men's basketball history to lead his program to 12-straight winning conference seasons, joining Dean Smith (33) and Mike Krzyzewski (13).
- · He has led UVA to outright ACC regular-season and tournament championships in the same season two times (2014 and 2018).
- · Bennett is the fifth coach in ACC history to win at least three outright ACC regular-season titles (Frank McGuire, Dean Smith, Mike Krzyzewski and Roy Williams).
- · UVA is 188-82 (.696) in ACC play (108-27 at home & 80-55 away), 207-40 (.838) at home and 174-52 (.770) in non-conference action (98-10 at JPJ) under Bennett.
- · Bennett ranks third all-time among ACC coaches in home winning percentage (Smith/UNC .838, Krzykzewski/Duke .805, Bennett/UVA .800, Williams/UNC .783).
- · Bennett ranks fourth all-time in winning percentage (.696) among ACC head coaches with 100 or more ACC wins.

#### **HOO ARE THESE CAVALIERS?**

- We play defense, take quality shots, pass the basketball, limit turnovers and transition points, rebound and play more defense.
   UVA returns one starter - Reece Beekman (14.3 ppg, 6.0 apg,
- 3.5 rpg & 2.1 spg) from last season's ACC regular-season champion and NCAA tournament team that finished 25-8.
- · Beekman, who earned All-ACC third-team honors last season, recorded three steals at Duke to pass Othell Wilson (222 steals from 1981-84) for first all-time at UVA.
- Ryan Dunn (8.2 ppg) leads UVA in rebounding (6.9 rpg), blocked shots (2.4 bpg) and double-doubles (5).
- · Isaac McKneely (12.4 ppg) leads the team in 3-pointers (73) and 3-point percentage (45.3%).
- McKneely averaged 6.7 points and shot a team-best 39.2 percent from 3-point range last year, while Dunn tallied 2.6 points and 2.9 rebounds in 12.9 minutes per game.
- · Jordan Minor (4.2 ppg, 2.9 rpg), Jake Groves (7.4 ppg, 47.9% 3FG), Andrew Rohde (4.4 ppg & 2.8 apg), Blake Buchanan (3.6 ppg, 3.3 rpg), Dante Harris (2.5 ppg), Taine Murray (3.0 ppg, 45.5% 3FG), Leon Bond III (4.3 ppg, 3.0 rpg) and Elijah Gertrude (3.5 ppg), are main contributors.
- · UVA is 11-5 with Minor in the starting lineup.
- Harris missed 10 games with an ankle injury, and Gertrude had his redshirt lifted against Texas A&M.
- $\cdot$  UVA is averaging  $\widetilde{63}.5$  points and shooting 43.7 percent from the field, 36.7 percent from 3-point range and 64.7 percent from the free throw line.

#### **LAST TIME VS. THE TIGERS**

- · Jake Groves scored 17 points and Reece Beekman and Isaac McKneely each added 14 points as Virginia held off Clemson 66-65 in ACC action at Littlejohn Coliseum on Feb. 3.
- · McKneely's four-point play gave UVA a 64-59 advantage and after a rebound basket by Ryan Dunn, a long 3-point attempt by Clemson reserve Jack Clark was off the mark at the buzzer.
- $\cdot$  PJ Hall led the Tigers with 19 points and Joseph Girard III added 14
- · ACC Most Improved Player Ian Schieffelin chipped in 13 points and nine rebounds.
- $\cdot$  UVA scored 30 points in the paint and out-scored Clemson's bench 21-5.

#### LAST TIME VS. THE EAGLES

- · Reece Beekman had 18 points, five rebounds and eight assists to lead Virginia to a 72-68 win at Boston College on Feb. 28.
- · Isaac McKneely added 14 points and Jake Groves chipped in 13 as UVA ended a two-game losing streak.
- Ryan Dunn ripped down a career-high 13 rebounds as the Cavaliers owned a 37-30 advantage on the glass.
- $\cdot$  UVA shot 44.4 percent from the field, 38.1 percent from 3-point range and 72.7 percent from the charity stripe.
- · Quinten Post had 24 points and 10 rebounds for the Eagles.

# NATIONAL DEFENSIVE POINTS PER GAME RANKINGS UNDER TONY BENNETT

Year	School	Pts/Gm	Rank
2006-07	Washington State	59.5	17th
2007-08	Washington State	56.4	3rd
2008-09	Washington State	55.4	1st
2009-10	Virginia	63.6	54th
2010-11	Virginia	62.4	36th
2011-12	Virginia	54.2	2nd
2012-13	Virginia	55.6	5th
2013-14	Virginia	55.7	1st
2014-15	Virginia	51.5	1st
2015-16	Virginia	60.1	2nd
2016-17	Virginia	56.4	1st
2017-18	Virginia	54.0	1st
2018-19	Virginia	56.1	1st
2019-20	Virginia	52.4	1st
2020-21	Virginia	60.5	6th
2021-22	Virginia	60.1	6th
2022-23	Virginia	60.5	6th
2023-24	Virginia	59.1	3rd

#### **OUR DEFENSE NEVER RESTS**

- · UVA ranks third nationally in scoring defense (59.1 ppg), 11th in fouls per game (13.7), 13th in field goal percentage defense (40.0), 15th in blocks per game (5.2) and and 38th in 3-point field goal percentage defense (31.1).
- The Cavaliers have ranked sixth nationally in scoring defense in each of the past three seasons.
- UVA has held two foes (Texas Southern & Miami) to fewer than 40 points and six foes (Miami, Morgan State, NC Central, Texas A&M, Texas Southern and Wake Forest) to fewer than 50 points.

  UVA has held three opponents (Miami, Texas Southern and NC
- Central) to less than 30 percent field goal shooting.

  UVA is 11-0 when out-rebounding its opponents and has limited 26 of its 30 foes to less than 50 percent shooting.
- The Cavaliers have forced 25 shot clock violations and have averaged 27.6 shot clock violations since 2018-19.
- · UVA has been out-rebounded in 17 contests and is 9-8 in those games.
- · Bennett-coached teams have led the nation in scoring defense seven times and finished in the top-five nationally 11 times.

#### STOCK UP

- ·Virginia has totaled 385 stocks (224 steals + 161 blocks).
- · UVA is averaging 12.4 stocks per game (7.2 STL + 5.2 BLK). · Steals and blocks were first kept by UVA in 1976 and recognized by the NCAA in 1985-86.
- ·The school record for stocks in a season is 13.8 in 1998-99.
- The school record for blocks is 5.5 bpg in 1979-80, while the school record for steals is 8.8 spg in 1999-2000.
- · UVA averaged 11.1 stocks per game last season (6.8 STL + 4.3 BLK).
- Ryan Dunn leads UVA with 114 stocks and is tied for eighth nationally in blocks (2.4 bpg).
- · Reece Beekman ranks 33rd nationally in steals (2.1 spg).

#### THERE'S NO PLACE LIKE HOME

- · UVA is 246-56 (.816), including a 15-2 mark in 2023-24, in 18 seasons at John Paul Jones Arena.
- · Virginia's recent 23-game home win streak (Feb. 28, 2022-Feb. 5, 2024) was its second longest at John Paul Jones Arena.
- •The Cavaliers finished 10-0 at home in ACC league play last season and is 17-2 in its last 19 league home games.
- · UVA is 208-40 (.839) at JPJ under Bennett.
- · UVA has an ACC-leading 96 wins in league home games over the past 11 seasons. Duke is second at 94.
- · UVA has won 10+ home games for 15 straight seasons.

#### **UVA VS. RANKED OPPONENTS**

- · UVA is 52-48 against ranked foes in the Tony Bennett era. · UVA is 1-3 vs. ranked opponents in 2023-24, recording a win against then-No. 14 Texas A&M and losses to then-No. 23 Memphis, then-No. 10 North Carolina and then-No. 10 Duke.
- · UVAs 11 ranked wins in 2018-19 marked a school record. · UVA is 164-341 vs. ranked opponents since 1953-54.
- · UVA is 1-31 all-time vs. No. 1-ranked opponents (86-73 win vs. No. 1 North Carolina on Jan. 30, 1986).

#### **HOLDING FOES UNDER 50**

- $\dot{}$  UVA is 115-2, including a 6-0 mark in 2023-24, when limiting foes to fewer then 50 points during the Tony Bennett era.
- Bennett-coached teams are 140-3 when holding opponents to fewer than 50 points (25-1 in 3 years at Washington State).
- •The Cavaliers are 29-0 when holding foes to fewer than 40 under Bennett.



# TONY BENNETT

EDUCATION

College: Green Bay, 1992

#### **COACHING EXPERIENCE**

1999-00	Wisconsin (staff volunteer)
2000-01	Wisconsin (assistant coach)
2003-04	Washington State (assistant coach)
2004-06	Washington State (associate head coach)
2006-09	Washington State (head coach)
2009-	Virginia (head coach)

#### THE BENNETT RECORD

Year	School	Record (Conf)	Postseason
2006-07	Washington St.	26-8 (13-5)	NCAA 2nd Round
2007-08	Washington St.	26-9 (11-7)	NCAA Sweet 16
2008-09	Washington St.	17-16 (8-10)	NIT 1st Round
2009-10	Virginia	15-16 (5-11)	
2010-11	Virginia	16-15 (7-9)	
2011-12	Virginia	22-10 (9-7)	NCAA 2nd Round
2012-13	Virginia	23-12 (11-7)	NIT Quarterfinals
2013-14	Virginia	30-7 (16-2)	NCAA Sweet 16
2014-15	Virginia	30-4 (16-2)	NCAA Third Round
2015-16	Virginia	29-8 (13-5)	NCAA Elite Eight
2016-17	Virginia	23-11 (11-7)	NCAA 2nd Round
2017-18	Virginia	31-3 (17-1)	NCAA 1st Round
2018-19	Virginia	35-3 (16-2)	NCAA Champions
2019-20	Virginia	23-7 (15-5)	N/A
2020-21	Virginia	18-7 (13-4)	NCAA First Round
2021-22	Virginia	21-14 (12-8)	NIT Quarterfinals
2022-23	Virginia	25-8 (15-5)	NCAA First Round
2023-24	Virginia	21-9 (12-7)	
Total	18 seasons	432-167	
Virginia	15 seasons	363-134	

#### **BENNETT VS. 2023-24 OPPONENTS**

DEIIIIEII 101 2020 21 01		
Opponent	Career	Virginia
Boston College	14-6	14-6
Clemson	17-4	17-4
Duke	6-15	6-15
Florida	1-2	1-2
Florida State	12-11	12-11
Georgia Tech	19-2	19-2
Louisville	19-2	19-2
Memphis	1-1	1-1
Morgan State	4-0	4-0
Miami	13-6	13-6
North Carolina	14-12	14-11
NC A&T	2-0	1-0
NCCU	2-0	2-0
NC State	16-6	16-6
Northeastern	1-0	1-0
Notre Dame	14-3	13-3
Pitt	12-4	12-3
SMU	1-0	1-0
Syracuse	13-3	13-3
Tarleton State	1-0	1-0
Texas A&M	1-0	1-0
Texas Southern	1-0	1-0
Virginia Tech	19-10	19-10
Wake Forest	12-6	12-6
West Virginia	2-2	2-2

# **VIRGINIA IN THE POLLS**

Wisconsin

Date	AP	Coaches	Date	AP	Coaches
Preseason	RV	RV	1/15/24	NR	NR
11/13/23	RV	RV	1/22/24	NR	NR
11/20/23	24	18	1/29/24	RV	RV
11/27/23	RV	RV	2/5/24	RV	RV
12/4/23	RV	23	2/12/24	21	23
12/11/23	22	21	2/19/24	RV	RV
12/18/23	22	20	2/26/24	NR	NR
12/25/23	RV	RV	3/4/24	NR	NR
1/1/24	NR	NR	3/11/24	NR	NR
1/8/24	NR	NR	, ,		

#### BEEKMAN AND DUNN NAMED TO NAISMITH DEFENSIVE PLAYER OF THE YEAR WATCHLIST

- · Reece Beekman and Ryan Dunn were among 15 players named to the Naismith Men's Defensive Player of the Year
- · Dunn leads the ACC in blocked shots, while Beekman ranks second in steals.
- · Dunn ranks 10th nationally in blocked shots and Beekman ranks 32nd in steals.
- · UVA boasts the third-ranked scoring defense at 59.1 ppg.
- · Beekman was named the ACC Defensive Player of the Year in 2023 and to the All-ACC Defensive team in 2022 and 2023.

#### MCTHREELY DIALED IN FROM DISTANCE

- · Isaac McKneely leads UVA in 3-point shooting at 45.3
- · McKneely's 12 3-pointers in back-to-back games against Syracuse and NCCU (career-best 6 in each game) were the most at UVA in a two-game span since Kyle Guy made 13 in
- · McKneely added his third six 3-pointer game at Georgia Tech. · McKneely drilled five 3-pointers at Florida State and has made two or more 3-pointers in 20 games and four or more in eight contests.

#### BEEKMAN NETS ACC PLAYER OF THE WEEK HONOR

- Reece Beekman was named ACC Player of the Week for Jan. 22 after averaging 17.5 points, 7.5 assists, 5.0 rebounds and 3.0 steals in victories against in-state rival Virginia Tech (65-57) and Georgia Tech (75-66).
- · Beekman posted 16 points, four rebounds, four assists and four steals in the Cavaliers' home win against the Hokies on Jan. 17.
- · Beekman added his fourth career double-double with 19 points and 11 assists at Georgia Tech on Jan. 20 as the Cavaliers earned their first road win of the season.

#### WATCH OUT FOR REECE

- · Senior guard Reece Beekman was named to the Jersey Mike's Naismith Trophy Men's Preseason 50 Watch List and John R. Wooden Award Preseason Top-50 Watch List.
- · Beekman has averaged 9.4 points, 5.0 assists and 3.4 rebounds in 123 career games (118 starts) for the Cavaliers.

#### **SUPER 70s AND AWESOME 80s**

- Virginia is 168-11 all-time when scoring 70 or more points under Tony Bennett.
- · UVA is 11-0 when scoring 70 or more points in 2023-24.
- · Virginia is 46-1 all-time when scoring 80 or more points (4-0 in 2023-24) under Bennett with their lone loss a 93-81 setback at North Carolina in 2012-13.
- · Bennett was 4-0 when scoring 80+ at Washington State.
- · UVA scored 100 points against Marshall (2018-19) for the first time under Tony Bennett and added 97 points against Coppin State (2018-19).
- · UVA is 4-0 all-time when scoring 90 or more under Bennett.

#### SEASON STORYLINES

- ·The Cavaliers return 28.1 percent of their scoring from last season compared to 91.4 percent from 2021-22
- · Virginia's roster includes nine newcomers, including transfers Jake Groves (Oklahoma), Jordan Minor (Merrimack) and Andrew Rohde (St. Thomas), and freshmen Blake Buchanan and Elijah Gertrude.
- · Leon Bond III and Dante Harris (Georgetown) made their UVA debuts after redshirting last season.
- · Redshirts Anthony Robinson, Christian Bliss and Desmond Roberts, and walk-ons Bryce Walker and Tristan How complete the roster.
- · In addition to head coach Tony Bennett (Green Bay), UVA's roster includes Wisconsin natives Reece Beekman (Milwaukee), Bond III (Wauwatosa) and Rohde (Milwaukee).
- · Associate head coach Ron Sanchez returns to Virginia after serving the last five seasons as head coach at Charlotte from 2018-23. Sanchez served nine seasons on Bennett's staff from 2009-18, the last three as associate head coach.

#### **CAVALIERS IN THE NBA**

Malcolm Brogdon (Portland), Mamadi Diakite (San Antonio), Anthony Gill (Washington), Sam Hauser (Boston), Jay Huff (Denver), De'Andre Hunter (Atlanta), Ty Jerome (Cleveland), Braxton Key (Denver) and Trey Murphy III (New Orleans) are former Cavaliers who are currently playing in the NBA.

· In addition, Indiana head coach Rick Carlisle is a Virginia alum who led Dallas to an NBA title and helped the Cavaliers to an NCAA Final Four in 1984.

# **UVA UNDER BENNETT**

	All	2023-24
Leading at the half	288-33	20-0
Trailing at the half	65-95	2-9
Tied at the half	10-5	0-0
Playing Overtime	13-10	1-0
Shooting 50% or better	139-12	8-1
Shooting between 40-49.9%	180-48	13-1
Shooting less than 40%	45-74	1-7
Opponents shoot 50% or better	27-37	1-3
Opponents shoot less than 50%	336-97	20-6
UVA outrebounds its opponent	247-39	11-0
Opponent outrebounds UVA	106-90	10-8
Teams are tied in rebounds	10-5	1-1
UVA has 10 or more steals	35-5	5-0
UVA shoots 70% FT or better	219-70	8-2
UVA shoots less than 70% FT	143-65	13-7
Scoring fewer than 50 points	11-26	1-5
Scoring 50-59 points	52-49	4-2
Scoring 60-69 points	132-47	6-2
Scoring 70-79 points	122-10	7-0
Scoring 80-89 points	42-1	4-0
Scoring more than 90 points	4-0	0-0
Allowing fewer than 50 points	115-2	6-0
Allowing fewer than 40 points	29-0	2-0
Playing in John Paul Jones Arena	208-40	15-2
Playing on the road	96-68	5-6
Playing on a neutral court	59-26	2-1
Game decided by 1-4 points	58-50	7-0
Game decided by 5-10 points	91-36	3-2
Game decided by 11+ points	214-48	12-7
Playing at night	252-91	18-5
Playing in the afternoon	111-43	4-4
Playing on Monday	35-17	2-2
Playing on Tuesday	58-16	2-2
Playing on Wednesday	65-17	8-0
Playing on Thursday	23-11	1-0
Playing on Friday	38-11	1-0
Playing on Saturday	106-52	8-5
Playing on Sunday	37-10	0-0
Playing in November	84-16	6-1
Playing in December	62-19	4-2
Playing in January	89-31	6-2
Playing in February	74-40	5-3
Playing in March	52-27	1-1
Playing in April	2-0	0-0

# 2023-24 VIRGINIA STARTING LINEUPS

Opponent	1	2	3	4	5
Tarleton State	Beekman	McKneely	Rohde	Dunn	Groves
vs. Florida	Beekman	McKneely	Rohde	Dunn	Groves
North Carolina A&T	Beekman	McKneely	Rohde	Dunn	Buchanan
Texas Southern	Beekman	Harris	Rohde	Dunn	Buchanan
vs. Wisconsin	Beekman	McKneely	Rohde	Dunn	Buchanan
vs. West Virginia	Beekman	McKneely	Rohde	Dunn	Buchanan
Texas A&M	Beekman	McKneely	Rohde	Dunn	Groves
Syracuse	Beekman	McKneely	Rohde	Dunn	Groves
NCCU	Beekman	McKneely	Rohde	Dunn	Groves
Northeastern	Beekman	McKneely	Rohde	Dunn	Groves
at Memphis	Beekman	McKneely	Rohde	Dunn	Groves
Morgan State	Beekman	McKneely	Rohde	Dunn	Groves
at Notre Dame	Beekman	McKneely	Rohde	Dunn	Groves
Louisville	Beekman	McKneely	Rohde	Dunn	Groves
at NC State	Beekman	McKneely	Rohde	Dunn	Buchanan
at Wake Forest	Beekman	McKneely	Groves	Dunn	Minor
Virginia Tech	Beekman	McKneely	Rohde	Dunn	Minor
at Georgia Tech	Beekman	McKneely	Rohde	Dunn	Minor
NC State	Beekman	McKneely	Rohde	Dunn	Minor
at Louisville	Beekman	McKneely	Rohde	Dunn	Minor
Notre Dame	Beekman	McKneely	Rohde	Dunn	Minor
at Clemson	Beekman	McKneely	Rohde	Dunn	Minor
Miami	Beekman	McKneely	Rohde	Dunn	Minor
at Florida State	Beekman	McKneely	Rohde	Dunn	Minor
Pittsburgh	Beekman	McKneely	Rohde	Dunn	Minor
Wake Forest	Beekman	McKneely	Rohde	Dunn	Minor
at Virginia Tech	Beekman	McKneely	Rohde	Dunn	Minor
North Carolina	Beekman	McKneely	Rohde	Dunn	Minor
at Boston College	Beekman	McKneely	Groves	Dunn	Minor
at Duke	Beekman	McKneely	Groves	Dunn	Minor
Georgia Tech	Beekman	McKneely	Groves	Dunn	Minor

# CAVALIERS IN THE PROS

Justin Anderson (2013-15), Valencia Basket (Spain)

Darion Atkins (2012-15), Reggio Emilia (Italy)

Malcolm Brogdon (2012-16), Portland (NBA)

Kihei Clark (2019-23), Milwaukee (G League)

Mamadi Diakite (2016-20), San Antonio (NBA/G League)

Armaan Franklin (2022-23), Denver (G League) Jayden Gardner (2022-23), Kortrijk( Belgium)

Anthony Gill (2014-16), Washington (NBA)

Kyle Guy (2017-19), Lenovo Tenerife (Spain)

Devon Hall (2015-18), Milano (Italy)

Joe Harris (2011-14), Detroit (NBA)

Sam Hauser (2021), Boston (NBA) Jay Huff (2018-21), Denver (NBA)

De'Andre Hunter (2017-19), Atlanta (NBA)

Ty Jerome (2017-19), Cleveland (NBA)

Nigel Johnson (2018), KK Kozuv AD Gevgelija (N. Macedonia)

Braxton Key (2019-20), Denver (NBA)

Sylven Landesberg (2009-10), Gran Canaria (Spain)

Jerome Meyinsse (2007-10), Ironi Hai (Israel)

Laurynas Mikalauskas (2006-08), Neptunas-Akvaservis (Lithuania)

Akil Mitchell (2011-14), Criollos de Caguas (Puerto Rico)

Trey Murphy III (2021), New Orleans (NBA)

London Perrantes (2014-17), Kolossos HH (Greece)

Mike Scott (2008-12), ASVEL Lyon-Villeurbanne (France) Kody Stattmann (2019-22), South East Melbourne (Australia)

Mike Tobey (2013-16), KK Crvena Zvezda (Serbia) Ben Vander Plas (2023), BC Siauliai (Lithuania)

Tomas Woldetensae (2020-21), Varese (Italy)

#### VIRGINIA PICKED FOURTH IN THE ACC

- · Virginia was fourth in the 2023-24 ACC Tipoff Preseason Poll and finished third in the ACC standings.
- •The Cavaliers have finished at or higher than their predicted finish in 14 of the last 16 seasons.

#### **DID YOU KNOW?**

- Reece Beekman tested the NBA waters in the offseason and decided to return to Virginia for his senior season.
- Ryan Dunn is the younger brother of Major League Baseball pitcher Justin Dunn.
- · Isaac McKneely was named West Virginia Mr. Basketball in 2020 and 2021.
- · Taine Murray has competed for the Tall Blacks, New Zealand's national team.
- Andrew Rohde was the Summit League Freshman of the Year.
   Dante Harris earned the Dave Gavitt Trophy as the Most Outstanding Player of the 2021 BIG EAST Tournament, averaging
- 11.8 ppg, 4.8 rpg and 3.3 apg in four games.

  Leon Bond III won a state high school championship as a junior at Wauwatosa East in Wisconsin.
- · Blake Buchanan participated in the 2023 Nike Hoop Summit, collecting eight points, eight rebounds and one steal in Team USA's 90-84 win over the International team.
- · Jake Groves' brother, Tanner, played three seasons at Eastern Washington (2018-21) and one at Oklahoma (2022-23).
- Jordan Minor was the Northeast Conference Co-Player of the Year and NEC Defensive Player of the Year in 2022-23.

#### **ACC ANNOUCES 2024-25 LEAGUE OPPONENTS**

- · In 2024-25, Virginia will play Virginia Tech, Louisville and SMU both home and away. The remaining 14 opponents will be single games, seven at home and seven on the road.
- · Virginia will host Boston College, Clemson, Duke, Florida State, Georgia Tech, NC State and Notre Dame at John Paul Jones Arena.
- ·The Cavaliers will travel to Cal, Miami, North Carolina, Pitt, Stanford, Syracuse and Wake Forest.

#### **BEEKMAN EARNS PRESEASON ALL-ACC HONORS**

- · Senior guard Reece Beekman was named to the preseason All-ACC first team.
- · In 2022-23, Beekman was named ACC Defensive Player of the Year, All-Defensive Team and All-ACC Third Team.
- Beekman ranked second nationally and first in the ACC in assist/turnover ratio (3.36), and ranked second in steals (1.8 spg) and third in assists (5.3 apg).

#### **CAVALIERS SIGN COFIE AND SHARMA TO NLIS**

 Virginia signed Jacob Cofie (Seattle, Wash.) and Ishan Sharma (Milton, Ontario) to National Letters of Intent.
 Cofie and Sharma will join UVA for the 2024-25 season.
 Cofie is a 6-10, 230-pound power forward who averaged 20.9 points, 11 rebounds and 5.2 assists during his junior season at Eastside Catholic School in 2022-23.

· Sharma is a 6-5, 185-pound skilled guard who served as team captain for Fort Erie International Academy, which was the second ranked team in Canada in 2022-23.

#### **VIRGINIA RANKED NO. 21 THIS SEASON**

- · Virginia was ranked as high as No. 21 in the Feb. 12 AP-Top 25 poll.
- The Cavaliers were also ranked No. 22 in the Dec. 11 and Dec. 18 polls, respectively.
- · UVA is 3-3 as a ranked team.
- · UVA was not ranked in the AP preseason top-25 poll for the first time since 2017-18 when it received votes.

#### ON THE HORIZON

•The winner of the Virginia/Clemson or Boston College ACC quarterfinal contest advances to the semifinals on Friday, March 15. Tipoff at Capital One Arena is set for 9:30 p.m. on ESPN/2.

#### 2023-24 Roster

No.	Name	Year	Pos.	Ht.	Wt.	Hometown/High School/Club/Previous School
0	Blake Buchanan	Fr.	F	6-11	225	Coeur d'Alene, Idaho/Lake City
1	Dante Harris	R-Jr.	G	6-0	171	Washington, D.C./Lakeway Christian/Georgetown
2	Reece Beekman ***	Sr.	G	6-3	194	Milwaukee, Wis./Scotlandville Magnet (La.)
4	Andrew Rohde	So.	G	6-6	202	Milwaukee, Wis./Brookfield Central/St. Thomas (Minn.)
5	Desmond Roberts	Fr.	G	6-4	206	Charlottesville, Va./St. Anne's-Belfield
10	Taine Murray **	Jr.	G	6-5	208	Auckland, N.Z./Rosmini College
11	Isaac McKneely *	So.	G	6-4	188	Poca, W.Va./Poca
12	Elijah Gertrude	Fr.	G	6-4	185	Jersey City, N.J./Hudson Catholic Regional
13	Ryan Dunn *	So.	G	6-8	216	Freeport, N.Y./Perkiomen School
21	Anthony Robinson	Fr.	F	6-10	238	Peachtree City, Ga./Christ School (N.C.)
22	Jordan Minor	Gr.	F	6-8	242	Kingston, Mass./Brimmer and May/Merrimack
24	Tristan How *	Sr.	F	6-7	210	Virginia Beach, Va./Norfolk Collegiate
30	Christian Bliss	Fr.	G	6-4	198	Queens, N.Y./George School (Pa.)
34	Jake Groves	Gr.	F	6-9	211	Spokane, Wash./Shadle Park/East. Wash./Oklahoma
35	Leon Bond III	R-Fr.	G/F	6-5	203	Wauwatosa, Wis./Wauwatosa East
42	Bryce Walker	Jr.	G	6-2	200	Beltsville, Md./New Hampton School
* De	enotes letters won					

Head Coach: Tony Bennett (Green Bay '92/15th season)

Associate Head Coach: Ron Sanchez (SUNY Oneonta'97/10th season)
Associate Head Coach: Jason Williford (Virginia '95/15th season)

Assistant Coaches: Orlando Vandross (AIC '92/9th season), Johnny Carpenter (Virginia '13/9th season)

Assistant Coach: Isaiah Wilkins (Virginia'18/3rd season)

Director of Scouting: Brad Soderberg (UW-Stevens Point '85/9th season)
Director of Player Development: Larry Mangino (Montclair State '83/8th season)

Graduate Assistant: Chase Coleman (Virginia'23/1st season)

Associate AD for Basketball Administration/Operations: Ronnie Wideman (Washington State '06/15th season)

Program and Operations Assistant: Stelios Tzoutzis (Liberty '13/4th season)
Strength and Conditioning Coach: Mike Curtis (Virginia '98/15th season)

Athletic Trainer: Ethan Saliba (Kansas '79/41st season)

## **RECORDS WATCH**

No.	Name	Career Assists
1.	Kihei Clark (2019-23)	718
2.	John Crotty (1988-91)	683
3.	Reece Beekman (2021-)	610
No.	Name	Season Assists
1.	John Crotty (1989-90)	214
2.	John Crotty (1988-89)	
3.	Ty Jerome (2018-19)	202
	Sean Singletary (2007-08)	202
5.	Jeff Jones (1979-80)	200
6.	John Johnson (1986-87)	194
7.	Reece Beekman (2023-24)	186
No.	Name	Career Steals
1.	Reece Beekman (2021-)	226
2.	Othell Wilson (1981-84)	222
No.	Name	Season Steals
1.	Reece Beekman (2021-22)	
2.	Othell Wilson (1983-84)	
3.	Reece Beekman (2023-24)	66
No.	Name	Career Blocks
1.	Ralph Sampson (1980-83)	462
2.	Jay Huff (2018-21)	
3.	Mamadi Diakite (2017-20)	156
4.	Chris Alexander (1993-96)	148
5.	Isaiah Wilkins (2015-18)	141
6.	Travis Watson (2000-03)	130
7.	Kris Hunter (1997-99)	126
8.	Kadin Shedrick (2020-23)	114
9.	Jason Clark (2002-05)	112
10.	Assane Sene (2009-12)	108
	Steve Castellan (1976-79)	108
12.	Ryan Dunn (2023-)	106
No.	Name	Season Blocks
1.	Ralph Sampson (1979-80)	157
2.	Ralph Sampson (1982-83)	103
	Ralph Sampson (1980-81)	103
4.	Ralph Sampson (1981-82)	99
5.	Kris Hunter (1998-99)	88
6.	Ryan Dunn (2023-24)	73
No.	Name	Career Points
37.	Kenny Turner (1988-91)	1,220
38.	Jim Miller (1982-85)	
20	Mike Katos (1966-68)	
39.	WINE Natus (1900-00)	1,110
39. 40.	Joe Noertker (1947-50)	
		1,177

# **2023-24 HONORS**

Reece Beekman	. Presason All-ACC First Team
Reece Beekman AC	CC Player of the Week (1/22)
Reece Beekman ACC	C Defensive Player of the Year
Reece Beekman	All-ACC Second Team
Reece Beekman	ACC All-Defensvie Team
Reece Beekman	AP All-ACC First Team
Ryan Dunn	All-ACC Honorable Mention
Ryan Dunn	ACC All-Defensive Team

VIRGINI	A ACC TOURNAMENT	HISTORY			PAG
⁄ear	Record (Finish)	ACC Tournament - Round	ACCT Seed	Opponent (Seed)	Score
954	1-4 (7th)	Raleigh, N.C Quarterfinal	8	Duke (1)	L 96-68
955	5-9 (6th)	Raleigh, N.C Quarterfinal	6	Maryland (3)	W 68-67 (ot)
		Raleigh, N.C Semifinal		Duke (2)	L 90-77 (ot)
956	3-11 (T-6th)	Raleigh, N.C Quarterfinal	7	North Carolina (2)	L 81-77
957	3-11 (T-7th)	Raleigh, N.C Quarterfinal	7	Maryland (2)	L 72-69
958	6-8 (5th)	Raleigh, N.C Quarterfinal	5	Maryland (4)	L 70-66
959	6-8 (5th)	Raleigh, N.C Quarterfinal	5	Maryland (4)	W 66-65
		Raleigh, N.C Semifinal		N.C. State (1)	L 66-63
960	1-13 (8th)	Raleigh, N.C Quarterfinal	8	North Carolina (1)	L 84-63
961	2-12 (T-7th)	Raleigh, N.C Quarterfinal	7	Duke (2)	L 89-54
962	2-12 (8th)	Raleigh, N.C Quarterfinal	8	Wake Forest (1)	L 81-58
963	3-11 (8th)	Raleigh, N.C Quarterfinal	8	Duke (1)	L 89-70
964	4-10 (T-7th)	Raleigh, N.C Quarterfinal	7	Wake Forest (2)	L 79-60
965	3-11 (7th)	Raleigh, N.C Quarterfinal	7	N.C. State (2)	L 106-69
966	4-10 (T-6th)	Raleigh, N.C Quarterfinal	7	N.C. State (2)	L 86-77
967	4-10 (7th)	Charlotte, N.C Quarterfinal	7	Duke (2)	L 99-78
968	5-9 (5th)	Charlotte, N.C Quarterfinal	5	South Carolina (4)	L 101-78
969	5-9 (6th)	Charlotte, N.C Quarterfinal	6	Duke (3)	L 99-86
970	3-11 (7th)	Charlotte, N.C Quarterfinal	7	North Carolina (2)	W 95-93
		Charlotte, N.C Semifinal		N.C. State (3)	L 67-66
971	6-8 (5th)	Greensboro, N.C Quarterfinal	5	Wake Forest (4)	W 85-84
		Greensboro, N.C Semifinal		North Carolina (1)	L 78-68
972	8-4 (T-2nd)	Greensboro, N.C Quarterfinal	3	Wake Forest (6)	W 74-65
	,	Greensboro, N.C Semifinal		Maryland (2)	L 62-57
.973	4-8 (T-4th)	Greensboro, N.C Quarterfinal	5	Duke (4)	W 59-55
	( ,	Greensboro, N.C Semifinal		N.C. State (1)	L 63-51
974	4-8 (4th)	Greensboro, N.C Quarterfinal	4	Clemson (5)	W 68-63
• • •	( ,	Greensboro, N.C Semifinal	•	N.C. State (1)	L 87-66
975	4-8 (5th)	Greensboro, N.C Quarterfinal	5	N.C State (4)	L 91-85
976	4-8 (6th)	Landover, Md Quarterfinal	6	N.C. State (3)	W 75-63
.010	10 (001)	Landover, Md Semifinal	· ·	Maryland (2)	W 73-65
		Landover, Md Final		North Carolina (1)	W 67-62
1977	2-10 (T-6th)	Greensboro, N.C Quarterfinal	7	Wake Forest (2)	W 59-57
.511	2-10 (1-001)	Greensboro, N.C Semifinal	'	Clemson (3)	W 72-60
		Greensboro, N.C Final		North Carolina (1)	L 75-69
.978	6-6 (T-4th)	Greensboro, N.C Quarterfinal	4	Wake Forest (5)	L 72-61
979	7-5 (3rd)	Greensboro, N.C Quarterfinal	3	N.C. State (6)	L 78-82
.980	7-5 (Sid) 7-7 (T-5th)	Greensboro, N.C Quarterfinal	<u>5</u>	Clemson (4)	L 57-49
	• • •		<u>5</u>		W 76-47
.981	13-1 (1st)	Landover, Md Quarterfinal	1	Georgia Tech (8)	W 76-47 L 85-62
000	10 0 /T 1at)	Landover, Md Semifinal	2	Maryland (4)	W 56-54
.982	12-2 (T-1st)	Greensboro, N.C Quarterfinal	2	Clemson (7)	
		Greensboro, N.C Semifinal		Wake Forest (3)	W 51-49 (ot)
	10.0 (7.1 %)	Greensboro, N.C Final		North Carolina (1)	L 47-45
.983	12-2 (T-1st)	Atlanta, Ga Quarterfinal	2	Duke (7)	W 109-66
		Atlanta, Ga Semifinal		Georgia Tech (3)	W 96-67
		Atlanta, Ga Final		N.C. State (5)	L 81-78
984	6-8 (T-5th)	Greensboro, N.C Quarterfinal	6	Wake Forest (3)	L 63-51
985	3-11 (8th)	Atlanta, Ga Quarterfinal	8	Georgia Tech (1)	L 55-48
986	7-7 (T-4th)	Greensboro, N.C Quarterfinal	5	N.C. State (4)	W 64-62
		Greensboro, N.C Semifinal		Duke (1)	L 75-70
.987	8-6 (4th)	Landover, Md Quarterfinal	4	Georgia Tech (5)	W 55-54
		Landover, Md Semifinal		North Carolina (1)	L 84-82 (2ot
.988	5-9 (6th)	Greensboro, N.C Quarterfinal	6	Duke (3)	L 60-48
.989	9-5 (T-2nd)	Atlanta, Ga Quarterfinal	3	Clemson (6)	W 90-73
		Atlanta, Ga Semifinal		Duke (2)	L 69-58
.990	6-8 (T-5th)	Charlotte, N.C Quarterfinal	5	North Carolina (4)	W 92-85 (ot)
		Charlotte, N.C Semifinal		Clemson (1)	W 69-66
		Charlotte, N.C Final		Georgia Tech (2)	L 70-61
991	6-8 (T-5th)	Charlotte, N.C Quarterfinal	6	Wake Forest (3)	W 70-66
	· /	Charlotte, N.C Semifinal	-	North Carolina (2)	L 76-71
992	8-8 (T-4th)	Charlotte, N.C Quarterfinal	5	Georgia Tech (4)	L 68-56
993	9-7 (5th)	Charlotte, N.C Quarterfinal	5	Wake Forest (4)	W 61-57
	(50.)	Charlotte, N.C Semifinal	· ·	North Carolina (1)	L 74-56
994	8-8 (T-4th)	Charlotte, N.C Quarterfinal	4	Maryland (5)	W 69-63
1994	0 0 (1 701)	Charlotte, N.C Semifinal	7	Duke (1)	W 66-61

	A ACC TOURNAMENT		1007.5		PAG
Year	Record (Finish)	ACC Tournament - Round	ACCT Seed	Opponent (Seed)	Score
1995	12-4 (T-1st)	Greensboro, N.C Quarterfinal	4	Georgia Tech (5)	W 77-67
		Greensboro, N.C Semifinal		Wake Forest (1)	L 77-68
1996	6-10 (7th)	Greensboro, N.C Quarterfinal	7	Wake Forest (2)	L 70-60
1997	7-9 (6th)	Greensboro, N.C Quarterfinal	6	North Carolina (3)	L 78-68
1998	3-13 (9th)	Greensboro, N.C 1st Round	9	Duke (1)	L 63-41
1999	4-12 (9th)	Charlotte, N.C 1st Round	9	Duke (1)	L 104-67
2000	9-7 (T-3rd)	Charlotte, N.C Quarterfinal	3	N.C. State (6)	L 76-65
2001	9-7 (4th)	Atlanta, Ga Quarterfinal	4	Georgia Tech (5)	L 74-69
2002	7-9 (T-5th)	Charlotte, N.C Quarterfinal	5	NC State (4)	L 92-72
2003	6-10 (T-6th)	Greensboro, N.C Quarterfinal	6	Duke (3)	L 83-76
2004	6-10 (T-7th)	Greensboro, N.C First Round	8	Clemson (9)	W 83-79 (ot)
		Greensboro, N.C Quarterfinal		Duke (1)	L 84-74
2005	4-12 (T-10th)	Washington, D.C First Round	11	Miami (6)	W 66-65
		Washington, D.C Quarterfinal		Duke (3)	L 76-64
2006	7-9 (T-7th)	Greensboro, N.C First Round	7	Virginia Tech (10)	W 60-56
		Greensboro, N.C Quarterfinal		North Carolina (2)	L 79-67
2007	11-5 (T-1st)	Tampa, Fla Quarterfinal	2	NC State (10)	L 79-71
2008	5-11 (10th)	Charlotte, N.C First Round	10	Georgia Tech (7)	L 94-76
2009	4-12 (11th)	Atlanta, Ga First Round	11	Boston College (6)	L 76-63
010	5-11 (T-9th)	Greensboro, N.C First Round	9	Boston College (8)	W 68-62
	(,	Greensboro, N.C Quarterfinal		Duke (1)	L 57-46
2011	7-9 (T-7th)	Greensboro, N.C First Round	8	Miami (9)	L 69-62 (ot)
2012	9-7 (T-4th)	Atlanta, Ga Quarterfinal	4	NC State (5)	L 67-64
2013	11-7 (T-4th)	Greensboro, N.C Quarterfinal	4	NC State (5)	L 75-56
2014	16-2 (1st)	Greensboro, N.C Quarterfinal	1	Florida State (9)	W 64-51
.011	10 2 (100)	Greensboro, N.C Semifinal	-	Pittsburgh (5)	W 51-48
		Greensboro, N.C Final		Duke (3)	W 72-63
2015	16-2 (1st)	Greensboro, N.C Quarterfinal	1	Florida State (9)	W 58-44
.013	10-2 (151)	Greensboro, N.C Semifinal	1	North Carolina (5)	L 71-67
2016	13-5 (T-2nd)	Washington, D.C Quarterfinal	2	Georgia Tech (10)	W 72-52
1010	13-3 (1-211u)		2		W 72-32 W 73-68
		Washington, D.C Semifinal		Miami (3)	W 73-66 L 61-57
0017	11 7 (T C+b)	Washington, D.C Final	6	North Carolina (1)	
2017	11-7 (T-6th)	Brooklyn, N.Y Second Round	6	Pittsburgh (14)	W 75-63
0010	17 1 (1-1)	Brooklyn, N.Y Quarterfinal	1	Notre Dame (3)	L 71-58
2018	17-1 (1st)	Brooklyn, N.Y Quarterfinal	1	Louisville (9)	W 75-58
		Brooklyn, N.Y Semifinal		Clemson (4)	W 64-58
	400 (74.1)	Brooklyn, N.Y Final		North Carolina (6)	W 71-63
2019	16-2 (T-1st)	Charlotte, N.C Quarterfinal	1	NC State (8)	W 76-56
		Charlotte, N.C Semifinal		Florida State (4)	L 69-59
2021	13-5 (1st)	Greensboro, N.C Quarterfinal	1	Syracuse (8)	W 72-69
		Greensboro, N.C Semifinal		Georgia Tech (4)	Canceled
2022	12-8 (6th)	Brooklyn, N.Y Second Round	6	Louisville (11)	W 51-50
		Brooklyn, N.Y Quarterfinal		North Carolina (2)	L 63-43
2023	15-5 (T-1st)	Greensboro, N.C Quarterfinal	2	North Carolina (7)	W 68-59
		Greensboro, N.C Semifinal		Clemson (3)	W 76-56
		Greensboro, N.C Final		Duke (4)	L 59-49

Total - 46-65

<sup>\* 2020</sup> ACC Tournament canceled due to coronavirus

Opponent	<b>Overall</b>	1st	2nd	Quarter	Semi	Final	Atlanta	Brooklyn	Charlotte	Greensboro	Landover	Raleigh	Tampa	Wash. DC
Boston College	1-1	1-1	-	-	-	-	0-1	-	-	1-0	-	-	-	-
Clemson	8-1	1-0	-	3-1	4-0	-	1-0	1-0	1-0	5-1	-	-	-	-
Duke	4-16	0-2	-	2-10	1-3	1-1	1-1	-	1-3	2-7	-	0-4	-	0-1
Florida State	2-1	-	-	2-0	0-1	-	-	-	0-1	2-0	-	-	-	-
Georgia Tech	5-5	0-1	-	4-3	1-0	0-1	1-2	-	0-3	1-0	2-0	-	-	1-0
Louisville	2-0	-	1-0	1-0	-	-	-	2-0	-	-	-	-	-	-
Miami	2-1	1-1	-	-	1-0	-	-	-	-	0-1	-	-	-	2-0
North Carolina	5-14	-	-	3-5	0-5	2-4	-	1-1	2-3	1-6	1-1	0-2	-	0-1
Notre Dame	0-1			0-1				0-1						
N.C. State	3-14	-	-	3-9	0-4	0-1	0-2	-	1-3	1-5	1-0	0-3	0-1	-
Pittsburgh	2-0	-	1-0	-	1-0	-	-	1-0	-	1-0				-
Virginia Tech	1-0	1-0	-	-	-	-	-	-	-	1-0	-	-	-	-
Wake Forest	6-6	-	-	5-5	1-1	-	-	-	2-0	4-4	-	0-2	-	-
Maryland	4-4	-	-	3-2	1-2	-	-	-	1-0	0-1	1-1	2-2	-	-
South Carolina	0-1	-	-	0-1	-	-	-	-	0-1	-	-	-	-	-
Syracuse	1-0	-	-	1-0	-	-	-	-	-	1-0	-	-	-	-
TOTALS	46-65	4-5	2-0	27-37	10-16	3-7	3-6	5-2	8-14	20-25	5-2	2-13	0-1	3-2

#### GAME 1 - VIRGINIA 80, TARLETON STATE 50



Official Basketball Box Score - Final **Tarleton St. at Virginia** 11/06/23 John Paul Jones Arena, Charlottesville UVA vs Tarleton State Men's Basketball

on St 50		Re	cord: 0-	1													
			FG	3P	FT	Re	bou	ınds	Fo	uls	TD	40	то	СТ	Blocks		+/-
Name		Min	M-A	M-A	M-A	OR	DR	TOT	PF	FD	IP	AS	10	31	BS	ВА	+/-
KiAndre Gaddy	F	19:56	2-6	0-0	0-0	2	2	4	3	2	4	2	0	0	0	1	-25
Jakorie Smith	F	31:27	2-7	0-2	3-5	1	4	5	4	2	7	2	1	3	0	1	-28
Lue Williams	G	33:19	2-12	0-3	3-5	0	2	2	4	4	7	0	0	2	0	2	-26
Adam Moussa	G	07:17	0-0	0-0	0-0	0	0	0	1	0	0	0	2	0	0	0	-9
Bubu Benjamin	G	37:36	3-6	1-1	1-1	0	1	1	4	1	8	3	4	0	2	0	-27
Izzy Miles		28:42	4-8	0-2	2-4	2	3	5	5	3	10	0	3	0	0	0	-20
Emmanuel Innocenti		21:31	1-4	1-3	0-0	0	5	5	4	2	3	1	3	1	1	0	-5
Jalen Thomas		01:55	0-0	0-0	0-0	0	0	0	1	0	0	0	1	0	0	0	0
Devon Barnes		15:02	2-4	1-2	6-6	0	1	1	1	5	11	0	0	0	0	0	-6
Nasan Ayala		03:16	0-1	0-0	0-0	0	1	1	1	0	0	0	1	0	0	1	-4
n						2	1	3			0		1				
ls			16-48	3-13	15-21	7	20	27	28	19	50	8	16	6	3	5	-30
	Jakorie Smith Lue Williams Adam Moussa Bubu Benjamin Izzy Miles Emmanuel Innocenti Jalen Thomas	Name KiAndre Gaddy F Jakorie Smith F Lue Williams G Adam Moussa G Bubu Benjamin G Izzy Miles Emmanuel Innocenti Jalen Thomas Devon Barnes Nasan Ayala	Name         Min           KiAndre Gaddy         F 19:56           Jakorie Smith         F 31:27           Lue Williams         G 32:71           Adam Moussa         G 07:17           Bubu Benjamin         G 37:36           Izzy Miles         28:42           Emmanuel Innocenti         21:31           Jalen Thomas         01:55           Devon Barnes         15:02           Nasan Ayala         03:16	Name	Min   Fab   Mark   Ma	Name	Min	Name	Name         Min         FG   Mark         HA   MA   MA   MA   MA   MA   MA   MA	Min   Min	Min   FG   Min   FG   Min   Min	Min	Name         Min         Factor         Section         Foundary         Foundary         Foundary         Foundary         Foundary         Foundary         Foundary         Factor         Foundary         Foundary         Foundary         Foundary         Ale           KiAndrie Gaddy         F 19:56         2-6         0-0         0-0         2         2         4         3         2         4         3         2         4         2         7         2         2         3         3         3         5         0         2         4         4         2         7         2         2         4         4         2         7         2         2         4         4         2         7         2         2         4         4         2         7         2         2         4         4         2         7         2         2         4         4         2         7         2         4         2         7         2         4         2         7         2         2         4         4         2         7         2         4         2         7         2         2         4         1         0         0         <	Name	Name         Min         Min         FG         3P         FM         Rebounds         Follow         TP         AS         TO         ST           KiAndrie Gaddy         F 19:56         2-6         0-0         0-0         2         2         4         3         4         2         0         0           Jakorie Smith         F 31:27         2-7         0-2         3.5         1         4         5         4         2         7         2         1         3         4         2         0	Name	Min   Min

/-	Shooti	ng By Pe	eriod
	1st FG%	7-22	31.8%
5	3PT%	1-5	20.0%
8	FT%	4-7	57.1%
6	2 <sup>nd</sup> FG%	9-26	34.6%
9	3PT%	2-8	25.0%
7	FT%	11-14	78.6%
0	GM FG%	16-48	33.3%
5	3PT%	3-13	23.1%
)	FT%	15-21	71.4%
ô	Dead	Ball Rebo	unds: 1, 0
1			

Officials: Tony Henderson, Adam Flore, Anthony Eades

/irgir	nia - 80	Re	cord: 1-	0													
			FG	3P	FT	Re	bou	nds	Fo	uls	ΤP	AS	то	СТ	Blo	cks	+/-
NO.	Name	Min	M-A	M-A	M-A	OR	DR	тот	PF	FD	IP	AS	10	31	BS	ВА	+/-
34	Jacob Groves F	14:42	3-4	3-4	0-0	0	1	1	4	1	9	1	0	1	0	0	20
2	Reece Beekman G	27:27	5-9	0-3	6-7	0	4	4	2	7	16	7	0	3	1	0	34
4	Andrew Rohde G	25:56	2-8	2-5	0-0	0	3	3	0	0	6	1	2	0	0	2	20
11	Isaac McKneely G	28:47	4-8	4-8	3-4	0	4	4	3	3	15	4	3	1	0	0	12
13	Ryan Dunn G	21:04	2-3	1-2	4-8	2	5	7	2	6	9	1	0	1	2	0	5
0	Blake Buchanan	16:56	0-2	0-0	1-4	0	4	4	2	2	1	0	1	0	1	1	13
35	Leon Bond III	16:42	4-5	0-0	4-6	5	4	9	0	3	12	0	0	2	0	0	15
1	Dante Harris	23:31	1-3	0-0	5-8	1	2	3	3	5	7	1	0	1	0	0	13
10	Taine Murray	10:57	2-2	0-0	1-2	0	1	1	2	1	5	0	1	0	0	0	7
22	Jordan Minor	11:42	0-1	0-0	0-0	2	1	3	1	0	0	0	1	0	1	0	9
24	Tristan How	02:16	0-2	0-0	0-0	0	0	0	0	0	0	0	0	0	0	0	2
Tear	Team						1	1			0		0				
Tota	Totals 23-47 10-22 24-						30	40	19	28	80	15	8	9	5	3	30
																	_

Shooti	ng By Pe	riod
1st FG%	14-24	58.3%
3PT%	5-9	55.6%
FT%	10-13	76.9%
2 <sup>nd</sup> FG%	9-23	39.1%
3PT%	5-13	38.5%
FT%	14-26	53.8%
GM FG%	23-47	48.9%
3PT%	10-22	45.5%
FT%	24-39	61.5%

15	8	9	5	3	30
Te	chni	cal I	Foul	s::N	ONE

	TSU	UVA				
Biggest lead	0 (1st 20:00)	30 (2 <sup>nd</sup> 0:48)				
Best Scoring Run	8(2 <sup>nd</sup> 11:02)	9(2 <sup>nd</sup> 8:06)				
Lead Changes	0					
Times Tied		0				
Time with Lead	00:00	39:38				

Points from	TSU	UVA	П
Turnovers	9	14	
Paint	22	24	
Second Chance	7	12	
Fast Breaks	4	8	
Bench	24	25	

g

#### GAME 2 - VIRGINIA 73, FLORIDA 70

NC44

Official Basketball Box Score - Final Virginia at Florida

11/10/23 Spectrum Center, Charlotte, N.C.
2023-24 Men's Basketball

	· ·							2023-	24 Mei	ns Ba	skett	all										
Virgi	nia - 73		Re	cord: 2-1	)													Offic	ials: Pat Ad	ams, L	ee Cassi	₃ll, AJ Desa
Ť				FG	3P	FT	Re	bou	nds	Fo	uls	Τ.		то	от.	Blo	cks	,	Sho	oting	By Pe	riod
NO.	Name		Min	M-A	M-A	M-A	OR	DR	тот	PF	FD	IP	AS	10	51	BS	BA	+/-	1 <sup>st</sup> FG	6 1	17-34	50.0%
2	Reece Beekman	G	33:40	5-13	2-4	1-4	1	2	3	1	4	13	5	1	3	1	1	-3	3P1	%	4-8	50.0%
4	Andrew Rohde	G	35:39	3-6	1-3	0-0	1	1	2	1	2	7	2	1	2	0	0	5	FT9	6	1-2	50%
11	Isaac McKneely	G	35:24	3-10	2-4	1-2	0	6	6	2	2	9	1	1	0	1	0	6	2 <sup>nd</sup> FG	%	9-24	37.5%
13	Ryan Dunn	G	32:47	3-7	0-3	0-0	1	7	8	2	2	6	2	1	7	0	0	9	3P1	%	3-10	30.0%
34	Jacob Groves	G	16:19	4-7	2-3	2-2	0	0	0	4	1	12	2	0	1	0	1	-8	FT9	6 1	13-22	59.1%
0	Blake Buchanan		26:52	4-7	0-0	10-16	5	2	7	2	8	18	1	1	0	0	1	8	GM FG	6 2	26-58	44.8%
1	Dante Harris		15:17	3-5	0-1	0-0	0	0	0	1	0	6	2	0	2	0	0	1	3P1	%	7-18	38.9%
35	Leon Bond III		04:02	1-3	0-0	0-0	1	0	1	1	0	2	0	0	0	0	1	-3	FT9	6 1	4-24	58.3%
Tea	m						0	3	3			0		1					De	ad Ba	II Rebo	unds: 7, 0
Tota	ıls			26-58	7-18	14-24	9	21	30	14	19	73	15	6	15	2	4	3				
	Technical Fouls::NONE																					

1		Shooti	ng By Pe	eriod
	1 <sup>st</sup>	FG%	17-34	50.0%
ı		3PT%	4-8	50.0%
L		FT%	1-2	50%
ı	2 <sup>nd</sup>	FG%	9-24	37.5%
		3PT%	3-10	30.0%
П		FT%	13-22	59.1%
L	GM	FG%	26-58	44.8%
П		3PT%	7-18	38.9%
		FT%	14-24	58.3%
ı		Dead	Ball Rebo	unds: 7, 0
1				

Florie	ia - 70		Re	cord: 1-	1													
				FG	3P	FT	Re	bou	nds	Fo	uls	TP	40	то	СТ	Blo	cks	
NO.	Name		Min	M-A	M-A	M-A	OR	DR	TOT	PF	FD	11	AS	10	31	BS	BA	+/-
4	Tyrese Samuel	F	31:52	5-9	0-2	0-0	2	9	11	3	2	10	3	4	1	1	0	3
3	Micah Handlogten	С	26:23	7-10	0-0	0-0	8	6	14	5	0	14	2	1	1	2	0	7
1	Walter Clayton Jr.	G	34:32	3-11	1-6	5-6	0	4	4	1	3	12	5	5	0	1	0	-4
2	Riley Kugel	G	34:27	6-18	1-6	1-3	1	3	4	0	3	14	1	4	1	0	1	5
5	Will Richard	G	31:11	4-10	4-7	4-4	1	0	1	2	2	16	1	1	1	0	1	-1
10	Thomas Haugh		11:07	0-1	0-0	1-2	2	2	4	4	2	1	1	0	0	0	0	-6
11	Denzel Aberdeen		09:58	0-1	0-1	0-0	0	1	1	1	2	0	1	0	0	0	0	-7
21	Alex Condon		10:38	0-3	0-1	0-0	3	0	3	2	0	0	1	1	0	0	0	-10
23	Julian Rishwain		09:52	1-2	1-2	0-0	0	1	1	1	0	3	1	0	0	0	0	-2
Tear	n						4	0	4			0		0				
Tota	ls			26-65	7-25	11-15	21	26	47	19	14	70	16	16	4	4	2	-3
							•			•			Te	echn	ical	Fou	ls::N	ONE

./-	Shootii	ng By Pe	eriod
	1st FG%	14-32	43.8%
3	3PT%	5-14	35.7%
7	FT%	2-2	100%
4	2 <sup>nd</sup> FG%	12-33	36.4%
5	3PT%	2-11	18.2%
1	FT%	9-13	69.2%
6	GM FG%	26-65	40.0%
7	3PT%	7-25	28.0%
10	FT%	11-15	73.3%
2	Dead	Rall Rohr	unde: 1 (

	UVA	UF							
Discontinued	•		Points from	UVA	UF	Period	by Pe	eriod S	coring
	11 (2 <sup>nd</sup> 14:42)	, ,	I di liovei 3	11	6		1st	2nd	TOT
Best Scoring Run	11(1 <sup>st</sup> 11:09)	12(2 <sup>nd</sup> 8:15)	Paint	30	38				
Lead Changes	11		Second Chance	11	19	UVA	39	34	73
Times Tied	9		Fast Breaks	6	7	UF	٥.	0.5	70
Time with Lead	27:09	08:54	Bench	26	4	UF	35	35	70

#### GAME 3 - VIRGINIA 80, NORTH CAROLINA A&T 51



Official Basketball Box Score - Final N.C. A&T at Virginia

N.C.	A&T - 51	Re	cord: 0-	3													
			FG	3P	FT	Re	bou	nds	Fo	uls	ΤP	40	то	ет	Blo	cks	+/-
NO.	Name	Min	M-A	M-A	M-A	OR	DR	TOT	PF	FD	11-	AS	10	31	BS	BA	+/-
1	Jeremy Robinson	28:52	1-6	0-3	0-0	0	5	5	1	0	2	0	0	0	0	1	-25
5	Evan Joyner	20:37	3-6	1-3	0-0	2	3	5	3	1	7	1	1	0	0	1	-21
16	Nikolaos Chitikoudis	27:30	3-5	0-0	1-3	0	4	4	3	3	7	1	2	2	2	0	-10
3	Camian Shell (	33:53	0-3	0-2	3-4	0	2	2	1	3	3	6	2	0	0	2	-28
7	Landon Glasper (	33:16	5-16	5-11	3-3	1	0	1	2	1	18	1	2	1	0	3	-26
0	Kyle Duke	24:25	3-9	0-5	2-2	1	0	1	2	1	8	1	3	1	0	2	-19
15	Jalal McKie	16:41	1-5	1-4	0-0	0	0	0	1	2	3	0	0	0	0	1	-13
10	Uchenna Kellman-Nicholes	13:36	1-3	1-3	0-0	0	0	0	0	0	3	1	0	0	0	0	-5
23	Ahmad Hamilton	01:10	0-0	0-0	0-0	0	0	0	0	0	0	0	0	0	0	0	2
Tear	n			•	•	2	4	6			0		1				
Tota	ls		17-53	8-31	9-12	6	18	24	13	11	51	11	11	4	2	10	-29
												т	echi	nical	Fou	ls::N	ONE

/-	Shootii	ng By Pe	eriod
	1 <sup>st</sup> FG%	6-28	21.4%
25	3PT%	1-15	6.7%
21	FT%	6-9	66.7%
0	2 <sup>nd</sup> FG%	11-25	44.0%
28	3PT%	7-16	43.8%
26	FT%	3-3	100%
19	GM FG%	17-53	32.1%
13	3PT%	8-31	25.8%
5	FT%	9-12	75.0%
2	Dead	Ball Rebo	unds: 2, 0

\$hooting By Period

1st FG% 18-28 64.3%

3PT% 6-8 75.0%

FT% 7-8 87.5%

2nd FG% 13-29 44.8%

3PT% 0-5 0.0%

FT% 5-8 62.5%

GM FG% 31-57 54.4%

3PT% 6-13 46.2%

FF% 12-16 75.0%

Data Blackwarts 1.0%

												16	CIIII	icai i	-oui:	5IV	JIVE
Virgi	nia - 80	Re	cord: 3-	0													
			FG	3P	FT	Re	bou	nds	Fo	uls	ΤP	•	то	7	Blo	cks	+/-
NO.	Name	Min	M-A	M-A	M-A	OR	DR	TOT	PF	FD	IP	AS	10	51	BS	BA	+/-
0	Blake Buchanan F	15:10	3-6	0-0	0-0	1	2	3	2	1	6	2	0	1	1	0	6
2	Reece Beekman G	20:52	2-9	1-3	0-0	0	4	4	0	1	5	7	0	1	0	1	18
4	Andrew Rohde G	23:14	3-7	0-3	0-0	0	3	3	0	0	6	5	2	0	0	1	17
11	Isaac McKneely G	14:28	3-4	2-2	0-0	0	1	1	1	2	8	1	0	0	1	0	22
13	Ryan Dunn G	21:13	4-5	0-0	5-6	4	7	11	1	3	13	1	0	2	3	0	25
1	Dante Harris	25:09	0-2	0-0	2-4	0	5	5	2	2	2	3	3	2	2	0	19
34	Jacob Groves	20:41	4-6	2-2	1-2	3	6	9	1	2	11	2	1	1	1	0	29
10	Taine Murray	22:35	2-4	1-2	2-2	0	0	0	1	1	7	1	0	0	1	0	10
35	Leon Bond III	18:47	8-10	0-0	0-0	2	1	3	0	0	16	0	1	0	1	0	4
22	Jordan Minor	12:14	2-3	0-0	2-2	1	1	2	2	1	6	0	1	0	0	0	2
42	Bryce Walker	03:10	0-1	0-1	0-0	0	0	0	0	0	0	0	0	0	0	0	-3
24	Tristan How	02:27	0-0	0-0	0-0	0	0	0	1	0	0	0	0	0	0	0	-4
Tear	n					0	1	1			0		0				
Tota	ls		31-57	6-13	12-16	11	31	42	11	13	80	22	8	7	10	2	29

22 Jordan Minor		12:14	2-3	0-0	2-2	1	1	2	2	1	6	0	1	0	0	0	2
42 Bryce Walker		03:10	0-1	0-1	0-0	0	0	0	0	0	0	0	0	0	0	0	-3
24 Tristan How		02:27	0-0	0-0	0-0	0	0	0	1	0	0	0	0	0	0	0	
Team						0	1	1			0		0				
Totals			31-57	6-13	12-16	11	31	42	11	13	80	22	8	7	10	2	2
												Te	chn	ical	Fouls	::N	10
	NCT	UVA	١.	Doint	s from		NC.	τluv	/Λ	_						-	
Biggest lead	0 (1st 20:00)	34 (2 <sup>nd</sup>	5:44)	Turno			7	. 0		Pe	rioa	1st			coring TOT	1	
Best Scoring Run	6(2 <sup>nd</sup> 16:51)	10(1st 8	:55)	Paint	,,,,,		10	4	_	$\vdash$			1			-	
Lead Changes		0		Seco	nd Cha	nce	2	- 1	5	N	СТ	19	3	2	51		
Times Tied		1		Fast E	Breaks		9	- 3	3		VA	49	3		80	1	
		39:2		Benc			14	4	2	U	٧A	49	3	1	80		

### GAME 4 - VIRGINIA 62, TEXAS SOUTHERN 33



Official Basketball Box Score - Final Texas Southern at Virginia

Officials: Doug Shows, Trey Styons, Isaac Barneti Shooting By Period

Texas	Southern - 33	Re	cord: 0-	3													
			FG	3P	FT	Re	bou	nds	Fo	uls	TD		то	от.	Blo	cks	+/-
NO.	Name	Min	M-A	M-A	M-A	OR	DR	TOT	PF	FD	IP	AS	10	31	BS	BA	+/-
1	Kenny Hunter F	19:58	1-4	0-0	0-0	1	3	4	2	0	2	0	0	1	1	0	-11
2	Jahmar Young Jr. F	28:46	3-7	0-0	1-3	5	0	5	4	4	7	0	4	0	0	2	-21
3	PJ Henry G	24:22	3-10	1-3	0-0	1	1	2	1	0	7	1	3	1	0	2	-12
7	Deon Stroud G	18:53	1-4	0-1	2-2	0	3	3	0	3	4	0	3	4	0	1	-6
11	Jonathan Cisse G	21:18	2-5	1-2	1-2	0	1	1	1	2	6	1	1	0	0	2	-16
12	Zytarious Mortle	07:55	1-3	0-1	1-2	0	1	1	1	0	3	0	1	0	0	0	-9
32	Kehlin Farooq	16:46	1-3	1-3	0-0	1	2	3	4	2	3	0	1	1	0	1	-12
8	Shaqir O'Neal	19:10	0-1	0-1	1-2	0	1	1	0	2	1	0	0	0	2	0	-20
5	Jaylen Wysinger	15:39	0-4	0-2	0-0	0	3	3	1	0	0	1	5	0	0	2	-9
0	Kolby Granger	10:46	0-4	0-3	0-0	0	1	1	0	2	0	1	1	1	0	0	-12
4	Chris Craig	16:27	0-1	0-0	0-0	0	2	2	3	0	0	1	1	0	0	0	-17
Tean	n					5	3	8			0		0				
Tota	ls		12-46	3-16	6-11	13	21	34	17	15	33	5	20	8	3	10	-29
															_		

1 <sup>st</sup> FG%	5-24	20.8%
3PT%	2-9	22.2%
FT%	2-3	66.7%
2 <sup>nd</sup> FG%	7-22	31.8%
3PT%	1-7	14.3%
FT%	4-8	50%
GM FG%	12-46	26.1%
3PT%	3-16	18.8%
FT%	6-11	54.5%
Dead	Ball Rebo	unds: 2, 0

			-	cord: 4-											· ·	. ou.		J. 12
virgii	nia - 62		He	FG	3P	FT	Re	bou	nds	Fo	uls					Blo	cks	
NO.	Name		Min	M-A	M-A	M-A	OR	DR	тот	PF	FD	TP	AS	то	ST	BS	ВА	+/-
0	Blake Buchanan	F	22:00	1-2	0-0	3-5	2	2	4	2	3	5	0	1	1	3	0	6
1	Dante Harris	G	27:03	2-6	2-2	0-0	0	4	4	2	3	6	2	2	1	0	0	11
2	Reece Beekman	G	27:22	4-11	0-4	0-0	0	3	3	3	1	8	4	3	4	3	0	20
4	Andrew Rohde	G	28:34	2-5	1-1	1-2	0	3	3	0	1	6	3	3	1	0	1	21
13	Ryan Dunn	G	24:47	3-5	1-3	8-9	2	3	5	2	5	15	2	0	3	4	0	16
34	Jacob Groves		16:33	3-6	0-3	1-1	1	1	2	2	2	7	0	0	0	0	0	23
10	Taine Murray		20:52	1-2	1-2	1-2	0	3	3	1	1	4	0	2	0	0	0	27
35	Leon Bond III		20:09	4-7	0-0	0-0	1	2	3	2	0	8	1	0	3	0	0	18
22	Jordan Minor		07:04	1-3	0-0	0-0	3	0	3	1	0	2	1	0	0	0	2	1
24	Tristan How		02:48	0-1	0-1	0-0	0	0	0	0	0	0	0	0	0	0	0	1
42	Bryce Walker		02:48	0-0	0-0	1-2	0	1	1	0	1	1	0	0	0	0	0	1
Tear	n						1	2	3			0		0				
Tota	ls			21-48	5-16	15-21	10	24	34	15	17	62	13	11	13	10	3	29

Shooti	ng By Pe	eriod
1 <sup>st</sup> FG%	9-22	40.9%
3PT%	3-10	30.0%
FT%	5-7	71.4%
2 <sup>nd</sup> FG%	12-26	46.2%
3PT%	2-6	33.3%
FT%	10-14	71.4%
GM FG%	21-48	43.8%
3PT%	5-16	31.3%
FT%	15-21	71.4%
Dead	Ball Rebo	unds: 2, 0

							160	iiiiica	rouis.
	TSU	UVA	Points from	TOLL	UVA				
Biggest lead	0.(481.40.40)	31 (2 <sup>nd</sup> 2:23)			_	Period	by Pe	eriod S	coring
33	,	- \ - /	Turriovers	8	21		1st	2nd	TOT
Best Scoring Run	6(2 <sup>nd</sup> 17:21)	14(2 <sup>nd</sup> 7:07)	Paint	14	28				
Lead Changes		1	Second Chance	3	15	TSU	14	19	33
Times Tied		1	Fast Breaks	6	8	UVA	26	36	62
Time with Lead	00:21	37:04	Bench	7	22	UVA	26	36	62

#### GAME 5 - WISCONSIN 65, NO. 24 VIRGINIA 41



Official Basketball Box Score - Final Wisconsin at Virginia 11/20/23 Suncoast Credit Union Arena, Fort Myers, Fla. 2023-24 Men's Basketball

Officials: Ted Valentine, Lee Cassell, KB Burdett

Wisco	onsin - 65	Red	cord: 3-2	2														
			FG	3P	FT	Re	bou	nds	Fo	uls	TP	•	то	от.	Blo	cks	+/-	ï
NO.	Name	Min	M-A	M-A	M-A	OR	DR	тот	PF	FD	IP	AS	10	51	BS	BA	+/-	
5	Tyler Wahl F	25:32	4-13	0-0	1-2	7	3	10	1	1	9	2	0	1	0	3	8	il
22	Steven Crowl F	27:38	7-10	1-1	0-0	4	6	10	0	0	15	2	3	0	1	2	18	ıl
2	AJ Storr G	21:12	2-6	1-2	2-2	2	4	6	0	1	7	2	2	1	0	1	6	H
11	Max Klesmit G	30:46	4-7	1-3	0-0	0	3	3	1	3	9	1	1	0	0	0	14	П
23	Chucky Hepburn G	29:30	1-8	1-4	0-0	0	0	0	2	2	3	6	0	1	0	1	17	П
4	Kamari McGee	14:01	1-3	1-1	0-0	0	0	0	1	0	3	2	0	0	0	0	19	Ш
14	Carter Gilmore	13:25	2-2	0-0	0-0	1	3	4	0	0	4	0	1	0	0	0	16	П
25	John Blackwell	17:45	2-7	2-3	4-4	1	3	4	2	3	10	0	0	0	0	1	18	П
31	Nolan Winter	11:19	1-3	1-2	0-0	1	2	3	0	0	3	0	0	1	0	0	6	
3	Connor Essegian	04:17	1-3	0-2	0-0	0	2	2	0	0	2	0	0	0	0	0	-2	
10	Isaac Lindsey	01:03	0-0	0-0	0-0	1	0	1	0	0	0	0	0	0	0	0	0	
21	Chris Hodges	01:03	0-0	0-0	0-0	0	0	0	0	0	0	0	0	0	0	0	0	
35	Markus Ilver	01:03	0-0	0-0	0-0	0	0	0	0	0	0	0	0	0	0	0	0	
12	Luke Haertle	00:43	0-0	0-0	0-0	0	1	1	0	0	0	0	0	0	0	0	0	
15	Isaac Gard	00:43	0-0	0-0	0-0	0	0	0	0	0	0	0	0	0	0	0	0	
Tear	n					3	1	4			0		2					
Tota	ls		25-62	8-18	7-8	20	28	48	7	10	65	15	9	4	1	8	24	i
					. —	. –			. –			т	echr	nical	Foul	eN	ONE	

-			
. I		ng By Pe	eriod
1	1st FG%	10-33	30.3%
ı	3PT%	3-8	37.5%
1	FT%	5-6	83.3%
ı	2 <sup>nd</sup> FG%	15-29	51.7%
ŀ	3PT%	5-10	50.0%
1	FT%	2-2	100%
1	GM FG%	25-62	40.3%
1	3PT%	8-18	44.4%
1	FT%	7-8	87.5%
1	Dead	Ball Rebo	unds: 0, 0

														ecm	licai	rou	IS:.IV	ONE
Virgir	nia - 41		Rec	ord: 4-1														
				FG	3P	FT	Re	bou	nds	Fo	uls	TP	AS	τ0	ST	Blo	cks	,
NO.	Name		Min	M-A	M-A	M-A	OR	DR	тот	PF	FD	IP	AS	10	51	BS	BA	+/-
0	Blake Buchanan	F	14:29	0-2	0-0	0-0	2	1	3	1	1	0	0	1	0	2	1	-12
2	Reece Beekman	G	34:05	6-12	2-3	3-3	1	3	4	1	3	17	7	2	2	0	0	-23
4	Andrew Rohde	G	30:01	2-6	1-3	0-0	0	2	2	1	0	5	3	0	0	0	0	-16
11	Isaac McKneely	G	32:34	3-7	1-1	2-2	0	1	1	1	1	9	0	1	1	0	0	-9
13	Ryan Dunn	G	26:28	3-6	0-2	0-0	0	6	6	3	0	6	0	1	2	5	0	-5
1	Dante Harris		17:21	0-3	0-1	0-0	0	1	1	1	0	0	0	2	0	0	0	-21
22	Jordan Minor		04:55	0-0	0-0	0-0	0	0	0	1	1	0	0	0	0	0	0	-2
34	Jacob Groves		20:47	1-7	0-3	2-2	0	2	2	1	1	4	0	1	0	0	0	-14
35	Leon Bond III		13:21	0-1	0-0	0-0	0	0	0	0	0	0	0	0	0	1	0	-15
10	Taine Murray		05:59	0-2	0-1	0-0	0	0	0	0	0	0	0	0	0	0	0	-3
Tean	n						0	2	2			0		0				

_		Shoot	ing By Po	eriod
-	1 <sup>st</sup>	FG%	5-21	23.8%
2		3РТ%	2-7	28.6%
3		FT%	6-6	100%
6	2 <sup>nd</sup>	FG%	10-25	40.0%
)		3PT%	2-7	28.6%
5		FT%	1-1	100%
1	GM	FG%	15-46	32.6%
2		3PT%	4-14	28.6%
4		FT%	7-7	100.0%
5		Dead	Ball Rebo	ounds: 0,

15-46	4-14	7-7	3	18	21	10	7	41	10	8	5	8	1	-24	
									Т	echr	nical	Fou	ls::N	IONE	

	Wis	UVa
Biggest lead	24 (2 <sup>nd</sup> 3:21)	0 (1 <sup>st</sup> 20:00)
Best Scoring Run	11(2 <sup>nd</sup> 9:35)	5(1st 8:21)
Lead Changes	C	)
Times Tied	1	
Time with Lead	39:09	00:00

Points from	Wis	UVa	Period
Turnovers	10	13	
Paint	30	14	T
Second Chance	12	5	Wis
Fast Breaks	0	4	UVa
Bench	22	4	UVa

۷a	Period by Period Scoring											
3		1st	2nd	TOT								
4 5	Wis	28	37	65								
1	UVa	18	23	41								

#### GAME 6 - NO. 24 VIRGINIA 56, WEST VIRGINIA 54



Official Basketball Box Score - Final West Virginia at Virginia
11/22/23 Suncoast Credit Union Arena, Fort Myers, Fla.
2023-24 Men's Basketball

Officials: Brian Dorsey, Courtney Green, KB Burdett

West Virginia - 54 NO. Name 11 Quinn Slazinski 22 Josiah Harris 7 Jesse Edwards 2 Kobe Johnson 14 Seth Wilson 24 Pat Suemnick 19-51 7-21 9-13 12 29 41 13 14 54 12 16 3 2 3 -2 Totals

./-	Shoot	Shooting By Period										
	1st FG%	9-28	32.1%									
5	3PT%	1-9	11.1%									
11	FT%	4-5	80%									
1	2 <sup>nd</sup> FG%	10-23	43.5%									
4	3PT%	6-12	50.0%									
1	FT%	5-8	62.5%									
1	GM FG%	19-51	37.3%									
3	3PT%	7-21	33.3%									
Ī	FT%	9-13	69.2%									
2	Door	d Rall Rehr	ninde: 2 (									

Technical Fouls:Slazinski 2<sup>nd</sup>6:38

Virgir	nia - 56	Re	cord: 5-	1													
			FG	3P	FT	Re	bou	ınds	Fo	uls	TP	۸.	то	ет	Blo	cks	+/-
NO.	Name	Min	M-A	M-A	M-A	OR	DR	TOT	PF	FD	11	AS	10	31	BS	BA	+/-
0	Blake Buchanan	F 13:55	0-2	0-0	2-2	0	2	2	5	2	2	0	1	0	2	1	5
2	Reece Beekman	35:37	5-11	1-4	1-2	0	4	4	0	1	12	5	4	4	0	0	-1
4	Andrew Rohde	28:30	2-4	0-1	2-4	0	1	1	0	2	6	1	0	0	0	0	3
11	Isaac McKneely	35:39	2-9	2-5	2-2	0	5	5	1	2	8	2	2	1	0	1	10
13	Ryan Dunn	28:58	5-11	0-3	3-6	2	3	5	3	5	13	0	1	2	1	0	3
22	Jordan Minor	01:40	1-1	0-0	0-0	0	0	0	2	0	2	0	0	0	0	0	0
35	Leon Bond III	21:05	4-8	0-1	0-0	4	3	7	1	0	8	2	1	0	0	0	0
34	Jacob Groves	21:01	2-5	1-3	0-0	0	0	0	2	0	5	0	0	1	0	0	-9
1	Dante Harris	08:35	0-1	0-1	0-0	0	2	2	1	0	0	0	0	0	0	0	-2
10	Taine Murray	05:00	0-0	0-0	0-0	0	0	0	0	0	0	0	0	0	0	0	1
Tear	n	•				0	2	2			0		0				
Tota	ls		21-52	4-18	10-16	6	22	28	15	12	56	10	9	8	3	2	2
																	_

+/-		Shooting By Period										
	1 <sup>st</sup>	FG%	10-27	37.0%								
5		3PT%	3-11	27.3%								
-1		FT%	3-4	75%								
3	2 <sup>nd</sup>	FG%	11-25	44.0%								
10		зрт%	1-7	14.3%								
3		FT%	7-12	58.3%								
0	GM	FG%	21-52	40.4%								
0		3PT%	4-18	22.2%								
-9		FT%	10-16	62.5%								
-2		Dead	Ball Rebo	unds: 2, 0								
4												

Technical Fouls: McKneely 2<sup>nd</sup>6:38

E	WVU	UVa		wvu	UVa	Period	by Pe	eriod S	coring
Biggest lead	3 (1 <sup>st</sup> 13:52)	10 (2 <sup>nd</sup> 13:18)	Turnovers	4	18		1st		TOT
Best Scoring Run	9(2 <sup>nd</sup> 8:41)	6(2 <sup>nd</sup> 16:47)	Paint	16	24				
Lead Changes		16	Second Chance	8	7	wvu	23	31	54
Times Tied		11	Fast Breaks	8	4	UVa	26	30	56
Time with Lead	05:10	25:53	Bench	12	15	ova	20	30	36

#### GAME 7 - VIRGINIA 59, NO. 14 TEXAS A&M 47



Official Basketball Box Score - Final Texas A&M at Virginia

als: Roger Ayers, John Gaffney, James Breedin

Гехая	s A&M - 47	Re	cord: 6-	2													
			FG	3P	FT	Re	bou	nds	Fo	uls	TP	40	то	ст	Blo	cks	+/-
NO.	Name	Min	M-A	M-A	M-A	OR	DR	TOT	PF	FD	11-	AS	10	31	BS	BA	+/-
10	Wildens Leveque I	14:04	0-1	0-0	5-6	4	0	4	1	3	5	0	1	0	1	1	-17
15	Henry Coleman III	35:00	8-14	0-0	0-0	7	7	14	1	1	16	1	1	2	0	3	-10
0	Jace Carter C	29:26	3-8	1-4	0-0	0	3	3	0	0	7	0	1	0	0	2	-13
2	Hayden Hefner C	18:04	1-9	1-4	0-0	0	0	0	0	1	3	1	2	0	0	0	-4
4	Wade Taylor IV	35:42	2-10	1-6	4-6	0	4	4	3	5	9	4	5	0	0	1	-9
11	Andersson Garcia	27:52	1-1	0-0	0-0	1	4	5	2	0	2	1	2	2	0	0	6
5	Eli Lawrence	13:07	1-6	1-4	0-0	0	3	3	4	1	3	0	2	0	0	0	-1
13	Solomon Washington	16:17	1-4	0-3	0-0	1	2	3	0	0	2	0	0	2	0	1	-10
35	Manny Obaseki	08:36	0-3	0-2	0-0	0	0	0	1	0	0	0	1	0	0	0	-2
3	Bryce Lindsay	01:52	0-0	0-0	0-0	0	0	0	0	0	0	0	1	1	0	0	0
Tear	n					5	1	6			0		0				
Tota	ls		17-56	4-23	9-12	18	24	42	12	11	47	7	16	7	1	8	-12
						•						т	echi	nical	Fou	le::N	ONE

	3110011	ing by re	iiiou
1 <sup>st</sup>	FG%	10-27	37.0%
	зрт%	2-11	18.2%
	FT%	4-5	80%
2 <sup>nd</sup>	FG%	7-29	24.1%
	зрт%	2-12	16.7%
	FT%	5-7	71.4%
GM	FG%	17-56	30.4%
	3PT%	4-23	17.4%
	FT%	9-12	75.0%

ia - 59	Red	ord: 6-1														
		FG	3P	FT	Re	bou	nds	Fo	uls	TD	40	Τ0	ст	Blo	cks	+/-
Name	Min	M-A	M-A	M-A	OR	DR	TOT	PF	FD	11-	AS	10	31	BS	BA	+/-
Reece Beekman G	34:30	4-8	0-1	4-4	0	1	1	2	4	12	5	1	3	2	0	13
Andrew Rohde G	37:06	5-14	3-8	0-0	0	6	6	2	1	13	3	3	0	0	0	16
Isaac McKneely G	31:59	4-11	2-7	0-0	0	1	1	1	1	10	2	1	0	0	0	2
Ryan Dunn G	36:07	4-8	2-4	2-2	0	5	5	0	1	12	0	1	3	5	0	9
Jacob Groves G	31:30	5-8	2-4	0-0	1	3	4	2	2	12	3	0	0	0	0	12
Leon Bond III	07:41	0-2	0-0	0-0	0	0	0	0	1	0	0	0	1	0	1	1
Blake Buchanan	05:32	0-0	0-0	0-0	2	0	2	2	1	0	0	2	1	0	0	-2
Elijah Gertrude	07:37	0-1	0-1	0-0	0	1	1	1	1	0	0	0	0	1	0	-2
Jordan Minor	02:35	0-0	0-0	0-0	0	2	2	1	0	0	0	0	0	0	0	3
Taine Murray	05:23	0-1	0-0	0-0	0	1	1	0	0	0	1	0	0	0	0	8
1					4	3	7			0		2				
ls		22-53	9-25	6-6	7	23	30	11	12	59	14	10	8	8	1	12
	Name Reece Beekman G Andrew Rohde G Isaac McKneely G Ryan Dunn G Jacob Groves G Leon Bond III Blake Buchanan Elijah Gertrude Jordan Minor Taine Murray	Name         Min           Reece Beekman         G 34:30           Andrew Rohde         G 37:06           Isaac McKneely         G 31:59           Ryan Dunn         G 36:07           Jacob Groves         G 31:30           Leon Bond III         07:41           Blake Buchanan         05:32           Elijah Gertrude         07:37           Jordan Minor         02:35           Taine Murray         05:23	Name         Min         Kar           Reece Beekman         G 3430         4-8           Andrew Rohde         G 3706         5-14           Isaac McKneely         G 3159         4-11           Ryan Dunn         G 3607         4-8           Jacob Groves         G 31:30         5-8           Leon Bond III         07-41         0-2           Blake Buchanan         05:32         0-0           Izjiah Gertrude         07:37         0-1           Jordan Minor         02:35         0-0           Taine Murray         05:23         0-1	Name	Name	Name	Name         Min         FG         3 P         FT         Rebout           Reece Beekman         G 34:30         4-8         0-1         4-4         0 n         br         br           Andrew Rohde         G 37:06         5-14         3-8         0-0         0         6         5         5-14         3-8         0-0         0         6         6         5         5-14         3-8         0-0         0         6         6         5         6         1-4         0         0         6         6         5         6         1-4         0         0         0         6         6         6         3-13         9         4-11         2-2         0         0         0         6         6         3         6         6         3-13         9         4-11         2-2         0         5         8         2-4         0-2         0         1         3         3         8         0         0         0         0         0         1         3         3         9         8         2-4         0-2         0         0         0         0         0         0         0         0         0         0	Name         Min         FG         3 P         FT         Rebounds           Reece Beekman         G 34:30         4-8         0-1         4-4         0         1         3         1         1	Name	Name         Min         Factor (Max)         Recount (Max)         Factor (Max)         Recount (Max)         Factor (Max)         <	Name         Min         Max         BA         BA         BA         BA         BB         BB         BB         BC         POUS         PUIS         PUIS	Name	Name	Name	Name	Name

Shooti	ng By P	eriod
1 <sup>st</sup> FG%	11-26	42.3%
3PT%	5-11	45.5%
FT%	0-0	0%
2 <sup>nd</sup> FG%	11-27	40.7%
3PT%	4-14	28.6%
FT%	6-6	100%
GM FG%	22-53	41.5%
3PT%	9-25	36.0%
FT%	6-6	100.0%

# GAME 8 - VIRGINIA 84, SYRACUSE 62



Totals

Official Basketball Box Score - Fir Syracuse at Virginia

																			.,		, o., o
Syrac	use - 62		Re	cord: 5-	3 (0-1)																
				FG	3P	FT	Re	bou	nds	Fo	uls	TD	AS	τ0	СТ	Blo	cks	+/-	Shootii	ng By Pe	riod
NO.	Name		Min	M-A	M-A	M-A	OR	DR	TOT	PF	FD	IP	AS	10	51	BS	BA	+/-	1st FG%	8-22	36.4%
4	Chris Bell	Т	26:55	2-9	1-5	0-0	0	2	2	1	0	5	1	1	1	0	1	-4	3PT%	3-8	37.5%
10	Naheem McLeod	С	15:14	2-2	0-0	2-2	0	2	2	0	1	6	0	2	0	0	0	-13	FT%	5-8	62.5%
2	JJ Starling	G	32:27	6-12	2-3	2-2	0	0	0	2	2	16	2	2	1	0	1	-8	2 <sup>nd</sup> FG%	14-32	43.8%
3	Judah Mintz	G	26:51	2-8	0-2	1-2	1	1	2	1	3	5	1	1	0	0	1	-28	3PT%	2-12	16.7%
5	Justin Taylor	G	27:51	1-6	1-6	0-0	0	5	5	2	0	3	3	3	0	0	0	-10	FT%	8-11	72.7%
1	Maliq Brown		24:46	4-5	0-0	2-2	3	2	5	4	1	10	0	1	1	0	0	-9	GM FG%	22-54	40.7%
13	Benny Williams		17:07	1-4	0-1	4-8	0	2	2	3	4	6	1	0	2	2	1	-16	3PT%	5-20	25.0%
24	Quadir Copeland		22:48	3-5	0-0	2-3	4	2	6	1	2	8	2	3	1	0	0	-9	FT%	13-19	68.4%
0	Kyle Cuffe, Jr.		06:01	1-3	1-3	0-0	0	0	0	0	0	3	0	1	0	0	0	-13	Dead	Ball Rebo	unds: 3, 0
Tear	n						2	1	3			0		0							
Tota	ls			22-54	5-20	13-19	10	17	27	14	13	62	10	14	6	2	4	-22			
				•		•						•	-			_		0115			

											Τe	chn	ical	Fou	ls::N	ONE		
ia - 84	Re	cord: 7	1 (1-0)															
		FG	3P	FT	Re	bou	nds	Fo	uls	TD		τ0	от.	Blo	cks		Shooti	ng B
Name	Min	M-A	M-A	M-A	OR	DR	TOT	PF	FD	11-	АЗ	10	31	BS	BA	+/-	1st FG%	13-
Reece Beekman (	25:49	5-7	1-1	2-2	0	1	1	0	1	13	8	0	1	1	0	24	3PT%	4
Andrew Rohde C	30:54	4-8	2-4	0-0	0	3	3	0	0	10	4	1	1	0	0	23	FT%	7-
Isaac McKneely C	26:26	8-11	6-8	0-0	0	5	5	2	2	22	2	0	0	0	0	25	2 <sup>nd</sup> FG%	17-
Ryan Dunn (	21:56	2-4	0-2	0-0	1	3	4	3	0	4	2	0	2	2	0	21	3PT%	8-
Jacob Groves C	23:06	2-4	1-2	3-4	1	2	3	1	3	8	1	1	0	0	0	21	FT%	5-
Blake Buchanan	12:41	2-3	0-0	2-2	1	0	1	1	1	6	0	1	1	0	1	15	GM FG%	30-
Elijah Gertrude	18:04	2-5	0-1	2-2	0	1	1	1	2	6	1	3	2	1	0	4	3PT%	12-
Leon Bond III	18:04	2-7	0-0	2-2	2	4	6	2	1	6	2	2	0	0	0	1	FT%	12-
Taine Murray	11:58	2-3	2-3	1-2	1	1	2	0	3	7	0	1	1	0	0	-3	Dead	Ball
Jordan Minor	07:19	0-2	0-0	0-0	1	0	1	3	0	0	0	0	0	0	1	-11		
Bryce Walker	02:13	0-0	0-0	0-0	0	0	0	0	0	0	1	0	0	0	0	-4		
Tristan How	01:30	1-1	0-0	0-1	1	0	1	0	1	2	0	0	0	0	0	-6		
1					0	5	5			0		1						
s		30-55	12-21	12-15	8	25	33	13	14	84	21	10	8	4	2	22		
	Name Recce Beekman CAndrew Rohde Saac McKneely Ryan Dunn Jacch Groves Blake Buchanan Elijah Gertrude Leon Bond III Taline Murray Jordan Minor Bryce Walker Titistan How	Name         Min           Reece Beekman         G 25:49           Andrew Rohde         G 30:54           Saac McKneely         G 26:26           Ryan Dunn         G 21:56           Jaccb Groves         G 23:06           Blake Buchanan         12:41           Elijah Gertrude         18:04           Leon Bond III         18:04           Taine Murray         11:58           Jordan Minor         07:19           Bryce Walker         02:13           Tristan How         01:30	Name         Min         FG           Max         Max           Recce Beekman         G         25:49         5.7           Andrew Rohde         G         30:54         4.8           Saza McKneely         G         26:26         8-11           Ryan Dunn         G         21:56         2-4           Jaccb Groves         G         23:06         2-4           Blake Buchanan         12:41         2-3           Elijah Gertrude         18:04         2-5           Leon Bond III         18:04         2-7           Taine Murray         11:56         2-3           Jordan Minor         07:19         0-2           Bryce Walker         02:13         0-0           Tinistan How         01:30         1-1	Name	Name	Name	Name	Name	Name	Name         Min         FG         3P         FT         Rebounds         FP PF         PF           Recce Beekman         G         2549         5.7         1-1         2.2         0         1         1         0         1           Andrew Rohde         G         30.54         4-8         2.4         0.0         0         3         3         0         0         1         5         2         2           Ryan Dunn         G         21:56         2.4         0.2         0.0         1         3         4         3         0         2         1         3         1         3         1         3         1         3         1 <td>  Name</td> <td>Name         Min         Ms         Ms         FM         Rebounds         Founds         For Po         P         AS           Reace Beekman         G         2549         5-7         1-1         2-2         0 -1         1         0 1         0 1         3 1         3         0         10         13         8           Andrew Rohde         G         2656         8-11         6-8         0-0         0         5         5         2         2         1         1         0         1         3         8         30         0         10         0         1         3         4         3         0         1         0         1         3         4         3         0         1         0         1         3         4         3         0         1         3         4         2         0         0         0         2         3         1         3         4         2         0         0         1         3         4         2         0         0         2         1         1         1         6         0         0         2         2         1         1         1         6         0<!--</td--><td>  Name</td><td>  Name</td><td>  Name</td><td>  Name</td><td>Name         Min         FG         3P         FT         Rebounds         Fouls         TO         ST         Blocks         +-           Reace Beekman         G 2549         5-7         1-1         2-2         0 1         0         1         0         1         8         0         1         0         24           Andrew Rohde         G 2549         5-7         1-1         2-2         0         1         0         1         8         0         1         0         2         2         0         0         3         3         0         10         4         1         1         0         0         0         2         5         2         2         2         0         0         0         5         5         2         2         2         0         0         0         5         5         2         2         2         0         0         0         5         2         2         2         0         0         0         2         2         2         0         0         0         2         2         1         1         1         1         1         1         1         1         1</td><td>  Name</td></td>	Name	Name         Min         Ms         Ms         FM         Rebounds         Founds         For Po         P         AS           Reace Beekman         G         2549         5-7         1-1         2-2         0 -1         1         0 1         0 1         3 1         3         0         10         13         8           Andrew Rohde         G         2656         8-11         6-8         0-0         0         5         5         2         2         1         1         0         1         3         8         30         0         10         0         1         3         4         3         0         1         0         1         3         4         3         0         1         0         1         3         4         3         0         1         3         4         2         0         0         0         2         3         1         3         4         2         0         0         1         3         4         2         0         0         2         1         1         1         6         0         0         2         2         1         1         1         6         0 </td <td>  Name</td> <td>  Name</td> <td>  Name</td> <td>  Name</td> <td>Name         Min         FG         3P         FT         Rebounds         Fouls         TO         ST         Blocks         +-           Reace Beekman         G 2549         5-7         1-1         2-2         0 1         0         1         0         1         8         0         1         0         24           Andrew Rohde         G 2549         5-7         1-1         2-2         0         1         0         1         8         0         1         0         2         2         0         0         3         3         0         10         4         1         1         0         0         0         2         5         2         2         2         0         0         0         5         5         2         2         2         0         0         0         5         5         2         2         2         0         0         0         5         2         2         2         0         0         0         2         2         2         0         0         0         2         2         1         1         1         1         1         1         1         1         1</td> <td>  Name</td>	Name	Name	Name	Name	Name         Min         FG         3P         FT         Rebounds         Fouls         TO         ST         Blocks         +-           Reace Beekman         G 2549         5-7         1-1         2-2         0 1         0         1         0         1         8         0         1         0         24           Andrew Rohde         G 2549         5-7         1-1         2-2         0         1         0         1         8         0         1         0         2         2         0         0         3         3         0         10         4         1         1         0         0         0         2         5         2         2         2         0         0         0         5         5         2         2         2         0         0         0         5         5         2         2         2         0         0         0         5         2         2         2         0         0         0         2         2         2         0         0         0         2         2         1         1         1         1         1         1         1         1         1	Name

1 <sup>st</sup> F	G%	13-23	56.5%
3	PT%	4-9	44.4%
F	T%	7-8	87.5%
2 <sup>nd</sup> F	G%	17-32	53.1%
3	PT%	8-12	66.7%
F	T%	5-7	71.4%
GM F	G%	30-55	54.5%
3	PT%	12-21	57.1%
F	T%	12-15	80.0%

	TAM	UVA
Biggest lead	3 (1 <sup>st</sup> 5:08)	14 (2 <sup>nd</sup> 5:12)
Best Scoring Run	10(1 <sup>st</sup> 5:08)	10(2 <sup>nd</sup> 17:40)
Lead Changes		2
Times Tied		2
Time with Lead	05:10	32:49

			.,	-
Points from	TAM	UVA	Period by F	9
Turnovers	8	10	1st	t
Paint	24	20	<b></b> 00	
Second Chance	16	3	TAM 26	
Fast Breaks	3	3	UVA 27	
Bench	7	0	OVA 2/	

21 47 59 32

									rec	nnicai	Fours::
	SYR	UVA	1	Points from	CVD	UVA	1				
Biggest lead	5 (1 <sup>st</sup> 18:05)	33 (2 <sup>nd</sup> 7:33)		Turnovers	14	18		Perioa			coring
Best Scoring Run	10(2nd 4:10)	12/2nd 11.E1)	1	Paint	30	30			1st	2nd	TOT
Lead Changes	10(2 4.10)	0	ł	Second Chance		4		SYR	24	38	62
Times Tied		4	ł	Fast Breaks	6	11					
	05.40		ł		27	27		UVA	37	47	84
Time with Lead	05:49	31:56	ı	Bench	2/	27					

#### GAME 9 - VIRGINIA 77, NCCU 47



N.C. Central at Virginia

12/05/23 John Paul Jones Arena, Charlottesv Virginia vs NC Central Men's Basketball

Officials: Lamar Simpson, Joe Lindsay, Bart Lenox

N.C. (	Central - 47	Re	cord: 4-	6													
			FG	3P	FT	Re	bοι	ınds	Fo	uls	TP	AS	то	СТ	Blo	cks	+/-
NO.	Name	Min	M-A	M-A	M-A	OR	DR	TOT	PF	FD	IP	AS	10	31	BS	BA	+/-
12	Perry Smith Jr. F	37:28	6-8	0-1	0-0	1	5	6	2	0	12	0	1	0	2	0	-32
3	Terrence Crawford G	06:36	0-1	0-1	0-0	0	0	0	0	0	0	1	0	0	0	0	-5
30	Josh Smith G	29:39	3-12	1-3	3-5	1	3	4	1	4	10	2	4	0	0	2	-29
31	Cobey Harraway G	19:45	0-3	0-2	1-2	1	2	3	1	1	1	0	0	0	0	0	-18
35	Po'Boigh King G	31:35	2-13	0-3	0-0	1	4	5	1	2	4	2	1	2	0	2	-31
11	Keishon Porter	33:24	2-6	0-1	4-5	3	4	7	3	4	8	0	0	0	1	2	-25
5	Timmy Adedire	10:32	0-1	0-1	0-0	0	1	1	0	1	0	1	0	2	0	0	-9
1	Guy Fauntleroy	23:39	2-7	2-5	5-5	0	1	1	2	3	11	1	3	0	0	0	-10
2	Kye Dickson	04:50	0-0	0-0	1-4	0	3	3	1	2	1	1	0	1	0	0	7
22	Chris Daniels	02:32	0-0	0-0	0-0	0	0	0	0	0	0	0	0	0	0	0	2
Tear	n					0	0	0			0		0				
Tota	ls		15-51	3-17	14-21	7	23	30	11	17	47	8	9	5	3	6	-30
															_		0115

	Shooti	ng By Pe	riod
-	1st FG%	7-24	29.2%
2	3PT%	1-7	14.3%
5	FT%	2-2	100%
9	2 <sup>nd</sup> FG%	8-27	29.6%
8	3PT%	2-10	20.0%
1	FT%	12-19	63.2%
5	GM FG%	15-51	29.4%
9	3PT%	3-17	17.6%
0	FT%	14-21	66.7%
	Dead	Ball Rebo	unds: 2, 0

/irginia - 77	Rec	ord: 8-1	
			-

			FG	3P	FT	Re	bou	nds	Fo	uls	TP	۸.	то	ст	Blo	cks	+/-
NO.	Name	Min	M-A	M-A	M-A	OR	DR	TOT	PF	FD	11	AS	10	31	BS	BA	+/
2	Reece Beekman G	19:48	3-7	0-2	2-2	0	4	4	0	1	8	4	0	4	0	1	19
4	Andrew Rohde G	21:52	1-4	1-3	0-2	0	1	1	0	1	3	6	1	0	1	0	25
11	Isaac McKneely G	25:57	8-11	6-8	0-0	0	2	2	0	1	22	1	0	0	1	0	29
13	Ryan Dunn G	20:33	3-3	0-0	0-0	1	5	6	2	3	6	2	0	1	1	0	18
34	Jacob Groves G	13:29	1-3	0-2	0-0	0	1	1	2	0	2	2	0	0	0	0	12
0	Blake Buchanan	25:03	4-7	0-0	1-2	3	3	6	2	2	9	1	1	2	1	1	15
12	Elijah Gertrude	16:46	6-11	1-5	0-0	0	0	0	4	0	13	1	0	0	0	0	14
35	Leon Bond III	21:18	6-8	1-1	1-2	1	8	9	3	3	14	3	0	0	2	0	2
10	Taine Murray	16:43	0-0	0-0	0-0	0	4	4	2	0	0	1	1	0	0	0	6
22	Jordan Minor	11:41	0-4	0-0	0-0	0	3	3	2	0	0	2	2	0	0	1	-3
24	Tristan How	03:25	0-0	0-0	0-0	0	0	0	0	0	0	1	0	0	0	0	-3
42	Bryce Walker	03:25	0-1	0-0	0-0	0	0	0	0	0	0	0	0	0	0	0	-3
Tear	n					1	3	4			0		0				
Tota	ls		32-59	9-21	4-8	6	34	40	17	11	77	24	5	7	6	3	30

Sho	oting By P	eriod
1 <sup>st</sup> FG	% 17-29	58.6%
3P1	Γ% 7-15	46.7%
FT?	6 0-2	0%
2 <sup>nd</sup> FG	% 15-30	50.0%
3P1	T% 2-6	33.3%
FT?	6 4-6	66.7%
GM FG	% 32-59	54.2%
3P1	F% 9-21	42.9%
FT?	6 4-8	50.0%

	NCC	UVA				
Biggest lead	0 (1 <sup>st</sup> 20:00)	39 (2 <sup>nd</sup> 5:22)				
Best Scoring Run	6(2 <sup>nd</sup> 4:20)	12(1 <sup>st</sup> 5:25)				
Lead Changes		0				
Times Tied	0					
Time with Lead	00:00	38:52				

Points from	NCC	UVA	P
Turnovers	6	15	
Paint	22	32	Н
Second Chance	8	6	
Fast Breaks	10	22	
Bench	20	36	

۷A	Period	by Pe	eriod S	coring
15		1st	2nd	TOT
32 6	NCC	17	30	47
22 36	UVA	41	36	77

### GAME 10 - NO. 22 VIRGINIA 56, NORTHEASTERN 54



Official Basketball Box Score - Final

Northeastern at Virginia

12/16/23 John Paul Jones Arena, Charlottesville
#22 Virginia vs Northeastern Men's Basketball

Officials: Roger Ayers, Tony Henderson, Adam Flore

North	eastern - 54	Red	ord: 4-7	,													
			FG	3P	FT	Re	bou	nds	Fo	uls	TP	AS	т0	СТ	Blo	cks	+/-
NO.	Name	Min	M-A	M-A	M-A	OR	DR	TOT	PF	FD	IP	AS	10	31	BS	BA	+/-
33	Chris Doherty F	35:22	6-10	0-0	0-0	2	7	9	1	2	12	5	6	0	0	2	6
0	Joe Pridgen G	32:51	5-12	1-4	0-2	1	12	13	4	1	11	4	5	0	1	2	-5
1	Masai Troutman G	26:12	4-7	1-3	0-0	2	3	5	5	2	9	2	1	1	0	0	12
9	Luka Sakota G	28:04	3-9	1-7	0-0	0	0	0	0	2	7	4	0	1	0	0	4
13	Jared Turner G	31:54	3-7	3-7	0-0	0	2	2	3	2	9	0	1	0	0	0	7
4	Rashad King	14:02	0-1	0-1	0-0	0	1	1	1	0	0	1	0	1	1	0	-8
10	Harold Woods	22:27	2-4	0-1	0-1	1	1	2	1	1	4	1	1	0	0	0	-9
45	Collin Metcalf	02:38	0-0	0-0	0-0	0	0	0	2	0	0	1	2	0	0	0	-3
2	Glen McClintock	01:58	0-0	0-0	0-0	0	0	0	0	0	0	0	1	0	0	0	-6
21	Bryce Johnson	04:32	1-1	0-0	0-0	0	1	1	0	0	2	0	0	0	0	0	-8
Tear	eam 1 1 2 0 0																
Tota	ls		24-51	6-23	0-3	7	28	35	17	10	54	18	17	3	2	4	-2
												т	ochr	ical	Foul	le::Ni	ONE

,	Shooti	ng By Pe	eriod						
-	1st FG%	13-27	48.1%						
,	3PT%	4-13	30.8%						
5	FT%	0-3	0%						
2	2 <sup>nd</sup> FG%	11-24	45.8%						
	3PT%	2-10	20.0%						
'	FT%	0-0	0%						
3	GM FG%	24-51	47.1%						
9	3PT%	6-23	26.1%						
3	FT%	0-3	0.0%						
6	Dead Ball Rebounds: 1, 3								

Virgir	ia - 56		Re	cord: 9-	1													
				FG	3P	FT	Re	bou	ınds	Fo	uls	ΤP	46	то	СТ	Blo	cks	+/-
NO.	Name		Min	M-A	M-A	M-A	OR	DR	TOT	PF	FD	IP	AS	10	31	BS	ВА	+/-
2	Reece Beekman	G	33:45	9-18	0-2	3-4	2	4	6	1	3	21	5	1	2	0	0	-4
4	Andrew Rohde	G	31:28	0-5	0-3	0-1	0	2	2	1	1	0	6	0	0	0	0	-4
11	Isaac McKneely	G	36:44	3-12	2-6	0-0	1	3	4	2	2	8	0	1	2	0	1	-5
13	Ryan Dunn	G	28:45	2-5	0-1	1-2	1	3	4	1	2	5	1	2	0	2	1	-7
34	Jacob Groves	G	21:32	3-5	0-2	2-2	0	1	1	3	2	8	0	1	0	1	0	15
0	Blake Buchanan		16:05	1-1	0-0	1-4	1	0	1	0	2	3	1	0	2	0	0	-16
35	Leon Bond III		13:38	3-4	0-0	0-0	0	1	1	1	0	6	0	0	0	0	0	12
12	Elijah Gertrude		14:47	1-3	0-0	3-5	0	5	5	1	4	5	0	0	2	1	0	12
10	Taine Murray		03:16	0-0	0-0	0-0	0	0	0	0	1	0	0	0	0	0	0	7
Tear	Feam 1 3 4 0 0																	
Tota	ls			22-53	2-14	10-18	6	22	28	10	17	56	13	5	8	4	2	2
	Technical Fouls::NONE																	

+/-	Shootii	ng By Period							
+/-	1st FG%	10-26	38.5%						
-4	3PT%	0-3	0.0%						
-4	FT%	4-9	44.4%						
-5	2 <sup>nd</sup> FG%	12-27	44.4%						
-7	3PT%	2-11	18.2%						
15	FT%	6-9	66.7%						
16	GM FG%	22-53	41.5%						
12	3PT%	2-14	14.3%						
12	FT%	10-18	55.6%						
7	Dead	Ball Rebo	unds: 2, 0						

	NUH	UVA				
Biggest lead	13 (2 <sup>nd</sup> 17:56)	3 (2 <sup>nd</sup> 5:43)				
Best Scoring Run	9(1 <sup>st</sup> 1:34)	11(1 <sup>st</sup> 4:32)				
Lead Changes	7					
Times Tied	5					
Time with Lead	32:15	04:02				

Points from	NUH	UVA	Period	by Pe	eriod S	coring
Turnovers	10	19		1st	2nd	TOT
Paint	32	32	NUH	30	24	54
Second Chance	4	6	NUH	30	24	54
Fast Breaks	6	5	UVA	24	32	56
Bench	6	14	UVA	24	32	36

#### GAME 11 - NO. 23 MEMPHIS 77, NO. 22 VIRGINIA 54



Official Basketball Box Score - Final Virginia at Memphis

50.0% 33.3% 60%

60% 30.0% 10.0% 60% 39.3% 21.1% 60.0%

46.4% 45.5% 87.5% 48.3% 33.3% 77.8% 47.4% 39.1% 82.4%

	FG	3P	FT	Re	bou	ınds	Fo	uls	TD	40	то	СТ	Blo	cks	+/-
Min	M-A	M-A	M-A	OR	DR	TOT	PF	FD	11-	AS	10	31	BS	BA	+/-
33:08	5-8	2-3	1-1	0	5	5	2	2	13	4	5	1	0	0	-22
22:21	0-5	0-4	0-0	0	2	2	3	1	0	4	1	1	0	0	-27
32:05	1-8	0-5	4-4	0	1	1	1	3	6	2	4	0	0	0	-15
26:20	5-14	0-1	1-3	8	3	11	2	3	11	0	1	2	2	1	-22
25:45	5-7	2-3	0-0	0	3	3	2	1	12	0	0	2	0	0	-10
21:41	3-5	0-0	0-0	1	0	1	0	2	6	0	1	0	0	0	-4
06:00	0-1	0-0	0-0	0	2	2	2	0	0	1	1	0	0	0	-6
11:22	2-5	0-1	0-1	0	1	1	2	1	4	0	3	2	0	0	-4
18:00	0-2	0-2	0-0	0	2	2	2	0	0	3	1	0	0	1	-1
03:18	1-1	0-0	0-1	1	1	2	0	1	2	0	0	0	0	0	-4
	33:08 22:21 32:05 26:20 25:45 21:41 06:00 11:22 18:00	Min         M-A           33:08         5-8           22:21         0-5           32:05         1-8           26:20         5-14           25:45         5-7           21:41         3-5           06:00         0-1           11:22         2-5           18:00         0-2	Min         M-A         M-A           33:08         5-8         2-3           22:21         0-5         0-4           32:05         1-8         0-5           26:20         5-14         0-1           25:45         5-7         2-3           21:41         3-5         0-0           06:00         0-1         0-0           11:22         2-5         0-1           18:00         0-2         0-2	Min         M-A         M-A         M-A           33:08         5-8         2-3         1-1           22:21         0-5         0-4         0-0           32:05         1-8         0-5         4-4           26:20         5-14         0-1         1-3           25:45         5-7         -23         0-0           06:00         0-1         0-0         0-0           11:22         2-5         0-1         0-1           11:22         2-5         0-1         0-1           18:00         0-2         0-2         0-2	Min         M-A         M-A         M-A         OR           33:08         5-8         2-3         1-1         10           22:21         0-5         0-4         0-0         0           32:05         1-8         0-5         4-4         0           26:20         5-14         0-1         1-3         0-0         0           25:45         5-7         2-3         0-0         0         0           11:41         3-5         0-0         0-0         0         1           10:00         0-1         0-0         0-0         0         1           11:22         2-5         0-1         0-1         0         0           10:00         0-2         0-2         0-0         0         0	Min         bs.4         bs.4         los         los           3308         58         23         11         0         5           2221         15         64         0         0         2           32:05         1.8         0.5         44         0         1           26:20         5-14         0.1         1.3         8         3           2545         5.7         2.3         0.0         0         3         3           1441         3.5         0.0         0         0         0         0         0           1500         2.5         0.1         0.1         0.1         0         0         1           1122         2.5         0.1         0.1         0.1         0         0         0         2	Min         M-A         M-A         OR         DR         TOT           330.8         58-8         23         1.1         0         5         5           2221         0.5         0.4         0.0         0         2         5           32:05         1.8         0.5         4.4         0         1         1           26:20         5-14         0.1         1.3         8         1         1           254:5         5.7         2.3         0.0         0         3         3         1           254:4         3.5         0.0         0.0         0         3         3         1           06:00         0.1         0.0         0.0         0         2         2         2           11:22         2.5         0.1         0.1         0         1         2         2           11:22         2.5         0.1         0.1         0         1         2         2           11:22         0.2         0.2         0.0         0         2         2         2	Min	Min	Min   Ms.   Ms.   Ms.   Ms.   Ms.   T.   F.   F.   F.   Ms.	Min   M-A   M-A	Min	Min	Min	Min

г	Blo	cks	+/-			Shootii	ng By P
١	BS	BA	+/-		1 <sup>st</sup>	FG%	13-26
	0	0	-22			зрт%	3-9
	0	0	-27			FT%	3-5
	0	0	-15		2 <sup>nd</sup>	FG%	9-30
	2	1	-22			3PT%	1-10
	0	0	-10			FT%	3-5
	0	0	-4		GM	FG%	22-56
	0	0	-6			зрт%	4-19
	0	0	-4			FT%	6-10
	0	1	-1	١.		Dead	Ball Reb
	0	0	-4				

CAME	12.	- VIRGINIA	7 <b>a</b>	MORGAN	STATE	$\Lambda \Lambda$

NC44

Official Basketball Box Score ... Morgan St. at Virginia 2/27/23 John Paul Jones Arena, Charlotte Virginia vs Morgan State Men's Basketb

26.1% 33.3% 60% 42.9% 44.4% 60% 34.1% 41.7% 60.0%

1st FG% 6-23 3PT% 1-3 FT% 3-5 2nd FG% 9-21

3PT% FT% M FG% 4-9 6-10 15-44 5-12

Virgir	nia - 54	Red	cord: 9-2	2													
			FG	3P	FT	Re	bou	ınds	Fo	uls	TP	40	то	ет	Blo	cks	+/-
NO.	Name	Min	M-A	M-A	M-A	OR	DR	TOT	PF	FD	11-	АЗ	10	31	BS	BA	+/-
2	Reece Beekman G	33:08	5-8	2-3	1-1	0	5	5	2	2	13	4	5	1	0	0	-22
4	Andrew Rohde G	22:21	0-5	0-4	0-0	0	2	2	3	1	0	4	1	1	0	0	-27
11	Isaac McKneely G	32:05	1-8	0-5	4-4	0	1	1	1	3	6	2	4	0	0	0	-15
13	Ryan Dunn G	26:20	5-14	0-1	1-3	8	3	11	2	3	11	0	1	2	2	1	-22
34	Jacob Groves G	25:45	5-7	2-3	0-0	0	3	3	2	1	12	0	0	2	0	0	-10
35	Leon Bond III	21:41	3-5	0-0	0-0	1	0	1	0	2	6	0	1	0	0	0	-4
0	Blake Buchanan	06:00	0-1	0-0	0-0	0	2	2	2	0	0	1	1	0	0	0	-6
12	Elijah Gertrude	11:22	2-5	0-1	0-1	0	1	1	2	1	4	0	3	2	0	0	-4
10	Taine Murray	18:00	0-2	0-2	0-0	0	2	2	2	0	0	3	1	0	0	1	-1
22	Jordan Minor	03:18	1-1	0-0	0-1	1	1	2	0	1	2	0	0	0	0	0	-4

			FG	3F	FI	ne	DOU	iiius	FU	uis	TD	AS	TO	CT	DIU	CKS	+/-
NO.	Name	Min	M-A	M-A	M-A	OR	DR	TOT	PF	FD		~3	.0	٥,	BS	BA	T/=
2	Reece Beekman G	33:08	5-8	2-3	1-1	0	5	5	2	2	13	4	5	1	0	0	-22
4	Andrew Rohde G	22:21	0-5	0-4	0-0	0	2	2	3	1	0	4	1	1	0	0	-27
11	Isaac McKneely G	32:05	1-8	0-5	4-4	0	1	1	1	3	6	2	4	0	0	0	-15
13	Ryan Dunn G	26:20	5-14	0-1	1-3	8	3	11	2	3	11	0	1	2	2	1	-22
34	Jacob Groves G	25:45	5-7	2-3	0-0	0	3	3	2	1	12	0	0	2	0	0	-10
35	Leon Bond III	21:41	3-5	0-0	0-0	1	0	1	0	2	6	0	1	0	0	0	-4
0	Blake Buchanan	06:00	0-1	0-0	0-0	0	2	2	2	0	0	1	1	0	0	0	-6
12	Elijah Gertrude	11:22	2-5	0-1	0-1	0	1	1	2	1	4	0	3	2	0	0	-4
10	Taine Murray	18:00	0-2	0-2	0-0	0	2	2	2	0	0	3	1	0	0	1	-1
22	Jordan Minor	03:18	1-1	0-0	0-1	1	1	2	0	1	2	0	0	0	0	0	-4
Tear	n					1	1	2			0		1				
Tota	ls		22-56	4-19	6-10	11	21	32	16	14	54	14	18	8	2	2	-23
				•	•							-			F	I = N I	ONE

0		1					
54	14	18	8	2	2	-23	
	Т	echr	nical	Fou	ls::N	ONE	
				RI	neke		

77

													Te	chn	ical	Foul	s::N	DNE
Mem	ohis - 77		Re	cord: 9-	2													
				FG	3P	FT	Re	bou	ınds	Fo	uls	TP	AS	то	ст	Blo	cks	+/-
NO.	Name		Min	M-A	M-A	M-A	OR	DR	TOT	PF	FD	11-	АЗ	10	31	BS	BA	+/-
2	Nick Jourdain	F	21:30	1-3	0-1	0-0	0	2	2	3	2	2	2	0	3	0	0	8
8	David Jones	F	28:07	8-15	2-3	8-8	0	4	4	1	4	26	2	2	1	1	1	25
23	Malcolm Dandridge	С	21:04	3-4	0-0	3-5	2	6	8	2	4	9	2	1	3	0	0	26
10	Jaykwon Walton	G	26:24	3-8	0-3	0-0	2	3	5	1	2	6	1	2	2	0	0	18
11	Jahvon Quinerly	G	31:57	3-7	3-6	0-0	0	4	4	2	1	9	5	3	2	0	0	24
4	Ashton Hardaway		07:06	2-3	2-3	0-0	0	1	1	0	0	6	0	1	0	0	0	-4
9	Caleb Mills		25:59	4-7	2-3	1-2	0	0	0	3	2	11	0	1	2	1	0	14
1	Jayhlon Young		17:44	1-5	0-1	0-0	1	2	3	2	0	2	0	0	1	0	1	3
25	Jayden Hardaway		14:30	1-3	0-2	2-2	0	1	1	0	1	4	0	1	0	0	0	-2
5	Carl Cherenfant		02:19	0-0	0-0	0-0	0	0	0	0	0	0	0	0	1	0	0	1
0	Jonathan Pierre		01:40	0-1	0-1	0-0	0	0	0	0	0	0	0	0	0	0	0	1
30	JJ Taylor		01:40	0-0	0-0	0-0	0	1	1	0	0	0	0	0	0	0	0	1
Tear	n						1	2	3			2		1				
Tota	ls			27-57	9-23	14-17	6	26	32	14	16	77	12	12	15	2	2	23
													Te	chn	leni	Foul	eN/	ONE

UVA MEM

Re	bou	nds	Fo	uls	TP	40	то	ст	Blo	cks	+/-			ng By Pe	rio
R	DR	TOT	PF	FD	11-	AS	10	31	BS	BA	+/-	1 <sup>st</sup>	FG%	13-28	
0	2	2	3	2	2	2	0	3	0	0	8		3PT%	5-11	
0	4	4	1	4	26	2	2	1	1	1	25		FT%	7-8	
2	6	8	2	4	9	2	1	3	0	0	26	2 <sup>nd</sup>	FG%	14-29	
2	3	5	1	2	6	1	2	2	0	0	18		3PT%	4-12	
0	4	4	2	1	9	5	3	2	0	0	24		FT%	7-9	
0	1	1	0	0	6	0	1	0	0	0	-4	GM	FG%	27-57	
0	0	0	3	2	11	0	1	2	1	0	14		3PT%	9-23	
1	2	3	2	0	2	0	0	1	0	1	3		FT%	14-17	
0	1	1	0	1	4	0	1	0	0	0	-2		Dead	Ball Rebo	ur
0	0	0	0	0	0	0	0	1	0	0	1				
0	0	0	0	0	0	0	0	0	0	0	1				
0	1	1	0	0	0	0	0	0	0	0	1				
1	2	3			2		1								
ŝ	26	32	14	16	77	12	12	15	2	2	23				

Morg	an St 44		Re	cord: 4-	11								
				FG	3P	FT	Re	bou	nds	Fo	uls	ΤP	Ī
NO.	Name		Min	M-A	M-A	M-A	OR	DR	TOT	PF	FD	IP	
13	Trent Edwards	F	32:24	3-4	0-1	2-3	3	2	5	3	2	8	
24	Allen Udemadu	F	25:14	0-1	0-0	0-0	1	5	6	1	1	0	
0	Kamron Hobbs	G	36:39	5-11	2-4	1-2	1	1	2	1	1	13	
3	Rob Lawson	G	37:43	4-16	2-2	4-6	1	3	4	1	3	14	
11	Amahrie Simpkins	G	31:30	1-6	0-2	2-4	0	6	6	3	2	4	
21	Christian Oliver		25:00	2-5	1-2	0-0	1	3	4	0	0	5	
15	Marvin Brimage		11:30	0-1	0-1	0-0	0	2	2	1	0	0	
Tear	n						з	1	4			0	
Tota	ils			15-44	5-12	9-15	10	23	33	10	9	44	

				FG	3P	FT	Reb	oun	ıds	Fοι	ıls	ΤP	AS	т.	ST	Blo	cks	+/-	Shooti	ng By
NO.	Name		Min	M-A	M-A	M-A	OR E	OR 1	тот	PF	FD	IP	AS	10	51	BS	BA	+/-	1st FG%	6-23
13	Trent Edwards	F	32:24	3-4	0-1	2-3	3	2	5	3	2	8	0	1	0	0	0	-21	3PT%	1-3
24	Allen Udemadu	F	25:14	0-1	0-0	0-0	1	5	6	1	1	0	0	6	0	0	1	-14	FT%	3-5
0	Kamron Hobbs	G	36:39	5-11	2-4	1-2	1	1	2	1	1	13	1	3	1	0	0	-32	2 <sup>nd</sup> FG%	9-21
3	Rob Lawson	G	37:43	4-16	2-2	4-6	1	3	4	1	3	14	4	3	0	0	6	-31	3PT%	4-9
11	Amahrie Simpkins	G	31:30	1-6	0-2	2-4	0	6	6	3	2	4	0	3	2	0	0	-37	FT%	6-10
21	Christian Oliver		25:00	2-5	1-2	0-0	1 :	3	4	0	0	5	0	2	1	2	0	-20	GM FG%	15-4
15	Marvin Brimage		11:30	0-1	0-1	0-0	0	2	2	1	0	0	0	0	0	0	0	-20	3PT%	5-12
Tear	n						3	1	4			0		1					FT%	9-15
Tota	ıls			15-44	5-12	9-15	10 2	23	33	10	9	44	5	19	4	2	7	-35	Dead	Ball Re
													T	echr	ical	Fou	ls::N	ONE		
			-	cord: 10	-2															
/irai	nia - 79																			
/irgi	nia - 79		He	FG	3P	FT	Re	bou	nds	Fo	uls		١			Blo	ocks		Shooti	ng By
	Name		Min			FT M-A			nds тот		uls FD	TP	AS	то	ST	Blo	DCKS BA	+/-	Shootii 1 <sup>st</sup> FG%	
		G		FG	3P							<b>TP</b>	<b>AS</b>	<b>TO</b>	ST 1			+/- 19		18-3
NO.	Name	G G	Min 29:40	FG M-A	3P M-A	M-A	OR	DR	тот	PF	FD				_	BS	ВА		1 <sup>st</sup> FG%	18-3
NO.	Name Reece Beekman	-	Min 29:40	FG M-A 8-12	3P M-A 1-3	M-A 0-1	OR O	DR 2	тот	PF 0	FD 1	17	7	1	1	BS 2	<b>BA</b>	19	1 <sup>st</sup> FG% 3PT%	18-3- 5-11
NO. 2 4	Name Reece Beekman Andrew Rohde	G	Min 29:40 30:36 25:15	FG M-A 8-12 4-8	3P M-A 1-3 2-5	M-A 0-1 0-0	0 0	DR 2 5	тот 2 5	PF 0 0	1 0	17	7	1	1	2 0	0 0	19 34	1 <sup>st</sup> FG% 3PT% FT%	18-3 5-11 2-6 14-3
NO. 2 4 11	Name Reece Beekman Andrew Rohde Isaac McKneely	G	Min 29:40 30:36 25:15	FG M-A 8-12 4-8 2-7	3P M-A 1-3 2-5 2-6	M-A 0-1 0-0 0-0	OR 0 0 0	DR 2 5 2	тот 2 5 2	PF 0 0 0	1 0 0	17 10 6	7 4 4	1 1 0	1 3 2	2 0 0	0 0 0	19 34 18	1 <sup>st</sup> FG% 3PT% FT% 2 <sup>nd</sup> FG%	18-3 5-11 2-6 14-3
NO. 2 4 11 13	Name Reece Beekman Andrew Rohde Isaac McKneely Ryan Dunn	G G	Min 29:40 30:36 25:15 24:23	FG M-A 8-12 4-8 2-7 3-9	3P M-A 1-3 2-5 2-6 0-0	M-A 0-1 0-0 0-0 2-6	OR 0 0 0 5	DR 2 5 2 5	тот 2 5 2	PF 0 0 0 0 2	1 0 0 5	17 10 6 8	7 4 4 0	1 1 0 1	1 3 2 2	2 0 0 1	0 0 0 1	19 34 18 14	1 <sup>st</sup> FG% 3PT% FT% 2 <sup>nd</sup> FG% 3PT%	18-3 5-11 2-6 14-3 5-12 3-5
NO. 2 4 11 13 34	Name Reece Beekman Andrew Rohde Isaac McKneely Ryan Dunn Jacob Groves	G G	Min 29:40 30:36 25:15 24:23 14:36	FG M-A 8-12 4-8 2-7 3-9 3-6	3P M-A 1-3 2-5 2-6 0-0 3-4	M-A 0-1 0-0 0-0 2-6 1-2	OR 0 0 5 1	DR 2 5 2 5 0	тот 2 5 2 10 1	PF 0 0 0 2 2 2	1 0 0 5	17 10 6 8	7 4 4 0	1 1 0 1 0	1 3 2 2 2	2 0 0 1	0 0 0 1	19 34 18 14 5	1 <sup>st</sup> FG% 3PT% FT% 2 <sup>nd</sup> FG% 3PT% FT%	18-3 5-11 2-6 14-3 5-12 3-5 32-6
NO. 2 4 11 13 34 0	Name Reece Beekman Andrew Rohde Isaac McKneely Ryan Dunn Jacob Groves Blake Buchanan	G G	Min 29:40 30:36 25:15 24:23 14:36 13:06	FG M-A 8-12 4-8 2-7 3-9 3-6 0-3	3P M-A 1-3 2-5 2-6 0-0 3-4 0-0	M-A 0-1 0-0 0-0 2-6 1-2 0-0	OR 0 0 0 5 1 3	DR 2 5 2 5 0	5 2 10 1 5	PF 0 0 0 2 2 2	FD 1 0 0 5 1 1	17 10 6 8 10 0	7 4 4 0 0	1 1 0 1 0	1 3 2 2 2	2 0 0 1 0	0 0 0 1 0	19 34 18 14 5	1 <sup>st</sup> FG% 3PT% FT% 2 <sup>nd</sup> FG% 3PT% FT% GM FG%	18-3 5-11 2-6 14-3 5-12 3-5 32-6 10-2
NO. 2 4 11 13 34 0 10	Name Reece Beekman Andrew Rohde Isaac McKneely Ryan Dunn Jacob Groves Blake Buchanan Taine Murray	G G	Min 29:40 30:36 25:15 24:23 14:36 13:06 16:27	FG M-A 8-12 4-8 2-7 3-9 3-6 0-3 1-4	3P M-A 1-3 2-5 2-6 0-0 3-4 0-0 1-4	M-A 0-1 0-0 0-0 2-6 1-2 0-0 0-0	0 0 0 0 5 1 3	DR 2 5 2 5 0 2 1	TOT 2 5 2 10 1 5 1	PF 0 0 0 2 2 1 1	1 0 0 5 1 1 0	17 10 6 8 10 0 3	7 4 4 0 0 1 2	1 1 0 1 0 1	1 3 2 2 2	2 0 0 1 0 1	0 0 0 1 0	19 34 18 14 5 13	1 <sup>st</sup> FG% 3PT% FT% 2 <sup>nd</sup> FG% 3PT% FT% GM FG% 3PT% FT%	18-3 5-11 2-6 14-3 5-12 3-5 32-6 10-2 5-11
NO. 2 4 11 13 34 0 10 35	Name Reece Beekman Andrew Rohde Isaac McKneely Ryan Dunn Jacob Groves Blake Buchanan Taine Murray Leon Bond III	G G	Min 29:40 30:36 25:15 24:23 14:36 13:06 16:27 18:42	FG M-A 8-12 4-8 2-7 3-9 3-6 0-3 1-4 4-9	3P M-A 1-3 2-5 2-6 0-0 3-4 0-0 1-4 0-0	M-A 0-1 0-0 0-0 2-6 1-2 0-0 0-0 2-2	0 0 0 5 1 3 0 2	DR 2 5 2 5 0 2 1 5	2 5 2 10 1 5 1 7	PF 0 0 0 2 2 1 1 1 1	FD 1 0 0 5 1 1 0 1	17 10 6 8 10 0 3	7 4 4 0 0 1 2	1 1 0 1 0 1 0	1 3 2 2 2	2 0 0 1 0 1 0 1	0 0 0 1 0 0 0	19 34 18 14 5 13 14 22	1 <sup>st</sup> FG% 3PT% FT% 2 <sup>nd</sup> FG% 3PT% FT% GM FG% 3PT% FT%	18-3 5-11 2-6 14-3 5-12 3-5 32-6 10-2 5-11
NO. 2 4 11 13 34 0 10 35 22	Name Reece Beekman Andrew Rohde Isaac McKneely Ryan Dunn Jacob Groves Blake Buchanan Taine Murray Leon Bond III Jordan Minor	G G	Min 29:40 30:36 25:15 24:23 14:36 13:06 16:27 18:42 11:49	FG M-A 8-12 4-8 2-7 3-9 3-6 0-3 1-4 4-9 3-5	3P M-A 1-3 2-5 2-6 0-0 3-4 0-0 1-4 0-0 0-0	M-A 0-1 0-0 0-0 2-6 1-2 0-0 0-0 2-2 0-0	OR 0 0 0 5 1 3 0 2 2	DR 2 5 0 2 1 5 0	TOT 2 5 2 10 1 5 1 7 2	PF 0 0 0 2 2 1 1 1 0	FD 1 0 0 5 1 1 0 1 1 1	17 10 6 8 10 0 3 10 6	7 4 4 0 0 1 2	1 1 0 1 0 1 0 0	1 3 2 2 2 0 1 1	2 0 0 1 0 1 0 1 0	0 0 0 1 0 0 0 1 0	19 34 18 14 5 13 14 22 18	1 <sup>st</sup> FG% 3PT% FT% 2 <sup>nd</sup> FG% 3PT% FT% GM FG% 3PT% FT%	18-3 5-11 2-6 14-3 5-12 3-5 32-6 10-2 5-11
NO. 2 4 11 13 34 0 10 35 22 12	Name Reece Beekman Andrew Rohde Isaac McKneely Ryan Dunn Jacob Groves Blake Buchanan Taine Murray Leon Bond III Jordan Minor Elijah Gertrude	G G	Min 29:40 30:36 25:15 24:23 14:36 13:06 16:27 18:42 11:49 12:52	FG M-A 8-12 4-8 2-7 3-9 3-6 0-3 1-4 4-9 3-5 2-3	3P M-A 1-3 2-5 2-6 0-0 3-4 0-0 1-4 0-0 0-0	M-A 0-1 0-0 0-0 2-6 1-2 0-0 0-0 2-2 0-0 0-0	OR 0 0 0 5 1 3 0 2 2 1	DR 2 5 0 2 1 5 0 0	TOT 2 5 2 10 1 5 1 7 2 1	PF 0 0 0 2 2 1 1 1 0 2	FD 1 0 0 5 1 1 0 1 1 0 0	17 10 6 8 10 0 3 10 6 4	7 4 4 0 0 1 2 2 1	1 1 0 1 0 1 0 0 1 0	1 3 2 2 2 0 1 1 1 0	8S 2 0 0 1 0 1 0 1 0 2	BA 0 0 0 1 0 0 0 1 0 0 0 0 0 0 0 0 0 0 0	19 34 18 14 5 13 14 22 18 8	1 <sup>st</sup> FG% 3PT% FT% 2 <sup>nd</sup> FG% 3PT% FT% GM FG% 3PT% FT%	18-3- 5-11 2-6 14-3- 5-12
NO. 2 4 11 13 34 0 10 35 22 12 24	Name Reece Beekman Andrew Rohde Isaac McKneely Ryan Dunn Jacob Groves Blake Buchanan Taine Murray Leon Bond III Jordan Minor Elijah Gertrude Tristan How Bryce Walker	G G	Min 29:40 30:36 25:15 24:23 14:36 13:06 16:27 18:42 11:49 12:52 01:17	FG M-A 8-12 4-8 2-7 3-9 3-6 0-3 1-4 4-9 3-5 2-3 1-1	3P M-A 1-3 2-5 2-6 0-0 3-4 0-0 1-4 0-0 0-0 0-0	M-A 0-1 0-0 0-0 2-6 1-2 0-0 0-0 2-2 0-0 0-0 0-0	OR 0 0 0 5 1 3 0 2 2 1 0	DR 2 5 2 5 0 2 1 5 0 0 0	TOT 2 5 2 10 1 5 1 7 2 1 0	PF 0 0 0 2 2 1 1 1 0 2 0	FD 1 0 0 5 1 1 0 0 1 1 0 0 0	17 10 6 8 10 0 3 10 6 4 2	7 4 4 0 0 1 2 2 1 1 0	1 0 1 0 1 0 0 1 0 0	1 3 2 2 2 0 1 1 1 0 0	BS 2 0 0 1 0 1 0 1 0 2 0	BA 0 0 0 0 1 0 0 0 0 0 0 0 0 0 0 0 0 0 0	19 34 18 14 5 13 14 22 18 8 5	1 <sup>st</sup> FG% 3PT% FT% 2 <sup>nd</sup> FG% 3PT% FT% GM FG% 3PT% FT%	18-3 5-11 2-6 14-3 5-12 3-5 32-6 10-2 5-11

	1 <sup>st</sup>	FG%	18-34	52.9%
Э		3PT%	5-11	45.5%
1		FT%	2-6	33.3%
3	2 <sup>nd</sup>	FG%	14-34	41.2%
1		зрт%	5-12	41.7%
		FT%	3-5	60%
3	GM	FG%	32-68	47.1%
1	П	3PT%	10-23	43.5%
2		FT%	5-11	45.5%
3		Dead	Ball Rebo	ounds: 2, 0
9				
IF				

9-23	14-17	6	26	32	14	16	77	12	12	15	2	2
								Te	chn	ical	Fouls	::1
Points	from		UVA	ME	B.A	_						
Turno			OVA	27	_	Pe	riod				coring	4
Paint	vers		30	34	_	_		1st	2r	na	TOT	4
	d Chan	ce		14		U	۷A	32	2	2	54	l
Secon	u onan	ve	4	1 14	+	1		1	1			

							160	iiiiica	rouis.
	MSU	UVA	Points from	MSII	UVA	n			
Biggest lead	0 (1 <sup>st</sup> 20:00)	35 (2 <sup>nd</sup> 0:15)	Turnovers	6	22	Period	1st	2nd	TOT
Best Scoring Run	8(2 <sup>nd</sup> 17:46)	11(1 <sup>st</sup> 0:48)	Paint	12	38	<b></b>			
Lead Changes		0	Second Chance	10	22	MSU	16	28	44
Times Tied		0	Fast Breaks	1	4	UVA	43	36	79
Time with Lead	00:00	38:46	Bench	5	28	UVA	43	30	79

Min

Record: 6-7 (1-1)

ord: 10-3 (1-1) FG 3P M-A M-A

#### GAME 13 - NOTRE DAME 76. VIRGINIA 54

FT Rebounds Fouls
M-A OR DR TOT PF FD



NO. Name

2 Reece Beekman

4 Andrew Rohde

11 Isaac McKneely

13 Ryan Dunn 34 Jacob Groves 35 Leon Bond III 0 Blake Buchanan

10 Taine Murray 12 Elijah Gertrude 22 Jordan Minor

Notre Dame - 76

Official Basketball Box Score - Final Virginia at Notre Dame
12/30/23 Purcell Pavilion at the Joyce Center, Notre Dame
2023-24 Men's Basketball

	LULU	L-1 III.C		251101	Jul					Officia	als: Ja	nie Luck	ie, Ted V	/alentine, Is	aac Barnett
Re	bou			uls	ΤP	ΔS	то	ST	-	Blocks				ng By Pe	
OR	DR	TOT	PF	FD		į		٠.	BS	BA	+/-	1 <sup>st</sup> I	FG%	9-25	36.0%
1	2	3	1	5	15	4	5	0	0	0	-20	3	3PT%	1-6	16.7%
0	2	2	1	1	5	1	0	0	0	0	-18		FT%	5-7	71.4%
0	4	4	2	1	7	2	1	2	0	0	-25	2 <sup>nd</sup> l	FG%	12-30	40.0%
4	1	5	3	2	13	1	2	1	0	0	-13	1 :	3PT%	1-5	20.0%
0	1	1	3	0	4	0	0	1	0	0	-11	1	FT%	5-11	45.5%
1	2	3	0	2	0	2	0	2	0	0	-8	GM	FG%	21-55	38.2%
0	1	1	3	0	0	0	0	0	1	0	1	1 :	3PT%	2-11	18.2%
1	0	1	1	1	2	0	0	0	0	0	-8		FT%	10-18	55.6%
0	3	3	0	1	6	0	2	2	0	0	-4	_	Dead I	Ball Rebo	unds: 2, 0
2	0	2	0	1	2	0	1	0	0	1	-4				
1	1	2			0		0								

t FG% 16-23 69.69

3PT% FT% 7-10 2-4 70.09

FG% 10-28 3PT% 4-13 FT% 11-13 M FG% 26-51 3PT% 11-23

FT% 13-17 35.7% 30.8% 84.6% 51.0% 47.8%

76.5%

Ŧ	2	-	٥			J
_	-		11	Face	L N I	ONII

10110	100014.07(1.1)					_												
				FG	3P	FT	Re	bou	ınds	Fo	uls	TP	۸.	то	ет	Blo	cks	+/-
NO.	Name		Min	M-A	M-A	M-A	OR	DR	TOT	PF	FD	IP	AS	10	31	BS	ВА	+/-
0	Carey Booth	F	22:48	6-9	2-5	3-5	2	7	9	3	3	17	0	2	2	0	0	23
13	Tae Davis	F	12:56	1-1	0-0	0-0	2	3	5	0	1	2	1	1	1	0	0	1
14	Kebba Njie	F	30:36	3-5	0-0	4-4	2	4	6	3	3	10	1	1	0	1	0	23
3	Markus Burton	G	33:29	6-10	2-3	1-1	0	3	3	2	1	15	8	4	1	0	0	25
20	J.R. Konieczny	G	31:59	6-8	4-5	1-2	1	7	8	1	2	17	1	2	0	0	0	25
1	Julian Roper II		17:08	1-4	1-2	0-0	0	1	1	3	2	3	0	0	1	0	0	6
2	Logan Imes		13:48	0-2	0-1	2-2	0	1	1	0	1	2	0	0	1	0	0	14
11	Braeden Shrewsberry		17:04	1-4	1-4	2-3	0	0	0	1	1	5	1	1	2	0	0	6
25	Matt Zona		06:42	1-3	0-0	0-0	2	1	3	0	0	2	1	0	0	0	0	2
4	Alex Wade		02:42	0-0	0-0	0-0	0	0	0	0	0	0	1	1	0	0	0	-3
5	Raheem Braiton		02:42	0-0	0-0	0-0	0	0	0	0	0	0	0	0	0	0	0	-3
12	Tony Sanders Jr.		01:51	1-2	1-2	0-0	0	1	1	0	0	3	0	0	0	0	0	0
22	Thomas Crowe		02:42	0-1	0-0	0-0	0	0	0	1	0	0	0	0	0	0	1	-3
23	Zane Harbaugh		01:51	0-1	0-1	0-0	0	1	1	0	0	0	0	0	0	0	0	0
10	JT Kelly		00:51	0-0	0-0	0-0	0	0	0	0	0	0	0	0	0	0	0	-3
15	Thomas Hattan		00:51	0-1	0-0	0-0	1	0	1	0	0	0	0	0	0	0	0	-3
Tear	n						0	1	1			0		2				
Tota	ls			26-51	11-23	13-17	10	30	40	14	14	76	14	14	8	1	1	22
													Te	chni	cal	Foul	s::N	ONE

5-8 0-1 2-3 1-2 0-0 0-0 0-0 0-2 2-2 0-0

	UVA	ND	Poir
Biggest lead	0 (1 <sup>st</sup> 20:00)	28 (2 <sup>nd</sup> 1:43)	Turi
Best Scoring Run	9(2 <sup>nd</sup> 17:22)	13(1st 15:56)	Pair
ead Changes		0	Sec
Times Tied		0	Fast
Time with Lead	00:00	39:35	Ben

Points from	UVA	ND	F
Turnovers	12	10	lt
Paint	30	22	lt
Second Chance	8	5	
Fast Breaks	6	3	П
Bench	10	15	

ID	Period	by Pe	eriod S	coring
10		1st	2nd	TOT
22 5	UVA	24	30	54
3 15	ND	41	35	76

#### GAME 14 - VIRGINIA 77, LOUISVILLE 53



Official Basketball Box Score - Final Louisville at Virginia

01/03/24 John Paul Jones Arena, Charlottes Virginia vs Louisville Men's Basketball

Officials: Ron Groover, Paul Szelc, Lee Cassell Shooting By Daried

				FG	3P	FT	Re	bou	nds	Fo	uls	1			~=	Blo	cks	
NO.	Name		Min	M-A	M-A	M-A	OR	DR	тот	PF	FD	TP	AS	то	SI	BS	ВА	+/-
0	Mike James	F	29:12	4-10	0-4	3-4	0	4	4	4	2	11	2	2	0	0	1	-14
5	Brandon Huntley-Hatfield	F	33:02	3-6	0-1	3-4	1	4	5	2	7	9	2	1	0	1	2	-13
13	Danilo Jovanovich	F	24:44	2-5	0-2	0-0	3	1	4	1	0	4	2	0	1	0	1	-17
4	Ty-Laur Johnson	G	25:56	2-5	0-2	2-3	1	2	3	2	4	6	1	4	0	1	0	-20
55	Skyy Clark	G	34:34	3-8	2-6	0-0	0	5	5	1	1	8	2	1	0	0	0	-19
1	Curtis Williams		26:04	5-12	4-10	0-0	0	0	0	0	0	14	0	0	0	0	0	-14
10	Kaleb Glenn		16:35	0-1	0-0	0-0	0	3	3	0	0	0	0	0	1	0	0	-11
23	Alexander Payne		04:00	0-0	0-0	0-0	0	2	2	0	0	0	0	0	0	0	0	-6
15	Hercy Miller		03:53	0-0	0-0	1-2	0	0	0	1	1	1	1	0	0	0	0	-5
33	Aidan McCool		02:00	0-0	0-0	0-0	0	0	0	0	0	0	0	0	0	0	0	-1
Tean	n						0	1	1			0		0				
Tota	ls			19-47	6-25	9-13	5	22	27	11	15	53	10	8	2	2	4	-24

3110011	ing by re	iiiou
1st FG%	9-22	40.9%
3PT%	2-13	15.4%
FT%	2-3	66.7%
2 <sup>nd</sup> FG%	10-25	40.0%
3PT%	4-12	33.3%
FT%	7-10	70%
GM FG%	19-47	40.4%
3PT%	6-25	24.0%
FT%	9-13	69.2%
Dead	Ball Rebo	unds: 2, 0

Virgi	nia - 77		Re	cord: 11	-3 (2-1)													
				FG	3P	FT	Re	bou	nds	Fo	uls	TP	AS	то	ст	Blo	cks	+/-
NO.	Name		Min	M-A	M-A	M-A	OR	DR	TOT	PF	FD	11	AS	10	31	BS	BA	+/-
2	Reece Beekman	G	30:46	4-7	1-3	2-3	0	1	1	1	3	11	8	2	3	0	0	16
4	Andrew Rohde	G	30:33	3-9	2-6	0-0	0	2	2	2	1	8	2	0	0	0	1	27
11	Isaac McKneely	G	19:25	7-11	4-7	0-0	0	2	2	4	0	18	2	0	0	0	0	20
13	Ryan Dunn	G	31:02	7-8	0-0	1-3	2	8	10	1	4	15	1	1	1	3	0	24
34	Jacob Groves	G	33:43	2-8	1-5	2-2	3	6	9	3	1	7	1	0	0	0	0	18
0	Blake Buchanan		19:14	2-5	0-0	2-2	1	4	5	3	2	6	1	0	0	1	1	7
10	Taine Murray		18:15	5-6	2-3	0-0	0	0	0	0	0	12	2	0	1	0	0	7
12	Elijah Gertrude		07:06	0-3	0-2	0-0	0	0	0	1	0	0	1	0	0	0	0	-2
35	Leon Bond III		07:56	0-1	0-0	0-0	3	1	4	0	0	0	2	0	1	0	0	2
22	Jordan Minor		02:00	0-0	0-0	0-0	0	0	0	0	0	0	0	0	0	0	0	1
Tear	n						0	1	1			0		0				
Tota	ls			30-58	10-26	7-10	9	25	34	15	11	77	20	3	6	4	2	24
										_			Te	chn	ical	Foul	eN	ONE

-/-	1 <sup>st</sup>	FG%	16-31	51.6%
16		3PT%	5-12	41.7%
27		FT%	0-2	0%
20	2 <sup>nd</sup>	FG%	14-27	51.9%
24		3PT%	5-14	35.7%
18		FT%	7-8	87.5%
7	GM	FG%	30-58	51.7%
7		3PT%	10-26	38.5%
2		FT%	7-10	70.0%
2		Dead	Ball Rebo	unds: 0, 0
1				

Shooting By Period

echnical	Fouls::NONE

	LOU	UVA
Biggest lead	3 (1 <sup>st</sup> 18:52)	24 (2 <sup>nd</sup> 6:02)
Best Scoring Run	5(2 <sup>nd</sup> 5:19)	9(1 <sup>st</sup> 0:41)
Lead Changes		1
Times Tied		2
Time with Lead	01:30	36:22

Points from	LOU	UVA	Period	by Pe	eriod S	coring
Turnovers	5	11		1st	2nd	TOT
Paint	22	30				==
Second Chance	4	10	LOU	22	31	53
Fast Breaks	5	2	UVA	37	40	77
Bench	15	18	UVA	37	40	//

#### GAME 15 - NC STATE 76, VIRGINIA 60



Official Basketball Box Score - Final Virginia at NC State

5-7 12-26 4-7 4-6 23-53 5-15 9-13 71.4% 46.2% 57.1% 66.7% 43.4% 33.3% 69.2%

50.09

33.39

0% 48.1% 38.5% 100% 49.1% 35.7% 83.3%

| Shooting By Pe | st FG% | 15-30 | 3PT% | 5-15 | FT% | 0-2 | 2nd FG% | 13-27 | 3PT% | 5-13 | FT% | 10-10 | GM FG% | 28-57 | 3PT% | 10-28 | FT% | 10-12

3PT% FT% 1-8 5-7 12.5% 71.4%

Virgir	nia - 60	Re	cord: 11	-4 (2-2)													
			FG	3P	FT	Re	bou	nds	Fo	uls	TP	40	то	ет	Blo	cks	+/-
NO.	Name	Min	M-A	M-A	M-A	OR	DR	TOT	PF	FD	11-	АЗ	10	31	BS	BA	+/-
0	Blake Buchanan F	23:24	2-3	0-0	0-2	1	4	5	2	2	4	0	0	1	0	0	-4
2	Reece Beekman G	33:04	4-7	0-0	4-4	0	2	2	2	3	12	10	1	1	0	1	-13
4	Andrew Rohde G	30:59	1-6	0-3	0-0	0	3	3	0	0	2	2	3	0	0	0	-13
11	Isaac McKneely G	31:54	6-13	4-7	2-2	0	3	3	2	1	18	0	3	2	0	0	-28
13	Ryan Dunn G	32:11	7-9	1-2	1-3	2	5	7	3	2	16	1	1	1	1	0	-12
34	Jacob Groves	12:00	1-6	0-2	0-0	0	1	1	0	0	2	0	0	0	0	0	-12
10	Taine Murray	17:47	0-2	0-0	0-0	1	3	4	0	0	0	1	0	1	0	0	0
35	Leon Bond III	03:38	0-3	0-0	0-0	0	0	0	1	0	0	0	0	0	0	0	-7
12	Elijah Gertrude	07:32	0-2	0-1	0-0	0	1	1	1	0	0	0	0	0	1	1	5
22	Jordan Minor	07:31	2-2	0-0	2-2	1	2	3	0	1	6	0	0	0	0	0	4
Tear	n					0	2	2			0		0				
Tota	ls		23-53	5-15	9-13	5	26	31	11	9	60	14	8	6	2	2	-16

	07:31	2-2	0-0	2-2	1	2	3	0	1	6	0	0	0	0	0	4
	07:32	0-2	0-1	0-0	0	1	1	1	0	0	0	0	0	1	1	5
	03:38	0-3	0-0	0-0	0	0	0	1	0	0	0	0	0	0	0	-7
	12:00 17:47	1-6 0-2	0-2	0-0	0	3	4	0	0	2	0	0	0	0	0	-12 0
	32:11	7-9	1-2	1-3	2	5	7	3	2	16	1	1	1	1	0	-12
	31:54	6-13	4-7	2-2	0	3	3	2	1	18	0	3	2	0	0	-28
G	30:59	1-6	0-3	0-0	0	3	3	0	0	2	2	3	0	0	0	-13

NC S	ate - 76	не	cora: 11	-3 (3-0)													
			FG	3P	FT	Re	bou	nds	Fo	uls	TP	۸.	то	от.	Blo	cks	+/-
NO.	Name	Min	M-A	M-A	M-A	OR	DR	TOT	PF	FD	11-	AS	10	31	BS	BA	+/-
30	D.J. Burns Jr. F	21:58	3-6	0-0	0-1	0	2	2	2	1	6	4	1	1	0	0	15
0	DJ Horne G	31:33	5-11	2-7	2-2	0	6	6	3	1	14	3	0	2	0	0	15
1	Jayden Taylor G	31:57	4-9	2-5	5-5	0	1	1	0	3	15	0	2	0	1	1	11
11	Dennis Parker, Jr. G	24:00	5-8	3-5	2-2	1	3	4	1	3	15	0	2	1	0	0	11
14	Casey Morsell G	32:54	2-9	1-7	0-0	0	2	2	0	1	5	2	1	1	0	1	12
12	Michael O'Connell	26:56	2-5	1-2	1-2	0	3	3	1	2	6	5	0	0	0	0	11
34	Ben Middlebrooks	18:03	4-4	0-0	0-0	1	6	7	2	0	8	0	0	0	1	0	1
23	Mohamed Diarra	02:37	0-1	0-0	0-0	1	2	3	0	0	0	0	0	0	0	0	1
3	MJ Rice	10:03	3-4	1-2	0-0	2	2	4	0	0	7	0	0	1	0	0	3
Tear	n					0	0	0			0		0				
Tota	ls		28-57	10-28	10-12	5	27	32	9	11	76	14	6	6	2	2	16

	UVA	ST
Biggest lead	6 (1st 9:54)	21 (2 <sup>nd</sup> 11:49)
Best Scoring Run	7(2 <sup>nd</sup> 3:40)	8(1st 2:16)
Lead Changes		5
Times Tied		2
Time with Lead	10:31	27:17

Points from	UVA	ST	Period	by Pe	eriod S	coring
Turnovers	3	9		1st	2nd	TOT
Paint	34	30				
Second Chance	6	9	UVA	28	32	60
Fast Breaks	2	7		35		70
Bench	8	21	ST	35	41	76

#### GAME 16 - WAKE FOREST 66, VIRGINIA 47



Totals

Official Basketball Box Score - Fina Virginia at Wake Forest

mie Luckie, A.J. Desai, Jemel Spr

																	Officia	als: Jan
Virgi	nia - 47		Re	cord: 11	-5 (2-3	)												
				FG	3P	FT	Re	bou	nds	Fo	uls	TP	AS	Τ0	ОТ.	Blo	cks	+/-
NO.	Name		Min	M-A	M-A	M-A	OR	DR	TOT	PF	FD	IP	AS	10	51	BS	ВА	+/-
22	Jordan Minor	F	22:18	3-8	0-0	3-5	1	4	5	2	4	9	0	1	1	1	1	-14
2	Reece Beekman	G	30:25	3-12	2-5	2-2	0	2	2	3	4	10	4	1	1	0	1	-5
11	Isaac McKneely	G	35:43	2-10	0-2	4-4	0	5	5	2	3	8	0	0	0	0	1	-25
13	Ryan Dunn	G	23:02	1-4	0-0	2-2	0	1	1	0	2	4	0	1	3	1	1	-11
34	Jacob Groves	G	17:25	1-4	1-1	0-0	2	2	4	3	0	3	1	1	0	0	1	-14
0	Blake Buchanan		07:57	0-3	0-0	0-0	0	1	1	0	0	0	0	0	0	1	0	-3
4	Andrew Rohde		30:41	3-7	0-3	0-0	0	1	1	2	0	6	2	1	1	0	2	-14
10	Taine Murray		09:11	1-1	1-1	0-0	0	1	1	1	0	3	1	0	0	0	0	-5
35	Leon Bond III		20:52	2-7	0-0	0-2	2	2	4	2	2	4	0	1	1	0	1	-3
12	Elijah Gertrude		02:26	0-1	0-0	0-0	0	0	0	0	0	0	1	1	0	0	0	-1
Tear	n						2	1	3			0		0				
Tota	ls			16-57	4-12	11-15	7	20	27	15	15	47	9	7	7	3	8	-19

14	3PT	% 1-4	25.0%
5	FT%	4-8	50%
25	2 <sup>nd</sup> FG%	8-33	24.2%
11	3PT	% 3-8	37.5%
14	FT%	7-7	100%
3	GM FG%	16-57	28.1%
14	3PT	% 4-12	33.3%
5	FT%	11-15	73.3%
3	De	ad Ball Reb	ounds: 3, 0
1			

ake	Forest - 66	Red	cord: 12	-4 (4-1)														
			FG	3P	FT	Re	bou	ınds	Fo	uls	TP	40	то	от.	Blo	cks	+/-	
NO.	Name	Min	M-A	M-A	M-A	OR	DR	TOT	PF	FD	IP	AS	10	51	BS	BA	+/-	
11	Andrew Carr F	34:15	4-9	1-2	3-4	2	10	12	3	3	12	0	3	0	1	1	24	
4	Efton Reid C	32:15	4-6	1-1	0-0	1	7	8	3	1	9	1	5	0	5	1	18	
0	Kevin Miller G	37:56	5-10	1-3	3-3	0	0	0	3	6	14	7	2	2	0	1	16	
2	Cameron Hildreth G	35:11	3-11	1-6	0-0	0	4	4	4	3	7	2	2	0	1	0	22	
23	Hunter Sallis G	34:57	8-13	5-8	0-0	1	8	9	1	1	21	2	1	1	1	0	21	
25	Zach Keller	11:08	0-0	0-0	0-0	1	3	4	1	1	0	0	2	0	0	0	0	
20	Parker Friedrichsen	11:56	1-1	1-1	0-0	0	1	1	0	0	3	1	1	1	0	0	-2	
1	Marqus Marion	02:22	0-0	0-0	0-0	0	0	0	0	0	0	0	0	0	0	0	-4	ı

							ecni	iicai r	ouis
	UVA	WAKE	Points from	IIV/A	WAKE				
Biggest lead	0 (1 <sup>st</sup> 20:00)	19 (2 <sup>nd</sup> 2:26)			_	Period b			
Best Scoring Run	,	- ( -,	Turriovers	16	5		1st	2nd	TOT
	6(1 <sup>st</sup> 5:50)	9(2 <sup>nd</sup> 17:31)		10	28	UVA	21	26	47
Lead Changes		0	Second Chance	5	5	01.7		20	••
Times Tied		1	Fast Breaks	4	4	WAKE	07	39	66
Time with Lead	00:00	37:01	Bench	13	3	WAKE	21	39	99

snooting By Pt

1st FG% 11-24

3PT% 5-11

FT% 0-0

and FG% 14-26

3PT% 5-10

FT% 6-7

iM FG% 25-50

3PT% 10-21

FT% 6-7

Deart Rall Patro 53.8% 50.0% 85.7% 50.0% 47.6% 85.7% 0 2 2 0 1 1 25-50 10-21 6-7 5 35 40 15 15 66 13 17 4 8 3 19

Technical Fouls::NONE

45.89 45.59

#### GAME 17 - VIRGINIA 65, VIRGINIA TECH 57



Official Basketball Box Score - Final Virginia Tech at Virginia

Virginia Tech at Virginia
01/1724 John Paul Jones Arens, Charlottesville
Wignia vs Wignia Tech Meris Baskerball Commonweath Clash
Officials: Bill Covington, Jr., Brian O'Connell, Tony Henderson

Virgir	nia Tech - 57	Red	ord: 10	-7 (2-4)														
				FG	3P	FT	Re	bοι	ınds	Fo	uls	ΤP	40	то	СТ	Blo	cks	+/-
NO.	Name		Min	M-A	M-A	M-A	OR	DR	TOT	PF	FD	IP	AS	10	31	BS	BA	+/-
31	Robbie Beran	Т	18:39	4-7	2-4	0-0	0	6	6	4	1	10	0	2	0	1	0	-3
15	Lynn Kidd	С	16:13	1-3	0-0	0-0	0	2	2	0	0	2	2	1	0	0	0	-8
0	Hunter Cattoor	G	38:23	5-10	2-5	0-0	0	4	4	4	3	12	3	1	2	0	0	-6
2	MJ Collins	G	33:59	1-3	1-3	0-0	0	1	1	2	0	3	2	0	1	0	0	-3
3	Sean Pedulla	G	32:47	6-16	4-9	2-2	1	5	6	2	2	18	5	7	0	0	2	-4
4	Mekhi Long		08:39	1-3	0-1	0-0	0	2	2	0	0	2	0	0	0	0	0	-3
23	Tyler Nickel		23:57	2-8	2-7	2-2	0	4	4	0	2	8	1	3	0	0	0	-6
34	Mylyjael Poteat		20:10	1-3	0-0	0-0	3	2	5	2	3	2	1	1	0	0	0	-3
10	Brandon Rechsteiner		07:13	0-1	0-1	0-0	0	2	2	0	0	0	0	0	0	0	0	-4
Tear	n			-	•	•	0	0	0			0		0				
Tota	ls			21-54	11-30	4-4	4	28	32	14	11	57	14	15	3	1	2	-8

-/-	Shootii	ng By P	eriod
	1st FG%	6-22	27.3%
Ġ	3PT%	4-12	33.3%
8	FT%	2-2	100%
6	2 <sup>nd</sup> FG%	15-32	46.9%
3	3PT%	7-18	38.9%
4	FT%	2-2	100%
3	GM FG%	21-54	38.9%
6	3PT%	11-30	36.7%
3	FT%	4-4	100.0%
4	Dead	Ball Reb	ounds: 0, 0

	lechnical Fouls::NONE																	
Virgi	nia - 65		Re	cord: 12	-5 (3-3	)												
				FG	3P	FT	Re	bou	ınds	Fouls		TP	AS	Τ0	ст	Blo	cks	+/-
NO.	Name		Min	M-A	M-A	M-A	OR	DR	TOT	PF	FD	IP	AS	10	31	BS	BA	+/-
22	Jordan Minor	F	26:29	5-8	0-0	6-8	2	3	5	3	4	16	2	1	2	0	1	4
2	Reece Beekman	G	37:48	6-13	2-3	2-3	0	4	4	0	3	16	4	4	4	0	0	3
4	Andrew Rohde	G	24:59	0-4	0-3	0-0	0	2	2	1	1	0	3	0	1	0	0	6
11	Isaac McKneely	G	34:21	3-8	0-2	2-2	0	2	2	1	1	8	3	1	1	0	0	7
13	Ryan Dunn	G	25:46	3-4	0-0	0-0	1	6	7	2	2	6	0	1	1	1	0	3
1	Dante Harris		16:57	2-5	0-2	1-3	0	2	2	3	2	5	5	0	1	1	0	5
0	Blake Buchanan		11:22	4-5	0-0	0-0	1	2	3	0	1	8	1	0	0	0	0	7
34	Jacob Groves		14:49	2-5	2-4	0-0	1	2	3	1	0	6	0	0	0	0	0	2
35	Leon Bond III		04:54	0-1	0-0	0-0	0	1	1	0	0	0	0	0	0	0	0	6
10	Taine Murray		02:34	0-1	0-0	0-0	0	0	0	0	0	0	0	0	0	0	0	-3
Tear	[eam								4			0		0				
Tota	ls			25-54	4-14	11-16	5	28	33	11	14	65	18	7	10	2	1	8
													Te	chn	leai	Foul	eNr	ONE

_	Shooti	ng By Pe	riod
-	1st FG%	10-30	33.3%
	3PT%	4-10	40.0%
	FT%	1-2	50%
	2 <sup>nd</sup> FG%	15-24	62.5%
	3PT%	0-4	0.0%
	FT%	10-14	71.4%
	GM FG%	25-54	46.3%
	3PT%	4-14	28.6%
	FT%	11-16	68.8%
	Dead	Ball Rebo	unds: 1, 1
3			

	VAT	UVA	D
Biggest lead	4 (1 <sup>st</sup> 18:34)	13 (2 <sup>nd</sup> 16:25)	Ti
Best Scoring Run	8(2 <sup>nd</sup> 13:34)	9(2 <sup>nd</sup> 16:25)	Pa
Lead Changes		3	Se
Times Tied		3	Fa
Time with Lead	05:48	31:41	В

Points from	VAT	UVA	Period	by P	eriod S	Scoring
Turnovers	6	6		1st	2nd	TOT
Paint	20	36	V/A.T	40	-00	67
Second Chance	6	8	VAT	18	39	57
Fast Breaks	17	4	UVA	25	40	65
Bench	12	19	UVA	25	40	65

#### GAME 18 - VIRGINIA 75, GEORGIA TECH 66



Official Basketball Box Score - Final Virginia at Georgia Tech 01/20/24 McCamish Pavilion, Atlanta 2023-24 Men's Basketball

Officials: Bert Smith, Raymie Styons, Jeff Pon

Virgi	nia - 75		Re	cord: 13	-5 (4-3)													
				FG	3P	FT	Re	bou	nds	Fo	uls	TP	AS	то	СТ	Blo	cks	+/-
NO.	Name		Min	M-A	M-A	M-A	OR	DR	TOT	PF	FD	IP	AS	10	31	BS	BA	+/-
22	Jordan Minor	F	24:07	4-5	0-0	3-6	1	1	2	4	3	11	0	1	1	0	0	4
2	Reece Beekman	G	33:27	7-16	2-6	3-3	0	6	6	1	5	19	11	3	2	0	0	13
4	Andrew Rohde	G	31:05	2-6	1-3	0-0	0	0	0	2	0	5	4	0	1	0	1	8
11	Isaac McKneely	G	37:30	7-13	6-9	0-0	0	5	5	1	2	20	1	2	0	0	0	10
13	Ryan Dunn	G	32:11	4-4	1-1	0-2	5	5	10	2	2	9	2	1	0	3	0	15
0	Blake Buchanan		05:35	0-1	0-0	0-0	0	1	1	0	0	0	0	0	0	0	0	-5
1	Dante Harris		10:48	2-6	0-2	0-0	0	1	1	0	1	4	0	0	0	0	0	-6
34	Jacob Groves		12:56	2-5	1-2	0-0	1	0	1	2	0	5	0	1	0	0	1	-4
35	Leon Bond III		09:27	0-1	0-0	0-0	0	0	0	2	0	0	1	0	0	0	0	3
10	Taine Murray		02:54	1-1	0-0	0-0	0	0	0	0	0	2	0	0	0	0	0	7
Tear	eam				•		2	1	3			0		1				
Tota	ls			29-58	11-23	6-11	9	20	29	14	13	75	19	9	4	3	2	9
	*									_			Te	chn	ical	Foul	eNo	ONE

+/-	Shooti	ng By Pe	eriod
+	1st FG%	13-26	50.0%
4	3PT%	5-9	55.6%
13	FT%	2-4	50%
8	2 <sup>nd</sup> FG%	16-32	50.0%
10	3PT%	6-14	42.9%
15	FT%	4-7	57.1%
-5	GM FG%	29-58	50.0%
-6	3PT%	11-23	47.8%
-4	FT%	6-11	54.5%
3	Dead	Ball Rebo	unds: 3, 1
7			

										• • • • • • • • • • • • • • • • • • • •					0			
Georg	ia Tech - 66	Re	cord: 9-	9 (2-5)														
				FG	3P	FT	Rebounds		Fouls		TP	AS	то	ет	Blo	cks	+/-	
NO.	Name		Min	M-A	M-A	M-A	OR	DR	TOT	PF	FD	11	AS	10	31	BS	BA	+/-
11	Baye Ndongo	F	28:19	6-7	0-0	3-4	1	4	5	3	2	15	0	3	1	2	1	-10
10	Ebenezer Dowuona	С	07:12	0-0	0-0	0-0	0	0	0	0	0	0	0	0	0	0	0	2
2	Naithan George	G	33:09	4-8	1-4	6-6	0	1	1	3	4	15	9	3	0	0	0	1
13	Miles Kelly	G	30:09	3-11	2-7	0-0	0	5	5	3	0	8	1	2	1	0	1	-17
14	Kowacie Reeves	G	30:24	2-7	2-6	0-0	1	2	3	1	0	6	0	3	1	0	1	-15
1	Kyle Sturdivant		23:37	3-9	2-6	0-0	1	3	4	2	1	8	0	0	1	0	0	1
12	Tyzhaun Claude		22:37	2-2	0-0	2-3	3	1	4	1	2	6	1	1	0	0	0	-7
3	Dallan "Deebo" Coleman		12:58	2-5	1-2	0-2	1	1	2	0	3	5	0	1	0	0	0	4
5	Tafara Gapare		09:28	1-2	1-2	0-0	0	1	1	0	2	3	1	0	0	0	0	-3
23	23 Ibrahima Sacko 02:0			0-0	0-0	0-0	0	1	1	0	0	0	0	0	0	0	0	-1
Tean	leam eam						1	2	3			0		0				
Tota	otals			23-51	9-27	11-15	8	21	29	13	14	66	12	13	4	2	3	-9

	Shooting By Period												
	1 <sup>st</sup>	FG%	11-25	44.0%									
1		3PT%	5-12	41.7%									
ı		FT%	2-4	50%									
	2 <sup>nd</sup>	FG%	12-26	46.2%									
1		3PT%	4-15	26.7%									
ı		FT%	9-11	81.8%									
L	GM	FG%	23-51	45.1%									
ı		3PT%	9-27	33.3%									
L		FT%	11-15	73.3%									
1		Dead	Ball Rebo	unds: 3, 1									

			i						
	UVA	GaTech	Points from	ΙΙVΔ	GaTech	Period by	Davi	-40	
Biggest lead	15 (2 <sup>nd</sup> 7:45)	44 (48t O.E4)				Period by	Per	iou St	corning
			Turnovers	21	9		1st	2nd	TOT
Best Scoring Run	17(2 <sup>nd</sup> 18:10)	9(2 <sup>nd</sup> 1:39)	Paint	34	18				
Lead Changes	1		Second Chance	11	6	UVA	33	42	75
Times Tied	1		Fast Breaks	9	4	GaTech	29	37	66
Time with Lead	20:34	17:31	Bench	11	22	Garecn	29	3/	рр

#### GAME 19 - VIRGINIA 59, NC STATE 53 OT



Official Basketball Box Score - Final NC State at Virginia

NC St	ate - 53	Rec	ord: 13-	6 (5-3)														
			FG	3P	FT	Re	bou	nds	Fo	uls	TP	40	то	СТ	Blo	cks	+/-	H
NO.	Name	Min	M-A	M-A	M-A	OR	DR	TOT	PF	FD	11-	AS	10	31	BS	BA	+/-	Н
30	D.J. Burns Jr. F	27:20	5-12	0-0	1-2	1	2	3	2	1	11	1	2	2	2	1	2	Н
0	DJ Horne G	29:48	3-12	3-7	0-0	0	2	2	3	2	9	2	2	1	1	0	3	Н
1	Jayden Taylor G	40:16	2-6	0-1	0-0	1	3	4	2	0	4	1	0	0	2	0	-12	Н
11	Dennis Parker, Jr. G	19:07	0-2	0-1	0-0	1	3	4	1	0	0	0	2	1	0	0	-5	Н
14	Casey Morsell G	32:15	5-14	1-3	2-2	0	2	2	3	2	13	2	2	3	1	2	8	Н
12	Michael O'Connell	28:12	4-6	0-1	2-2	1	3	4	2	2	10	1	0	1	1	0	-8	Н
23	Mohamed Diarra	20:00	2-4	0-0	0-0	0	8	8	1	0	4	0	0	1	0	2	0	Н
34	Ben Middlebrooks	17:40	1-4	0-0	0-0	2	1	3	2	1	2	0	0	0	0	2	-8	Н
10	Breon Pass	02:42	0-1	0-1	0-0	0	0	0	0	0	0	0	0	0	0	0	-5	Н
2	Kam Woods	04:57	0-1	0-0	0-0	0	0	0	0	0	0	0	0	0	0	1	-10	Н
4	LJ Thomas	02:43	0-1	0-0	0-0	0	1	1	0	0	0	0	0	1	0	1	5	Н
Tean	n					1	0	1			0		1					Г
Tota	ls		22-63	4-14	5-6	7	25	32	16	8	53	7	9	10	7	9	-6	

+/-	Shootin	ng By Pe	eriod
	1 <sup>st</sup> FG%	6-24	25.0%
2	3PT%	0-3	0.0%
	FT%	3-4	75%
-12	2 <sup>nd</sup> FG%	14-30	46.7%
-5	3PT%	2-6	33.3%
8	FT%	2-2	100%
-8	:OT FG%	2-9	22.2%
0	3PT%	2-5	40.0%
-8	FT%	0-0	0%
-5	GM FG%	22-63	34.9%
-10	3PT%	4-14	28.6%
5	FT%	5-6	83.3%
	Dead I	Ball Rebo	unds: 1, 0

												т	echr	nical	Fou	ls::N	ONE		
rgi	nia - 59	Re	cord: 14	-5 (5-3)	)														
			FG	3P	FT	Re	bou	nds	Fo	uls	TP	AS	то	СТ	Blo	cks	+/-	ſ	
10.	Name	Min	M-A	M-A	M-A	OR	DR	TOT	PF	FD	11-	AS	10	31	BS	BA	+/-		1 <sup>st</sup>
22	Jordan Minor F	30:22	5-9	0-0	0-2	6	3	9	2	1	10	0	1	1	1	1	1	۱	
2	Reece Beekman G	39:46	4-12	0-1	3-5	2	2	4	1	7	11	6	3	3	1	2	12		
4	Andrew Rohde G	11:55	0-2	0-2	0-0	0	1	1	1	1	0	0	2	0	0	0	-5	١	2 <sup>nd</sup>
11	Isaac McKneely G	41:57	4-16	2-9	0-0	0	2	2	1	1	10	2	3	0	0	2	5	١	
13	Ryan Dunn G	35:30	6-10	0-1	1-2	4	8	12	0	1	13	1	1	0	6	0	14	١	
0	Blake Buchanan	14:07	2-5	0-0	0-0	3	5	8	1	2	4	0	0	0	1	1	4	ı	:ОТ
1	Dante Harris	19:30	0-5	0-1	0-0	0	3	3	2	1	0	2	1	0	0	1	-11		
34	Jacob Groves	09:57	0-1	0-1	0-0	0	1	1	0	0	0	1	0	0	0	0	-8	۱	
35	Leon Bond III	03:19	0-1	0-0	0-0	0	2	2	0	0	0	0	2	0	0	0	-1	١	GM
10	Taine Murray	18:37	3-4	2-2	3-4	0	2	2	0	2	11	1	0	0	0	0	19	١	
eai	n					5	5	10			0		2					١	
ota	ıls		24-65	4-17	7-13	20	34	54	8	16	59	13	15	4	9	7	6		

virgir	11a - 59		HE	cora: 14	1-5 (5-3)	)															
				FG	3P	FT	Re	bou	nds	Fo	uls	TP	AS	τ0	ОТ.	Blo	cks	+/-	Shoo	ting By P	eriod
NO.	Name		Min	M-A	M-A	M-A	OR	DR	TOT	PF	FD	IP	AS	10	51	BS	BA	+/-	1 <sup>st</sup> FG%	12-34	35.3%
22	Jordan Minor		F 30:22	5-9	0-0	0-2	6	3	9	2	1	10	0	1	1	1	1	1	3PT%	2-11	18.2%
2	Reece Beekm	nan (	G 39:46	4-12	0-1	3-5	2	2	4	1	7	11	6	3	3	1	2	12	FT%	1-3	33.3%
4	Andrew Rohd	e (	G 11:55		0-2	0-0	0	1	1	1	1	0	0	2	0	0	0	-5	2 <sup>nd</sup> FG%	9-27	33.3%
11	Isaac McKnee	ely (	G 41:57	4-16	2-9	0-0	0	2	2	1	1	10	2	3	0	0	2	5	3PT%	1-5	20.0%
13	Ryan Dunn		G 35:30		0-1	1-2	4	8	12	0	1	13	1	1	0	6	0	14	FT%	1-1	100%
0	Blake Buchan	an	14:07	2-5	0-0	0-0	3	5	8	1	2	4	0	0	0	1	1	4	:OT FG%	3-4	75.0%
1	Dante Harris		19:30	0-5	0-1	0-0	0	3	3	2	1	0	2	1	0	0	1	-11	3PT%	1-1	100.0%
	Jacob Groves	;	09:57	0-1	0-1	0-0	0	1	1	0	0	0	1	0	0	0	0	-8	FT%	5-9	55.6%
35	Leon Bond III		03:19	0-1	0-0	0-0	0	2	2	0	0	0	0	2	0	0	0	-1	GM FG%	24-65	36.9%
10	Taine Murray		18:37	3-4	2-2	3-4	0	2	2	0	2	11	1	0	0	0	0	19	3PT%		23.5%
Tear	n						5	5	10			0		2					FT%	7-13	53.8%
Tota	ils			24-65	4-17	7-13	20	34	54	8	16	59	13	15	4	9	7	6	Dea	d Ball Reb	ounds: 2,
													Т	echr	nical	Fou	ls::N	IONE			
		NCS	UV	Α				1			٦										
Bigg	est lead	4 (1 <sup>st</sup> 18:10)	14 (2nd	14:53)	Point				CS I		F	Perio	d by								
		, ,				overs		_	14	14	4 L		1st	2nd	ОТ	1 T	OT				
		9(2 <sup>nd</sup> 4:27)	11(1 <sup>st</sup>	0:42)	Paint			_	30	34	١,	NCS	15	32	6	١,	53				
	l Changes		5			nd Cl		_	6	10	IJĽ	103	13	3		L,					
	es Tied		1		Fast		(S		8	7	J [	UVA	27	20	12	. Г	59				
Time	with Lead	06:15	36:	18	Benc	:h		1	16	15	11		2,	20	12	٠ ١ ،	33				

## GAME 20 - VIRGINIA 69, LOUISVILLE 52



Official Basketball Box Score - Fir Virginia at Louisville

Jamie Luckie, A.J. Desai, Jerry Heater

																Off	icials:
irgir	nia - 69	Red	ord: 15	-5 (6-3)													
			FG	3P	FT	Re	bou	nds	Fo	uls	TP	AS	то	от.	Blo	cks	+/-
NO.	Name	Min	M-A	M-A	M-A	OR	DR	TOT	PF	FD	IP	AS	10	51	BS	BA	+/-
22	Jordan Minor F	09:44	2-4	0-0	0-0	0	4	4	4	0	4	0	1	0	0	0	5
2	Reece Beekman G	30:15	3-9	0-3	3-4	0	0	0	2	6	9	9	2	5	1	1	31
4	Andrew Rohde G	28:28	2-6	2-4	1-2	0	2	2	0	1	7	4	4	3	0	0	13
11	Isaac McKneely G	30:15	3-8	3-4	0-0	0	2	2	3	1	9	1	1	1	0	1	25
13	Ryan Dunn G	29:20	8-10	0-0	3-4	2	9	11	1	2	19	1	1	0	2	0	27
0	Blake Buchanan	13:50	2-2	0-0	0-0	0	1	1	5	1	4	0	1	2	1	0	4
35	Leon Bond III	13:20	2-4	0-0	0-0	2	1	3	1	0	4	0	0	2	0	0	-6
1	Dante Harris	08:39	0-2	0-0	0-0	0	1	1	1	0	0	2	1	0	0	0	-4
10	Taine Murray	17:27	1-2	0-1	0-0	0	2	2	1	2	2	1	0	0	1	0	-9
34	Jacob Groves	12:03	3-4	3-4	0-0	1	0	1	4	0	9	0	0	1	0	0	10
12	Elijah Gertrude	04:56	1-3	0-1	0-0	0	0	0	0	0	2	0	0	0	0	0	-5
24	Tristan How	01:43	0-0	0-0	0-0	0	0	0	0	0	0	0	0	0	0	0	-6
Tear	n					0	1	1			0		0				
Tota	Is		27-54	8-17	7-10	5	23	28	22	13	69	18	11	14	5	2	17
												т.		:1	F	N 1/	ONIE

ш		Snooti	ng By Pe	erioa
	1 <sup>st</sup>	FG%	16-28	57.1%
L		зрт%	4-9	44.4%
L		FT%	5-6	83.3%
П	2 <sup>nd</sup>	FG%	11-26	42.3%
н		зрт%	4-8	50.0%
П		FT%	2-4	50%
L	GM	FG%	27-54	50.0%
П		зрт%	8-17	47.1%
L		FT%	7-10	70.0%
		Dead	Ball Rebo	unds: 2 1

18	11	14	5	2	17
Te	echn	ical	Fou	ls::N	NC

Technical Fouls::NONE

Louis	ville - 52		Re	cord: 6-	14 (1-8	3)															
				FG	3P	FT	Re	bou	nds	Fo	uls	ΤP	•	то	ОТ.	Blo	cks		Shootii	ng By Pe	riod
NO.	Name		Min	M-A	M-A	M-A	OR	DR	TOT	PF	FD	IP	AS	10	51	BS	BA	+/-	1st FG%	4-20	20.0%
0	Mike James	F	32:47	1-8	0-2	6-6	0	2	2	0	4	8	1	4	0	1	1	-25	3PT%	1-5	20.0%
5	Brandon Huntley-Hatfield	F	26:47	3-6	0-0	2-5	3	7	10	0	6	8	0	3	1	0	2	-24	FT%	4-7	57.1%
-1	Curtis Williams	G	21:51	2-5	2-5	0-0	1	2	3	2	0	6	0	4	0	0	0	-13	2 <sup>nd</sup> FG%	11-22	50.0%
22	Tre White	G	27:19	3-8	1-2	3-4	0	0	0	2	2	10	0	1	1	0	0	-19	3PT%	2-6	33.3%
55	Skyy Clark	G	35:33	1-6	0-2	4-5	0	3	3	3	6	6	2	2	1	0	1	-15	FT%	15-17	88.2%
4	Ty-Laur Johnson		13:55	1-4	0-0	2-2	0	-1	1	5	3	4	1	2	1	0	1	-1	GM FG%	15-42	35.7%
10	Kaleb Glenn		18:55	2-3	0-0	0-0	2	5	7	0	0	4	0	1	0	0	0	-4	3PT%	3-11	27.3%
23	Alexander Payne		09:41	0-0	0-0	0-0	0	0	0	1	0	0	1	0	0	0	0	4	FT%	19-24	79.2%
13	Danilo Jovanovich		03:07	0-0	0-0	0-0	1	0	1	0	0	0	0	0	0	0	0	4	Dead	Ball Rebo	unds: 0, 0
34	Emmanuel Okorafor		10:05	2-2	0-0	2-2	1	3	4	1	1	6	0	0	1	1	0	8			
Tear	n						0	0	0			0		1							
Tots	le			15.42	3-11	10.24	Ω	23	31	1/	22	52	5	18	5	2	5	-17			

1st FG%	4-20	20.0%
3PT%	1-5	20.0%
FT%	4-7	57.1%
2 <sup>nd</sup> FG%	11-22	50.0%
3PT%	2-6	33.3%
FT%	15-17	88.2%
GM FG%	15-42	35.7%
3PT%	3-11	27.3%
FT%	19-24	79.2%
Dead	Ball Rebo	unds: 0, 0

						Techr	ical F	ouls:	Johnson
	UVA	LOU	Points from	UVA	LOU	Period	hy D	oriod C	coring
Biggest lead	30 (1st 1:20)	0 (1st 20:00)	Turnovers	24	9	renou	1st	2nd	TOT
Best Scoring Run	11(1st 15:04)	11(2 <sup>nd</sup> 8:21)	Paint	30	18				
Lead Changes	(	)	Second Chance	5	2	UVA	41	28	69
Times Tied	(	)	Fast Breaks	2	2	LOU	13	39	52
Time with Lead	38:33	00:00	Bench	21	14	LUU	13	39	52

#### GAME 21 - VIRGINIA 65, NOTRE DAME 53



Official Basketball Box Score - Final Notre Dame at Virginia 01/31/24 John Paul Jones Arena, Charlottesvi Virginia vs Notre Dame Men's Basketball

Notre	Dame - 53		Red	ord: 7-1	4 (2-8)													
				FG	3P	FT	Re	bou	nds	Fo	uls	TP	۸۵	то	ет	Blo	cks	+/-
NO.	Name		Min	M-A	M-A	M-A	OR	DR	TOT	PF	FD	11-	AS	10	31	BS	BA	+/-
13	Tae Davis	F	20:09	1-4	0-0	0-0	0	2	2	0	0	2	1	2	0	0	2	-4
14	Kebba Njie	F	18:35	0-1	0-0	0-0	3	1	4	1	1	0	0	4	0	0	1	-11
2	Logan Imes	G	29:54	1-4	1-2	0-0	0	5	5	1	1	3	3	1	1	0	1	-9
3	Markus Burton	G	33:28	6-10	1-2	4-5	0	2	2	1	5	17	4	3	4	0	2	-7
20	J.R. Konieczny	G	20:45	1-6	1-3	0-0	2	5	7	1	0	3	0	1	0	0	0	-12
11	Braeden Shrewsberry		32:59	6-11	4-8	0-0	0	1	1	0	0	16	1	2	1	0	0	-3
25	Matt Zona		19:00	1-1	1-1	0-0	0	1	1	0	0	3	0	2	1	0	0	-5
0	Carey Booth		09:42	2-3	0-0	0-1	1	0	1	1	1	4	1	0	0	0	0	-1
1	Julian Roper II		15:28	2-3	1-2	0-0	0	2	2	1	1	5	0	0	1	0	0	-8
Tean	n		-	-			2	1	3			0		3				
Tota	ls			20-43	9-18	4-6	8	20	28	6	9	53	10	18	8	0	6	-12

T	Shooti	ng By Pe	eriod
	1st FG%	9-21	42.9%
T	3PT%	5-10	50.0%
ı	FT%	0-0	0%
ı	2 <sup>nd</sup> FG%	11-22	50.0%
ı	3PT%	4-8	50.0%
ı	FT%	4-6	66.7%
ı	GM FG%	20-43	46.5%
ı	3PT%	9-18	50.0%
ı	FT%	4-6	66.7%
l	Dead	Ball Rebo	unds: 2, 0

Officials: Pat Driscoll, Tim Clougherty, Matt Potter

													Te	echn	ical	Foul	s::N	ONE
Virgi	nia - 65		Red	ord: 16	-5 (7-3)													
				FG	3P	FT	Re	bou	nds	Fo	uls	TP	40	то	ст	Blo	cks	+/-
NO.	Name		Min	M-A	M-A	M-A	OR	DR	TOT	PF	FD	IP	AS	10	31	BS	BA	+/-
22	Jordan Minor	F	28:28	2-4	0-0	1-2	3	3	6	2	1	5	0	0	2	1	0	15
2	Reece Beekman	G	33:33	7-13	4-7	3-4	0	0	0	1	3	21	6	5	4	0	0	11
4	Andrew Rohde	G	12:29	0-3	0-2	0-0	0	0	0	0	0	0	3	0	0	0	0	-1
11	Isaac McKneely	G	33:51	4-10	3-5	0-0	0	2	2	1	0	11	2	0	0	0	0	4
13	Ryan Dunn	G	27:25	0-1	0-0	0-0	2	3	5	1	0	0	0	1	1	2	0	3
0	Blake Buchanan		09:07	1-2	0-0	0-0	3	2	5	0	0	2	1	1	0	0	0	1
10	Taine Murray		20:03	2-6	0-2	0-0	0	1	1	1	0	4	4	1	0	1	0	6
34	Jacob Groves		22:28	6-10	6-8	0-0	0	4	4	2	1	18	2	1	1	1	0	12
1	Dante Harris		12:36	2-4	0-1	0-0	0	0	0	1	1	4	3	0	0	1	0	9
Tear	n						2	0	2			0		1				
Tota	ls			24-53	13-25	4-6	10	15	25	9	6	65	21	10	8	6	0	12

Shooti	ng By Pe	riod									
1st FG%	14-27	51.9%									
3PT%	9-15	60.0%									
FT%	1-2	50%									
2 <sup>nd</sup> FG%	10-26	38.5%									
3PT%	4-10	40.0%									
FT%	3-4	75%									
GM FG%	24-53	45.3%									
3PT%	13-25	52.0%									
FT%	4-6	66.7%									
Dead Ball Rebounds: 1, 0											

	10	0	U	U	12
т.	anhn	iool	Eau	Lau NI	ZVII

	UND	UVA
Biggest lead	0 (1 <sup>st</sup> 20:00)	16 (2 <sup>nd</sup> 2:17)
Best Scoring Run	4(2 <sup>nd</sup> 18:19)	6(1 <sup>st</sup> 12:55)
Lead Changes		0
Times Tied		1
Time with Lead	00:00	38:59

Points from	UND	UVA	Period	by Pe	eriod S	coring
Turnovers	13	20		1st	2nd	TOT
Paint	18	16				
Second Chance	7	9	UND	23	30	53
Fast Breaks	7	4	UVA	38	27	CE
Bench	28	28	UVA	38	2/	65

#### GAME 22 - VIRGINIA 66, CLEMSON 65



Official Basketball Box Score - Final Virginia at Clemson 02/03/24 Littlejohn Colseum, Clemson 2023-24 Clemson Men's Basketball

Officials: Ted Valentine, Jeff Clark, Jemel Spearman

Virgi	nia - 66		Red	ord: 17	-5 (8-3)																
				FG	3P	FT			Fo	uls	TD	AS	т0	ст	Blo	cks	+/-	Shooti	ng By Pe	riod	
NO.	Name		Min	M-A	M-A	M-A	OR	DR	TOT	PF	FD	IP	AS	10	31	BS	BA	+/-	1st FG%	13-31	41.9%
22	Jordan Minor	F	29:31	4-7	0-0	1-2	4	5	9	5	1	9	0	1	0	2	0	-1	3PT%	3-9	33.3%
2	Reece Beekman	G	35:36	5-17	0-4	4-4	0	0	0	0	3	14	4	0	3	0	1	0	FT%	5-6	83.3%
4	Andrew Rohde	G	20:30	1-3	1-2	0-0	0	1	1	0	0	3	1	2	0	0	0	-6	2 <sup>nd</sup> FG%	13-28	46.4%
11	Isaac McKneely	G	33:22	6-15	1-5	1-1	0	3	3	2	1	14	2	0	0	0	1	-3	3PT%	2-6	33.3%
13	Ryan Dunn	G	27:21	2-5	0-0	1-2	4	6	10	3	2	5	0	1	0	1	0	-4	FT%	4-7	57.1%
0	Blake Buchanan		11:34	1-2	0-0	0-0	2	0	2	2	1	2	0	0	0	0	0	5	GM FG%	26-59	44.1%
10	Taine Murray		08:47	0-0	0-0	2-2	0	2	2	1	1	2	1	0	0	0	0	9	3PT%	5-15	33.3%
34	Jacob Groves		27:46	7-9	3-4	0-1	0	4	4	4	1	17	0	1	0	1	0	9	FT%	9-13	69.2%
1	Dante Harris		05:34	0-1	0-0	0-1	0	1	1	0	1	0	1	0	0	0	0	-4	Dead	Ball Rebo	unds: 2,
Tear	n		-	-	•	•	5	1	6			0		1							
Tota	ls			26-59	5-15	9-13	15	23	38	17	11	66	9	6	3	4	2	1			
						-	_			_		_		· -							

													16	ecnn	ıcaı	Foul	S::N	ONE			
Clem	son - 65		Re	cord: 14	I-7 (4-6	i)															
				FG	3P	FT	Re	bou	nds	Fo	uls	Τ.	AS	τ0	от.	Blo	cks	,	Shoot	ing By Pe	eriod
NO.	Name		Min	M-A	M-A	M-A	OR	DR	тот	PF	FD	IP	AS	10	51	BS	ВА	+/-	1st FG%	11-31	35.5%
4	Ian Schieffelin	F	33:16	4-7	1-1	4-5	4	5	9	3	5	13	3	0	1	0	0	-2	3PT%	3-9	33.3%
21	Chauncey Wiggins	F	17:36	1-5	0-2	0-0	0	1	1	1	0	2	1	0	1	0	0	-5	FT%	1-1	100%
24	PJ Hall	F	34:28	4-16	1-6	10-12	2	4	6	1	7	19	1	1	0	1	2	-2	2 <sup>nd</sup> FG%	9-25	36.0%
1	Chase Hunter	G	28:05	4-8	0-2	4-4	0	2	2	1	2	12	0	2	0	1	0	-1	3PT%	4-11	36.4%
11	Joseph Girard III	G	31:32	5-8	4-6	0-0	0	1	1	1	0	14	1	1	0	0	1	1	FT%	17-20	85%
0	Josh Beadle		16:08	2-4	1-1	0-0	0	1	1	2	0	5	0	0	0	0	0	-3	GM FG%	20-56	35.7%
2	Dillon Hunter		09:19	0-0	0-0	0-0	0	0	0	0	0	0	0	0	1	0	0	4	3PT%	7-20	35.0%
5	Jack Clark		18:27	0-5	0-2	0-0	4	4	8	2	1	0	2	0	0	0	1	2	FT%	18-21	85.7%
10	RJ Godfrey		11:10	0-3	0-0	0-0	0	1	1	0	2	0	1	0	0	0	0	1	Dead	Ball Rebo	ounds: 2,
Tear	n						3	1	4			0		0							
Tota	ls			20-56	7-20	18-21	13	20	33	11	17	65	9	4	3	2	4	-1			
													Te	chn	ical	Foul	s::N	ONE			

								iiiicai	ouis
	UVA	CU	Points from	UVA	CII	Destad	b D	!! C	
Biggest lead	12 (2 <sup>nd</sup> 18:37)	3 (1 <sup>st</sup> 16:47)	Turnovers	9	4	Period	1st	2nd	TOT
Best Scoring Run	9(1 <sup>st</sup> 5:39)	8(1 <sup>st</sup> 2:47)	Paint	30	22				
Lead Changes	4		Second Chance	10	13	UVA	34	32	66
Times Tied	2		Fast Breaks	4	6	CU	26	39	65
Time with Lead	35:10	02:40	Bench	21	5	CU	20	39	60

### GAME 23 - VIRGINIA 60, MIAMI 38



Biggest lead

Official Basketball Box Score - Final Miami (FL) at Virginia

Miam	Miami (FL) - 38 Record: 15-8 (6-6)																
			FG	3P	FT	Re	bou	nds	Fo	uls	TP	40	то	СТ	Blo	cks	+/-
NO.	Name	Min	M-A	M-A	M-A	OR	DR	TOT	PF	FD	11-	AS	10	31	BS	BA	+/-
15	Norchad Omier F	29:11	5-11	0-2	1-3	4	9	13	1	3	11	1	3	1	0	1	-14
0	Matthew Cleveland G	29:36	1-4	0-1	0-0	2	5	7	0	0	2	1	3	1	1	1	-23
5	Wooga Poplar G	30:46	3-12	2-7	0-0	0	1	1	0	1	8	1	1	0	0	2	-14
7	Kyshawn George G	03:41	0-1	0-0	0-0	0	0	0	0	0	0	0	0	0	0	0	0
24	Nijel Pack G	32:51	0-8	0-5	2-2	0	1	1	1	3	2	5	1	0	0	1	-25
4	Bensley Joseph	33:26	3-8	0-3	1-2	0	2	2	2	2	7	1	1	0	2	2	-25
1	Michael Nwoko	07:09	2-2	0-0	2-4	1	2	3	1	2	6	0	0	0	0	0	-8
10	Paul Djobet	16:09	0-1	0-1	2-4	0	3	3	1	2	2	0	1	1	1	0	-7
3	Christian Watson	09:51	0-1	0-1	0-0	0	1	1	0	0	0	0	0	0	0	0	4
13	Jakai Robinson	03:40	0-1	0-0	0-0	0	0	0	0	0	0	0	0	0	0	1	2
23	AJ Casey	03:40	0-0	0-0	0-0	0	1	1	0	0	0	0	0	0	0	0	0
Tear	n			•		2	1	3			0		1				
Tota	ls		14-49	2-20	8-15	9	26	35	6	13	38	9	11	3	4	8	-22

Shooti	ng By Pe	riod									
1 <sup>st</sup> FG%	7-25	28.0%									
3PT%	2-10	20.0%									
FT%	1-2	50%									
2 <sup>nd</sup> FG%	7-24	29.2%									
3PT%	0-10	0.0%									
FT%	7-13	53.8%									
GM FG%	14-49	28.6%									
3PT%	2-20	10.0%									
FT%	8-15	53.3%									
Dead Ball Rebounds: 3, 0											

··			D		E (0.2)								-					
virgir	nia - 60		нес	ord: 18-			_		_	-						ъ.		
				FG	3P	FT			nds	Fo		TP	AS	TΩ	ST		cks	+/-
NO.	Name		Min	M-A	M-A	M-A	OR	DR	TOT	PF	FD	•••	~~		٠.	BS	BA	•
22	Jordan Minor	F	16:24	1-4	0-0	0-0	0	1	1	2	0	2	0	0	0	0	1	-1
2	Reece Beekman	G	26:39	6-11	1-1	3-4	0	4	4	2	3	16	7	1	0	1	1	15
4	Andrew Rohde	G	15:44	1-4	0-2	0-0	0	1	1	1	0	2	2	1	0	0	0	2
11	Isaac McKneely	G	30:03	4-9	1-3	0-0	2	4	6	2	2	9	4	0	2	0	0	27
13	Ryan Dunn	G	28:29	4-5	0-0	0-0	2	6	8	0	0	8	0	0	2	2	0	29
0	Blake Buchanan		22:25	3-7	0-0	0-0	0	2	2	3	0	6	0	0	1	2	1	25
34	Jacob Groves		17:30	5-9	2-4	0-2	0	1	1	0	1	12	0	0	0	1	0	4
1	Dante Harris		13:52	0-1	0-0	0-0	0	2	2	1	0	0	3	0	1	1	1	7
10	Taine Murray		19:12	1-1	1-1	0-0	0	3	3	0	0	3	4	0	1	0	0	10
12	Elijah Gertrude		03:40	1-2	0-0	0-0	0	2	2	1	0	2	0	1	0	1	0	-2
35	Leon Bond III		03:40	0-1	0-0	0-0	0	2	2	1	0	0	0	0	0	0	0	-2
24	Tristan How		01:11	0-0	0-0	0-0	0	0	0	0	0	0	0	0	0	0	0	-2
42	Bryce Walker		01:11	0-0	0-0	0-0	0	0	0	0	0	0	0	0	0	0	0	-2
Tean	n						0	2	2			0		0				
Tota	ls			26-54	5-11	3-6	4	30	34	13	6	60	20	3	7	8	4	22
													-	oobr	iool	Eaul	NI	ONE

MIA UVA

5 (1st 14:48) 26 (2nd 12:09) Best Scoring Run 5(1st 14:48) 12(1st 9:39) Lead Changes
Times Tied
Time with Lead 07:01

lo	cks	. ,		Shooti	ng By Pe	riod
s	BA	+/-	1 <sup>st</sup>	FG%	12-25	48.0%
)	1	-1		3PT%	3-4	75.0%
ı	1	15		FT%	2-4	50%
)	0	2	2 <sup>nd</sup>	FG%	14-29	48.3%
)	0	27		зрт%	2-7	28.6%
2	0	29		FT%	1-2	50%
2	1	25	GM	FG%	26-54	48.1%
ı	0	4		3PT%	5-11	45.5%
ı	1	7		FT%	3-6	50.0%
)	0	10	_	Dead	Ball Rebo	unds: 1, 0
1	0	-2				
)	0	-2				
)	0	-2				
)	0	-2				

Ş	

			Tec	hnical	Fouls::
MIA	UVA	Period	by P	eriod S	coring
3	15		1st	2nd	TOT
18	32		47	-	
7	3	MIA	17	21	38
3	4				
15	23	UVA	29	31	60
	7	3 15 18 32 7 3 3 4	3 15 18 32 7 3 3 4	MIA UVA 3 15 18 32 7 3 4 HVA 29	3 15 18 32 7 3 4 HVA 29 31

#### GAME 24 - VIRGINIA 80, FLORIDA STATE 76



NC44

Official Basketball Box Score - Final Virginia at Florida State 02/10/24 Donald L. Tucker Center, Tallahas 2023-24 Men's Basketball

ls: Jamie Luckie, Lee Cassell, Sean Hull

																	C	officia	is: .
Virgi	nia - 80		Re	cord: 19	9-5 (10-3	)						_							
				FG	3P	FT	Re	ebou	ınds	Fo	uls		•	то	~=	Blo	cks	,	ı I
NO.	Name		Min	M-A	M-A	M-A	OR	DR	TOT	PF	FD	TP	AS	10	SI	BS	BA	+/-	iΙ
22	Jordan Minor	F	11:31	1-2	0-0	0-0	1	0	1	3	0	2	0	0	0	0	0	8	iΙ
2	Reece Beekman	G	36:14	7-16	0-3	7-11	1	3	4	4	9	21	5	3	2	0	2	-3	iΙ
4	Andrew Rohde	G	31:46	2-5	2-3	2-2	0	1	1	3	1	8	4	1	1	0	2	2	iΙ
11	Isaac McKneely	G	34:21	8-12	5-7	8-9	1	4	5	0	5	29	2	2	0	0	- 1	11	iΙ
13	Ryan Dunn	G	19:45	0-0	0-0	1-2	1	2	3	5	1	1	3	0	0	0	0	2	iΙ
34	Jacob Groves		22:11	4-8	2-2	0-0	1	2	3	4	2	10	0	0	2	0	1	9	iΙ
0	Blake Buchanan		24:25	2-4	0-0	0-0	3	2	5	1	0	4	0	0	0	0	1	-9	iΙ
10	Taine Murray		09:18	1-1	1-1	0-0	0	0	0	2	0	3	0	0	0	1	0	-1	iΙ
-1	Dante Harris		10:29	1-4	0-2	0-0	1	2	3	1	0	2	4	2	0	0	1	1	ľ
Tea	m					•	0	2	2			0		0		•			ı
Tota	ils			26-52	10-18	18-24	9	18	27	23	18	80	18	8	5	1	8	4	Ĺ

		Snooti	ng By Pe	rioa
	1 <sup>st</sup>	FG%	12-28	42.9%
L		3PT%	4-10	40.0%
L		FT%	6-7	85.7%
П	2 <sup>nd</sup>	FG%	14-24	58.3%
L		зрт%	6-8	75.0%
П		FT%	12-17	70.6%
н	GM	FG%	26-52	50.0%
П		зрт%	10-18	55.6%
		FT%	18-24	75.0%
		Dead	Ball Reho	unds: 2 0

lorie	la State - 76		Re	ord: 13	-10 (7-	5)											s::N				
				FG	3P	FT	Re	bou	nds	Fo	uls					Blo	cks		Shooti	ng By Pe	riod
NO.	Name		Min	M-A	M-A	M-A	OR	DR	тот	PF	FD	IP	AS	то	51	BS	BA	+/-	1st FG%	10-20	50.0%
2	Jamir Watkins	F	28:32	5-9	0-2	11-12	1	3	4	5	6	21	2	3	2	2	0	2	3PT%	0-5	0.0%
5	De'Ante Green	F	09:27	1-1	0-0	0-1	0	1	-1	0	3	2	0	0	0	1	0	-5	FT%	10-11	90.9%
11	Baba Miller	F	26:07	3-3	1-1	1-2	0	3	3	2	3	8	2	1	0	3	0	2	2 <sup>nd</sup> FG%	14-27	51.9%
1	Jalen Warley	G	25:49	2-7	0-1	2-4	2	5	7	5	2	6	2	1	0	0	1	2	3PT%	2-11	18.2%
22	Darin Green Jr.	G	23:31	2-9	0-6	1-1	1	1	2	0	1	5	0	0	0	0	0	-5	FT%	16-22	72.7%
0	Chandler Jackson		21:30	7-9	1-3	2-2	0	5	5	2	3	17	1	0	0	0	0	8	GM FG%	24-47	51.1%
3	Cameron Corhen		19:45	2-2	0-0	4-4	0	1	1	1	2	8	0	1	0	0	0	-4	3PT%	2-16	12.5%
10	Taylor Bol Bowen		07:29	0-1	0-1	0-0	0	0	0	2	0	0	0	1	1	1	0	-3	FT%	26-33	78.8%
20	Josh Nickelberry		10:17	1-3	0-2	0-0	0	1	1	0	0	2	0	0	0	0	0	-7	Dead	Ball Rebo	unds: 3.
23	Primo Spears		17:24	0-1	0-0	0-0	2	0	2	1	0	0	1	0	0	0	0	-5			
33	Jaylan Gainey		07:13	1-2	0-0	2-2	0	0	0	0	1	4	0	1	0	1	0	-3			
12	Tom House		02:56	0-0	0-0	3-5	1	0	1	0	2	3	0	1	0	0	0	-2			
Tear	n						2	0	2			0		0		•					
Tota	ls			24-47	2-16	26-33	9	20	29	18	23	76	8	9	3	8	-1	-4			
													Te	chn	ical	Foul	s::N	ONE			

1 <sup>st</sup>	FG%	10-20	50.0%	
	3PT% FT%	0-5 10-11	0.0% 90.9%	
2 <sup>nd</sup>	FG%	14-27	51.9%	
	зрт%	2-11	18.2%	
	FT%	16-22	72.7%	
GM	FG%	24-47	51.1%	
	зрт%	2-16	12.5%	
	FT%	26-33	78.8%	
	D	Dell Deke	da. 0 4	

							160	micai	i ouis
	UVA	FSU	Points from	111//	FSU				
Biggest lead	12 (2 <sup>nd</sup> 14:19)	0 (481 40.40)			F30	Period	by P	eriod S	Scoring
33		2 (1*** 18:10)	Turnovers	8	7		1st	2nd	TOT
Best Scoring Run	9(1 <sup>st</sup> 10:52)	9(2 <sup>nd</sup> 8:24)	Paint	26	38				
Lead Changes	3	•	Second Chance	7	12	UVA	34	46	80
Times Tied	0		Fast Breaks	2	4	FSU	30	46	76
Time with Lead	36:24	01:46	Bench	19	34	F30	30	46	76

#### GAME 25 - PITTSBURGH 74, NO. 21 VIRGINIA 63



Official Basketball Box Score - Final Pittsburgh at Virginia
02/13/24 John Paul Jones Arena, Charlottesville
#21 Virginia vs Pitt Men's Basketball

Technical Fouls::NONE

Officials: Clarence Arms

ittsb	ourgh - 74		Re	cord: 16	-8 (7-6)														
				FG	3P	FT	Re	bou	nds	Fo	uls	TP	40	то	СТ	Blo	cks	+/-	ıſ
NO.	Name		Min	M-A	M-A	M-A	OR	DR	TOT	PF	FD	IP	AS	10	31	BS	BA	+/-	1
2	Blake Hinson	F	36:54	11-19	5-13	0-0	1	3	4	1	0	27	2	0	1	0	1	12	ıl
55	Zack Austin	F	17:32	1-2	1-2	0-0	0	0	0	1	0	3	0	0	0	0	0	-15	ıl
33	Federiko Federiko	С	19:21	1-2	0-0	0-0	1	2	3	1	0	2	1	2	0	2	1	-4	1 2
7	Carlton Carrington	G	36:20	3-8	2-6	1-2	0	8	8	3	5	9	6	3	0	0	1	12	П
15	Jaland Lowe	G	36:54	5-11	2-3	0-1	2	2	4	0	5	12	2	1	0	0	1	12	П
5	Ishmael Leggett		29:14	2-11	2-5	7-8	4	4	8	3	4	13	2	1	3	0	2	24	1
24	William Jeffress		03:06	0-0	0-0	0-0	0	0	0	1	0	0	0	0	0	0	0	-1	ıl
25	Guillermo Diaz Graham		20:39	3-5	2-3	0-0	1	3	4	1	0	8	1	0	1	0	0	15	ıl
Tear	n						2	2	4			0		1					_
Tota	ls			26-58	14-32	8-11	11	24	35	11	14	74	14	8	5	2	6	11	i
										_			_			_			

Shooti	ng By Pe	eriod
1st FG%	12-27	44.4%
3PT%	8-19	42.1%
FT%	3-3	100%
2 <sup>nd</sup> FG%	14-31	45.2%
3PT%	6-13	46.2%
FT%	5-8	62.5%
GM FG%	26-58	44.8%
3PT%	14-32	43.8%
FT%	8-11	72.7%
Dead	Ball Rebo	unds: 2, 0

. Hairio						٠									50	-		1 1 0 /0	12-21	44.4
Blake Hinson	H	36:54	11-19	5-13	0-0	1	3	4	1	0	27	2	0	1	0	1	12	3PT%	8-19	42.1
Zack Austin	F	17:32	1-2	1-2	0-0	0	0	0	1	0	3	0	0	0	0	0	-15	FT%	3-3	100
Federiko Federiko	С	19:21	1-2	0-0	0-0	1	2	3	1	0	2	1	2	0	2	1	-4	2 <sup>nd</sup> FG%	14-31	45.2
Carlton Carrington	G	36:20	3-8	2-6	1-2	0	8	8	3	5	9	6	3	0	0	1	12	3PT%	6-13	46.2
Jaland Lowe	G	36:54	5-11	2-3	0-1	2	2	4	0	5	12	2	1	0	0	1	12	FT%	5-8	62.5
Ishmael Leggett		29:14	2-11	2-5	7-8	4	4	8	3	4	13	2	1	3	0	2	24	GM FG%	26-58	44.8
William Jeffress		03:06	0-0	0-0	0-0	0	0	0	1	0	0	0	0	0	0	0	-1	3PT%	14-32	43.8
Guillermo Diaz Graham		20:39	3-5	2-3	0-0	1	3	4	1	0	8	1	0	1	0	0	15	FT%	8-11	72.7
m						2	2	4			0		1					Dead F	Ball Rebo	unds: 2
als			26-58	14-32	8-11	11	24	35	11	14	74	14	8	5	2	6	11			
												Te	echn	ical	Fou	ls::N	ONE			
nia - 62		Do.	cord: 10	LG (10.4	`															

irgii	nia - 63	Re	cord: 19	-6 (10-	4)													
			FG	3P	FT	Re	bou	nds	Fo	uls	TP	46	то	СТ	Blo	cks	+/-	ıſ
NO.	Name	Min	M-A	M-A	M-A	OR	DR	TOT	PF	FD	11	AS	10	31	BS	BA	+/-	ıŀ
22	Jordan Minor F	07:40	2-4	0-0	0-0	0	0	0	1	0	4	0	0	0	0	1	6	ıl
2	Reece Beekman G	33:25	8-14	0-1	3-4	0	6	6	3	4	19	5	2	1	0	1	-7	ıl
4	Andrew Rohde G	26:19	1-4	1-2	0-0	0	0	0	1	0	3	6	0	0	0	0	-1	ı
11	Isaac McKneely G	36:56	5-9	2-6	3-3	0	3	3	2	1	15	3	1	0	0	0	-13	Н
13	Ryan Dunn G	35:09	4-6	0-0	0-2	1	2	3	3	3	8	1	1	0	5	0	-9	Н
0	Blake Buchanan	13:07	2-3	0-0	0-0	0	1	1	1	1	4	1	1	1	1	0	-11	ı
10	Taine Murray	13:20	1-2	0-1	1-2	0	1	1	2	1	3	0	0	0	0	0	-9	ıl
34	Jacob Groves	24:04	2-6	1-4	2-2	0	3	3	1	1	7	1	0	1	0	0	-8	ıl
1	Dante Harris	10:00	0-2	0-0	0-0	0	2	2	0	0	0	2	0	1	0	0	-3	
Tear	m					2	4	6			0		0					
Tota	ıls		25-50	4-14	9-13	3	22	25	14	11	63	19	5	4	6	2	-11	

L		Shooti	ng By Pe	riod
	1 <sup>st</sup>	FG%	13-27	48.1%
ı		3PT%	2-6	33.3%
		FT%	3-3	100%
ı	2 <sup>nd</sup>	FG%	12-23	52.2%
		3PT%	2-8	25.0%
ı		FT%	6-10	60%
	GM	FG%	25-50	50.0%
ı		3PT%	4-14	28.6%
L		FT%	9-13	69.2%

ΙE			
	Shooti	ng By Pe	eriod
-	1st FG%	13-27	48.1%
	3PT%	2-6	33.3%
,	FT%	3-3	100%
	2 <sup>nd</sup> FG%	12-23	52.2%
3	3PT%	2-8	25.0%
ш	FT%	6-10	60%
1	GM FG%	25-50	50.0%
)	3PT%	4-14	28.6%
3	FT%	9-13	69.2%
	Dood	Dall Daha	unde: 2 0

trong, Brian C	'Connell, Ra	ymie Styon
Shoo	ting By Pe	riod
1 <sup>st</sup> FG%	12-27	44.4%
3PT%	8-19	42.1%
FT%	3-3	100%
2 <sup>nd</sup> FG%	14-31	45.2%

ng, Brian O'Connell, Raymie Styons	
Shooting By Period	

NC44

Wake Fores

#### GAME 26 VS. WAKE FOREST

Official Basketball Box Score - Final **Wake Forest at Virginia** 02/17/24 John Paul Jones Arena, Charlottesville #21 Virginia vs Wake Forest Men's Basketball

Officials: Bill Covington, Jr., Tony Henderson, Mark Schnur

Wake	Forest - 47		Rec	cord: 16	9 (8-6)																
				FG	3P	FT	FT Rebounds		Fo	uls	TP	40	то	СТ	Blo	cks	+/-	Shootii	ng By Pe	eriod	
NO.	Name		Min	M-A	M-A	M-A	OR	DR	TOT	PF	FD	IP	AS	10	31	BS	BA	+/-	1st FG%	9-29	31.0%
11	Andrew Carr	F	22:47	1-7	0-3	2-2	3	5	8	0	2	4	0	1	0	0	2	-9	3PT%	2-10	20.0%
4	Efton Reid	С	36:19	5-11	0-2	0-0	6	6	12	2	2	10	2	2	0	1	1	2	FT%	2-2	100%
0	Kevin Miller	G	27:18	3-8	1-2	2-2	0	1	1	2	2	9	2	4	0	0	2	-5	2 <sup>nd</sup> FG%	10-26	38.5%
2	Cameron Hildreth	G	30:43	2-10	0-2	0-1	0	5	5	1	2	4	4	1	1	0	4	-2	3PT%	3-11	27.3%
23	Hunter Sallis	G	37:19	5-10	2-4	0-0	0	3	3	3	0	12	1	1	1	0	2	-7	FT%	2-3	66.7%
20	Parker Friedrichsen		24:40	2-5	1-4	0-0	0	2	2	1	0	5	1	0	0	0	1	8	GM FG%	19-55	34.5%
30	Damari Monsanto		17:13	1-4	1-4	0-0	0	6	6	3	2	3	1	0	1	1	1	7	3PT%	5-21	23.8%
33	Matthew Marsh		03:41	0-0	0-0	0-0	0	0	0	1	0	0	0	1	0	0	0	-4	FT%	4-5	80.0%
Tear	n						1	0	1			0		2					Dead	Ball Rebo	ounds: 1,
Tota	ls			19-55	5-21	4-5	10	28	38	13	10	47	11	12	3	2	13	-2			
												Te	chni	cal F	ouls	:Mille	er 2 <sup>no</sup>	<sup>1</sup> 9:11			

																. IVIIIIC				
irgin	ia - 49		Red	cord: 20	-6 (11-4	4)						_								
				FG	3P	FT	Re	bou	nds	Fo	uls	TP	AS	Τ0	СТ	Blo	cks	+/-	Shootii	ng By Pe
NO.	Name		Min	M-A	M-A	M-A	OR	DR	TOT	PF	FD	IP	AS	10	31	BS	BA	+/-	1st FG%	10-24
22	Jordan Minor	F	19:24	0-1	0-0	0-2	0	4	4	0	1	0	0	0	1	1	1	6	3PT%	1-6
2	Reece Beekman	G	33:25	9-16	2-3	0-1	1	5	6	1	2	20	4	2	1	0	0	-2	FT%	0-2
4	Andrew Rohde	G	26:50	1-6	1-3	0-0	0	2	2	0	0	3	4	0	0	1	0	4	2 <sup>nd</sup> FG%	12-30
11	Isaac McKneely	G	36:10	5-12	1-4	1-2	0	2	2	1	3	12	0	1	1	2	1	3	3PT%	3-7
13	Ryan Dunn	G	32:03	3-8	0-2	0-3	3	6	9	1	2	6	1	0	1	7	0	11	FT%	1-9
1	Dante Harris		11:46	1-2	0-0	0-0	0	1	1	3	1	2	0	2	1	0	0	3	GM FG%	22-54
0	Blake Buchanan		20:36	3-7	0-0	0-3	4	3	7	2	2	6	0	1	0	2	0	-4	3PT%	4-13
34	Jacob Groves		15:03	0-2	0-1	0-0	1	0	1	3	1	0	2	1	0	0	0	-5	FT%	1-11
10	Taine Murray		04:43	0-0	0-0	0-0	0	1	1	0	0	0	0	0	0	0	0	-6	Dead	Ball Rebo
Tean	n		•	•	•	•	1	2	3			0		1						
Tota	ls			22-54	4-13	1-11	10	26	36	11	12	49	11	8	5	13	2	2		

	_		
+/-	Shooti	ng By Pe	riod
	1st FG%	10-24	41.7%
6	3PT%	1-6	16.7%
-2	FT%	0-2	0%
4	2 <sup>nd</sup> FG%	12-30	40.0%
3	3PT%	3-7	42.9%
11	FT%	1-9	11.1%
3	GM FG%	22-54	40.7%
-4	3PT%	4-13	30.8%
-5	FT%	1-11	9.1%
-6	Dead	Ball Rebo	unds:4 (

echnical Fouls:Team	1 <sup>st</sup> 3:15Harris 2 <sup>nd</sup> 9:11

	WFU	UVA	Points from	M/F11	UVA				
Biggest lead	E (1st 2-20)	7 (2 <sup>nd</sup> 9:12)		_	-	Period	by Pe	eriod S	
	- (	,	Turriovers	9	13		1st	2nd	TOT
Best Scoring Run	8(1 <sup>st</sup> 8:01)	7(2 <sup>nd</sup> 19:29)	Paint	24	26				
Lead Changes		7	Second Chance	8	7	WFU	22	25	47
Times Tied		2	Fast Breaks	7 2		UVA	21	28	49
Time with Lead	10:19	28:06	Bench	8	8	UVA	21	20	49

PIT UVA

| Best Scoring Run | 8(2<sup>nd</sup> 19:43) | 9(2<sup>nd</sup> 16:30) | | Lead Changes | 11

14 (2<sup>nd</sup> 3:02) 3 (1<sup>st</sup> 17:03) Turnovers

06:44

#### GAME 27 - VIRGINIA TECH 75, VIRGINIA 41



Biggest lead

Times Tied

Official Basketball Box Score - Fina Virginia at Virginia Tech

Virgir	/irginia - 41 Record: 20-7 (11-5)																	
				FG	3P	FT	Re	bou	nds	Fo	uls	TP	40	то	ет	Blo	cks	+/-
NO.	Name		Min	M-A	M-A	M-A	OR	DR	TOT	PF	FD	11-	АЗ	10	31	BS	BA	+/-
22	Jordan Minor	F	13:47	1-4	0-0	3-5	1	0	1	2	3	5	0	1	0	0	2	-8
2	Reece Beekman	G	30:15	3-10	1-3	0-0	0	3	3	2	1	7	2	3	0	0	1	-30
4	Andrew Rohde	G	15:56	0-2	0-2	0-0	0	1	1	1	0	0	1	2	0	0	0	-18
11	Isaac McKneely	G	29:08	4-8	1-4	2-2	0	2	2	2	1	11	1	0	0	0	0	-25
13	Ryan Dunn	G	21:54	1-2	0-0	0-0	1	4	5	3	0	2	0	1	0	1	0	-18
0	Blake Buchanan		17:19	0-5	0-0	0-0	1	4	5	3	0	0	0	0	0	2	0	-19
1	Dante Harris		24:04	3-8	0-2	0-0	0	3	3	0	1	6	2	1	2	0	0	-16
10	Taine Murray		13:05	1-3	0-0	0-0	1	0	1	0	0	2	0	0	0	0	1	-9
34	Jacob Groves		17:14	1-1	0-0	0-0	1	3	4	1	0	2	0	1	1	0	0	-16
35	Leon Bond III		09:46	1-4	0-0	0-0	1	-1	2	2	0	2	0	1	0	0	0	-7
12	Elijah Gertrude		07:32	2-5	0-1	0-0	0	0	0	0	0	4	1	0	1	0	1	-4
Tear	n						1	0	1			0		2				
Tota	ls	17-52	2-12	5-7	7	21	28	16	6	41	7	12	4	3	5	-34		
	Technical Fouls::NONE																	

7		Shooti	ng By Pe	eriod
•	1 <sup>st</sup>	FG%	8-25	32.0%
8		3PT%	0-5	0.0%
0		FT%	0-1	0%
8	2 <sup>nd</sup>	FG%	9-27	33.3%
5		зрт%	2-7	28.6%
8		FT%	5-6	83.3%
9	GM	FG%	17-52	32.7%
6		зрт%	2-12	16.7%
9		FT%	5-7	71.4%
6		Dead	Ball Rebo	unds: 3, 0
7				

Shooting By Period

1st FG% 13-26 50.0%

3PT% 4-11 36.4%

FT% 6-9 66.7%

2nd FG% 14-27 51.9%

3PT% 4-12 33.9%

FT% 7-8 87.5%

GM FG% 27-53 50.99%

3PT% 8-23 34.8%

FF% 13-17 76.5%

Dead Ball Rebounds 4.0

Dead Ball Rebounds 4.0

	Technical Fouls::NONE																		
Virgi	irginia Tech - 75 Record: 15-11 (7-8)																		
	FG 3P FT Rebounds Fouls TP AS TO ST Blocks +/-															łΓ			
NO.	Name		Min	M-A	M-A	M-A	OR	DR	TOT	PF	FD	IP	AS	10	51	BS	BA	+/-	Н
31	Robbie Beran	F	28:06	4-4	2-2	3-3	1	3	4	0	1	13	0	1	0	3	0	33	Н
15	Lynn Kidd	С	18:25	5-5	0-0	4-4	1	6	7	1	6	14	0	0	1	1	0	24	Н
0	Hunter Cattoor	G	24:59	2-6	2-4	0-0	0	2	2	1	0	6	1	0	1	0	0	18	1 12
2	MJ Collins	G	36:28	2-9	0-3	0-0	1	4	5	1	0	4	5	3	0	0	0	36	Н
3	Sean Pedulla	G	28:21	2-8	0-4	4-4	0	5	5	0	5	8	1	0	1	0	2	22	Н
23	Tyler Nickel		26:29	5-9	2-5	1-2	0	4	4	1	1	13	6	1	0	0	0	31	П
34	Mylyjael Poteat		17:48	5-7	0-0	1-4	1	1	2	1	3	11	2	0	1	0	1	12	Н
13	Jaydon Young		05:25	2-2	2-2	0-0	0	0	0	0	0	6	1	0	0	0	0	4	Н
5	Patrick Wessler		03:47	0-0	0-0	0-0	0	0	0	1	0	0	0	0	0	1	0	-2	-
10	Brandon Rechsteiner		03:47	0-0	0-0	0-0	0	1	1	0	0	0	1	0	0	0	0	-2	
11	John Camden		03:47	0-1	0-1	0-0	0	0	0	0	0	0	0	0	0	0	0	-2	
33	Michael Ward		01:19	0-1	0-1	0-0	0	0	0	0	0	0	0	0	0	0	0	-2	
55	Conner Venable		01:19	0-1	0-1	0-0	0	0	0	0	0	0	0	0	0	0	0	-2	
Tear	n						1	1	2			0		2					
<b>-</b> .	1-			07.50	0.00	40 47	-	07	00	^	40	7	į	-		-	^	0.4	

		Min	M-A	M-A	M-A	OR	DR	TOT	PF	FD	TP	AS	.0	ST	BS	ВА	+/-
n	F	28:06	4-4	2-2	3-3	1	3	4	0	1	13	0	1	0	3	0	33
	С	18:25	5-5	0-0	4-4	1	6	7	1	6	14	0	0	1	1	0	24
or	G	24:59	2-6	2-4	0-0	0	2	2	1	0	6	1	0	1	0	0	18
	G	36:28	2-9	0-3	0-0	1	4	5	1	0	4	5	3	0	0	0	36
1	G	28:21	2-8	0-4	4-4	0	5	5	0	5	8	1	0	1	0	2	22
		26:29	5-9	2-5	1-2	0	4	4	1	1	13	6	1	0	0	0	31
eat		17:48	5-7	0-0	1-4	1	1	2	1	3	11	2	0	1	0	1	12
ng		05:25	2-2	2-2	0-0	0	0	0	0	0	6	1	0	0	0	0	4
sler		03:47	0-0	0-0	0-0	0	0	0	1	0	0	0	0	0	1	0	-2
chsteiner		03:47	0-0	0-0	0-0	0	1	1	0	0	0	1	0	0	0	0	-2
n		03:47	0-1	0-1	0-0	0	0	0	0	0	0	0	0	0	0	0	-2
d		01:19	0-1	0-1	0-0	0	0	0	0	0	0	0	0	0	0	0	-2
able		01:19	0-1	0-1	0-0	0	0	0	0	0	0	0	0	0	0	0	-2
						4	4	2			0		2				

ream						- 1	- 1	2			U					
Totals			27-5	3 8-23	13-17	5	27	32	6	16	75	17	7	4	5 3	34
												Τe	chni	ical F	ouls::N	IONE
	Cavs	Hokie	es	Points	s from		Cavs	Но	kies	i 1=		J L.	. D		corina	1
Biggest lead	1 (1st 12:40)	ac rand.	4.02)					_		4 6	erio	a by	Per	100 5	coring	
	,		- /	Turno	vers		4	1 2	24				1st	2nd	TOT	
Best Scoring Run	5(2 <sup>nd</sup> 16:57)	20(1st 1	:02)	Paint			26	- 3	36	1 t	^	_	16	25	41	
Lead Changes		2		Secor	nd Char	nce	3		6	11	Ca	vs	16	25	41	
Times Tied		3		Fast E	Breaks		4		4	] [	Hok		36	39	75	
Time with Lead	00:16	37:4:	2	Bench	1		16		30	71	пок	ies	30	39	/5	

#### GAME 28 - NO. 10 NORTH CAROLINA 54, VIRGINIA 44



Official Basketball Box Score - Final North Carolina at Virginia

Luckie, Matt Potter, Tony Chiazza

																Offic	ials: Ja	imie Luckie, Ma	tt Potter, I	ony Chiazza
North	Carolina - 54	Re	cord: 21	-6 (13-	3)															
			FG	3P	FT	Re	bou	nds	Fo	uls	TD	AS	τ0	от.	Blo	cks	+/-	Shooti	ng By Pe	eriod
NO.	Name	Min	M-A	M-A	M-A	OR	DR	TOT	PF	FD	IP	AS	10	51	BS	BA	+/-	1st FG%	10-27	37.0%
5	Armando Bacot F	26:35	4-7	0-0	2-2	5	8	13	3	2	10	2	1	0	2	3	7	3PT%	5-12	41.7%
55	Harrison Ingram F	33:50	3-6	0-1	1-3	2	8	10	2	4	7	1	1	1	0	0	0	FT%	1-3	33.3%
2	Elliot Cadeau G	26:42	2-8	0-2	0-0	0	2	2	3	2	4	6	1	0	0	1	6	2 <sup>nd</sup> FG%	6-23	26.1%
3	Cormac Ryan G	33:47	6-12	6-11	0-0	0	1	1	4	0	18	0	1	0	1	0	10	3PT%	2-10	20.0%
4	RJ Davis G	37:01	1-14	1-8	9-10	1	3	4	2	6	12	1	3	1	2	2	7	FT%	14-16	87.5%
7	Seth Trimble	14:24	0-1	0-0	0-0	0	2	2	1	0	0	1	0	0	0	1	10	GM FG%	16-50	32.0%
24	Jae'Lyn Withers	11:55	0-1	0-0	2-2	1	4	5	0	2	2	0	0	0	1	0	11	3PT%	7-22	31.8%
13	Jalen Washington	12:00	0-1	0-0	1-2	0	6	6	1	1	1	0	2	0	4	0	7	FT%	15-19	78.9%
8	Paxson Wojcik	02:21	0-0	0-0	0-0	0	0	0	0	0	0	0	0	0	0	0	-4	Dead	Ball Rebo	unds: 1, 0
32	James Okonkwo	01:25	0-0	0-0	0-0	0	0	0	2	0	0	0	0	0	0	0	-4			
Tear	n					0	0	0			0		1							
Tota	lls		16-50	7-22	15-19	9	34	43	18	17	54	11	10	2	10	7	10			
												Te	chn	ical	Foul	s::N	ONE			

0	-4				
7	10				
::N	ONE				
ks			Shooti	ng By Pe	eriod
BA	+/-	1 <sup>st</sup>	FG%	5-30	16.7%
2	2		3PT%	0-6	0.0%
2	-10		FT%	6-8	75%
0	-6	2 <sup>nd</sup>	FG%	11-28	39.3%
1	-12		зрт%	2-8	25.0%
1	-3		FT%	4-7	57.1%
0	-12	GM	FG%	16-58	27.6%
1	-7		3PT%	2-14	14.3%
2	0		FT%	10-15	66.7%

Virgi	nia - 44		Re	cord: 20	-8 (11-	6)												
				FG	3P	FT	Re	bοι	nds	Fo	uls	TP	•	то	ОТ.	Blo	cks	
NO.	Name		Min	M-A	M-A	M-A	OR	DR	TOT	PF	FD	IP	AS	10	51	BS	BA	+/-
22	Jordan Minor	F	24:52	5-9	0-0	2-3	6	4	10	4	3	12	0	0	0	1	2	2
2	Reece Beekman	G	37:05	4-14	0-1	2-2	0	7	7	3	5	10	5	2	1	1	2	-10
4	Andrew Rohde	G	14:31	1-4	1-4	0-0	0	0	0	0	0	3	0	1	0	0	0	-6
11	Isaac McKneely	G	35:14	2-9	1-5	2-2	0	1	1	2	1	7	0	2	0	0	1	-12
13	Ryan Dunn	G	23:30	1-5	0-1	0-0	0	4	4	3	2	2	0	0	0	3	1	-3
0	Blake Buchanan		15:08	1-3	0-0	0-0	0	-1	1	1	1	2	0	0	0	1	0	-12
34	Jacob Groves		19:24	0-3	0-1	0-0	0	2	2	2	1	0	0	0	0	1	1	-7
-1	Dante Harris		09:22	1-4	0-0	0-0	2	2	4	0	0	2	0	0	2	0	2	0
10	Taine Murray		01:55	0-0	0-0	0-0	0	1	1	0	0	0	0	0	0	0	0	-3
12	Elijah Gertrude		18:59	1-7	0-2	4-8	1	2	3	2	5	6	0	0	2	0	1	1
Tear	n						2	4	6			0		1				
Tota	ls			16-58	2-14	10-15	11	28	39	17	18	44	5	6	5	7	10	-10
													T	echn	ical	Fou	ls::N	ON

	UNC	UVA	<b></b>						
Biggest lead	10 (10) 1 10)	0 (48) 40 04)		UNC	UVA	Period	by P	eriod S	coring
		2 (1st 19:21)	Turnovers	7	11		1st	2nd	TOT
Best Scoring Run	7(1st 11:30)	6(1st 2:10)	Paint	18	22				
Lead Changes	1	l	Second Chance	10	10	UNC	26	28	54
Times Tied	1	l	Fast Breaks	8	3	UVA	16	28	
Time with Lead	38:31	00:13		3	10	UVA	16	28	44

#### GAME 29 - VIRGINIA 72, BOSTON COLLEGE 68



Official Basketball Box Score - Final Virginia at Boston College 02/28/24 Silvio O. Contle Forum, Chestrut Hill, Mass. Virginia at Boston College

	· ·							virgiri	ia ai bi	ston	Colle	ge			041	-1-1	D 0		Dil Contrator		
Virgi	nia - 72		Re	cord: 21	I-8 (12-	6)									Om	cials:	Hon G	roover	, Bill Covington	Jr., Glarenc	e Armstrong
				FG	3P	FT	Re	bou	nds	Fo	uls	TD	AS	τ0	от.	Blo	cks	,	Shoot	ng By Pe	eriod
NO.	Name		Min	M-A	M-A	M-A	OR	DR	тот	PF	FD	IP	AS	10	51	BS	BA	+/-	1st FG%	11-28	39.3%
22	Jordan Minor	F	21:07	1-6	0-0	2-2	2	3	5	1	2	4	1	0	0	0	3	2	3PT%	2-9	22.2%
2	Reece Beekman	G	32:27	5-8	0-1	8-10	0	5	5	1	6	18	8	2	0	1	1	7	FT%	3-4	75%
11	Isaac McKneely	G	33:54	4-8	3-6	3-4	0	4	4	1	3	14	0	0	2	0	0	10	2 <sup>nd</sup> FG%	13-26	50.0%
13	Ryan Dunn	G	28:14	3-9	0-2	2-4	3	10	13	1	2	8	1	2	1	1	0	2	3PT%	6-12	50.0%
34	Jacob Groves	G	29:46	5-11	3-6	0-0	1	3	4	1	1	13	0	0	0	0	0	3	FT%	13-18	72.2%
0	Blake Buchanan		18:24	2-3	0-0	1-2	1	1	2	5	1	5	0	0	0	2	0	1	GM FG%	24-54	44.4%
1	Dante Harris		10:18	1-2	0-1	0-0	0	1	1	3	0	2	0	0	0	0	0	-7	3PT%	8-21	38.1%
4	Andrew Rohde		18:40	2-5	1-3	0-0	0	1	1	0	0	5	1	0	0	0	0	2	FT%	16-22	72.7%
10	Taine Murray		07:10	1-2	1-2	0-0	0	1	1	0	0	3	1	1	0	0	0	0	Dead	Ball Rebo	unds: 4, 0
Tear	m						0	1	1			0		0							
Tota	als			24-54	8-21	16-22	7	30	37	13	15	72	12	5	3	4	4	4			

+/-	Shootii	ng By Pe	riod
	1st FG%	11-28	39.3%
2	3PT%	2-9	22.2%
7	FT%	3-4	75%
10	2 <sup>nd</sup> FG%	13-26	50.0%
2	3PT%	6-12	50.0%
3	FT%	13-18	72.2%
1	GM FG%	24-54	44.4%
-7	3PT%	8-21	38.1%
2	FT%	16-22	72.7%
0	Dead	Ball Bebo	unds:4 0

2	5	3	4	4	4	
T	ohn	ioal	Eaul	oN/	JNE	١

Bosto	on College - 68		Re	cord: 15	5-13 (6-	-11)													
NO	Name		Min	FG M-A	3P M-A	FT M-A		bou DR	nds TOT	_	uls FD	TP	AS	то	ST	Blo	cks BA	+/-	١
12	Quinten Post	F	37:32	6-14	1-4	11-11	1	9	10	3	5	24	2	1	1	2	1	-5	П
21	Devin McGlockton	F	24:50	4-6	0-0	1-1	1	0	1	5	1	9	0	0	0	0	0	-4	П
1	Claudell Harris Jr.	G	30:09	3-9	1-5	1-2	0	1	1	1	1	8	2	0	0	0	1	-13	П
3	Jaeden Zackery	G	37:32	5-9	1-1	1-1	0	6	6	3	3	12	4	1	3	0	1	-5	П
45	Mason Madsen	G	35:08	4-14	1-10	1-1	2	2	4	1	1	10	4	2	0	1	0	-2	П
13	Donald Hand Jr.		13:59	1-3	1-2	0-0	0	2	2	1	0	3	0	0	0	0	0	9	П
2	Armani Mighty		02:28	0-1	0-0	0-2	2	0	2	0	1	0	0	0	0	0	1	1	П
10	Prince Aligbe		18:22	1-2	0-0	0-0	0	3	3	1	1	2	0	0	1	1	0	-1	П
Tear	n						0	1	1			0		0					ľ
Tota	ls			24-58	5-22	15-18	6	24	30	15	13	68	12	4	5	4	4	-4	ı
					•	•				•			Te	echn	ical	Fou	ls::N	ONE	

_			
	Shoot	ing By Pe	eriod
1	1st FG%	10-29	34.5%
1	3PT%	2-11	18.2%
	FT%	1-4	25%
3	2 <sup>nd</sup> FG%	14-29	48.3%
	3PT%	3-11	27.3%
ı	FT%	14-14	100%
ı	GM FG%	24-58	41.4%
	3PT%	5-22	22.7%
	FT%	15-18	83.3%
1	Dead	Ball Rebo	ounds: 1, 1
7			

	UVA	BC
Biggest lead	9 (1 <sup>st</sup> 13:32)	3 (2 <sup>nd</sup> 8:25)
Best Scoring Run	11(2 <sup>nd</sup> 4:35)	7(2 <sup>nd</sup> 12:52)
Lead Changes	6	
Times Tied	4	1
Times with I and	20,00	20,00

Points from	UVA	BC	l
Turnovers	1	10	lt
Paint	28	30	lt
Second Chance	12	8	
Fast Breaks	3	2	li
Bench	15	5	

Period	by Pe	eriod S	coring
	1st	2nd	TOT
UVA	27	45	72
вс	23	45	68

#### GAME 30 - NO. 10 DUKE 73, VIRGINIA 48



Official Basketball Box Score - Final Virginia at Duke 03/02/24 Cameron Indoor Stadium, Durham, NC 2023-24 Men's Basketball

Officials: Brian O'Connell, Lamar Simpson, Brent Hampton

				FG	3P	FT	Da	ha	m d a	E	ula					Dia	cks		Chaoth	ng By Pe	wlad
				-	-						uls	TP	AS	то	ST			+/-			
NO.	Name		Min	M-A	M-A	M-A	OR	DR	TOT	PF	FD				•	BS	BA		1st FG%	6-26	23.1%
22	Jordan Minor	F	12:42	0-1	0-0	0-0	0	0	0	2	0	0	1	1	0	0	1	-15	3PT%	1-6	16.7%
2	Reece Beekman	G	34:44	7-15	1-3	3-3	3	3	6	0	4	18	7	4	3	1	1	-22	FT%	5-7	71.4%
11	Isaac McKneely	G	33:51	3-11	2-5	4-4	1	1	2	1	3	12	1	1	0	0	0	-21	2 <sup>nd</sup> FG%	11-29	37.9%
13	Ryan Dunn	G	30:49	4-9	1-2	0-0	3	3	6	3	0	9	0	2	0	5	1	-23	3PT%	4-11	36.4%
34	Jacob Groves	G	23:21	2-5	1-3	0-0	1	1	2	1	1	5	0	0	0	1	0	-21	FT%	4-6	66.7%
4	Andrew Rohde		23:29	0-3	0-3	1-2	0	1	1	0	1	1	3	2	0	0	0	-11	GM FG%	17-55	30.9%
0	Blake Buchanan		17:04	1-4	0-0	0-2	1	3	4	1	1	2	0	0	0	0	0	-7	3PT%	5-17	29.4%
1	Dante Harris		10:41	0-3	0-1	1-2	0	6	6	0	1	1	0	1	0	0	0	-4	FT%	9-13	69.2%
10	Taine Murray		07:11	0-2	0-0	0-0	0	1	1	0	0	0	0	0	0	0	1	-4	Dead	Ball Rebo	unds: 2,
12	Elijah Gertrude		03:39	0-2	0-0	0-0	0	0	0	1	0	0	0	0	0	0	0	1			
35	Leon Bond III		02:29	0-0	0-0	0-0	0	0	0	0	0	0	0	0	0	0	0	2			
Tear	m						1	0	1			0		1							
Tota	ıls			17-55	5-17	9-13	10	19	29	9	11	48	12	12	3	7	4	-25			

uke	- 73		Red	cord: 23	-6 (14-4	1)																
				FG	3P	FT	Re	bοι	ınds	Fo	uls	TD	AS	т0	СТ	Blo	cks	+/-		Shootin	ng By Pe	riod
NO.	Name		Min	M-A	M-A	M-A	OR	DR	TOT	PF	FD	11	AS	10	31	BS	BA	+/-	151	FG%	17-29	58.6%
25	Mark Mitchell	F:	25:22	3-5	0-0	4-7	2	3	5	1	4	10	1	1	0	2	2	21		3PT%	3-9	33.3%
30	Kyle Filipowski	C	28:51	9-14	1-1	2-2	3	4	7	1	1	21	2	2	3	1	3	24		FT%	3-3	100%
0	Jared McCain	G :	30:34	3-8	0-3	1-1	0	6	6	1	2	7	0	1	2	0	0	18	2 <sup>n</sup>	FG%	13-32	40.6%
3	Jeremy Roach	G :	34:55	3-9	0-4	0-0	0	2	2	0	0	6	5	1	1	0	1	23		3PT%	3-10	30.0%
5	Tyrese Proctor	G :	29:00	6-8	3-4	0-0	0	4	4	3	1	15	5	2	0	0	0	24		FT%	4-7	57.1%
12	TJ Power	1	13:24	2-5	2-5	0-0	0	0	0	1	0	6	0	0	0	0	0	11	GN	IFG%	30-61	49.2%
13	Sean Stewart		14:38	3-6	0-0	0-0	2	6	8	1	0	6	1	1	1	1	1	4		3PT%	6-19	31.6%
15	Ryan Young	-	09:45	1-2	0-0	0-0	0	1	1	0	0	2	3	0	0	0	0	3		FT%	7-10	70.0%
2	Jaylen Blakes	-	08:23	0-3	0-1	0-0	2	0	2	0	0	0	0	0	1	0	0	-1		Dead I	Ball Rebo	unds: 3, 0
55	Spencer Hubbard	-	03:44	0-1	0-1	0-0	0	0	0	3	1	0	0	1	0	0	0	0				
20	Neal Begovich	-	01:24	0-0	0-0	0-0	1	0	1	0	0	0	0	0	0	0	0	-2				
Tean	n						2	4	6			0		1								
Tota	ls			30-61	6-19	7-10	12	30	42	11	9	73	17	10	8	4	7	25				

	UVA	Duke	Points from	IIVA	Duke		_		
Biggest lead	a (15t (a a ()	an cond a con		OVA	Duke	Period	оу Ре	riod S	coring
	, ,	29 (2 <sup>nd</sup> 6:49)	Turnovers	9	16		1st	2nd	TOT
Best Scoring Run	5(2 <sup>nd</sup> 18:47)	8(1 <sup>st</sup> 6:55)	Paint	18	44				
Lead Changes		1	Second Chance	4	8	UVA	18	30	48
Times Tied		1	Fast Breaks	8	10	Duke	40	33	73
Time with Lead	00:15	39:16	Bench	4	14	Duke	40	33	/3

#### GAME 31 VS. GEORGIA TECH



Official Basketball Box Score - Final **Georgia Tech at Virginia** 03/09/24 John Paul Jones Arena, Charlottesville Virginia vs Georgia Tech Men's Basketball

Officials: Lee Cassel, A.J. Desai, Isaac Barnett

Georg	jia Tech - 57		Re	cord: 14	-17 (7-	-13)												
				FG	3P	FT	Re	bou	nds	Fo	uls	TP	Λς.	то	ет	Blo	cks	+/-
NO.	Name		Min	M-A	M-A	M-A	OR	DR	TOT	PF	FD				٥.	BS	BA	T/-
5	Tafara Gapare	F	26:03	1-6	0-2	1-2	0	4	4	0	1	3	1	2	0	1	1	-16
11	Baye Ndongo	F	31:58	8-12	0-0	5-6	5	4	9	0	5	21	0	5	1	1	2	-8
2	Naithan George	G	32:47	4-10	0-3	0-0	0	4	4	1	0	8	5	3	0	0	1	-7
13	Miles Kelly	G	22:34	0-4	0-3	0-0	0	1	1	1	0	0	0	1	1	0	0	-20
14	Kowacie Reeves Jr.	G	21:49	2-6	1-4	2-2	0	4	4	1	1	7	0	0	0	0	0	-5
1	Kyle Sturdivant		25:46	3-8	2-5	0-0	1	2	3	0	0	8	4	0	0	0	0	-3
3	Dallan "Deebo" Coleman		16:04	2-4	1-3	1-1	1	2	3	0	1	6	1	0	1	0	0	-1
12	Tyzhaun Claude		15:38	1-1	0-0	2-2	1	3	4	1	1	4	0	0	0	0	0	-5
4	Carter Murphy		07:21	0-1	0-1	0-0	0	0	0	0	0	0	0	0	0	0	0	-10
Tear	n						1	1	2			0		1				
Tota	ls			21-52	4-21	11-13	9	25	34	4	9	57	11	12	3	2	4	-15

Shoot	ing By Pe	eriod
1 <sup>st</sup> FG%	10-24	41.7%
3PT%	1-8	12.5%
FT%	3-4	75%
2 <sup>nd</sup> FG%	11-28	39.3%
3PT%	3-13	23.1%
FT%	8-9	88.9%
GM FG%	21-52	40.4%
3PT%	4-21	19.0%
FT%	11-13	84.6%
Deac	Ball Rebo	unds: 2, 0

													T	echn	ical	Foul	s::N	ONE
Virgi	nia - 72		Red	ord: 22	9 (13-7)							_						
				FG	3P	FT	Re	bou	nds	Fo	uls	TP	4.0	то	СТ	Blo	cks	+/-
NO.	Name		Min	M-A	M-A	M-A	OR	DR	TOT	PF	FD	IP	AS	10	51	BS	BA	+/-
22	Jordan Minor	F	09:53	2-3	0-0	0-0	0	0	0	1	0	4	0	2	0	1	0	8
2	Reece Beekman	G	35:23	8-10	3-4	2-4	0	6	6	0	2	21	9	1	3	1	0	12
11	Isaac McKneely	G	34:56	6-12	4-8	0-0	0	3	3	0	2	16	3	1	1	0	0	12
13	Ryan Dunn	G	23:35	1-2	0-0	0-0	1	2	3	3	0	2	1	0	2	1	0	9
34	Jacob Groves	G	32:37	3-7	3-7	0-0	1	5	6	1	0	9	1	0	0	0	0	8
0	Blake Buchanan		17:43	1-4	0-0	0-0	0	2	2	3	0	2	0	0	0	1	1	7
10	Taine Murray		28:23	5-10	2-5	0-0	0	1	1	1	0	12	3	0	1	0	0	13
1	Dante Harris		16:17	2-7	0-2	0-0	0	2	2	0	0	4	1	0	2	0	1	8
24	Tristan How		00:45	1-1	0-0	0-0	0	1	1	0	0	2	0	0	0	0	0	-1
42	Bryce Walker		00:30	0-0	0-0	0-0	0	0	0	0	0	0	0	0	0	0	0	-1
Tear	n						1	0	1			0		1				
Tota	ls			29-56	12-26	2-4	3	22	25	9	4	72	18	5	9	4	2	15

Shooting By Period           1st FG%         15-28         53.6%           3PT%         7-14         50.0%           FT%         1-2         50%           2nd FG%         14-28         50.0%           3PT%         5-12         41.7%											
	15-28	53.6%									
3PT%	7-14	50.0%									
FT%	1-2	50%									
2 <sup>nd</sup> FG%	14-28	50.0%									
3PT%	5-12	41.7%									
FT%	1-2	50%									
GM FG%	29-56	51.8%									
3PT%	12-26	46.2%									
FT%	2-4	50.0%									

	GAT	UVA
Biggest lead	2 (1st 12:16)	23 (2 <sup>nd</sup> 6:05)
Best Scoring Run	7(2 <sup>nd</sup> 4:16)	6(1st 6:33)
Lead Changes		8
Times Tied		3
Time with Lead	02:15	31:32

Points from	GAT	UVA	Period	by P	eriod S	coring
Turnovers	4	19		1st	2nd	TOT
Paint	24	26			-00	
Second Chance	12	5	GAT	24	33	57
Fast Breaks	11	9	UVA	38	34	72
Bench	18	20	UVA	36	34	12

#### **GAME 32 AT ACC TOURNAMENT**

### THE LAST TIME

#### **VIRGINIA INDIVIDUALS**

- Scored 30 points: Kyle Guy vs. Marshall (12/31/18)
- Scored 40 points: Sean Singletary (41) at Miami (3/1/08)
- Two players with 20 points: Isaac McKneely (29) and Reece Beekman (21) vs. Florida State (2/10/24)
- •Three players with 20 points: Chris Williams (27), Roger Mason, Jr. (22) and Donald Hand (20) vs. Duke (1/5/00)
- Four players with 20 points: Chris Williams (23), Donald Hand (22), Adam Hall (21) and Travis Watson (20) vs.Georgetown (3/15/00)
- A player with back-to-back 25-point games: Joe Harris, 26 vs. Virginia Tech (2/12/13), 27 at North Carolina (2/16/13)
- One player scored in double figures: Isaac McKneely (11) at Virginia Tech (2/19/24)
- No players scored in double figures: vs. Florida (3/18/17)
- Five players scored in double figures: Ryan Dunn (13), Taine Murray (11), Reece Beekman (11), Jordan Minor (10), Isaac McKneely (10) vs. NC State (1/24/24)
- Six players scored in double figures: Sean Singletary (27), Adrian Joseph (13), Jamil Tucker (13), Mamadi Diane (12), Calvin Baker (11) and Laurynas Mikalauskas (11) vs. Maryland (3/9/08)
- Seven players scored in double figures: Cornel Parker (20), Junior Burrough (15), Ted Jeffries (14), Cory Alexander (13), Jason Williford (12), Yuri Barnes (11) and Doug Smith (11) vs. Clemson (1/13/93)
- · Had 15 rebounds: Mike Tobey (20) vs. Louisville (3/5/16)
- · Had 20 rebounds: Mike Tobey (20) vs. Louisville (3/5/16)
- Had 25 rebounds: Bob Mortell (25) vs. Washington & Lee (2/27/60)
- Two players with 10 rebounds: Francisco Caffaro (12) and Jayden Gardner (10) at Notre Dame (1/29/22)
- Three players with 10 rebounds: Jay Huff (12), Kihei Clark (11) and Braxton Key (10) at Syracuse (11/6/19)
- **Double-Double:** Jordan Minor (12 points, 10 rebounds) vs. North Carolina (2/24/24)
- Two players had a double-double: Jayden Gardner (22 points, 10 rebounds) and Francisco Caffaro (11 points and 12 rebounds) at Notre
- Three players had a double-double: Jason Williford (10 pts, 15 rebs), Ted Jeffries (23 pts, 10 rebs), and Cornel Parker (11 pts, 11 rebs) at William & Mary (1/25/93)
- **Double-Double with points and assists:** Reece Beekman (19 points, 11 assists) at Georgia Tech (1/20/24)
- Triple-Double: Ralph Sampson (15 pts, 22 rebs, 10 blks) vs. Old Dominion (12/29/79)
- Three Double-Doubles in a row: Sam Hauser [3] (13 pts, 10 rebs) at Notre Dame (12/30/20), (16 pts, 11 rebs) vs. Wake Forest (1/6/21), (17 pts, 10 rebs) at Boston College (1/9/21)
- Four Double-Doubles in a row: Mike Scott [5] (27 pts, 15 rebs) vs. Oklahoma (11/23/10), (16 pts, 10 rebs) vs. Wichita State (11/24/10), (17 pts, 12 rebs) at Minnesota (11/29/10), (21 pts, 13 rebs) at Virginia Tech (12/5/10), (10 pts, 13 rebs) vs. Radford (12/7/10)
- **20 points and 20 rebounds:** Travis Watson (21 points, 20 rebounds) vs. Wofford (1/2/03)
- **20 points and 10 rebounds:** Jayden Gardner (23 points, 12 rebounds) vs. Clemson (3/10/23)
- · 13 assists: Kihei Clark (13) vs. Navy (12/29/19)
- 10 assists: Reece Beekman (11) at Georgia Tech (1/20/24)
- 5 blocked Shots: Ryan Dunn (5) at Duke (3/2/24)
- 5 steals: Reece Beekman (5) at Louisville (1/27/24)
- Led UVA in points, rebounds and assists: Reece Beekman (21 points, 6 rebounds, 9 assists) vs. Georgia Tech (3/9/24)
- Hit a last second shot to win a game: Reece Beekman at Duke (2/7/22) [3-pointer with 1.1 seconds remaining]
- Played more than 40 minutes: Reece Beekman (41) vs. Duke (2/11/23)
- Played all 40 minutes: Kihei Clark (40), vs. St. Bonaventure (3/22/22)

#### VIRGINIA TEAM

- Won in Overtime: 59-53 vs. NC State (1/24/24)
- Lost in Overtime: 63-55 vs. Syracuse (1/11/20)
- Played Two Overtimes: at Virginia Tech, 80-78 2 OT (2/12/17)
- $\hbox{\bf \cdot Played Three Overtimes:} \ \hbox{vs. Georgetown, L} \ 115\text{-}111 \ (3/15/00) \\$
- Shot 70 percent for a half: 70.4% (19-27) vs. Austin Peay 1st Half (11/13/17)
- Shot 60 percent in a game: 60% (30-50) vs. Miami (2/5/22)
- Shot less than 30 percent in a game: 27.6% (16-58) vs. North Carolina (2/24/24)
- $\cdot$  Shot 100 percent from the free throw line: 100% (6-6) vs. Texas A&M (11/29/23)
- Shot 70 percent from 3-point line: 72% (18-25) at Syracuse (3/4/19)
- Shot less than 30 percent in a half: 23.1% (6-26) in 1st Half at Duke (3/2/24)
- Shot less than 20 percent in a half: 16.7% (5-30) in 1st Half vs. North Carolina (2/24/24)
- Shot 55 percent or better and lost: 58.5% (31-53) at North Carolina (2/16/13)
- $\cdot$  Shot 50 percent or better and lost: 52.6%~(30-57)~vs. lowa (11/29/21)
- Attempted 50 FTs: 52 (made 34) vs. Howard (12/12/94)
- Attempted 35 3-pointers: 38 (11-38) vs. Va. Tech (2/10/18)
- Did Not Attempt a FT: 0 vs. Wisconsin (11/27/17)
- Made 30 FTs: 31 (31 of 36) vs. Tennessee (3/18/07)
- Made 15 3-pt FGs: 15 at Wake Forest (1/21/23)
- Failed to make a 3-pt FG: vs. Louisville (0 of 6) (3/9/22)
- · Had 50 rebounds: 54 vs. NC State (1/24/24)
- · Had 20 offensive rebounds: 20 vs. NC State (1/24/24)
- Had 25 assists: 26 vs. lowa State (3/25/16)
- Had 15 steals: 15 vs. Florida (11/10/23)
- · Had 10 blocks: 13 vs. Wake Forest (2/17/24)
- Had 10 steals & 10 blocks: 13 steals & 10 blocks vs. Texas Southern (11/16/23)
- Led by 30 points at halftime: 30 vs. North Carolina A&T (11/14/23)
- Scored 50 pts in a half: 56 vs. Baylor, 2nd half (11/18/22)
- Scored 60 pts in a half: 60 vs. Gonzaga, 1st half (1/3/07)
- Scored 70 pts in a half: 70 vs. Coastal Carolina, 2nd half (11/20/00)
- Scored 100 pts (ACC): 103 vs. Maryland (1/16/07)
- Scored 100 pts (non-conf): 100 vs. Marshall (12/31/18)
- · Scored under 20 pts in 1st half: 18 at Duke (3/2/24)
- Scored under 20 pts in 2nd half: 19 at North Carolina (2/18/17)
- Scored under 50 pts in a game: 48 at Duke (3/2/24)
- Defeated top-5 opponent: 86-79 vs. #5 Baylor (11/18/22)
- Defeated top-5 opponent on the road: 65-63 at #4 Duke (1/27/18)
- Defeated top-5 opponent at neutral site: 86-79 vs. #5 Baylor (11/18/22)
- Defeated top-ranked opponent: 86-73 vs. #1 North Carolina (1/30/86)
- Won when trailing by 16 points: Trailed 32-16 during 63-61 vs. Ohio State (11/30/16)
- Won when trailing by 17 points: Trailed 31-14 during 61-58 overtime win vs. Maryland (3/10/13)
- $\cdot$  All five starters scored all of the points: vs. Texas A&M (11/29/23)

#### OPPONENT INDIVIDUALS

- Scored 30 points: Buddy Boeheim (31), Syracuse (3/11/21)
- Scored 35 points: Carsen Edwards (42), Purdue (3/30/19)
- Scored 40 points: Carsen Edwards (42), Purdue (3/30/19)
- Scored 50 points: Len Chappell (50), Wake (2/12/62)
- $\cdot$  Two players with 20 points: Jericole Hellems (21) and Tarquavion Smith (20) at NC State (1/22/22)
- Two players with 25 points: Corey Kispert (32) and Drew Timme (29) vs. Gonzaga (12/26/20)
- Three players with 20 points: Jordan McRae (21), Jarnell Stokes (20) and Josh Richardson (20) at Tennessee (12/30/13)
- Two players with 30 points: Trevor Powell (31) and Tony Smith (31) at Marquette (2/3/90)
- No players scored in double figures: Texas Southern (11/16/23)
- Five players scored in double figures: Jarace Walker (17), Marcus Sasser (13), Tramon Mark (13), Jamal Shead (11), J'Wan Roberts (10) vs. Houston (12/17/22)
- Six players scored in double figures: C.J. Harris (15), Ari Stewart (12), Travis McKie (12), J.T. Terrell (11), Ty Walker (11), Gary Clark (10), at Wake Forest (1/29/11)
- Seven players scored in double figures: Stanley Burrell (15), Drew Lavender (13), C.J. Anderson (12), B.J. Raymond (12), Josh Duncan (11), Charles Bronson (11) and Jason Love (10), at Xavier (1/3/08)
- **Double-Double:** Quinten Post (24 points, 10 rebounds) at Boston College (2/28/24)
- **Double-Double with points and assists:** Keifer Sykes (21 pts, 10 assists) at Green Bay (12/7/13)
- Two players had a double-double: Marvin Bagley III (30 pts, 14 rebs) & Wendell Carter Jr. (14 pts. 15 rebs). Duke (1/27/18)
- Player had 20 points and 20 rebounds: Armando Bacot (29 points, 22 rebounds). North Carolina (1/8/222)
- Had 15 rebounds: Armando Bacot (16), North Carolina (2/20/20)
- Had 20 rebounds: Armando Bacot (22), North Carolina (1/8/22)
- · Had 10 assists: Keifer Sykes (10), at Green Bay (12/7/13)
- 5 Blocked Shots: Efton Reid (5), Wake Forest (1/13/24)
- 5 Steals: Jordan Miller (7), Miami (2/5/22) & Jose Alvarado (6), Georgia Tech (1/23/21)
- Hit a last second shot to win a game: JP Pegues, Furman (3/16/23), 3-pointer with 2.2 seconds remaining

#### OPPONENT TEAM

- Shot less than 30 percent in a game: 28.6% (14-49), Miami (2/5/24)
- Shot less than 30 percent in a game (ACC): 28.6% (14-49), Miami (2/5/24)
- Shot 60 percent in a game: 60% (30-50) at NC State (1/22/22)
- Shot 55 percent or better and lost: 55.3% (26-47), Cleveland State (11/25/09)
- Scored 100 pts: 106, Washington (11/22/10)
- Scored 90 pts in an ACC game: 93. North Carolina (2/16/13)
- $\boldsymbol{\cdot}$  Scored 60 pts in a half: 60, at Miami, 2nd half (3/1/08)
- Scored 50 pts in a half: 54, vs. Gonzaga, 2nd half (12/26/21) • Scored 45 pts in the first half: 45, at Florida State (2/15/21)
- Scored under 10 pts in 1st half: 7. at Pitt (2/24/18)
- Scored under 20 pts in 1st half: 17. vs. Miami (2/5/24)
- Scored under 20 pts in 2nd half: 19, vs. Texas Southern (11/16/23)
- Scored under 40 pts in a game: 38, vs. Miami (2/5/24)
- Had 25 assists: 27 at Xavier (1/3/08)
- · Had 20 offensvie rebounds: 20, vs. Wisconsin (11/20/23)
- Had 15 steals: 15, Memphis (12/19/23)
- Had 10 blocks: 10 at Maryland (3/5/11)
- Failed to make a 3-pt FG: Georgia Tech (1/22/15)



# **BLAKE BUCHANAN**

Fr. • F • 6-11 • 225 • C'ouer d'Alene, Idaho • Lake City

#### **2023-24 SEASON**

- Grabbed four rebounds in collegiate debut vs. Tarleton State (11/6/23)
- Tallied 18 points (10 of 16 FTs) and seven rebounds vs. Florida (11/10/23)
- Recorded six points and three rebounds in first career start vs. North Carolina A&T (11/14/23)
- Blocked three shots vs. Texas Southern (11/16/23)
- Collected nine points, six rebounds and two steals vs. NCCU (12/5/23)
- Recorded five rebounds and one blocked shot vs. Morgan State (12/27/23)
- Tallied six points and five rebounds vs. Louisville (1/3/24)
- Scored four points and had five rebounds in start at NC State (1/6/24) Registered eight points (4-5 FG) and three rebounds vs. Virginia Tech (1/17/24)
- Netted four points along with eight rebounds vs. NC State (1/24/24)
- Contributed four points, five rebounds and two steals at Louisville (1/27/24)
- Recorded two points and five rebounds vs. Notre Dame (1/31/24)
- Collected six points, two rebounds, two blocked shots and one steal vs. Miami (2/5/24)
   Tallied four points and five rebounds at Florida State (2/10/24)
- Registered six points, seven rebounds and two blocked shots vs. Wake Forest (2/17/24)
- Chipped in five points, two rebounds and two blocked shots at Boston College (2/28/24)

### **CAREER STATS/HIGHLIGHTS**

				Field G	oals	3-Poi	nt	F-Thr	ows		Rebo	ounds	;						Sco	ring
SEASON	TEAM	GP-GS	MIN/AVG	FG-FGA	FG%	3FG-3FGA	3FG%	FT-FTA	FT%	OFF	DEF	TOT	AVG	PF-FO	Α	то	BLK	STL	PTS	AVG
2023-24	UVa	31-5	479/15.4	44-107	.411	0-0	.000	23-46	.500	41	60	101	3.3	58-3	11	15	27	13	111	3.6
тот	<b>AL</b>	31-5	479/15.4	44-107	.411	0-0	.000	23-46	.500	41	60	101	3.3	58-3	11	15	27	13	111	3.6

#### Single Game Highs

Single Gaine mg	1113	
Statistic	Value	
Points	18	vs Florida 11/10/23
Rebounds	8	vs NC State 01/24/24
Assists	2	vs N.C. A&T 11/14/23
Steals	2	vs N.C. Central 12/05/23, vs Northeastern 12/16/23, at Louisville 01/27/24
Blocks	3	vs Texas Southern 11/16/23
FG Made	4	vs Florida 11/10/23, vs N.C. Central 12/05/23, vs Virginia Tech 01/17/24
FG Attempts	7	4 times
FT Made	10	vs Florida 11/10/23
FT Attempts	16	vs Florida 11/10/23

#### **2023-24 BUCHANAN GAME-BY-GAME**

				Tota	al	3-Point	ers	Free ti	irows		Rebo	unds	5							
Opponent	Date	GS	MIN	FG-FGA	PCT	3FG-3FGA	PCT	FT-FTA	PCT	OFF	DEF	тот	AVG	PF	Α	то	BLK	STL	PTS	AVG
Tarleton St.	11/06/2023		16:56	0-2	.000	0-0	.000	1-4	.250	0	4	4	4.0	2	0	1	1	0	1	1.0
vs Florida	11/10/2023		26:52	4-7	.571	0-0	.000	10-16	.625	5	2	7	5.5	2	1	1	0	0	18	9.5
N.C. A&T	11/14/2023	*	15:10	3-6	.500	0-0	.000	0-0	.000	1	2	3	4.7	2	2	0	1	1	6	8.3
Texas Southern	11/16/2023	*	22:00	1-2	.500	0-0	.000	3-5	.600	2	2	4	4.5	2	0	1	3	1	5	7.5
vs Wisconsin	11/20/2023	*	14:29	0-2	.000	0-0	.000	0-0	.000	2	1	3	4.2	1	0	1	2	0	0	6.0
vs West Virginia	11/22/2023	*	13:55	0-2	.000	0-0	.000	2-2	1.000	0	2	2	3.8	5	0	1	2	0	2	5.3
Texas A&M	11/29/2023		05:32	0-0	.000	0-0	.000	0-0	.000	2	0	2	3.6	2	0	2	0	1	0	4.6
Syracuse	12/02/2023		12:41	2-3	.667	0-0	.000	2-2	1.000	1	0	1	3.3	1	0	1	0	1	6	4.8
N.C. Central	12/05/2023		25:03	4-7	.571	0-0	.000	1-2	.500	3	3	6	3.6	2	1	1	1	2	9	5.2
Northeastern	12/16/2023		16:05	1-1	1.000	0-0	.000	1-4	.250	1	0	1	3.3	0	1	0	0	2	3	5.0
at Memphis	12/19/2023		06:00	0-1	.000	0-0	.000	0-0	.000	0	2	2	3.2	2	1	1	0	0	0	4.5
Morgan St.	12/27/2023		13:06	0-3	.000	0-0	.000	0-0	.000	3	2	5	3.3	1	1	1	1	0	0	4.2
at Notre Dame	12/30/2023		08:34	0-3	.000	0-0	.000	0-0	.000	0	1	1	3.2	3	0	0	1	0	0	3.8
Louisville	01/03/2024		19:14	2-5	.400	0-0	.000	2-2	1.000	1	4	5	3.3	3	1	0	1	0	6	4.0
at NC State	01/06/2024	*	23:24	2-3	.667	0-0	.000	0-2	.000	1	4	5	3.4	2	0	0	0	1	4	4.0
at Wake Forest	01/13/2024		07:57	0-3	.000	0-0	.000	0-0	.000	0	1	1	3.3	0	0	0	1	0	0	3.8
Virginia Tech	01/17/2024		11:22	4-5	.800	0-0	.000	0-0	.000	1	2	3	3.2	0	1	0	0	0	8	4.0
at Georgia Tech	01/20/2024		05:35	0-1	.000	0-0	.000	0-0	.000	0	1	1	3.1	0	0	0	0	0	0	3.8
NC State	01/24/2024		14:07	2-5	.400	0-0	.000	0-0	.000	3	5	8	3.4	1	0	0	1	0	4	3.8
at Louisville	01/27/2024		13:50	2-2	1.000	0-0	.000	0-0	.000	0	1	1	3.3	5	0	1	1	2	4	3.8
Notre Dame	01/31/2024		09:07	1-2	.500	0-0	.000	0-0	.000	3	2	5	3.3	0	1	1	0	0	2	3.7
at Clemson	02/03/2024		11:34	1-2	.500	0-0	.000	0-0	.000	2	0	2	3.3	2	0	0	0	0	2	3.6
Miami (FL)	02/05/2024		22:25	3-7	.429	0-0	.000	0-0	.000	0	2	2	3.2	3	0	0	2	1	6	3.7
at Florida St.	02/10/2024		24:25	2-4	.500	0-0	.000	0-0	.000	3	2	5	3.3	1	0	0	0	0	4	3.8
Pittsburgh	02/13/2024		13:07	2-3	.667	0-0	.000	0-0	.000	0	1	1	3.2	1	1	1	1	1	4	3.8
Wake Forest	02/17/2024		20:36	3-7	.429	0-0	.000	0-3	.000	4	3	7	3.3	2	0	1	2	0	6	3.8
at Virginia Tech	02/19/2024		17:19	0-5	.000	0-0	.000	0-0	.000	1	4	5	3.4	3	0	0	2	0	0	3.7
North Carolina	02/24/2024		15:08	1-3	.333	0-0	.000	0-0	.000	0	1	1	3.3	1	0	0	1	0	2	3.6
at Boston College	02/28/2024		18:24	2-3	.667	0-0	.000	1-2	.500	1	1	2	3.3	5	0	0	2	0	5	3.7
at Duke	03/02/2024		17:04	1-4	.250	0-0	.000	0-2	.000	1	3	4	3.3	1	0	0	0	0	2	3.6
Georgia Tech	03/09/2024		17:42	1-4	.250	0-0	.000	0-0	.000	0	2	2	3.3	3	0	0	1	0	2	3.6
Totals		5	478:44	44-107	.411	0-0	.000	23-46	.500	41	60	101	3.3	58	11	15	27	13	111	3.6



# 1 DANTE HARRIS

R-Jr. • G • 6-0 • 171 • Washington, D.C. • Georgetown

#### **2023-24 SEASON**

- Scored seven points along with three assists in UVA debut vs. Tarleton State (11/6/23)
- Recorded six points and two assists vs. Florida (11/10/23)
- Totaled five rebounds, three assists, two steals and two blocked shots vs. North Carolina A&T (11/14/23)
- Scored six points on a pair of 3-pointers and added four rebounds vs. Texas Southern
- Tallied five points and five assists in return to action vs. Virginia Tech (1/17/24) after missing 10 games with an ankle injury

  Netted four points in road win at Georgia Tech (1/20/24)

  Tallied four points and three assists vs. Notre Dame (1/31/24)

- Dished out three assists vs. Miami (2/5/24)
- Recorded two points and four assists at Florida State (2/10/24)
- Registered six points, three rebounds, two assists and two steals at Virginia Tech (2/19/24)
- Grabbed a season-high six rebounds at No. 10 Duke (3/2/24)
- Scored four points along with two rebounds and two steals vs. Georgia Tech (3/9/24)

### **CAREER STATS/HIGHLIGHTS**

				Field G	oals	3-Poi	nt	F-Thro	ws		Rebo	unds							Sco	ring
SEASON	TEAM	GP-GS	MIN/AVG	FG-FGA	FG%	3FG-3FGA	3FG%	FT-FTA	FT%	OFF	DEF	TOT	AVG	PF-FO	Α	TO	BLK	STL	PTS	AVG
2020-21	GTown	26-21	789/30.4	76-218	.349	20-77	.260	35-39	.897	15	74	89	3.4	41-0	82	59	1	30	207	8.0
2021-22	GTown	29-29	934/32.2	130-347	.375	28-102	.275	56-75	.747	13	91	104	3.6	53-1	118	74	2	44	344	11.9
2023-24	UVa	21-1	308/14.7	21-76	.276	2-19	.105	9-18	.500	4	43	47	2.2	25-0	33	15	5	16	53	2.5
TOTAL F	OR UVa	21-1	308/14.7	21-76	.276	2-19	.105	9-18	.500	4	43	47	2.2	25-0	33	15	5	16	53	2.5
тот	AL	76-51	2031/26.7	227-641	.354	50-198	.253	100-132	.758	32	208	240	3.2	119-1	233	148	8	90	604	7.9

Single Game Highs

Single Game Highs		
Statistic	Value	
Points	23	at Creighton 02/14/22, vs UConn 02/27/22
Rebounds	9	vs St. John's (NY) 02/03/22
Assists	8	vs Seton Hall 02/20/21, at DePaul 02/09/22
Steals	5	vs Marquette 03/10/21
Blocks	2	vs N.C. A&T 11/14/23
FG Made	9	at Creighton 02/14/22
FG Attempts	24	at Creighton 02/14/22
3FG Made	3	4 times
3FG Attempts	7	vs Villanova 01/22/22
FT Made	9	vs Marquette 01/07/22
FT Attempts	10	vs Marquette 01/07/22

#### 2023-24 HARRIS GAME-BY-GAME

				Tota	al	3-Point	ers	Free th	rows	ı	Rebo	und	5							
Opponent	Date	GS	MIN	FG-FGA	PCT	3FG-3FGA	PCT	FT-FTA	PCT	OFF	DEF	тот	AVG	PF	Α	то	BLK	STL	PTS	AVG
Tarleton St.	11/06/2023		23:31	1-3	.333	0-0	.000	5-8	.625	1	2	3	3.0	3	1	0	0	1	7	7.0
vs Florida	11/10/2023		15:17	3-5	.600	0-1	.000	0-0	.000	0	0	0	1.5	1	2	0	0	2	6	6.5
N.C. A&T	11/14/2023		25:09	0-2	.000	0-0	.000	2-4	.500	0	5	5	2.7	2	3	3	2	2	2	5.0
Texas Southern	11/16/2023	*	27:03	2-6	.333	2-2	1.000	0-0	.000	0	4	4	3.0	2	2	2	0	1	6	5.3
vs Wisconsin	11/20/2023		17:21	0-3	.000	0-1	.000	0-0	.000	0	1	1	2.6	1	0	2	0	0	0	4.2
vs West Virginia	11/22/2023		08:35	0-1	.000	0-1	.000	0-0	.000	0	2	2	2.5	1	0	0	0	0	0	3.5
Virginia Tech	01/17/2024		16:57	2-5	.400	0-2	.000	1-3	.333	0	2	2	2.4	3	5	0	1	1	5	3.7
at Georgia Tech	01/20/2024		10:48	2-6	.333	0-2	.000	0-0	.000	0	1	1	2.3	0	0	0	0	0	4	3.8
NC State	01/24/2024		19:30	0-5	.000	0-1	.000	0-0	.000	0	3	3	2.3	2	2	1	0	0	0	3.3
at Louisville	01/27/2024		08:39	0-2	.000	0-0	.000	0-0	.000	0	1	1	2.2	1	2	1	0	0	0	3.0
Notre Dame	01/31/2024		12:36	2-4	.500	0-1	.000	0-0	.000	0	0	0	2.0	1	3	0	1	0	4	3.1
at Clemson	02/03/2024		05:33	0-1	.000	0-0	.000	0-1	.000	0	1	1	1.9	0	1	0	0	0	0	2.8
Miami (FL)	02/05/2024		13:52	0-1	.000	0-0	.000	0-0	.000	0	2	2	1.9	1	3	0	1	1	0	2.6
at Florida St.	02/10/2024		10:29	1-4	.250	0-2	.000	0-0	.000	1	2	3	2.0	1	4	2	0	0	2	2.6
Pittsburgh	02/13/2024		10:00	0-2	.000	0-0	.000	0-0	.000	0	2	2	2.0	0	2	0	0	1	0	2.4
Wake Forest	02/17/2024		11:46	1-2	.500	0-0	.000	0-0	.000	0	1	1	1.9	3	0	2	0	1	2	2.4
at Virginia Tech	02/19/2024		24:04	3-8	.375	0-2	.000	0-0	.000	0	3	3	2.0	0	2	1	0	2	6	2.6
North Carolina	02/24/2024		09:22	1-4	.250	0-0	.000	0-0	.000	2	2	4	2.1	0	0	0	0	2	2	2.6
at Boston College	02/28/2024		10:18	1-2	.500	0-1	.000	0-0	.000	0	1	1	2.1	3	0	0	0	0	2	2.5
at Duke	03/02/2024		10:41	0-3	.000	0-1	.000	1-2	.500	0	6	6	2.3	0	0	1	0	0	1	2.5
Georgia Tech	03/09/2024		16:17	2-7	.286	0-2	.000	0-0	.000	0	2	2	2.2	0	1	0	0	2	4	2.5
Totals		1	307:49	21-76	.276	2-19	.105	9-18	.500	4	43	47	2.2	25	33	15	5	16	53	2.5



# 2 REECE BEEKMAN

Sr. • G • 6-3 • 194 • Milwaukee, Wis. • Scotlandville Magnet (La.)

#### **2023-24 SEASON**

- ACC Defensive Player of the Year
- All-ACC Second Team
- ACC All-Defensive Team
- Preseason All-ACC First Team
- Naismith Trophy Preseason 50 Watch List
- John R. Wooden Award Preseason Top-50 Watch List
- Fort Myers Tip-Off All-Tournament Team
  ACC Player of the Week (Jan. 22)
- Naismith Men's Defensive Player of the Year Watch List
- Tallied game-high 16 points, seven assists and three steals vs. Tarleton State (11/6/23)
- Registered 13 points, five assists and three steals vs. Florida (11/10/23)

  Scored team-high 17 points along with seven assists and two steals vs. Wisconsin (11/20/23)
- Tallied 12 points, four rebounds, five assists and four steals vs. West Virginia (11/22/23) Recorded 12 points, five assists, three steals and two blocks vs. No. 14 Texas A&M (11/29/23)
- Scored 13 points along with eight assists vs. Syracuse (12/2/23)
   Scored a career-high 21 points with six rebounds and five assists vs. Northeastern (12/16/23)
   Registered 17 points, seven assists and two blocked shots vs. Morgan State (12/27/23)
- Netted 15 points along with four assists at Notre Dame (12/30/23)

- Scored 11 points and had eight assists vs. Louisville (1/3/24)
   Scored 12 points along with 10 assists vs. Louisville (1/3/24)
   Scored 12 points along with 10 assists at NC State (1/6/24)
   Tallied 16 points, four assists and four steals vs. Virginia Tech (1/17/24)
   Recorded 19 points and career-high tying 11 assists at Georgia Tech (1/20/24)
- Scored nine points along with nine assists and five steals at Louisville (1/27/24) Tied a career best with 21 points & added six assists & four steals vs. Notre Dame (1/31/24)
- Surpassed 1,000 career points with 14 at Clemson (2/3/24) Netted 16 points along with seven assists vs. Miami (2/5/24)
- Tied a career high with 21 points and added five assists at Florida State (2/10/24)
- Tallied 19 points, six rebounds and five assists vs. Pitt (2/13/24)
- Scored a game-high 20 points along with six rebounds vs. Wake Forest (2/17/24)
   Recorded 10 points, seven rebounds and five assists vs. North Carolina (2/24/24)
- Registered 18 points, five rebounds and eight assists at Boston College (2/28/24)
- Tallied 18 points, six rebounds, seven assists and three steals at No. 10 Duke (3/2/24)
- Matched a career high with 21 points and added nine assists, six rebounds and three steals vs. Georgia Tech (3/9/24)

#### **CAREER STATS/HIGHLIGHTS**

				Field G	oals	3-Poi	nt	F-Thro	ws		Rebo	unds							Scor	ring
SEASON	TEAM	GP-GS	MIN/AVG	FG-FGA	FG%	3FG-3FGA	3FG%	FT-FTA	FT%	OFF	DEF	TOT	AVG	PF-FO	Α	то	BLK	STL	PTS	AVG
2020-21	UVa	25-20	733/29.3	42-110	.382	9-37	.243	25-33	.758	5	66	71	2.8	37-0	75	29	10	30	118	4.7
2021-22	UVa	35-35	1228/35.1	115-256	.449	22-65	.338	35-46	.761	15	121	136	3.9	62-2	181	50	25	73	287	8.2
2022-23	UVa	32-32	1044/32.6	104-257	.405	27-77	.351	69-87	.793	17	80	97	3.0	51-0	168	50	17	57	304	9.5
2023-24	UVa	31-31	994/32.1	166-360	.461	29-89	.326	82-109	.752	12	98	110	3.5	40-0	186	64	17	66	443	14.3
TOTA	AL.	123-118	3999/32.5	427-983	.434	87-268	.325	211-275	.767	49	365	414	3.4	190-2	610	193	69	226	1152	9.4

#### Single Game Highs

Siligle Gaille Higi	13	
Statistic	Value	
Points	21	4 times
Rebounds	12	at Louisville 03/05/22
Assists	11	vs Louisville 01/24/22, vs Louisville 03/04/23, at Georgia Tech 01/20/24
Steals	6	vs Navy 11/09/21
Blocks	3	vs Texas Southern 11/16/23
FG Made	9	vs Northeastern 12/16/23, vs Wake Forest 02/17/24
FG Attempts	18	vs Northeastern 12/16/23
3FG Made	4	vs Notre Dame 01/31/24
3FG Attempts	7	vs Notre Dame 01/31/24
FT Made	8	at Boston College 02/28/24
FT Attempts	11	at Florida St. 02/10/24

### 2023-24 BEEKMAN GAME-BY-GAME

				Tota	ı	3-Point	ers	Free th	rows		Rebo	ounds	;							
Opponent	Date	GS	MIN	FG-FGA	PCT	3FG-3FGA	PCT	FT-FTA	PCT	OFF	DEF	TOT	AVG	PF	Α	то	BLK	STL	PTS	AVG
Tarleton St.	11/06/2023	*	27:27	5-9	.556	0-3	.000	6-7	.857	0	4	4	4.0	2	7	0	1	3	16	16.0
vs Florida	11/10/2023	*	33:40	5-13	.385	2-4	.500	1-4	.250	1	2	3	3.5	1	5	1	1	3	13	14.5
N.C. A&T	11/14/2023	*	20:52	2-9	.222	1-3	.333	0-0	.000	0	4	4	3.7	0	7	0	0	1	5	11.3
Texas Southern	11/16/2023	*	27:22	4-11	.364	0-4	.000	0-0	.000	0	3	3	3.5	3	4	3	3	4	8	10.5
vs Wisconsin	11/20/2023	*	34:05	6-12	.500	2-3	.667	3-3	1.000	1	3	4	3.6	1	7	2	0	2	17	11.8
vs West Virginia	11/22/2023	*	35:37	5-11	.455	1-4	.250	1-2	.500	0	4	4	3.7	0	5	4	0	4	12	11.8
Texas A&M	11/29/2023	*	34:30	4-8	.500	0-1	.000	4-4	1.000	0	1	1	3.3	2	5	1	2	3	12	11.9
Syracuse	12/02/2023	*	25:49	5-7	.714	1-1	1.000	2-2	1.000	0	1	1	3.0	0	8	0	1	1	13	12.0
N.C. Central	12/05/2023	*	19:48	3-7	.429	0-2	.000	2-2	1.000	0	4	4	3.1	0	4	0	0	4	8	11.6
Northeastern	12/16/2023	*	33:45	9-18	.500	0-2	.000	3-4	.750	2	4	6	3.4	1	5	1	0	2	21	12.5
at Memphis	12/19/2023	*	33:08	5-8	.625	2-3	.667	1-1	1.000	0	5	5	3.5	2	4	5	0	1	13	12.5
Morgan St.	12/27/2023	*	29:40	8-12	.667	1-3	.333	0-1	.000	0	2	2	3.4	0	7	1	2	1	17	12.9
at Notre Dame	12/30/2023	*	33:35	5-15	.333	0-4	.000	5-8	.625	1	2	3	3.4	1	4	5	0	0	15	13.1
Louisville	01/03/2024	*	30:46	4-7	.571	1-3	.333	2-3	.667	0	1	1	3.2	1	8	2	0	3	11	12.9
at NC State	01/06/2024	*	33:04	4-7	.571	0-0	.000	4-4	1.000	0	2	2	3.1	2	10	1	0	1	12	12.9
at Wake Forest	01/13/2024	*	30:25	3-12	.250	2-5	.400	2-2	1.000	0	2	2	3.1	3	4	1	0	1	10	12.7
Virginia Tech	01/17/2024	*	37:48	6-13	.462	2-3	.667	2-3	.667	0	4	4	3.1	0	4	4	0	4	16	12.9
at Georgia Tech	01/20/2024	*	33:27	7-16	.438	2-6	.333	3-3	1.000	0	6	6	3.3	1	11	3	0	2	19	13.2
NC State	01/24/2024	*	39:46	4-12	.333	0-1	.000	3-5	.600	2	2	4	3.3	1	6	3	1	3	11	13.1
at Louisville	01/27/2024	*	30:15	3-9	.333	0-3	.000	3-4	.750	0	0	0	3.2	2	9	2	1	5	9	12.9
Notre Dame	01/31/2024	*	33:33	7-13	.538	4-7	.571	3-4	.750	0	0	0	3.0	1	6	5	0	4	21	13.3
at Clemson	02/03/2024	*	35:36	5-17	.294	0-4	.000	4-4	1.000	0	0	0	2.9	0	4	0	0	3	14	13.3
Miami (FL)	02/05/2024	*	26:39	6-11	.545	1-1	1.000	3-4	.750	0	4	4	2.9	2	7	1	1	0	16	13.4
at Florida St.	02/10/2024	*	36:14	7-16	.438	0-3	.000	7-11	.636	1	3	4	3.0	4	5	3	0	2	21	13.8
Pittsburgh	02/13/2024	*	33:25	8-14	.571	0-1	.000	3-4	.750	0	6	6	3.1	3	5	2	0	1	19	14.0
Wake Forest	02/17/2024	*	33:25	9-16	.563	2-3	.667	0-1	.000	1	5	6	3.2	1	4	2	0	1	20	14.2
at Virginia Tech	02/19/2024	*	30:15	3-10	.300	1-3	.333	0-0	.000	0	3	3	3.2	2	2	3	0	0	7	13.9
North Carolina	02/24/2024	*	37:05	4-14	.286	0-1	.000	2-2	1.000	0	7	7	3.3	3	5	2	1	1	10	13.8
at Boston College	02/28/2024	*	32:27	5-8	.625	0-1	.000	8-10	.800	0	5	5	3.4	1	8	2	1	0	18	13.9
at Duke	03/02/2024	*	34:44	7-15	.467	1-3	.333	3-3	1.000	3	3	6	3.5	0	7	4	1	3	18	14.1
Georgia Tech	03/09/2024	*	35:23	8-10	.800	3-4	.750	2-4	.500	0	6	6	3.5	0	9	1	1	3	21	14.3
Totals		31	993:35	166-360	.461	29-89	.326	82-109	.752	12	98	110	3.5	40	186	64	17	66	443	14.3



# **4** ANDREW ROHDE

So. • G • 6-6 • 202 • Milwaukee, Wis. • St. Thomas (Minn.)

#### **2023-24 SEASON**

- Tallied six points and three assists in UVA debut vs. Tarleton State (11/6/23)
- Recorded seven points, two rebounds, two assists and two steals vs. Florida (11/10/23)
- Totaled six points, five assists and three rebounds vs. North Carolina A&T (11/14/23)
- Recorded six points, three rebounds and three steals vs. Texas Southern (11/16/23)
- Totaled 13 points, six rebounds and three assists vs. No. 14 Texas A&M (11/29/23)
- Scored 10 points and added four assists and three rebounds vs. Syracuse (12/2/23) Dished out six assists vs. NCCU (12/5/23) and Northeastern (12/16/23)
- Collected 10 points, five rebounds, four assists and three steals vs. Morgan State (12/27/23) Scored eight points vs. Louisville (1/3/24)
- Netted six points at Wake Forest (1/13/24)
- Tallied five points, four assists and no turnovers at Georgia Tech (1/20/24)
- Scored seven points and added three steals at Louisville (1/27/24)
- Recorded eight points, four assists and one steal at Florida State (2/10/24) Handed out a team-high six assists vs. Pitt (2/13/24)
- Tallied three points and four assists vs. Wake Forest (2/17/24)
- Scored five points off the bench at Boston College (2/28/24)

### **CAREER STATS/HIGHLIGHTS**


				Field G	oals	3-Poi	nt	F-Thro	ws		Rebo	unds							Sco	ring
SEASON	TEAM	GP-GS	MIN/AVG	FG-FGA	FG%	3FG-3FGA	3FG%	FT-FTA	FT%	OFF	DEF	TOT	AVG	PF-FO	Α	TO	BLK	STL	PTS	AVG
2022-23	UST	31-31	1019/32.9	189-422	.448	56-175	.320	97-119	.815	25	91	116	3.7	67-0	113	69	3	52	531	17.1
2023-24	UVa	30-27	771/25.7	50-167	.299	26-97	.268	7-16	.438	1	53	54	1.8	23-0	85	34	2	15	133	4.4
TOTAL FO	R UVa	30-27	771/25.7	50-167	.299	26-97	.268	7-16	.438	1	53	54	1.8	23-0	85	34	2	15	133	4.4
TOTA	AL.	61-58	1790/29.3	239-589	.406	82-272	.301	104-135	.770	26	144	170	2.8	90-0	198	103	5	67	664	10.9

#### Single Came Highs

Single Game Hig	ns	
Statistic	Value	
Points	27	at North Dakota 02/25/23
Rebounds	9	at Montana St. 12/08/22
Assists	8	vs Merrimack 11/19/22, vs Omaha 01/07/23, vs South Dakota St. 01/26/23
Steals	5	at North Dakota St. 02/23/23
Blocks	1	5 times
FG Made	11	at North Dakota 02/25/23
FG Attempts	22	vs Oral Roberts 03/06/23
3FG Made	4	4 times
3FG Attempts	9	at South Dakota 12/29/22, vs South Dakota 01/28/23, vs Oral Roberts 03/06/23
FT Made	10	at Omaha 02/02/23
FT Attempts	10	at South Dakota 12/29/22, vs Omaha 01/07/23, at Omaha 02/02/23

#### 2023-24 ROHDE GAME-BY-GAME

-				Tota	al	3-Point	ers	Free th	irows		Rebo	unds	5							
Opponent	Date	GS	MIN	FG-FGA	PCT	3FG-3FGA	PCT	FT-FTA	PCT	OFF	DEF	тот	AVG	PF	Α	то	BLK	STL	PTS	AVG
Tarleton St.	11/06/2023	*	25:56	2-8	.250	2-5	.400	0-0	.000	0	3	3	3.0	0	1	2	0	0	6	6.0
vs Florida	11/10/2023	*	35:39	3-6	.500	1-3	.333	0-0	.000	1	1	2	2.5	1	2	1	0	2	7	6.5
N.C. A&T	11/14/2023	*	23:14	3-7	.429	0-3	.000	0-0	.000	0	3	3	2.7	0	5	2	0	0	6	6.3
Texas Southern	11/16/2023	*	28:34	2-5	.400	1-1	1.000	1-2	.500	0	3	3	2.8	0	3	3	0	1	6	6.3
vs Wisconsin	11/20/2023	*	30:01	2-6	.333	1-3	.333	0-0	.000	0	2	2	2.6	1	3	0	0	0	5	6.0
vs West Virginia	11/22/2023	*	28:30	2-4	.500	0-1	.000	2-4	.500	0	1	1	2.3	0	1	0	0	0	6	6.0
Texas A&M	11/29/2023	*	37:06	5-14	.357	3-8	.375	0-0	.000	0	6	6	2.9	2	3	3	0	0	13	7.0
Syracuse	12/02/2023	*	30:54	4-8	.500	2-4	.500	0-0	.000	0	3	3	2.9	0	4	1	0	1	10	7.4
N.C. Central	12/05/2023	*	21:52	1-4	.250	1-3	.333	0-2	.000	0	1	1	2.7	0	6	1	1	0	3	6.9
Northeastern	12/16/2023	*	31:28	0-5	.000	0-3	.000	0-1	.000	0	2	2	2.6	1	6	0	0	0	0	6.2
at Memphis	12/19/2023	*	22:21	0-5	.000	0-4	.000	0-0	.000	0	2	2	2.5	3	4	1	0	1	0	5.6
Morgan St.	12/27/2023	*	30:36	4-8	.500	2-5	.400	0-0	.000	0	5	5	2.8	0	4	1	0	3	10	6.0
at Notre Dame	12/30/2023	*	29:31	2-8	.250	1-4	.250	0-1	.000	0	2	2	2.7	1	1	0	0	0	5	5.9
Louisville	01/03/2024	*	30:33	3-9	.333	2-6	.333	0-0	.000	0	2	2	2.6	2	2	0	0	0	8	6.1
at NC State	01/06/2024	*	30:59	1-6	.167	0-3	.000	0-0	.000	0	3	3	2.7	0	2	3	0	0	2	5.8
at Wake Forest	01/13/2024		30:41	3-7	.429	0-3	.000	0-0	.000	0	1	1	2.6	2	2	1	0	1	6	5.8
Virginia Tech	01/17/2024	*	24:59	0-4	.000	0-3	.000	0-0	.000	0	2	2	2.5	1	3	0	0	1	0	5.5
at Georgia Tech	01/20/2024	*	31:05	2-6	.333	1-3	.333	0-0	.000	0	0	0	2.4	2	4	0	0	1	5	5.4
NC State	01/24/2024	*	11:55	0-2	.000	0-2	.000	0-0	.000	0	1	1	2.3	1	0	2	0	0	0	5.2
at Louisville	01/27/2024	*	28:28	2-6	.333	2-4	.500	1-2	.500	0	2	2	2.3	0	4	4	0	3	7	5.3
Notre Dame	01/31/2024	*	12:29	0-3	.000	0-2	.000	0-0	.000	0	0	0	2.2	0	3	0	0	0	0	5.0
at Clemson	02/03/2024	*	20:30	1-3	.333	1-2	.500	0-0	.000	0	1	1	2.1	0	1	2	0	0	3	4.9
Miami (FL)	02/05/2024	*	15:44	1-4	.250	0-2	.000	0-0	.000	0	1	1	2.1	1	2	1	0	0	2	4.8
at Florida St.	02/10/2024	*	31:46	2-5	.400	2-3	.667	2-2	1.000	0	1	1	2.0	3	4	1	0	1	8	4.9
Pittsburgh	02/13/2024	*	26:19	1-4	.250	1-2	.500	0-0	.000	0	0	0	2.0	1	6	0	0	0	3	4.8
Wake Forest	02/17/2024	*	26:50	1-6	.167	1-3	.333	0-0	.000	0	2	2	2.0	0	4	0	1	0	3	4.8
at Virginia Tech	02/19/2024	*	15:56	0-2	.000	0-2	.000	0-0	.000	0	1	1	1.9	1	1	2	0	0	0	4.6
North Carolina	02/24/2024	*	14:31	1-4	.250	1-4	.250	0-0	.000	0	0	0	1.9	0	0	1	0	0	3	4.5
at Boston College	02/28/2024		18:40	2-5	.400	1-3	.333	0-0	.000	0	1	1	1.8	0	1	0	0	0	5	4.6
at Duke	03/02/2024		23:29	0-3	.000	0-3	.000	1-2	.500	0	1	1	1.8	0	3	2	0	0	1	4.4
Totals		27	770:35	50-167	.299	26-97	.268	7-16	.438	1	53	54	1.8	23	85	34	2	15	133	4.4



# **10 TAINE MURRAY**

Jr. • G • 6-5 • 208 • Auckland, N.Z. • Rosmini College

#### **2023-24 SEASON**

- Scored five points off the bench vs. Tarleton State (11/6/23)
- Netted seven points, one assist and one blocked shot vs. North Carolina A&T (11/14/23)
- Tallied four points and three rebounds vs. Texas Southern (11/16/23)
- Scored seven points and had two rebounds vs. Syracuse (12/2/23)
- Netted three points and two assists vs. Morgan State (12/27/23)
- Scored 12 points (5-6 FG) vs. Louisville (1/3/24) Drilled a 3-pointer at Wake Forest (1/13/24)

- Contributed 11 points (3-4 FGs, 2-2 3FGs, 3-4 FTs) vs. NC State (1/24/24) Scored four points along with a career-best four assists vs. Notre Dame (1/31/24)
- Scored three points and tied a career high with four assists vs. Miami (2/5/24)
- Recorded three points and one blocked shot at Florida State (2/10/24)
- Drilled a 3-pointer at Boston College (2/28/24)
- Matched a season high with 12 points vs. Georgia Tech (3/9/24)

#### **CAREER STATS/HIGHLIGHTS**


				Field G	ioals	3-Poi	nt	F-Thr	ows		Rebo	und	5						Sco	ring
SEASON	TEAM	GP-GS	MIN/AVG	FG-FGA	FG%	3FG-3FGA	3FG%	FT-FTA	FT%	OFF	DEF	тот	AVG	PF-FO	Α	то	BLK	STL	PTS	AVG
2021-22	UVa	19-0	143/7.5	13-33	.394	8-23	.348	4-8	.500	6	11	17	0.9	14-0	2	4	1	2	38	2.0
2022-23	UVa	13-0	93/7.2	6-19	.316	2-12	.167	4-6	.667	0	12	12	0.9	5-0	3	3	2	0	18	1.4
2023-24	UVa	30-0	371/12.4	32-65	.492	15-33	.455	11-18	.611	4	33	37	1.2	19-0	27	8	4	6	90	3.0
TOTA	٩L	62-0	608/9.8	51-117	.436	25-68	.368	19-32	.594	10	56	66	1.1	38-0	32	15	7	8	146	2.4

#### Single Game Highs

Jingle Game Highs		
Statistic	Value	
Points	14	vs Iowa 11/29/21
Rebounds	4	vs UMES 11/25/22, vs N.C. Central 12/05/23, at NC State 01/06/24
Assists	4	vs Notre Dame 01/31/24, vs Miami (FL) 02/05/24
Steals	1	8 times
Blocks	1	7 times
FG Made	5	vs Iowa 11/29/21, vs Louisville 01/03/24, vs Georgia Tech 03/09/24
FG Attempts	10	vs Georgia Tech 03/09/24
3FG Made	4	vs lowa 11/29/21
3FG Attempts	6	vs Iowa 11/29/21
FT Made	3	vs NC State 01/24/24
FT Attempts	4	vs NC State 01/24/24

#### 2023-24 MURRAY GAME-BY-GAME

				Tot	al	3-Point	ers	Free th	rows	F	Rebo	unds	5							
Opponent	Date	GS	MIN	FG-FGA	PCT	3FG-3FGA	PCT	FT-FTA	PCT	OFF	DEF	тот	AVG	PF	Α	то	BLK S	STL	PTS	AVG
Tarleton St.	11/06/2023		10:57	2-2	1.000	0-0	.000	1-2	.500	0	1	1	1.0	2	0	1	0	0	5	5.0
N.C. A&T	11/14/2023		22:35	2-4	.500	1-2	.500	2-2	1.000	0	0	0	0.5	1	1	0	1	0	7	6.0
Texas Southern	11/16/2023		20:52	1-2	.500	1-2	.500	1-2	.500	0	3	3	1.3	1	0	2	0	0	4	5.3
vs Wisconsin	11/20/2023		05:59	0-2	.000	0-1	.000	0-0	.000	0	0	0	1.0	0	0	0	0	0	0	4.0
vs West Virginia	11/22/2023		05:00	0-0	.000	0-0	.000	0-0	.000	0	0	0	0.8	0	0	0	0	0	0	3.2
Texas A&M	11/29/2023		05:23	0-1	.000	0-0	.000	0-0	.000	0	1	1	0.8	0	1	0	0	0	0	2.7
Syracuse	12/02/2023		11:58	2-3	.667	2-3	.667	1-2	.500	1	1	2	1.0	0	0	1	0	1	7	3.3
N.C. Central	12/05/2023		16:43	0-0	.000	0-0	.000	0-0	.000	0	4	4	1.4	2	1	1	0	0	0	2.9
Northeastern	12/16/2023		03:16	0-0	.000	0-0	.000	0-0	.000	0	0	0	1.2	0	0	0	0	0	0	2.6
at Memphis	12/19/2023		18:00	0-2	.000	0-2	.000	0-0	.000	0	2	2	1.3	2	3	1	0	0	0	2.3
Morgan St.	12/27/2023		16:27	1-4	.250	1-4	.250	0-0	.000	0	1	1	1.3	1	2	0	0	1	3	2.4
at Notre Dame	12/30/2023		14:06	1-1	1.000	0-0	.000	0-2	.000	1	0	1	1.3	1	0	0	0	0	2	2.3
Louisville	01/03/2024		18:15	5-6	.833	2-3	.667	0-0	.000	0	0	0	1.2	0	2	0	0	1	12	3.1
at NC State	01/06/2024		17:47	0-2	.000	0-0	.000	0-0	.000	1	3	4	1.4	0	1	0	0	1	0	2.9
at Wake Forest	01/13/2024		09:11	1-1	1.000	1-1	1.000	0-0	.000	0	1	1	1.3	1	1	0	0	0	3	2.9
Virginia Tech	01/17/2024		02:34	0-1	.000	0-0	.000	0-0	.000	0	0	0	1.3	0	0	0	0	0	0	2.7
at Georgia Tech	01/20/2024		02:54	1-1	1.000	0-0	.000	0-0	.000	0	0	0	1.2	0	0	0	0	0	2	2.6
NC State	01/24/2024		18:36	3-4	.750	2-2	1.000	3-4	.750	0	2	2	1.2	0	1	0	0	0	11	3.1
at Louisville	01/27/2024		17:27	1-2	.500	0-1	.000	0-0	.000	0	2	2	1.3	1	1	0	1	0	2	3.1
Notre Dame	01/31/2024		20:03	2-6	.333	0-2	.000	0-0	.000	0	1	1	1.3	1	4	1	1	0	4	3.1
at Clemson	02/03/2024		08:47	0-0	.000	0-0	.000	2-2	1.000	0	2	2	1.3	1	1	0	0	0	2	3.0
Miami (FL)	02/05/2024		19:12	1-1	1.000	1-1	1.000	0-0	.000	0	3	3	1.4	0	4	0	0	1	3	3.0
at Florida St.	02/10/2024		09:18	1-1	1.000	1-1	1.000	0-0	.000	0	0	0	1.3	2	0	0	1	0	3	3.0
Pittsburgh	02/13/2024		13:20	1-2	.500	0-1	.000	1-2	.500	0	1	1	1.3	2	0	0	0	0	3	3.0
Wake Forest	02/17/2024		04:43	0-0	.000	0-0	.000	0-0	.000	0	1	1	1.3	0	0	0	0	0	0	2.9
at Virginia Tech	02/19/2024		13:05	1-3	.333	0-0	.000	0-0	.000	1	0	1	1.3	0	0	0	0	0	2	2.9
North Carolina	02/24/2024		01:55	0-0	.000	0-0	.000	0-0	.000	0	1	1	1.3	0	0	0	0	0	0	2.8
at Boston College	02/28/2024		07:10	1-2	.500	1-2	.500	0-0	.000	0	1	1	1.3	0	1	1	0	0	3	2.8
at Duke	03/02/2024		07:11	0-2	.000	0-0	.000	0-0	.000	0	1	1	1.2	0	0	0	0	0	0	2.7
Georgia Tech	03/09/2024		28:23	5-10	.500	2-5	.400	0-0	.000	0	1	1	1.2	1	3	0	0	1	12	3.0
Totals		0	371:08	32-65	.492	15-33	.455	11-18	.611	4	33	37	1.2	19	27	8	4	6	90	3.0



# 1 ISAAC MCKNEELY

So. • G • 6-4 • 188 • Poca, W.Va. • Poca

#### **2023-24 SEASON**

- Scored 15 points and made four 3-pointers vs. Tarleton State (11/6/23)
- · Scored nine points and matched career high with six rebounds vs. Florida (11/10/23)
- Had eight points before leaving with ankle injury vs. North Carolina A&T (11/14/23)
- Missed the Texas Southern game (11/16/23) with an ankle injury
- Scored nine points vs. Wisconsin (11/20/23)
- Tallied eight points and five rebounds vs. West Virginia (11/22/23)
- Scored 10 points vs. No. 14 Texas A&M (11/29/23)
- Netted (22) on a career-high six 3-pointers vs. Syracuse (12/2/23)
   Collected 22 points and tied a career best with six 3-pointers vs. NCCU (12/5/23)
- Scored 18 points (7-11 FG) vs. Louisville (1/3/24)
- Scored 18 points (4-7 3FG) at NC State (1/6/24)
- Tied a career high with six 3-pointers en route to 20 points at Georgia Tech (1/20/24)
- Scored 10 points vs. NC State (1/24/24)
- Netted nine points on a trio of 3-pointers at Louisville (1/27/24)
- Scored 11 points (3-5 3FG) vs. Notre Dame (1/31/24)
- Converted four-point play en route to 14 points at Clemson (2/3/24)
- Scored nine points along with six rebounds and four assists vs. Miami (2/5/24)
- Scored a career-high 29 points (8-12 FG, 5-7 3FG, 8-9 FT) at Florida State (2/10/24) Chipped in 15 points vs. Pitt (2/13/24)
- Netted 12 points vs. Wake Forest (2/17/24)
- Scored 14 points along with four rebounds at Boston College (2/28/24)
- Scored 12 points at No. 10 Duke (3/2/24)
- Recorded 16 points (4 of 8 3FG) and three assists vs. Georgia Tech (3/9/24)

#### **CAREER STATS/HIGHLIGHTS**

				Field G	oals	3-Poir	nt	F-Thr	ows		Rebo	unds							Sco	ring
SEASON	TEAM	GP-GS	MIN/AVG	FG-FGA	FG%	3FG-3FGA	3FG%	FT-FTA	FT%	OFF	DEF	TOT	AVG	PF-FO	Α	то	BLK	STL	PTS	AVG
2022-23	UVa	33-1	708/21.5	77-182	.423	51-130	.392	17-24	.708	7	66	73	2.2	44-0	23	21	4	12	222	6.7
2023-24	UVa	30-30	962/32.1	126-299	.421	73-161	.453	46-52	.885	5	85	90	3.0	44-0	48	32	5	19	371	12.4
тот	AL	63-31	1670/26.5	203-481	.422	124-291	.426	63-76	.829	12	151	163	2.6	88-0	71	53	9	31	593	9.4

Single Game Highs

Single Game mg		
Statistic	Value	
Points	29	at Florida St. 02/10/24
Rebounds	6	at North Carolina 02/25/23, vs Florida 11/10/23, vs Miami (FL) 02/05/24
Assists	4	vs Tarleton St. 11/06/23, vs Morgan St. 12/27/23, vs Miami (FL) 02/05/24
Steals	2	6 times
Blocks	2	vs NC State 02/07/23, vs Wake Forest 02/17/24
FG Made	8	vs Syracuse 12/02/23, vs N.C. Central 12/05/23, at Florida St. 02/10/24
FG Attempts	16	vs NC State 01/24/24
3FG Made	6	vs Syracuse 12/02/23, vs N.C. Central 12/05/23, at Georgia Tech 01/20/24
3FG Attempts	9	at Georgia Tech 01/20/24, vs NC State 01/24/24
FT Made	8	at Florida St. 02/10/24
FT Attempts	9	at Florida St. 02/10/24

### 2023-24 MCKNEELY GAME-BY-GAME

				Tota	I	3-Point	ers	Free th	irows		Rebo	und	s							
Opponent	Date	GS	MIN	FG-FGA	PCT	3FG-3FGA	PCT	FT-FTA	PCT	OFF	DEF	тот	AVG	PF	Α	то	BLK	STL	PTS	AVG
Tarleton St.	11/06/2023	*	28:47	4-8	.500	4-8	.500	3-4	.750	0	4	4	4.0	3	4	3	0	1	15	15.0
vs Florida	11/10/2023	*	35:24	3-10	.300	2-4	.500	1-2	.500	0	6	6	5.0	2	1	1	1	0	9	12.0
N.C. A&T	11/14/2023	*	14:28	3-4	.750	2-2	1.000	0-0	.000	0	1	1	3.7	1	1	0	1	0	8	10.7
vs Wisconsin	11/20/2023	*	32:34	3-7	.429	1-1	1.000	2-2	1.000	0	1	1	3.0	1	0	1	0	1	9	10.3
vs West Virginia	11/22/2023	*	35:39	2-9	.222	2-5	.400	2-2	1.000	0	5	5	3.4	1	2	2	0	1	8	9.8
Texas A&M	11/29/2023	*	31:59	4-11	.364	2-7	.286	0-0	.000	0	1	1	3.0	1	2	1	0	0	10	9.8
Syracuse	12/02/2023	*	26:26	8-11	.727	6-8	.750	0-0	.000	0	5	5	3.3	2	2	0	0	0	22	11.6
N.C. Central	12/05/2023	*	25:57	8-11	.727	6-8	.750	0-0	.000	0	2	2	3.1	0	1	0	1	0	22	12.9
Northeastern	12/16/2023	*	36:44	3-12	.250	2-6	.333	0-0	.000	1	3	4	3.2	2	0	1	0	2	8	12.3
at Memphis	12/19/2023	*	32:05	1-8	.125	0-5	.000	4-4	1.000	0	1	1	3.0	1	2	4	0	0	6	11.7
Morgan St.	12/27/2023	*	25:15	2-7	.286	2-6	.333	0-0	.000	0	2	2	2.9	0	4	0	0	2	6	11.2
at Notre Dame	12/30/2023	*	33:24	2-7	.286	1-3	.333	2-3	.667	0	4	4	3.0	2	2	1	0	2	7	10.8
Louisville	01/03/2024	*	19:25	7-11	.636	4-7	.571	0-0	.000	0	2	2	2.9	4	2	0	0	0	18	11.4
at NC State	01/06/2024	*	31:54	6-13	.462	4-7	.571	2-2	1.000	0	3	3	2.9	2	0	3	0	2	18	11.9
at Wake Forest	01/13/2024	*	35:43	2-10	.200	0-2	.000	4-4	1.000	0	5	5	3.1	2	0	0	0	0	8	11.6
Virginia Tech	01/17/2024	*	34:21	3-8	.375	0-2	.000	2-2	1.000	0	2	2	3.0	1	3	1	0	1	8	11.4
at Georgia Tech	01/20/2024	*	37:30	7-13	.538	6-9	.667	0-0	.000	0	5	5	3.1	1	1	2	0	0	20	11.9
NC State	01/24/2024	*	41:57	4-16	.250	2-9	.222	0-0	.000	0	2	2	3.1	1	2	3	0	0	10	11.8
at Louisville	01/27/2024	*	30:15	3-8	.375	3-4	.750	0-0	.000	0	2	2	3.0	3	1	1	0	1	9	11.6
Notre Dame	01/31/2024	*	33:51	4-10	.400	3-5	.600	0-0	.000	0	2	2	3.0	1	2	0	0	0	11	11.6
at Clemson	02/03/2024	*	33:22	6-15	.400	1-5	.200	1-1	1.000	0	3	3	3.0	2	2	0	0	0	14	11.7
Miami (FL)	02/05/2024	*	30:03	4-9	.444	1-3	.333	0-0	.000	2	4	6	3.1	2	4	0	0	2	9	11.6
at Florida St.	02/10/2024	*	34:21	8-12	.667	5-7	.714	8-9	.889	1	4	5	3.2	0	2	2	0	0	29	12.3
Pittsburgh	02/13/2024	*	36:56	5-9	.556	2-6	.333	3-3	1.000	0	3	3	3.2	2	3	1	0	0	15	12.5
Wake Forest	02/17/2024	*	36:10	5-12	.417	1-4	.250	1-2	.500	0	2	2	3.1	1	0	1	2	1	12	12.4
at Virginia Tech	02/19/2024	*	29:08	4-8	.500	1-4	.250	2-2	1.000	0	2	2	3.1	2	1	0	0	0	11	12.4
North Carolina	02/24/2024	*	35:14	2-9	.222	1-5	.200	2-2	1.000	0	1	1	3.0	2	0	2	0	0	7	12.2
at Boston College	02/28/2024	*	33:54	4-8	.500	3-6	.500	3-4	.750	0	4	4	3.0	1	0	0	0	2	14	12.3
at Duke	03/02/2024	*	33:51	3-11	.273	2-5	.400	4-4	1.000	1	1	2	3.0	1	1	1	0	0	12	12.2
Georgia Tech	03/09/2024	*	34:56	6-12	.500	4-8	.500	0-0	.000	0	3	3	3.0	0	3	1	0	1	16	12.4
Totals		30	961:33	126-299	.421	73-161	.453	46-52	.885	5	85	90	3.0	44	48	32	5	19	371	12.4



# **12 ELIJAH GERTRUDE**

Fr. • G • 6-4 • 185 • Jersey City, N.J. • Hudson Regional Catholic

#### **2023-24 SEASON**

- Made his collegiate debut vs. No. 14 Texas A&M
   Scored six points and had two steals vs. Syracuse (12/2/23)
- Scored season-high 13 points vs. NCCU (12/5/23)
   Tallied five points and five rebounds vs. Northeastern
- (12/16/23)
   Scored four points and blocked two shots vs. Morgan State (12/27/23)
- Tallied six points, three rebounds and two steals at Notre Dame (12/30/23)
- Scored two points at Louisville (1/27/24)
- Contributed two points and two rebounds vs. Miami (2/5/24)
- $\bullet$  Recorded six points, three rebounds and two steals in 19 minutes vs. North Carolina (2/24/24)

## **CAREER STATS/HIGHLIGHTS**

	Field Go ON TEAM GP-GS MIN/AVG FG-FGA F				3-Poir	nt	F-Thr	ows		Rebo	unds	6						Sco	ring
SEASON TEAM	GP-GS	MIN/AVG	FG-FGA	FG%	3FG-3FGA	3FG%	FT-FTA	FT%	OFF	DEF	тот	AVG	PF-FO	Α	то	BLK	STL	PTS	AVG
2023-24 UVa	15-0	148/9.9	20-57	.351	1-15	.067	11-18	.611	2	16	18	1.2	17-0	6	10	7	11	52	3.5
TOTAL	15-0	148/9.9	20-57	.351	1-15	.067	11-18	.611	2	16	18	1.2	17-0	6	10	7	11	52	3.5

#### Single Game Highs

Single Game Highs		
Statistic	Value	
Points	13	vs N.C. Central 12/05/23
Rebounds	5	vs Northeastern 12/16/23
Assists	1	6 times
Steals	2	5 times
Blocks	2	vs Morgan St. 12/27/23
FG Made	6	vs N.C. Central 12/05/23
FG Attempts	11	vs N.C. Central 12/05/23
3FG Made	1	vs N.C. Central 12/05/23
3FG Attempts	5	vs N.C. Central 12/05/23
FT Made	4	vs North Carolina 02/24/24
FT Attempts	8	vs North Carolina 02/24/24

#### 2023-24 GERTRUDE GAME-BY-GAME

				Tota	al	3-Pointe	ers	Free th	irows		Rebo	und	S							
Opponent	Date	GS	MIN	FG-FGA	PCT	3FG-3FGA	PCT	FT-FTA	PCT	OFF	DEF	тот	AVG	PF	Α	то	BLK	STL	PTS	AVG
Texas A&M	11/29/2023		07:37	0-1	.000	0-1	.000	0-0	.000	0	1	1	1.0	1	0	0	1	0	0	0.0
Syracuse	12/02/2023		18:04	2-5	.400	0-1	.000	2-2	1.000	0	1	1	1.0	1	1	3	1	2	6	3.0
N.C. Central	12/05/2023		16:46	6-11	.545	1-5	.200	0-0	.000	0	0	0	0.7	4	1	0	0	0	13	6.3
Northeastern	12/16/2023		14:47	1-3	.333	0-0	.000	3-5	.600	0	5	5	1.8	1	0	0	1	2	5	6.0
at Memphis	12/19/2023		11:22	2-5	.400	0-1	.000	0-1	.000	0	1	1	1.6	2	0	3	0	2	4	5.6
Morgan St.	12/27/2023		12:52	2-3	.667	0-0	.000	0-0	.000	1	0	1	1.5	2	1	0	2	0	4	5.3
at Notre Dame	12/30/2023		10:34	2-4	.500	0-0	.000	2-2	1.000	0	3	3	1.7	0	0	2	0	2	6	5.4
Louisville	01/03/2024		07:06	0-3	.000	0-2	.000	0-0	.000	0	0	0	1.5	1	1	0	0	0	0	4.8
at NC State	01/06/2024		07:32	0-2	.000	0-1	.000	0-0	.000	0	1	1	1.4	1	0	0	1	0	0	4.2
at Wake Forest	01/13/2024		02:26	0-1	.000	0-0	.000	0-0	.000	0	0	0	1.3	0	1	1	0	0	0	3.8
at Louisville	01/27/2024		04:56	1-3	.333	0-1	.000	0-0	.000	0	0	0	1.2	0	0	0	0	0	2	3.6
Miami (FL)	02/05/2024		03:40	1-2	.500	0-0	.000	0-0	.000	0	2	2	1.3	1	0	1	1	0	2	3.5
at Virginia Tech	02/19/2024		07:32	2-5	.400	0-1	.000	0-0	.000	0	0	0	1.2	0	1	0	0	1	4	3.5
North Carolina	02/24/2024		18:59	1-7	.143	0-2	.000	4-8	.500	1	2	3	1.3	2	0	0	0	2	6	3.7
at Duke	03/02/2024		03:39	0-2	.000	0-0	.000	0-0	.000	0	0	0	1.2	1	0	0	0	0	0	3.5
Totals		0	147:52	20-57	.351	1-15	.067	11-18	.611	2	16	18	1.2	17	6	10	7	11	52	3.5



# **13 RYAN DUNN**

So. • G • 6-8 • 216 • Freeport, N.Y. • Perkiomen School

#### **2023-24 SEASON**

- All-ACC Honorable Mention
- ACC All-Defensive Team
- Naismith Men's Defensive Player of the Year Watch List
- · Collected nine points, seven rebounds, two blocks and one steal vs. Tarleton State (11/6/23)
- Tallied six points, eight rebounds along with school
- record-tying seven steals vs. Florida (11/10/23)
   Netted 13 points, 11 rebounds, three blocked shots and two steals vs. North Carolina A&T
- Scored 15 points along with career highs in free throws (8) and free throws attempted (9), and four blocked shots and three steals vs. Texas Southern (11/16/23)
- Had six points, six rebounds, two steals and five blocked shots vs. Wisconsin (11/20/23)
- Tallied 13 points, five rebounds, two steals and one blocked shot vs. West Virginia (11/22/23) • Tallied 12 points, five rebounds, five blocked shots and three steals vs. No. 14 Texas A&M
- Totaled 11 points, 11 rebounds, two blocked shots and two steals at No. 23 Memphis (12/19/23)
- Scored eight points along with a game-high 10 rebounds vs. Morgan State (12/27/23)
- Had 13 points and five rebounds at Notre Dame (12/30/23)
- Recorded third double-double with 15 points and 10 rebounds along with three blocked shots vs. Louisville (1/3/24)
- Scored 16 points (7-9 FG) and added seven rebounds at NC State (1/6/24)
- Registered six points, seven rebounds, one block and one steal vs. Virginia Tech (1/17/24)
- Tallied nine points and game highs in rebounds (10) and blocks (3) at Georgia Tech (1/20/24)
   Recorded 13 points, 12 rebounds and six blocked shots vs. NC State (1/24/24)
   Collected 19 points and 11 rebounds for his fifth double-double at Louisville (1/27/24)

- Scored five points and pulled down 10 rebounds at Clemson (2/3/24)
- Tallied eight points, eight rebounds, two blocked shots and two steals vs. Miami (2/5/24)
- Blocked five shots and added eight points vs. Pitt (2/13/24)
- Registered six points, nine rebounds and career-high seven blocked shots vs. Wake Forest (2/17/24)
- Recorded eight points, 13 rebounds, one steal and one block at Boston College (2/28/24)
- Collected nine points, six rebounds and five blocked shots at No. 10 Duke (3/2/24)

#### **CAREER STATS/HIGHLIGHTS**

				Field G	oals	3-Poir	nt	F-Thr	ows		Rebo	unds	,						Sco	ring
SEASON	TEAM	GP-GS	MIN/AVG	FG-FGA	FG%	3FG-3FGA	3FG%	FT-FTA	FT%	OFF	DEF	TOT	AVG	PF-FO	Α	TO	BLK	STL	PTS	AVG
2022-23	UVa	31-0	401/12.9	33-62	.532	5-16	.313	11-22	.500	19	72	91	2.9	41-1	9	14	33	13	82	2.6
2023-24	UVa	31-31	845/27.3	104-190	.547	7-32	.219	39-73	.534	68	146	214	6.9	61-1	25	25	73	41	254	8.2
TOT	AL	62-31	1246/20.1	137-252	.544	12-48	.250	50-95	.526	87	218	305	4.9	102-2	34	39	106	54	336	5.4

#### Single Game Highs

Single Game Highs		
Statistic	Value	
Points	19	at Louisville 01/27/24
Rebounds	13	at Boston College 02/28/24
Assists	3	at Florida St. 02/10/24
Steals	7	vs Florida 11/10/23
Blocks	7	vs Wake Forest 02/17/24
FG Made	8	at Louisville 01/27/24
FG Attempts	14	at Memphis 12/19/23
3FG Made	2	vs Texas A&M 11/29/23
3FG Attempts	4	vs Texas A&M 11/29/23
FT Made	8	vs Texas Southern 11/16/23
FT Attempts	9	vs Texas Southern 11/16/23

#### 2023-24 DUNN GAME-BY-GAME

				Tota	ıl	3-Point	ers	Free th	hrows		Rebo	unds								
Opponent	Date	GS	MIN	FG-FGA	PCT	3FG-3FGA	PCT	FT-FTA	PCT	OFF	DEF	TOT	AVG	PF	Α	то	BLK	STL	PTS	AVG
Tarleton St.	11/06/2023	*	21:04	2-3	.667	1-2	.500	4-8	.500	2	5	7	7.0	2	1	0	2	1	9	9.0
vs Florida	11/10/2023	*	32:47	3-7	.429	0-3	.000	0-0	.000	1	7	8	7.5	2	2	1	0	7	6	7.5
N.C. A&T	11/14/2023	*	21:13	4-5	.800	0-0	.000	5-6	.833	4	7	11	8.7	1	1	0	3	2	13	9.3
Texas Southern	11/16/2023	*	24:47	3-5	.600	1-3	.333	8-9	.889	2	3	5	7.8	2	2	0	4	3	15	10.8
vs Wisconsin	11/20/2023	*	26:28	3-6	.500	0-2	.000	0-0	.000	0	6	6	7.4	3	0	1	5	2	6	9.8
vs West Virginia	11/22/2023	*	28:58	5-11	.455	0-3	.000	3-6	.500	2	3	5	7.0	3	0	1	1	2	13	10.3
Texas A&M	11/29/2023	*	36:07	4-8	.500	2-4	.500	2-2	1.000	0	5	5	6.7	0	0	1	5	3	12	10.6
Syracuse	12/02/2023	*	21:56	2-4	.500	0-2	.000	0-0	.000	1	3	4	6.4	3	2	0	2	2	4	9.8
N.C. Central	12/05/2023	*	20:33	3-3	1.000	0-0	.000	0-0	.000	1	5	6	6.3	2	2	0	1	1	6	9.3
Northeastern	12/16/2023	*	28:45	2-5	.400	0-1	.000	1-2	.500	1	3	4	6.1	1	1	2	2	0	5	8.9
at Memphis	12/19/2023	*	26:20	5-14	.357	0-1	.000	1-3	.333	8	3	11	6.5	2	0	1	2	2	11	9.1
Morgan St.	12/27/2023	*	24:23	3-9	.333	0-0	.000	2-6	.333	5	5	10	6.8	2	0	1	1	2	8	9.0
at Notre Dame	12/30/2023	*	24:09	6-9	.667	0-0	.000	1-2	.500	4	1	5	6.7	3	1	2	0	1	13	9.3
Louisville	01/03/2024	*	31:02	7-8	.875	0-0	.000	1-3	.333	2	8	10	6.9	1	1	1	3	1	15	9.7
at NC State	01/06/2024	*	32:11	7-9	.778	1-2	.500	1-3	.333	2	5	7	6.9	3	1	1	1	1	16	10.1
at Wake Forest	01/13/2024	*	23:02	1-4	.250	0-0	.000	2-2	1.000	0	1	1	6.6	0	0	1	1	3	4	9.8
Virginia Tech	01/17/2024	*	25:46	3-4	.750	0-0	.000	0-0	.000	1	6	7	6.6	2	0	1	1	1	6	9.5
at Georgia Tech	01/20/2024	*	32:11	4-4	1.000	1-1	1.000	0-2	.000	5	5	10	6.8	2	2	1	3	0	9	9.5
NC State	01/24/2024	*	35:30	6-10	.600	0-1	.000	1-2	.500	4	8	12	7.1	0	1	1	6	0	13	9.7
at Louisville	01/27/2024	*	29:20	8-10	.800	0-0	.000	3-4	.750	2	9	11	7.3	1	1	1	2	0	19	10.2
Notre Dame	01/31/2024	*	27:25	0-1	.000	0-0	.000	0-0	.000	2	3	5	7.1	1	0	1	2	1	0	9.7
at Clemson	02/03/2024	*	27:21	2-5	.400	0-0	.000	1-2	.500	4	6	10	7.3	3	0	1	1	0	5	9.5
Miami (FL)	02/05/2024	*	28:29	4-5	.800	0-0	.000	0-0	.000	2	6	8	7.3	0	0	0	2	2	8	9.4
at Florida St.	02/10/2024	*	19:45	0-0	.000	0-0	.000	1-2	.500	1	2	3	7.1	5	3	0	0	0	1	9.0
Pittsburgh	02/13/2024	*	35:09	4-6	.667	0-0	.000	0-2	.000	1	2	3	7.0	3	1	1	5	0	8	9.0
Wake Forest	02/17/2024	*	32:03	3-8	.375	0-2	.000	0-3	.000	3	6	9	7.0	1	1	0	7	1	6	8.9
at Virginia Tech	02/19/2024	*	21:54	1-2	.500	0-0	.000	0-0	.000	1	4	5	7.0	3	0	1	1	0	2	8.6
North Carolina	02/24/2024	*	23:30	1-5	.200	0-1	.000	0-0	.000	0	4	4	6.9	3	0	0	3	0	2	8.4
at Boston College	02/28/2024	*	28:14	3-9	.333	0-2	.000	2-4	.500	3	10	13	7.1	1	1	2	1	1	8	8.4
at Duke	03/02/2024	*	30:49	4-9	.444	1-2	.500	0-0	.000	3	3	6	7.0	3	0	2	5	0	9	8.4
Georgia Tech	03/09/2024	*	23:35	1-2	.500	0-0	.000	0-0	.000	1	2	3	6.9	3	1	0	1	2	2	8.2
Totals		31	844:47	104-190	.547	7-32	.219	39-73	.534	68	146	214	6.9	61	25	25	73	41	254	8.2



# **22 JORDAN MINOR**

Gr. • F • 6-8 • 242 • Kingston, Mass. • Merrimack

#### **2023-24 SEASON**

- Collected three rebounds in UVA debut vs. Tarleton State (11/6/23)
- Scored six points along with two rebounds vs. North Carolina A&T (11/14/23)
- Totaled two rebounds vs. No. 14 Texas A&M (11/29/23)
- Tallied two points and two rebounds at No. 23

#### Memphis (12/19/23)

- Scored six points along with two rebounds vs. Morgan State (12/27/23)
- Tallied six points and three rebounds at NC State (1/6/24)
- Registered nine point and five rebounds in 22 minutes in first start at Wake Forest (1/13/24)
- Scored season-high 16 points along with five rebounds in 26 minutes vs. Virginia Tech
- Reached double figures with 11 points in third start at Georgia Tech (1/20/24)
   Tallied 10 points and nine rebounds in 30 minutes vs. NC State (1/24/24)
- Collected six points and five rebounds vs. Notre Dame (1/31/24)
- Scored nine points along with nine rebounds and two blocked shots at Clemson (2/3/24)
- Recorded 12 points and 10 rebounds for his first double-double at UVA vs. North Carolina (2/24/24)
- Totaled four points and five rebounds at Boston College (2/28/24)

#### **CAREER STATS/HIGHLIGHTS**

				Field Go	als	3-Poi	nt	F-Thro	ws		Rebo	unds							Scor	ring
SEASON	TEAM	GP-GS	MIN/AVG	FG-FGA	FG%	3FG-3FGA	3FG%	FT-FTA	FT%	OFF	DEF	TOT	AVG	PF-FO	Α	то	BLK	STL	PTS	AVG
2019-20	Merri	31-0	505/16.3	70-137	.511	2-5	.400	50-90	.556	79	58	137	4.4	76-0	24	40	32	7	192	6.2
2020-21	Merri	18-18	527/29.3	83-173	.480	1-7	.143	49-84	.583	54	91	145	8.1	69-7	32	56	25	15	216	12.0
2021-22	Merri	30-30	910/30.3	182-346	.526	1-11	.091	88-143	.615	95	152	247	8.2	101-5	36	61	73	44	453	15.1
2022-23	Merri	28-28	935/33.4	186-361	.515	1-9	.111	115-196	.587	91	171	262	9.4	84-4	65	78	72	39	488	17.4
2023-24	UVa	29-16	401/13.8	49-103	.476	0-0	.000	25-42	.595	40	45	85	2.9	51-1	8	16	9	9	123	4.2
TOTAL FO	R UVa	29-16	401/13.8	49-103	.476	0-0	.000	25-42	.595	40	45	85	2.9	51-1	8	16	9	9	123	4.2
TOTA	AL.	136-92	3277/24.1	570-1120	.509	5-32	.156	327-555	.589	359	517	876	6.4	381-17	165	251	211	114	1472	10.8

#### Single Game Highs

Siligle Gaille Highs		
Statistic	Value	
Points	28	vs Central Conn. St. 02/10/22
Rebounds	20	at Sacred Heart 02/18/23
Assists	7	vs LIU 02/02/23
Steals	6	vs Brown 12/07/21
Blocks	8	at Central Conn. St. 01/08/22, at Bucknell 12/18/22
FG Made	12	vs Central Conn. St. 02/10/22, at Sacred Heart 02/15/22
FG Attempts	19	at Gonzaga 12/09/21, vs Stonehill 02/09/23, at LIU 02/25/23
3FG Made	2	vs Jacksonville 11/17/19
3FG Attempts	3	vs Jacksonville 11/17/19, at Gonzaga 12/09/21
FT Made	11	at Wagner 12/31/22
FT Attempts	13	4 times

#### 2023-24 MINOR GAME-BY-GAME

				Tota	al	3-Pointe	ers	Free th	rows	ı	Rebo	unds	5							
Opponent	Date	GS	MIN	FG-FGA	PCT	3FG-3FGA	PCT	FT-FTA	PCT	OFF	DEF	тот	AVG	PF	Α	то	BLK	STL	PTS	AVG
Tarleton St.	11/06/2023		11:42	0-1	.000	0-0	.000	0-0	.000	2	1	3	3.0	1	0	1	1	0	0	0.0
N.C. A&T	11/14/2023		12:14	2-3	.667	0-0	.000	2-2	1.000	1	1	2	2.5	2	0	1	0	0	6	3.0
Texas Southern	11/16/2023		07:04	1-3	.333	0-0	.000	0-0	.000	3	0	3	2.7	1	1	0	0	0	2	2.7
vs Wisconsin	11/20/2023		04:55	0-0	.000	0-0	.000	0-0	.000	0	0	0	2.0	1	0	0	0	0	0	2.0
vs West Virginia	11/22/2023		01:40	1-1	1.000	0-0	.000	0-0	.000	0	0	0	1.6	2	0	0	0	0	2	2.0
Texas A&M	11/29/2023		02:35	0-0	.000	0-0	.000	0-0	.000	0	2	2	1.7	1	0	0	0	0	0	1.7
Syracuse	12/02/2023		07:19	0-2	.000	0-0	.000	0-0	.000	1	0	1	1.6	3	0	0	0	0	0	1.4
N.C. Central	12/05/2023		11:41	0-4	.000	0-0	.000	0-0	.000	0	3	3	1.8	2	2	2	0	0	0	1.3
at Memphis	12/19/2023		03:18	1-1	1.000	0-0	.000	0-1	.000	1	1	2	1.8	0	0	0	0	0	2	1.3
Morgan St.	12/27/2023		11:49	3-5	.600	0-0	.000	0-0	.000	2	0	2	1.8	0	1	1	0	1	6	1.8
at Notre Dame	12/30/2023		08:37	1-2	.500	0-0	.000	0-0	.000	2	0	2	1.8	0	0	1	0	0	2	1.8
Louisville	01/03/2024		02:00	0-0	.000	0-0	.000	0-0	.000	0	0	0	1.7	0	0	0	0	0	0	1.7
at NC State	01/06/2024		07:31	2-2	1.000	0-0	.000	2-2	1.000	1	2	3	1.8	0	0	0	0	0	6	2.0
at Wake Forest	01/13/2024	*	22:18	3-8	.375	0-0	.000	3-5	.600	1	4	5	2.0	2	0	1	1	1	9	2.5
Virginia Tech	01/17/2024	*	26:29	5-8	.625	0-0	.000	6-8	.750	2	3	5	2.2	3	2	1	0	2	16	3.4
at Georgia Tech	01/20/2024	*	24:07	4-5	.800	0-0	.000	3-6	.500	1	1	2	2.2	4	0	1	0	1	11	3.9
NC State	01/24/2024	*	30:22	5-9	.556	0-0	.000	0-2	.000	6	3	9	2.6	2	0	1	1	1	10	4.2
at Louisville	01/27/2024	*	09:44	2-4	.500	0-0	.000	0-0	.000	0	4	4	2.7	4	0	1	0	0	4	4.2
Notre Dame	01/31/2024	*	28:28	2-4	.500	0-0	.000	1-2	.500	3	3	6	2.8	2	0	0	1	2	5	4.3
at Clemson	02/03/2024	*	29:30	4-7	.571	0-0	.000	1-2	.500	4	5	9	3.2	5	0	1	2	0	9	4.5
Miami (FL)	02/05/2024	*	16:24	1-4	.250	0-0	.000	0-0	.000	0	1	1	3.0	2	0	0	0	0	2	4.4
at Florida St.	02/10/2024	*	11:31	1-2	.500	0-0	.000	0-0	.000	1	0	1	3.0	3	0	0	0	0	2	4.3
Pittsburgh	02/13/2024	*	07:40	2-4	.500	0-0	.000	0-0	.000	0	0	0	2.8	1	0	0	0	0	4	4.3
Wake Forest	02/17/2024	*	19:24	0-1	.000	0-0	.000	0-2	.000	0	4	4	2.9	0	0	0	1	1	0	4.1
at Virginia Tech	02/19/2024	*	13:47	1-4	.250	0-0	.000	3-5	.600	1	0	1	2.8	2	0	1	0	0	5	4.1
North Carolina	02/24/2024	*	24:52	5-9	.556	0-0	.000	2-3	.667	6	4	10	3.1	4	0	0	1	0	12	4.4
at Boston College	02/28/2024	*	21:07	1-6	.167	0-0	.000	2-2	1.000	2	3	5	3.1	1	1	0	0	0	4	4.4
at Duke	03/02/2024	*	12:42	0-1	.000	0-0	.000	0-0	.000	0	0	0	3.0	2	1	1	0	0	0	4.3
Georgia Tech	03/09/2024	*	09:53	2-3	.667	0-0	.000	0-0	.000	0	0	0	2.9	1	0	2	1	0	4	4.2
Totals		16	400:43	49-103	.476	0-0	.000	25-42	.595	40	45	85	2.9	51	8	16	9	9	123	4.2



# **34 JAKE GROVES**

Gr. • F • 6-9 • 211 • Spokane, Wash. • Oklahoma

#### **2023-24 SEASON**

- Scored nine points on 3 of 43-pointers vs. Tarleton State (11/6/23)
- Scored 12 points vs. Florida (11/10/23)
- Recorded 11 points and matched a career high with nine rebounds vs. North Carolina A&T (11/14/23)
- Registered 12 points, four rebounds and three assists

#### vs. No. 14 Texas A&M (11/29/23)

- Netted eight points vs. Syracuse (12/2/23) and Northeastern (12/16/23)

   Tallied 12 points on 5 of 7 field goals at No. 23 Memphis (12/19/23)

   Scored 10 points (3 of 4 3FG) vs. Morgan State (12/27/23)
- Recored seven points and matched a career high with nine rebounds vs. Louisville (1/3/24)
- Scored six points on a pair of 3-pointers vs. Virginia Tech (1/17/24)
- Scored five points, including key 3-pointer, at Georgia Tech (1/20/24)
- Contributed nine points on a trio of 3-pointers at Louisville (1/27/24)
- Drilled a career-high six 3-pointers en route to a season-high 18 points vs. Notre Dame (1/31/24)
- Scored team-high 17 points on 7 of 9 shooting (3 of 4 3FG) at Clemson (2/3/24)
- Netted 12 points on 5 of 9 shooting vs. Miami (2/5/24)
- Scored 10 points (2-2 3FG) and added three rebounds at Florida State (2/10/24)
- Scored 13 points (3-6 3FG) at Boston College (2/28/24)
- Tallied nine points (3 of 7 3FG) and added six rebounds vs. Georgia Tech (3/9/24)

### **CAREER STATS/HIGHLIGHTS**

				Field G	oals	3-Poir	nt	F-Thre	ows		Rebo	unds	;						Sco	ring
SEASON	TEAM	GP-GS	MIN/AVG	FG-FGA	FG%	3FG-3FGA	3FG%	FT-FTA	FT%	OFF	DEF	TOT	AVG	PF-FO	Α	то	BLK	STL	PTS	AVG
2019-20	EWU	24-0	154/6.4	25-49	.510	2-14	.143	9-16	.563	11	26	37	1.5	23-0	7	15	0	6	61	2.5
2020-21	EWU	24-14	522/21.8	90-163	.552	16-44	.364	28-37	.757	23	77	100	4.2	60-2	22	29	3	11	224	9.3
2021-22	ΟU	34-12	587/17.3	60-139	.432	23-75	.307	14-23	.609	24	73	97	2.9	49-1	15	22	3	8	157	4.6
2022-23	OU	32-22	655/20.5	81-185	.438	37-97	.381	17-24	.708	17	64	81	2.5	38-0	26	27	2	13	216	6.8
2023-24	UVa	31-14	623/20.1	84-175	.480	45-94	.479	16-22	.727	21	61	82	2.6	62-0	20	10	7	15	229	7.4
TOTAL FO	R UVa	31-14	623/20.1	84-175	.480	45-94	.479	16-22	.727	21	61	82	2.6	62-0	20	10	7	15	229	7.4
TOTA	AL.	145-62	2541/17.5	340-711	.478	123-324	.380	84-122	.689	96	301	397	2.7	232-3	90	103	15	53	887	6.1

#### Single Game Highs

Statistic	Value	
Points	26	vs Central Ark. 12/17/22
Rebounds	9	5 times
Assists	3	6 times
Steals	3	4 times
Blocks	1	15 times
FG Made	10	vs Montana 03/12/21, vs Central Ark. 12/17/22
FG Attempts	16	at Washington St. 11/28/20
3FG Made	6	vs Notre Dame 01/31/24
3FG Attempts	9	vs Texas 12/31/22
FT Made	4	4 times
FT Attempts	6	vs Montana 01/09/20

#### 2023-24 GROVES GAME-BY-GAME

				Tota	al	3-Point	ers	Free tl	nrows		Rebo	und	S							
Opponent	Date	GS	MIN	FG-FGA	PCT	3FG-3FGA	PCT	FT-FTA	PCT	OFF	DEF	тот	AVG	PF	Α	то	BLK	STL	PTS	AVG
Tarleton St.	11/06/2023	*	14:42	3-4	.750	3-4	.750	0-0	.000	0	1	1	1.0	4	1	0	0	1	9	9.0
vs Florida	11/10/2023	*	16:19	4-7	.571	2-3	.667	2-2	1.000	0	0	0	0.5	4	2	0	0	1	12	10.5
N.C. A&T	11/14/2023		20:41	4-6	.667	2-2	1.000	1-2	.500	3	6	9	3.3	1	2	1	1	1	11	10.7
Texas Southern	11/16/2023		16:33	3-6	.500	0-3	.000	1-1	1.000	1	1	2	3.0	2	0	0	0	0	7	9.8
vs Wisconsin	11/20/2023		20:47	1-7	.143	0-3	.000	2-2	1.000	0	2	2	2.8	1	0	1	0	0	4	8.6
vs West Virginia	11/22/2023		21:01	2-5	.400	1-3	.333	0-0	.000	0	0	0	2.3	2	0	0	0	1	5	8.0
Texas A&M	11/29/2023	*	31:30	5-8	.625	2-4	.500	0-0	.000	1	3	4	2.6	2	3	0	0	0	12	8.6
Syracuse	12/02/2023	*	23:06	2-4	.500	1-2	.500	3-4	.750	1	2	3	2.6	1	1	1	0	0	8	8.5
N.C. Central	12/05/2023	*	13:29	1-3	.333	0-2	.000	0-0	.000	0	1	1	2.4	2	2	0	0	0	2	7.8
Northeastern	12/16/2023	*	21:32	3-5	.600	0-2	.000	2-2	1.000	0	1	1	2.3	3	0	1	1	0	8	7.8
at Memphis	12/19/2023	*	25:45	5-7	.714	2-3	.667	0-0	.000	0	3	3	2.4	2	0	0	0	2	12	8.2
Morgan St.	12/27/2023	*	14:36	3-6	.500	3-4	.750	1-2	.500	1	0	1	2.3	2	0	0	0	2	10	8.3
at Notre Dame	12/30/2023	*	18:13	2-3	.667	0-0	.000	0-0	.000	0	1	1	2.2	3	0	0	0	1	4	8.0
Louisville	01/03/2024	*	33:43	2-8	.250	1-5	.200	2-2	1.000	3	6	9	2.6	3	1	0	0	0	7	7.9
at NC State	01/06/2024		12:00	1-6	.167	0-2	.000	0-0	.000	0	1	1	2.5	0	0	0	0	0	2	7.5
at Wake Forest	01/13/2024	*	17:25	1-4	.250	1-1	1.000	0-0	.000	2	2	4	2.6	3	1	1	0	0	3	7.3
Virginia Tech	01/17/2024		14:49	2-5	.400	2-4	.500	0-0	.000	1	2	3	2.6	1	0	0	0	0	6	7.2
at Georgia Tech	01/20/2024		12:56	2-5	.400	1-2	.500	0-0	.000	1	0	1	2.6	2	0	1	0	0	5	7.1
NC State	01/24/2024		09:57	0-1	.000	0-1	.000	0-0	.000	0	1	1	2.5	0	1	0	0	0	0	6.7
at Louisville	01/27/2024		12:03	3-4	.750	3-4	.750	0-0	.000	1	0	1	2.4	4	0	0	0	1	9	6.8
Notre Dame	01/31/2024		22:28	6-10	.600	6-8	.750	0-0	.000	0	4	4	2.5	2	2	1	1	1	18	7.3
at Clemson	02/03/2024		27:46	7-9	.778	3-4	.750	0-1	.000	0	4	4	2.5	4	0	1	1	0	17	7.8
Miami (FL)	02/05/2024		17:30	5-9	.556	2-4	.500	0-2	.000	0	1	1	2.5	0	0	0	1	0	12	8.0
at Florida St.	02/10/2024		22:11	4-8	.500	2-2	1.000	0-0	.000	1	2	3	2.5	4	0	0	0	2	10	8.0
Pittsburgh	02/13/2024		24:04	2-6	.333	1-4	.250	2-2	1.000	0	3	3	2.5	1	1	0	0	1	7	8.0
Wake Forest	02/17/2024		15:03	0-2	.000	0-1	.000	0-0	.000	1	0	1	2.5	3	2	1	0	0	0	7.7
at Virginia Tech	02/19/2024		17:14	1-1	1.000	0-0	.000	0-0	.000	1	3	4	2.5	1	0	1	0	1	2	7.5
North Carolina	02/24/2024		19:24	0-3	.000	0-1	.000	0-0	.000	0	2	2	2.5	2	0	0	1	0	0	7.2
at Boston College	02/28/2024	*	29:46	5-11	.455	3-6	.500	0-0	.000	1	3	4	2.6	1	0	0	0	0	13	7.4
at Duke	03/02/2024	*	23:21	2-5	.400	1-3	.333	0-0	.000	1	1	2	2.5	1	0	0	1	0	5	7.3
Georgia Tech	03/09/2024	*	32:36	3-7	.429	3-7	.429	0-0	.000	1	5	6	2.6	1	1	0	0	0	9	7.4
Totals		14	622:31	84-175	.480	45-94	.479	16-22	.727	21	61	82	2.6	62	20	10	7	15	229	7.4



# **35 LEON BOND III**

R-Fr. • G/F • 6-5 • 203 • Wauwatosa, Wis. • Wauwatosa East

#### **2023-24 SEASON**

- Recorded 12 points, nine rebounds and two steals in collegiate debut vs. Tarleton State (11/6/23)

  • Scored 16 points on 8 of 10 field goals vs. North
- Carolina A&T (11/14/23) • Tallied eight points and three rebounds vs. Texas
- Southern (11/16/23)

  Registered eight points and team-high seven rebounds vs. West Virginia (11/22/23)
- Had six points and team-high six rebounds vs. Syracuse (12/2/23)
- Collected 14 points and a game-high nine rebounds and two blocked shots vs. NCCU
- Scored six points vs. Northeastern (12/16/23)
   Recorded 10 points and seven rebounds vs. Morgan State (12/27/23)
- Tallied four points, three rebounds and two steals at Louisville (1/27/24)

#### **CAREER HIGHLIGHTS**

					3-Poir	nt	F-Thr	ows		Rebo	und	5						Sco	ring
SEASON TEA	4 GP-GS	MIN/AVG	FG-FGA	FG%	3FG-3FGA	3FG%	FT-FTA	FT%	OFF	DEF	тот	AVG	PF-FO	Α	то	BLK	STL	PTS	AVG
2023-24 UVa	23-0	294/12.8	44-95	.463	1-2	.500	9-14	.643	28	40	68	3.0	20-0	15	9	5	13	98	4.3
TOTAL	23-0	294/12.8	44-95	.463	1-2	.500	9-14	.643	28	40	68	3.0	20-0	15	9	5	13	98	4.3

#### Single Game Highs

Single Game Highs		
Statistic	Value	
Points	16	vs N.C. A&T 11/14/23
Rebounds	9	vs Tarleton St. 11/06/23, vs N.C. Central 12/05/23
Assists	3	vs N.C. Central 12/05/23
Steals	3	vs Texas Southern 11/16/23
Blocks	2	vs N.C. Central 12/05/23
FG Made	8	vs N.C. A&T 11/14/23
FG Attempts	10	vs N.C. A&T 11/14/23
3FG Made	1	vs N.C. Central 12/05/23
3FG Attempts	1	vs N.C. Central 12/05/23, vs West Virginia 11/22/23
FT Made	4	vs Tarleton St. 11/06/23
FT Attempts	6	vs Tarleton St. 11/06/23

#### 2023-24 BOND III GAME-BY-GAME

				Tota	al	3-Point	ers	Free t	hrows		Rebo	unds	5							
Opponent	Date	GS	MIN	FG-FGA	PCT	3FG-3FGA	PCT	FT-FTA	PCT	OFF	DEF	тот	AVG	PF	Α	TO E	3LK	STL	PTS	AVG
Tarleton St.	11/06/2023		16:42	4-5	.800	0-0	.000	4-6	.667	5	4	9	9.0	0	0	0	0	2	12	12.0
vs Florida	11/10/2023		04:02	1-3	.333	0-0	.000	0-0	.000	1	0	1	5.0	1	0	0	0	0	2	7.0
N.C. A&T	11/14/2023		18:47	8-10	.800	0-0	.000	0-0	.000	2	1	3	4.3	0	0	1	1	0	16	10.0
Texas Southern	11/16/2023		20:09	4-7	.571	0-0	.000	0-0	.000	1	2	3	4.0	2	1	0	0	3	8	9.5
vs Wisconsin	11/20/2023		13:21	0-1	.000	0-0	.000	0-0	.000	0	0	0	3.2	0	0	0	1	0	0	7.6
vs West Virginia	11/22/2023		21:05	4-8	.500	0-1	.000	0-0	.000	4	3	7	3.8	1	2	1	0	0	8	7.7
Texas A&M	11/29/2023		07:41	0-2	.000	0-0	.000	0-0	.000	0	0	0	3.3	0	0	0	0	1	0	6.6
Syracuse	12/02/2023		18:04	2-7	.286	0-0	.000	2-2	1.000	2	4	6	3.6	2	2	2	0	0	6	6.5
N.C. Central	12/05/2023		21:18	6-8	.750	1-1	1.000	1-2	.500	1	8	9	4.2	3	3	0	2	0	14	7.3
Northeastern	12/16/2023		13:38	3-4	.750	0-0	.000	0-0	.000	0	1	1	3.9	1	0	0	0	0	6	7.2
at Memphis	12/19/2023		21:41	3-5	.600	0-0	.000	0-0	.000	1	0	1	3.6	0	0	1	0	0	6	7.1
Morgan St.	12/27/2023		18:42	4-9	.444	0-0	.000	2-2	1.000	2	5	7	3.9	1	2	0	1	1	10	7.3
at Notre Dame	12/30/2023		19:17	0-3	.000	0-0	.000	0-0	.000	1	2	3	3.8	0	2	0	0	2	0	6.8
Louisville	01/03/2024		07:56	0-1	.000	0-0	.000	0-0	.000	3	1	4	3.9	0	2	0	0	1	0	6.3
at NC State	01/06/2024		03:38	0-3	.000	0-0	.000	0-0	.000	0	0	0	3.6	1	0	0	0	0	0	5.9
at Wake Forest	01/13/2024		20:52	2-7	.286	0-0	.000	0-2	.000	2	2	4	3.6	2	0	1	0	1	4	5.8
Virginia Tech	01/17/2024		04:54	0-1	.000	0-0	.000	0-0	.000	0	1	1	3.5	0	0	0	0	0	0	5.4
at Georgia Tech	01/20/2024		09:27	0-1	.000	0-0	.000	0-0	.000	0	0	0	3.3	2	1	0	0	0	0	5.1
NC State	01/24/2024		03:19	0-1	.000	0-0	.000	0-0	.000	0	2	2	3.2	0	0	2	0	0	0	4.8
at Louisville	01/27/2024		13:20	2-4	.500	0-0	.000	0-0	.000	2	1	3	3.2	1	0	0	0	2	4	4.8
Miami (FL)	02/05/2024		03:40	0-1	.000	0-0	.000	0-0	.000	0	2	2	3.1	1	0	0	0	0	0	4.6
at Virginia Tech	02/19/2024		09:46	1-4	.250	0-0	.000	0-0	.000	1	1	2	3.1	2	0	1	0	0	2	4.5
at Duke	03/02/2024		02:29	0-0	.000	0-0	.000	0-0	.000	0	0	0	3.0	0	0	0	0	0	0	4.3
Totals		0	293:48	44-95	.463	1-2	.500	9-14	.643	28	40	68	3.0	20	15	9	5	13	98	4.3



# 2023-24 Virginia Men's Basketball Combined Team Statistics All games

Page 1/1 as of Mar 10, 2024

**Game Records** 

Record	Overall	Home	Away	Neutral
ALL GAMES	22-9	15-2	5-6	2-1
CONFERENCE	13-7	8-2	5-5	0-0
NON-CONFERENCE	9-2	7-0	0-1	2-1

Score	by	Periods
_		

ļ	Team	1st	2nd	ОТ	тот
l	Virginia	943	1012	12	1967
l	Opponents	791	1036	6	1833

**Team Box Score** 

NI.	. Player			Tota	l	3-Poi	nt	F-Thre	ow		Reb	ounds										
NO.	Player	GP-GS	MIN	AVG	FG-FGA	FG%	3FG-3FGA	3FG%	FT-FTA	FT%	OFF	DEF	TOT	AVG	PF	DQ	Α	то	BLK	STL	PTS	AVG
2	BEEKMAN, Reece	31-31	993:35	32.1	166-360	.461	29-89	.326	82-109	.752	12	98	110	3.5	40	0	186	64	17	66	443	14.3
11	MCKNEELY, Isaac	30-30	961:33	32.1	126-299	.421	73-161	.453	46-52	.885	5	85	90	3.0	44	0	48	32	5	19	371	12.4
13	DUNN, Ryan	31-31	844:47	27.3	104-190	.547	7-32	.219	39-73	.534	68	146	214	6.9	61	1	25	25	73	41	254	8.2
34	GROVES, Jacob	31-14	622:31	20.1	84-175	.480	45-94	.479	16-22	.727	21	61	82	2.6	62	0	20	10	7	15	229	7.4
4	ROHDE, Andrew	30-27	770:35	25.7	50-167	.299	26-97	.268	7-16	.438	1	53	54	1.8	23	0	85	34	2	15	133	4.4
35	BOND III, Leon	23-0	293:48	12.8	44-95	.463	1-2	.500	9-14	.643	28	40	68	3.0	20	0	15	9	5	13	98	4.3
22	MINOR, Jordan	29-16	400:43	13.8	49-103	.476	0-0	.000	25-42	.595	40	45	85	2.9	51	1	8	16	9	9	123	4.2
0	BUCHANAN, Blake	31-5	478:44	15.4	44-107	.411	0-0	.000	23-46	.500	41	60	101	3.3	58	3	11	15	27	13	111	3.6
12	GERTRUDE, Elijah	15-0	147:52	9.9	20-57	.351	1-15	.067	11-18	.611	2	16	18	1.2	17	0	6	10	7	11	52	3.5
10	MURRAY, Taine	30-0	371:08	12.4	32-65	.492	15-33	.455	11-18	.611	4	33	37	1.2	19	0	27	8	4	6	90	3.0
1	HARRIS, Dante	21-1	307:49	14.7	21-76	.276	2-19	.105	9-18	.500	4	43	47	2.2	25	0	33	15	5	16	53	2.5
24	HOW, Tristan	9-0	17:22	1.9	3-6	.500	0-1	.000	0-1	.000	1	1	2	0.2	1	0	1	0	0	0	6	0.7
42	WALKER, Bryce	7-0	14:34	2.1	1-3	.333	1-2	.500	1-2	.500	0	1	1	0.1	0	0	1	0	0	0	4	0.6
Tea	am										36	58	94					16				
Tot	tal	31	6225		744-1703	.437	200-545	.367	279-431	.647	263	740	1003	32.4	421	5	466	254	161	224	1967	63.5
Op	ponents	31	6225		654-1634	.400	201-655	.307	322-433	.744	290	772	1062	34.3	400	7	345	380	95	158	1833	59.1

**Team Statistics** 

	UVA	OPP
Scoring	1967	1833
Points per game	63.5	59.1
Scoring margin	+4.3	-
Field goals-att	744-1703	654-1634
Field goal pct	.437	.400
3 point fg-att	200-545	201-655
3-point FG pct	.367	.307
3-pt FG made per game	6.5	6.5
Free throws-att	279-431	322-433
Free throw pct	.647	.744
F-Throws made per game	9.0	10.4
Rebounds	1003	1062
Rebounds per game	32.4	34.3
Rebounding margin	-1.9	-
Assists	466	345
Assists per game	15.0	11.1
Turnovers	254	380
Turnovers per game	8.2	12.3
Turnover margin	+4.1	-
Assist/turnover ratio	1.8	0.9
Steals	224	158
Steals per game	7.2	5.1
Blocks	161	95
Blocks per game	5.2	3.1
Winning streak	1	-
Home win streak	1	-
Attendance	237872	104390
Home games-Avg/Game	17-13992	11-9490
Neutral site-Avg/Game	-	3-4594

**Team Results** 

Date	Opponent	Opponent							
11/06/2023	Tarleton St.	W	80-50	14080					
11/10/2023	vs Florida	W	73-70	6783					
11/14/2023	N.C. A&T	W	80-51	12905					
11/16/2023	Texas Southern	W	62-33	13099					
11/20/2023	vs Wisconsin	L	41-65	3500					
11/22/2023	vs West Virginia	W	56-54	3500					
11/29/2023	Texas A&M	W	59-47	14061					
12/02/2023	Syracuse	W	84-62	14637					
12/05/2023	N.C. Central	W	77-47	13459					
12/16/2023	Northeastern	W	56-54	13676					
12/19/2023	at Memphis	L	54-77	13554					
12/27/2023	Morgan St.	W	79-44	14637					
12/30/2023	at Notre Dame	L	54-76	7784					
01/03/2024	Louisville	W	77-53	13703					
01/06/2024	at NC State	L	60-76	14821					
01/13/2024	at Wake Forest	L	47-66	9855					
01/17/2024	Virginia Tech	W	65-57	14547					
01/20/2024	at Georgia Tech	W	75-66	6380					
01/24/2024	NC State	Wot	59-53	13947					
01/27/2024	at Louisville	W	69-52	11381					
01/31/2024	Notre Dame	W	65-53	13947					
02/03/2024	at Clemson	W	66-65	9000					
02/05/2024	Miami (FL)	W	60-38	14165					
02/10/2024	at Florida St.	W	80-76	8525					
02/13/2024	Pittsburgh	L	63-74	13858					
02/17/2024	Wake Forest	W	49-47	14637					
02/19/2024	at Virginia Tech	L	41-75	8925					
02/24/2024	North Carolina	L	44-54	14637					
02/28/2024	at Boston College	W	72-68	4851					
03/02/2024	at Duke	L	48-73	9314					
03/09/2024	Georgia Tech	W	72-57	13877					





## 2023-24 Virginia Men's Basketball Combined Team Statistics In Conference games

Page 1/1 as of Mar 10, 2024

**Game Records** 

Record	Overall	Home	Away	Neutral
ALL GAMES	13-7	8-2	5-5	0-0
CONFERENCE	13-7	8-2	5-5	0-0
NON-CONFERENCE	0-0	0-0	0-0	0-0

Score by Periods

Team	1st	2nd	ОТ	тот
Virginia	575	663	12	1250
Opponents	526	709	6	1241

**Team Box Score** 

Na	No. Player				Tota	Total		nt	F-Thre	ow		Rebo	unds	5								
NO.	riayei	GP-GS	MIN	AVG	FG-FGA	FG%	3FG-3FGA	3FG%	FT-FTA	FT%	OFF	DEF	TOT	AVG	PF	DQ	Α	то	BLK	STL	PTS	AVG
2	BEEKMAN, Reece	20-20	663:41	33.2	110-242	.455	20-57	.351	61-81	.753	8	62	70	3.5	28	0	126	46	8	38	301	15.1
11	MCKNEELY, Isaac	20-20	662:41	33.1	93-212	.439	50-109	.459	34-38	.895	4	59	63	3.2	32	0	31	19	2	12	270	13.5
13	DUNN, Ryan	20-20	553:22	27.7	67-114	.588	3-13	.231	13-31	.419	42	94	136	6.8	41	1	16	17	47	16	150	7.5
34	GROVES, Jacob	20-7	405:36	20.3	50-111	.450	30-61	.492	7-11	.636	15	43	58	2.9	37	0	10	7	5	7	137	6.9
22	MINOR, Jordan	20-16	333:45	16.7	41-85	.482	0-0	.000	23-39	.590	31	37	68	3.4	41	1	4	11	8	8	105	5.3
4	ROHDE, Andrew	19-16	455:18	24.0	26-95	.274	15-58	.259	4-7	.571	0	24	24	1.3	15	0	47	20	1	8	71	3.7
10	MURRAY, Taine	20-0	245:56	12.3	26-48	.542	12-22	.545	7-12	.583	4	21	25	1.3	10	0	19	3	3	5	71	3.6
0	BUCHANAN, Blake	20-1	303:36	15.2	31-74	.419	0-0	.000	5-13	.385	22	40	62	3.1	37	2	4	5	16	6	67	3.4
12	GERTRUDE, Elijah	10-0	84:28	8.4	9-34	.265	0-8	.000	8-12	.667	1	9	10	1.0	7	0	4	7	3	7	26	2.6
1	HARRIS, Dante	15-0	190:53	12.7	15-56	.268	0-14	.000	2-6	.333	3	29	32	2.1	15	0	25	8	3	10	32	2.1
35	BOND III, Leon	12-0	116:42	9.7	7-33	.212	0-0	.000	2-4	.500	11	16	27	2.3	11	0	7	6	0	6	16	1.3
24	HOW, Tristan	4-0	05:09	1.3	2-2	1.000	0-0	.000	0-1	.000	1	1	2	0.5	0	0	0	0	0	0	4	1.0
42	WALKER, Bryce	3-0	03:54	1.3	0-0	.000	0-0	.000	0-0	.000	0	0	0	0.0	0	0	1	0	0	0	0	0.0
Tea	ım										25	37	62					12				
Tot	:al	20	4025		477-1106	.431	130-342	.380	166-255	.651	167	472	639	32.0	274	4	294	161	96	123	1250	62.5
Op	ponents	20	4025		442-1051	.421	138-433	.319	219-285	.768	163	506	669	33.5	239	4	228	219	70	95	1241	62.1

**Team Statistics** 

	UVA	OPI
Scoring	1250	1241
Points per game	62.5	62.1
Scoring margin	+0.5	-
Field goals-att	477-1106	442-1051
Field goal pct	.431	.421
3 point fg-att	130-342	138-433
3-point FG pct	.380	.319
3-pt FG made per game	6.5	6.9
Free throws-att	166-255	219-285
Free throw pct	.651	.768
F-Throws made per game	8.3	11.0
Rebounds	639	669
Rebounds per game	32.0	33.5
Rebounding margin	-1.5	-
Assists	294	228
Assists per game	14.7	11.4
Turnovers	161	219
Turnovers per game	8.1	11.0
Turnover margin	+2.9	-
Assist/turnover ratio	1.8	1.0
Steals	123	95
Steals per game	6.2	4.8
Blocks	96	70
Blocks per game	4.8	3.5
Winning streak	1	
Home win streak	1	
Attendance	141955	90836
Home games-Avg/Game	10-14196	10-9084
Neutral site-Avg/Game	_	0-0

Team Results

ream Results				
Date	Opponent		Score	Att.
12/02/2023	Syracuse	W	84-62	14637
12/30/2023	at Notre Dame	L	54-76	7784
01/03/2024	Louisville	w	77-53	13703
01/06/2024	at NC State	L	60-76	14821
01/13/2024	at Wake Forest	L	47-66	9855
01/17/2024	Virginia Tech	w	65-57	14547
01/20/2024	at Georgia Tech	w	75-66	6380
01/24/2024	NC State	Wot	59-53	13947
01/27/2024	at Louisville	w	69-52	11381
01/31/2024	Notre Dame	W	65-53	13947
02/03/2024	at Clemson	w	66-65	9000
02/05/2024	Miami (FL)	W	60-38	14165
02/10/2024	at Florida St.	w	80-76	8525
02/13/2024	Pittsburgh	L	63-74	13858
02/17/2024	Wake Forest	w	49-47	14637
02/19/2024	at Virginia Tech	L	41-75	8925
02/24/2024	North Carolina	L	44-54	14637
02/28/2024	at Boston College	W	72-68	4851
03/02/2024	at Duke	L	48-73	9314
03/09/2024	Georgia Tech	W	72-57	13877





# 2023-24 Virginia Men's Basketball Team Game-by-Game All games

Page 1/1 as of Mar 10, 2024

				Total		3-Pointe	ers	Free th	rows		Reb	ounds								
Opponent	Date	Score		FG-FGA	PCT	3FG-3FGA	PCT	FT-FTA	PCT	OFF	DEF	TOT	AVG	PF	Α	то	BLK	STL	PTS	AVG
Tarleton St.	11/06/2023	80-50	W	23-47	.489	10-22	.455	24-39	.615	10	30	40	40.0	19	15	8	5	9	80	80.0
vs Florida	11/10/2023	73-70	W	26-58	.448	7-18	.389	14-24	.583	9	21	30	35.0	14	15	6	2	15	73	76.5
N.C. A&T	11/14/2023	80-51	W	31-57	.544	6-13	.462	12-16	.750	11	31	42	37.3	11	22	8	10	7	80	77.7
Texas Southern	11/16/2023	62-33	W	21-48	.438	5-16	.313	15-21	.714	10	24	34	36.5	15	13	11	10	13	62	73.8
vs Wisconsin	11/20/2023	41-65	L	15-46	.326	4-14	.286	7-7	1.000	3	18	21	33.4	10	10	8	8	5	41	67.2
vs West Virginia	11/22/2023	56-54	W	21-52	.404	4-18	.222	10-16	.625	6	22	28	32.5	15	10	9	3	8	56	65.3
Texas A&M	11/29/2023	59-47	W	22-53	.415	9-25	.360	6-6	1.000	7	23	30	32.1	11	14	10	8	8	59	64.4
Syracuse	12/02/2023	84-62	W	30-55	.545	12-21	.571	12-15	.800	8	25	33	32.3	13	21	10	4	8	84	66.9
N.C. Central	12/05/2023	77-47	W	32-59	.542	9-21	.429	4-8	.500	6	34	40	33.1	17	24	5	6	7	77	68.0
Northeastern	12/16/2023	56-54	W	22-53	.415	2-14	.143	10-18	.556	6	22	28	32.6	10	13	5	4	8	56	66.8
at Memphis	12/19/2023	54-77	L	22-56	.393	4-19	.211	6-10	.600	11	21	32	32.5	16	14	18	2	8	54	65.6
Morgan St.	12/27/2023	79-44	W	32-68	.471	10-23	.435	5-11	.455	17	22	39	33.1	9	22	5	7	13	79	66.8
at Notre Dame	12/30/2023	54-76	L	21-55	.382	2-11	.182	10-18	.556	10	17	27	32.6	14	10	11	1	8	54	65.8
Louisville	01/03/2024	77-53	W	30-58	.517	10-26	.385	7-10	.700	9	25	34	32.7	15	20	3	4	6	77	66.6
at NC State	01/06/2024	60-76	L	23-53	.434	5-15	.333	9-13	.692	5	26	31	32.6	11	14	8	2	6	60	66.1
at Wake Forest	01/13/2024	47-66	L	16-57	.281	4-12	.333	11-15	.733	7	20	27	32.3	15	9	7	3	7	47	64.9
Virginia Tech	01/17/2024	65-57	W	25-54	.463	4-14	.286	11-16	.688	5	28	33	32.3	11	18	7	2	10	65	64.9
at Georgia Tech	01/20/2024	75-66	W	29-58	.500	11-23	.478	6-11	.545	9	20	29	32.1	14	19	9	3	4	75	65.5
NC State	01/24/2024	59-53	Wot	24-65	.369	4-17	.235	7-13	.538	20	34	54	33.3	8	13	15	9	4	59	65.2
at Louisville	01/27/2024	69-52	W	27-54	.500	8-17	.471	7-10	.700	5	23	28	33.0	22	18	11	5	14	69	65.4
Notre Dame	01/31/2024	65-53	W	24-53	.453	13-25	.520	4-6	.667	10	15	25	32.6	9	21	10	6	8	65	65.3
at Clemson	02/03/2024	66-65	W	26-59	.441	5-15	.333	9-13	.692	15	23	38	32.9	17	9	6	4	3	66	65.4
Miami (FL)	02/05/2024	60-38	W	26-54	.481	5-11	.455	3-6	.500	4	30	34	32.9	13	20	3	8	7	60	65.1
at Florida St.	02/10/2024	80-76	W	26-52	.500	10-18	.556	18-24	.750	9	18	27	32.7	23	18	8	1	5	80	65.8
Pittsburgh	02/13/2024	63-74	L	25-50	.500	4-14	.286	9-13	.692	3	22	25	32.4	14	19	5	6	4	63	65.6
Wake Forest	02/17/2024	49-47	W	22-54	.407	4-13	.308	1-11	.091	10	26	36	32.5	11	11	8	13	5	49	65.0
at Virginia Tech	02/19/2024	41-75	L	17-52	.327	2-12	.167	5-7	.714	7	21	28	32.3	16	7	12	3	4	41	64.1
North Carolina	02/24/2024	44-54	L	16-58	.276	2-14	.143	10-15	.667	11	28	39	32.6	17	5	6	7	5	44	63.4
at Boston College	02/28/2024	72-68	W	24-54	.444	8-21	.381	16-22	.727	7	30	37	32.7	13	12	5	4	3	72	63.7
at Duke	03/02/2024	48-73	L	17-55	.309	5-17	.294	9-13	.692	10	19	29	32.6	9	12	12	7	3	48	63.2
Georgia Tech	03/09/2024	72-57	W	29-56	.518	12-26	.462	2-4	.500	3	22	25	32.4	9	18	5	4	9	72	63.5
Total		1967		744-1703	.437	200-545	.367	279-431	.647	263	740	1003	32.4	421	466	254	161	224	1967	63.5
Opponents		1833		654-1634	.400	201-655	.307	322-433	.744	290	772	1062	34.3	400	345	380	95	158	1833	59.1

Virginia Averages

_											
Games Played		Points/ game	FG Pct	3FG Pct	FT Pct	Rebounds/ game	Assists/ game	Turnovers/ game	Assist/Turnover ratio	Steals/ game	Blocks/ game
Γ	31	63.5	43.7	36.7	64.7	32.4	15.0	8.2	1.8	7.2	5.2





# 2023-24 Virginia Men's Basketball Opponents Game-by-Game All games

Page 1/1 as of Mar 10, 2024

				Total		3-Point	ers	Free th	rows		Reb	ounds								
Opponent	Date	Score		FG-FGA	PCT	3FG-3FGA	PCT	FT-FTA	PCT	OFF	DEF	TOT	AVG	PF	Α	то	BLK	STL	PTS	AVG
Tarleton St.	11/06/2023	80-50	W	16-48	.333	3-13	.231	15-21	.714	7	20	27	27.0	28	8	16	3	6	50	50.0
vs Florida	11/10/2023	73-70	W	26-65	.400	7-25	.280	11-15	.733	21	26	47	37.0	19	16	16	4	4	70	60.0
N.C. A&T	11/14/2023	80-51	W	17-53	.321	8-31	.258	9-12	.750	6	18	24	32.7	13	11	11	2	4	51	57.0
Texas Southern	11/16/2023	62-33	W	12-46	.261	3-16	.188	6-11	.545	13	21	34	33.0	17	5	20	3	8	33	51.0
vs Wisconsin	11/20/2023	41-65	L	25-62	.403	8-18	.444	7-8	.875	20	28	48	36.0	7	15	9	1	4	65	53.8
vs West Virginia	11/22/2023	56-54	W	19-51	.373	7-21	.333	9-13	.692	12	29	41	36.8	13	12	16	2	3	54	53.8
Texas A&M	11/29/2023	59-47	W	17-56	.304	4-23	.174	9-12	.750	18	24	42	37.6	12	7	16	1	7	47	52.9
Syracuse	12/02/2023	84-62	W	22-54	.407	5-20	.250	13-19	.684	10	17	27	36.3	14	10	14	2	6	62	54.0
N.C. Central	12/05/2023	77-47	W	15-51	.294	3-17	.176	14-21	.667	7	23	30	35.6	11	8	9	3	5	47	53.2
Northeastern	12/16/2023	56-54	W	24-51	.471	6-23	.261	0-3	.000	7	28	35	35.5	17	18	17	2	3	54	53.3
at Memphis	12/19/2023	54-77	L	26-56	.464	9-23	.391	14-17	.824	6	26	32	35.2	14	12	12	2	15	77	55.5
Morgan St.	12/27/2023	79-44	W	15-44	.341	5-12	.417	9-15	.600	10	23	33	35.0	10	5	19	2	4	44	54.5
at Notre Dame	12/30/2023	54-76	L	26-51	.510	11-23	.478	13-17	.765	10	30	40	35.4	14	14	14	1	8	76	56.2
Louisville	01/03/2024	77-53	W	19-47	.404	6-25	.240	9-13	.692	5	22	27	34.8	11	10	8	2	2	53	55.9
at NC State	01/06/2024	60-76	L	28-57	.491	10-28	.357	10-12	.833	5	27	32	34.6	9	14	6	2	6	76	57.3
at Wake Forest	01/13/2024	47-66	L	25-50	.500	10-21	.476	6-7	.857	5	35	40	34.9	15	13	17	8	4	66	57.8
Virginia Tech	01/17/2024	65-57	W	21-54	.389	11-30	.367	4-4	1.000	4	28	32	34.8	14	14	15	1	3	57	57.8
at Georgia Tech	01/20/2024	75-66	W	23-51	.451	9-27	.333	11-15	.733	8	21	29	34.4	13	12	13	2	4	66	58.2
NC State	01/24/2024	59-53	Wot	22-63	.349	4-14	.286	5-6	.833	7	25	32	34.3	16	7	9	7	10	53	57.9
at Louisville	01/27/2024	69-52	W	15-42	.357	3-11	.273	19-24	.792	8	23	31	34.2	14	5	18	2	5	52	57.7
Notre Dame	01/31/2024	65-53	W	20-43	.465	9-18	.500	4-6	.667	8	20	28	33.9	6	10	18	0	8	53	57.4
at Clemson	02/03/2024	66-65	W	20-56	.357	7-20	.350	18-21	.857	13	20	33	33.8	11	9	4	2	3	65	57.8
Miami (FL)	02/05/2024	60-38	W	14-49	.286	2-20	.100	8-15	.533	9	26	35	33.9	6	9	11	4	3	38	56.9
at Florida St.	02/10/2024	80-76	W	24-47	.511	2-16	.125	26-33	.788	9	20	29	33.7	18	8	9	8	3	76	57.7
Pittsburgh	02/13/2024	63-74	L	26-58	.448	14-32	.438	8-11	.727	11	24	35	33.7	11	14	8	2	5	74	58.4
Wake Forest	02/17/2024	49-47	W	19-55	.345	5-21	.238	4-5	.800	10	28	38	33.9	13	11	12	2	3	47	57.9
at Virginia Tech	02/19/2024	41-75	L	27-53	.509	8-23	.348	13-17	.765	5	27	32	33.8	6	17	7	5	4	75	58.6
North Carolina	02/24/2024	44-54	L	16-50	.320	7-22	.318	15-19	.789	9	34	43	34.1	18	11	10	10	2	54	58.4
at Boston College	02/28/2024	72-68	W	24-58	.414	5-22	.227	15-18	.833	6	24	30	34.0	15	12	4	4	5	68	58.7
at Duke	03/02/2024	48-73	L	30-61	.492	6-19	.316	7-10	.700	12	30	42	34.3	11	17	10	4	8	73	59.2
Georgia Tech	03/09/2024	72-57	W	21-52	.404	4-21	.190	11-13	.846	9	25	34	34.3	4	11	12	2	3	57	59.1
Total		1833		654-1634	.400	201-655	.307	322-433	.744	290	772	1062	34.3	400	345	380	95	158	1833	59.1
Virginia		1967		744-1703	.437	200-545	.367	279-431	.647	263	740	1003	32.4	421	466	254	161	224	1967	63.5

#### **Opponents Averages**

	-  -		<del></del>								
Games Played		Points/ game	FG Pct	3FG Pct	FT Pct	Rebounds/ game	Assists/ game	Turnovers/ game	Assist/Turnover ratio	Steals/ game	Blocks/ game
	31	59.1	40.0	30.7	74.4	34.3	11.1	12.3	0.9	5.1	3.1





# 2023-24 Virginia Men's Basketball



**0 · Blake Buchanan** Fr. · F · 6-11 · 225 Coeur d'Alene, Idaho



 $\begin{array}{l} \textbf{1} \cdot \textbf{Dante Harris} \\ \text{R-Jr.} \cdot \text{G} \cdot \text{6-0} \cdot 171 \\ \text{Washington, D.C.} \end{array}$ 




2 · Reece Beekman Sr. · G · 6-3 · 194 Milwaukee, Wis.



4 · Andrew Rohde So. · G · 6-6 · 202 Milwaukee, Wis.



**5 · Desmond Roberts** Fr. · G · 6-4 · 206 Charlottesville, Va.



10 · Taine Murray Jr. · G · 6-5 · 208 Auckland, N.Z.



11 · Isaac McKneely So. · G · 6-4 · 188 Poca, W.Va.



12 · Elijah Gertrude Fr. · G · 6-4 · 185 Jersey City, N.J.



13 · Ryan Dunn So. · G · 6-8 · 216 Freeport, N.Y.



21 · Anthony Robinson Fr. · F · 6-10 · 238 Peachtree City, Ga.



**22 · Jordan Minor** Gr. · F · 6-8 · 242 Kingston, Mass.



**24 · Tristan How** Sr. · F · 6-7 · 210 Virginia Beach, Va.



**34 · Jake Groves** Gr. · F · 6-9 · 211 Spokane, Wash.



**30 · Christian Bliss** Fr. · G · 6-4 · 198 Queens, N.Y.



**35 · Leon Bond III** R-Fr. · G/F · 6-5 · 203 Wauwatosa, Wis.



**42 · Bryce Walker**Jr. · G · 6-2 · 200
Beltsville, Md.



Tony Bennett Head Coach 15th Season