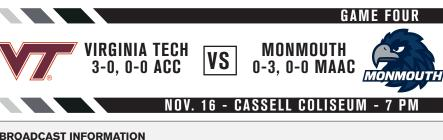
# 2018-19 WOMEN'S BASKETBALL GAME NOTES



Television	ACC Network Extra
Play-by-Play	Bailey Angle
Analyst	Mack McCarthy
Local Radio	Virginia Tech IMG Sports
Play-by-Play	Andrew Allegretta
Digital	Hokie Sports & Tuneln

### **HOKIES BY THE NUMBERS**

		F
3	•The 2018-19 season will be Coach Brooks' third season as a Hokie. Brooks came to Blacksburg after 16 highly successful seasons up I-81 at JMU where he compiled a 337-122 record. In two seasons in maroon and orange Brooks owns a 43-28 record and two WNIT trips.	1 2 2
21	•Kendyl Brooks still does own one program record, for consecutive games converting a 3-point basket with 21. That streak spanned parts of her freshman and sophomore campaigns in Blacksburg.	!
44	•The Hokies have won 44 straight non-conference home games at Cassell Coliseum dating back to Dec. 4, 2014, suffering a 70-45 loss to visiting Northwestern.	•
76	<ul> <li>Aisha Sheppard's 76 triples in 2017-18 were a freshman record, breaking the mark set by teammate Kendyl Brooks (with 62) set just a year earlier.</li> </ul>	c t F
295	<ul> <li>Tech also raised the bar on the team 3-point record, knocking down 295 triples a season ago.</li> <li>Freshman Aisha Sheppard led the way with 76, while Emery had 69, Kendyl Brooks accounted for 56 and Regan Magarity had 37.</li> </ul>	۲ ۲
401	<ul> <li>The Virginia Tech women's basketball program has 400 victories at Cassell Coliseum, dating back to the first season of competition in 1976. This is the Hokies' 43rd season at Cassell. The building opened in 1961.</li> </ul>	a
667	<ul> <li>Taylor Emery's 667 points during the 2017-18 season was the most in a single season by a Tech player.</li> <li>The senior guard is trying to become just the second player ever to score 1,000 points in just two seasons, the other Renee Dennis.</li> </ul>	s     (
905	<ul> <li>Redshirt senior and captain Regan Magarity has already tallied 905 rebounds in her career.</li> <li>She already owns the record for most in a career and has the two highest single season tallies.</li> </ul>	l c r
2673	<ul> <li>Tech reset the team scoring record for the second consecutive season under Head Coach Kenny Brooks a season ago.</li> <li>Taylor Emery's record number of points and field goals helped contribute to the record.</li> </ul>	-

#### RECORD SETTING OPENING NIGHT

•Not only did the Hokies defeat USC Upstate by a 51-point margin, they did so in record setting fashion. JUCO transfer Trinity Baptiste recorded a double-double with 10 points and 10 rebounds in her Virginia Tech debut. That was the first opening night double-double for a newcomer since 1981, when Fran Pfister had 11 points and 10 rebounds in Tech's 89-58 win over William & Mary.

•Tech also set some watermarks for the Kenny Brooks era, recording 22 assists as a team. It was the most in the program since the Hokies amassed 23 in a 80-44 victory against NC Central in 2014.

•The Hokies' 60-point second half was the most in a single half since Coach Brooks arrived in Blacksburg.

### **EMERY ONE OF THE ACC'S BEST**

 Senior guard Taylor Emery, fresh off of the most prolific scoring season in program history has been anmed a preseason All-ACC performer by the league's head coaches.

Emery was a Second Team selection during the 2017-18 season where she averaged 18.5 points per game and set the Virginia Tech record for points scored in a season with 667.

### HOKIES IN THE POLLS EARLY

In the preseason Associated Press Poll, Virginia Tech earned two votes.

### COACHES PICK TECH 10TH

•Tech was selected in the preseason behind National Champions Notre Dame and regular season league champs, Louisville as well as a plethora of other NCAA teams including; Syracuse, NC State, Miami, Duke anfd Florida State.

•Last season, the Hokies finished in a tie for ninth, occupying the nine seed during tournament play after a 6-10 regular season.

### A FAMILIAR NAME IN THE ACC

Tech's freshman point guard Dara Mabrey, comes from a basketball family that includes two sisters who have suited up for Muffet McGraw at Notre Dame.
Marina is a senior guard for the Irish who helped the squad win the National Championship a season ago.
The Mabrey sisters will go head to head when the Irish head to Blacksburg for a 7 p.m. tip on Jan. 16 at Cassell Coliseum.

### **BASKETBALL RUNS IN THE FAMILY**

•Another Brooks has joined Head Coach Kenny on the court in Blacksburg this season with the arrival of freshman guard Chloe.

•The younger sister of junior sharpsooter Kendyl, Chloe was a State Champion in 2016 with Spotswood High.

lokiesWBB 🐥 HokiesWBB 🖪 hokiesports / #Hokies

### **2018-19 VIRGINIA TECH ROSTERS**

#	NAME	VL	POS	НТ	YR	HOMETOWN
0	Trinity Baptiste	-	F	6' 0"	So.	Tampa, Fla.
1	Taylor Emery	1	G	5' 10"	Sr.	Tampa, Fla.
2	Aisha Sheppard	-	G	5' 9"	So.	Alexandria, Va.
3	Chloe Brooks	-	G	5' 10"	Fr.	Harrisonbvurg, Va.
4	Dara Mabrey	-	G	5'7"	Fr.	Belmar, N.J.
5	Shaniya Jones	-	G	5'7"	Fr.	High Point, N.C.
10	Kendyl Brooks	2	G	5' 10"	Jr.	Harrisonburg, Va.
11	Regan Magarity	3	F	6' 3"	r-Sr.	Norkopping, Sweden
14	Kaela Kinder	2	G	5' 10"	Jr.	Inwood, N.Y.
20	Michelle Berry	1	F	6' 1"	r-Jr.	Miami, Fla.
23	Rachel Camp	3	G	5' 10"	r-Sr.	Forest City, N.C.
25	Alexis Jean	1	F	6' 1"	Sr.	Port St. Lucie, Fla.
34	Erinn Brooks	3	F	5' 10"	Sr.	Union Hall, Va.

### STAFF

Kenny Brooks Head Coad	ch
Britney AndersonAssistant Coad	ch
Jennifer Brown Assistant Coad	
Shawn Poppie Assistant Coad	ch
Greg Werner Strength and Conditioning Coad	ch
Erin Cash Athletic Train	er

### **PRONUNCIATION GUIDE**

Bap-teast
Dare-uh Mav-bree
Shuh-nye-uh
Kendall
Ray-gan Muh-gare-it-tee
Kavla Kin-der
Gene

#### **HS/LAST SCHOOL**

HS/LAST SCHOOL	#	NAME	POS
Hillsborough/Northwest Florida State	0	Trinity Baptiste	F
Freedom/Gulf Coast State	20	Michelle Berry	F
St. John's HS	3	Chloe Brooks	G
Spotswood	34	Erinn Brooks	F
Manasquan	10	Kendyl Brooks	G
Wesleyan Christian Academy	23	Rachel Camp	G
Spotswood	1	Taylor Emery	G
Igelstavikens Gymnasium	25	Alexis Jean	F
Christ the King	5	Shaniya Jones	G
Miami Country Day/Cal State Fullerton	14	Kaela Kinder	G
East Rutherford	4	Dara Mabrey	G
Treasure Coast/Palm Beach State	11	Regan Magarity	F
Franklin County	2	Aisha Sheppard	G

### WHERE THE HOKIES HAIL FROM

Virginia
Florida
North Carolina
Sweden 1
New York 1
New Jersey 1

### **HOKIES BY CLASS**

Freshman	
Sophomore	3
Junior	
Senior	3



<b>OVER</b>	ALL:	3-0
-------------	------	-----

|--|

HOKIES IN THE RANKINGS																
	Pre	11/12	11/19	11/26	12/03	12/10	12/17	12/24	12/31	1/07	1/14	1/21	1/28	2/04	2/11	2/18
AP	RV	RV	-	-	-	-	-	-	-	-	-	-	-	-	-	-
Coaches	-	-	-	-	-	-	-	-	-	-	-	-	-	-	-	-

The Hokies Under Brooks	<u>2018-19</u>	<u>Tech</u>
Home Road	2-0	31-10
Neutral		
In non-conference games		
In ACC games	0-0	10-22
Won opening tip	0-0	19-4
Lost opening tip Brooks' Record When	3-0	28-23
Leading after the 1st quarter	2-0	29-10
Trailing after the 1st quarter		
Tied after the 1st quarter	0-0	4-0
Leading at halftime	3-0	34-4
Trailing at halftime		
Tied at halftime Leading after 3rd quarter		
Trailing after 3rd quarter		
Tied after 3rd quarter	0-0	
Scores first	2-0	24-12
Opponent scores first	1-0	21-16
In games decided by <5 points	0-0	7-5
In games decided by 6-10 points	0-0	12-9
In games decided by 11-15 points. In games decided by 16-20 points.	1-0	5-2
In games decided by 16-20 points.	0-0 2-0	17-6
In overtime games		1-0
Brooks' Team's High & Low Wat	er Marks	
Points scored in a game		
FG made		
FG att 3FG made		
3FG att		
FT made		
FT att		
Rebounds	53	56
Assists		
Steals		
Blocks		
Turnovers Largest halftime lead		
Largest halftime deficit		
Most points scored in a half	60	60
Fewest points scored in a half	26	9
Most points scored	96	99
Fewest points scored	72	27
Opponent most points scored Opponent fewest points scored	61 45	107
Highest scoring quarter	45 31	32
Lowest scoring quarter	11	2
Opponent highest scoring quarter	22	32
Opponent lowest scoring quarter	6	4
Brooks' Teams For		00.40
Day Games Night Games (5 p.m. tip-off or later)	1-0	20-16
Month of November		
Month of December		
Month of January		
Month of February	0-0	4-11
Month of March		
Monday's		
Tuesday's Wednesday's		
Thursday's		
Friday's		
Saturday's		
Sunday's	0-0	14-11
Wearing White	1-0	29-6
Wearing Maroon	1-0	8-11
Wearing Orange		
Wearing Black	0-0	3-7

#### **THE COACHING MATCHUP**

Virginia Tech	School	Monmouth
Kenny Brooks	Coach	Jody Craig
James Madison (1992)	Alma Mater	UNC Charlotte (1993)
46-28 (Second Season)	Record at School	10-24(First Season)
383-150 (17th Season)	Overall Record	
1-0	ecord vs. Opponent at current sch	ool0-1

### VIRGINIA TECH VS MONMOUTH: INSIDE THE SERIES

Games Played in this serie Overall Record: 1-0 Last five meetings: 1-0 (bel		Series Started: 2017 Home: 0-0 Neutral: 0-0	<b>Away:</b> 1-0
Date	Ranked VT/Opp	Location	Score
Tue., Dec 12, 2017	NR / NR	West Long Branch, N.J	W, 84-34
	Tech	Opponent	
Total Points	84	34	
Total Points Average			
	84	34	
Average	84 84	34 34	
Average Most Points Scored	84 84 84 (2017)	34 34 34 (2017)	

/ #Hokies



**ACC/BIG TEN CHALLENGE** An annual competition between the two league's, Tech's opponent in 2018 will be the Rutgers Scarlet Knights a former Big East foe. •Tech has won its game in the competition each of the last three seasons and is 5-6 all-time.

### WEST PALM INVITATIONAL

they competed at the Paradise Jam.

IE MOUNT

•Tech will head back down south to compete in another tournament, this time in West Palm, Florida on December 20 and 21. •The Hokies will match up against two teams who were in the 2018 NCAA Tournament, Dayton and Ohio State.

•The 2019 ACC Women's Basketball Tournament will take place at Greensboro Coliseum from March 6-10.

ACC TOURNAMENT

**vs WAKE FOREST** 

vs UNC

## **KENNY BROOKS**

HEAD COACH - 3RD SEASON (17TH OVERALL)



### @COACHBROOKSVT

### THE BROOKS FILE

Coaching Exp.:25th	season, 3rd at Tech
Head Coach:17th	season, 3rd at Tech
Record at Tech:	
Record at JMU:	
Overall Record:	
Hometown:	Waynesboro, Va.
High School:	Waynesboro (1987)
College:	JMU (1992)
Playing Exp:	JMU (1988-91)
Family:	Wife – Chrissy
Children – Kendyl, Ch	loe, Gabby, Nicholas

### COACHING HISTORY

Year	School	Position
2016-	Virginia Tech	Head Coach
2003-16	JMU	Head Coach
2002-03	JMU	Inter. Head Coach
1998-02	JMU	Assistant Coach
1994-98	VMI	Men's Ast. Coach

### POSTSEASON SUCCESS

Year	Tourn. & Round	School
2018	WNIT Finals	Virginia Tech
2017	WNIT Qtrs	Virginia Tech
2016	NCAA 1st Rd.	JMU
2015	NCAA 1st Rd.	JMU
2014	NCAA 2nd Rd.	JMU
2013	WNIT Qtrs	JMU
2012	WNIT Runner Up	JMU
2011	NCAA 1st Rd.	JMU
2010	NCAA 1st Rd.	JMU
2009	WNIT 2nd Rd.	JMU
2008	NCAA 3rd Rd.	JMU
2007	NCAA 1st Rd.	JMU
2006	WNIT 1st Rd.	JMU

### MOST COACHING WINS

<ul> <li>OVER FIRST THREE SEASONS AT TECH</li> </ul>			
Coach	Wins	<b>Seasons</b>	
1. Bonnie Hendrickson	70	1997-00	
2. Beth Dunkenberger	57	2004-07	
3. Kenny Brooks	46	2016-pres	
4. Carol Alfano	39	1978-81	
5. Dennis Wolff	31	2011-14	
6. Carolyn Owen	8*	1977-78	
7. John Wetzel	7*	1976-77	
*Only completed one se	ason as	head coach	

Unly completed one season as head coach

Kenny Brooks was named the seventh head women's basketball coach at Virginia Tech on March 28, 2016. He enters his third season at the helm of the Hokies' program heading into the 2018-19 season.

Since Brooks' arrival in Blacksburg, the Hokies have enjoyed back-to-back seasons of 20-plus wins and late runs in the month of March, making a WNIT championship game appearance in 2018 after finishing in the guarterfinals of that competition a season earlier.

To begin his tenure, Brooks and the Hokies reeled off 15 straight wins to open the 2016-17 season, Tech's strongest start to a season in 18 years. Behind that strong start, Tech climbed to as high as No. 15 in the AP Poll.

Brooks has ushered in a new era of up-tempo basketball at Virginia Tech, as his Hokies have reset the team scoring record in each of his first two seasons as well as reset the mark for most 3-pointers made.

During his time in Blacksburg, Brooks has recruited and developed second team All-ACC performer Taylor Emery, who set the single season scoring record in 2017-18 at 667 points. She also scored the most field goals in a single campaign with 236.

Brooks' tenure has also seen two players reach the 1,000-point plateau including forward Regan Magarity who became the program's all-time leading rebounder during the WNIT run in 2018.

Brooks joined the Hokies after an impressive 14-season stint as head coach at James Madison University where he compiled a record of 337-122 (.756), making him the winningest coach in that school's history. Brooks guided the Dukes to 11 consecutive postseason appearances, including six NCAA bids and five trips to the WNIT.

Over an 11-year stretch (2005-2016), Brooks' squads never won fewer than 24 games, averaging 26.3 wins per year. The Dukes won three consecutive CAA championships (2014-2016) under Brooks' tutelage and captured a total of five conference titles over a seven season span.

During those final three seasons in Harrisonburg, Brooks and the Dukes compiled an impressive 60-3 record in conference play.

He was named CAA Coach of the Year for a fourth time in 2015-16, while his student-athletes also garnered CAA Player and Rookie of the Year honors.

Brooks registered winning campaigns in 13 of his 14 seasons in Harrisonburg, ascending to No. 23 in the AP Poll and No. 21 in the USA Today Coaches Poll in 2014-15 as his squad tied a school record with 29 victories. In 2013-14, he led the Dukes to their first NCAA Tournament victory since 1991 when his 11th-seeded Dukes knocked off sixth-seeded Gonzaga 72-63 in the first round. In 2007, the Dukes earned an at-large bid to the NCAA Tournament, marking only the second time a CAA team had received an at-large berth.

Under Brooks, JMU tallied six CAA Players of the Year, three Rookies of the Year and two Defensive Players of the Year. The Dukes also recorded 31 All-CAA selections, 11 Defensive team and 10 All-Rookie team selections during his tenure.

The Waynesboro, Virginia, native has coached three WNBA Draft picks; first-rounder Tamera Young, as well as Lauren Okafor and Jazmon Gwathmey, in addition to several other players who have signed professional contracts.

A 1992 graduate of James Madison, Brooks played for three seasons under legendary coach Lefty Driesell and made two NIT appearances while earning a degree in business management. He began his coaching career as a part-time assistant for the 1993-94 JMU men's squad that won the CAA Tournament and advanced to the NCAA Tournament.

After four seasons as an assistant for the men's program at VMI (1994-98), he moved back to his alma mater as a men's assistant from 1998-2002. He was named interim women's head coach on Dec. 6, 2002 before taking over those duties on a full-time basis on March 21, 2003.

Brooks and his wife, the former Chrissy Stewart have four children; Kendyl, Chloe, Gabby and Nicholas.

## **CASSELL COLISEUM**

A TRUE HOME COURT ADVANTAGE



### **CARILION CLINIC COURT**


The court at Cassell Coliseum received a makeover during the summer months in 2017. Three iconic campus landmarks, Torgersen Bridge, Burruss Hall and the Pylons are depicted on the court, in addition to a Hokie Stone design surrounding the playing surface. Featured prominently near midcourt is the logo of Carilion Clinic, a proud supporter of Virginia Tech Athletics. The court was named Carilion Clinic Court at Cassell Coliseum as part of the partnership between Carilion Clinic and Virginia Tech Athletics.

### THE HOKIES IN CASSELL

FAST FACTS	
Capacity	
Seasons of Women's Basketball	42nd
Virginia Tech record	401-195
ACC record	30-76
Record under Kenny Brooks	31-10

### **ENTER SANDMAN**

The history behind Virginia Tech's use of Metallica's "Enter Sandman" started during the 2000 season. That summer, Tech added a new scoreboard to Lane Stadium and the athletics marketing team decided to use the song for an entrance video. The group considered "Welcome to the Jungle" by Guns N' Roses and "Sirius" by the Alan Parsons Project before settling on "Enter Sandman." As the song played on one chilly evening prior to the team's entrance, members of the Marching Virginians began to jump up and down in rhythm in an effort to stay warm. The Lane Stadium crowd followed suit and the jumping hasn't stopped since.



### **CASSELL COLISEUM, THE HOME OF THE HOKIES**

For more than half a century, Cassell Coliseum has provided Virginia Tech with one of the greatest home venues in all of college sports. Winning has been the norm in the facility since its opening in 1961, and Cassell is perhaps even more exciting today than ever in its history.

Cassell serves as the home to Virginia Tech women's basketball, volleyball and wrestling programs, and in 2010-11, the Virginia Tech athletics department celebrated Cassell's 50th anniversary by bringing back many of the former great players and coaches in various sports who have played in the arena. Also, the first men's basketball team ever to play in Cassell was recognized.

Construction for the main portion of Cassell began in 1961, and though not completed, the Tech men's basketball team opened the arena on Jan. 3, 1962, with a 91-67 victory over Alabama. The team played in the building for two years before workers from T.C. Brittain and Company of Decatur, Ga., finished the building in December of 1964 at a cost of \$2.7 million.

For years, the arena was called the Virginia Tech Coliseum. But on September 17, 1977, Virginia Tech officials and friends dedicated the coliseum in honor of the late Stuart K. Cassell, who spearheaded the project. In the late 1950s, Cassell, who was the chief business officer at the time and later became the vice president of the school, saw the need for a new basketball arena to replace the outdated War Memorial Gymnasium, and he eventually managed to get the state legislature to approve the building of the 8,000-seat arena. Cassell, though, found a seat manufacturer that made seats a little smaller than normal seats and squeezed an extra 2,000 seats into the building, bringing the capacity to 10,000.

Since that time, Cassell Coliseum has undergone many renovations and additions to make it the building it is today. The latest addition came in the fall of 2013 when Tech officials hired Panasonic to install two new video scoreboards with high-definition LED displays on each end of the arena. The scoreboards are 18 feet high and 29 feet wide – more than double the size of the previous video scoreboards – and enhance the fan experience. Combined with a new video scoreboard for Lane Stadium, the Hokies' football home, and a new control room, the project cost nearly \$7 million.

Other improvements have been made. Prior to the 2003-04 season, the concourse area was renovated and now features more accessible concession areas, new flooring, video monitors that allow fans to watch the action when not in the arena and the addition of Hokie stone to many of the entrances to the seating area. In 2001-02, the seats were stripped of their original paint and refinished to retain their natural wood look. In 1996-97, workers replaced the roof of the facility and installed structural access to the heating and lighting systems. They also restored and resealed the exterior concrete walls and buttresses.

Through new projects, renovations and maintenance reserve projects, Cassell Coliseum has undergone approximately \$10 million in improvements over the past decade.

The athletics department has taken out some seats to make room for more seating for the handicapped, and also renovations in certain areas forced the need to eliminate some seating. The capacity of the building now sits at nearly 9,275.

Cassell Coliseum today ranks as one of the most difficult places for opposing teams to play and is considered one of the best home environments in all of college sports.

### CAREER 3-PT FG MADE

3FG	YEARS
269	2013-17
200	2002-06
188	2006-10
157	1997-02
139	2012-16
127	1988-91
125	2016-pre:
101	2010-14
85	2013-17
83	1987-92
	269 200 188 157 139 127 <b>125</b> 101 85

### **CAREER DBL-DBLS**

PLAYER	TOTAL	YEARS
Regan Magarity	34	2014-pres
Kerri Gardin	26	2002-06
Tere Williams	26	1997-01
Renee Dennis	25	1983-87
Jenny Root	24	1991-95
Uju Ugoka	20	2012-14
Susan Walvius	19	1982-86
leva Kublina	19	2000-04
Missy Sallade	18	1986-90
Sidney Cook	17	2014-17

### **DBL-DBLS IN SAME GAME**

Player	Total
1. Regan Magarity & Sidney Cook	6
2. Missy Sallade & Amy Byrne	4
3. Christi Osbourne & Jenny Root	3
Joyce Waddy & Susan Walvius	3
Karen Garbis & Peg Bunger	3
Regan Magarity & Trinity Baptiste	e 2

### **CURRENT DBL-DBLS**

PLAYER	2018-19	CAREER
Regan Magarity	2	34
Rachel Camp	-	5
Alexis Jean	-	3
Trinity Baptiste	2	2
Michelle Berry	-	1
Taylor Emery	-	1

### 2018-19 SEASON TIPS OFF

•Virginia Tech's first opportunity on the court this season will be against a familiar opponent, USC Upstate who the Hokies faced last season at home as well. That game was a 87-56 victory for Tech led by a 19-poit effort from Alexis Jean and a double-double from Regan Magarity (16 points, 11 rebounds).

•Tech, which returns all five starters from last season, a season in which the squad went 23-14 marching all the way to the WNIT Championship game, could be set for a breakout year. In year three under Head Coach Kenny Brooks, the Hokies have added junior college transfer forward Trinity Baptiste as well as welcomed in a talented freshman class which includes New Jersey's Gatorade Player of the Year, point guard Dara Mabrey and Shaniya Jones, a guard from High Point, North Carolina.

#### **BAPTISTE'S BUCKETS**

•Forward Trinity Baptiste has made an immediate impact since transferring from Northwest Florida State College. Not only did she record a double-double in her first appearance, the season opener, but she followed that up with another double-double-performance against Georgia Southern. She became the first Hokie since 1981 to record a double-double in a season opening debut and is the only player to do so in the first two games as a newcomer.

 Baptiste was the catalyst in game three at Liberty, coming off of the bench and scoring four points and pulling down three boards in the first quarter. She finished the game with 12 points and six rebounds.

### **STEADY AS SHE GOES**

 Freshman point guard Dara Mabrey has hardly flinched this season. Thrust into starting since the opening tip, Mabrey got her career started with an 18-point performance knocking down four 3-pointers and dishing out five assists.

• Through three games, she has scored in double figures each time and is shooitng 53 percent from the field.

### **ACTIVE STARTS STREAK**

	<u>2018-19</u>	Streak	Career
Regan Magarity	3	50	97
Rachel Camp	3	27	62
Taylor Emery	3	13	40
Kendyl Brooks	3	3	22
Dara Mabrey	3	3	3
Alexis Jean	-	-	27
Aisha Sheppard	-	-	10
Michelle Berry	-	-	8
Erinn Brooks	-	-	1
Trinity Baptiste	-	-	-
Chloe Brooks	-	-	-
Shaniya Jones	-	-	-
Kaela Kinder	-	-	-

 Forward Regan Magarity is chasing down yet another program record, this time for most games started. Former teammate Vanessa Panousis owns that mark with 122.

 Streaks are calculated as such; games missed due to illness, injury or coaches decisions are counted as games that were not started by that studentathlete.

### **ALL-TIME BLOCKS AT VT**

PLAYER	Years	Blocks
leva Kublina	2000-04	256
Susan Walvius	1982-86	204
Kim Seaver	1996-00	136
Taijah Campbell	2012-16	135
Jenny Root	1991-95	133
Regan Magarity	2014-pres	128
Erin Gibson	2001-05	122
Michelle Bain	1984-88	109
Amber Hall	2005-09	105
Kerri Gardin	2002-06	91

**F** hokiesports

### VTT VIRGINIA TECH WOMEN'S BASKETBALL



Year	GP	GS	FGM	FG%	3FGM	3FG%	FT%	Reb	Avg.	Ast.	Avg.	то	Blk	Stl	Pts	Avg.	Min
18-19	3	0	13	.500	-	-	.900	28	9.3	2	0.7	6	2	1	35	11.7	78
Career	3	0	13	.500	-	-	.900	28	9.3	2	0.7	6	2	1	35	11.7	78

### **BAPTISTE'S CAREER HIGHLIGHTS**

•Recorded a double-double in her first appearance for the Hokies with 10 points and 10 rebounds against USC Upstate. It was the first season opening double-double for a newcomer since 1981.

•Baptiste came to the Hokies from Northwest Florida State College where she played one season, earning first team All-Conference honors and was picked to the National Tournament's first team.

She was a 1,000-point scorer in two season at Hillsborough High

**1 TAYLOR EMERY** 



#### TAYLOR EMERY'S CAREER STATISTICS

Year	GP	GS	FGM	FG%	3FGM	3FG%	FT%	Reb	Avg.	Ast.	Avg.	то	Blk	Stl	Pts	Avg.	Min
17-18	36	36	234	.491	69	.388	.857	164	4.6	58	1.6	52	17	41	667	18.5	1198
18-19	3	3	17	.515	8	.471	.600	20	6.7	8	2.7	6	1	1	45	15.0	80
Career	39	39	253	.493	77	.395	.849	184	4.7	66	1.7	58	18	42	712	18.3	1278

### **EMERY'S CAREER HIGHLIGHTS**

Named top ACC's second team in 2017-18 after averaging 18.5 points.

•Scored 667 points, the highest singles season tally ever for a Hokie. Her 234 field goals were also a program record. Emery will bid to be just the second Hokie to amass 1,000 points over a two season span, the first being Renee Dennis, Tech's all-time leading scorer.

Emery was a preseason All-ACC selection.

AISHA SHEPPARD				P.													
		1	1 Same				Categ	ory	High		Game						
		3	9				Points		21	at No	tre Dame	(17-18	)				
				- A			Minute	es	37	vs S	yracuse	(17-18)					
							FG Ma	ade	7	2x, (last	vs Syrac	use Mar	18)				
4		1	13				FG At	t	16	vs Sy	racuse (N	larch 18	3)				
							3FG N	/lade	7	at No	tre Dame	(17-18	)				
מ				19H			3FG A	\tt	15	at No	tre Dame	(17-18	)				
1			1				FT Ma	de	4	at	Illinois (1	7-18)					
		-					FT Att		6	vs A	Alabama (	17-18)					
5							Rebou	inds	5	vs Geor	gia South	ern (18	-19)				
4							Assists		4	2x, (last	vs Syrac	use Mar	18)				
(	h	7	VEL				Blocks	6	З	at M	onmouth	(17-18)					
N I					VII.		Steals		3	2x, (las	t at WVa	March1	8)				
	BAPTSI	E CAI	REER S	TATISTI	ICS												
ear	GP	GS	FGM	FG%	3FGM	3FG%	FT%	Reb	Avg.	Ast.	Avg.	то	Blk	Stl	Pts	Avg.	

Year	GP	GS	FGM	FG%	3FGM	3FG%	FT%	Reb	Avg.	Ast.	Avg.	то	Blk	Stl	Pts	Avg.	Min
17-18	37	10	103	.389	76	.374	.743	61	1.6	46	1.2	64	16	30	308	8.3	743
18-19	З	0	10	.435	5	.278	.750	9	3.0	5	1.7	9	2	3	28	9.3	57
Career	40	10	113	.392	81	.367	.744	70	1.8	51	1.3	73	18	33	336	8.4	800

#### **SHEPPARD'S CAREER HIGHLIGHTS**

•Sheppard earned the first start of her career at rivak Virginia a season ago, scoring three points in 18 minutes of action

•The guard had a breakout game on the road at No. 5 Notre Dame, where she hit seven 3-pointers, nearly tying a program record. Those 21 points stand as her career high.

			NE					C	AREE	R HI	GHS			
S			P				Catego	ory	High		Game			
<b>X</b>		All	12				Points		-		-			
O		1		-	X		Minutes	6	-		-			
Ŏ			6	3 1			FG Mad	de	-		-			
~			1 Cm				FG Att		-		-			
		1	-				3FG Ma	ade	-		-			
							3FG At	t	-		-			
ш			MK		AND Y		FT Mad	е	-		-			
0		1			1		FT Att		-		-			
				<u>ANESP</u>			Rebour	lds	-		-			
<b>I</b>			26	P			Assists		-		-			
S							Blocks		-		-			
<b>3 CHLOE BROOKS</b>			V L.				Steals		-		-			
CHLOE B	ROOKS	S' CARI	EER ST	ATISTI	cs									
Year	GP	GS	FGM	FG%	3FGM	3FG%	FT%	Reb	Avg.	Ast.	Avg.	то	Blk	Stl
18-19	-	-	-	-	-	-	-	-	-	-	-	-	-	-
Career	-	-	-	-	-	-	-	-	-	-	-	-	-	-

#### **BROOKS' CAREER HIGHLIGHTS**

•A freshman from Harrisonburg, Virginia, Brooks is the second daughter of Hokies' head coach Kenny Brooks. Chloe's older sister Kendyl is a junior guard with the Hokies.

Pts

Avg.

Min

\_

g

			1					C	ARE	ER H	IGHS	1					
		1					Categ	jory	High		Game	•					
		1		- 14			Points	;	18	vs US	C Upstat	- e (18-1	9)				
DARA MABREY			0 4	2			Minute	es	28	2x, (la	st at Libe	rty 18-1	9)				
			1=>	m			FG Ma	ade	7	vs US	C Upstat	e (18-1	9)				
			1 care				FG Att	t	11	vs US	C Upstat	e (18-1	9)				
							3FG N	/lade	4	vs US	C Upstat	e (18-1	9)				
Σ			11	0			3FG A	Att	8	vs US	C Upstat	e (18-1	9)				
			1 Pm				FT Ma	de	5	at	Liberty (1	8-19)					
							FT Att		6	at	Liberty (1	8-19)					
			W				Rebou	unds	З	2x, (la	st at Libe	rty 18-1	9)				
		AL ALS					Assist	s	6	vs Geor	gia South	ern (18	-19)				
		CARMA	V <u>L</u>	<b>W</b>			Blocks	3	1	vs US	C Upstat	e (18-1	9)				
4		KAN		Ŵ			Steals		2	vs US	C Upstat	e (18-1	9)				
DARA M	ABREY	'S CAR	EER ST	ATISTI	CS												
Year	GP	GS	FGM	FG%	3FGM	3FG%	FT%	Reb	Avg.	Ast.	Avg.	то	Blk	Stl	Pts	Avg.	Min
8-19	3	З	14	.583	8	.533	.875	7	2.3	14	4.7	5	1	З	43	14.3	80
Career	3	3	14	.583	8	.533	.875	7	2.3	14	4.7	5	1	3	43	14.3	80

### **MABREY'S CAREER HIGHLIGHTS**

•The highly touted freshman started her first career game in tghe Hokies' season opening victory over USC Upstate helping the Hokies by scoring 18 points and dishing out five assists. She also grabbed three rebounds, blocked a shot and recorded two steals on the night.

Mabrey is a two-time Gatorade Player of the Year from the state of New Jersey and won two state titles at Manasquan High.

SHANIYA JONES S

C	ARE	ER HIGHS
Category	High	Game
Points	6	vs USC Upstate (18-19)
Minutes	15	vs Georgia Southern (18-19)
FG Made	2	vs USC Upstate (18-19)
FG Att	5	vs USC Upstate (18-19)
3FG Made	-	vs USC Upstate (18-19)
3FG Att	1	vs USC Upstate (18-19)
FT Made	2	vs USC Upstate (18-19)
FT Att	2	vs USC Upstate (18-19)
Rebounds	4	vs USC Upstate (18-19)
Assists	4	vs Georgia Southern (18-19)
Blocks	1	vs Georgia Southern (18-19)
Steals	3	vs USC Upstate (18-19)

#### SHANIYA JONES' CAREER STATISTICS

Year	GP	GS	FGM	FG%	3FGM	3FG%	FT%	Reb	Avg.	Ast.	Avg.	то	Blk	Stl	Pts	Avg.	Min
18-19	2	0	3	.429	-	.000	.667	4	2.0	7	3.5	2	1	3	8	4.0	28
Career	2	0	3	.429	-	.000	.667	4	2.0	7	3.5	2	1	3	8	4.0	28

#### JONES' CAREER HIGHLIGHTS

-Jones made her debut for the Hokies in the season opener, logging 13 minutes off of the bench.

BROOKS			100					C	ARE	ER H	IGHS	)					
<b>S</b>		in the second se		A.S.			Categ	ory	High		Game	e					
X		AN AN			n		Points		23	at Bos	ton Colle	_ ge (16- <sup>-</sup>	17)				
		1 Mart			WC.		Minute	s	38	at Bos	ton Colle	ge (16- <sup>-</sup>	17)				
		(1)((2)	1-2	516			FG Ma	de	7	at Bos	ton Colle	ge (16- <sup>-</sup>	17)				
			- Comment		deally .		FG Att		14	vs Gar	dner-Wel	bb (16- <sup>-</sup>	17)				
		6923		18	A State		3FG N	lade	7	at Bos	ton Colle	ge (16- <sup>-</sup>	17)				
KENDYL			2	12			3FG A	tt	12	at	Duke (1	6-17)					
		N/P		- 199	5		FT Ma	de	З	at Wa	ake Fores	t (17-18	3)				
Z			My fr y				FT Att		5	at Bos	ton Colle	ge (16- <sup>-</sup>	17)				
ш		1 ANNI	4-				Rebou	nds	6	2x, (las	t vs Upst	ate 18-	19)				
<b>Y</b>		NOR		TAN	2		Assists	3	4	Зx, (las	t vs Upst	ate 18-	19)				
				N/JY			Blocks	5	2	2x, (last	at Monm	outh 17	-18)				
10					-		Steals		2	4x, (la	ast vs Up	state 18	3)				
TRINITY	BAPTS	ITE CA	REER S	TATIST	ICS												
Year	GP	GS	FGM	FG%	3FGM	3FG%	FT%	Reb	Avg.	Ast.	Avg.	то	Blk	Stl	Pts	Avg.	Min
16-17	32	4	67	.312	62	.330	.444	61	1.9	18	0.6	26	4	11	200	6.3	721
17-18	37	24	57	.282	56	.284	.667	65	1.8	32	0.9	26	4	12	178	4.8	869
18-19	3	3	7	.292	7	.292	.000	7	2.3	5	1.7	4	1	2	21	7.0	82
Career	72	31	131	.297	125	.306	.571	133	1.8	55	0.8	56	9	25	399	5.5	1672

#### **BROOKS' CAREER HIGHLIGHTS**

•Holds the Virginia Tech record with a 3-pointer in 21 straight contests a span that began her freshman season and continued well into ther sophomore campaign.

Brooks' 62 triples her freshman season was a record for most by a freshman until teammate Aisha Sheppard broke it a season ago with her 76.

**11 REGAN MAGARITY** 



#### **REGAN MAGARITY'S CAREER STATISTICS**

GP	GS	FGM	FG%	3FGM	3FG%	FT%	Reb	Avg.	Ast.	Avg.	то	Blk	Stl	Pts	Avg.	Min
5	5	29	.569	0	.000	.600	53	10.6	9	1.8	15	8	3	70	14.0	153
24	19	61	.404	8	.235	.719	138	5.8	20	0.8	61	15	24	176	7.3	557
33	33	174	.510	33	.347	.684	316	9.6	32	1.0	82	51	25	446	13.5	1101
37	37	188	.439	37	.316	.691	357	9.6	53	1.4	113	52	42	489	13.2	1271
3	3	16	.533	1	.167	.500	41	13.7	5	1.7	3	2	2	39	13.0	91
102	97	468	.468	79	.310	.681	905	8.9	119	1.2	274	128	96	1220	12.0	3173
	5 24 33 37 3	5 5 24 19 33 33 37 37 3 3	5         5         29           24         19         61           33         33         174           37         37         188           3         3         16	5         5         29         .569           24         19         61         .404           33         33         174         .510           37         37         188         .439           3         3         16         .533	5         5         29         .569         0           24         19         61         .404         8           33         33         174         .510         33           37         37         188         .439         37           3         3         16         .533         1	5         5         29         .569         0         .000           24         19         61         .404         8         .235           33         33         174         .510         33         .347           37         37         188         .439         37         .316           3         3         16         .533         1         .167	5         5         29         .569         0         .000         .600           24         19         61         .404         8         .235         .719           33         33         174         .510         33         .347         .684           37         37         188         .439         37         .316         .691           3         3         16         .533         1         .167         .500	5529.5690.000.60053241961.4048.235.7191383333174.51033.347.6843163737188.43937.316.6913573316.5331.167.50041	5         5         29         .569         0         .000         .600         53         10.6           24         19         61         .404         8         .235         .719         138         5.8           33         33         174         .510         33         .347         .684         316         9.6           37         37         188         .439         37         .316         .691         357         9.6           3         3         16         .533         1         .167         .500         41         13.7	5       5       29       .569       0       .000       .600       53       10.6       9         24       19       61       .404       8       .235       .719       138       5.8       20         33       33       174       .510       33       .347       .684       316       9.6       32         37       37       188       .439       37       .316       .691       357       9.6       53         3       3       16       .533       1       .167       .500       41       13.7       5	5529.5690.000.6005310.691.8241961.4048.235.7191385.8200.83333174.51033.347.6843169.6321.03737188.43937.316.6913579.6531.43316.5331.167.5004113.751.7	5529.5690.000.6005310.691.815241961.4048.235.7191385.8200.8613333174.51033.347.6843169.6321.0823737188.43937.316.6913579.6531.41133316.5331.167.5004113.751.73	5529.5690.000.6005310.691.8158241961.4048.235.7191385.8200.861153333174.51033.347.6843169.6321.082513737188.43937.316.6913579.6531.4113523316.5331.167.5004113.751.732	5       5       29       .569       0       .000       .600       53       10.6       9       1.8       15       8       3         24       19       61       .404       8       .235       .719       138       5.8       20       0.8       61       15       24         33       33       174       .510       33       .347       .684       316       9.6       32       1.0       82       51       25         37       37       188       .439       37       .316       .691       357       9.6       53       1.4       113       52       42         3       3       16       .533       1       .167       .500       41       13.7       5       1.7       3       2       2	5529.5690.000.6005310.691.8158370241961.4048.235.7191385.8200.86115241763333174.51033.347.6843169.6321.08251254463737188.43937.316.6913579.6531.411352424893316.5331.167.5004113.751.732239	5529.5690.000.6005310.691.815837014.0241961.4048.235.7191385.8200.86115241767.33333174.51033.347.6843169.6321.082512544613.53737188.43937.316.6913579.6531.4113524248913.23316.5331.167.5004113.751.73223913.0

#### **MAGARITY'S CAREER HIGHLIGHTS**

She already holds the school record for rebounds and has the two highest single season tallies in that category.
Magarity is a member of the 1,000-point club.

•First all-time at Tech with 34 double-doubles.

<b>C</b>								C	ARE	ER H	IGHS	)					
4 KAELA KINDER					•		Categ	ory	High		Game	9					
		0					Points		10	vs Dela	aware Sta	- ate (16-1	7)				
Z			P_ :				Minute	es	26	VS	UMES (1	7-18)					
			100	- 1			FG Ma	ade	5	vs Dela	aware Sta	ate (16-1	7)				
x			1-2	3			FG At	t	8	vs Dela	aware Sta	ate (16-1	7)				
			man	7			3FG N	/lade	1	3x, last v	s Notre I	Dame 16	6-17				
				1-			3FG A	\tt	2	4x, (la	st vs UM	ES 17-1	8				
ш			1				FT Ma	de	2	5x, (last	vs High F	Point 17	-18)				
		1		1			FT Att		4	2x, (las	t vs Bow	ling Gre	en)				
							Rebou	inds	12	vs Ga	rdner-We	ebb 16-1	17				
_							Assist	s	З	VS	UMES (1	7-18)					
4			V				Blocks	3	2	VS	UMES (1	7-18)					
KAELA I	KINDER	CARE	ER STAT	ISTICS	5												
Year	GP	GS	FGM	FG%	3FGM	3FG%	FT%	Reb	Avg.	Ast.	Avg.	то	Blk	Stl	Pts	Avg.	Min
16-17	34	0	28	.394	3	.429	.353	101	3.0	13	0.4	20	9	7	65	1.9	354
17-18	15	0	7	.350	0	.000	.733	30	2.0	9	0.6	14	5	5	25	1.7	155
18-19	-	-	-	-	-	-	-	-	-	-	-	-	-	-	-	-	-

2.7

131

22

0.4

34

14

12

90

1.8

509

### KINDER'S CAREER HIGHLIGHTS

0

49

35

.385

Career

Has scored in double figures once in her career, a 88-48 win over Delaware State.

3

.273

.531

REKKY	C	ARE	ER HIGHS
	Category	High	Game
	Points	15	vs Boston College (17-18)
	Minutes	35	at Notre Dame (17-18)
1 23	FG Made	7	vs Boston College (17-18)
	FG Att	11	vs Boston College (17-18)
	3FG Made	1	4x, (last vs BC 17-18)
	3FG Att	2	2x, (last at Louisville 17-18)
	FT Made	5	vs UMES (17-18)
	FT Att	6	3x (last vs UMES in 17-18)
	Rebounds	13	vs Radford (17-18)
	Assists	3	3x, (last at FSU 17-18)
	Blocks	1	6x (last vs Clemson 17-18
	Steals	4	vs Wagner (17-18)
EER STATISTICS			

Year	GP	GS	FGM	FG%	3FGM	3FG%	FT%	Reb	Avg.	Ast.	Avg.	то	Blk	Stl	Pts	Avg.	Min
16-17	0	0	0	0	0	0	0	0	0	0	0	0	0	0	0	0	0
17-18	37	8	56	.371	4	.211	.620	211	5.7	19	0.5	44	6	16	147	4.0	698
16-17	-	-	-	-	-	-	-	-	-	-	-	-	-	-	-	-	-
Career	37	8	56	.371	4	.211	.620	211	5.7	19	0.5	44	6	16	147	4.0	698

### **BERRY'S CAREER HIGHLIGHTS**

•A transfer from Cal Stat Fullerton, Berry sat out 2016-17 due to NCAA transfer rules.

•A season ago, the forward from Miami was a contributor off of the bench, logging minutes in every game and also starting eight contests, recording one double-double against Maryland Eastern-Shore (12 points, 11 rebounds).

			1					C	ARE	ER H	IGHS	)					
٩I		1					Categ	ory	High		Game	9					
5				1			Points		33	vs West	ern Caro	- lina (14	-15)				
			-				Minute	s	40	at	Indiana ( <sup>.</sup>	18-19)					
2			1/	5			FG Ma	ade	13	vs West	ern Caro	lina (14	-15)				
9			- Continue	7			FG Att	İ	21	vs West	ern Caro	lina (14	-15)				
				1			3FG N	lade	4	vs West	ern Caro	lina (14	-15)				
Ш			1				3FG A	tt	7	2x, (las	t vs Alaba	ama 17-	18)				
I			( American	- Martines			FT Ma	de	13	2x, (la	st vs ETS	SU 14-1	5)				
<b>U</b>		N					FT Att		15	VS	ETSU (1	4-15)					
							Rebou	nds	13	vs Lo	ongwood	(14-15	)				
2		111					Assists	3	6	3x, (la:	st at Libe	rty 18-1	9)				
m			$V \square$				Blocks	5	2	a	at Pitt (14	-15)					
23 RACHEL CAMP				1		6	Steals		4	v	s Pitt (17	'-18)					
TRINITY	BAPTS	ITE CA	REER S	TATIST	<b>IICS</b>												
Year	GP	GS	FGM	FG%	3FGM	3FG%	FT%	Reb	Avg.	Ast.	Avg.	то	Blk	Stl	Pts	Avg.	Min
14-15	32	28	127	.394	22	.278	.693	178	5.6	58	1.8	92	8	21	364	10.0	886
15-16	27	3	41	.406	7	.250	.807	74	2.7	17	0.6	41	1	13	135	10.0	383
16-17	0	0	0	0	0	0	0	0	0	0	0	0	0	0	0	0	0
17-18	37	27	101	.383	19	.268	.733	193	5.2	71	1.9	98	10	27	317	10.0	999

### **CAMP'S CAREER HIGHLIGHTS**

З

61

8

277

.381

.391

2

50

.667

.276

З

99

•A grad student, Camp earned her degree in criminology and is pusruing a master's in agriculture & life sciences.

.600

.728

•A staple of the program since 2014, Camp has the highest single game point tally of any current Hokie, dropping 33 on Western Carolina in 2014.

11

456

3.7

4.6

10

156

3.3

1.6

Game

at Notre Dame (17-18)

3x, (last at ND 17-18)

9

240

2

21

4

65

21

837

7.0

8.5

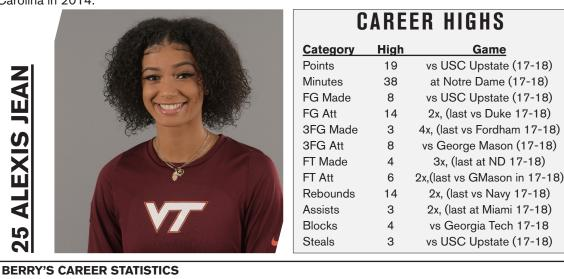
91

2359

**25 ALEXIS JEAN** 

18-19

Career



Year	GP	GS	FGM	FG%	3FGM	3FG%	FT%	Reb	Avg.	Ast.	Avg.	то	Blk	Stl	Pts	Avg.	Min
17-18	30	27	96	.390	34	.318	.649	182	6.1	30	1.0	49	18	18	263	8.8	778
18-19	-	-	-	-	-	-	-	-	-	-	-	-	-	-	-	-	-
Career	30	27	96	.390	34	.318	.649	182	6.1	30	1.0	49	18	18	263	8.8	778

### JEAN'S CAREER HIGHLIGHTS

Recorded three double-doubles im her first season in Blacksburg

•Came to the Hokies after one seaon at Kennesaw State and another at Palm Beach State in Florida.

### VT VIRGINIA TECH WOMEN'S BASKETBALL



16-171816.333750160.900.0700150.88117-181400.00050030.200.030010.15118-193031.00000020.710.310062.013								• -										
17-181400.00050030.200.030010.15118-193031.00000020.710.310062.013	15-16	5	0	1	.500	-	-	.000	1	0.2	0	0.0	3	0	0	2	0.4	7
<b>18-19</b> 3 0 3 1.000000 2 0.7 1 0.3 1 0 0 6 2.0 13	16-17	18	1	6	.333	-	-	.750	16	0.9	0	0.0	7	0	0	15	0.8	81
	17-18	14	0	0	.000	-	-	.500	3	0.2	0	0.0	3	0	0	1	0.1	51
Career         40         1         10         .400         -         .667         22         0.6         1         0.0         11         0         0         24         0.6         152	18-19	3	0	3	1.000	-	-	.000	2	0.7	1	0.3	1	0	0	6	2.0	13
	Career	40	1	10	.400	-	-	.667	22	0.6	1	0.0	11	0	0	24	0.6	152

### **BROOKS' CAREER HIGHLIGHTS**

Scored a career best five points in a 88-48 win over Delaware State in 2016-17.

### Virginia Tech Combined Team Statistics (as of Nov 13, 2018) All games

RECORD:	OVERALL	HOME	AWAY	NEUTRAL
ALL GAMES	3-0	2-0	1-0	0-0
CONFERENCE	0-0	0-0	0-0	0-0
NON-CONFERENCE	3-0	2-0	1-0	0-0

					Tota	I	3-Poi	nt	F-Thr	ow	I	Rebou	nds									
<u>##</u>	Player	gp-gs	min	avg	fg-fga	fg%	3fg-fga	3fg%	ft-fta	ft%	off	def	tot	avg	pf	dq	а	to	blk	stl	pts	avg
00	Trinity Baptiste	3-0	77	25.7	13-26	.500	0-0	.000	9-10	.900	11	17	28	9.3	6	0	2	6	2	1	35	11.7
01	Taylor Emery	3-3	79	26.3	17-33	.515	8-17	.471	3-5	.600	4	16	20	6.7	5	0	8	6	1	1	45	15.0
02	Aisha Sheppard	3-0	58	19.3	10-23	.435	5-18	.278	3-4	.750	2	7	9	3.0	6	0	5	9	2	3	28	9.3
04	Dara Mabrey	3-3	78	26.0	14-24	.583	8-15	.533	7-8	.875	0	7	7	2.3	1	0	14	5	1	3	43	14.3
05	Shaniya Jones	2-0	29	14.5	3-7	.429	0-1	.000	2-3	.667	2	2	4	2.0	4	0	7	2	1	3	8	4.0
10	Kendyl Brooks	3-3	81	27.0	7-24	.292	7-24	.292	0-0	.000	1	6	7	2.3	3	0	5	4	1	2	21	7.0
11	Regan Magarity	3-3	91	30.3	16-30	.533	1-6	.167	6-12	.500	9	32	41	13.7	4	0	5	3	2	2	39	13.0
23	Rachel Camp	3-3	91	30.3	8-21	.381	2-3	.667	3-5	.600	3	8	11	3.7	5	0	10	9	2	4	21	7.0
34	Erinn Brooks	3-0	13	4.3	3-3	1.000	0-0	.000	0-0	.000	1	1	2	0.7	0	0	1	1	0	0	6	2.0
	Team										4	5	9									
	Total	3	597		91-191	.476	31-84	.369	33-47	.702	37	101	138	46.0	34	0	57	45	12	19	246	82.0
	Opponents	3	604		59-191	.309	15-66	.227	22-31	.710	33	64	97	32.3	46	-	27	45	7	21	155	51.7

TEAM STATISTICS			v	Т	OPP
SCORING			24	6	155
Points per game			82.	0	51.7
Scoring margin			+30.	3	-
FIELD GOALS-ATT			91-19	1	59-191
Field goal pct			.47	6	.309
3 POINT FG-ATT			31-8	4	15-66
3-point FG pct			.36	9	.227
3-pt FG made per game	;		10.	3	5.0
FREE THROWS-ATT			33-4	7	22-31
Free throw pct			.70	2	.710
F-Throws made per gan	ne		11.	0	7.3
REBOUNDS			13	8	97
Rebounds per game			46.	0	32.3
Rebounding margin			+13.	7	-
ASSISTS			5	7	27
Assists per game			19.	0	9.0
TURNOVERS			4	5	45
Turnovers per game			15.	0	15.0
Turnover margin			+0.	0	-
Assist/turnover ratio			1.	3	0.6
STEALS			1	9	21
Steals per game			6.	3	7.0
BLOCKS			1	2	7
Blocks per game			4.	0	2.3
ATTENDANCE			284	3	1573
Home games-Avg/Game	е		2-142	2	1-1573
Neutral site-Avg/Game				-	0-0
Score by Periods	1st	2nd	3rd	4th	Totals
Virginia Tech	53	55	77	61	246
Opponents	31	30	55	39	155

Date	Opponent		Score	Att.
11/06/18	USC UPSTATE	W	96-45	1591
11/10/18	GA. SOUTHERN	W	78-49	1252
11/13/18	at Liberty	W	72-61	1573

VT VIRGINIA TECH WOMEN'S BASKETBALL

### Virginia Tech Team High/Low Analysis (as of Nov 15, 2018) All games

### Virginia Tech - TEAM GAME HIGHS

POINTS	96 78		USC UPSTATE (11/06/18) GA. SOUTHERN (11/10/18)
FIELD GOALS MADE	72 36 31		at Liberty (11/13/18) USC UPSTATE (11/06/18) GA. SOUTHERN (11/10/18)
FIELD GOAL ATTEMPTS	73 66		USC UPSTATE (11/06/18) GA. SOUTHERN (11/10/18)
FIELD GOAL PERCENTAGE	.493 .470	(36-73) (31-66)	USC UPSTATE (11/06/18) GA. SOUTHERN (11/10/18)
3 PT FIELD GOALS MADE	13 10		USC UPSTATE (11/06/18) at Liberty (11/13/18)
3 PT FG ATTEMPTS	35 30		USC UPSTATE (11/06/18) GA. SOUTHERN (11/10/18)
3 PT FG PERCENTAGE	.526 .371	(10-19) (13-35)	at Liberty (11/13/18) USC UPSTATE (11/06/18)
FREE THROWS MADE	14 11		at Liberty (11/13/18) USC UPSTATE (11/06/18)
FREE THROW ATTEMPTS	21 16	(0, 10)	at Liberty (11/13/18) USC UPSTATE (11/06/18)
FREE THROW PERCENTAGE	.800 .688	(8-10) (11-16)	GA. SOUTHERN (11/10/18) USC UPSTATE (11/06/18)
REBOUNDS	53 51 22		USC UPSTATE (11/06/18) GA. SOUTHERN (11/10/18) USC UPSTATE (11/06/18)
STEALS	19 11		GA. SOUTHERN (11/10/18) USC UPSTATE (11/06/18)
STEALS	4		at Liberty (11/13/18) GA. SOUTHERN (11/10/18)
BLOCKED SHOTS	7		GA. SOUTHERN (11/10/18) USC UPSTATE (11/06/18)
TURNOVERS	18 16		USC UPSTATE (11/06/18) GA. SOUTHERN (11/10/18)
FOULS	15 11		at Liberty (11/13/18) GA. SOUTHERN (11/10/18)

### Virginia Tech Player High/Low Analysis (as of Nov 15, 2018) All games

#### Virginia Tech - INDIVIDUAL GAME HIGHS

Points	18		Regan Magarity vs Ga. Southern (11/10/18)
	18		Dara Mabrey vs USC Upstate (11/06/18)
	18		Taylor Emery vs USC Upstate (11/06/18)
	17		Aisha Sheppard vs USC Upstate (11/06/18)
	14		Taylor Emery vs Ga. Southern (11/10/18)
Field Goals Made	9		Regan Magarity vs Ga. Southern (11/10/18)
	7		Dara Mabrey vs USC Upstate (11/06/18)
	7		Aisha Sheppard vs USC Upstate (11/06/18)
	7		Taylor Emery vs USC Upstate (11/06/18)
Field Goal Att.	14		Taylor Emery vs USC Upstate (11/06/18)
	13		Regan Magarity vs Ga. Southern (11/10/18)
FG Pct (min 5 made)	.692	(9-13)	Regan Magarity vs Ga. Southern (11/10/18)
	.636	(7-11)	Dara Mabrey vs USC Upstate (11/06/18)
	.636	(7-11)	Aisha Sheppard vs USC Upstate (11/06/18)
3-Point FG Made	.050	(, 11)	Taylor Emery vs USC Upstate (11/06/18)
5 Fonter 6 Flade	4		Dara Mabrey vs USC Upstate (11/06/18)
3-Point FG Att.	11		Kendyl Brooks vs Ga. Southern (11/10/18)
5 Tome TO Att.	9		Taylor Emery vs USC Upstate (11/06/18)
3-Pt FG Pct (min 2 made)	1.000	(2-2)	Rachel Camp at Liberty (11/13/18)
	.667	(2-2)	Dara Mabrey vs Ga. Southern (11/10/18)
Free Throws Made	.007	(2-5)	Regan Magarity vs USC Upstate (11/06/18)
Thee milliows made	5		Dara Mabrey at Liberty (11/13/18)
	5		Trinity Baptiste vs Ga. Southern (11/10/18)
Free Throw Att.	10		Regan Magarity vs USC Upstate (11/06/18)
Free milow Att.	6		
	6		Dara Mabrey at Liberty (11/13/18)
ET Det (min 2 made)		(5,6)	Trinity Baptiste vs Ga. Southern (11/10/18)
FT Pct (min 3 made)	.833	(5-6)	Dara Mabrey at Liberty (11/13/18)
Deheurede	.833	(5-6)	Trinity Baptiste vs Ga. Southern (11/10/18)
Rebounds	15		Regan Magarity at Liberty (11/13/18)
A:-+-	15		Regan Magarity vs USC Upstate (11/06/18)
Assists	6		Rachel Camp at Liberty (11/13/18)
Charle	6		Dara Mabrey vs Ga. Southern (11/10/18)
Steals	3		Shaniya Jones vs USC Upstate (11/06/18)
	2		Regan Magarity at Liberty (11/13/18)
	2		Rachel Camp vs Ga. Southern (11/10/18)
	2		Kendyl Brooks vs USC Upstate (11/06/18)
	2		Aisha Sheppard vs USC Upstate (11/06/18)
	2		Dara Mabrey vs USC Upstate (11/06/18)
Blocked Shots	2		Trinity Baptiste vs Ga. Southern (11/10/18)
	2		Aisha Sheppard vs Ga. Southern (11/10/18)
_	2		Rachel Camp vs Ga. Southern (11/10/18)
Turnovers	5		Aisha Sheppard vs USC Upstate (11/06/18)
	3		Rachel Camp at Liberty (11/13/18)
	3		Aisha Sheppard at Liberty (11/13/18)
	3		Taylor Emery at Liberty (11/13/18)
	3		Dara Mabrey vs Ga. Southern (11/10/18)
	3		Rachel Camp vs Ga. Southern (11/10/18)
	3		Trinity Baptiste vs Ga. Southern (11/10/18)
	3		Rachel Camp vs USC Upstate (11/06/18)
	3		Trinity Baptiste vs USC Upstate (11/06/18)
Fouls	4		Taylor Emery at Liberty (11/13/18)
	3		Aisha Sheppard at Liberty (11/13/18)

### Virginia Tech Game-by-Game Highs (as of Nov 15, 2018) All games

Opponent	Date	Score	Points	Rebounds	Assists	Steals	Blocked shots
USC UPSTATE	11/06/18	96-45	18-Taylor Emery Dara Mabrey	15-Regan Magarity	5-Dara Mabrey	3-Shaniya Jones	1-Taylor Emery Dara Mabrey Regan Magarity
GA. SOUTHERN	11/10/18	78-49	18-Regan Magarity	12-Trinity Baptiste	6-Dara Mabrey	2-Rachel Camp	2-Aisha Sheppard Trinity Baptiste Rachel Camp
at Liberty	11/13/18	72-61	13-Dara Mabrey Taylor Emery	15-Regan Magarity	6-Rachel Camp	2-Regan Magarity	1-Kendyl Brooks Regan Magarity

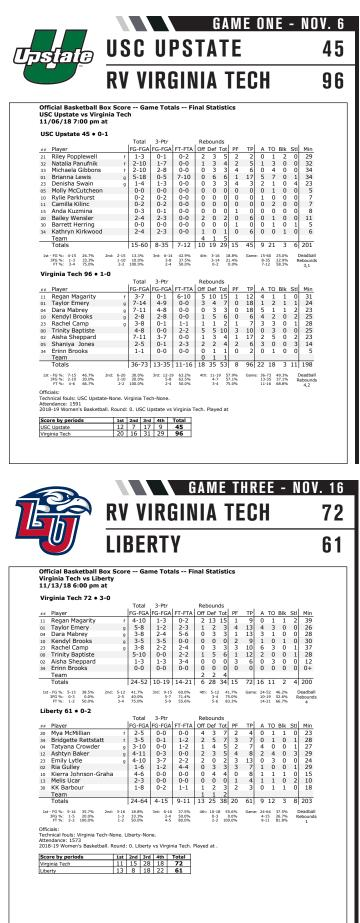
### Virginia Tech Season Schedule/Results & Leaders (as of Nov 15, 2018) All games

RECORD:		OVERALL	HOME		AWAY	NEUTRAL	
ALL GAMES		3-0	2-0		1-0	0-0	
CONFERENCE		0-0	0-0		0-0	0-0	
NON-CONFER	ENCE	3-0	2-0		1-0	0-0	
Date	Oppon	ent		Score	Att.	High Points	High Rebounds
11/06/18	USC UP	STATE	W	96-45	1591	(18)Dara Mabrey	(15)Regan Magarity
						(18)Taylor Emery	
11/10/18	GA. SO	UTHERN	W	78-49	1252	(18)Regan Magarity	(12)Trinity Baptiste
11/13/18	at Liber	ty	W	72-61	1573	(13)Taylor Emery	(15)Regan Magarity
						(13)Dara Mabrey	

Attendance Summary	Games	Attend	Avg/Game
Home	2	2843	1422
Away	1	1573	1573
Neutral	0	0	0
Total	3	4416	1472

HOKIES STARTING LINEUPS										
Game	Date	Opp.	Result	G	G	G	F	F	Record	This 5
1	Nov. 6	USC Upstate	W, 96-45	Mabrey	K. Brooks	Emery	Camp	Magarity	1-0	1-0
2	Nov. 10	Georgia Southern	W, 78-49	Mabrey	K. Brooks	Emery	Camp	Magarity	2-0	2-0
3	Nov. 13	Liberty	W, 72-61	Mabrey	K. Brooks	Emery	Camp	Magarity	3-0	3-0

### **2018-19 VIRGINIA TECH BOX SCORES**



a	ORGIA -					HE					-
TU	THERN	lV	V	IRC	GIN		TE	ECH			7
Ga	ficial Basketball Box 5 . Southern vs Virgini /10/18 2:00 pm at			ne Tota	als Fi	nal Statis	stics				
Ga	. Southern 49 • 0-2										
	Diama		Total	3-Ptr	FT-FTA	Rebounds Off Def Te	ot PF	TPL A T	0.00	cul Min	
##	Player Hailey Dias-Allen	,	2-11	0-0	0-0	0 2	2 1	TP A T 4 0	O Blk 9	Stl Min 0 24	
32 42	Sarah Moore	f	4-13	0-0	0-0		8 2	8 0	3 0	0 24	
4Z 04	Alexis Brown	9	7-13	1-4	6-6	0 3	3 2	21 2	0 0	2 26	
13	Nakol Franks	q	3-12	2-8	0-0	2 1	3 0	8 2	1 0	1 36	
15	Amira Atwater	9	1-4	0-1	0-0	0 1	1 1	2 4	1 0	4 32	
01	Jordan Strange		0-1	0-1	0-0	0 1	1 0	0 0	1 0	0 18	
10	Ella Felkins		1-1	0-0	0-0	1 0	1 2	2 0	1 0	0 5	
14	Lola Lovitt		0-2	0-0	0-0	0 0	0 0	0 0	1 0	0 2	
23	Tatum Barber		2-9	0-1	0-0	0 1	1 2	4 1	2 0	0 25	
33	Victoria Stavropoulo		0-1	0-0	0-0	0 1	1 0	0 0	1 0	0 5	
45	Alisha Owens		0-0	0-0	0-0	2 0	2 1	0 0	0 0	0 6	
	Team					3 4	7				
	Totals		20-67	3-16	6-8	10 20 3	30 11		2 1	7 200	
	- FG %: 2-16 12.5% 2nd: 3FG %: 0-4 0.0% FT %: 2-4 50.0%	7-17 1-2 0-0	20-67 41.2% 50.0% 0.0%	3-16 3rd: 8-18 2-7 2-2		10 20 3 4th: 3-16 0-3	18.8% 0.0% 100.0%	49 9 1 Game: 20-67 3-16 6-8		7 200 Deadball Rebounds 1,1	
	:-FG %: 2-16 12.5% 2nd:		41.2% 50.0%	3rd: 8-18 2-7	44.4%	10 20 3 4th: 3-16	18.8% 0.0% 100.0%	Game: 20-67 3-16	29.9%	Deadball Rebounds	
Viı	- FG %: 2-16 12.5% 2nd: 3FG %: 0-4 0.0% FT %: 2-4 50.0% rginia Tech 78 • 1-0		41.2% 50.0% 0.0%	3rd: 8-18 2-7 2-2 3-Ptr	44.4%	10 20 3 4th: 3-16 0-3 2-2 Rebounds	18.8% 0.0% 100.0%	Game: 20-67 3-16 6-8	29.9% 18.8% 75.0%	Deadball Rebounds	
	- FG %: 2-16 12.5% 2nd: 3FG %: 0-4 0.0% FT %: 2-4 50.0%		41.2% 50.0% 0.0%	3rd: 8-18 2-7 2-2 3-Ptr	44.4% 28.6% 100.0%	10 20 3 4th: 3-16 0-3 2-2 Rebounds Off Def To	18.8% 0.0% 100.0%	Game: 20-67 3-16 6-8	29.9% 18.8% 75.0%	Deadball Rebounds 1,1	
Vi1	- F6 %: 2-16 12.5% 3F6 %: 0-4 0.0% F7 %: 2-4 50.0% rginia Tech 78 • 1-0 Player Regan Magarity Taylor Emery	1-2 0-0	41.2% 50.0% 0.0% Total FG-FGA 9-13 5-11	3rd: 8-18 2-7 2-2 3-Ptr FG-FGA 0-2 3-6	44.4% 28.6% 100.0% FT-FTA 0-0 1-2	10 20 3 4th: 3-16 0-3 2-2 Rebounds Off Def Tr 2 9 1 0 10 1	18.8% 0.0% 100.0% s ot PF 11 2 10 1	Game: 20-67 3-16 6-8 TP A T 18 1 14 3	29.9% 18.8% 75.0% 0 Blk 9 1 0 1 0	Deadball Rebounds 1,1 Stl Min 0 21 0 29	
Vii ## 11 01 04	- FG %: 2-16 12.5% 2nd: 3FG %: 0-4 0.0% FT %: 2-4 50.0% <b>rginia Tech 78 • 1-0</b> <u>Player</u> Regan Magarity Taylor Emery Dara Mabrey	1-2 0-0	41.2% 50.0% 0.0% Total FG-FGA 9-13 5-11 4-5	3rd: 8-18 2-7 2-2 3-Ptr FG-FGA 0-2 3-6 2-3	44.4% 28.6% 100.0% FT-FTA 0-0 1-2 2-2	10 20 3 4th: 3-16 0-3 2-2 Rebounds Off Def To 2 9 1 0 10 1 0 1	18.8% 0.0% 100.0% s tot PF 11 2 10 1 1 0	Game: 20-67 3-16 6-8 TP A T 18 1 14 3 12 6	29.9% 18.8% 75.0% 0 Blk 5 1 0 1 0 3 0	Deadball Rebounds 1,1 Stl Min 0 21 0 29 1 27	
Vii 11 01 04 10	- FG %: 2-16 12.5% 2nd: 37G %: 0-4 0.0% FT %: 2-4 0.0% rginia Tech 78 • 1-0 Player Regan Magarity Taylor Emery Dara Mabrey Kendyl Brooks	1-2 0-0 f g g g	41.2% 50.0% 0.0% Total FG-FGA 9-13 5-11 4-5 2-11	3rd: 8-18 2-7 2-2 3-Ptr FG-FGA 0-2 3-6 2-3 2-11	FT-FTA 0-0 1-2 2-2 0-0	10 20 3 4th: 3-16 0-3 2-2 Rebounds Off Def To 2 9 1 0 10 1 0 1 0 1	18.8% 0.0% 100.0% s ot PF 11 2 10 1 1 0 1 1	Game: 20-67 3-16 6-8 TP A T 18 1 14 3 12 6 6 0	29.9% 18.8% 75.0% 1 0 1 0 1 0 3 0 2 0	Deadball Rebounds 1,1 0 21 0 29 1 27 0 26	
<b>Vii</b> 11 01 04 10 23	- FG %: 2-16 12.5% 2nd: 37G %: 0-4 0.0% rginia Tech 78 • 1-0 Player Regan Magarity Taylor Emery Dara Mabrey Kendyl Brooks Rachel Camp	1-2 0-0 f g	41.2% 50.0% 0.0% FG-FGA 9-13 5-11 4-5 2-11 2-5	3rd: 8-18 2-7 2-2 3-Ptr FG-FGA 0-2 3-6 2-3 2-11 0-0	FT-FTA 0-0 1-2 2-2 0-0 0-0	10 20 3 4th: 3-16 0-3 2-2 Rebounds Off Def Tr 2 9 1 0 10 1 0 1 0 1 2 4	18.8% 0.0% 100.0% S ot PF 11 2 10 1 1 0 1 1 6 1	Game: 20-67 3-16 6-8 TP A T 18 1 14 3 12 6 6 0 4 1	O Blk 9 10 10 10 10 10 20 32	Min         Min           0         21           0         29           1         27           0         26           2         26	
Vii 11 01 04 10 23 00	- PG %: 2-16 12.5% 2nd: 3/C %: 24 8.0% rginia Tech 78 • 1-0 Player Regan Magarity Taylor Emery Dara Mabrey Kendyl Brooks Rachel Camp Trinity Baptiste	1-2 0-0 f g g g	41.2% 50.0% 0.0% FG-FGA 9-13 5-11 4-5 2-11 2-5 4-8	3rd: 8-18 2-7 2-2 3-Ptr FG-FGA 0-2 3-6 2-3 2-11 0-0 0-0	FT-FTA 0-0 1-2 2-2 0-0 0-0 5-6	10         20         3           4th:         3-16         0-3           2-2         2         3           Rebounds         Off Def Tr         2           0         10         1           0         1         1           0         1         2           2         4         5         7	18.8% 0.0% 100.0% s ot PF 11 2 10 1 1 0 1 1 6 1 12 2	Game: 20-67 3-16 6-8 TP A T 18 1 14 3 12 6 6 0 4 1 13 0	<sup>29.9%</sup> <sup>18.8%</sup> <sup>75.0%</sup> <sup>10</sup> <sup>10</sup> <sup>10</sup> <sup>30</sup> <sup>20</sup> <sup>32</sup> <sup>32</sup> <sup>32</sup>	Deadball Rebounds 1,1 Stl Min 0 21 0 29 1 27 0 26 2 26 0 24	
## 11 01 04 10 23 00 02	- FG %: 2-16 12.5% 3/G %: 0-4 0.0% rginia Tech 78 • 1-0 Player Regan Magarity Taylor Emery Dara Mabrey Kendyl Brooks Rachel Camp Trinity Baptiste Aisha Sheppard	1-2 0-0 f g g g	41.2% 50.0% 0.0% FG-FGA 9-13 5-11 4-5 2-11 2-5 4-8 2-9	3rd: 8-18 2-7 2-2 3-Ptr FG-FGA 0-2 3-6 2-3 2-11 0-0 0-0 1-8	44.4%           28.6%           100.0%           FT-FTA           0-0           1-2           2-2           0-0           5-6           0-0	10         20         3           4th:         3-16         0-3         2-2           Rebounds         0ff Def Tr         2         9         1           0         10         1         0         1           0         1         2         4         5         7         1           1         4         4         5         7         1         1         4	18.8% 0.0% 100.0% s ot PF 11 2 10 1 1 0 1 1 6 1 12 2 5 2	Game: 20-67 3-16 6-8 TP A T 18 1 14 3 12 6 6 0 4 1 13 0 5 3	29.9% 18.8% 75.0% 75.0% 75.0% 75.0% 75.0%	Min         Min           0         21           0         29           1         27           0         26           2         26           0         24           1         23	
## 11 01 04 10 23 00 02 05	-RG %: 2-16 12.9% 276%: 2-4 0.05% rginia Tech 78 • 1-0 Player Regan Magarity Taylor Emery Dara Mabrey Kendyl Brooks Rachel Camp Tinity Baptiste Aisha Sheppard Shaniya Jones	1-2 0-0 f g g g	41.2% 50.0% 0.0% Total FG-FGA 9-13 5-11 4-5 2-11 2-5 4-8 2-9 1-2	3rd: 8-18 2-7 2-2 3-Ptr FG-FGA 0-2 3-6 2-3 2-11 0-0 0-0 1-8 0-0	44.4% 28.6% 100.0% FT-FTA 0-0 1-2 2-2 0-0 0-0 0-0 5-6 0-0 0-0	10         20         3           4th:         3-16         0-3           2-2         2         1           0 ff Def To         2         9           1         0         1           0         1         2           4         5         7         1           1         4         0         0	18.8% 0.0% 100.0% s t1 2 t0 1 1 0 1 1 1 0 1 1 1 6 1 1 1 2 2 5 2 0 2	Game: 20-67 3-16 6-8 TP A T 18 1 14 3 12 6 6 0 4 1 13 0 5 3 2 4	29.9%           18.8%           75.0%           0           1           0           3           2           3           2           3           2           3           2           3           2           3           2           3           2           1           2           1	Deadball Rebounds 1,1 0 21 0 29 1 27 0 26 2 26 0 24 1 23 0 15	
## 11 01 04 10 23 00 02	-ra a 2.34 1956 2001 -ra 34 1956 2001 -ra 34 1950 -rg nia Tech 78 • 1-0 Player Regan Magarity Taylor Emery Dara Mabrey Kendyl Brooks Rachel Camp Trinity Baptiste Aisha Sheppard Shaniya Jones Errin Brooks	1-2 0-0 f g g g	41.2% 50.0% 0.0% FG-FGA 9-13 5-11 4-5 2-11 2-5 4-8 2-9	3rd: 8-18 2-7 2-2 3-Ptr FG-FGA 0-2 3-6 2-3 2-11 0-0 0-0 1-8	44.4%           28.6%           100.0%           FT-FTA           0-0           1-2           2-2           0-0           5-6           0-0	$\begin{array}{cccccccccccccccccccccccccccccccccccc$	18.8% 0.0% 100.0% s t1 2 t0 1 1 0 1 1 1 0 1 1 1 6 1 1 1 2 2 5 2 0 2 1 0	Game: 20-67 3-16 6-8 TP A T 18 1 14 3 12 6 6 0 4 1 13 0 5 3	29.9% 18.8% 75.0% 75.0% 75.0% 75.0% 75.0%	Min         Min           0         21           0         29           1         27           0         26           2         26           0         24           1         23	
## 11 01 04 10 23 00 02 05	-RG %: 2-16 12.9% 276%: 2-4 0.05% rginia Tech 78 • 1-0 Player Regan Magarity Taylor Emery Dara Mabrey Kendyl Brooks Rachel Camp Tinity Baptiste Aisha Sheppard Shaniya Jones	1-2 0-0 f g g	41.2% 50.0% 0.0% Total FG-FGA 9-13 5-11 4-5 2-11 2-5 4-8 2-9 1-2	3rd: 8-18 2-7 2-2 3-Ptr FG-FGA 0-2 3-6 2-3 2-11 0-0 0-0 1-8 0-0	44.4% 28.6% 100.0% FT-FTA 0-0 1-2 2-2 0-0 0-0 0-0 5-6 0-0 0-0	I         O         O           10         20         3           4th:         3-16         0-3           2-2         2         2           Rebounds         Off Def T         0           0         10         1           0         1         1           2         4         5           1         1         4           0         0         1           2         2         2	18.8% 0.0% 100.0% s s tot PF 11 2 10 1 1 0 1 1 1 0 1 1 1 2 2 5 2 0 2 1 0 4	Game: 20-67 3-16 6-8 TP A T 18 1 14 3 12 6 6 0 4 1 13 0 5 3 2 4 4 1 	29.9%           18.8%           75.0%           0           1           0           3           2           3           2           3           2           3           2           3           2           3           2           3           2           1           2           1	Deadball Rebounds 1,1 0 21 0 29 1 27 0 26 2 26 0 24 1 23 0 15	
*** 11 01 04 10 23 00 02 05 34	198 5. 249 1998 249 1997 5. 24 500 1997 5. 24 500 1997 5. 24 500 1997 5. 24 500 1997 7. 24 500 1998 7. 2	1-2 0-0 f g g	41.2% 50.0% 0.0% FG-FGA 9-13 5-11 4-5 2-11 2-5 4-8 2-9 1-2 2-2	3rd: 8-18 2-7 2-2 3-Ptr FG-FGA 0-2 3-6 2-3 2-11 0-0 0-0 1-8 0-0 0-0 0-0	44.4% 28.6% 100.0% FT-FTA 0-0 1-2 2-2 0-0 0-0 5-6 0-0 0-0 0-0 0-0 8-10	I         O         O           10         20         3           4th:         3-16         0-3           2-2         2         2           Rebounds         Off Def T         0           0         10         1           0         1         1           2         4         5           1         1         4           0         0         1           2         2         2	18.8% 0.0% 100.0% s t1 2 t0 1 1 0 1 1 1 0 1 1 1 6 1 1 1 2 2 5 2 0 2 1 0	Game: 20-67 3-16 6-8 TP A T 18 1 14 3 12 6 6 0 4 1 13 0 5 3 2 4 4 1 	29.9%           18.8%           75.0%	Deadball Rebounds 1,1 0 21 0 29 1 27 0 26 2 26 0 24 1 23 0 15 0 8	
Vii 11 01 04 10 23 00 02 05 34 1st Offici Atte	ra 4. 2.48 125% 2005 provide 2.48 125% provide 2.48 250% reginia Tech 78 • 1-0 Player Regan Magarity Taylor Emery Dara Mabrey Kendyl Brooks Rachel Camp Trinity Baptiste Alsha Sheppard Shaniya Jones Terinn Brooks Team Totals 2005	1-2 0-0 f g g g g g g g g g g	41.2% 50.0% 0.0% Total FG-FGA 9-13 5-11 4-5 2-11 4-5 2-11 2-5 4-8 2-9 1-2 2-2 31-66 58.8% 50.0% 0.0%	3rd: 8-18 2-7 2-2 3-Ptr FG-FGA 0-2 3-6 2-3 2-11 0-0 0-0 1-8 0-0 0-0 1-8 0-0 0-0 3rd: 8-14 1-3 1-2 cch-None.	44.4%         28.6%           28.6%         100.0%           FT-FTA         0-0           102         2-2           0-0         0-0           50.0%         8-10           57.1%         33.3%           50.0%         50.0%	10         20         3           4th:         3-16         3-2           Rebounds         0ff Def Tr         2           0         10         1           0         10         1           0         10         1           0         1         1           0         1         1           0         1         1           0         1         1           0         1         2           13         38         5           4th:         7-20         0-0	18.8%, 0.0% 100.0% s s ot PF 11 2 10 1 1 1 2 2 10 1 1 1 6 1 1 1 6 1 1 1 2 2 5 2 0 2 1 0 4 1 11 35.0% 0.0%	Game: 20-67 3-16 3-16 6-8 118 1 14 3 12 6 6 0 4 1 13 0 5 3 2 4 4 1 13 0 5 3 2 4 4 1 1 3 1 5 6 8 1 1 1 1 1 1 3 1 1 1 1 1 1 1 1 1 1 1 1 1	29.9% 18.8% 75.0% 1 0 1 0 1 0 3 0 2 0 3 2 1 2 1 2 2 1 2 1 0 0 6 7 -7.0%	Min         Min           0         21           1         27           0         29           1         27           0         26           2         26           0         24           1         23           0         15           0         8           4         199           Deadball         Rebounds	
Vii 11 01 04 10 02 05 34 1st Offici Tecl Atte	-F6%:         2-16         12.5%         2-n2:           9777         2-3         9.00%         2-n2:           9777         2-3         9.00%         2-n2:           9787         2-3         9.00%         2-n2:           9787         2-3         9.00%         2-n2:           9787         2-3         9.00%         2-n2:           Player         Regan Magarity         Taylor Emery         Dara Mabrey           Kendyl Brooks         Rachel Camp         Trinity Baptiste           Alsha Sheppard         Shanjua Jones         Errinn Brooks           Team         Totals         2-0%         2-n2:           -16%         6-13         40%         2-n2:           9778         2-7         42.9%         2-n2:           9778         2-7         42.9%         2-n2:           9787         2-7         42.9%         2-n2:           98-19         0-04:         5-0         5-0           9787         2-7         42.9%         2-n2:           98-19         0-04:         5-0         5-0           9786         2-7         42.9%         2-n2:           8-19         9-00 <t< td=""><td>1-2 0-0 f f g g g g g g g g g g g g g g g o n e. \</td><td>41.2% 50.0% 0.0% Total FG-FGA 9-13 5-11 4-5 2-11 4-5 2-11 4-5 2-11 4-5 2-11 3-1-2 2-2 31-66 58.8% 0.0</td><td>3rd: 8-18 2-7 2-2 3-Ptr FG-FGA 0-2 3-6 2-3 2-11 0-0 0-0 1-8 0-0 0-0 3rd: 8-14 1-3 1-2 cch-None. southern vs</td><td>44.4%         28.6%           28.6%         100.0%           FT-FTA         0-0           1-2         2-2           0-0         0-0           5-6         0-0           0-0         5-6           0-0         0-0           8-10         \$7.1%           \$3.3%         \$0.0%           \$Virginia         \$1000</td><td>10         20         3           4th:         3-16         3-2           Rebounds         0ff Def Tr         2           0         10         1           0         10         1           0         10         1           0         1         1           0         1         1           0         1         1           0         1         1           0         1         2           13         38         5           4th:         7-20         0-0</td><td>18.8%, 0.0% 100.0% s s ot PF 11 2 10 1 1 1 2 2 10 1 1 1 6 1 1 1 6 1 1 1 2 2 5 2 0 2 1 0 4 1 11 35.0% 0.0%</td><td>Game: 20-67 3-16 3-16 6-8 118 1 14 3 12 6 6 0 4 1 13 0 5 3 2 4 4 1 13 0 5 3 2 4 4 1 1 3 1 5 6 8 1 1 1 1 1 1 3 1 1 1 1 1 1 1 1 1 1 1 1 1</td><td>29.9% 18.8% 75.0% 1 0 1 0 1 0 3 0 2 0 3 2 1 2 1 2 2 1 2 1 0 0 6 7 -7.0%</td><td>Min         Min           0         21           1         27           0         29           1         27           0         26           2         26           0         24           1         23           0         15           0         8           4         199           Deadball         Rebounds</td><td></td></t<>	1-2 0-0 f f g g g g g g g g g g g g g g g o n e. \	41.2% 50.0% 0.0% Total FG-FGA 9-13 5-11 4-5 2-11 4-5 2-11 4-5 2-11 4-5 2-11 3-1-2 2-2 31-66 58.8% 0.0	3rd: 8-18 2-7 2-2 3-Ptr FG-FGA 0-2 3-6 2-3 2-11 0-0 0-0 1-8 0-0 0-0 3rd: 8-14 1-3 1-2 cch-None. southern vs	44.4%         28.6%           28.6%         100.0%           FT-FTA         0-0           1-2         2-2           0-0         0-0           5-6         0-0           0-0         5-6           0-0         0-0           8-10         \$7.1%           \$3.3%         \$0.0%           \$Virginia         \$1000	10         20         3           4th:         3-16         3-2           Rebounds         0ff Def Tr         2           0         10         1           0         10         1           0         10         1           0         1         1           0         1         1           0         1         1           0         1         1           0         1         2           13         38         5           4th:         7-20         0-0	18.8%, 0.0% 100.0% s s ot PF 11 2 10 1 1 1 2 2 10 1 1 1 6 1 1 1 6 1 1 1 2 2 5 2 0 2 1 0 4 1 11 35.0% 0.0%	Game: 20-67 3-16 3-16 6-8 118 1 14 3 12 6 6 0 4 1 13 0 5 3 2 4 4 1 13 0 5 3 2 4 4 1 1 3 1 5 6 8 1 1 1 1 1 1 3 1 1 1 1 1 1 1 1 1 1 1 1 1	29.9% 18.8% 75.0% 1 0 1 0 1 0 3 0 2 0 3 2 1 2 1 2 2 1 2 1 0 0 6 7 -7.0%	Min         Min           0         21           1         27           0         29           1         27           0         26           2         26           0         24           1         23           0         15           0         8           4         199           Deadball         Rebounds	
Vii 11 01 02 05 34 1st Office Tecl Attec 201 Sco	-F6 %: 2-18         12.5%         2nd:           >PTF %: 2-4         5.00%         2nd:           Pright 2: 4-4         5.00%         2nd:           Pright 2: 4-4         5.00%         2nd:           Pight 2: 4-4         5.00%         2nd:           Pight 2: 5-4         5.00%         2nd:           Prink 2: 5-1         400%         2nd:	1-2 0-0 f g g g g g g g g g g	41.2% 50.0% 0.0% Total FG-FGA 9-13 5-11 4-5 2-11 4-5 2-11 2-5 4-8 2-9 1-2 2-2 31-66 58.8% 50.0% 0.0%	3rd: 8-18 2-7 2-2 3-Ptr FG-FGA 0-2 3-6 2-3 2-11 0-0 0-0 1-8 0-0 0-0 1-8 0-0 0-0 3rd: 8-16 1-3 1-2 xch-None. buthern vs	44.4%         28.6%           28.6%         100.0%           FT-FTA         0-0           102         2-2           0-0         0-0           50.0%         8-10           57.1%         33.3%           50.0%         50.0%	10         20         3           4th:         3-16         3-2           Rebounds         0ff Def Tr         2           0         10         1           0         10         1           0         10         1           0         1         1           0         1         1           0         1         1           0         1         1           0         1         2           13         38         5           4th:         7-20         0-0	18.8%, 0.0% 100.0% s s ot PF 11 2 10 1 1 1 2 2 10 1 1 1 6 1 1 1 6 1 1 1 2 2 5 2 0 2 1 0 4 1 11 35.0% 0.0%	Game: 20-67 3-16 3-16 6-8 118 1 14 3 12 6 6 0 4 1 13 0 5 3 2 4 4 1 13 0 5 3 2 4 4 1 1 3 1 5 6 8 1 1 1 1 1 1 3 1 1 1 1 1 1 1 1 1 1 1 1 1	29.9% 18.8% 75.0% 1 0 1 0 1 0 3 0 2 0 3 2 1 2 1 2 2 1 2 1 0 0 6 7 -7.0%	Min         Min           0         21           1         27           0         29           1         27           0         26           2         26           0         24           1         23           0         15           0         8           4         199           Deadball         Rebounds	

ØHokiesWBB

@HokiesWBB

📥 HokiesWBB

f hokiesports

#Hokies

19

### VT VIRGINIA TECH WOMEN'S BASKETBALL



**NO. 0 BAPTISTE** 



NO. 3 C. BROOKS



NO. 10 K. BROOKS



**NO. 20 BERRY** 



**NO.34 E. BROOKS** 



JENNIFER BROWN



**NO. 1 EMERY** 



**NO. 4 MABREY** 



**NO. 11 MAGARITY** 



NO. 23 CAMP



**KENNY BROOKS** 



**SHAWN POPPIE** 



**NO. 2 SHEPPARD** 



**NO. 5 JONES** 



**NO. 14 KINDER** 



NO. 25 JEAN



**BRITNEY ANDERSON** 

### **TV/RADIO CHART**