### LONGEST ACTIVE BOWL STREAK - 26 STRAIGHT = LONGEST ACTIVE RIVALRY STREAK - 15 STRAIGHT VS. UVA = 11 CONFERENCE TITLES - 4 ACC TITLES = HOME OF THE #LPD - 873.0 SACKS LEAD FBS SINCE 1996

## VIRGINIA TECH (3-2, 1-2 ACC) VS. RHODE ISLAND (1-4, 0-3 CAA)

9	OCTOBER 12 • 4:00 PM • BLACKSBURG, VA • LANE STADIUM (65,632) • ACC NETWORK
ш	Justin Fuente
Σ	Murray State (1999) Alma Mater Univ. of the South (1995)
A	28-17 (4th Season)
9	54-40 (8th Season) Overall Record
	0-0
	0-00-0

### HOKIES RETURN HOME TO FACE RAMS

 Virginia Tech returns to Lane Stadium for a nonconference contest vs. Rhode Island (10/12) in just the second-ever meeting between the two schools.

- (10/5), while URI registered a 31-28 win at Brown (10/5).
- The only previous contest between the two squads resulted in a 34-7 Tech win under head coach Bill Dooley.
- Tech owns an 8-1 record in non-conference games under Justin Fuente with that only loss coming in 2018 vs. Notre Dame (10/6/18).
- . The Hokies have won four of their last five games at Lane Stadium dating back to 2018.

• The Rams are 2-11 in non-conference road games under head coach Jim Fleming. Prior to URI's win last week, it also registered a 23-16 victory at Harvard (9/28/18).

(.923) vs. non-conference foes at Lane Stadium.

· VT's offense ranks second in the ACC on third down, converting 50.0% (37 of 74) tries, trailing only Wake Forest (54.4%). Tech's offense is third in the ACC with a 94.7 Red Zone scoring percentage.

North Carolina (10/19).

## SCORING STATS TO WATCH THIS WEEK

• The Hokies have won 26 straight contests when holding foes to 21 points or fewer dating back to 2015.

- Tech owns a 24-1 mark under Fuente when leading at halftime. VT led 28-7 after two quarters at Miami (10/5).
- Tech owns a 77-4 (.951) mark at Lane Stadium when holding foes to 17 points or less dating back to 2000. VT has permitted exactly 17 points in two of its 2019 wins.
- Rhode Island is 2-27 under Fleming when being held to 17 points or fewer.
- Tech is 19-3 when scoring 30+ points under Fuente. VT's 42-point performance at Miami (10/5) was the eighth 40-point game under his tenure in Blacksburg.

• The Rams are 0-33 under Fleming when permitting 30 points or more.

## A BIG WIN IN THE TURNOVER COLUMN

- Tech entered last week's contest at Miami (10/5) last in the ACC with a -8 turnover differential (3 takes/11 gives).
- VT responded by going +5 (5 takes/0 gives) at Miami (10/5), registering 21 points off turnovers. It marked the first time since the inception of Miami's "Turnover Chain" in 2017 that Miami hadn't forced a takeaway at home.

· Tech's five takeaways were the team's most since posting five in a 24-3 win at Florida State (9/3/18).

. The Miami game marked the first time this season that Tech didn't commit a turnover.

## **OB HENDON HOOKER WINS STARTING DEBUT**

• QB Hendon Hooker accounted for 260 yards of total offense (76 rushing/184 passing in his first career start at Miami (10/5).

 After completing only two collegiate passes prior to last week's • The Hokies are coming off a wild 42-35 win at Miami contest, Hooker threw three TDs and ran for another.

## S REGGIE FLOYD = TECH'S LONE SENIOR STARTER

· S Reggie Floyd was Tech's lone starter in the starting lineup last week at Miami (10/5). It marked his 30th career start for The #LPD. Floyd ranks third on the squad with 30 tackles (15 solo) and is tied for first on the team with four QB hurries.

### A TON OF TALENT ON THE #LPD

. LB Rayshard Ashby leads Tech with 46 tackles and fourth in the ACC. His 8.0 TFL in 2019 lead VT and are tied for first in the ACC. He posted a team-high 11 tackles and 2.0 TFL at Miami (10/5).

· Redshirt freshman LB Alan Tisdale enjoyed a coming out party at

Miami (10/5) with a career-high nine tackles, 0.5 TFL and a PBU. Dating back to the start of the 2000 season, Tech is 48-4 • CB Jermaine Waller enjoyed a career day at Miami (10/5) with two INTs, five tackles and half a sack. He's tied with teammate CB Caleb

Farley for the ACC lead with three INTs on the season.

· Farley owns three INTs in his last two games, including a pair at Miami (10/5), the second two-INT game of his career. He also is tied for the ACC lead with eight passes defensed.

## • Up next for the Hokies is a Homecoming contest vs. A TRIFECTA OF RUSHING OPTIONS FOR TECH

• RB Deshawn McClease leads Tech with 279 rushing vards. He registered his third career 100-yard rushing game vs. Duke (9/27). McClease's three-yard TD run was the decisive score in a 42-35 win at Miami (10/5).

Freshman RB Keshawn King produced a 54-yard run vs. Furman (9/14), Tech's longest rush of the season. King finished that contest with 119 rushing yards, his first career 100-yard effort. He ranks second on the squad with 210 rushing yards.

• QB Hendon Hooker led Tech with 76 rushing yards at Miami (10/5), including a 12-yard rushing score to open the scoring.

 Tech registered 153 net rushing yards at Miami (10/5). VT is now 22-6 (.786) under Fuente when producing 150+ net rush yards.

## **TIGHT END UNIVERSITY!**

• TEs Dalton Keene (5-73, 3 TDs) and James Mitchell (3-75, 1 rush TD) accounted for 148 yards of offense and four TDs at Miami (10/5). • Keene's three TD catches were a career high, while Mitchell's 75 receiving yards and a long catch of 67 yards were personal bests. Keene & Mitchell accounted for eight of VT's 10 catches last week.

## WELCOME TO #SACKSBURG

 The #LPD registered a season-high 7.0 sacks at Miami (10/5), the most in a game by the Hokies since registering 8.0 in a 37-16 win vs. Miami (10/20/16).

• Tech has already racked up 17.0 sacks through five games in 2019 after registered 24.0 during the entire 2018 campaign.

- DE Emmanuel Belmar and CB Chamarri Conner are tied for the team lead with 3.0 sacks apiece.
- Tech's 873.0 sacks are the most in the nation since 1996.

## SOLID O-LINE FOUNDATION FOR TECH

. The Hokies are building a solid foundation with a talented and youthful offensive line under the direction of Vance Vice.

Games Played ..... 1 Series ......Tech leads 1-0

Series Began ..... 10/11/1980

Away.....0-0 Last Meeting......Tech won 34-7 at VT (10/11/80)

Tech has started a pair of freshmen the past three games in C Bryan Hudson and RG Doug Nester.

LT Christian Darrisaw started 12 games as a true freshman a year ago & has opened all five games at that post for Tech in 2019.

Redshirt sophomores LG Lecitus Smith and RT Silas Dzansi are the "elder statesmen" of the group and have started every game in 2019.

 Junior C Zachariah Hoyt started at Boston College (8/31) but was injured in that contest.

· Waiting in the wings for 2020 is Brock Hoffman. The transfer from Coastal Carolina was not granted immediate eligiblity by the NCAA for this season. He owns 24 games of starting experience and will have two years of eligibility for the Hokies.

## **TECH OWNS DYNAMIC WR TARGETS**

 Virginia Tech owns seven players who own over 100 yards and at least one TD catch on the season, including five WRs.

· Former prep QB turned true freshman WR Tayvion Robinson leads Tech with 19 catches for 197 yards with one TD.

WR Tre' Turner ranks second on the squad with 12 catches for 138 yards with one TD catch. He also ran for a 29-yard TD vs. Furman (9/14). He did not play last week at Miami (10/5).

Former walk-on WR Kaleb Smith has started the past four games. He owns eight catches for 116 yards with one TD.

WR Hezekiah Grimsley has caught seven passes for 152 yards and a team-high two TD catches.

• WR Damon Hazelton returned to the lineup vs. Duke (9/27) after missing the season's first three games. He hauled in a 72-yard TD catch, tying as the longest catch of his career.

 Hazelton registered a key 29-yard catch on VT's game-winning TD drive at Miami (10/5). He owns 101 receiving yards in 2019.

## **BRADBURN CONTINUES BOOMING IT!**

P Oscar Bradburn leads the ACC and is tied for third in the nation with a 48.4-yard gross average. He had five punts of 50+ at Miami (10/5). His 13 50+ punts are tied for the ACC lead.

Bradburn owns the two longest punts in the ACC this season - 69 yards vs. ODU (9/7) and 66 yards vs. Furman (9/14).

- . The native Australian also owns 10 punts inside the 20 and only two touchbacks.
- Only Syracuse (45.5) owns a better net punting average than Virginia Tech (43.9).

WR Hezekiah Grimsley ranks eighth in the ACC with a 6.5-yard punt return average.

Z

SERIES

### FUENTE SUPERLATIVES

Justin Fuente	2019	At Tech	Career
at home	2-1	15-7	30-17
leading at halftime	2-0	24-1	44-5

### **INSIDE THE SERIES: VIRGINIA TECH VS. RHODE ISLAND**

• Justin Fuente is 3-0 against FCS opposition in his career at Virginia Tech. Earlier this season the Hokies defeated Furman 24-17 at Lane Stadium.

• Two of those wins; vs. Delaware (9/9/17) and vs. William & Mary (9/8/19) were against CAA opposition. Tech's margin of victory in those two contests was 36.0 points per game.

Games Played - in the ser	ies: 1	First Meeting: Nov.	13, 1953
Overall Record: 1-0	Home: 1-0	Away: 0-0	Neutral: 0-0

#### LAST 10 MEETINGS

Date	Ranked VT/Opp	Location	Score
Sat., Oct 11, 1980	NR/NR	Blacksburg, Va.	W, 34-7

ALL MEETINGS		
	Tech	Opponent
Total Points (Average)	34 (34)	7 (7)
Most Points Scored	34 (34)	7 (7)
Fewest Points Scored	34 (1980)	7 (1980)
Shutouts By	0 (-)	0 (-)
Largest Margin of Victory	27 (1980)	-
Smallest Margin of Victory	27 (1980)	-

### **CONNECTIONS: VIRGINIA TECH-RHODE ISLAND**

• Tech is 53-19-4 all-time against schools competing in the CAA.

• No Virginia Tech player hails from the Ocean State.

## GAMEDAY COACHING LOCATIONS SIDELINE

- Justin Fuente Head Coach
- Bud Foster Def. Coord./LBs
- Justin Hamiltion Safeties
- James Shibest Special Teams/Tight Ends
- Vance Vice Offensive Line
- Charley Wiles Defensive Line
- Jafar Williams Wide Receivers
- COACHING BOOTH
- Zohn Burden Head Coach
- Brad Cornelsen Off Coord./QBs
- Adam Lechtenberg Ast. Head Coach
- Brian Mitchell Cornerbacks

## WHAT'S INSIDE

- Head Coach Justin Fuente Page 3
- Bud Foster & the Lunch Pail Defense Page 4
- BeamerBall by the Numbers Page 7
- Depth Chart Page 9
- Hokies in the NFL Page 16
- Last Meeting Page 17
- Position Notes- Page 18
- 2019 Statistics Page 27
- 2019 Game Recaps Page 42

## **BROADCAST INFORMATION**

Television ACC Network
Play-by-Play Chris Cotter
Analyst Mark Herzlich
SidelineKelsey Riggs
Local Radio . Virginia Tech Sports Properties
Play-by-PlayJon Laaser
AnalystMike Burnop
Sideline Wes McElroy
Flagship 105.3 FM
DigitalHokie Sports & TuneIn
(VT feed; free on downloaded apps)

## 2019 SCHEDULE

DATE	OPP.	TIME	TV
Aug. 31	at Boston College*	L 38-25	ACCN
Sept. 7	Old Dominion	W 31-17	ESPNU
Sept. 14	Furman	W 24-17	ACCN
Sept. 27	Duke*	L, 10-45	ESPN
Oct. 5	at Miami*	W, 42-35	ESPN
Oct. 12	Rhode Island	4 PM	ACCN
Oct. 19	North Carolina*	3:30 PM	RSN
Nov. 2	at Notre Dame	TBA	NBC
Nov. 9	Wake Forest*	TBA	TBA
Nov. 16	at Georgia Tech*	TBA	TBA
Nov. 23	Pitt*	TBA	TBA
Nov. 29	Virginia* (Fri.)	TBA	TBA
*ACC Ga	ames		

## **2019 ACC STANDINGS**

COASTAL	Conf.	Overall
Virginia	2-0	4-1
North Carolina	2-1	3-3
Pitt	1-1	4-2
Duke	1-1	3-2
Virginia Tech	1-2	3-2
Miami	0-2	2-3
Georgia Tech	0-2	1-4
ATLANTIC	Conf.	Overall
ATLANTIC Clemson	<b>Conf.</b> 3-0	Overall 5-0
Clemson	3-0	5-0
Clemson Wake Forest	3-0 1-0	5-0 5-0
Clemson Wake Forest Florida State	3-0 1-0 2-1	5-0 5-0 3-2
Clemson Wake Forest Florida State Louisville	3-0 1-0 2-1 1-1	5-0 5-0 3-2 3-2
Clemson Wake Forest Florida State Louisville Boston College	3-0 1-0 2-1 1-1 1-2	5-0 5-0 3-2 3-2 3-3

# **Justin Fuente** HEAD COACH = 4TH SEASON

## THE **FUENTE** FILE

Coaching Experience: 19th season, 4th at Virginia Tech Head Coach: Record at Tech: Record at Memphis: 26-23 **Overall Record:** Hometown: **High School:** College: Playing Exp:

Family:

2001-03

8th season, 4th at Virginia Tech 28-17 54-40 Tulsa, Oklahoma Union (1995) Murray State (1999) Oklahoma (1996-97) Murray State (1998-99) Wife - Jenny Daughters - Cecilia, Caroline and Charlotte

Quarterbacks

## COACHING HISTORY

#### School Position Year 2016-19 Virginia Tech Head Coach 2012-15 Memphis Head Coach Co-Offensive Coordinator/ 2009-11 TCU Quarterbacks TCU 2007-08 Running Backs 2004-06 Illinois State Offensive Coordinator/ Quarterbacks

## **BOWL GAMES**/ **PLAYOFFS COACHED (11)**

Illinois State

2018	Military	Virginia Tech
2017	Camping World	Virginia Tech
2016	Belk	Virginia Tech
2015	Birmingham*	Memphis
2014	Miami Beach	Memphis
2011	Poinsettia*	TCU
2010	Rose	TCU
2009	Fiesta	TCU
2008	Poinsettia	TCU
2007	Texas	TCU
2006	FCS Playoffs	Illinois St.

\*Joined new team prior to bowl game

## MOST COACHING WINS AT VT

## THROUGH FIRST THREE SEASONS

Coach	Wins	Seasons
1. Justin Fuente	25	2016-18
2. B.C. Cubbage	21	1921-23
3. Charles Bernier	18	1917-19
Jimmy Sharpe	18	1974-76
5. Henry B. Redd	17	1932-34
Branch Bocock	17	1909-10, 1912
A.F. Gustafson	17	1926-28

## **2016 ACC COACH OF THE YEAR**

- The consensus 2016 ACC Coach of the Year, Fuente was also named the top first-year FBS head coach in the nation by the Football Writers Association of America, sharing that honor with USC's Clay Helton.
- Tech finished the 2016 season ranked No. 16 in both the AP Poll and the Coaches Poll, marking the highest final mark for the Hokies since 2010 (No. 16 AP, No. 15 Coaches).
- Virginia Tech, Penn State, Colorado, West Virginia and Western Michigan all finished in the AP Top 25 after getting zero votes in the AP Preseason Poll.
- Tech's 10 wins were the team's most since 2011 and the most ever by a first-year Virginia Tech head coach, surpassing the previous mark of nine wins by C.P. Miles in 1905.

· Fuente was named Virginia Tech's head coach on Nov. 29, 2015 after orchestrating a dramatic resurrection of the football fortunes at the University of Memphis.

@CoachFuente

- The Hokies are in their fourth season under Fuente, who has compiled a 28-17 record in Blacksburg.
- No other active ACC head coach can top Fuente's 25 wins in his first three seasons at an ACC school. The next-closest coach is Pitt's Pat Narduzzi (21).
- Since Fuente arrived in Blacksburg in 2016, the only ACC schools with more wins are Clemson (41) and Miami (26).
- Tech extended its streak of consecutive bowl appearances to 26 straight seasons in 2018 under Fuente, the longest active streak in the nation and third-longest streak all-time in NCAA history.
- The Hokies have won 15 consecutive Commonwealth Cup games over Virginia, giving Tech the longest active winning streak of any in-state FBS rivalry played annually.
- Tech's 15-game winning streak against Virginia ranks as the nation's third-longest active winning streak in a series pitting a pair of Power Five foes. Ohio State and Michigan both own 23 consecutive victories against Indiana.
- The Hokies have finished in the Top 25 twice in Fuente's three seasons at the helm in Blacksburg.
- Tech finished the 2016 season ranked No. 16 in both the AP Poll and the Coaches Poll and concluded the 2017 season at No. 24 in the AP Top 25 and No. 25 in the Coaches Poll
- The Hokies own a 17-3 mark under Fuente when scoring 30+ points and are 22-1 when leading at halftime.
- Fuente's reputation for exemplary work with the offense and quarterbacks was once again on display in 2018. Despite utilizing a third different primary starting QB for a third straight season, the Hokies threw 29 TD passes, just two shy of the single-season school record of 31 set in his debut campaign in Blacksburg in 2016.
- The Hokies have produced the top three passing seasons in school history since Fuente and offensive coordinator Brad Cornelsen arrived at Tech - 2016 (261.4 ypg), 2018 (253.8 ypg) and 2017 (239.5 ypg).
- Despite not entering the starting lineup until the season's third contest in 2018, QB Ryan Willis threw 24 TDs, a mark that tied as the second-best in school history.






- Tech's traditionally stout Lunch Pail Defense has also lived up to its reputation under Fuente and defensive coordinator Bud Foster. The Hokies have won 24 straight contests when holding foes to 21 points or fewer, including a 20-0 since Fuente's arrival in 2016.
- The #LPD finished the 2017 season fourth in the FBS in scoring defense (14.8 ppg) and posted an FBS-best three shutouts, while only Michigan (26.1%) held foes to a lower third-down conversion rate than VT (25.2).
- Virginia Tech has continued its special teams success under Fuente and special teams coordinator, James Shibest. The Hokies blocked a pair of punts that were recovered for TDs in 2018. Tech also ranked sixth among FBS squads in 2018, permitting 350 combined punt and kickoff return yards.



# **Bud Foster & The Lunch Pail Defense**

• On August 1, defensive coordinator Bud Foster announced that his 33rd season at Virginia Tech and his 24th campaign as defensive coordinator would be his last. Following the season he will continue to work as an ambassador for Virginia Tech Athletics, similar to Frank Beamer.

• "Virginia Tech has been home for 33 years and I'm grateful to continue doing what I love for one more season," Foster said. "I'll always be indebted to Coach Beamer for bringing me to Blacksburg back in 1987. Coach Fuente has been phenomenal to work with and I can't thank him enough for the way he has embraced our defensive philosophy and the many traditions of Virginia Tech football. It's been a great ride and it's not over yet. I've been blessed to work with so many outstanding individuals and have enjoyed the privilege of coaching some of the best players to ever wear a Hokies' uniform."




## THE **FOSTER** FILE

Experience:	39th season/33rd at Virginia Tech
Hometown:	Nokomis, III.
High School:	Nokomis (1977)
College:	Murray State (1981)
Playing Exp:	Murray State (1977-80)

## **COACHING HISTORY**

Year	School	Position
2016-19	Virginia Tech	Assoc. HC/DC/LBs
1996-15	Virginia Tech	Def. Coord./Inside LBs
1995	Virginia Tech	Co-Defensive Coordinator/
		Inside Linebackers
1994	Virginia Tech	Inside Linebackers/
		Special Teams
1993	Virginia Tech	Linebackers/Special Teams
1988-92	Virginia Tech	Outside Linebackers
1987	Virginia Tech	Inside Linebackers
1986	Murray State	Linebackers/Special Teams
1983-85	Murray State	Outside Linebackers
1981-82	Murray State	Graduate Assistant



## **SHUTOUTS DURING THE FOSTER ERA (34)**

Date	Score	Opponent	Date	Score	Opponent
9/23/89	23-0	Temple	9/28/02	30-0	at Western Michigan
11/4/89	18-0	Vanderbilt	9/6/03	43-0	James Madison
10/7/95	14-0	at Navy	9/11/04	63-0	Western Michigan
10/28/95	27-0	at West Virginia	10/16/04	62-0	Florida A&M
10/12/96	38-0	Temple	9/10/05	45-0	at Duke
9/27/97	50-0	Arkansas State	9/17/05	45-0	Ohio
11/1/97	37-0	UAB	9/2/06	38-0	Northeastern
9/12/98	37-0	at Clemson	9/16/06	36-0	Duke
10/8/98	17-0	at Boston College	11/11/06	23-0	Kent State
10/24/98	41-0	at UAB	11/25/06	17-0	Virginia
9/4/99	47-0	James Madison	9/25/10	19-0	at Boston College
10/16/99	62-0	Syracuse	11/26/11	38-0	at Virginia
9/16/00	49-0	Rutgers	9/22/12	37-0	Bowling Green
9/8/01	31-0	Western Michigan	9/17/16	49-0	Boston College
9/22/01	50-0	at Rutgers	9/9/17	27-0	Delaware
10/6/01	35-0	at West Virginia	9/23/17	38-0	Old Dominion
11/10/01	35-0	at Temple	11/24/17	10-0	at Virginia



Virginia Tech's 28-10 win over Texas in the 1995 Sugar Bowl propelled the program to new heights. Foster, then co-defensive coordinator with Rod Sharpless, helped lead a defense that held the Longhorns to 226 yards of total offense.



Foster won the 2006 Broyles Award, given annually to the top assistant coach in the country, and was a finalist on three other occasions (1999, 2001, 2005).

## HOKIES AMONG FBS DEFENSIVE LEADERS 1996 - PRESENT

Rank Category	No.
1st Sacks	
1st Sack Yards	5,947
2ndInterceptions	
1st Third-Down Pct	
1st Completion Pct	50.8
1stINT Pct	4.3
T-2nd INT Return TDs	47
3rd Passer Rating	108.0
3rd Takeaways	618
3rdScoring	
3rd TD/INT Ratio	0.82
4th Total Defense	311.8 урд
3rd Pass Defense	
7th Rush Defense	121.4 урд

#### **LUNCH PAIL DEFENSE** BY THE NUMBERS UNDER FOSTER

- 100-1 when holding foes to 10 points or fewer since 1996
- 71 defensive TDs since 1996
- 50 different Hokies have scored defensive TDs
- 45 players selected in NFL Draft
- 43 games with three or more INTs
- 34 shutouts since 1987
- 11 players drafted in first or second rounds
- 3 players earned Super Bowl rings LB Cornell Brown, S Pierson Prioleau, S Kam Chancellor
- 4 Pro Bowlers S Kam Chancellor, CB Brandon Flowers, CB Kyle Fuller and CB DeAngelo Hall



## LUNCH PAIL DEFENSE = TOUCHDOWNS **1987 - PRESENT**

#### 93 Total TDs scored by the defense

- 60 pass interceptions
- last Greg Stroman (24 yds) at Georgia Tech (11/11/17)
- 31 fumble returns last Ricky Walker (12 yds) vs. North Carolina (10/21/17)
- 2 fumble recoveries last Carl Bradley (in End Zone) at Rutgers (8/30/97)
- 11 total safeties by the defense last vs. East Carolina (9/24/16)

### **FBS SHUTOUT LEADERS** 2000 - PRESENT

1.	Alabama 27	7
2.	Virginia Tech 22	2
З.	Ohio State 15	5
	TCU 15	5
	LSU 15	5
6.	Boise State 13	3
	Oklahoma 13	3
8.	Florida State 12	2
	USC 12	2
	Texas 12	2
	Michigan 12	2
	Penn State 12	2



## VT 2019 VIRGINIA TECH FOOTBALL







## **NFL HOKIES** MENTORED BY FOSTER

• Virginia Tech has had 45 defensive players selected in the NFL Draft during Bud Foster's tenure.

• 21 defensive backs have been taken in the Draft since 1997, including Foster's four Pro Bowlers: Kam Chancellor, Brandon Flowers, Kyle Fuller and DeAngelo Hall.

• Since 1996, when Foster became sole defensive coordinator, Tech has had 11 players drafted in the first and second rounds:

S Torrian Gray – Minnesota (D2-19) DT John Engelberger – San Francisco (D2-04) CB Ike Charlton – Seattle (D2-21) CB DeAngelo Hall – Atlanta (D1-04) DB Jimmy Williams – Atlanta (D2-05) DE Darryl Tapp – Seattle (D2-31) DB Brandon Flowers – Kansas City (D2-04) DE Jason Worlds – Pittsburgh (D2-20) CB Kyle Fuller – Chicago (D1-14) LB Tremaine Edmunds – Buffalo (D1-16) S Terrell Edmunds – Pittsburgh (D1-28)

## The History of the Lunch Pail

• The famed Virginia Tech Lunch Pail has come to symbolize the blue-collar approach of the Hokies' defense under longtime defensive coordinate Bud Foster.

• In 1995, Foster served as co-defensive coordinator with Rod Sharpless, whose mother-in-law found the original Lunch Pail in Mercerville, New Jersey. The pail once belonged to a coal miner and after a record-setting defensive season, the Lunch Pail became an iconic part of Hokies' lore.

• The Pail travels wherever the Hokies go and its care is only entrusted to a defensive leader.

• Before the start of every season, a signed mission statement from the defense is placed in The Pail. Then every week, unit goals, team goals and keys to success are placed in The Pail, plus the turf from any road victories.

• Since 2007, The Pail has also contained the names of the 32 fallen Hokies taken in the April 16 tragedy.

• Darryl Tapp is the only player who has ever earned lifetime possession of an incarnation of The Pail from Foster.





## **BUD & CHARLEY** BACK FOR ONE MORE SEASON

• Virginia Tech's Bud Foster and defensive line coach Charley Wiles are two of the longest tenured active FBS assistants that have served in consecutive years at the same institution.

#### LONGEST TENURED FBS ASSISTANTS


- 1. \*Bud Foster (1987), Virginia Tech
- 2. Odell Haggins (1994), Florida State
- 3. Charley Wiles (1996), Virginia Tech Andy Hill (1996), Missouri Dale Pehrson (1996), Navy



# \*BeamerBall By The Numbers

• Even though the namesake is no longer the big whistle in Blacksburg, Virginia Tech's BeamerBall philosophy has not waned under fourth-year head coach Justin Fuente.

- There have been 150 non-offensive touchdowns and 145 blocked kicks by Virginia Tech since Frank Beamer's first season as head coach in 1987.
- Under Fuente, the Hokies have scored 10 non-offensive touchdowns three punt return touchdowns, two fumble return touchdowns, two interception return touchdowns, two blocked punt return touchdowns and one blocked field goal return touchdown.
- The Hokies have blocked more kicks over the last three seasons under Fuente (12) than the previous five seasons combined (9).



## THE 25 JERSEY

• Head coach Justin Fuente and the Hokies pay homage to Frank Beamer and Virginia Tech's legacy of excellence on special teams by selecting a special teams player of the week who will wear No. 25.

• With Coach Beamer's blessing, his retired No. 25 was worn by a player who exemplified the role special teams played during Virginia Tech's rise to national prominence.

## 2019 NO. 25 GAME BY GAME

**1987:** Jon Jeffries, 92-yd. kickoff return vs. Clemson; Don Stokes, recovered blocked punt in end zone vs. Syracuse; Randy Cockrell , 90-yd. interception return vs. Navy.

NON-OFFENSIVE TOUCHDOWNS SINCE 1987

**1988:** Don Stokes, recovered blocked punt in end zone vs. Southern Miss; Jock Jones, recovered blocked punt in end zone vs. West Virginia; Roger Brown, 55-yd. interception return vs. South Carolina; Leslie Bailey, 19-yd. interception return vs. South Carolina.

**1989:** Marcus Mickel, 90-yd. kickoff return vs. Clemson; Jock Jones, 55-yd. interception return vs. Tulane; Roger Brown, 55-yd. interception return vs. North Carolina State.

**1990:** The '90 season marked the first and only season to date during Beamer's tenure that Tech failed to score at least one TD on either defense or special teams.

**1991:** P.J. Preston, recovered fumble in end zone vs. Oklahoma; Ken Landrum, 18yd. blocked punt return vs. Cincinnati; Kirk Alexander, 95-yd. interception return vs. Cincinnati.

**1992:** Tyronne Drakeford, 40-yd. interception return vs. East Carolina; Tony Kennedy, 91-yd. kickoff return vs. Louisville; Ken Brown, 18-yd. interception return vs. Rutgers.

**1993:** William Ferrell, 7-yd. blocked punt return vs. Rutgers; DeWayne Knight, 23-yd. fumble return vs. Syracuse; Jeff Holland, 8-yd. fumble return vs. Virginia; Lawrence Lewis, 20-yd. fumble return vs. Indiana; Antonio Banks, 80-yd. blocked field goal return vs. Indiana.

**1994:** Torrian Gray, 66-yd. interception return vs. Boston College; Stacy Henley, 25-yd. blocked punt return vs. Temple; Lawrence Lewis, 60-yd. fumble return vs. East Carolina; Antonio Freeman, 80-yd. punt return vs. Pittsburgh.

**1995:** Jermaine Holmes, recovered blocked punt in end zone vs. Akron; Hank Coleman, 51yd. fumble return vs. Rutgers; Myron Newsome , 71-yd. interception return vs. Rutgers; Larry Green, 37-yd. interception return vs. West Virginia; Jim Baron, 46-yd. fumble return vs. Temple; J.C. Price, 19-yd. interception return vs. Temple; Antonio Banks, 65-yd. interception return vs. Virginia; Bryan Still, 60-yd. punt return vs. Texas; Jim Baron, 20-yd. fumble return vs. Texas.

**1996:** Cornelius White, 60-yd. blocked punt return vs. Syracuse; Keion Carpenter, 100-yd. interception return vs. Miami.

**1997:** Carl Bradley, recovered fumble in end zone vs. Rutgers; Pierson Prioleau, 43-yd. fumble return vs. Rutgers; Lorenzo Ferguson, 84-yd. interception return vs. Arkansas St.; Anthony Midget, 22-yd. fumble return vs. Pittsburgh.

1998: Keion Carpenter, 16-yd. interception return vs. Pittsburgh; Pierson Prioleau, 85-yd. interception return vs. Boston College; Marcus Gildersleeve, recovered blocked punt in end zone vs. UAB; Ricky Hall, 17-yd. blocked punt return vs. West Virginia; Ricky Hall, recovered blocked punt in end zone vs. Syracuse; Loren Johnson, 78-yd. fumble return vs. Syracuse; Ike Chartton, 26-yd. interception return vs. Rutgers; Jamel Smith, 98-yd. interception return vs. Rutgers; Anthony Midget, 27-yd. interception return vs. Alabama.

**1999:** Ike Charlton, 34-yd. interception return vs. Clemson; Corey Moore, 32-yd. fumble return vs. Clemson; Cory Bird, 26-yd. fumble return vs. Syracuse; Phillip Summers, 43-yd. interception return vs. Syracuse; Tee Butler, recovered fumble by punter in end zone vs. Syracuse; Ricky Hall, 64-yd. punt return vs. Miami; Larry Austin, 31-yd. interception return vs. Temple.

2000: Willie Pile, 11-yd. interception return vs. Akron; Cory Bird, 9-yd. blocked punt return vs. East Carolina; André Davis, 87-yd. punt return vs. East Carolina; André Davis, 71-yd. punt return vs. Boston College; André Davis, 76-yd. punt return vs. WVU; Nathaniel Adibi, 36-yd. fumble return vs. UCF.

**2001:** Channing Reed, 8-yd. fumble return vs. Rutgers; Kevin McCadam, 69-yd. interception return vs. UCF; André Davis, 55-yd. punt return vs. UCF; Jim Davis (de), 27 yd. interception return vs. West Virginia; Kevin McCadam, 9-yd. fumble return vs. Boston College; Ronyell Whitaker, 71-yd. blocked field goal return vs. Pittsburgh; Brandon Manning, 22-yd. blocked punt return vs. Miami.

2002: DeAngelo Hall, 69-yd. punt return vs. Arkansas State; DeAngelo Hall, 49-yd. interception return vs. Arkansas State; Jason Lallis, 59-yd. fumble return vs. Arkansas State; Alex Markogiannakis , 25-yd. fumble return vs. Western Michigan; DeAngelo Hall, 51-yd. punt return vs. Rutgers; Darryl Tapp, 11-yd. blocked punt return vs. Virginia; Willie Pile, 96-yd. interception return vs. Miami.

2003: Jason Lallis, 45-yd. interception return vs. UCF; Eric Green, 84-yd. interception return vs. UConn; Mike Imoh, 91-yd. kickoff return vs. UConn; Chris Clifton, 16-yd. blocked punt return vs. UConn; Jimmy Williams, 55-yd. interception return vs. Rutgers; DeAngelo Hall, 58-yd. punt return vs. Syracuse; Vincent Fuller, 50-yd. punt return vs. Syracuse; Vincent Fuller, 50-yd. fumble return vs. Miami; Eric Green, 51-yd. interception return vs. Miami; DeAngelo Hall, 52-yd. punt return vs. Cal.

**2004:** Jason Lallis, 28-yd. fumble return vs. Western Michigan; Brandon Flowers, 38-yd. interception return vs. Western Michigan; Vincent Fuller, 74-yd. blocked field goal return vs. West Virginia; Bl. Warren , 46-yd. interception return vs. Florida A&M; Roland Minor, 64-yd. interception return vs. Georgia Tech; Jimmy Williams, 34-yd. interception return vs. Maryland.

2005: Roland Minor, 23-yd. interception return vs. Duke; D.J. Parker, 78-yd. blocked field goal return vs. Georgia Tech; Xavier Adibi 25-yd. interception return vs. Georgia Tech; Chris Ellis, 29-yd. interception return vs. Georgia Tech; Vince Hall 15-yd. fumble return vs. Marshall; Vince Hall 13-yd. interception return vs. Boston College; James Anderson 39-yd. interception return vs. Louisville.

2006: Brenden Hill, 69-yd. interception return vs. North Carolina; Eddie Royal, 58-yd. punt return vs. Duke; Victor "Macho" Harris, 72-yd. interception return vs. Cincinnati;

#### \* Noun

1. The foundational coaching philosophy of legendary Virginia Tech head coach Frank Beamer; the belief that scoring points is a team effort that can be done in all three phases of the game – offense, defense and special teams.

..

## <sup>7</sup>2019 **VIRGINIA TECH** *FOOTBA*

Noland Burchette, 15-yd. fumble return vs. Kent State; Xavier Adibi , 35-yd. fumble return vs. Wake Forest.

2007: Victor "Macho" Harris, 17-yd. interception return vs. East Carolina; Brandon Flowers, 49-yd. interception return return vs. William & Mary; Eddie Royal, 60-yd. punt return vs. William & Mary; D.J. Parker, 32-yd. interception return vs. Clemson; Eddie Royal, 82-yd. punt return vs. Clemson; Victor "Macho" Harris, 100-yd. kickoff return vs. Clemson; Chris Ellis, 5-yd. interception return vs. Florida State; Xavier Adibi, 40-yd. interception return vs. Boston College; Justin Harper, 84-punt return vs. Kansas.

2008: Stephan Virgil, 30-yd. fumble return vs. East Carolina; Brett Warren, 36-yd. interception return vs. Boston College; Victor "Macho" Harris, 55-yd. interception return vs. Boston College; Victor "Macho" Harins, 23-yd. interception return vs. Duke; Orion Martin, 17-yd. fumble return vs. Boston College.

2009: Dyrell Roberts, 98-yd. kickoff return vs. Alabama; Jayron Hosley, 64-yd. punt return vs. Marshall; Matt Reidy, yd. blocked punt return vs. Miami; Rashad Carmichael 22-yd. interception return vs. Boston College.

2010: Rashad Carmichael, 68-yd. interception return vs. East Carolina; David Wilson, 92-yd. kickoff return vs. NC State; Jayron Hosley, 80-yd. punt return vs. Central Michigan; David Wilson, 90-yd. kickoff return vs. Georgia Tech; Jeron Gouveia-Winslow, 24-yd. interception return vs. Florida State.

**2011:** Kyle Fuller, recovered blocked punt in end zone vs. Appalachian State.

**2012:** Kyshoen Jarrett, 94-yd. punt return vs. Pittsburgh; Demitri Knowles, 93-yd. kickoff return vs. North Carolina.

2013: Detrick Bonner, 37-yd. interception return vs. Western Carolina; Derek Di Nardo 11-yd. blocked punt return vs. Marshall.

2014: Donovan Riley, 63-yd. interception return vs. Ohio State; Andrew Motupuaka 1 -yd. fumble return on kickoff vs. Western Michigan; Kendall Fuller, 47-yd. interception return vs. North Carolina; Bucky Hodges recovered blocked punt in end zone vs. Virginia; Greg Stroman, 12-yd. fumble return vs. Cincinnati.

2015: Andrew Motuapuaka 18-yd. interception return vs. Furman; Chuck Clark 20-yd. fumble return vs. Purdue; Anthony Shegog 15-yd blocked punt return vs. Purdue; Andrew Motuapuaka 34-yd. fumble return vs. Boston College

2016: Johnathan Galante and Terrell Edmunds, special teams safety vs. Liberty; Ken Ekanem and Tremaine Edmunds, defensive safety vs. East Carolina; Greg Stroman 87-yd. punt return vs. East Carolina; Adonis Alexander 75-yd. blocked FG return at Duke; Andrew Motuapuaka 70-yd. fumble return vs. Virginia.

2017: Greg Stroman 61-yd. punt return vs. Delaware; Ricky Walker 12-yd. fumble return vs. North Carolina, Reggie Floyd 69 -yd. interception return vs. North Carolina, Greg Stroman 91-yd. punt return vs. North Carolina; Greg Stroman 24-yd. INT return at Georgia Tech.

2018: Eric Kumah 3-yd. blocked punt return at Florida State; Jovonn Quillen 0-yd. blocked punt return vs. Virginia.

## **BLOCKED KICKS SINCE 1987**

#### 1987 (1 punt, 1 PAT, 1 FG)

Syracuse – punt\* (Jimmy Whitten) L East Carolina – PAT (na) L Cincinnati – FG (Roger Brown) W

#### 1988 (4 punts, 3 FGs)

1988 (4 punts, 3 FGs) at Clemson – punt (Jock Jones) L at Southern Miss – punt\* (Archie Hopkins) L West Virginia – punt\* (Archie Hopkins) L at Cincinnati – punt+ (Jock Jones) W at Louisville – FG (Immy Whitten) L at Florida State – FG (Roger Brown); FG+ (Roger Brown) L

**1989 (1 punt, 1 FG)** Tulane – punt+ (Archie Hopkins) W at NC State – FG (Jock Jones) W

**1990 (2 punts, 4 PATs, 1 FG)** at East Carolina – PAT (John Rivers) W South Carolina – PAT (John Rivers) L at Florida State – punt+ (Scott Jones) L West Virginia – FG+ (Bernard Basham) W at Temple – punt (Archie Hopkins) L NC State – PAT (Bernard Basham) W Virginia – PAT (Bernard Basham) W

**1991 (3 punts, 3 FGs)** James Madison – FG (Bernard Basham) W at Oklahoma – FG (Bernard Basham) L Cincinnati – punt+ (PJ. Preston); punt\* (Kirk Alexander) W Louisville – FG (John Rivers) W East Carolina – punt (Marcus McClung) L

**1992 (5 PATs, 1 FG)** James Madison – PAT (John Rivers); FG+ (Kirk Alexander) W at East Carolina – PAT (Bernard Basham) L West Virginia – PAT (Dernard Basham) L Miami – PAT (Bernard Basham) L Virginia - PAT (David Wimmer) L

#### 1993 (4 punts, 2 FGs)

at Miami – punt@ (Willie Wilkins) L Maryland – FG (George DelRicco) W Rutgers – punt" (Marcus McClung) W Syracuse – punt+ (William Ferrell) W at Virginia – punt# (Brandon Semones) W vs. Indiana – FG\* (Jeff Holland) W

#### 1994 (2 punts, 2 FGs)

Arkansas St. – FG (Cornell Brown) W Temple – punt\* (William Ferrell) W at Miami – punt# (Michael Williams) L Rutgers – FG (Michael Williams) W

1995 (4 punts, 3 PATs, 1 FG) BC – PAT (Waverly Jackson) L Cincinnati – FG (Jim Baron); PAT (Lawrence Lewis) L Miami – punt# (Angelo Harrison) W at Pittsburgh – punt+ (Angelo Harrison); punt# (Angelo Harrison) W Akron -- punt\* (Okesa Smith); PAT (Lawrence Lewis) W

**1996 (5 punts, 1 PAT)** at Akron – PAT (John Engelberger) W at BC – punt+ (Keion Carpenter) W at Syracuse – punt\* (Cornelius White) L Temple – punt (Keion Carpenter) W SW Louisiana – punt (Michael Stuewe); punt+ (Keion Carpenter) W **1997 (2 punts, 3 PATs, 2 FGs)** Arkansas St. – FG+ (Carl Bradley) W

at WVU – punt# (Phillip Summers) L Miami – PAT (Carl Bradley) W at Pittsburgh – PAT (Corey Moore); PAT (John Engelberger) L at Virginia – punt (Keion Carpenter); FG (John Engelberger) L

1998 (8 punts, 2 PATs, 2 FGs) East Carolina – FG+ (Corey Moore) W at Miami – PAT (John Engelberger) W Pittsburgh – FG (Corey Moore); punt# (Larry Austin) W at Boston College – punt (Keion Carpenter); punt+ (André Davis) W at UAB – punt\* (Larry Austin) W WVU – punt\* (Marcus Gildersleeve); PAT (John Engelberger) W at Syracuse – punt\* (Anthony Midget) L vs. Alabama – punt (Keion Carpenter); punt+ (Corey Moore) W

# **1999 (1 punt, 1 PAT)** at Rutgers – PAT^ (Carl Bradley) W at Pittsburgh – punt+ (André Davis) W

### 2000 (4 punts, 2 FGs, 2 PATs)

Akron – FG+ (Cory Bird) W at East Carolina – punt\* (Wayne Ward); FG (Larry Austin) W Rutgers – punt+ (Eric Green) W Temple – punt+ (Wayne Ward) W West Virginia – punt (Lee Suggs) PAT (Lamar Cobb) W Pittsburgh – PAT (David Pugh) W

2001 (5 punts, 2 FGs) W. Michigan – punt+ (Wayne Ward) W at Rutgers – punt@ (Eric Green) W UCF – punt@ (Brandon Manning) W at Pittsburgh – FG\* (Lamar Cobb) L at Virginia – punt (Wayne Ward) W Miami – FG# (David Pugh); punt\* (Eric Green) L

## 2002 (5 punts, 2 FGs) LSU – punt+ (Justin Hamilton); punt@ (Jason Lallis) W Marshall – FG+ (Team) W at Western Michigan – FG (Jeff King) W

Pittsburgh - punt+ (Nathaniel Adibi) L West Virginia – punt# (Ernest Wilford) L Virginia – punt\* (Justin Hamilton) W

# 2003 (1 punt, 3 FGs) UConn – punt\* (Nathaniel Adibi) W at Rutgers – FG (Jeff King) W Syracuse – FG (Vincent Fuller) W Miami – FG (Eric Green) W

2004 (1 punt, 3 FGs) W. Michigan – FG+ (Jim Davis); punt+ (Darryl Tapp) W West Virginia – FG\* (Jim Davis) W Virginia – FG (Jim Davis) W

2005 (2 FGs, 1 punt) Georgia Tech – FG\* (Jeff King) W North Carolina – FG+ (Darryl Tapp); punt+ (Macho Harris) W

## 2006 (3 punts, 2 FGs) Northeastern – punt+ (Cary Wade); FG (Kory Robertson) W at North Carolina – punt+ (Josh Morgan) W Cincinnati – punt@ (Josh Morgan) W at Miami – FG (Duane Brown) W

2007 (2 punts, 1 FG, 1 PAT)

at Duke – punt+ (Stephan Virgil) W at Virginia – punt# (Davon Morgan) W vs. Boston College (ACC) – FG (Duane Brown) PAT ^ (Duane Brown) W

# 2008 (2 PAT, 2 FGs, 1 punt) vs. East Carolina – PAT^ (John Graves) L Furman – FG (John Graves) W Georgia Tech – PAT (John Graves) W

at Nebraska – punt@ (Stephan Virgil) W at BC – FG# (Jason Worilds) L

**2009 (1 punt)** Miami – punt\* (Jacob Sykes) W

#### 2010 (2 PAT, 1 punt) vs. Boise State – punt (Davon Morgan) PAT (Andre Smith) L vs. Stanford - PAT (Andre Smith) L

2011 (1 punt) Appalachian State - punt\* (Tony Gregory) W

#### 2012 (1 punt) Austin Peay - punt+ (Tony Gregory) W

2013 (1 punt, 1 FG) Marshall – punt+ (Kyle Fuller) FG (Derrick Hopkins) W

## **2014 (1 FG, 1 PAT, 1 punt)** at Pitt – FG+ (Dadi Nicolas) L Miami – PAT (Dadi Nicolas) L Virginia - punt \* (C.J. Reavis) W

2015 (1 FG, 1 punt) at Purdue – punt \* (Terrell Edmunds) W Pitt – FG (Vinny Mihota) L

## **2016 (2 FG, 2 punts)** ECU – FG+ (Tim Settle)

punt+ (Cam Phillips) W at Syracuse – FG (Vinny Mihota) L at Duke – punt\* (Greg Stroman) W

## **2017 (1 FG, 5 punts)** at ECU – FG+ (Tim Settle) W

at Ecco - rG+ (Irm Settie) W at Boston College - punt# (Khali Ladler) W UNC - punt# (Deon Newsome) W Pitt - punt (Anthony Shegog) W Pitt - punt (Jovonn Quillen) W at Virginia - punt# (Jovonn Quillen) W

2018 (2 punts) at FSU – punt\* (Chris Cunningham) W vs. UVA – punt\* (Tré Turner) W

- recovered or returned for TD:
- + led to TD; @ - led to safety;
- # led to field goal;
   ^ led to a two-point defensive extra point

## NON-OFFENSIVE TD LEADERS

1. DeAngelo Hall 7 (5 PR/1 FR/1 IR)
2. Greg Stroman 6 (4 PR/1 FR/1 INT)
3. Macho Harris5 (4 IR/1 KOR)
4. Andrew Motuapuaka4 (1 IR/3 FR)
André Davis
6. Xavier Adibi
Ike Charlton 3 (2 IR/1 FR)
Ricky Hall3 (1 PR/1 BPR/1 RBP)
Jason Lallis 3 (2 FR/1 IR)
Eddie Royal3 (3 PR)

## **BLOCKED KICK LEADERS**

1. Bernard Basham 7 (3 FG/4 PAT)
2. Keion Carpenter
3. John Engelberger 5 (1 FG/4 PAT)
4. Eric Green 4 (3 Punts/1 FG)
Archie Hopkins4 (4 punts)
Corey Moore4 (2 FG, PAT, punt)
John Rivers 4 (3 PAT, FG)
Wayne Ward4 (4 punts)

## SPECIAL TEAMS SCORES

1987 - PRESENT

#### 61 Total TDs scored by special teams

#### • 23 punt returns

last Greg Stroman (91 yds) vs. North Carolina (10/21/17)

- 22 blocked punts last Jovonn Quillen (0 yds) vs. Virginia (11/23/18)
- 9 kickoff returns last Demitri Knowles (93 yds) at North Carolina (10/6/12)
- 5 blocked field goals last Adonis Alexander (75 yds) at Duke (11/5/16)
- 1 fumble recovery last Tee Butler (in End Zone) vs. Syracuse (10/16/99)
- 1 fumble return last Andrew Motuapuaka (on KO)
- vs. Western Michigan (9/27/14)
- 11 total safeties on special teams last vs. Liberty (9/3/16)

## UNOFFICIAL DEPTH CHART (AS OF 10/7/19)



## **OFFENSE**

		NOL	
Pos.	No.	Player	Yr., Ht., Wt., Hometown
WR	80	KALEB SMITH	r-Fr., 6-2, 207, Bumpass, Va.
	8	Phil Patterson	r-Jr., 6-2, 195, Virginia Beach, Va.
LT	77	CHRISTIAN DARRISAW	So., 6-5, 311, Upper Marlboro, Md.
	71	T.J. Jackson	r-Jr., 6-6, 359, Cumberland, Va.
LG	54	LECITUS SMITH	r-So., 6-3, 316, Fitzgerald, Ga.
	72	Jesse Hanson	Fr. , 6-5, 301, Blue Ridge, Va
с	61	Bryan Hudson	Fr., 6-4, 315, Georgetown, Ky.
	57	John Harris	r-Fr., 6-3, 303, Hoschton, Ga
RG	74	DOUG NESTER	Fr., 6-6, 315, Huntington, W.V.
	52	Austin Cannon	r-Jr., 6-2, 323, Mechanicsville, Va.
RT	60	SILAS DZANSI	r-So., 6-5, 325, Woodbridge, Va.
	95	Luke Tenuta	r-Fr., 6-7, 315, Crozet, Va.
TE	29	DALTON KEENE	Jr., 6-4, 251, Littleton, Colo.
OR	82	JAMES MITCHELL	So., 6-3, 252, Big Stone Gap, Va.
QB	2	HENDON HOOKER	r-So., 6-4, 228, Greensboro, N.C.
	5	Ryan Willis	r-Sr., 6-4, 220, Overland Park, Kan.
RB	33	DESHAWN McCLEASE	r-Jr., 5-9, 190, Chesapeake, Va.
OR	35	KESHAWN KING	Fr., 5-11, 182, Orange Park, Fla.
WR	6	HEZEKIAH GRIMSLEY	Jr., 6-0, 185, Williamsburg, Va.
	83	Tayvion Robinson	Fr., 5-10, 186, Virginia Beach, Va.
WR	11	TRÉ TURNER	So., 6-2, 190, Greensboro, N.C.
	14	Damon Hazelton	r-Jr., 6-2, 215, Baltimore, Md.

## | DEFENSE

Pos.	No.	Player	Yr., Ht., Wt., Hometown
LDE	45	TYJUAN GARBUTT	r-So., 6-1, 238, Fredericksburg, Va.
	46	Eli Adams	r-Fr., 5-11, 240, Rock Hill, S.C.
OR	90	Jaevon Becton	r-Fr., 6-4, 255, Virginia Beach, Va.
DT	36	DASHAWN CRAWFORD	Jr., 6-0, 290, Bay Springs, Miss.
	98	Rob Porcher	r-So., 6-1, 275, Orlando, Fla.
NT	5	JARROD HEWITT	r-Jr., 6-1, 288, Venice, Fla.
	96	Norell Pollard	Fr., 6-0, 265, Apopka, Fla.Md.
OR	93	Mario Kendricks	Fr., 6-0, 293, Kissimmee, Fla.
RDE	8	EMMANUEL BELMAR	r-Jr., 6-2, 245, Suwanee, Ga.
	41	Jaylen Griffin	r-So., 6-1, 260, Rome, Ga.
MLB	23	RAYSHARD ASHBY	Jr., 5-10, 237, Chesterfield, Va.
	4	Dax Hollifield	So., 6-1, 232, Shelby, N.C.
OR	44	Dylan Rivers	Jr., 6-1, 237, Sherando, Va.
OLB	4	DAX HOLLIFIELD	So., 6-1, 232, Shelby, N.C.
OR	34	ALAN TISDALE	r-Fr., 6-3, 220, Greensboro, N.C.
FS	17	DIVINE DEABLO	r-Jr., 6-3, 223, Winston-Salem, N.C.
	18	Tyree Rodgers	r-Jr., 6-1, 180, Camden, N.J.
ROVER	2 1	REGGIE FLOYD	Sr., 6-0, 222, Manassas, Va.
	7	Devon Hunter	r-So., 6-0, 227, Chesapeake, Va.
NICKEL	22	CHAMARRI CONNER	So., 6-0, 211, Jacksonville, Fla.
	9	Khalil Ladler	r-Jr., 5-11, 190, Stone Mountain, Ga.
LCB	28	JERMAINE WALLER	So., 6-1, 180, Washington, D.C.
	26	Jovonn Quillen	Sr., 6-0, 188, Hampton, Va.
RCB	3	CALEB FARLEY	r-So., 6-2, 207, Hickory, N.C.
	27	Armani Chatman	r-Fr., 5-11, 195, Virginia Beach, Va.

## SPECIALISTS

Pos.	No.	Player	Yr., Ht., Wt., Hometown	LS	97	OSCAR SHADLEY	So., 6-0, 246, Naples, Fla.
к	93	BRIAN JOHNSON	r-Jr., 6-1, 191, Washington, D.C.		64	Sam DeLuke	r-Fr., 5-10, 223, Wake Forest, N.C.
	96	Parker Romo	Jr., 5-11, 170, Peachtree, Ga.				
				KR	35	KESHAWN KING	Fr., 5-11, 182, Orange Park, Fla.
Р	91	OSCAR BRADBURN	Jr., 6-1, 221, Sydney, Australia		24	Terius Wheatley	r-Fr., 6-0, 197, Ann Arbor, Mich.
	96	Parker Romo	Jr., 5-11, 170, Peachtree, Ga.		83	Tayvion Robinson	Fr., 5-10, 186, Virginia Beach, Va.
ко	96	JOHN PARKER ROMO	Jr., 5-11, 170, Peachtree, Ga.	PR	6	HEZEKIAH GRIMSLEY	Jr., 6-0, 185, Williamsburg, Va.
	93	Brian Johnson	r-Jr., 6-1, 191, Washington, D.C.		83	Tayvion Robinson	Fr., 5-10, 186, Virginia Beach, Va.
н	91	OSCAR BRADBURN	Jr., 6-1, 221, Sydney, Australia				

g

## 2019 VIRGINIA TECH ROSTERS Numerical

## **ALPHABETICAL**

<u>ALFI</u>	IABETICAL		NUI	MERICAL							
No.	Name	Pos.		Name	vi	Pos.	Ht.	Wt.	CI.	Hometown	High School/Last School
46	Eli Adams	DL	1	Reggie Floyd	3	DB	6' 0"	222	Sr.	Manassas, Va.	Stonewall Jackson
92	Mark Applegate	K	2	Hendon Hooker	-	QB	6' 4"	228	r-So.	Greensboro, N.C.	Dudley
15	Keshon Artis	LB	2	Jeremy Webb	-	DB	6' 4"	205	r-Jr.	East Mims Fla.	Stevenson/ASA College
23	Rayshard Ashby	LB	3	Braxton Burmeister	-	QB	6'1"	210	R-So.	La Jolla, Calif.	La Jolla Country Day/Orego
97	Keondré Banks	WR	3	Caleb Farley	1	DB	6'2"	207	r-So.	Maiden, N.C.	Maiden
38	Amaré Barno	LB	4	Dax Hollifield	1 -	LB QB	6'1" 6'4"	232	So.	Shelby, N.C.	Shelby Solaria Academy
43	Cole Beck	RB	4 5	Quincy Patterson II	- 2	DL	6' 4" 6' 1"	245	r-Fr.	Chicago, III.	Solorio Academy Venice
90	Jaevon Becton	DL		Jarrod Hewitt	2			288	r-Jr. r-Sr.	Venice, Fla.	
46	Malik Bell	RB	5	Ryan Willis	2	QB WR	6' 4" c' 0"	220		Overland Park, Kan.	
8	Emmanuel Belmar	DL	6	Hezekiah Grimsley	-		6' 0'' 6' 3"	185	Jr.	Williamsburg, Va.	Lafayette
42	Cole Blaker	TE	6	Trevor Jackson Devon Hunter		QB	6'0"	187	Fr. r-So.	Leesburg, Va. Chesapeake, Va.	Riverside
88	Elijah Bowick	WR	7 8	Emmanuel Belmar	1 2	DB DL	6'2"	227 245	r-30. r-Jr.	Suwanee, Ga.	Indian River Collins Hill
34	Tink Boyd	WR	8	Phil Patterson	2	WR	6'2"	195	r-Jr.	Virginia Beach, Va.	Bayside
91	Oscar Bradburn	P	9	Khalil Ladler	2	DB	5'11"	190	r-Jr.	Stone Mountain, Ga.	-
90	Sam Brooks	TE	9	Luke Bussel	-	QB	6'1"	210	Fr.	Chesapeake, Va.	Greenbrier Christian/Fork Unio
53	Aiden Brown	DL	9 11	Tré Turner	1	WR	6' 2"	190	So.	Greensboro, N.C.	Northwest Guilford
3	Braxton Burmeister		12	Knox Kadum	-	QB	6' 3"	185	50. Fr.	Rome, Ga.	Rome
9	Luke Bussel	QB	12	Nadir Thompson	-	DB	5' 10"	188	r-Fr.	Rocky Mount, N.C.	Southern Nash
52	Austin Cannon	OL	13	Zion Debose	1	DL	6'1"	246	r-So.	Salisbury, N.C.	North Rowan
27	Armani Chatman	DB	13	Jalen Holston	2	RB	5'11"	240	Jr.	Stockbridge, Ga.	Stockbridge
22	Chamarri Conner	DB	14	Damon Hazelton	2	WR	5 TT 6' 2"	210	ır. r-Jr.	Baltimore, Md.	Franklin/Ball State
36	DaShawn Crawford		14	Keshon Artis	1	LB	6'0"	215	So.	Chesapeake, Va.	Oscar Smith
58	Walker Culver	OL		Darryle Simmons	-	WR	6' 2"	233 212	so. r-Fr.	Philadelphia, Pa.	St. Joe's Prep
92	Jaden Cunningham	DL	16 17	Divine Deablo	- 3	DB	6' 3"	223	r-Fr.	Winston-Salem, N.C.	
77	Christian Darrisaw	OL	18	Tyree Rodgers	2	DB	6'1"	180	r-Jr.	Camden, N.J.	Camden Catholic
17	Divine Deablo	DB	19	J.R. Walker	-	DB	6' 0"	207	Fr.	Clayton, N.C.	
13	Zion Debose	DL	20	Ny'Quee Hawkins	-	DB	6'0"	195	Fr.	Orange, N.J.	Clayton Orange
89	Drake Deluliis	TE	20	Chamarri Conner	1	DB	6'0"	211	So.	Jacksonville, Fla.	Trinity Christian Academy
64	Sam DeLuke	LS	22	Rayshard Ashby	1	LB	5'10"	237	зо. Jr.	Chesterfield, Va.	L.C. Bird
94	Conner Dusenbury	WR	23 24	Terius Wheatley	1	RB	5 TU 6' 0"	190	r-So.	Ann Arbor, Mich.	Pioneer/Fork Union
60	Silas Dzansi	OL	24	Jovonn Quillen	3	DB	6'0"	188	Sr.	Hampton, Va.	Hampton
41	Ty Eller	TE	20	Armani Chatman	-	DB	5'11"	195	r-Fr.	Virginia Beach, Va.	Bishop Sullivan Catholic
44	J'Wan Evans	RB	28	Jermaine Waller	1	DB	6'1"	180	So.	Washington, D.C.	Avalon School
3	Caleb Farley	DB	20	Dalton Keene	2	TE	6'4"	251	З0. Jr.	Littleton, Colo.	Chatfield
47	Dean Ferguson	LB	29	Ishmiel Seisay	2 1	DB	5'9"	198	r-Sr.	Springfield, Va.	St. Stephen's & St. Agnes
1	Reggie Floyd	DB	30	Tyler Matheny	2	DB	5 <del>5</del> 6'1"	202	r-Sr.	Fairfax, Va.	Lake Braddock
91	Josh Fuga	DL	30	Caleb Steward	_	RB	5'11"	210	r-Fr.	Jacksonville, Fla.	Ed White
86	Nick Gallo	TE	31	Nasir Peoples	-	DB	6'0''	195	r-Fr.	Abington, Pa.	Archbishop Wood
45	TyJuan Garbutt	DL	32	Hunter Green	_	DB	6'1"	190	r-Fr.	Knoxville, Tenn.	Webb School
39	Tahj Gary	RB	33	Deshawn McClease	2	RB	5'9"	190	r-Jr.	Chesapeake, Va.	Oscar Smith
32	Hunter Green	DB	34	Tink Boyd	-	WR	5'10"	180	r-Fr.	Chesterfield, Va.	Trinity
41	Jaylen Griffin	DL	34	Alan Tisdale	-	LB	6' 3"	220	r-Fr.	Greensboro, N.C.	Page
48 C	Daniel Griffith Hezekiah Grimsley	LB	35	Matt Johnson	-	LB	6' 0"	210	Fr.	Glen Allen, Va.	Deep Run
6	•	WR	35	Keshawn King	-	RB	5'11"	182	Fr.	Orange Park, Fla.	Oakleaf
72	Jesse Hanson	OL	36	DaShawn Crawford	-	DL	6'0"	290	Jr.	Bay Springs, Miss.	Bay Springs/Jones County J
57	John Harris	OL	37	Brion Murray	-	DB	5'10"	190	So.	Milford, Del.	Milford/Coffeyville CC
20	Ny'Quee Hawkins	DB WR	37	Carter Rivenburg	-	RB	6' 0"	200	Fr.	Swoope, Va.	Buffalo Gap
14	Damon Hazelton		38	Amaré Barno	-	LB	6' 6"	235	Jr.	Blythewood, S.C.	Westwood/Butler CC
5 76	Jarrod Hewitt Brock Hoffman	DL OL	38	Nashun Overton	-	RB	5' 6"	157	Fr.	Suffolk, Va.	Indian River/St. Andrew's Universit
76 ⊿			39	Tahj Gary	-	RB	5'8"	221	Fr.	Atlanta, Ga.	Woodward Academy
4	Dax Hollifield	LB RB	40	Ben Skinner	-	LB	6'1"	215	Fr.	Spotsylvania, Va.	Riverbend
13	Jalen Holston Hendon Hooker	QB	40	Travis Williams	-	WR	6' 3"	212	r-Fr.	Lorton, Va.	Hayfield
2		OL	41	Ty Eller	-	TE	6' 2"	223	Jr.	Newton, N.C.	Newton-Convover/UNC Pembro
75 61	Zachariah Hoyt	OL	41	Jaylen Griffin	_	DL	6'1"	260	r-So.	Rome, Ga.	Rome
61 7	Bryan Hudson	DB	42	Cole Blaker	-	TE	6' 3"	250	r-So.	Narrows, Va.	Narrows
7 71	Devon Hunter	OL	43	Cole Black	_	RB	6'1"	202	r-Fr.	Blacksburg, Va.	Blacksburg
71 6	T.J. Jackson		43	Michael Peterson	_	CB	6'1"	215	Fr.	Fort Mill, S.C.	Nation Ford
6	Trevor Jackson	QB	44	J'Wan Evans	_	RB	5'10"	180	Fr.	Philadelphia, Pa.	East Rock
93 25	Brian Johnson	K	44	Dylan Rivers	2	LB	6'1"	237	Jr.	Stephens City, Va.	Sherando
35	Matt Johnson	LB	45	TyJuan Garbutt	1	DL	6'1"	238	r-So.	Fredericksburg, Va.	Riverbend
12	Knox Kadum	QB	45	Jacob Van Landingham	-	WR	5'11"	203	r-50. r-Fr.	Franklin, Tenn.	Page
49 50	William Kakavitsas	WR	45	Eli Adams	-	DL	5'11"	203	r-Fr.	Rock Hill, S.C.	South Pointe
56	Joe Kane	OL	46	Malik Bell	-	RB	5 TT 6'0"	240	r-Fr.	Mineral, Va.	Louisa
51	Gene Kastleburg	OL	40	Dean Ferguson	-	LB	6' 2"	230	Fr.	Sterling, Va.	Potomac Falls
29	Dalton Keene Mario Kendricks	TE	47	John Ransom	-	WR	5'11"	220 177	Fr.	Chesapeake, Va.	Bishop Sullivan Catholic
00		DL	-+/			11 44	<b>U</b> I I	111	1.1.	Unesapeare, Va.	Dishop Sunivari Catholic
93 35	Keshawn King	RB	48	Daniel Griffith	2	LB	6' 0"	232	r-Jr.	Chesapeake, Va.	Nansemond-Suffolk Acaden

9	Khalil Ladler	DB	48	Nikia Peerman	-	WR	6' 3"	176	Fr.	Gladys, Va.	William Campbell
30	Tyler Matheny	DB	40	William Kakavitsas	-	WR	6'1"	175	Fr.	Charlotte, N.C.	Providence
50	Tré Maxwell	LB	50	Tré Maxwell	-	LB	6'0"	205	Fr.	Centreville, Va.	Centreville
33	Deshawn McClease	RB	50	Will Pritchard	-	OL	6' 2"	301	Fr.	Moseley, Va.	Manchester
66	Louis Mihota	OL	51	Gene Kastleburg	_	OL	6' 0''	308	r-So.	Richmond, Va.	Benedictine College Prep
82	James Mitchell	TE	52	Austin Cannon	2	OL	6' 2"	323	r-Jr.	Mechanicsville, Va.	Atlee/Fork Union
37	Brion Murray	DB	53	Aiden Brown	-	DL	6'2"	290	r-So.	Silver Spring, Md.	Bullis School
74	Doug Nester	OL	54	Lecitus Smith	1	OL	6' 3''	316	r-So.	Fitzgerald, Ga.	Fitzgerald
38	Nashun Overton	RB	56	Joe Kane	-	OL	6' 2"	301	r-Fr.	Wake Forest, N.C.	Heritage
8	Phil Patterson	WR	57	John Harris	-	OL	6' 3''	303	r-Fr.	Hoschton, Ga.	Mill Creek
4	Quincy Patterson II	QB	58	Walker Culver	-	OL	6'4''	300	r-Fr.	Soddy-Daisy, Tenn.	Baylor School
85	Jaden Payoute	WR	60	Silas Dzansi	1	OL	6' 5"	325	r-So.	Woodbridge, Va.	C.D. Hylton/Fork Union
48	Nikia Peerman	WR	61	Bryan Hudson	-	OL	6'4"	315	Fr.	Georgetown, Ky.	Scott County
31	Nasir Peoples	DB	62	Gabe Sesco	_	OL	6' 6"	265	Fr.	Bluefield, Va.	Graham
43	Michael Peterson	CB	64	Sam DeLuke	-	LS	5'10"	203	r-Fr.	Wake Forest, N.C.	Wake Forest
99	Maxx Philpott	DL	66	Louis Mihota	_	OL	6' 2"	282	r-Fr.	Fredericksburg, Va.	Massaponax
87	Jacoby Pinckney	WR	71	T.J. Jackson	_	OL	6'6"	359	r-Jr.	Cumberland, Va.	Cumberland County
96	Norell Pollard	DL	72	Jesse Hanson	_	OL	6' 5"	301	Fr.	Blue Ridge, Va.	Lord Botetourt
90 99	Justin Pollock	LS	74	Doug Nester	_	OL	6'6"	315	Fr.	Huntington, W.Va.	Spring Valley
98	Rob Porcher	DL	75	Zachariah Hoyt	2	OL	6'5"	305	r-Jr.	Salem, Va.	Salem
50	Will Pritchard	OL	76	Brock Hoffman	-	OL	6'3"	316	Jr.	Statesville, N.C.	Statesville
98	Caleb Quick	K	77	Christian Darrisaw	1	OL	6'5"	311	So.		Riverdale Baptist/Fork Union
26	Jovonn Quillen	DB	79	Tyrell Smith	3	OL	6'3"	308	50. r-Sr.	North Brunswick, N.J.	Don Bosco Prep/Cushing Academy
47	John Ransom	WR	80	Kaleb Smith	-	WR	6'2"	207	r-5r.		Louisa County
37		RB	82	James Mitchell	-	TE	6'2"	207	So.	Bumpass, Va. Big Stone Gap, Va.	Union
44	Carter Rivenburg Dylan Rivers	LB	o∠ 83	Tayvion Robinson	-	WR	5'10"	186	50. Fr.	Virginia Beach, Va.	Cox
83	Tayvion Robinson	WR	85	•	-	WR	6'1"	206	Fr.	•	L.C. Bird
18	Tyree Rodgers	DB	85	Jaden Payoute CJ Scott	-	LS	5'10"		Fr.	Chesterfield, Va. Virginia Beach, Va.	Bishop Sullivan Catholic
96	John Parker Romo	K	86	Nick Gallo	-	TE	5 10 6'4"	240 242	Fr.	Richboro, Pa.	Council Rock South
90 85	CJ Scott	LS	87	Jacoby Pinckney	-	WR	6'1"	242	Fr.		Dorman
29	Ishmiel Seisay	DB	88		-	WR	6'1"		Fr.	Spartanburg, S.C.	
29 62	Gabe Sesco	OL	89	Elijah Bowick Drake Deluliis	-	TE	6'5"	216 250	гг. r-So.	Charlotte, N.C.	Myers Park Providence
97	Oscar Shadley	LS	90		-	DL	6'5' 6'4''	250 255	r-50. r-Fr.	Charlotte, N.C.	Ocean Lakes
	•	WR	90 90	Jaevon Becton Sam Brooks	-	TE	6'4 6'2"			Virginia Beach, Va.	
16 94	Darryle Simmons Nigel Simmons		90 91	Oscar Bradburn	- 2	P	6'1"	210 221	Fr.	Rockville, Va.	Goochland
	Ben Skinner	DL			-	DL	6'2"		Jr.	Sydney, Australia	Sydney Secondary College
40		LB	91	Josh Fuga	-	K		308	Fr.	Woodbridge, Va.	Freedom
80 54	Kaleb Smith Lecitus Smith	WR	92 92	Mark Applegate Jaden Cunningham	2	DL	5' 11" 6' 2"	155 306	Fr. Jr.	Fairfax, Va.	Oakton Martin Luther King (Hutebiaan CC
		OL	92 93	Brian Johnson	-	K				Lithonia, Ga.	Martin Luther King/Hutchison CC
79	Tyrell Smith	OL			-	DL	6' 1" 6' 0"	191	r-Jr.	Washington, D.C.	Gonzaga
30 95	Caleb Steward Luke Tenuta	RB OL	93 94	Mario Kendricks	2	WR	6'0"	293	Fr. Fr.	Kissimmee, Fla.	Osceola James River
				Conner Dusenbury	-			175		Richmond, Va.	
12	Nadir Thompson	DB	94	Nigel Simmons		DL	6' 2"	231	r-Fr.	Newport News, Va.	Heritage
34	Alan Tisdale	LB	95	Luke Tenuta	-	OL	6'7"	315	r-Fr.	Crozet, Va.	Western Albemarle
11	Tré Turner Jacob Van Landingham	WR	96	John Parker Romo	-	K	5'11" c'0"	170	Jr.	Peachtree City, Ga.	McIntosh/Tulsa
45	-		96	Norell Pollard	-	DL	6'0"	265	Fr.	Apopka, Fla.	Wekiva
19	J.R. Walker	DB	97	Keondré Banks	-	WR	5'11"	185	So.	Raleigh, N.C.	Roanoke Rapids/Tusculum
28	Jermaine Waller	DB	97	Oscar Shadley	1	LS	6' 0"	246	So.	Naples, Fla,	Golden Gate
2	Jeremy Webb	DB	98	Rob Porcher	1	DL	6'1"	275	r-So.	Orlando, Fla.	Dr. Phillips
24	Terius Wheatley	RB	98	Caleb Quick	-	K	6'1" c'0"	180	r-Fr.	Westfield, Ind.	Guerin Catholic
40	Travis Williams	WR	99	Maxx Philpott	-	DL	6' 0"	297	Fr.	Salem, Va.	Glenvar
5	Ryan Willis	QB	99	Justin Pollock	-	LS	6' 2"	235	Fr.	Amelia County, Va.	Amelia County

## PRONUNCIATIONS

RAYSHARD AshbyRAY-shard	н
JAEVON Becton JAY-vahn	N
Elijah BOWICK BO-wick	JA
CHAMARRI Connerchuh-MAR-ee	Da
Zion <b>DEBOSE</b> duh-BOZE	D
Drake <b>DEIULIIS</b> DUEL-ee-is	K
Silas DZANSIJAN-zee	LC
Caleb FARLEY FAR-lee	В
Josh FUGAFOO-guh	Ja
TyJuan GARBUTTGAR-bit	Ja

HEZEKIAH Grimsley hez-uh-KY-uh
NY'QUEE Hawkins nye-KEY
JARROD Hewitt Jared
Dax HOLLIFIELD HOLLY-field
DEVON Hunter DEVIN
KHALIL Ladlerkuh-LEEL
LOUIS MIHOTA Looie muh-HOE-tuh
BRION MurrayBREE-on
Jaden PAYOUTEPAY-oot
Jacoby <b>PINCKNEY</b> PINK-knee

Rob <b>PORCHER</b> poor-SHAY
JOVONN Quillen joe-VAHN
TAYVION Robinson TAY-vee-on
Oscar SHADLEY SHAD-lee
LECITUS Smith leh-SEE-tis
TYRELL Smithtuh-RELL
Luke TENUTAten-OO-ta
TERIUS WheatleyTEH-ree-is

## ACTIVE STARTS CHART

	<u>2019</u>	<u>Streak</u>	Career
Adams, E. (DL)	1	-	1
Ashby, R. (LB)	5	9	16
Becton, J (DE)	1	-	1
Belmar, E. (DE)	5	9	16
Bradburn (P/H)	5	31	31
Crawford, D. (DL)	5	5	5
Conner, C. (DB)	5	5	5
Darrisaw, C. (OL)	5	15	17
Deablo, D. (DB)	5	13	16
Dzansi, S. (OL)	5	8	9
Farley, C. (DB)	5	5	17
Floyd, R. (DB)	5	9	28
Garbutt, T. (DL)	3	2	8
Grimsley, H. (WR)	-	-	6
Hazelton, D. (WR)	1	1	10
Harris, J. (OL)	1	-	1
Hewitt, J. (DL)	5	8	15
Hollifield, D. (LB)	5	8	11
Holston, J. (RB)	-	-	2
Hooker, H. (QB)	1	1	1
Hoyt, Z. (OL)	1	-	10
Hudson, B. (OL)	2	2	2
Jackson, T.J. (WR)	1	-	1
Johnson, B. (K)	5	18	20
Keene, D. (TE)	5	30	30
King, K. (RB)	1	-	1
Ladler, K. (DB)	-	-	13
McClease, D. (RB)	4	2	7
Mitchell, J. (TE)	3	-	4
Nester, D. (OL)	4	4	4
Quillen, J. (DB)	1	-	3
Rivers, D. (LB)	-	-	7
Robinson, T. (WR)	2	-	2
Rodgers, T. (DB)	-	-	3
Shadley, O. (LS)	5	18	18
Smith, L. (OL)	5	6	9
Smith, K. (WR)	4	4	4
Turner, T. (WR)	4	-	9
Waller, J. (CB)	4	4	4
Wheatley, T. (RB)	-	-	2
Willis, R. (QB)	4	-	14

#### LONGEST ACTIVE STREAKS

- Bradburn 31
- Keene 30
- Floyd 29

## CAREER 300-YARD PASSING GAMES

Pl	ayer	Years	Gms
1.	Logan Thomas	2011-13	4
	Ryan Willis	2018-	4
З.	Jerod Evans	2016	3
	Bryan Randall	2001-04	3
5.	Michael Brewer	2014-15	2
	Sean Glennon	2004-08	2
	Josh Jackson	2017-18	2
8.	Maurice DeShazo	1990-94	1
	Jim Druckenmiller	1993-96	1
	Will Furrer	1988-91	1
	Tyrod Taylor	2007-10	1
	Marcus Vick	2003-05	1

#### HOOKER WINS FIRST START

 R-So. QB Hendon Hooker started the first game of his career at Miami (10/5/19).

• He went 10 of 20 through the air with three touchdowns. Hooker also found the endzone himself on a 12-yard run in the first quarter.

Hooker finished the game responsible for 260 yards, four touchdowns and zero turnovers.

## "TIGHT END UNIVERSITY" SHINES IN SOUTH FLORIDA

• TEs Dalton Keene and James Mitchell were both instrumental in the Hokies' win at Miami (10/5).

• Keene, caught a career best five passes and found the endzone on three occasions. He finished with 73 yards.

• Mitchell caught three passes for 73 yards and scored his first career rushing touchdown, a one-yard sweep in the first quarter.

#### MCCLEASE HITS THE CENTURY MARK

• RB Deshawn McClease rushed for 102 yards vs. Duke (9/27), the third 100-yard performance of his career.

• His 45-yard run in the second quarter was the longest run of his career and the Hokies' second-longest run of the season.

#### HAZELTON'S FIRST CATCH A TD IN 2019

• WR Damon Hazelton made his 2019 debut at home vs. Duke (9/27).

• The redshirt junior caight one pass, a 72-yard score in the third quarter, registering his ninth touchdown of his Virginia Tech career.

• That grab tied a career long for him and was the Hokies' longest play from scrimmage this season.

#### KING RUSHES FOR 100-YDS VS. FURMAN

• True freshman RB Keshawn King became the first Hokie to run for 100 yards this season when he registered 119 rushing yards on 12 carries vs. Furman (9/14).

• He also had a 54-yard run at the start of the third quarter, the longest run for Tech this season.

• King is the first Hokie true freshman to run for 100 yards in a game since Marshawn Williams rushed for exactly 100 yards vs. Miami (10/23/14).

## YOUNG, TALENTED O-LINE ON DISPLAY VS. ODU

• In the win against Old Dominion (9/7), the Virginia Tech offensive line had four freshmen playing on the offensive line for extended periods of the game.

• Freshman Doug Nester started at right guard and redshirt freshman John Harris started at center.

• In the second half, freshman Bryan Hudson played a significant number of snaps at center and redshirt freshman Luke Tenuta saw extended time at right tackle.

#### WILLIS CLIMBING MULTIPLE CHARTS

• QB Ryan Willis' 31 passing TDs at Virginia Tech is tied for seventh in program history with Michael Brewer.

• His 3,455 passing yards ranks 14th all-time at Virginia Tech.

• When factoring in his time at Kansas, Willis has thrown for 5,590 yards in his career.

• Willis' 344 passing yards vs. Boston College (8/31) marked the fourth 300-yard passing game in his career at Virginia Tech.

 13 games into his career as a Hokie, his four 300-yard performances are tied with Logan Thomas for the most in Virginia Tech history. • His 344 passing yards vs. BC also pushed him across 3,000 passing yards for his caeer at VT, becoming only the 15th QB in program history to accomplish that feat.

	VIRGINIA TECH CAREER LEADERS, TD PASSES				
	Years	QB	TDs		
1.	2010-13	Logan Thomas	53		
2.	2001-04	Bryan Randall	48		
З.	1991-94	Maurice Deshazo	47		
4.	2007-10	Tyrod Taylor	44		
5.	1988-97	Will Furrer	43		
6.	1993-96	Jim Druckenmiller	34		
7.	2018-19	Ryan Willis	32		
8.	2014-15	Michael Brewer	31		
9.	1978-81	Steve Casey	29		
	1970-72	Don Strock	29		
	2016	Jerod Evans	29		

#### LPD RETURNS 9 STARTERS

The Hokies entered the 2018 season with the youngest defensive two-deep in the ACC. This season, though, experience will be on their side.
In 2019, defensive coordinator Bud Foster will have nine returning starters, which is tied for the most on his defense since becoming sole defensive coordinator in 1996.

• Of the nine returning starters, six started in 10 or more games in 2018.

• The Hokies had 11 different defensive players make their first career start last season, the most in the FBS.

• Senior Reggie Floyd leads the group with 25 career starts.

Career a	starto.	
YEAR	# STARTERS	CAREER STARTS
2019	9	106
2018	3	55
2017	8	160
2016	6	104
2015	8	145
2014	5	106
2013	9	205
2012	9	148
2011	6	72
2010	5	64
2009	6	108
2008	4	69
2007	8	161
2006	5	74
2005	6	110
2004	5	100
2003	9	139
2002	4	84
2001	9	105
2000	3	42
1999	7	112
1998	8	94
1997	5	51
1996	6	122

 Nationally, Tech's nine returning starters on defense ties for the fourth most in the FBS entering the 2019 season.

	Most Returning Defensiv School	e Starters - FBS # of Srs.
1.	Illinois	10
	Texas State	10
	UConn	10
4.	Virginia Tech	9
	Ball State	9
	Hawai'i	9
	Indiana	9
	Ohio State	9
	Oregon State	9
	SMŪ	9
	Tulsa	9
	UCLA	9
	Virginia	9

#### HOKIES RANK AMONG THE FBS' YOUNGEST TEAMS

More than half of Virginia Tech's roster entering the 2019 season is made up of freshmen.
 52.5 percent to be exact.

• That percentage ranks third in the FBS this season.

#### Most Freshmen on 2019 FBS Rosters

	School	Fr.	R-Fr.	Total	Pct.
1.	UCLA	43	21	64	53.3
2.	Oklahoma State	31	31	62	52.9
	Virginia Tech	37	26	63	52.5
4.	Coastal Carolina	39	24	63	51.6
5.	Nebraska	47	31	78	50.9

#### **HOKIES HAVE FEWEST SENIORS IN FBS**

• With only five seniors, Virginia Tech enters the 2019 season with the fewest seniors in the FBS.

 Despite the low numbers, all five will almost certainly see the field this season and will contribute.

 The group includes S Reggie Floyd, DB Jovonn Quillen, QB Ryan Willis, DB Ish Seisay and OL Tyrell Smith.

#### Fewest Seniors on 2019 FBS Rosters

	School	No.
1.	Virginia Tech	5
2.	Texas A&M	6
З.	Penn State	10
4.	Appalachian State	11
	Coastal Carolina	11
6.	NC State	12
	Rice	12

#### THE GENESIS OF "BIG PLAY" TRÉ

• Sophomore WR Tré Turner has continued to live up his nickname of "Big Play" Tré in the early goings of the 2019 season.

• 23 of Turner's 38 career receptions have gone for a first down.

• Turner's first eight catches of his career went for first downs.

In 2018, Turner turned into a key target when the Hokies needed a "money play"
 a play resulting in a first down or a touchdown - and he even got his first taste of

BeamerBall against Virginia (11/23/18).
After making an acrobatic, one-handed touchdown catch in the first quarter against UVA, Turner blocked his first career punt on the next UVA possession that was recovered in the end zone for a touchdown.

• His performance against UVA earned him the honor of wearing Frank Beamer's No. 25 vs. Marshall where he turned in a career-high 99 receiving yards on three catches and a 45-yard TD reception.

• His 20.6 yards per reception finished third among FBS true freshmen in 2018.

#### 2018 FBS Leaders - Yds. PC, True Freshmen

	Player	YPC
1.	Justyn Ross, Clemson	21.7
2.	Tré Turner, Virginia Tech	20.6
З.	Seth Williams, Auburn	20.5
4.	Jaylen Waddle, Alabama	18.8
5.	Chatarius Atwell, Louisville	16.9

#### WILLIS: ONE OF THE ACC'S ELDER QBs

• When factoring in his statistics in two seasons at Kansas, QB Ryan Willis is one of the most experienced signal callers in the ACC.

• His 25 career starts rank second among active conference QBs and his 40 touchdown passes rank first.

28

....

#### Career TD Passes - 2019 ACC QBs

	School	No.
1.	Ryan Willis, Virginia Tech	41
2.	Anthony Brown, Boston College	40
З.	Trevor Lawrence, Clemson	38
4.	Bryce Perkins, Virginia	33

5. James Blackman, Florida State

#### ------

#### Career Starts - 2019 ACC QBs

	SCHOOL	NO.
1.	Anthony Brown, Boston College	28
2.	Ryan Willis, Virginia Tech	25
З.	Kenny Pickett, Pitt	20
4.	Bryce Perkins, Virginia	18
5.	James Blackman, Florida State	17

Teams Under Fuente	2019	Tech	Career
Teams Under Fuente Home	2-1	15-7	30-17
Road.			21-19
Neutral			
Grass			
Artificial Turf			
Won Coin Toss			
Lost Coin Toss	2-2	. 16-10 .	30-21
Fuente Teams' Record When	0.4	00.4	00.40
Leading after the 1st quarter			
Trailing after the 1st quarter Tied after the 1st quarter			
Leading at halftime			
Trailing at halftime			
Tied at halftime			
Leading after 3rd quarter			
Trailing after 3rd quarter			
Tied after 3rd quarter	0-0	0-0	1-2
Leading with less than 2:00 to play			
Trailing with less than 2:00 to play .			
Tied with less than 2:00 to play			
Scores first			
Opponent scores first			
Scores 20+ points Opponent scores 20+ points			
Holds opponent to 20 points or less.			
Game is decided by 3 points or less.			7-3
Game is decided by 10 points or less	2-1		12-17
Fuente Teams' Record When			
Less than 150 yards rushing	1-2	6-10	11-28
150+ yards rushing	2-0	22-8	42-14
200+ yards passing			
300+ yards passing	0-0	7-3	18-8
300+ yards total offense			
400+ yards total offense			
500+ yards total offense 70+ total plays			
80+ total plays	0-1	6-6	17-6
Fuente Teams' Record When			17 0
Allowing less than 150 yards rushing	1-0	18-3	39-15
150+ yards rushing			
200+ yards passing			
300+ yards passing			
300+ yards total offense			
400+ yards total offense			
500+ yards total offense 70+ total plays			
80+ total plays			
Fuente Teams' Record When			10 7
Committing fewer turnovers	1-0	19-2	34-9
Committing more turnovers	1-2	3-15	7-28
Turnovers are the same	1-0	6-0	13-3
Having fewer penalty yards			
Having more penalty yards			
Penalty yards are even			
Leading time of possession			
Trailing time of possession			18-22
Largest halftime lead			56
Largest halftime deficit			
Highest number of plays			
Lowest number of plays			
Opponent highest number of plays.	89	100	100
Opponent lowest number of plays .			
Warmest Game Temperature	85°	85°	94°
Coldest Game Temperature	72°	37°	37°
Fuente Teams' For	0.1	10.0	00.00
Day Games			
Night Games (5 p.m. kickoff or later). Games with temperature 49 or below			
Games with temperature 49 or below Games with temperatures in 50s			
Games with temperatures in 50s			
Games with temperatures in 70s			
Games with temperatures in 80s	1-0	3-2	8-5
Games with temperatures in 90s			

## POWER FIVE WIN LEADERS

## MOST WINS

19	95-Present	
1.	Ohio State	257
2.	Oklahoma	241
З.	Florida	238
4.	Georgia	234
5.	Virginia Tech	233

## BEST ROAD RECORDS

### 2003-Present

1.	Oklahoma	61-14 (.xxx)
2.	Ohio State	59-16 (.786)
З.	Georgia	55-19 (.xxx)
4.	Alabama	48-19 (.716)
5.	Virginia Tech	56-24 (.709)

## MOST 10-WIN SEASONS

### 1999-Present

1. Oklahoma	16
2. Ohio State	14
Alabama	13
4. Virginia Tech	12
TCU	12

## **HOKIES' SCORING STREAK**

 Virginia Tech has scored in 312 straight games dating back to the 1995 season.

Rk.	School	Years	Games
1.	Florida	1988-	390
2.	Michigan	1984-14	365
З.	BYU	1975-03	361
4.	TCU	1992-	337
5.	Virginia Tech	1995-	313
6.	Air Force	1992-17	306
7.	Georgia	1995-	307
8.	Nebraska	1996-	300
9.	Tennessee	1994-17	289
10.	Ohio State^	1993-16	283
11.	Texas	1980-04	282
12.	Washington State	1984-08	280
13.	Boise State	1997-	280
14.	Georgia Tech	1997-	278
15	Texas Tech	1997-	276
16.	Oklahoma	1998-	273
17.	Washington	1981-04	271
18.	Oregon	1985-07	267
19.	Colorado	1988-08	242
20.	Kansas State	1996-15	234

Bold = active streak ^ = 13 games vacated by NCAA

## **TECH QB PLAY ON THE RISE**

• Over the last three seasons, Virginia Tech is the only team in the FBS to have three different quarterbacks throw for 20 or more touchdown passes.

- Head coach Justin Fuente came to Virginia Tech with the reputation of molding good quarterbacks, most notably Andy Dalton at TCU and Paxton Lynch at Memphis.

Along with offensive coordinator/QBs coach Brad Cornelsen, Fuente has lived up to his reputation through three seasons in Blacksburg.

• All three of these single season totals rank in the top 10 in program history.

#### Virginia Tech Quarterbacks - Last Three Seasons

2016: Jerod Evans - 29 TDs

2017: Josh Jackson - 20 TDs

2018: Ryan Willis - 24 TDs

## **2019 COACHING STAFF BREAKDOWN**

The Virginia Tech coaching staff saw a couple of coaching changes over the offseason with the promotion of Justin Hamilton to safeties coach and the hiring of Jafar Williams as its new wide receivers coach.

Seven coaches remain from Justin Fuente's first staff at Virginia Tech.

• Of the 11 coaches, four of them - Cornelsen, Mitchell, Shibest, Vice - were on Fuente's staff at Memphis.

• Entering his 24th season as defensive line coach at Virginia Tech, Charley Wiles is now tied for third among the longest tenured active assistant coaches in the FBS.

### FORMER PLAYERS BACK HOME

In his final season as defensive coordinator, Bud Foster will have three of his former players assisting him.

Justin Hamilton, who was promoted to safeties coach from director of player development - defense during the offseason, was a four-year letterwinner for the Hokies from 2002-05.

As a senior, Hamilton posted 35 tackles, 2.5 tackles for loss and three interceptions, helping lead the Hokies to its second consecutive appearance in the ACC Championship Game and a win over Louisville in the 2006 Gator Bowl.

### Continued on page 14 ...

- Jack Tyler enters his second season as a quality control coach for the defense. Tyler, who started his career as a walk-on, was a two-time All-ACC selection at linebacker and he led the Hokies in tackles in back-to-back seasons (2012-13).

· Pierson Prioleau (PRAY-low) enters his first season as director of player development defense. A two-time All-BIG EAST selection, Prioleau was a three-year starter for Foster, totaling 237 career tackles and two touchdowns.

### FOUR HOKIES EARN DEGREES DURING OFF-SEASON

· Four Hokies, all expected to be contributors this season, have already earned their undergraduate degrees from Virginia Tech.

RB Deshawn McClease is currently working on his Master's degree in consumer studies.

Player	Pos.	Degree Program
Zachariah Hoyt	OL	Accounting
Deshawn McClease	RB	Human Development
Ish Seisay	LB	Public Relations
Tyrell Smith	OL	Criminology

### FOOTBALL IS FAMILY AT VIRGINIA TECH

• While the slogan "This Is Home" has been, it's tagline that rings true within the Virginia Tech football program.

- Since 1965, Tech has had either a father, a son or a brother of a Hokie on the roster.
- While an extensive list, here are the family ties in the Justin Fuente Era alone:

DL Vinny Mihota OL Kyle Chung OL Eric Gallo

Father Myron Newsome

(lettered 1995-96)

2019

2018

1988-91) **RB** Coleman Fox

DL Vinny Mihota

OL Kyle Chung

Father Rich Fox

(lettered 1986-89)

R-Fr. OL Louis Mihota Brother Vinny Mihota (lettered 2015-18) Fr. TF Nick Gallo Brother Eric Gallo (lettered 2014-17)

DB Terrell Edmunds Brother Trey Edmunds (lettered 2013-15) LB Tremaine Edmunds Brother Trey Edmunds (lettered 2013-15) Father Eugene Chung (lettered OL Connor Kish OL Kevin Kish **DB** Deon Newsome

2017

2016 DL Vinny Mihota

OL Kyle Chung OL Eric Gallo DB Terrell Edmunds LB Tremaine Edmunds OL Connor Kish OL Kevin Kish **DB** Deon Newsome

# **26** STRAIGHT FRICA'S TIVE BOWL S'

Tech

2000 1993

### HOKIES TOP TEAM OVER PAST 20 SEASONS IN FBS IN-STATE RIVALRY GAMES

Over the past 20 seasons, Virginia Tech has dominated its in-state FBS rival like no other major program. While not an exhaustive list, here is a look at how the Hokies' 19-1 record vs. UVA stacks up ov + 00 inst some other national in-state rivalries.

	RECORD	TEAM
1.	19-1 (.950)	Virginia Tec
2.	16-4 (.800)	Oklahoma
З.	15-5 (.789)	USC
4.	15-5 (.750)	Washington
5.	14-6 (.700)	Oregon
6.	13-7 (.650)	Clemson
7.	13-7 (.632)	Stanford
8.	11-10 (.523)	Florida State
9.	10-10 (.500)	Auburn
	10-10 (.500)	Ole Miss
	10-10 (.500)	Michigan St.
	10-10 (.500)	Florida

#### RIVAL Virginia Oklahoma St. UCLA Washington St. **Oregon State** South Carolina California Miami Alabama

Miss. State

Florida State

Michigan

ga

### **CURRENT WIN STREAK** 15 Games 4 Games 1 Games 6 Games 2 Games 5 Games 9 Games 2 Games 1 Game 1 Game 1 Game 1 Game

#### TEAM Virginia Tech Oklahoma UCLA Washington Oregon Clemson Stanford Miami Alabama Mississippi State Michigan Florida

#### LB Rayshard Ashby

Athlon Second-Team All-ACC Phil Steele Second-Team All-ACC Nagurski Award Watch List Pro Football Focus ACC Team of the Week (9/2) ACC Linebacker of the Week (9/2) ACC Linebacker of the Week (10/7)

#### P Oscar Bradburn

Athlon Second-Team All-ACC Phil Steele Third-Team All-ACC Ray Guy Award Watch List Ray Guy Great 8 (9/10/19) Ray Guy Great 8 (10/5/19)

**OL Christian Darrisaw** Athlon Second-Team All-ACC Phil Steele Third-Team All-ACC

**OL Silas Dzansi** Athlon Fourth-Team All-ACC

#### HONORS 2019

Sunshine Showdown

#### **DB Reggie Floyd**

Athlon Fourth-Team All-ACC Phil Steele Second-Team All-ACC Reese's Senior Bowl Watch List

WR Damon Hazelton

Phil Steele First-Team All-ACC Athlon Second-Team All-ACC Biletnikoff Award Watch List

**DL** Jarrod Hewitt Phil Steele Fourth-Team All-ACC

LB Dax Hollifield Athlon Third-Team All-ACC Phil Steele Second-Team All-ACC

**TE Dalton Keene** Athlon Second-Team All-ACC Phil Steele Second-Team All-ACC Mackey Award Watch List

**QB Ryan Willis** Athlon Fourth-Team All-ACC

Phil Steele Third-Team All-ACC Maxwell Award Watch List Unitas Golden Arm Award Watch List

## HOKIES ON **CURRENT** NFL ROSTERS

(as of Oc	t. 7, 2019)
36	CB Adonis Alexander (PS)
76	T Duane Brown
36	S Chuck Clark
49	LB Tremaine Edmunds
33	RB Trey Edmunds (PS)
34	S Terrell Edmunds
38	S Antone Exum, Jr.
28	CB Brandon Facyson
84	WR Isaiah Ford
29	CB Kendall Fuller
23	CB Kyle Fuller
73	T Yosuah Nijman (PS)
97	DT Tim Settle
4	K Joey Slye
5	QB Tyrod Taylor
75	G Wyatt Teller
82	TE Logan Thomas

Washington Seattle Baltimore Buffalo Pittsburgh Pittsburgh San Francisco L.A. Chargers Miami Kansas City Chicago Green Bay Washington Carolina L.A. Chargers Cleveland Detroit

PS - Practice Squad

## NO.1 OVERALL PICKS



## MICHAEL **VICK**

### #1 Overall Pick – 2001 NFL Draft

- Four-time Pro Bowl selection
- 143 regular season NFL games (115 starts)
- Most career rushing yards by a QB in NFL history (6,109)
- #7 jersey retired by Virginia Tech

## BRUCE **SMITH**

### #1 Overall Pick – 1985 NFL Draft

- Pro Football Hall of Fame Class of 2009
- NFL's all-time sack leader 200.0 career
- #78 retired by both Virginia Tech & Buffalo Bills

Two-time AP NFL Defensive Player of the Year

• Four Super Bowls, 11 Pro Bowls and 9-time All-Pro selection

Hokies in the NFL NFL DRAFT HISTORY

Tremaine (left) and Terrell Edmunds (right) made history in the 2018 NFL Draft by becoming the only pair of brothers to ever be selected in the first round of the same NFL Draft. Tremaine was the 16th overall selection by Buffalo, while Terrell was introduced by Ryan Shazier as the 28th overall pick by Pittsburgh. Eldest brother, Trey, is a running back for the Pittsburgh Steelers. Draft photos courtesy of the NFL. CB Kendall Fuller (D3-16) entered the NFL with Washington and is in his second season in Kansas City.





## FOOTBALL IS **FAMIL**Y

Tech's all-time leader scorer (K Joey Slye) and all-time leading receiver (WR Cam Phillips) connected with G Wyatt Teller and the youngest player in NFL history to record an INT (LB Tremaine Edmunds) during the preseason.



16

#### 2019 TURNOVER SUMMARY

Date	Opponent	Takes	Points Off	Gives	Points Off	TO Margin	Points Off Margin
			-		-	-	•
8/31	at Boston College	9 1	0	5	14	-4	-14
9/7	Old Dominion	0	0	2	0	-2	0
9/14	Furman	2	14	2	7	0	+7
9/27	Duke	0	0	2	14	-2	-14
10/5	at Miami	5	21	0	0	+3	+21
10/12	Rhode Island	-	-	-	-	-	-
10/19	North Carolina	-	-	-	-	-	-
11/2	at Notre Dame	-	-	-	-	-	-
11/9	Wake Forest	-	-	-	-	-	-
11/16	at Georgia Tech	-	-	-	-	-	-
11/23	Pitt	-	-	-	-	-	-
11/29	Virginia	-	-	-	-	-	-
	Totals	8	35	11	35	-5	0



LAST MEETING	
RHODE ISLAND	7
VIRGINIA TECH	34

## QUICK FACTS

Location:Blacksburg, Va.
Founded: 1872
Enrollment: 31,000+
President:Dr. Tim Sands
Director of Athletics: Whit Babcock
Nickname: Hokies
Colors:Chicago Maroon & Burnt Orange
Stadium:Lane Stadium/Worsham Field
Head Coach: Justin Fuente – 3rd season
2017 Record:9-4 (Camping World Bowl)

## **FOOTBALL HISTORY**

All-Time Tech Record (1892- ; 124 seasons)
<b>Overall</b>
Conference
In Blacksburg
Behind Lane Hall (1892)1-0-0
Sheib Field (1894-1901)
Gibboney Field (1902-08)
Miles Field (1909-25)60-3-3
Miles Stadium (1926-64) 67-25-4
Lane Stadium (1965-; 53rd season) 225-87-6
<b>On the road</b>
Neutral sites
Televised games
Overtime games7-6
When ranked 167-61-1
<b>Opponent ranked</b>
Both teams ranked 36-30
VT ranked higher 23-11
Opponent ranked higher 13-19
* - includes forfeit by Temple during 1986 season

	Tech	<u>Opp.</u>
Total points scored (Avg.)	26,293 (21)	18,491 (15)
Most Points Scored	99 (1919)	77 (1973)
Shutouts By (last)	249 (2017)	144 (1995)
Largest Margin of Victory	99 (1919)	71 (1973)
Smallest Margin of Victory	1 (2014)	1 (2004)

## **TECH IN OVERTIME (7-6)**

Date	<u>Opp.</u>	<u>Tech</u>	<u> Opp</u>	Resul	t In
9/19/98	at Miami	27	20	W	OT
11/9/02	at Syracuse	42	50	L	3OT
11/15/03	at Temple	24	23	W	OT
1/3/12	vs. Michigan	20	23	L	OT
9/3/12	GT	20	17	W	OT
11/17/12	at BC	30	23	W	OT
12/28/12	vs. Rutgers	13	10	W	OT
9/21/13	Marshall	29	21	W	3OT
11/16/13	Maryland	24	27	L	OT
11/22/14	at WF	3	6	L	2OT
10/24/15	Duke	43	45	L	4OT
11/21/15	UNC	27	30	L	OT
11/23/18	Virginia	34	31	W	OT

## **POSITION NOTES**

## QUARTERBACKS

## 2 HENDON HOOKER

QB | 6-4 | 228 | R-So.
 Greensboro, N.C. (Dudley)

•Made his first career start at Miami (10/5) and threw for 184 yards and three touchdowns, and ran for 76 yards and one touchdown.

•Completed his first career pass on two attempts for eight yards vs. Duke (9/78).

•Rushed a career-high three times vs. Old Dominion (9/7).

Played in six games in 2018.

•Tallied two carries at Duke (9/29/18).

•Had a 69-yard TD run, his first score as a Hokie, vs. William & Mary (9/8/18).

Redshirted in 2017.

•Passed for 6,027 yards and 55 touchdowns and rushed for 2,975 yards with 48 touchdowns at Dudley HS.

•Two-time Associated Press All-State team.

•All-State Player of the Year by NC Preps.

Two-time state champion.

•Finished his career as Dudley's all-time leading passer.

#### PASSING STATS

YEAR	GP/GS	EFFIC.	CMP	ATT	PCT.	YDS	TD	LNG	INT
2018	6/0	0	0	0	0	0	0	0	0
2019	4/1	168.31	11	22	50.0	192	3	67	0
TOTALS	5 10/1	168.31	11	22	50.0	192	3	67	0

#### RUSHING STATS

YEAR	ATT	YDS	YPC	LNG	TD	
2018	4	57	14.3	69	1	
2019	23	72	3.1	15	1	
TOTALS	27	129	4.8	69	2	

#### **CAREER HIGHS**

Completions	10 at Miami, 10/5/19
Attempts	20 at Miami, 10/5/19
Passing TDs	3 at Miami, 10/5/19
Passing Yards	184 at Miami, 10/5/19
Rushing Attempts	16 at Miami, 10/5/19
Rushing Yards	76 at Miami, 10/5/19
Rushing TDs	1, 2x; last at Miami, 10/5/19

#### **5 RYAN WILLIS**

■ QB | 6-4 | 220 | R-Sr.

Overland Park, Kan. (Bishop Miege/Kansas)

Threw for 112 yards including a 72-yard touchdown

pass vs. Duke (9/27). •Completed 17 of 21 passes for 123 yards and a touchdown vs. Furman (9/14).

•Threw for 272 yards and two TDs and ran for a one-yardt score vs. Old Dominion (9/7).

•Tied a career high with four touchdown passes and completed 29 passes for 344 yards at Boston College (8/31).

•His 344 passing yards were the second-highest mark of his career.

•Started the final 10 games of the 2018 season. •Finished third in the ACC with a 2.67 TD-to-INT ratio, fourth in passing yards per game (226.3 ypg), fourth in pass efficiency (138.0) and fifth in total offense (244.8 ypg) in 2018.

•Tech's third-leading rusher with 354 yards and four TDs

#### in 2018.

•Completed 20 of 31 passes for 219 yards and two touchdowns and also ran for a score vs. Cincinnati (12/31/18).

•Threw for four touchdowns, a career high, and completed 18 of 26 passes for 312 yards vs. Marshall (12/1/18).

•Rushed for 41 yards, had a seven-yard TD pass and registered on solo tackle that prevented a potential pick six before halftime vs. Virginia (11/23/18).

•Threw for 281 yards and matched his career high with three TD passes and led the squad with 49 rushing yards vs. Boston College (11/3/18).

•Completed 15 of 22 passes, threw touchdowns of 46 and 41 yards and had a one-yard TD run vs. Georgia Tech (10/25/18).

#### •Racked up 309 yards of total offense with a 33-yard rushing touchdown and two passing TDs on 20-of-36 passing at North Carolina (10/13/18).

Engineered a game-winning 98-yard scoring drive, the longest in program history since 1987, against the Heels.
Threw for 309 yards with two touchdowns on 31-of-52 passing vs. Notre Dame (10/6/18).

ACC Quarterback of the Week (10/1/18).

•Completed 17 of 27 passes for 332 yards with three TD passes in his first career win as a starter at Duke (9/29/18).

•His 332 passing yards were the most for a QB in his first start at Virginia Tech.

•Came on for an injured Jackson to throw for 131 yards on 9-of-18 passing with a 13-yard touchdown pass at Old Dominion (9/22/18).

•Threw for 64 yards in the air on 4-of-7 passing and scored a seven-yard rushing TD vs. William & Mary (9/8/18).

Sat out the 2017 season due to NCAA transfer rules.
Started the final eight games of his freshman season.
Threw for a Kansas freshman-record 1,719 yards with nine touchdowns.

•Played in seven games as a sophomore with two starts. Threw for 811 yards and three touchdowns.

•Father, Steve, played football at Kansas State.

•Mother, Lois, was an All-American performer in track and field at Iowa State.

•Sister, Lauren, played basketball at Oklahoma. •Sister, Abby, played basketball at Saint Louis University.

#### PASSING STATS

YEAR	GP/GS	EFFIC.	CMP	ATT	PCT.	YDS	TD	LNG	INT
2015	10/8	101.0	164	315	52.1	1,719	9	53	10
2016	7/3	116.3	72	117	61.5	811	3	71	7
2018	12/10	138.01	213	364	58.0	2,716	24	67	9
2019	5/4	137.62	69	114	60.5	851	8	72	5
TOTALS	33/25	122.35	518	910	56.9	6097	44	72	31

#### RUSHING STATS

YEAR	ATT	YDS	YPC	LNG	TD	
2015	59	-79	-1.3	23	0	
2016	38	-8	-0.2	21	1	
2018	113	354	3.1	39	3	
2019	35	47	1.3	13	1	
TOTALS	245	314	1.3	39	6	

#### CAREER HIGHS

Completions
Attempts
Passing TDs
Passing Yards
<b>Rushing Attempts</b>
Rushing Yards
Rushing TDs

35 vs. Texas Tech, 10/17/15 52 vs. Notre Dame, 10/6/18 4, 2x; last vs. Boston College, 8/31/19 348 at TCU, 10/8/16 16 at Pitt, 11/10/18 88 at North Carolina, 10/14/18 1, 5x; last vs. Old Dominion, 9/7/19

## **4 QUINCY PATTERSON II**

• QB | 6-4 | 245 | R-Fr. Chicago, Ill. (Solorio Academy)

•Saw his first game action of the 2019 season vs. Duke (9/27) carrying the ball once.

Saw action in three games in 2018.

•Registered five carries and completed a nine-yard pass at Pitt (11/10/18).

 Had two carries for 10 yards vs. Boston College (11/3/18).

## •Rushed for 11 yards on two carries in his first career appearance at North Carolina (10/13/18).

Quarterback MVP at Nike's The Opening Regional.
Earned an invitation to participate in Elite 11, the nation's premier quarterback competition, in Beaverton, Oregon.
Winner of the 2018 Watkins Award, given to the nation's top African-American high school senior male student-athlete.

•Selected to play in the 2018 Blue-Grey All-American Bowl and International Bowl IX.

•Majoring in general engineering.

#### PASSING STATS

YEAR	GP/GS	EFFIC.	СМР	ATT	PCT.	YDS	TD	LNG	INT
2018	3/0	35.12	1	5	20	9	9	0	0
2019	2/0	0	0	0	0	0	0	0	0
TOTALS	5/0	35.12	1	5	20	9	9	0	0

#### RUSHING STATS

YEAR	ATT	YDS	YPC LNG		TD
2018	9	25	2.8	7	0
2019	1	2	2	2	0
TOTALS	10	27	2.7	7	0

#### CAREER HIGHS

Rushing Attempts5 at Pittsburgh, 11/10/18Rushing Yards11 at North Carolina, 10/13/18

## RUNNING BACKS

### **33 DESHAWN MCCLEASE**

RB | 5-9 | 190 | R-Jr.
 Chesapeake, Va. (Oscar Smith)

Ran for 57 yards and registered the game winning three-yard touchdown at Miami (10/5).
Rushed 17 times for 102 yards, including a 45-yard

rush vs. Duke (9/27).

Rushed for 24 yards and added a reception vs.
 Furman (9/14).

Set a career high with 20 rushing attempts for 64 yards, added a reception vs. Old Dominion (9/7).
Rushed 13 times for 102 yards, his second career

**100-yard rushing game, vs. Cincinnati (12/31/18).** •Had two catches for 57 yards including a career-long 54-yard reception vs. Marshall (12/1/18).

•Ran for 44 yards on seven carries with a two-yard TD run vs. Virginia (11/23/18).

•DNP at Pitt (11/10/18) and vs. Miami (11/17/18). •Returned two kickoffs for 36 yards at North Carolina (10/13/18).

•Had a one-yard TD run vs. William & Mary (9/8/18). •Led the Hokies with 77 rushing yards on 13 carries at Florida State (9/3/18).

 Set career-highs with 18 carries and 124 rushing yards vs. Oklahoma State (12/28/17).

#### CAREER STATS

YEAR	GP/GS	ATT	YDS	YPC	LNG	TD	REC	YDS	YPC	TD
2016	1/0	8	27	3.4	7	0	0	0	0	0
2017	12/1	108	530	4.9	23	З	9	66	7.3	0
2018	11/2	96	433	4.5	27	2	8	96	11.9	0
2019	5/4	72	279	3.9	45	1	4	21	5.3	0
TOTALS	5 28/7	284	1269	4.5	45	6	21	182	8.7	0

#### **CAREER HIGHS**

Rushes	20 vs. Old Dominion, 9/7/19					
Rushing Yards	124 vs. Oklahoma State, 12/28/17					
Rushing TDs	1, 6x; last at Miami, 10/5/19					
Long Rush	45 vs. Duke, 9/28/19					
Receptions	2, 2x last vs. Marshall, 12/1/18					
Receiving Yards	57 vs. Marshall, 12/1/18					
Long Reception	54 vs. Marshall, 12/1/18					

#### **13 JALEN HOLSTON**

• RB | 5-11 | 218 | Jr.

Stockbridge, Ga. (Stockbridge)

•Has missed the last four games after suffering an injury at Boston College (8/31).

•Posted 40 rushing yards on 10 carries vs. Cincinnati (12/31/18).

•Had four carries for 54 yards and a career-long 40-yard rushing touchdown vs. Marshall (12/1/18).

Carried the ball six times for 33 yards vs. Miami

(11/17/18).

•Registered 41 rushing yards on eight carries at Pitt (11/10/18).

•Had five carries for 29 yards with a one-yard TD run vs. Georgia Tech (10/25/18).

Ran 10 times for 47 yards vs. William & Mary (9/8/18).
Played in 12 games with one start in 2017.
Registered 70 carries for 226 yards and three touchdowns.

#### CAREER STATS

YEAR	GP/GS	ATT	YDS	YPC	LNG	TD	REC	YDS	YPC	TD
2017	12/1	70	226	3.2	14	З	1	-1	-1.0	0
2018	12/1	57	281	4.9	40	2	4	21	2.3	0
2019	1/0	6	19	3.2	10	0	0	0	0.0	0
TOTALS	5 25/2	133	526	4.0	40	5	5	20	4.0	0

#### **CAREER HIGHS**

Rushes	12 vs. Pitt, 11/18/17
Rushing Yards	54 vs. Marshall, 12/1/18
Rushing TDs	1, 5x; last vs. Marshall, 12/1/18
Long Rush	40 vs. Marshall, 12/1/18
Receptions	1, 5x; last vs. Cincinnati, 12/31/18
Receiving Yards	14 vs. Cincinnati, 12/31/18

#### **24 TERIUS WHEATLEY**

RB | 6-0 | 190 | R-So.
 Ann Arbor, Mich. (Pioneer/Fork Union)

•Registered a career-long 71-yard KO return vs. ODU (9/7).

•Returned four kickoffs for 122 yards including a career long 50-yard return vs. Cincinnati (12/31/18). •Lined up in the slot to start the game vs. Miami (11/17/18).

•Posted six carries for 33 yards in his first career start at Pitt (11/10/18).

•Rushed for 58 yards on seven carries and scored his first career TD vs. William & Mary (9/8/18).

•Had two carries for 22 yards in his first career game at Florida State (9/3/18).

Son of Tyrone Wheatley, a former running back at

Michigan and 10-year NFL veteran who currently serves as head coach at Morgan State.

#### CAREER STATS

YEAR	GP/GS	ATT	YDS	YPC	LNG	TD	REC	YDS	YPC	TD	
2018	10/2	21	126	6.0	18	1	0	0	0.0	0	
2019	3/0	0	0	0	0	0	0	0.0	0		
TOTALS	13/2	21	126	6.0	18	1	0	0	0.0	0	

#### **CAREER HIGHS**

Rushes	7 vs. William & Mary, 9/8/18
Rushing Yards	58 vs. William & Mary, 9/8/18
Rushing TDs	1 vs. William & Mary, 9/8/18
Long KO Return	71 vs. Old Dominion, 9/7/19

#### **35 KESHAWN KING**

• RB | 5-11 | 182 | Fr.

Orange Park, Fla. (Oakleaf)

•Ran 12 times for 19 yards at Miami (10/5) and registered a 28-yard kickoff return.

Rushed for 16 yards vs. Duke (9/27).

Rushed a career-high 12 times for a career-high 119 yards, including a 54-yard run, the longest of his career vs. Furman. Also caught two passes for 16 yards (9/14).
Scored his first career rushing touchdown and ran for 23 yards vs. Old Dominion (9/7).

•Played in his first career game, rushing 10 times for 33 yards and making one reception for three yards at Boston College (8/31).

A four-star recruit according to 247 Sports' composite ranking.

•Ran for nearly 4,800 yards in three seasons at Oakleaf. •Posted 2,017 rushing yards and 31 total touchdowns as a senior.

#### **CAREER STATS**

YEAR	GP/GS	ATT	YDS	YPC	LNG	TD	REC	YDS	YPC	TD
2019	5/1	46	210	4.6	54	1	3	19	6.3	0

#### CAREER HIGHS

Rushes	12, 2x; last at Miami, 10/5/19
Rushing Yards	119 vs. Furman, 9/14/19
Rushing TDs	1 vs. Old Dominion, 9/7/19
Long Rush	54 vs. Furman, 9/14/19
Receptions	2 vs. Furman, 9/14/19
Receiving Yards	16 vs. Furman, 9/14/19

## WIDE RECEIVERS

### **14 DAMON HAZELTON**

• WR | 6-2 | 215 | R-Jr. Baltimore, Md. (Franklin/Ball State)

•Made one catch for 29 yards at Miami (10/5). •Played in his first game of the season vs. Duke (9/27), and caught a 72-yard touchdown pass, tying the longest of his career.

#### 2018 Second-Team All-ACC

Led Tech with 51 catches for 802 yards and eight TDs.
Had a TD catch in eight of Tech's 13 games in 2018.
Led the team with six catches for 57 yards vs. Cincinnati (12/31/18).

Caught five passes for 58 yards vs. Miami (11/17/18).
Registered a 24-yard TD grab and racked up 51 receiving yards on three catches at Pitt (11/10/18).
Had a 26-yard TD catch vs. Boston College (11/3/18).
Finished in a tie for fourth in the ACC with eight receiving TDs.

Racked up 81 receiving yards on six catches and hauled

#### in a 41-yard TD pass vs. Georgia Tech (10/25/18). •Caught a touchdown pass in five consecutive games to begin his career at Virginia Tech, tying WR Isaiah Ford's program record.

Caught 12 passes, matching a career high, for 131 yards and had a TD reception vs. Notre Dame (10/6/18).
His 12 receptions is tied for third in a single game in program history.

•Had four catches for 65 yards and a 27-yard receiving TD at Duke (9/29/18).

•Racked up 100+ receiving yards for the second straight week as part of a five-catch, one-TD and 154-yard receiving performance at Old Dominion (9/22/18).

•Had four catches for 107 yards, his second career 100-yard receiving game, and caught a 39-yard TD pass vs. William & Mary (9/8/18).

•First catch as a Hokie was a 10-yard TD grab at Florida State (9/3).

•Sat out the 2017 due to NCAA transfer rules, redshirted, and made friends with New York Giants wide receiver Odell Beckham, Jr. while working out with trainer Jamal Liggin in Los Angeles.

#### **CAREER STATS**

YEAR	GP/GS	REC	YDS	YPC	LNG	TD
2016	11/7	51	505	9.9	28	4
2018	13/9	51	802	15.7	72	8
2019	3/1	2	101	50.5	72	1
TOTALS	25/16	104	1408	13.5	72	13

#### **CAREER HIGHS**

Receptions	12, 2x; last vs. Notre Dame, 10/6/18
<b>Receiving Yards</b>	154 vs. Old Dominion, 9/22/18
Receiving TDs	1, 13x; last vs. Duke, 9/28/19
Long Reception	72, 2x; last at. ODU, 9/22/18

#### **8 PHIL PATTERSON**

• WR | 6-2 | 195 | R-Jr. Virginia Beach, Va. (Bayside)

•Caught one pass for nine yards vs. Duke (9/27). •Caught three passes for 44 yards with a 13-yard touchdown vs. Old Dominion (9/7).

Had three catches for 25 yards vs. Miami (11/17/18).
Caught two passes for 28 yards and hauled in his first career touchdown at Duke (9/29/18).
Caught seven passes for 59 yards against Oklahoma State in the Camping World Bowl (12/28/17).

#### **CAREER STATS**

YEAR	GP/GS	REC	YDS	YPC	LNG	TD
2017	5/0	9	88	9.8	22	0
2018	11/0	12	109	9.1	18	1
2019	5/0	6	72	12.0	20	1
TOTALS	21/0	27	269	10.0	22	2

#### **CAREER HIGHS**

Receptions	6 at Georgia Tech, 11/11/17
<b>Receiving Yards</b>	82 at Georgia Tech, 11/11/17
Receiving TDs	1, 2x; last vs. Old Dominion, 9/8/19
Long Reception	22 vs. Oklahoma State, 12/28/17

## **<u>6 HEZEKIAH GRIMSLEY</u>**

• WR | 6-0 | 185 | Jr. Williamsburg, Va. (Lafayette)

Caught one pass for nine yards vs. Duke (9/27).
Caught two passes for 45 yards with a nine-yard TD vs. Old Dominion (9/7).

•Had a career-long TD reception of 55 yards, totaled four catches for a career high 98 yards at Boston College (8/31).

His 31 catches ranked third on the squad in 2018.
Caught two passes for 64 yards with a 46-yard TD catch vs. Marshall (12/1/18).

•Returned vs. Virginia (11/23/18) and recovered a fumble by RB Steven Peoples in the end zone for a touchdown, the first of his career, that tied up the game in the fourth quarter.

DNP vs. Miami (11/17/18) due to injury.

•Led the team with six receptions for 53 yards vs. Boston College (11/3/18).

•Tallied two catches for 40 yards at Duke (9/29/18). •Caught three passes for 68 yards vs. William & Mary (9/8/18).

•Had 63 receiving yards on five catches vs. Oklahoma State (12/28/17).

#### CAREER STATS

YEAR	GP/GS	REC	YDS	YPC	LNG	TD	
2017	12/1	12	139	11.6	26	0	
2018	11/5	31	382	12.3	46	1	
2019	5/0	7	152	21.7	55	2	
TOTALS	28/6	50	673	13.5	55	3	

#### **CAREER HIGHS**

Receptions	6 vs. Boston College, 11/3/18
<b>Receiving Yards</b>	98 vs. Boston College, 8/31/19
Receiving TDs	1, 3x; last vs. Old Dominion, 9/7/19
Long Reception	55 vs. Boston College, 8/31/19

## **<u>11 TRÉ TURNER</u>**

• WR | 6-2 | 190 | So.

Greensboro, N.C. (Northwest Guilford)

Did not play due to injury at Miami (10/5).
Caught four passes for 29 yards and a touchdown vs.
Furman (9/14), also rushed five times for 68 yards and a

•Had three catches for 60 yards including a 32-yard

reception vs. Old Dominion (9/7). •Caught a career-high five passes for 49 yards at Boston College (8/31).

•Finished third on the squad with 535 receiving yards and four TD catches in 2018.

•Led the Hokies and set a career high with 99 receiving yards on three receptions to go along with 45-yard TD catch vs. Marshall (12/1/18).

Racked up 112 yards of total offense (43 rushing, 69 receiving), caught a seven-yard TD and blocked a punt that was recovered for a TD vs. Virginia (11/23).
Caught four passes for a career-high 80 yards and

registered his first career rushing TD on a 20-yard run vs. Miami (11/17/18).

•Caught a 14-yard TD pass vs. Boston College (11/3/18).

•Had 62 receiving yards on two catches including a 46-yard TD grab, the first of his career, vs. Georgia Tech (10/25/18).

•Caught his first pass, a 26-yard reception, at Florida State (9/3/18).

•Missed the second half of his high school season due to

a shoulder injury.

Also played basketball at Northwest Guilford and was the 2016 HSXTRA Player of the Year.
Brother, P.J. Hairston, played basketball at North Carolina and was a first-round draft pick of the Charlotte Hornets.

#### CAREER STATS

YEAR	GP/GS	REC	YDS	YPC	LNG	TD	
2018	12/5	26	535	20.6	46	4	
2019	4/4	12	138	11.5	32	1	
TOTALS	16/9	38	673	17.7	46	5	

#### CAREER HIGHS

Receptions	5 vs. Boston College, 8/31/19
<b>Receiving Yards</b>	99 vs. Marshall, 12/1/18
Receiving TDs	1, 5x; last vs. Furman, 9/14/19
Long Reception	46 vs. Georgia Tech, 10/25/18

## 80 KALEB SMITH

• WR | 6-2 | 207 | R-Fr.

Bumpass, Va. (Louisa County)

Made two receptions for 22 yards vs. Furman (9/14).
Made his first career start vs. Old Dominion (9/7).
Played in his first career game at Boston College (8/31), catching four passes for 62 yards and an 11-yard touchdown.

•Came to Tech as a walk-on, earned a scholarship during 2019 fall camp.

Redshirted in 2018.

Earned all-district honors twice and was an all-region selection as a defensive back in his high school career.
Did not play his senior year due to an injury.
Scored seven touchdowns and caught 22 passes for 208 yards to go along with 117 tackles, eight tackles for loss, and three interceptions as a junior.
Mother, Kimberly, played basketball at Richmond and father, James, played football at Richmond.
Father was drafted by the Houston Oilers.

#### CAREER STATS

YEAR	GP/GS	REC	YDS	YPC	LNG	TD
2019	5/4	8	116	14.5	25	1

#### CAREER HIGHS

tions 4 vs. Bo	ston College, 8/31/19
ing Yards 62 vs. B	oston College, 8/31/19
ing TDs 1 vs. Bo	ston College, 8/31/19
Reception 25 vs. B	oston College, 8/31/19
ing TDs 1 vs. Bo	ston College, 8/31/19

### **16 DARRYLE SIMMONS**

• WR | 6-2 | 212 | r-Fr.

```
Philadelphia, Pa. (St. Joe's Prep)
```

#### Redshirted in 2018.

•Saw the field vs. William & Mary (9/8) and vs. Marshall (12/1).

Earned All-Eastern Pennsylvania honors and helped lead

St. Joseph's to the 6A state title in 2016. •Participated in Nike's The Opening New York regional showcase in 2016.

Major in property management.

## CAREER STATS

CARE	CAREER STATS						
YEAR	GP/GS	REC	YDS	YPC	LNG	TD	
2018	2/0	0	0	0	0	0	
2019	2/0	0	0	0	0	0	
TOTALS	4/0	0	0	0	0	0	

## **83 TAYVION ROBINSON**

• WR | 5-10 | 186 | Fr. Virginia Beach, Va. (Cox)

•Leads the team in receptions (19) and receiving yards (197).

Made one catch for seven yards at Miami (10/5).
Had four catches for 25 yards vs. Duke (9/27).
Had four catches for 31 yards vs. Furman, also had a 21-yard rush (9/14).

•Had a career-long 32-yard reception vs. Old Dominion. (9/7) and rushed for the first time in his career, finished the game with four catches for 62 yards

•Played and started his first career game at Boston College (8/31), catching six passes for 72 yards and a touchdown.

•A four-star recruit according to 247 Sports' composite ranking.

•Earned first-team All-Tidewater accolades in both football and basketball as a junior.

•Racked up 1,635 total yards as a junior with 21 touchdowns at quarterback, running back and wide receiver.

#### CAREER STATS

YEAR	GP/GS	REC	YDS	YPC	LNG	TD
2019	5/3	19	197	10.4	32	1

#### CAREER HIGHS

Receptions	(
<b>Receiving Yards</b>	1
Receiving TDs	
Long Reception	;

6 vs. Boston College, 8/31/19 72 vs. Boston College, 8/31/19 1 vs. Boston College, 8/31/19 32 vs. Old Dominion, 9/7/19

## TIGHT ENDS

## **29 DALTON KEENE**

• TE | 6-4 | 251 | Jr. Littleton, Colo. (Chatfield)

# Caught a career-high three touchdowns at Miami (10/5) and tied a career high with five receptions. Had two receptions for 14 yards vs. Furman (9/14). 2018 All-ACC Honorable Mention

•Caught five passes for 20 yards vs. Marshall (12/1/18). •Had a 45-yard catch on a third down that extended the Hokies' eventual game-tying scoring drive vs. Virginia (11/23/18).

•Registered three receptions for 33 yards and caught a 15-yard TD pass vs. Miami (11/17/18).

Tied a career high with four catches at Pitt (11/10/18).
Posted three receptions for 65 yards vs. Boston College (11/3/18).

•Had three catches and 27 receiving yards vs. Georgia Tech (10/25/18).

•Had a game-winning, one-yard touchdown grab at North Carolina (10/13/18).

•Led the team with a career high 82 receiving yards and caught a 67-yard TD pass at Duke (9/29/18). •Father, Wesley, was a college roommate at Murray State with VT defensive line coach and Keene's coprimary recruiter, Charley Wiles.

#### **CAREER STATS**

YEAR	GP/GS	REC	YDS	YPC	LNG	TD	
2017	13/12	10	167	16.7	40	0	
2018	13/13	28	341	13.4	67	3	
2019	5/5	11	100	9.1	26	3	
TOTALS	31/30	49	608	12.4	67	6	

#### **CAREER HIGHS**

Receptions	5, 2x; last at Miami, 10/5/19
Receiving Yards	82 at Duke, 9/29/18
Receiving TDs	3 at Miami, 10/5/19
Long Reception	67 at Duke, 9/29/18

### **82 JAMES MITCHELL**

• TE | 6-3 | 252 | So. Big Stone Gap, Va. (Union)

-Had a career-high three catches for 75 yards,

including a career-long 67-yard catch at Miami (10/5). Also ran for a one-yard touchdown.

•Made two catches for 10 yards vs. Furman (9/14). Also ran for a three-yard touchdown.

•Had a 20-yard reception vs. Old Dominion (9/7). •Made first career reception and TD reception at

Boston College (8/31), finished with two catches for 22 yards and an 11-yard TD.

•Played in all 13 games in 2018, primarily on special teams.

•Started his first game at tight end vs. Marshall (12/1/18). •2017 VHSL 2A Offensive Player of the Year.

•Four-time all-state tight end and a USA Today All-Virginia First-Team selection.

•Two-time first-team all-conference pick as a basketball player.

Mother, Marcia, played basketball at Brown.

•One of the program's three representatives on Virginia Tech's Student-Athlete Advisory Committee.

#### CAREER STATS

YEAR	GP/GS	REC	YDS	YPC	LNG	TD	
2018	13/1	0	0	0.0	0	0	
2019	5/3	8	127	15.9	67	1	
TOTALS	18/4	8	127	15.9	67	1	

#### **CAREER HIGHS**

Receptions	3 at Miami, 10/5/19
<b>Receiving Yards</b>	75 at Miami, 10/5/19
Receiving TDs	1 at Boston College, 8/31/19
Long Reception	67 at Miami, 10/5/19

### 86 NICK GALLO

• TE | 6-4 | 242 | Fr. Richboro, Pa. (Council Rock South)

•Played in first career game at Boston College (8/31). •A three-star recruit according to 247 Sports' composite ranking.

•Guided Council South Rock to a winning season and a first-round 6A playoff appearance.

•Younger brother of former Tech OL Eric Gallo (2014-17).

Brother PJ played tight end at Maryland.

#### CAREER STATS

YEAR	GP/GS	REC	YDS	YPC	LNG	TD	
2019	3/0	0	0	0.0	0	0	

## OFFENSIVE LINE

#### 60 SILAS DZANSI

OL | 6-5 | 321 | R-So.
 Woodbridge, Va. (C.D. Hylton/Fork Union)

•Has started all five games at RT in 2019.

Made his first career start at LT at ODU (9/22/18).
Made first appearance of the 2018 season vs. William & Mary (9/8).
Spent the 2016 season at Fork Union Military Academy

playing for head coach John Shuman.

CAREER STATS				
YEAR	GP/GS			
2018	10/4			
2019	5/5			

TOTALS	15/9

## 75 ZACHARIAH HOYT

OL | 6-5 | 305 | R-Jr.
 Salem, Va. (Salem)

Started in the season opener at Boston College (8/31) before suffering an injury in that contest.
Started seven games at center in 2018.
Started at left guard at Old Dominion (9/22/18).
Made his first career start at Florida State (9/3/18).
Saw playing time in three games in 2017.
Played at East Carolina (9/16/17), vs. Old Dominion (9/23/17) and vs. North Carolina (10/21/17).
Has owned two 1993 Subaru Imprezas.
Majoring in accounting.

#### CAREER STATS

YEAR	GP/GS
2017	3/0
2018	12/9
2019	1/1
TOTALS	16/10

## 77 CHRISTIAN DARRISAW

• OL | 6-5 | 311 | So.

Upper Marlboro, Md. (Riverdale Baptist/Fork Union)

Has started all five games at LT in 2019.
•247 Sports Freshman All-American
•Pro Football Focus National Team of the Week - Week 13
•ESPN Freshman Midseason All-American
•Returned to start his third game at left tackle at Duke (9/29/18).
•DNP at Old Dominion (9/22/18) due to injury.
•Started in his first collegiate game at left tackle at Florida State (9/3/18).
•Played for head coach John Shuman in 2017 at Fork Union Military Academy.
•Senior season at Riverdale Baptist earned him a spot on Team Baltimore in the 2016 Maryland Crab Bowl All-Star Game.
•Born in Petersburg, Virginia.

CAREER STATS

YEAR	GP/GS
2018	12/12
2019	5/5
TOTALS	17/17

## 54 LECITUS SMITH

• OL | 6-3 | 316 | R-So. Fitzgerald, Ga. (Fitzgerald)

Has started all five games at LG in 2019.
Started vs. Georgia Tech (10/25/18), vs. Boston College (11/3/18) and vs. Cincinnati (12/31/18).
Registered his first career start at left guard at North

Carolina (10/13/18).

Saw extended time at left guard vs. Notre Dame (10/6/18).
Redshirted as a true freshman in 2017.
Came to Blacksburg as a tight end.
2015 2A first-team all-state by the Atlanta Journal-Constitution.

#### CAREER STATS

YEAR	GP/GS
2018	11/4
2019	5/5
TOTALS	16/9

### **52 AUSTIN CANNON**

 OL | 6-2 | 323 | R-Jr. Mechanicsville, Va. (Atlee/Fork Union)

Played at Boston College (8/31) and at Miami (10/5).
Came to Tech as a walk-on but earned in a scholarship during 2019 fall camp.

•Played in 12 games in 2018, primarily on special teams. •Played in three games in 2017.

Redshirted in 2016.Majoring in history.

CAREER STATS				
YEAR	GP/GS			
2017	3/0			
2018	12/0			
2019	5/0			

TOTALS 20/0

## **95 LUKE TENUTA**

• OL | 6-7 | 315 | R-Fr. Crozet, Va. (Western Albemarle)

Wears No. 95 as part of Tech's jumbo package and wears No. 69 in regular situations.
Played in first career game at Boston College (8/31).
Redshirted in 2018.
2017 VHSL Class 3A all-state pick.
Racked up 52.5 tackles and 11 tackles for loss at defensive end.
All-conference, all-district and all-region selection on the offensive line.
Father, Jon Tenuta, played football at UVA and is currently coaching safeties at Cincinnati.

•Father has also been a defensive coordinator at multiple programs including Kansas State, Ohio State, North Carolina, Georgia Tech, Notre Dame and Virginia.

#### CAREER STATS

YEAR	GP/GS
2019	5/0

## **61 BRYAN HUDSON**

• OL | 6-4 | 315 | Fr.

Georgetown, Ky. (Western Albemarle)

Made his first career start at center vs. Furman (9/14) and also started vs. Duke (9/27) and Miami (10/5).
Played in his first career game vs. Old Dominion (9/7).

•A four-star recruit according to 247 Sports' composite ranking.

•Anchored an offensive line that lead Scott County to back-to-back 11-win seasons

•Was a three-time shot put and a two-time discus state champion.

#### CAREER STATS

YEAR	GP/GS
2019	4/3

## **57 JOHN HARRIS**

OL | 6-3 | 303 | R-Fr.
 Hoschton, Ga. (Mill Creek)

Made his first career start vs. Old Dominion (9/7).
Played at RG and C at Boston College (8/31).
Redshirted in 2018.

•Saw the field against William & Mary (9/8/18) and Notre Dame (10/6/18).

•All-county, all-region and all-state performer for Mill Creek High School and head coach Shannon Jarvis as a senior.

#### CAREER STATS

YEAR	GP/GS
2018	2/0
2019	3/1
TOTALS	5/1

## 71 T.J. JACKSON

 OL | 6-6 | 359 | R-Jr. Cumberland, Va. (Cumberland)

•Started in the season opener at Boston College (8/31). •Saw action in 11 games in 2018, primarily on special teams.

•Played in two games in 2017.

Redshirted in 2016.

 Is a talented musician who can play multiple instruments and was a member of the Virginia Tech Percussion music ensemble.

#### CAREER STATS

YEAR	GP/GS
2017	2/0
2018	11/0
2019	3/1
TOTALS	16/1

## 74 DOUG NESTER

• OL | 6-6 | 315 | Fr.

Huntington, W.Va. (Spring Valley)

•Played and started his first career game vs. Old Dominion (9/7).

•Played for head coach Brad Dingess at Spring Valley High School in Huntington, W.Va.

•A four-star recruit according to 247 Sports' composite ranking.

Three-time all-state selection

•Also played basketball and threw shot put and discus in track and field.

CAREER STATSYEARGP/GS20194/4

## DEFENSIVE LINE

## **5 JARROD HEWITT**

DL | 6-1 | 288 | R-Jr.
 Venice, Fla. (Venice)

Made one tackle at Miami (10/5) wearing the Beamer Ball No. 25 jersey.
Made two tackles vs. Duke (9/27).
Made four tackles vs. Furman (9/14).
Finished with a career-high five tackles, 1.0 TFL and a 0.5 sack for his first career sack vs. Old Dominion (9/7).
Started and made one tackle at Boston College (8/31).
Started seven games at DT in 2018.
Returned vs. Miami (11/17/18) and had two tackles and 0.5 TFL.
DNP vs. Boston College (11/4/18) and at Pitt (11/10/18) due to injury.
Was a member of Venice High School's weightlifting team and qualified for the state tournament as a junior and senior.

#### CAREER STATS

YEAR	GP/GS	UA	Α	TTL	TFL-YDS	SCK-YDS	PD	QBH
2017	10/0	6	7	13	2.0-4	0.0-0	0	1
2018	11/10	8	7	13	0.5-2	0.0-0	0	1
2019	5/5	3	10	13	1.0-1	0.5-0	0	1
TOTALS	25/14	17	24	41	3.5-7	0.5-0	0	3

#### **CAREER HIGHS**

Tackles	5 vs. Old Dominion, 9/7/19
Tackles for Loss	1.0, 2x; last vs. Old Dominion, 9/7/19
Sacks	0.5 vs. Old Dominion, 9/7/19

## **8 EMMANUEL BELMAR**

DL | 6-2 | 245 | R-Jr.
 Suwanee, Ga. (Collins Hill)

•Had a sack at Miami (10/5).

Made five tackles vs. Duke (9/27).
Set career highs in tackles, 7, and sacks, 1.5, and tied his career high with 1.5 TFLs vs. Furman (9/14).
Made a career-high 1.5 TFL and five tackles vs. Old Dominion (9/7).

Racked up five tackles vs. Cincinnati (12/31/18).
Had three tackles, 0.5 TFL and recovered the game-

sealing fumble in overtime vs. Virginia (11/23/18). •DNP at Pitt (11/10/18) due to injury.

•Racked up four tackles and one sack vs. Boston College (11/3/18).

•Had three tackles, a sack and a forced fumble at North Carolina (10/13/18).

Posted three solo tackles at Duke (9/29/18).Tallied two tackles at Florida State (9/3/18).

#### CAREER STATS

YEAR	GP/GS	UA	Α	TTL	TFL-YDS	SCK-YDS	PD	QBH
2017	10/1	2	2	4	1.0-1	0.0-0	0	2
2018	12/10	15	14	24	4.0-20	2.0-15	0	5
2019	5/5	9	9	18	4.0-18	3.0-16	0	4
TOTALS	26/15	26	25	51	9.0-39	5.0-31	0	11

#### CAREER HIGHS

Tackles	7 vs. Furman, 9/14/19			
Tackles for Loss	1.5, 2x; last vs. Furman, 9/14/19			
Sacks	1.5 vs. Furman, 9/14/19			

## **45 TYJUAN GARBUTT**

DL | 6-1 | 238 | R-So.
 Fredericksburg, Va. (Riverbend)

#### •Made one tackle at Miami (10/5).

•Returned from injury to start at left defensive end vs. Duke (9/27) and set a new career-high with seven tackles, and had 1.5 TFL.

•Started at DE at Boston College (8/31) but left the game due to a shoulder injury.

•Had six tackles vs. Cincinnati (12/31/18).

•Racked up four tackles and a fumble recovery vs. Marshall (12/1/18).

Tallied four tackles and 1.0 TFL vs. Miami (11/17/18).
Had 3.0 TFL in his first career start at Pitt (11/10/18).
Posted two tackles and 0.5 TFL vs. Notre Dame

(10/6/18). •Had two tackles and 1.0 TFL at Duke (9/29/18).

•Registered his first career sack and racked up three tackles at Florida State (9/3/18). •Redshirted in 2017.

Redshirted in 2017.

•Consensus four-star recruit as rated by ESPN, Scout and 247Sports.

#### CAREER STATS

YEAR	GP/GS	UA	Α	TTL	TFL-YDS	SCK-YDS	PD	QBH
2018	13/5	18	13	31	6.5-29	1.0-8	0	2
2019	3/3	3	5	8	1.5-2	0-0	0	2
TOTALS	16/8	21	18	39	8.0-31	1.0-8	0	4

#### **CAREER HIGHS**

Tackles	7 vs. Duke, 9/28/19
Sacks	1.0 at Florida State, 9/3/18
Tackles for Loss	3.0 at Pittsburgh, 11/10/18

## 90 JAEVON BECTON

DL | 6-4 | 255 | R-Fr.
 Virginia Beach, Va. (Ocean Lakes)

•Made his first career start vs. Old Dominion (9/7). •Played in first career game and made three tackles at Boston College (8/31).

Redshirted in 2018.

•Earned first-team all-state and first-team All-USA accolades following his play in 2017.

#### CAREER STATS

 YEAR
 GP/GS
 UA
 A
 TTL
 TFL-YDS
 SCK-YDS
 PD
 QBH

 2019
 4/1
 2
 3
 5
 0.0-0
 0.0-0
 0
 1

#### CAREER HIGHS

Tackles 3 vs. Boston College, 8/31/19

### **36 DASHAWN CRAWFORD**

 DL | 6-0 | 290 | Jr. Bay Springs, Miss. (Bay Springs/Jones County JC)

•Made one tackle at Miami (10/5).

•Set a new career high in tackles with five vs. Duke (9/27).

•Had his first career sack, three tackles and tied his career high with 1.0 TFL vs. Furman (9/14).

•Started first career game vs. Boston College, made three

tackles, including one tackle for a loss (8/31). •Had 38 tackles, 15 TFL and 2.5 sacks at Jones County

in 2018.

 Racked up 243 total tackles and 16 sacks in high school.

•Was a second-team all-state selection in 2015 and 2016.

•2A Defensive Player of the Year as a senior.

#### CAREER STATS

YEAR	GP/GS	UA	Α	TTL	TFL-YDS	SCK-YDS	PD	QBH
2019	4/4	5	7	12	2.0-7	1.0-6	0	1

#### **CAREER HIGHS**

 Tackles
 5 vs. Duke, 9/28/19

 Tackles for Loss
 1.0, 2x; last vs. Furman, 9/14/19

 Sacks
 1.0 vs. Furman, 9/14/19

#### 98 ROB PORCHER

DL | 6-1 | 275 | R-So.
 Orlando, Fla. (Dr. Phillips)

•Had a 0.5 sack, 0.5 TFL and made two tackles vs. Old Dominion (9/7).

•Had 1.0 TFL vs. Virginia (11/23/18).

Racked up three tackles at Duke (9/29/18).

Had his first career TFL vs. William & Mary (9/8/18).
Totaled 104 tackles, 40 tackles for a loss, 17 sacks two fumble recoveries and an interception as a senior at Dr. Phillips.

•Orlando Sentinel's 2016 Defensive Player of the Year. •Born in Detroit.

•Father, Robert III, played 12 seasons for the Detroit Lions and was a three-time Pro Bowl selection.

#### CAREER STATS

YEAR	GP/GS	UA	Α	TTL	TFL-YDS	SCK-YDS	PD	QBH
2018	11/0	5	8	13	2.0-3	1.0-0	0	0
2019	4/0	1	1	2	0.5-1	0.5-1	0	0
TOTALS	5 15/0	6	9	15	2.5-4	1.5-2	0	0

#### CAREER HIGHS

Tackles	3 at Duke, 9/29/18
Tackles for Loss	1.0, 2x; last vs. Virginia, 11/23/18
Sacks	1.0 vs. Virginia, 11/23/18

•Had his first career sack and two tackles at Miami

#### **96 NORELL POLLARD**

DL | 6-0 | 265 | Fr.
 Apopka, Fla. (Wekiva)

(10/5)

Made one tackle vs. Duke (9/27).
Made three tackles vs. Old Dominion (9/7).
Made four tackles in first career game at Boston College (8/31).
A three-star recruit according to 247 Sports' composite ranking.
Registered 13.0 sacks as a junior.
2017 third-team all-state selection by Florida HS Football.
CAREER STATS

YEAR	GP/GS	UA	Α	TTL	TFL-YDS	SCK-YDS	PD	QBH
2019	4/0	З	7	10	1.0-9	1.0-9	0	0

#### CAREER HIGHS

Tackles	4 vs. Boston College, 8/31/19
Tackles For Lo	<b>555</b> 1.0 at Miami, 10/5/19
Sacks	1.0 at Miami, 10/5/19

#### 93 MARIO KENDRICKS

DL | 6-0 | 293 | Fr.
 Kissimmee, Fla. (Osceola)

Had a sack at Miami (10/5).Had a TFL for eight yards vs. Furman (9/14).

Recorded a 0.5 sack, first of his career, 0.5 TFL and made two tackles vs. Old Dominion (9/7).
Made two tackles including one for loss in first career game at Boston College (8/31).
A three-star recruit according to 247 Sports' composite ranking.
Had 16.0 sacks, an interception and averaged three tackles per game as a junior.
Enjoys fishing in his spare time.

#### CAREER STATS

 YEAR
 GP/GS
 UA
 A
 TTL
 TFL-YDS
 SCK-YDS
 PD
 QBH

 2019
 5/0
 5
 1
 6
 3.5-16
 1.5-5
 0
 0

#### CAREER HIGHS

 Tackles
 2, 2x; last vs. Old Dominion, 9/7/19

 Tackles for Loss
 1.0, 3x; last at Miami, 10/5/19

 Sacks
 1.0 at Miami, 10/5/19

## 91 JOSH FUGA

DL | 6-2 | 308 | Fr. Woodbridge, Va. (Freedom)

•A three-star recruit according to 247 Sports' composite ranking.

Named first-team offensive and defensive lineman and the Defensive Player of the Year by InsideNOVA.
Named Defensive Player of the Year and all-region by UltimateRecruit.com.

#### CAREER STATS

 YEAR
 GP/GS
 UA
 A
 TTL
 TFL-YDS
 SCK-YDS
 PD
 QBH

 2019
 0/0
 0
 0
 0
 0-0
 0-0
 0
 0

## 46 ELI ADAMS

DL | 5-11 | 240 | R-Fr.
 Rock Hill, S.C. (South Pointe)

•Had one tackle at Miami (10/5).

Had 0.5 TFL for one yard vs. Duke (9/27).
Made his first career start and made a career-high seven tackles vs. Furman (9/14).
Recorded his first career TFL and made a tackle vs. Old Dominion (9/7).
Made first two career tackles at Boston College (8/31).
Redshirted in 2018.
Played in three games against Boston College (11/3/18), Virginia (11/23/18) and Marshall (12/1/18).
Father's cousin, Jeff Burris, was an All-American safety at Notre Dame, a first-round NFL Draft pick of the Buffalo Bills who played 10 seasons in the NFL.

#### CAREER STATS

YEAR	GP/GS	UA	Α	TTL	TFL-YDS	SCK-YDS	PD	QBH
2018	3/0	0	0	0	0-0	0-0	0	0
2019	5/2	3	9	12	1.5-3	0.0-0	0	2
TOTALS	8/2	3	9	12	1.5-3	0.0-0	0	2

#### CAREER HIGHS

Tackles	7 vs. Furman, 9/14/19
Tackles for Loss	1.0 vs. Old Dominion, 9/7/19

## **41 JAYLEN GRIFFIN**

DL | 6-1 | 260 | R-So.
 Rome, Ga. (Rome)

•Had three tackles, 1.5 sacks and recovered a fumble at Miami (10/5).

•Made three tackles and 0.5 TFL vs. Duke (9/28).

•Made one tackle vs. Furman (9/14).

•Set career-highs in tackles (four), TFLs (1.0) and sacks (1.0) vs. Old Dominion (9/7).

•Made two tackles at Boston College (8/31).

Played in eight games in 2018.

Registered a tackle vs. William & Mary (9/8/18).

Redshirted in 2017.

First-team 5A All-State by the Georgia Sportswriters.
Honorable Mention 5A All-State by the Atlanta Journal-Constitution.

#### CAREER STATS

YEAR	GP/GS	UA	Α	TTL	TFL-YDS	SCK-YDS	PD	QBH
2018	8/0	0	1	1	0.0-0	0.0-0	0	0
2019	5/0	6	7	13	3.0-15	2.5-15	0	1
TOTAL	S 13/0	6	8	14	3.0-15	2.5-15	0	1

#### CAREER HIGHS

Tackles	4 vs. Old Dominion, 9/7/19					
Tackles for Loss	1.5 at Miami, 10/5/19					
Sacks	1.5 at Miami, 10/5/19					

## **LINEBACKERS**

### **23 RAYSHARD ASBHY**

LB | 5-10 | 237 | Jr.
 Chesterfield, Va. (L.C. Bird)

Had 11 tackles, 2.0 TFLs and one sack at Miami (10/5).
Leads Tech with 46 tackles. His 8.0 TFL lead the conference.
Made eight tackles and 1.5 TFL vs. Duke (9/27).
Made four tackles, had a TFL and a 0.5 sack vs. Furman (9/14).

•Made a team-high 10 tackles vs. Old Dominion (9/7). •Led Tech with 13 tackles, 3.5 TFL and 1.0 sack at

Boston College (8/31).

2018 All-ACC Honorable Mention

•Led the team and tied for third in the ACC with 105 total tackles in 2018.

•Tied for second on the squad with 9.5 TFL.

•Was the Hokies' top tackler in six games.

•Led Tech with 15 tackles and had 1.0 TFL and a forced fumble vs. Marshall (12/1/18).

•Had eight tackles and recovered a fumble vs. Virginia (11/23/18).

Posted 14 tackles and 1.0 TFL vs. Miami (11/17/18).
Racked up 11 tackles and had his first career sack vs. Georgia Tech (10/25/18).

•Had 11 tackles to lead the team including 1.0 TFL at North Carolina (10/13/18).

•Registered 2.0 TFL for the second time this season vs. Notre Dame (10/6/18).

•Racked up a career-high 15 tackles and had a PBU at Duke (9/29/18).

•Posted nine tackles, a PBU and 1.0 TFL at Old Dominion (9/22/18).

•ACC Linebacker of the Week (9/4/18).

•Posted seven tackles, 2.0 TFL and forced a fumble in his first career start at Florida State (9/3/18).

#### CAREER STATS

YEAR	GP/GS	UA	Α	TTL	TFL-YDS	SCK-YDS	INT	BU	PD
2017	13/0	0	0	0	0.0-0	0.0-0	0	0	0
2018	12/11	57	48	105	9.5-35	1.0-5	0	2	2
2019	5/5	21	25	46	8.0-27	2.5-17	0	1	1
TOTALS	5 30/16	78	73	151	17.5-62	3.5-22	0	3	3

#### CAREER HIGHS

Tackles	15, 2x; last vs. Marshall, 12/1/18
Tackles for Loss	3.5 vs. Boston College, 8/31/19
Sacks	1.0, 3x; last at Miami, 10/5/19

### **4 DAX HOLLIFIELD**

LB | 6-1 | 232 | So.
 Shelby, N.C. (Shelby)

Made one tackle at Miami (10/5).

Made four tackles vs. Duke (9/27).
Made a team-high 10 tackles and forced a fumble vs. Furman (9/14).

•Made eight tackles vs. Old Dominion (9/7).

Made four tackles at Boston College (8/31).

•Had three tackles and forced a fumble vs. Cincinnati (12/31/18).

Posted nine tackles vs. Marshall (12/1/18).

Had six tackles, 1.0 TFL, a pass breakup and a

fumble recovery vs. Virginia (11/23/18). •Racked up six tackles, 1.0 sack and 3.0 TFL vs. Miami (11/17/18).

Recorded his first career sack at Pitt (11/10/18).
Started in place of an injured LB Dylan Rivers and posted had 10 tackles vs. Boston College (11/3/18).
Posted six tackles vs. Georgia Tech (10/25/18).

•Racked up seven tackles and 1.0 TFL at North Carolina (10/13/18).

## •Pro Football Focus ACC Team of the Week (10/18/18)

Tallied two tackles and 0.5 TFL at Duke (9/29/18).
Had five tackles and 1.5 TFL vs. William & Mary (9/8/18).
Turned in 150 tackles, 32 tackles for loss, eight sacks, two forced fumbles and one fumble recovery as a senior.
2018 U.S. Army All-American.

2017 MaxPreps.com All-American.

•Four-time NC Preps All-State selection and the Charlotte Observer's All-Region Defensive Player of the Year. •Is an avid welder.

#### CAREER STATS

YEAR	GP/GS	UA	Α	TTL	TFL-YDS	SCK-YDS	INT	BU	PD
2018	13/6	27	35	62	8.0-35	2.0-15	0	1	1
2019	5/5	7	20	27	0.0-0	0.0-0	0	0	0
TOTAL	S 18/11	34	55	89	8.0-35	2.0-15	0	1	1

#### **CAREER HIGHS**

Tackles	10, 2x; last vs. Furman, 9/14/19
Tackles for Loss	3.0 vs. Miami, 11/17/18
Sacks	1.0, 2x; last vs. Miami, 11/17/18

## 44 DYLAN RIVERS

LB | 6-1 | 237 | Jr.
 Sherando, Va. (Sherando)

Made one tackle at Miami (10/5).
Wore Frank Beamer's No. 25 jersey for the first time in his career vs. Furman (9/14).
Made one tackle vs. Old Dominion (9/7).
Had two tackles and registered his first career interception vs. Cincinnati (12/31/18).
DNP vs. Boston College (11/3/18) and at Pitt (11/10/18)

due to injury.

•Posted a sack and three tackles at North Carolina (10/13/18).

•Had two QB hurries, seven tackles and 0.5 TFL at Duke (9/29/18)

•Led the team with nine tackles and had a half sack at Old Dominion (9/22/18).

•Racked up seven tackles in his first career start at Florida State (9/3/18).

Appeared in seven games on special teams in 2017.
Recorded two tackles against Oklahoma State in the Camping World Bowl (12/28/17).

•A consensus four-star recruit as rated by ESPN, Scout and 247Sports.

•No. 1 linebacker in Virginia by Scout, the No. 7 player in the state by 247Sports and the No. 14 player in the state by ESPN.

#### CAREER STATS

 YEAR
 GP/GS
 UA
 A
 TTL TFL-YDS SCK-YDS
 INT
 BU
 PD

 2017
 7/0
 2
 1
 3
 0.0-0
 0.0-0
 0
 0
 0

 2018
 10/7
 17
 18
 35
 2.0-8
 1.5-8
 1
 1
 2

 2019
 5/0
 1
 1
 2
 0-0
 0-0
 0
 0
 0

 TOTALS
 22/7
 20
 20
 40
 2.0-8
 1.5-8
 1
 1
 2

#### **CAREER HIGHS**

 Tackles
 9 at Old Dominion, 9/22/18

 Tackles for Loss
 1.0 at North Carolina, 10/13/18

 Sacks
 1.0 at North Carolina, 10/13/18

## **34 ALAN TISDALE**

LB | 6-3 | 220 | R-Fr.
 Greensboro, N.C. (Page)

Had a career-high nine tackles at Miami (10/5).
Had seven tackles and had his first career TFL vs. Duke (9/27).

Made one tackle vs. Old Dominion (9/7).

•Made five tackles in first career game at Boston College (8/31).

Redshirted in 2018.

Accumulated 112 tackles, 17.5 tackles for loss, three sacks and two interceptions as a senior at Page.
Three-time all-state, all-area and all-conference selection.

#### CAREER STATS

 YEAR
 GP/GS
 UA
 A
 TTL TFL-YDS SCK-YDS
 INT
 BU
 PD

 2019
 5/0
 6
 16
 22
 1.0-1
 0-0
 0
 1
 1

#### **CAREER HIGHS**

Tackles9 at Miami, 10/5/19Tackles for Loss0.5, 2x; last at Miami, 10/5/19

## **15 KESHON ARTIS**

LB | 6-0 | 235 | So. Chesapeake, Va.. (Oscar Smith)

Made one tackle vs. Duke (9/27).
Made one tackle at Boston College (8/31).
Played in 11 games in 2018.
Had a key role on special teams.
Recorded a tackle vs. Marshall (12/1/18).
Was a two-time first team all-state linebacker and the 2016 6A South Region Player of the Year.
Family cousin, Kenny Easley, was a five-time Pro Bowl selection with the Seattle Seahawks and was voted into the Pro Football Hall of Fame in 2017.
Majoring in business information technology.

#### CAREER STATS

YEAR	GP/GS	UA	Α	TTL T	FL-YDS SCI	K-YDS	INT	BU	PD	
2019	4/0	2	0	2	0-0	0-0	0	0	0	

#### **CAREER HIGHS**

Tackles 1, 2x; last vs. Duke, 9/28/19

### 38 AMARÉ BARNO

LB | 6-6 | 235 | Jr.
Blythewood, S.C. (Westwood/Butler CC)

•Played for head coach Tim Schaffner at Butler Community College in El Dorado, Kan. •Tallied 66 tackles, 14 TFL and 4.5 sacks in 2018 at Butler.

Tallied 91 total tackles (52 solo), 5.5 sacks, two INTs and three forced fumbles in his career.
Tech's tallest player on the defensive side of the ball.

#### CAREER STATS

 YEAR
 GP/GS
 UA
 A
 TTL TFL-YDS SCK-YDS
 INT
 BU
 PD

 2019
 0/0
 0
 0
 0-0
 0-0
 0
 0
 0

## DEFENSIVE BACKS

### **1 REGGIE FLOYD**

 DB | 6-0 | 222 | Sr. Manassas, Va. (Stonewall Jackson)

•Had four tackles and a career-high four pass breakups at Miami (10/5).

•Had eight tackles and 0.5 TFL vs. Duke (9/27).

•Made five tackles and had 0.5 TFL vs. Furman (9/14).

•Made four tackles vs. Old Dominion (9/7).

•Made nine tackles and broke up a pass at Boston College (8/31).

•Ranked second on the squad with 88 total tackles and tied for second with 9.5 TFL in 2018.

 Led the Hokies with eight tackles vs. Cincinnati (12/31/18).

Had six tackles and 0.5 TFL vs. Virginia (11/23/18).
Finished second on the team with 11 tackles vs. Miami (11/17/18).

•Posted a team-high six tackles and 1.5 TFL at Pitt (11/10/18).

Had six tackles and 0.5 TFL vs. Boston College (11/3/18).
Ranked second on the team with nine tackles at North Carolina (10/13/18).

•Racked up seven tackles and picked off his second pass of the season vs. Notre Dame (10/6/18).

•ACC Defensive Back of the Week (10/1/18).

•Had eight tackles, 2.5 TFL, an interception and a PBU at Duke (9/29/18).

•Tallied seven tackles and 2.0 TFL vs. William & Mary (9/8/18).

•Led the Hokies with nine tackles to go along with 2.0 TFL at Florida State (9/3/18).

#### CAREER STATS

YEAR	GP/GS	UA	Α	TTL	TFL-YDS	SCK-YDS	INT	BU	PD
2016	12/0	0	1	1	0.5-7	0.5-7	0	0	0
2017	13/12	44	28	72	3.0-9	0.0-0	3	1	4
2018	13/13	56	32	80	9.5-17	0.0-0	2	1	3
2019	5/5	15	15	30	1.0-1	0.0-0	0	4	4
TOTALS	43/30	115	76	191	14.0-34	0.5-7	5	6	11

#### **CAREER HIGHS**

Tackles	11 vs. Miami, 11/17/18
Tackles for Loss	2.5 at Duke, 9/29/18
Sacks	0.5 vs. East Carolina, 9/24/16
Interceptions	1, 5x; last vs. Notre Dame, 10/6/18
Pass Breakups	3 at Miami, 10/5/19

## **17 DIVINE DEABLO**

DB | 6-3 | 223 | R-Jr.

Winston-Salem, N.C. (Mount Tabor)

•Made five tackles, broke up a pass and forced a fumble at Miami (10/5).

•Made seven tackles vs. Duke (9/27).

•Made eight tackles wearing the Beamer No. 25 jersey vs. Old Dominion (9/7).

•Made 10 tackles and 0.5 TFL at Boston College (8/31). •Posted four tackles and 1.0 TFL wearing the Beamer No. 25 jersey at Pitt (11/10/18).

#### •Registered a career-high 14 tackles, 1.0 TFL, one pass breakup and a fumble recovery vs. Boston College (11/3/18).

•Racked up eight tackles and 0.5 TFL vs Georgia Tech (10/25/18).

•DNP vs. Notre Dame (10/6/18) due to injury.

- DNP at Old Dominion (9/22/18) due to injury.
- Had four tackles and 2.0 TFL at Florida State (9/3/18).Played in four games at safety in 2017.

•Suffered an injury vs. Old Dominion (9/23/17) and received a medical hardship waiver.

•Played in all 14 games as a true freshman, making four tackles and forcing a fumble on special teams while working at wide receiver.

## Named after his great-grandfather, an American Indian.

•First name was intended to "even out" his last name, pronounced like the Spanish word for devil.

#### CAREER STATS

YEAR	GP/GS	UA	Α	TTL	TFL-YDS	SCK-YDS	INT	BU	PD
2016	14/0	2	2	4	0.0-0	0.0-0	0	0	0
2017	4/0	6	2	8	1.5-6	0.5-5	1	3	4
2018	11/11	35	20	55	4.5-21	0.0-0	0	2	2
2019	5/5	16	17	33	1.5-2	0.0-0	0	1	1
TOTALS	5 34/16	59	41	100	7.5-29	0.5-5	1	6	7

#### CAREER HIGHS

Tackles	14 vs. Boston College, 11/3/18
Tackles for Loss	2.0 at Florida State, 9/3/18
Sacks	0.5 at East Carolina, 9/16/17
Interceptions	1, vs. Old Dominion, 9/23/17
Pass Breakups	2 at East Carolina, 9/16/17

#### **26 JOVONN QUILLEN**

 DB | 6-0 | 188 | Sr. Hampton, Va. (Hampton)

•Made one tackle at Miami (10/5).

- •Made one tackle vs. Duke (9/27).
- •Made two tackles vs. Furman (9/14).

Had six tackles vs. Cincinnati (12/31/18).

Tallied three tackles and a PBU vs. Marshall (12/1/18).
Had two tackles, a PBU and recovered a blocked punt for a TD, the first of his career, vs. Virginia (11/23/18).

Had a career-high eight tackles, 0.5 TFL and a pass breakup vs. Boston College (11/3/18).
Recovered a fumble in the fourth quarter that set up the game-winning TD drive at North Carolina (10/13/18).
Also made a TD-saving tackle after an 80-yard catch earlier in the drive.

•Had six tackles and his first career sack vs. Notre Dame (10/6/18).

•Wore the No. 25 for the second time in his career at Old Dominion (9/22/18).

•Partially blocked a punt wearing Frank Beamer's No. 25 at Virginia (11/24/17).

•Made three tackles on special teams and blocked a punt vs. Pitt (11/18/17).

#### CAREER STATS

YEAR	GP/GS	UA	Α	TTL	TFL-YDS	SCK-YDS	INT	BU	PD	
2016	11/0	1	2	3	0.0-0	0.0-0	0	0	0	
2017	11/0	3	2	5	0.0-0	0.0-0	0	1	1	
2018	12/1	24	15	42	1.5-4	1.0-3	0	4	4	
2019	4/1	2	3	5	0-0	0.0-0	0	0	0	
TOTALS	39/3	32	21	53	1.5-4	1.0-3	0	5	5	

#### **CAREER HIGHS**

Tackles	8 vs. Boston College, 11/3/18
Pass Breakups	1, 5x; last vs. Marshall, 12/1/18

### **3 CALEB FARLEY**

DB | 6-2 | 207 | R-So.
 Hickory, N.C. (Maiden)

 Is tied with teammate CB Jermaine Waller for the ACC lead with three INTs.
 Tied his career-high with two interceptions at Miami

(10/5).

Leads the ACC with eight passes defended.

•Had an interception, one pass breakup and three tackles vs. Furman (9/14).

•Made three tackles vs. Old Dominion (9/7).

•Made four tackles and broke up two passes at Boston College (8/31).

Named an honorable mention pick for the Mayo Clinic Comeback Player of the Year Award.

•Tallied three tackles and two PBUs vs. Virginia (11/23/18).

•Had four tackles at Pitt (11/10/18).

 Racked up four tackles and two PBUs vs. Boston College (11/4/18).

Had three tackles, a pass breakup and a 32-yard kick off return at North Carolina (10/13/18).
ACC Defensive Back of the Week (9/4/18)
Had a sack and two interceptions in his first collegiate game at Florida State (9/3/18).
Redshirted in 2017 after suffering a knee injury during

fall camp. •Second team all-state quarterback behind teammate

Hendon Hooker.

•His 58 total touchdowns in a single season ranks third in North Carolina history.

•Was a 100-meter state champion in North Carolina.

#### **CAREER STATS**

YEAR	GP/GS	UA	Α	TTL	TFL-YDS	SCK-YDS	INT	BU	PD
2018	13/12	29	7	36	1.0-2	1.0-2	2	7	9
2019	5/5	7	5	12	0.0-0	0.0-0	3	5	8
TOTALS	5 18/17	36	12	48	1.0-2	1.0-2	5	12	17

#### **CAREER HIGHS**

Tackles	4, 5x; last vs. Boston College, 8/31/19
Tackles for Loss	1.0 at Florida State, 9/3/18
Sacks	1.0 at Florida State, 9/3/18
Interceptions	2, 2x; last at Miami, 10/5/19
Pass Breakups	2, 4x; last vs. Boston College, 8/31/19

## 18 TYREE RODGERS

• DB | 6-1 | 180 | R-Jr. Camden, N.J. (Camden Catholic)

•Wore Frank Beamer's No. 25 and made one tackle at Boston College (8/31).

Had 1.0 TFL vs. Marshall (12/1/18).

•Had three solo tackles at Pitt (11/10/18).

•Posted three tackles and forced a fumble in the fourth quarter at the goal line that set up the game-winning TD drive at North Carolina (10/13/18).

## •Had a career-high six tackles in his first career start vs. Notre Dame (10/6/18).

•Played in seven games as a redshirt freshman, primarily on special teams.

#### CAREER STATS

YEAR	GP/GS	UA	Α	TTL	TFL-YDS	SCK-YDS	INT	BU	PD
2017	7/7	0	0	0	0.0-0	0.0-0	0	0	0
2018	12/3	11	7	18	1.0-3	0.0-0	0	0	0
2019	5/0	1	0	1	0-0	0.0-0	0	0	0
TOTALS	24/3	12	7	19	1.0-3	0.0-0	0	0	0

6 vs. Notre Dame, 10/6/18

1.0 vs. Marshall, 12/1/18

#### CAREER HIGHS

Tackles Tackles for loss

### **7 DEVON HUNTER**

DB | 6-0 | 227 | R-So.
 Chesapeake, Va. (Indian River)

•Made one tackle vs. Duke (9/27).

•Made one tackle vs. Furman (9/14).

Played in four games before redshirting in 2018.Made one stop in the season-opener at Florida State

(9/3/18).

•Started and recorded five tackles and a sack at Old Dominion (9/22/18).

•Played in 10 games in 2017.

•A five-star recruit as rated by Scout and a four-star by ESPN and 247Sports.

Rated as the No. 1 safety in the state by Scout and the No. 3 player in the state by ESPN and 247Sports.
Selected to play in the U.S. Army All-American Bowl.

#### **CAREER STATS**

YEAR	GP/GS	UA	Α	TTL	TFL-YDS	SCK-YDS	INT	BU	PD	
2017	10/0	0	1	1	0.0-0	0.0-0	0	0	0	
2018	4/1	4	4	8	1.0-1	1.0-1	0	0	0	
2019	5/0	1	1	2	0-0	0.0-0	0	0	0	
TOTALS	18/1	5	6	11	1.0-1	1.0-1	0	0	0	

#### CAREER HIGHS

Tackles	5 at Old Dominion, 9/22/18
Tackles for Loss	1.0 at Old Dominion, 9/22/18
Sacks	1.0 at Old Dominion, 9/22/18

### **22 CHAMARRI CONNER**

 DB | 6-0 | 211 | So. Jacksonville, Fla. (Trinity Christian Academy)

Made five tackles, broke up a career-high three passes and forced a fumble at Miami (10/5).
Made five tackles and broke up a pass vs. Duke (9/27).

•Made a career-high eight tackles and had a sack vs. Furman (9/14).

 Recorded his first career sack, first two career TFLs and made four tackles vs. Old Dominion (9/7).
 Made five tackles in first career start at Boston

## <sup>\*</sup> 2019 **VIRGINIA TECH** *FOOTBALL*

#### College (8/31).

•Had four tackles vs. Marshall (12/1/18). -Wore Frank Beamer's No. 25 at North Carolina (10/13/18).

Racked up five tackles - including three solo stops - vs. William & Mary (9/8/18).

•Led Trinity Christian Academy to a 9-4 record as at the 5A level as a senior, following four-straight 3A titles. A ballhawk safety who tallied 107 tackles, including 58 solo stops, 1.5 sacks, one forced fumble and one fumble recovery.

#### CAREER STATS

YEAR	GP/GS	UA	Α	TTL	TFL-YDS	SCK-YDS	INT	BU	PD
2018	13/0	8	5	13	0.0-0	0.0-0	0	0	0
2019	5/5	20	7	27	4.0-28	3.0-24	0	4	4
TOTALS	5 17/4	28	12	40	4.0-28	3.0-24	0	4	4

#### **CAREER HIGHS**

Tackles	8 vs. Furman, 9/14/19
Tackles for Loss	2.0 vs. Old Dominion, 9/7/19
Sacks	1.0, 3x; last at Miami, 10/5/19
Breakups	3 at Miami, 10/5/19

### **9 KHALIL LADLER**

DB | 5-11 | 190 | R-Jr. Stone Mountain, Ga. (IMG Academy)

•Made one tackle vs. Duke (9/27).

•Made one tackle vs. Furman (9/14). •Had a pass breakup, five tackles and forced two fumbles

vs. Cincinnati (12/31/18).

•Had a career-high 12 tackles vs. Georgia Tech (10/25/18).

Had eight tackles and a fumble recovery at North Carolina (10/13/18).

•Led the team with nine tackles and had his first career sack vs. Notre Dame (10/6/18).

•Had six tackles and a pass breakup at Duke (9/29/18). Registered four tackles and 1.5 TFL vs. William & Mary (9/8/18).

-Had two tackles, 1.0 TFL, a fumble recovery and a pass breakup at Florida State (9/3/18).

#### CAREER STATS

YEAR	GP/GS	UA	Α	TTL	TFL-YDS	SCK-YDS	INT	BU	PD
2017	13/2	4	8	12	2.0-2	0.0-0	0	1	1
2018	13/11	40	26	66	4.5-16	1.0-8	0	3	3
2019	5/0	1	4	5	0-0	0.0-0	0	0	0
TOTALS	5 31/13	45	38	83	6.5-18	1.0-8	0	4	4

#### **CAREER HIGHS**

Tackles	12 vs. Georgia Tech, 10/25/18
Tackles for Loss	1.5, 2x; last vs William & Mary, 9/8/18
Pass Breakups	1, 3x; last vs. Notre Dame, 10/6/18

## **28 JERMAINE WALLER**

DB | 6-1 | 180 | So. Washington, D.C. (Avalon School)

Is tied with teammate CB Caleb Farley for the ACC lead with three INTs.

Had five tackles, 0.5 sack and a career-high two interceptions at Miami (10/5).

•Made four tackles and 1.0 TFL for three yards vs. Duke (9/27).

-Started and made two tackles vs. Furman (9/14). Made his first career start and had a career-high seven tackles and his first career sack vs. Old Dominion (9/7).

Had first career interception and a career-high six tackles at Boston College (8/31). Posted a pass breakup vs. Marshall (12/1/18). Forced a fumble at Pitt (11/10/18).

 Had two tackles at Old Dominion (9/22). Registered his first career tackle at Florida State (9/3)

Threw for more than 2,600 yards and 24 touchdowns as a quarterback before at Archbishop Carroll. •Tallied six interceptions as a junior and was on The Washington Post's All-Met preseason watch list in 2017.

#### CAREER STATS

YEAR	GP/GS	UA	Α	TTL	TFL-YDS	SCK-YDS	INT	BU	PD
2018	12/0	7	0	7	0.0-0	0.0-0	0	1	1
2019	5/4	18	6	24	2.5-18	1.5-15	3	0	З
TOTALS	5 17/4	25	6	31	2.5-18	1.5-15	3	1	4

#### CAREER HIGHS

Tackles	7 vs. Old Dominion, 9/7/19
Tackles for Loss	1.0, 2x; last vs. Duke, 9/28/19
Sacks	1.0 vs. Old Dominion, 9/7/19
Pass Breakups	1 vs. Marshall, 12/1/18
Interceptions	2 at Miami, 10/5/19

### 2 JEREMY WEBB

DB | 6-4 | 205 | R-Jr.

East Mims, Fla. (Stevenson/ASA College)

Expected to see playing time after recovering from two separate Achilles tendon tears in 2018. 2017 first-team Northeast Football All-Conference at ASA College in Brooklyn.

Racked up 29 tackles and four pass breakups. • His older brother, Ego Ferguson, was a defensive lineman at LSU and was a second-round NFL Draft pick of the Chicago Bears.

#### CAREER STATS

YEAR	GP/GS	UA	Α	TTL	TFL-YDS	SCK-YDS	INT	BU	PD
2019	0/0	0	0	0	0-0	0.0-0	0	0	0

### **27 ARMANI CHATMAN**

DB | 5-11 | 195 | R-Fr.

Virginia Beach, Va. (Bishop Sullivan Catholic)

Made three tackles at Miami (10/5).

Made first career tackle at Boston College (8/31). Played in two games before redshirting in 2018. Saw action against Miami (11/17/18) and Virginia (11/23/18).

Represented the United States on the U19 National Team in the 2018 International Bowl IX. Majoring in criminology.

#### CAREER STATS

YEAR GP/GS UA A TTL TFL-YDS SCK-YDS INT BU PD 2018 2/0 0 0 0 0.0-0 0.0-0 0 0 0 0-0 0.0-0 0 0 0 2019 5/0 2 3 5 TOTALS 7/0 2 3 5 0.0-0 0.0-0 0 0 0

#### CAREER HIGHS

Tackles 3 at Miami, 10/5/19

## SPECIALISTS

### **91 OSCAR BRADBURN**

■ P | 6-1 | 221 | Jr. Sydney, Australia | Sydney Secondary

-Had seven punts for an average of 50.4 yards at Miami (10/5).

-Leads the ACC and ranks third in the nation with a 48.4-yard gross punting average.

Landed three punts inside the 20-yard line and had a long punt of 53 yards while wearing Frank Beamer's No. 25 jersey vs. Duke (9/27).

Had three punts 50 yards or more and two inside the 20-yard line vs. Furman (9/14).

Had two punts 50 yards or more and had the highest gross average of his career, 56.7 yards, vs. Old Dominion (9/7).

Downed two punts inside the 20-yard line and had a long of 53 yards at Boston College (8/31).

-2018 All-ACC Honorable Mention

•Finished third in the ACC with a 42.6-yard gross punting average and tied for second in the ACC with 23 punts inside the 20 in 2018.

Had four punts land inside the 20 and averaged 42.4 yards per punt vs. Virginia (11/23/18).

#### Booted a career-long 72-yard punt and averaged 45.0 yards per punt vs. Boston College (11/3/18). Racked up 301 punting yards, averaged 43.0 yards

per punt and placed two punts inside the 20 at North Carolina (10/13/18).

Averaged 42.0 yards per punt vs. Notre Dame (10/6/18).

•Wore Frank Beamer's No. 25 for the second time in his career at Duke (9/29/18)

Placed four punts inside the 20 and didn't allow a return at Florida State (9/3/18).

#### Allowed only 42 punt return yards in 2017, a total that ranked seventh in the Power Five.

Placed three punts inside the 20-yard line and averaged 46.5 yards per punt playing in his first American rules

football game vs. West Virginia (9/3/18). Played Australian Rules Football for Sydney Swans Academy

•Trained at Pro Kick Australia, a training facility in Melbourne that produced two of the three finalists for the 2016 Ray Guy Award.

#### CAREER STATS

YEAR	GP	NO.	YDS	AVG	LNG	ΤВ	FC	120	50+
2017	13	66	2,798	42.4	57	6	32	24	12
2018	13	69	2,940	42.6	72	5	32	23	8
2019	5	25	1,210	48.4	69	2	14	10	13
TOTALS	5 31	160	6,948	43.4	72	13	78	57	33

#### **CAREER HIGHS**

Punts	9 vs. Old Dominion, 9/22/18
Punting Yards	372 vs. West Virginia, 9/3/17
Gross Average	56.7 vs. Old Dominion, 9/7/19
Long Punt	72 vs. Boston College, 11/3/18

## 93 BRIAN JOHNSON

■ K | 6-1 | 191 | R-Jr.

Washington, D.C. (Gonzaga)

Went a perfect 6 for 6 on extra points at Miami (10/5).
Went 1 for 1 on field goals, making a 20-yarder, and was 1 for 1 on extra points vs. Duke (9/28).

•Went 1 for 2 on field goals, making a 35-yarder, and was 3 for 3 on extra points vs. Furman (9/14).

•Went 1 for 2 on field goals, making a 24-yarder, and was 4 for 4 on extra points vs. Old Dominion (9/7).

Went 4 for 4 on extra points vs. Old Dominion (97).
Went 4 for 4 on extra points at Boston College (8/31).
Went 2 for 2 on field goals including the go-ahead 42-

yard FG in overtime vs. Virginia (11/23/18). •Made a career-high three FGs vs. Notre Dame

(10/3/18).

Ranked eighth in the ACC in scoring (8.2 ppg) in 2018.
Had a career long 45-yard field goal and was 2 for 2 on field goals for the day vs. William & Mary (9/8/18).
Made a 29-yard field goal and was 3 for 3 on PATs at

Florida State (9/3/18)

Scored his first collegiate points on a point after attempt at East Carolina (9/16/18).

•Made his first career field goal as part of a 2 for 2 day kicking vs. Pitt (11/18/18).

#### FIELD GOALS

YEAR	GP	M-A	PCT.	20-29	30-39	40-49	50+	LNG	BLKD
2017	5	3-4	75.0	1-1	2-3	0-0	0-0	30	0
2018	13	12-18	66.7	4-4	5-5	3-8	0-1	45	0
2019	5	3-5	60.0	2-2	1-1	0-0	0-2	35	0
TOTALS	23	18-27	66.7	7-7	8-9	3-8	0-3	45	0

#### EXTRA POINTS

YEAR	M-A	POINTS
2017	5-5	14
2018	44-44	80
2019	18-18	27
TOTALS	67-67	121

### 96 PARKER ROMO

K | 5-11 | 170 | Jr.
 Peachtree City, Ga. (McIntosh/Tulsa)

•Kicked off seven times for four touchbacks at Miami (10/5). •Kicked off three times for three touchbacks vs. Duke

(9/27). •Kicked off five times for five touchbacks vs. Furman (9/14).

•Kicked off once for 62 yards vs. Old Dominion (9/7). •Appeared in the season opener at Boston College (8/31).

•Spent this past season at Tulsa.

•Led the No. 1 kickoff coverage unit in the American Athletic Conference.

•Mostly handled kickoffs, averaged 61.1 yards per kick, had 28 touchbacks.

#### FIELD GOALS

 YEAR
 GP
 M-A
 PCT.
 20-29
 30-39
 40-49
 50+
 LNG
 BLKD

 2019
 5
 0-0
 0
 0-0
 0-0
 0
 0
 0

#### EXTRA POINTS

YEAR M-A POINTS 2019 0-0 0

## 97 OSCAR SHADLEY

• LS | 6-0 | 246 | So. Naples, Fla. (Golden Gate)

Played in home opener vs. Old Dominion (9/7).
Played in season opener at Boston College (8/31).
Played in all 13 games in 2018 at long snapper.
Had a tackle on punt coverage vs. Miami (11/17/18).
Saw his first collegiate action at Florida State (9/3/18).

•Earned first-team all-state, first-team, all-region and U.S. Army All-American honors in 2017.

•Was listed as the top long snapper in the nation,

according to Rubio Long Snapping.

•Didn't have a single bad snap on 120 punts, 44 point after attempts and 11 field goals as a senior at Golden Gate.

2019 STATISTICS OVERALL: 3-2

**ACC**: 1-2

## HOME: 2-1

AWAY: 1-1

## NEUTRAL: 0-0

SCHEDULE & RESULTS	SCH	EDULE	& RESU	LTS
--------------------	-----	-------	--------	-----

DATE	VT (RANK)	OPPONENT (RANK)	TV	LOCATION	TIME/RESULT	ATTEND.	TOP RUSHER	TOP PASSER	TOP RECEIVER	TOP TACKLER
Aug. 31		at Boston College*	ACCN	Chestnut Hill, Mass.	L, 28-35	35,213	Keshawn King (10-33-0)	Ryan Willis (29-47-344-4)	Tayvion Robinson (6-72-1)	Rayshard Ashby (13)
Sept. 7		Old Dominion	ESPNU	Blacksburg, Va.	W, 31-17	57,282	Deshawn McClease (20-64-0)	Ryan Willis (16-28-272-2)	Tayvion Robinson (4-62-0)	Rayshard Ashby (10)
Sept. 14		Furman	ACCN	Blacksburg, Va.	W, 24-17	52,314	Keshawn King (12-119-0)	Ryan Willis (17-21-123-1)	Tayvion Robinson (4-31-0)	Dax Hollifield (10)
Sept. 27		Duke*	ESPN	Blacksburg, Va.	L, 45-10	59,537	Deshawn McClease (17-102-0)	Ryan Willis (7-18-112-1)	Tayvion Robinson (4-25-0)	R. Ashby/R. Floyd (8)
Oct. 5		at Miami*	ESPN	Miami Gardens, Fla.	W, 42-35	53,183	Hendon Hooker (16-76-1)	Hendon Hooker (10-20-184-3)	Dalton Keene (5-73-3)	Rayshard Ashby (11)
Oct. 12		Rhode Island	ACCN	Blacksburg, Va.	4:00 PM					
Oct. 19		North Carolina* (HC)		Blacksburg, Va.						
Nov. 2		at Notre Dame		Notre Dame, Ind.						
Nov. 9		Wake Forest*		Blacksburg, Va.						
Nov. 16		at Georgia Tech*		Atlanta, Ga.						
Nov. 23		Pitt*		Blacksburg, Va.		-				
Nov. 29		at Virginia*		Charlottesville, Va.						
Rankings li	isted (AP/USA	Today/CFP Ranking) HC - Hor	necomina *-A	ICC Game						

ngs listed (AP/USA Today/CFP Ranking) HC - Homecoming \* - ACC Game

TEAM STATISTICS	HOKIES	OPPONENT
SCORING	135	149
Points Per Game	27.0	29.8
Points Off Turnovers	35	42
FIRST DOWNS	99	100
Rushing	44	44
Passing	46	46
Penalty	9	10
RUSHING YARDAGE	748	850
Yards gained rushing	896	1017
Yards lost rushing	148	167
Rushing Attempts	210	197
Average Per Rush	3.6	4.3
Average Per Game	149.6	170.0
TDs Rushing	7	11
PASSING YARDAGE	1043	1122
Comp-Att-Int	80-136-5	93-156-6
Average Per Pass	7.7	7.2
Average Per Catch	13.0	12.1
Average Per Catch Average Per Game	208.6	224.4
TDs Passing	208.8	224.4
TOTAL OFFENSE	1791	1972
	346	
Total Plays		353
Average Per Play	5.2	5.6
Average Per Game	358.2	394.4
KICK RETURNS: #-Yards	15-310	6-125
PUNT RETURNS: #-Yards	6-39	6-72
INT RETURNS: #-Yards	6-20	5-1
KICK RETURN AVERAGE	20.7	20.8
PUNT RETURN AVERAGE	6.5	12.0
INT RETURN AVERAGE	3.3	0.2
FUMBLES-LOST	6-6	6-2
PENALTIES-Yards	26-227	34-265
Average Per Game	45.4	53.0
PUNTS-Yards	25-1210	24-1003
Average Per Punt	48.4	41.8
Net punt average	43.9	39.3
KICKOFFS-Yards	25-1553	26-1630
Average Per Kick	62.1	62.7
Net kick average	42.1	40.2
TIME OF POSSESSION/Game	29:23	30:37
3RD-DOWN Conversions	37/74	32/77
3rd-Down Pct	50%	42%
4TH-DOWN Conversions	3/4	8/12
4th-Down Pct	75%	67%
SACKS BY-Yards	17-108	10-68
MISC YARDS	0	0
TOUCHDOWNS SCORED	18	20
FIELD GOALS-ATTEMPTS	3-5	3-4
ON-SIDE KICKS	0-1	0-1
RED-ZONE SCORES	(18-19) 95%	(15-20) 75%
RED-ZONE TOUCHDOWNS	(15-19) 79%	(12-20) 60%
PAT-ATTEMPTS	(18-18) 100%	(18-19) 95%
ATTENDANCE	169133	88396
Games/Avg Per Game	3/56378	2/44198
Neutral Site Games		0/0
		4TH TOTAL

SCORE BY QUARTERS	1ST	2ND	3RD	4TH	TOTAL
Virginia Tech	44	21	35	35	135
Opponents	10	63	24	52	149

RUSHING									
NAME	GP	ATT	GAIN	LOSS	NET	AVG	TD	LONG	AVG/G
Deshawn McClease	5	72	293	14	279	3.9	1	45	55.8
Keshawn King	5	46	215	5	210	4.6	1	54	42.0
Hendon Hooker	4	23	109	37	72	3.1	1	15	18.0
Tre Turner	4	7	75	4	71	10.1	1	29	17.8
Ryan Willis	5	35	121	74	47	1.3	1	13	9.4
Caleb Steward	3	9	28	0	28	3.1	0	7	9.3
Tayvion Robinson	5	4	28	1	27	6.8	0	21	5.4
Jalen Holston	1	6	20	1	19	3.2	0	10	19.0
James Mitchell	5	3	5	0	5	1.7	2	3	1.0
Quincy Patterson II	2	1	2	0	2	2.0	0	2	1.0
TEAM	5	4	0	12	-12	-3.0	0	0	-2.4
TOTAL	5	210	896	148	748	3.6	7	54	149.6
OPPONENTS	5	197	1017	167	850	4.3	11	62	170.0
PASSING					507	VDC			

1 ASSING								
NAME	GP	EFFIC	ATT-CMP-INT	PCT	YDS	TD	LONG	AVG/G
Ryan Willis	5	137.62	69-114-5	60.5	851	8	72	170.2
Hendon Hooker	4	168.31	11-22-0	50.0	192	3	67	48.0
TOTAL	5	142.58	80-136-5	58.8	1043	11	72	208.6
OPPONENTS	5	131.38	93-156-6	59.6	1122	9	58	224.4

RECEIVING							
NAME	GP	NO.	YDS	AVG	TD	LONG	AVG/G
Tayvion Robinson	5	19	197	10.4	1	32	39.4
Tre Turner	4	12	138	11.5	1	32	34.5
Dalton Keene	5	11	100	9.1	3	26	20.0
James Mitchell	5	8	127	15.9	1	67	25.4
Kaleb Smith	5	8	116	14.5	1	25	23.2
Hezekiah Grimsley	5	7	152	21.7	2	55	30.4
Phil Patterson	5	6	72	12.0	1	20	14.4
Deshawn McClease	5	4	21	5.2	0	9	4.2
Keshawn King	5	3	19	6.3	0	13	3.8
Damon Hazelton	3	2	101	50.5	1	72	33.7
TOTAL	5	80	1043	13.0	11	72	208.6
OPPONENTS	5	93	1122	12.1	9	58	224.4

## 2019 STATISTICS

PUNT RETURNS		NO.	YDS	4	VG	тр	)	LONG
Hezekiah Grimsley		6	39		6.5	0		25
TOTAL		6	39		6.5	0	)	25
OPPONENTS		6	72	1	2.0	C	)	29
<b>KICKOFF RETURNS</b>								
NAME		NO.	YDS		VG	TD		LONG
Ferius Wheatley		7	182		26.0	C		71
Tayvion Robinson		3	64		21.3	C		29
Keshawn King		1	28	2	28.0	0		28
Caleb Steward		1	4		4.0	C		4
Caleb Farley Eli Adams		1	14		0.0	0		14
Deshawn McClease		1	14		8.0	0		18
		15	310		20.7	0		71
OPPONENTS		6	125		20.8	0		26
NTERCEPTIONS								
NAME		NO.	YDS	A	VG	TD		LONG
Iermaine Waller		3	23		7.7	C		23
Caleb Farley		3	-3		1.0	C		1
TOTAL		6	20		3.3	0		23
OPPONENTS		5	1		0.2	0		1
FUMBLE RETURNS		NO.	YDS	4	VG	TD	,	LONG
TOTAL		0	0		0.0	0		0
OPPONENTS		0	0		0.0	C	)	C
PUNTING NAME	NO.	YDS	AVG LOP					BLKD
Oscar Bradburn	25	1210		69 2			13	C
OTAL	25	1210	-	69 2			13	0
OPPONENTS	24	1003	41.8	<b>57</b> 1		8 8	4	0
	NO.	YDS	AVG	тв	ОВ	RETN	NET	YDLN
Parker Romo	16	1021	63.8	12	2	44	42.3	22
Brian Johnson	9	532	59.1	3	1	81	41.8	23
fotal	25	1553	62.1	15	3	125	42.1	22
Opponents	26	1630	62.7	11	0	310	40.2	24
FIELD GOALS							LG	BLK
		PCT 0	1-19 20-2	9 30-39	40-49	50-99		C
NAME FG	M-FGA		<b>1-19 20-2</b> D-0 2-2		<b>40-49</b> 0-0	0-2	35	
NAME FG Brian Johnson FIELD GOAL SEQUENCE BY	<b>M-FGA</b> 3-5	60.0	0-0 2-2	1-1		0-2	35	
NAME FG Brian Johnson FIELD GOAL SEQUENCE BY FG SEQUENCE	<b>M-FGA</b> 3-5	60.0		1-1		0-2		
IAME FG Brian Johnson IELD GOAL SEQUENCE BY FG SEQUENCE Boston College	<b>M-FGA</b> 3-5	60.0	0-0 2-2	<u>1-1</u> ECH		0-2	35	38
IAME FG Brian Johnson IELD GOAL SEQUENCE BY FG SEQUENCE Boston College DId Dominion	<b>M-FGA</b> 3-5	60.0	0-0 2-2 IRGINIA T (24	ech - - -		0-2	35	38 (34)
IAME FG Brian Johnson FIELD GOAL SEQUENCE BY FG SEQUENCE Boston College Did Dominion Furman	<b>M-FGA</b> 3-5	60.0	0-0 2-2 IRGINIA T (24	ECH - - - - - - - - - - - - - - - - - - -		0-2	35	38 (34) (22)
IAME FG Brian Johnson FIELD GOAL SEQUENCE BY FG SEQUENCE Boston College Did Dominion Furman Duke	<b>M-FGA</b> 3-5	60.0	0-0 2-2 IRGINIA T (24	ech - - -		0-2	35	38 (34)
IAME FG Brian Johnson IELD GOAL SEQUENCE BY CG SEQUENCE Boston College Did Dominion Furman Duke Miami	<b>M-FGA</b> 3-5	60.0	0-0 2-2 IRGINIA T (24	ECH - - - - - - - - - - - - - - - - - - -		0-2	35	38 (34) (22)
NAME         FG           Brian Johnson         FG           FELD GOAL SEQUENCE BY         FG           FG SEQUENCE         Boston College           Did Dominion         Furman           Duke         Miami           Rhode Island         Filand	<b>M-FGA</b> 3-5	60.0	0-0 2-2 IRGINIA T (24	ECH - - - - - - - - - - - - - - - - - - -		0-2	35	38 (34) (22)
IAME FG Brian Johnson IELD GOAL SEQUENCE BY FG SEQUENCE Boston College Did Dominion Furman Duke Miami Aiami Node Island North Carolina	<b>M-FGA</b> 3-5	60.0	0-0 2-2 IRGINIA T (24	ECH - - - - - - - - - - - - - - - - - - -		0-2	35	38 (34) (22)
AAME FG Brian Johnson FG SEQUENCE BY FG SEQUENCE Boston College DId Dominion Furman Duke Miami Rhode Island North Carolina North Carolina	<b>M-FGA</b> 3-5	60.0	0-0 2-2 IRGINIA T (24	ECH - - - - - - - - - - - - - - - - - - -		0-2	35	38 (34) (22)
IAME FG Srian Johnson IELD GOAL SEQUENCE BY G SEQUENCE Boston College DId Dominion Furman Juke Miami Rhode Island Jorth Carolina Jorth Carolina Jorthe Dame Vake Forest	<b>M-FGA</b> 3-5	60.0	0-0 2-2 IRGINIA T (24	ECH - - - - - - - - - - - - - - - - - - -		0-2	35	38 (34) (22)
	<b>M-FGA</b> 3-5	60.0	0-0 2-2 IRGINIA T (24	ECH - - - - - - - - - - - - - - - - - - -		0-2	35	38 (34) (22)

Numbers in (parentheses) indicate field goal was made. Numbers in [brackets] indicate field goal was blocked.

SCORING					PAT				
NAME	TD	FGS	KICK	RUSH	RCV	PASS	DXP	SAF	POINTS
Brian Johnson	0	3-5	18-18	0-0	0	0-0	0	0	27
James Mitchell	3	0-0	0-0	0-0	0	0-0	0	0	18
Dalton Keene	3	0-0	0-0	0-0	0	0-0	0	0	18
Tre Turner	2	0-0	0-0	0-0	0	0-0	0	0	12
Hezekiah Grimsley	2	0-0	0-0	0-0	0	0-0	0	0	12
Hendon Hooker	1	0-0	0-0	0-0	0	0-0	0	0	6
Keshawn King	1	0-0	0-0	0-0	0	0-0	0	0	6
Deshawn McClease	1	0-0	0-0	0-0	0	0-0	0	0	6
Ryan Willis	1	0-0	0-0	0-0	0	0-0	0	0	6
Damon Hazelton	1	0-0	0-0	0-0	0	0-0	0	0	6
Phil Patterson	1	0-0	0-0	0-0	0	0-0	0	0	6
Kaleb Smith	1	0-0	0-0	0-0	0	0-0	0	0	6
Tayvion Robinson	1	0-0	0-0	0-0	0	0-0	0	0	6
TOTAL	18	3-5	18-18	0-0	0	0-0	0	0	
OPPONENTS	20	3-4	18-19	1-1	0	0-0	0	0	149
	20		10 15						145
TOTAL OFFENSE									
NAME		G	PLAY		USH	PASS		TAL	AVG/G
Ryan Willis		5	14		47	851		898	179.6
Deshawn McClease		5	7		279	0		279	55.8
Hendon Hooker		4	4	5	72	192		264	66.0
Keshawn King		5	4	6	210	0		210	42.0
Tre Turner		4		7	71	0		71	17.8
Caleb Steward		3		9	28	0		28	9.3
Tayvion Robinson		5		4	27	0		27	5.4
Jalen Holston		1		6	19	0		19	19.0
James Mitchell		5		3	5	0		5	1.0
Quincy Patterson II		2		1	2	0		2	1.0
TEAM		5		4	-12	0		-12	-2.4
TOTAL		5	34	6	748	1043	1	791	358.2
OPPONENTS		5	35	3	850	1122	1	972	394.4
ALL-PURPOSE NAME		G RI	JSH I	REC	PR	KOR	IR	тот	AVG/G
Deshawn McClease		5	279	21	0	18	0	318	63.6
Tayvion Robinson		5	275	197	0	64	0	288	57.6
					0				
Keshawn King Tre Turner		5	210 71	19 138	0	280	0	257 209	51.4 52.2
Hezekiah Grimsley		5 3	0	152	39	0	0	191 182	38.2
Terius Wheatley			0	0	0		0		60.7
James Mitchell		5	5	127	0	0	0	132	26.4
Kaleb Smith		5	0	116	0	0	0	116	23.2
Damon Hazelton		3	0	101	0	0	0	101	33.7
Dalton Keene		5	0	100	0	0	0	100	20.0
Phil Patterson		5	0	72	0	0	0	72	14.4
Hendon Hooker		4	72	0	0	0	0	72	18.0
Ryan Willis		5	47	0	0	0	0	47	9.4
Caleb Steward		3	28	0	0	4	0	32	10.7
Jermaine Waller		5	0	0	0	0	23	23	4.6
Jalen Holston		1	19	0	0	0	0	19	19.0
				0	0	14	0	14	2.8
Eli Adams		5	0						
		5 2	0	0	0	0	0	2	1.0
Eli Adams						0	0 -3	2 -3	
Eli Adams Quincy Patterson II		2	2	0	0				1.0 -0.6 -2.4
Eli Adams Quincy Patterson II Caleb Farley		2 5	2 0 -12	0	0	0	-3	-3	-0.6

## VT 2019 VIRGINIA TECH FOOTBALL

### 2019 STATISTICS

## **2019 DEFENSIVE STATISTICS**

			T/	ACKLES			SACKS		PASS DEF				BLKD	
NO.	NAME	GP	SOLO	AST	TOTAL	TFL/YDS	NO-YARDS	INT-YDS	BRUP	QBH	FR-YDS	FF	KICK	SAFET
23	Rayshard Ashby	5	21	25	46	8.0-27	2.5-17		1	1				
17	Divine Deablo	5	16	17	33	1.5-2		-	1	1		1		
1	Reggie Floyd	5	15	15	30	1.0-1		-	4	1				
22	Chamarri Conner	5	20	7	27	4.0-28	3.0-24		4	4		1		
4	Dax Hollifield	5	7	20	27					3		1		
28	Jermaine Waller	5	18	6	24	2.5-18	1.5-15	3-23						
34	Alan Tisdale	5	6	16	22	1.0-1			1	1				
8	Emmanuel Belmar	5	9	9	18	4.0-18	3.0-16			4				
41	Jaylen Griffin	5	6	7	13	3.0-15	2.5-15			1	1-0			
25	Jarrod Hewitt	5	3	10	13	1.0-1	0.5-0			1				
3	Caleb Farley	5	7	5	12			33	5					
46	Eli Adams	5	3	9	12	1.5-3				2				
36	DaShawn Crawford	5	5	7	12	2.0-7	1.0-6		1	1	1-0			
96	Norell Pollard	5	3	7	10	1.0-9	1.0-9							
45	TyJuan Garbutt	3	3	5	8	1.5-2		-		2				
93	Mario Kendricks	5	5	1	6	3.5-16	1.5-5							
9	Khalil Ladler	5	1	4	5									
27	Armani Chatman	5	2	3	5									
26	Jovonn Quillen	4	2	3	5									
90	Jaevon Becton	4	2	3	5					1				
98	Rob Porcher	4	1	1	2	0.5-1	0.5-1							
15	Keshon Artis	4	2		2			-						
7	Devon Hunter	5	1	1	2									
44	Dylan Rivers	5	1	1	2									
83	Tayvion Robinson	5	1		1								-	
37	Brion Murray	4		1	1			-					-	
60	Silas Dzansi	5	1		1				<u>.</u>		•			
18	Tyree Rodgers	5	1		1									
	TOTAL	5	162	183	345	36-149	17-108	6-20	17	23	2-0	3		
	OPPONENTS	5	185	184	369	29.0-107	10-68	5-1	12	11	6-0	4		

#### Rayshard Ashby 29 Dax Hollifield 19 Divine Deablo 17 Reggie Floyd 17 Emmanuel Belmar 14 Alan Tisdale 13 Jermaine Waller 12 Eli Adams 11 Jarrod Hewitt 11 Jaylen Griffin 10 DaShawn Crawford 10 Norell Pollard 9 9 Chamarri Conner 8 Caleb Farley TyJuan Garbutt 6 Jaevon Becton 5 Mario Kendricks 3 2 Jovonn Quillen Keshon Artis 2 Khalil Ladler 1

Rob Porcher

Brion Murray

Devon Hunter

TOTALS

Armani Chatman

Tayvion Robinson

RUSHING TACKLES

TOTAL

1

1

1

1

1 213

NAME	TOTA
Rayshard Ashby	1
Divine Deablo	1
Chamarri Conner	1
Reggie Floyd	1
Jermaine Waller	
Alan Tisdale	
Dax Hollifield	
Caleb Farley	
Jovonn Quillen	
Khalil Ladler	
Armani Chatman	
TyJuan Garbutt	
Devon Hunter	
Mario Kendricks	
DaShawn Crawford	
Jarrod Hewitt	
TOTALS	9

#### HOKIES ON COIN FLIPS Virginia Tech is 1-4 in coin tosses this season

virginia tech is 1-4 in com losses lins season.							
GAME	FLIP	SCORE					
Boston College	LOST	L, 28-35					
Old Dominion	LOST	W, 31-17					
Furman	LOST	W, 24-17					
Duke	LOST	L, 45-10					
Miami	WON	W, 42-35					
Rhode Island							
North Carolina							
Notre Dame							
Wake Forest							
Georgia Tech							
Pitt							
Virginia							

#### SPECIAL TEAMS TACKLES

NAME	Т	KO	PUNT
Divine Deablo	2	1	1
Khalil Ladler	2	1	1
Armani Chatman	2	0	2
Dylan Rivers	2	1	1
Tyree Rodgers	1	1	0
Reggie Floyd	1	0	1
Jovonn Quillen	1	0	1
Jermaine Waller	1	1	0
Alan Tisdale	1	1	0
Chamarri Conner	1	0	1
Eli Adams	1	1	0
TOTALS	15	7	8

### HOKIES ON OPENING OFFENSIVE DRIVES

GAME	1ST HALF	2ND HALF
Boston College	Punt	Punt
Old Dominion	TOUCHDOWN	TOUCHDOWN
Furman	Punt	TOUCHDOWN
Duke	Punt	Punt
Miami	TOUCHDOWN	Punt
Rhode Island		
North Carolina		
Notre Dame		
Wake Forest		
Georgia Tech		
Pitt		
Virginia		

#### HOKIES ON OPENING DEFENSIVE SERIES

GAME	1ST HALF	2ND HALF
Boston College	Punt	Punt
Old Dominion	FIELD GOAL	Punt
Furman	Punt	Punt
Duke	Punt	Punt
Miami	Interception	TOUCHDOWN
Rhode Island		
North Carolina		
Notre Dame		
Wake Forest		
Georgia Tech		
Pitt		
Virginia		

### **2019 STATISTICS**

### BIG PLAYS (MORE THAN 20 YARDS)

#### 20-YARD PLUS PLAYS

YDS	TYPE	PLAYER(S)	OPPONENT
*72	Pass	Damon Hazelton from Ryan Willis	Duke
71	KR	Terius Wheatley	Old Dominion
67	Pass	James Mitchell from Hendon Hooker	Miami
*55	Pass	Hezekiah Grimsley from Ryan Willis	Boston College
54	Rush	Keshawn King	Furman
45	Rush	Deshawn McClease	Duke
36	Pass	Hezekiah Grimsley from Ryan Willis	Old Dominion
32	Pass	Tre Turner from Ryan Willis	Old Dominion
32	Pass	Tayvion Robinson from Ryan Willis	Old Dominion
*29	Rush	Tre Turner	Furman
29	KR	Tayvion Robinson	Boston College
29	Pass	Damon Hazelton from Hendon Hooker	Miami
28	KR	Keshawn King	Miami
26	Pass	Dalton Keene from Hendon Hooker	Miami
26	Rush	Deshawn McClease	Miami
25	PR	Hezekiah Grimsley	Duke
25	Pass	Kaleb Smith from Ryan Willis	Boston College
25	KR	Terius Wheatley	Duke
24	Pass	Hezekiah Grimsley from Ryan Willis	Boston College
23	INT	Jermaine Waller	Miami
22	Pass	Kaleb Smith from Ryan Willis	Furman
22	KR	Terius Wheatley	Old Dominion
22	Pass	Kaleb Smith from Ryan Willis	Boston College
21	Rush	Tayvion Robinson	Furman
21	Rush	Deshawn McClease	Old Dominion
20	Pass	Phil Patterson from Ryan Willis	Old Dominion
20	KR	Terius Wheatley	Duke
*20	Pass	Tayvion Robinson from Ryan Willis	Boston College
*20	Pass	Dalton Keene from Hendon Hooker	Miami
20	Pass	James Mitchell from Ryan Willis	Old Dominion
20	Pass	Tre Turner from Ryan Willis	Old Dominion
* touc	hdown so	cored on play	

touchdown scored on play

#### VT LONG PLAYS BY THE NUMBERS

LONG PLAYS BY YARDS	NO.	TD
100+	0	0
90-99	0	0
80-89	0	0
70-79	2	1
60-69	1	0
50-59	2	1
40-49	1	0
30-39	3	0
20-29	22	3

LONG PLAYS BY TYPE	NO.	TD
Rushing	6	1
Passing	17	4
Punt returns	1	0
Kick returns	6	0
Interceptions	1	0
Fumble returns	0	0
Other	0	0
TOTAL	31	5

### 20-YARD PLUS BY PLAYER

20-YARD PLUS BY	PLAYE	<b>र</b>						
PLAYER	NO.	TD	R	Р	KR	PR	IR	FR
Tayvion Robinson	4	1	1	2	1	0	0	0
Hezekiah Grimsley	4	1	0	3	0	1	0	0
Terius Wheatley	4	0	0	0	4	0	0	0
Tre Turner	3	1	1	2	0	0	0	0
Deshawn McClease	3	0	3	0	0	0	0	0
Kaleb Smith	3	0	0	3	0	0	0	0
Dalton Keene	2	1	0	2	0	0	0	0
Damon Hazelton	2	1	0	2	0	0	0	0
James Mitchell	2	0	0	2	0	0	0	0
Keshawn King	2	0	1	0	1	0	0	0
Phil Patterson	1	0	0	1	0	0	0	0
Jermaine Waller	1	0	0	0	0	0	1	0
TOTAL	31	5	6	17	6	1	1	0

#### VIRGINIA TECH'S LONGEST PLAYS OF THE YEAR

Rushing	54	Keshawn King vs Furman (9/14/2019)
Rushing TD	29	Tre Turner vs Furman (9/14/2019)
Passing	72	Damon Hazelton from Ryan Willis vs Duke (9/27/2019)
Passing TD	72	Damon Hazelton from Ryan Willis vs Duke (9/27/2019)
Punt Return	25	Hezekiah Grimsley vs Duke (9/27/2019)
Kick Return	71	Terius Wheatley vs Old Dominion (9/7/2019)
INT Return	23	Jermaine Waller vs Miami (10/5/2019)
Fumble Return		
Punt	69	Oscar Bradburn vs Old Dominion (9/7/2019)
Field Goal	35	Brian Johnson vs Furman (9/14/2019)

## MONEY PLAYS (PLAYS RESULTING IN A 1ST DOWN OR TD)

-									
RUSHERS	1ST	TD	NO.	ATT	RECEIVERS	1ST	TD	NO.	ATT
Ryan Willis	11	1	12	27	Tayvion Robinson	11	1	11	19
Keshawn King	10	1	11	46	Kaleb Smith	7	1	7	8
Deshawn McClease	8	1	9	72	Tre Turner	6	1	7	12
Hendon Hooker	7	1	7	21	Hezekiah Grimsley	5	2	6	7
Tre Turner	3	1	3	7	James Mitchell	6	1	6	8
Jalen Holston	2	0	2	6	Dalton Keene	4	3	5	11
James Mitchell	0	2	2	3	Phil Patterson	3	1	3	6
Caleb Steward	2	0	2	9	Damon Hazelton	2	1	2	2
Tayvion Robinson	n Robinson 1 0 1 4 Keshawn King		Keshawn King	1	0	1	3		
TOTALS	44	7	49	200	Deshawn McClease	1	0	1	4
					TOTALS	46	11	49	80
1st DOWN TOTALS	5	4	9	93					
					1st DOWN TOTALS	14	5	17	30
2nd DOWN TOTALS	17	1	18	71					
					2nd DOWN TOTALS	14	4	14	27
3rd DOWN TOTALS	19	2	19	32					
					3rd DOWN TOTALS	18	2	18	23
4th DOWN TOTALS	3	0	3	4					
					4th DOWN TOTALS	0	0	0	0

### **DRIVE START AVERAGES**

	но	KIES	OPPONENTS		
OBTAINED	#	AVG	#	AVG	
Kickoff	27	27.0	26	26.7	
Punt	24	27.2	25	24.8	
Field goal	1	21.0	2	34.0	
Fumble	2	77.0	6	66.3	
Interception	6	31.7	5	40.0	
Downs	3	28.7	1	58.0	
All drives	63	29.1	65	31.4	

## VT 2019 VIRGINIA TECH FOOTBALL

## 2019 STATISTICS

## SUPERLATIVES

MOST BY A HC Rushes	20 20	Deshawn McClease vs Old Dominion (Sep 07, 2019)
Yards Rushing	119	Keshawn King vs Furman (Sep 14, 2019)
TD Rushes	1	Keshawn King vs Old Dominion (Sep 07, 2019)
		Ryan Willis vs Old Dominion (Sep 07, 2019)
		James Mitchell vs Furman (Sep 14, 2019)
		Tre Turner vs Furman (Sep 14, 2019)
		Deshawn McClease at Miami (Oct 05, 2019)
		James Mitchell at Miami (Oct 05, 2019)
		Hendon Hooker at Miami (Oct 05, 2019)
Long Rush	54	Keshawn King vs Furman (Sep 14, 2019)
Pass attempts	47	Ryan Willis at Boston College (Aug 31, 2019)
Pass completions	29	Ryan Willis at Boston College (Aug 31, 2019)
Yards Passing	344	Ryan Willis at Boston College (Aug 31, 2019)
TD Passes	4	Ryan Willis at Boston College (Aug 31, 2019)
Long Pass	72	Ryan Willis vs Duke (Sep 27, 2019)
Receptions	6	Tayvion Robinson at Boston College (Aug 31, 2019)
Yards Receiving	98	Hezekiah Grimsley at Boston College (Aug 31, 2019)
TD Receptions	3	Dalton Keene at Miami (Oct 05, 2019)
Long Reception	72	Damon Hazelton vs Duke (Sep 27, 2019)
Field Goals	1	Brian Johnson vs Old Dominion (Sep 07, 2019)
		Brian Johnson vs Furman (Sep 14, 2019)
		Brian Johnson vs Duke (Sep 27, 2019)
Long Field Goal	35	Brian Johnson vs Furman (Sep 14, 2019)
Punts	7	Oscar Bradburn at Miami (Oct 05, 2019)
Punting Avg	56.7	Oscar Bradburn vs Old Dominion (Sep 07, 2019)
Long Punt	69	Oscar Bradburn vs Old Dominion (Sep 07, 2019)
Punts inside 20	3	Oscar Bradburn vs Duke (Sep 27, 2019)
Long Punt Return	25	Hezekiah Grimsley vs Duke (Sep 27, 2019)
Long Kickoff Return	71	Terius Wheatley vs Old Dominion (Sep 07, 2019)
Tackles	13	Rayshard Ashby at Boston College (Aug 31, 2019)
Sacks	1.5	Emmanuel Belmar vs Furman (Sep 14, 2019)
		Jaylen Griffin at Miami (Oct 05, 2019)
Tackles For Loss	3.5	Rayshard Ashby at Boston College (Aug 31, 2019)
Interceptions	2	Jermaine Waller at Miami (Oct 05, 2019)
		Caleb Farley at Miami (Oct 05, 2019)

#### **VIRGINIA TECH GAME HIGHS**

Rushes	43	vs Furman (Sep 14, 2019)
		vs Duke (Sep 27, 2019)
		at Miami (Oct 05, 2019)
Yards Rushing	227	vs Furman (Sep 14, 2019)
Yards Per Rush	5.3	vs Furman (Sep 14, 2019)
TD Rushes	3	at Miami (Oct 05, 2019)
Pass attempts	47	at Boston College (Aug 31, 2019)
Pass completions	29	at Boston College (Aug 31, 2019)
Yards Passing	344	at Boston College (Aug 31, 2019)
Yards Per Pass	9.7	vs Old Dominion (Sep 07, 2019)
TD Passes	4	at Boston College (Aug 31, 2019)
Total Plays	89	at Boston College (Aug 31, 2019)
Total Offense	442	at Boston College (Aug 31, 2019)
Yards Per Play	6.0	vs Old Dominion (Sep 07, 2019)
Points	42	at Miami (Oct 05, 2019)
Sacks By	7	at Miami (Oct 05, 2019)
First Downs	29	at Boston College (Aug 31, 2019)
Penalties	6	vs Old Dominion (Sep 07, 2019)
		vs Furman (Sep 14, 2019)
Penalty Yards	65	vs Old Dominion (Sep 07, 2019)
Turnovers	5	at Boston College (Aug 31, 2019)
Interceptions By	4	at Miami (Oct 05, 2019)
Punts	7	at Miami (Oct 05, 2019)
Punting Avg	56.7	vs Old Dominion (Sep 07, 2019)
Long Punt	69	vs Old Dominion (Sep 07, 2019)
Punts inside 20	3	vs Duke (Sep 27, 2019)
Long Punt Return	25	vs Duke (Sep 27, 2019)

Rushes	23	Dillon,A, at Boston College (Aug 31, 2019)
Yards Rushing	100	Harris,Q., vs Duke (Sep 27, 2019)
TD Rushes	2	SMARTT, Stone, vs Old Dominion (Sep 07, 2019)
Long Rush	62	Dallas, D., at Miami (Oct 05, 2019)
Pass attempts	47	Perry, N., at Miami (Oct 05, 2019)
Pass completions	28	Perry, N., at Miami (Oct 05, 2019)
Yards Passing	422	Perry, N., at Miami (Oct 05, 2019)
TD Passes	4	Perry, N., at Miami (Oct 05, 2019)
Long Pass	58	Brown,A, at Boston College (Aug 31, 2019)
Receptions	7	Jordan, B., at Miami (Oct 05, 2019)
Yards Receiving	136	Jordan, B., at Miami (Oct 05, 2019)
TD Receptions	2	Gray,N., vs Duke (Sep 27, 2019)
		Thomas, J., at Miami (Oct 05, 2019)
Long Reception	58	Flowers,Z, at Boston College (Aug 31, 2019)
Field Goals	1	RICE, Nick, vs Old Dominion (Sep 07, 2019)
		Grayson Atkins, vs Furman (Sep 14, 2019)
		Reed,A., vs Duke (Sep 27, 2019)
Long Field Goal	34	RICE, Nick, vs Old Dominion (Sep 07, 2019)
Punts	6	Carlson,G, at Boston College (Aug 31, 2019)
		Grayson Atkins, vs Furman (Sep 14, 2019)
Punting Avg	48.7	Hedley, L., at Miami (Oct 05, 2019)
Long Punt	57	Hedley, L., at Miami (Oct 05, 2019)
Punts inside 20	4	Grayson Atkins, vs Furman (Sep 14, 2019)
Long Punt Return	29	Thomas, J., at Miami (Oct 05, 2019)
Long Kickoff Return	26	WATSON, Blake, vs Old Dominion (Sep 07, 2019)
Tackles	13	Quansah,K., vs Duke (Sep 27, 2019)
Sacks	1.5	Dru Seabrook, vs Furman (Sep 14, 2019)
Tackles For Loss	3.0	Pinckney, M., at Miami (Oct 05, 2019)
Interceptions	1	Sebastian, B, at Boston College (Aug 31, 2019)
		Sparacio, J, at Boston College (Aug 31, 2019)
		Karafa,T, at Boston College (Aug 31, 2019)
		T. Blackshear, vs Furman (Sep 14, 2019)
		Johnson,L., vs Duke (Sep 27, 2019)
OPPONENT GA Rushes	48 AME H	
Yards Rushing	234	
Tarus Rushing	234	vo Duke (Och 27, 2013)

Rusnes	40	at Boston College (Aug 31, 2019)
Yards Rushing	234	vs Duke (Sep 27, 2019)
Yards Per Rush	5.7	vs Duke (Sep 27, 2019)
TD Rushes	3	at Boston College (Aug 31, 2019)
		vs Duke (Sep 27, 2019)
Pass attempts	55	at Miami (Oct 05, 2019)
Pass completions	32	at Miami (Oct 05, 2019)
Yards Passing	469	at Miami (Oct 05, 2019)
Yards Per Pass	10.2	at Boston College (Aug 31, 2019)
TD Passes	4	at Miami (Oct 05, 2019)
Total Plays	78	at Miami (Oct 05, 2019)
Total Offense	563	at Miami (Oct 05, 2019)
Yards Per Play	7.2	at Miami (Oct 05, 2019)
Points	45	vs Duke (Sep 27, 2019)
Sacks By	4	vs Furman (Sep 14, 2019)
First Downs	27	at Miami (Oct 05, 2019)
Penalties	11	at Miami (Oct 05, 2019)
Penalty Yards	90	at Miami (Oct 05, 2019)
Turnovers	5	at Miami (Oct 05, 2019)
Interceptions By	3	at Boston College (Aug 31, 2019)
Punts	6	at Boston College (Aug 31, 2019)
		vs Furman (Sep 14, 2019)
Punting Avg	48.7	at Miami (Oct 05, 2019)
Long Punt	57	at Miami (Oct 05, 2019)
Punts inside 20	4	vs Furman (Sep 14, 2019)
Long Punt Return	29	at Miami (Oct 05, 2019)

## 2019 STATISTICS VIRGINIA TECH MISCELLANEOUS STATS

	WN CONVERSIO							
DATE	OPPONENT	SCORE	OVERALL	1ST QTR	2ND QTR	3RD QTR	4TH QTR	ОТ
	at Boston College*	L 28-35	8-18 44.4%	1-4 25.0%	2-4 50.0%	2-4 50.0%	3-6 50.0%	
Sept. 7	Old Dominion	W 31-17	8-13 61.5%	2-3 66.7%	3-5 60.0%	1-1 100.0%	2-4 50.0%	
Sept. 14	Furman	W 24-17	8-15 53.3%	3-5 60.0%	1-3 33.3%	2-3 66.7%	2-4 50.0%	
Sept. 27	Duke*	L 10-45	4-12 33.3%	1-4 25.0%	1-3 33.3%	1-3 33.3%	1-2 50.0%	
Oct. 5	at Miami*	W 42-35	9-16 56.2%	3-4 75.0%	4-5 80.0%	0-3 0.0%	2-4 50.0%	
Oct. 12	Rhode Island							
Oct. 19	North Carolina*							
Nov. 2	at Notre Dame							
Nov. 9	Wake Forest*							
Nov. 16	at Georgia Tech*							
Nov. 23	Pitt*							
Nov. 29	at Virginia*		·					
	Virginia Tech		37-74 50.0%	10-20 50.0%	11-20 55.0%	6-14 42.9%	10-20 50.0%	0-0 0.0%
	Opponents		32-77 41.6%	4-17 23.5%	10-19 52.6%	7-16 43.8%	11-25 44.0%	0-0 0.0%
	WN CONVERSIO							
4TH-DOV DATE	OPPONENT	SCORE	OVERALL	1ST QTR	2ND QTR	3RD QTR	4TH QTR	от
	at Boston College*	L 28-35	3-3 100.0%	0-0 0.0%	0-0 0.0%	1-1 100.0%	2-2 100.0%	
Sept. 7	Old Dominion	W 31-17	0-0 0.0%	0-0 0.0%	0-0 0.0%	0-0 0.0%	0-0 0.0%	
Sept. 14	Furman	W 24-17	0-0 0.0%	0-0 0.0%	0-0 0.0%	0-0 0.0%	0-0 0.0%	
Sept. 27	Duke*	L 10-45	0-1 0.0%	0-0 0.0%	0-0 0.0%	0-1 0.0%	0-0 0.0%	
Oct. 5	at Miami*	W 42-35	0-0 0.0%	0-0 0.0%	0-0 0.0%	0-0 0.0%	0-0 0.0%	
Oct. 12	Rhode Island							
Oct. 19	North Carolina*							
Nov. 2	at Notre Dame							
Nov. 9	Wake Forest*							
Nov. 16	at Georgia Tech*							
Nov. 23	Pitt*							
Nov. 29	at Virginia*							
	Virginia Tech		3-4 75.0%	0-0 0.0%	0-0 0.0%	1-2 50.0%	2-2 100.0%	0-0 0.0%
	Opponents		8-12 66.7%	0-1 0.0%	1-2 50.0%	0-0 0.0%	7-9 77.8%	0-0 0.0%
TIME OF	F POSSESSION							
DATE	OPPONENT	SCORE	OVERALL	1ST QTR		2ND QTR	3RD QTR	4TH QTR
Aug 31	at Boston College*	L 28-35	33:58	6:20		8:08	11:50	7:40
Sept. 7	Old Dominion	W 31-17	26:40	7:05		8:47	6:45	4:03
Sept. 14	Furman	W 24-17	29:48	8:20		6:00	8:23	7:05
Sept. 27	Duke*	L 10-45	27:46	11:12		6:23	5:10	5:01
Oct. 5	at Miami*	W 42-35	28:45	6:58	/	10:57	5:17	5:33
Oct. 12	Rhode Island							
Oct. 19	North Carolina*							
Nov. 2	at Notre Dame							
Nov. 9	Wake Forest*							
Nov. 16	at Georgia Tech*							
Nov. 23	Pitt*							
Nov. 29	at Virginia*							
	Virginia Tech	Total	146:57	39:55		40:15	37:25	29:22
		Avg.	29:23	7:59		8:03	7:29	5:52
		Total	153:03	35:05		34:45	37:35	45:38
	Opponents	Total Avg.	30:36	7:01		6:57	7:31	9:07

RED	ZONE STAT	S													
VIRGINIA	TECH INSIDE OPPONE	ENT RED-ZONE	TIMES	TIMES	TOTAL		RUSH	PASS	FGS			FAILED TO	SCORE INS	SIDE RZ	
DATE	OPPONENT	SCORE	IN RZ	SCORED	PTS	TDS	TDS	TDS	MADE	FGA	DOWNS	INT	FUMB	HALF	GAME
Aug 31	at Boston College*	L 28-35	4	3	21	3	0	3	0	0	0	1	0	0	0
Sept. 7	Old Dominion	W 31-17	5	5	31	4	2	2	1	0	0	0	0	0	0
Sept. 14	Furman	W 24-17	3	3	17	2	1	1	1	0	0	0	0	0	0
Sept. 27	Duke*	L 10-45	1	1	3	0	0	0	1	0	0	0	0	0	0
Oct. 5	at Miami*	W 42-35	6	6	42	6	3	3	0	0	0	0	0	0	0
Oct. 12	Rhode Island														
Oct. 19	North Carolina*														
Nov. 2	at Notre Dame														
Nov. 9	Wake Forest*														
Nov. 16	at Georgia Tech*														
Nov. 23	Pitt*														
Nov. 29	at Virginia*														
	Totals 18 of 19 (94.	.7%)	19	18	114	15	6	9	3	0	0	1	0	0	0
OPPONEN	IT INSIDE VIRGINIA TE	CH RED-ZONE	TIMES	TIMES	TOTAL		RUSH	PASS	FGS			FAILED TO	SCORE INS	SIDE RZ	
DATE	OPPONENT	SCORE	IN RZ	SCORED	PTS	TDS	TDS	TDS	MADE	FGA	DOWNS	INT	FUMB	HALF	GAME
Aug 31	at Boston College*	L 28-35	5	3	21	3	2	1	0	1	1	0	0	0	0
Sept. 7	Old Dominion					0	2						0	0	
	Old Dominion	W 31-17	4	3	17	2	2	0	1	0	1	0	0	0	0
Sept. 14	Furman	W 31-17 W 24-17	4	3				0		0	1	0			
Sept. 14 Sept. 27					17	2	2	-	1	-	1 0 0		0	0	0
	Furman	W 24-17	3	3	17 17	2	2 2	0	1	0		0	0	0	0
Sept. 27	Furman Duke*	W 24-17 L 10-45	3	3	17 17 24	2 2 3	2 2 1	0	1 1 1	0	0	0	0	0 0 0	0 0 0
Sept. 27 Oct. 5	Furman Duke* at Miami*	W 24-17 L 10-45	3	3	17 17 24	2 2 3	2 2 1	0	1 1 1	0	0	0	0	0 0 0	0 0 0
Sept. 27 Oct. 5 Oct. 12	Furman Duke* at Miami* Rhode Island	W 24-17 L 10-45	3	3	17 17 24	2 2 3	2 2 1	0	1 1 1	0	0	0	0	0 0 0	0 0 0
Sept. 27 Oct. 5 Oct. 12 Oct. 19	Furman Duke* at Miami* Rhode Island North Carolina*	W 24-17 L 10-45	3	3	17 17 24	2 2 3	2 2 1	0	1 1 1	0	0	0	0	0 0 0	0 0 0
Sept. 27 Oct. 5 Oct. 12 Oct. 19 Nov. 2	Furman Duke* at Miami* Rhode Island North Carolina* at Notre Dame	W 24-17 L 10-45	3	3	17 17 24	2 2 3	2 2 1	0	1 1 1	0	0	0	0	0 0 0	0 0 0
Sept. 27 Oct. 5 Oct. 12 Oct. 19 Nov. 2 Nov. 9	Furman Duke* at Miami* Rhode Island North Carolina* at Notre Dame Wake Forest*	W 24-17 L 10-45	3	3	17 17 24	2 2 3	2 2 1	0	1 1 1	0	0	0	0	0 0 0	0 0 0
Sept. 27 Oct. 5 Oct. 12 Oct. 19 Nov. 2 Nov. 9 Nov. 16	Furman Duke* at Miami* Rhode Island North Carolina* at Notre Dame Wake Forest* at Georgia Tech*	W 24-17 L 10-45	3	3	17 17 24	2 2 3	2 2 1	0	1 1 1	0	0	0	0	0 0 0	0 0 0

## <sup>7</sup>2019 **VIRGINIA TECH FO**

## 2019 STATISTICS

### **SCORING DRIVES**

	GINIA TECH	SCORING SCORING PLAY	PLAYS-YDSTOP
1	Boston College	Grimsley, H 55 Pass From Willis, R (Johnson, B)	6-79-2:51
2	Boston College	Robinson, T 20 Pass From Willis, R (Johnson, B)	9-88-3:31
3	Boston College	Mitchell, J 11 Pass From Willis, R (Johnson, B)	11-59-5:27
4	Boston College	Smith, K 11 Pass From Willis, R (Johnson, B)	18-83-5:40
1	Old Dominion	King, K 4 Rush (Johnson, B)	10-77-3:30
1	Old Dominion	FG Johnson, B 24	9-70-3:30
2	Old Dominion	Grimsley, H 9 Pass From Willis, R (Johnson, B)	8-59-2:48
3	Old Dominion	Willis, R 1 Rush (Johnson, B)	12-93-5:21
4	Old Dominion	Patterson, P 13 Pass From Willis, R (Johnson, B)	3-17-1:08
1	Furman	FG Johnson, B 35	10-28-4:34
3	Furman	Mitchell, J 3 Rush (Johnson, B)	6-83-2:15
3	Furman	Turner, T 2 Pass From Willis, R (Johnson, B)	4-26-1:38
4	Furman	Turner, T 29 Rush (Johnson, B)	5-62-1:51
1	Duke	FG Johnson, B 20	10-38-5:19
3	Duke	Hazelton, D 72 Pass From Willis, R (Johnson, B)	3-78-0:54
1	Miami	Hooker, H 12 Rush (Johnson, B)	8-48-3:54
1	Miami	Keene, D 20 Pass From Hooker, H (Johnson, B)	2-23-0:36
1	Miami	Mitchell, J 1 Rush (Johnson, B)	4-20-0:54
2	Miami	Keene, D 17 Pass From Hooker, H (Johnson, B)	12-80-6:02
4	Miami	Keene, D 5 Pass From Hooker, H (Johnson, B)	4-80-1:35
4	Miami	McClease, D 3 Rush (Johnson, B)	5-63-2:13
Tota	als		159-1254-65:31
Avera	age Scoring Drive		7.6 plays-59.7 yds.

21 Total Scores (7 Run, 11 Pass, 3 FG, 0 S.T., 0 Safety, 0 Defense) 8 First Quarter Scores (3 Run, 2 Pass, 3 FG, 0 S.T., 0 Safety, 0 Defense)

3 Second Quarter Scores (0 Run, 3 Pass, 0 FG, 0 S.T., 0 Safety, 0 Defense)

5 Third Quarter Scores (2 Run, 3 Pass, 0 FG, 0 S.T., 0 Safety, 0 Defense)

5 Fourth Quarter Scores (2 Run, 3 Pass, 0 FG, 0 S.T., 0 Safety, 0 Defense)

0 Overtime Scores (0 Run, 0 Pass, 0 FG, 0 S.T., 0 Safety, 0 Defense)

Most plays in a scoring drive:	18 plays - vs. Boston College (18-83-5:40 TD)
Longest scoring drive:	93 yards - vs. Old Dominion (12-93-5:21 TD)
Longest TOP scoring drive:	6:02 - vs. Miami (12-80-6:02 TD)
Average TOP on offensive scoring drives:	3:07

OP	PONENT SCO	DRING	
QTR	OPPONENT	SCORING PLAY	PLAYS-YDSTOP
1	Boston College	Flowers,Z 33 Pass From Brown,A (Boumerhi,A)	5-67-1:18
2	Boston College	Dillon,A 17 Rush (Boumerhi,A)	9-75-3:27
2	Boston College	White,K 17 Pass From Brown,A (Boumerhi,A)	3-17-0:42
2	Boston College	Brown,A 28 Rush (Boumerhi,A)	2-28-0:14
4	Boston College	Bailey,D 1 Rush (Boumerhi,A)	10-56-3:31
1	Old Dominion	FG RICE, Nick 34	12-48-6:43
3 4	Old Dominion	SMARTT, Stone 3 Rush (RICE, Nick)	10-75-5:16
4	Old Dominion	SMARTT, Stone 15 Rush (RICE, Nick)	5-78-1:34
2	Furman	Devin Abrams 4 Rush (Grayson Atkins)	6-41-3:16
2	Furman	Darren Grainger 15 Rush (Grayson Atkins)	9-42-5:10
4	Furman	FG Grayson Atkins 22	10-70-3:15
2	Duke	Gray,N. 16 Pass From Harris,Q. (Reed,A.)	1-16-0:05
2	Duke	Gray, N. 1 Pass From Harris, Q. (Reed, A.)	9-67-3:32
2	Duke	Jackson, D. 25 Pass From Calhoun, J. (Reed, A.)	9-91-3:46
3	Duke	FG Reed,A. 31	10-49-3:08
3	Duke	Harris, Q. 42 Rush (Reed, A.)	1-42-0:08
4	Duke	Jackson, D. 32 Rush (Reed, A.)	10-75-5:06
4	Duke	Katrenick,C. 9 Rush (Reed,A.)	11-57-7:24
2	Miami	Pope, M. 38 Pass From Perry, N. (Baxa, B.)	5-84-0:53
3	Miami	Jordan, B. 6 Pass From Perry, N. (Baxa, B.)	8-88-3:33
4	Miami	Thomas, J. 13 Pass From Perry, N. (Baxa, B.)	10-65-5:40
4	Miami	Thomas, J. 25 Pass From Perry, N.	6-61-1:12
4	Miami	Dallas, D. 62 Rush (kick failed)	2-69-0:50
Tota	als		163-1361-69:43
Aver	age Scoring Drive		7.1 plays-59.2 yds.

23 Total Scores (11 Run, 9 Pass, 3 FG, 0 S.T., 0 Safety, 0 Defense) 2 First Quarter Scores (0 Run, 1 Pass, 1 FG, 0 S.T., 0 Safety, 0 Defense)

9 Second Quarter Scores (4 Run, 5 Pass, 0 FG, 0 S.T., 0 Safety, 0 Defense)

4 Third Quarter Scores (2 Run, 1 Pass, 1 FG, 0 S.T., 0 Safety, 0 Defense) 8 Fourth Quarter Scores (5 Run, 2 Pass, 1 FG, 0 S.T., 0 Safety, 0 Defense)

0 Overtime Scores (0 Run, 0 Pass, 0 FG, 0 S.T., 0 Safety, 0 Defense)

Most plays in a scoring drive:	12 plays - vs. Old Dominion (12-48-6:43 FG)
Longest scoring drive:	91 yards - vs. Duke (9-91-3:46 TD)
Longest TOP scoring drive:	7:24 - vs. Duke (11-57-7:24 TD)
Average TOP on offensive scoring drives:	3:01

## 2019 STATISTICS

## OFFENSIVE GAME-BY-GAME

PASSING		00110		DOT	VADDO		1.0110	0.0.01/	VDC	
#5 WILLIS, R	ATT	COMP	INT	PCT	YARDS	TD	LONG	SACK	YDS	EFFIC
Boston College	47	29	3	61.7	344	4	55	2	12	138.5
Old Dominion	28	16	0	57.1	272	2	36	1	5	162.3
Furman	21	17	1	81.0	123	1	22	4	29	136.3
Duke	18	7	1	38.9	112	1	72	1	9	98.4
TOTALS	114	69	5	60.5	851	8	72	8	55	137.6
#2 HOOKER, H	ATT	СОМР	INT	РСТ	YARDS	TD	LONG	SACK	YDS	EFFIC
Duke	2	1	0	50.0	8	0	8	0	0	83.6
Miami	20	10	0	50.0	184	3	67	2	13	176.8
TOTALS	22	11	0	50.0	192	3	67	2	13	168.3

RUSHING													
PLAYER	NO-YDS/TD	BC	ODU	FUR	DU	MIA	URI	UNC	ND	WF	GT	PITT	UVA
McClease, D RB	72-279/1	11-32/0	20-64/0	10-24/0	17-102/0	14-57/1							
King, K RB	46-210/1	10-33/0	6-23/1	12-119/0	6-16/0	12-19/0							
Hooker, H QB	23-72/1	DNP	3-7/0	-	411/0	16-76/1							
Turner, T WR	7-71/1	1-7/0	-	5-68/1	14/0	DNP							
Willis, R QB	35-47/1	13-13/0	8-34/1	105/0	4-5/0	-							
Steward, C RB	9-28/0	DNP	1-0/0	1-3/0	7-25/0	DNP							
Robinson, T WR	4-27/0	-	1-3/0	1-21/0	2-3/0	-							
Holston, J RB	6-19/0	6-19/0	DNP	DNP	DNP	DNP							
Mitchell, J TE	3-5/2	-	-	1-3/1	1-1/0	1-1/1							
Patterson II, Q QB	1-2/0	DNP	DNP	DNP	1-2/0	-							
TEAM	412/0	16/0	-	36/0	-	-							

RECEIVING													
PLAYER	NO-YDS/TD	BC	ODU	FUR	DU	MIA	URI	UNC	ND	WF	GT	PITT	UVA
Robinson, T WR	19-197/1	6-72/1	4-62/0	4-31/0	4-25/0	1-7/0							
Grimsley, H WR	7-152/2	4-98/1	2-45/1	-	1-9/0	-							
Turner, T WR	12-138/1	5-49/0	3-60/0	4-29/1	-	DNP							
Mitchell, J TE	8-127/1	2-22/1	1-20/0	2-10/0	-	3-75/0							
Smith, K WR	8-116/1	4-62/1	2-32/0	2-22/0	-	-							
Hazelton, D WR	2-101/1	-	DNP	DNP	1-72/1	1-29/0							
Keene, D TE	11-100/3	4-13/0	-	2-14/0	-	5-73/3							
Patterson, P WR	6-72/1	2-19/0	3-44/1	-	1-9/0	-							
McClease, D RB	4-21/0	1-6/0	1-9/0	1-1/0	1-5/0	-							
King, K RB	3-19/0	1-3/0	-	2-16/0	-	-							
FIELD GOALS													
PLAYER	FG-FGA (LG)	BC	ODU	FUR	DU	MIA	URI	UNC	ND	WF	GT	PITT	UVA
Johnson, B	3-5 (35)	-	1-2 (24)	1-2 (35)	1-1 (20)	-							
PUNTING													
PLAYER	NO-YDS-AVG	BC	ODU	FUR	DU	MIA	URI	UNC	ND	WF	GT	PITT	UVA
Bradburn, O	25-1210-48.4	6-273-45.5	3-170-56.7	4-208-52.0	5-206-41.2	7-353-50.4							

## 2019 STATISTICS

## DEFENSIVE GAME-BY-GAME

TOTAL TACKLES PLAYER	UA-A	тот	BC	ODU	FUR	DU	MIA	URI	UNC	ND	WF	GT	PITT	UVA
Ashby, R LB	21-25	46	7-6	5-5	0-4	3-5	6-5							
Deablo, D DB	16-17	33	5-5	2-6	2-1	5-2	2-3							
Floyd, R DB	15-15	30	3-6	2-2	3-2	4-4	3-1							
Conner, C DB	20-7	27	3-2	4-0	7-1	2-3	4-1							
Hollifield, D LB	7-20	27	1-3	1-7	2-8	3-1	0-1							
Waller, J DB	18-6	24	4-2	6-1	1-1	3-1	4-1							
Tisdale, A LB	6-16	22	1-4	0-1	-	1-6	4-5							
Belmar, E DL	9-9	18	-	3-2	3-4	2-3	1-0							
Griffin, J DL	6-7	13	1-1	2-2	0-1	1-2	2-1							
Hewitt, J DL	3-10	13	0-1	1-4	1-3	0-2	1-0							
Crawford, D DL	5-7	12	1-2	-	2-1	2-3	0-1							
Adams, E DL	3-9	12	1-1	1-0	1-6	0-1	0-1							
Farley, C DB	7-5	12	3-1	2-1	1-2	-	1-1							
Pollard, N DL	3-7	10	1-3	1-2	-	0-1	1-1							
Garbutt, T DL	3-5	8	-	DNP	DNP	3-4	0-1							
Kendricks, M DL	5-1	6	2-0	1-1	1-0	-	1-0							
Ladler, K DB	1-4	5	1-1	0-1	0-1	0-1	-							
Becton, J DL	2-3	5	2-1	0-2	-	DNP	-							
Chatman, A DB	2-3	5	0-1	1-0	-	-	1-2							
Quillen, J DB	2-3	5	0-1	DNP	1-1	0-1	1-0							
Rivers, D LB	1-1	2	-	1-0	-	-	0-1							
Artis, K LB	2-0	2	1-0	-	-	1-0	DNP							
Porcher, R DL	1-1	2	DNP	1-1	-	-	-							
Hunter, D DB	1-1	2	-	-	1-0	0-1	-							
Rodgers, T DB	1-0	1	1-0	-	-	-	-							
Robinson, T	1-0	1	-	-	-	1-0	-							
Dzansi, S	1-0	1	1-0	-	-	-	-							
Murray, B DB	0-1	1	-	-	DNP	0-1	-							

SACKS														
PLAYER	UA-A	тот	BC	ODU	FUR	DU	MIA	URI	UNC	ND	WF	GT	PITT	UVA
Belmar, E DL	2-2	3.0	-	0.5-5	1.5-8	-	1.0-3							
Conner, C DB	3-0	3.0	-	1.0-4	1.0-7	-	1.0-13							
Griffin, J DL	2-1	2.5	-	1.0-1	-	-	1.5-14							
Ashby, R LB	2-1	2.5	1.0-6	-	0.5-2	-	1.0-9							
Waller, J DB	1-1	1.5	-	1.0-12	-	-	0.5-3							
Kendricks, M DL	1-1	1.5	-	0.5-4	-	-	1.0-1							
Pollard, N DL	1-0	1.0	-	-	-	-	1.0-9							
Crawford, D DL	1-0	1.0	-	-	1.0-6	-	-							
Hewitt, J DL	0-1	0.5	-	0.5-0	-	-	-							
Porcher, R DL	0-1	0.5	DNP	0.5-1	-	-	-							

TACKLES FOR LOSS														
PLAYER	UA-A	тот	BC	ODU	FUR	DU	MIA	URI	UNC	ND	WF	GT	PITT	UVA
Ashby, R LB	6-4	8.0	3.5-13	-	1.0-3	1.5-1	2.0-10							
Conner, C DB	4-0	4.0	-	2.0-8	1.0-7	-	1.0-13							
Belmar, E DL	3-2	4.0	-	1.5-7	1.5-8	-	1.0-3							
Kendricks, M DL	3-1	3.5	1.0-3	0.5-4	1.0-8	-	1.0-1							
Griffin, J DL	2-2	3.0	-	1.0-1	-	0.5-0	1.5-14							
Waller, J DB	2-1	2.5	-	1.0-12	-	1.0-3	0.5-3							
Crawford, D DL	2-0	2.0	1.0-1	-	1.0-6	-	-							
Adams, E DL	1-1	1.5	-	1.0-2	-	0.5-1	-							
Garbutt, T DL	1-1	1.5	-	DNP	DNP	1.5-2	-							
Deablo, D DB	0-3	1.5	0.5-0	0.5-1	-	-	0.5-1							
Pollard, N DL	1-0	1.0	-	-	-	-	1.0-9							
Tisdale, A LB	0-2	1.0	-	-	-	0.5-1	0.5-0							
Floyd, R DB	0-2	1.0	-	-	0.5-1	0.5-0	-							
Hewitt, J DL	0-2	1.0	-	1.0-1	-	-	-							
Porcher, R DL	0-1	0.5	DNP	0.5-1	-	-	-							

## 2019 STATISTICS DEFENSIVE GAME-BY-GAME

INTERCEPTION RET	URNS												
PLAYER	NO-YDS	BC	ODU	FUR	DU	MIA	URI	UNC	ND	WF	GT	PITT	UVA
Waller, J	3-23	1-0	-	-	-	2-23							
Farley, C	33	-	-	14	-	2-1							
FUMBLES FORCED													
PLAYER	NO-YDS	BC	ODU	FUR	DU	MIA	URI	UNC	ND	WF	GT	PITT	UVA
Hollifield, D	1	-	-	1	-	-							
Deablo, D	1	-	-	-	-	1							
Conner, C	1	-	-	-	-	1							
FUMBLES RECOVER	RED												
PLAYER	NO-YDS	BC	ODU	FUR	DU	MIA	URI	UNC	ND	WF	GT	PITT	UVA
Crawford, D	1	-	-	1	-	-							
Griffin, J	1	-	-	-	-	1							
FUMBLE RETURNS													
PLAYER	NO-YDS	BC	ODU	FUR	DU	MIA	URI	UNC	ND	WF	GT	PITT	UVA

## SPECIAL TEAMS GAME-BY-GAME

PUNTRETURNS	NO-YDS	BC	ODU	FUR	DU	MIA	URI	UNC	ND	WF	GT	PITT	UVA
Grimsley, H	6-39	2-9	1-1	1-1	1-25	1-3							
KICK RETURNS PLAYER	NO-YDS	BC	ODU	FUR	DU	MIA	URI	UNC	ND	WF	GT	PITT	UVA
Wheatley, T	7-182	DNP	2-93	1-10	4-79	DNP							
Robinson, T	3-64	2-45	1-19	-	-	-							
King, K	1-28	-	-	-	-	1-28							
McClease, D	1-18	1-18	-	-	-	-							
Adams, E	1-14	-	-	-	1-14	-							
Steward, C	1-4	DNP	-	-	1-4	DNP							
Farley, C	1-0	-	-	-	-	1-0							

## **STARTING LINEUPS**

OFFENSE	WR	LT	LG	С	RG	RT	TE	QB	RB	WR	TE/WR	PK	Р
at Boston College*	T. Turner	C. Darrisaw	L. Smith	Z. Hoyt	T.J. Jackson	S. Dzansi	D. Keene	R. Willis	D. McClease	T. Robinson	J. Mitchell	B. Johnson	O. Bradbu
Old Dominion	T. Turner	C. Darrisaw	L. Smith	J. Harris	D. Nester	S. Dzansi	D. Keene	R. Willis	D. McClease	K. Smith	J. Mitchell	B. Johnson	O. Bradbur
Furman	T. Turner	C. Darrisaw	L. Smith	B. Hudson	D. Nester	S. Dzansi	D. Keene	R. Willis	C. Steward	K. Smith	T. Robinson	B. Johnson	O. Bradbur
Duke*	T. Turner	C. Darrisaw	L. Smith	B. Hudson	D. Nester	S. Dzansi	D. Keene	R. Willis	D. McClease	K. Smith	J. Mitchell	B. Johnson	O. Bradbur
at Miami*	T. Robinson	C. Darrisaw	L. Smith	B. Hudson	D. Nester	S. Dzansi	D. Keene	H. Hooker	D. McClease	K. Smith	T. Robinson	B. Johnson	O. Bradbur
Rhode Island													
North Carolina*													
at Notre Dame													
Wake Forest*													
at Georgia Tech*													
Pitt*													
at Virginia*													
DEFENSE	LDE	DT	NT	RDE	E N	<b>/IKE</b>	OLB	FS	ROVER	NICK	EL LC	В	RCB
at Boston College*	T. Garbutt	D. Crawfo	ord J. Hewi	tt E. B	elmar F	R. Ashby	D. Hollifield	D. Deablo	R. Floyd	C. Co	onner J. (	Quillen	C. Farley
Old Dominion	J. Becton	D. Crawfo	ord J. Hew	tt E. B	elmar F	R. Ashby	D. Hollifield	D. Deablo	R. Floyd	C. Co	onner J. \	Valler	C. Farley
Furman	E. Adams	D. Crawfo	ord J. Hew	tt E. B	elmar F	R. Ashby	D. Hollifield	D. Deablo	R. Floyd	C. Co	onner J. \	Valler	C. Farley
Duke*	E. Belmar	E. Adams	J. Hew	tt T. G	arbutt F	R. Ashby	D. Hollifield	D. Deablo	R. Floyd	C. Co	onner J. V	Valler	C. Farley
at Miami*	E. Belmar	D. Crawfo	ord J. Hewi	tt T. G	arbutt F	R. Ashby	D. Hollifield	D. Deablo	R. Floyd	C. Co	onner J. V	Valler	C. Farley
Rhode Island													
North Carolina*													
at Notre Dame													
Wake Forest*													
at Georgia Tech*													
Pitt*													

## 2019 STATISTICS

## PARTICIPATION GAME-BY-GAME

PARTICIPATION NO. PLAYER	GP/GS	BC	ODU	FUR	DU	MIA	URI	UNC	ND	WF	GT	PITT	UVA
46 Adams, E	5/2	XXX	XXX	START	START	XXX							
15 Artis, K	4/-	XXX	XXX	XXX	XXX								
23 Ashby, R	5/5	START	START	START	START	START							
97 Banks, K	1/-			XXX									
90 Becton, J	4/1	XXX	START	XXX		XXX							
4B Bell, M 8 Belmar, E	3/- 5/5	START	XXX START	START	XXX START	XXX START							
42 Blaker, C	1/-				XXX								
3B Boyd, T	1/-				XXX								
9P Bradburn, O	5/-	XXX	XXX	XXX	XXX	XXX							
52 Cannon, A	5/-	XXX	XXX	XXX	XXX	XXX							
27 Chatman, A	5/-	XXX	XXX	XXX	XXX	XXX							
22 Conner, C	5/5	START	START	START	START	START							
36 Crawford, D	5/4	START	START	START	XXX	START							
77 Darrisaw, C	5/5	START	START	START	START	START							
17 Deablo, D	5/5	START	START XXX	START	START	START							
89 Deluliis, D 60 Dzansi, S	<u> </u>	XXX START	START	XXX START	XXX START	XXX START							
3 Farley, C	5/5	START	START	START	START	START							
1 Floyd, R	5/5	START	START	START	START	START							
86 Gallo, N	4/-	XXX	XXX		XXX	XXX							
45 Garbutt, T	3/3	START			START	START							
32 Green, H	1/-				XXX								
41 Griffin, J	5/-	XXX	XXX	XXX	XXX	XXX							
48 Griffith, D	5/-	XXX	XXX	XXX	XXX	XXX					-		
6 Grimsley, H	5/-	XXX	XXX	XXX	XXX	XXX							
57 Harris, J	3/1	XXX	START		XXX								
14 Hazelton, D	3/1	XXX			XXX	START							
5 Hewitt, J	5/5	START	START	START	START	START							
4 Hollifield, D	5/5	START	START	START	START	START							
1H Holston, J 2Q Hooker, H	4/1	XXX	XXX	XXX	XXX	START							
75 Hoyt, Z	1/1	START	~~~	~~~	~~~	SIARI							
61 Hudson, B	4/3		XXX	START	START	START							
7 Hunter, D	5/-	XXX	XXX	XXX	XXX	XXX							
71 Jackson, T.J.	3/1	START			XXX	XXX							
9K Johnson, B	5/-	XXX	XXX	XXX	XXX	XXX							
35 Johnson, M	1/-			XXX									
2K Keene, D	5/5	START	START	START	START	START							
93 Kendricks, M	5/-	XXX	XXX	XXX	XXX	XXX							
35 King, K	5/1	XXX	XXX	START	XXX	XXX							
9 Ladler, K	5/-	XXX	XXX	XXX	XXX	XXX							
30 Matheny, T	1/-		XXX										
33 McClease, D	5/4 5/3	START	START	XXX XXX	START	START XXX							
82 Mitchell, J 37 Murray, B	5/3	START XXX	START XXX		START XXX	XXX							
74 Nester, D	4/-		START	START	START	START							
4Q Patterson II, Q	2/-		OTART		XXX	XXX							
8P Patterson, P	5/-	XXX	XXX	XXX	XXX	XXX							
31 Peoples, N	4/-	XXX		XXX	XXX	XXX							
96 Pollard, N	5/-	XXX	XXX	XXX	XXX	XXX							
98 Porcher, R	4/-		XXX	XXX	XXX	XXX					-		
26 Quillen, J	4/1	START		XXX	XXX	XXX							
44 Rivers, D	5/-	XXX	XXX	XXX	XXX	XXX							
83 Robinson, T	5/3	START	XXX	START	XXX	START							
25 Rodgers, T	5/-	XXX	XXX	XXX	XXX	XXX							
9R Romo, P 29 Seisay, I	5/-	XXX XXX	XXX	XXX	XXX	XXX							
97 Shadley, O	4/-	XXX	XXX		XXX	XXX							
16 Simmons, D	2/-		XXX		XXX								
80 Smith, K	5/4	XXX	START	START	START	START							
54 Smith, L	5/5	START	START	START	START	START							
79 Smith, T	4/-	XXX	XXX	XXX	XXX								
3S Steward, C	3/-		XXX	XXX	XXX								
95 Tenuta, L	5/-	XXX	XXX	XXX	XXX	XXX							
12 Thompson, N	3/-	XXX	XXX			XXX							
34 Tisdale, A	5/-	XXX	XXX	XXX	XXX	XXX							
11 Turner, T	4/4	START	START	START	START								
28 Waller, J	5/4	XXX	START	START	START	START							
2 Webb, J	1/-				XXX								
24 Wheatley, T	3/-		XXX	XXX	XXX								
5Q Willis, R	5/4	START	START	START	START	XXX							
Starts indicated by START; XXX - Playe	ed: Did Not Plav												

### 2019 STATISTICS

### VIRGINIA TECH TEAM STATISTICS

			RUSH	ING			REVEI	/ING		PAS	SING				KICK R	ETUR	N		PUNT R	ETURN		тот
DATE	OPPONENT	NO.	YDS	TD	LG	NO.	YDS	TD	LG	CMP-ATT-INT	YDS	TD	LG	NO	YDS	TD	LG	NO	YDS	TD	LG	OFF
Aug 31	at Boston College*	42	98	0	10	29	344	4	55	29-47-3	344	4	55	3	63	0	29	2	9	0	7	442
Sept. 7	Old Dominion	39	131	2	21	16	272	2	36	16-28-0	272	2	36	3	112	0	71	1	1	0	1	403
Sept. 14	Furman	43	227	2	54	17	123	1	22	17-21-1	123	1	22	1	10	0	10	1	1	0	1	350
Sept. 27	Duke*	43	139	0	45	8	120	1	72	8-20-1	120	1	72	6	97	0	25	1	25	0	25	259
Oct. 5	at Miami*	43	153	3	26	10	184	3	67	10-20-0	184	3	67	2	28	0	28	1	3	0	3	337
Oct. 12	Rhode Island																					
Oct. 19	North Carolina*																					
Nov. 2	at Notre Dame																					
Nov. 9	Wake Forest*																					
Nov. 16	at Georgia Tech*																					
Nov. 23	Pitt*																					
Nov. 29	at Virginia*																					
	Totals	210	748	7	54	80	1043	11	72	80-136-5	1043	11	72	15	310	0	71	6	39	0	25	1791
	Opponent	197	850	11	62	93	1122	9	58	93-156-6	1122	9	58	6	125	0	26	6	72	0	29	1972

Games: 5 Avg/rush: 3.6 Avg/catch: 13.0 Pass effic: 142.58 KR avg: 20.7 PR avg: 6.5

All purpose avg/game: 432.0 Total offense avg/gm: 358.2

				TACKLES		SACKS	FU	MBLE	PA	SS DEFEN	SE	BLKD	PA	T ATTEMP	TS		
DATE	OPPONENT	SOLO	AST	TOTAL	TFL-YDS	NO-YDS	FF	FR-YDS	INT-YDS	QBH	BRK	KICK	KICK	RUN	RCV	SAF	PTS
Aug 31	at Boston College*	39	41	80	6.0-17	1.0-6	0	0-0	1-0	1	4	0	4-4	0	0	0	28
Sept. 7	Old Dominion	34	38	72	9.0-37	5.0-27	0	0-0	0-0	7	2	0	4-4	0	0	0	31
Sept. 14	Furman	26	36	62	6.0-33	4.0-23	1	1-0	14	5	1	0	3-3	0	0	0	24
Sept. 27	Duke*	31	42	73	6.0-8	0.0-0	0	0-0	0-0	5	1	0	1-1	0	0	0	10
Oct. 5	at Miami*	32	26	58	9.0-54	7.0-52	2	1-0	4-24	5	9	0	6-6	0	0	0	42
Oct. 12	Rhode Island																
Oct. 19	North Carolina*																
Nov. 2	at Notre Dame																
Nov. 9	Wake Forest*																
Nov. 16	at Georgia Tech*																
Nov. 23	Pitt*																
Nov. 29	at Virginia*																
	Totals	162	183	345	36.0-149	17.0-108	3	2-0	6-20	23	17	0	18-18	0	0	0	135
	Opponent	185	184	369	29.0-107	10.0-68	4	6-0	5-1	11	12	0	19-18	1	0	0	149

						PUNTING					FIEL	D GOALS			F	ICKOFFS		
DATE	OPPONENT	NO	YDS	AVG	LG	BLKD	TB	FC	50+	120	ATT-MADE	LG	BLKD	NO	YDS	AVG	TB	OB
Aug 31	at Boston College*	6	273	45.5	53	0	0	2	2	1	0-0	0	0	4	245	61.2	1	0
Sept. 7	Old Dominion	3	170	56.7	69	0	1	2	2	2	2-1	24	0	6	349	58.2	2	1
Sept. 14	Furman	4	208	52.0	66	0	1	3	3	2	2-1	35	0	5	325	65.0	5	0
Sept. 27	Duke*	5	206	41.2	53	0	0	2	1	3	1-1	20	0	3	195	65.0	3	0
Oct. 5	at Miami*	7	353	50.4	57	0	0	5	5	2	0-0	0	0	7	439	62.7	4	2
Oct. 12	Rhode Island																	
Oct. 19	North Carolina*																	
Nov. 2	at Notre Dame																	
Nov. 9	Wake Forest*																	
Nov. 16	at Georgia Tech*																	
Nov. 23	Pitt*																	
Nov. 29	at Virginia*																	
	Totals	25	1210	48.4	69	0	2	14	13	10	5-3	35	0	25	1553	62.1	15	3
	Opponent	24	1003	41.8	57	0	1	8	4	8	4-3	34	0	26	1630	62.7	11	0

### 2019 STATISTICS

## **OPPONENT TEAM STATISTICS**

|                    |  | RUSH   | ING   |   |   | REVEI   
  | /ING   |   | DAG  | SSING  
   |  |  
  |  | KICK R  | FTIID   
   | N   |  | PUNT R   
   | FTURN  |   | тот   |
|--------------------|--|--|---|---|---
--
--|--|---|--|--|--
--
---|--|---
---
---|--|--|--
---|---|
| OPPONENT           | NO   |  |   | 16  | NO  |   
  |  | 16  |  |  
   | тр   | 16   
  |  |   | | | | |
   |   | NO   |  
   |  | 16  | OFF   |
|                    |  |  |   |   | -   |   
  |  |   | -  |  
   |  |  
  |  |   | |
   |   | -  |  
   |  |   | -   |
| at Boston College* | 48   | 157  | 3   |   | 15  | 275   
  | 2  | 58  | 15-27-1  |  
   | 2  | 58   
  | 3  | 55  | 0   
   | 20  | 4  | 23   
   | 0  | 12  | 432   |
| Old Dominion       | 43   | 202  | 2   | 33  | 16  | 122   
  | 0  | 25  | 16-30-0  | 122  
   | 0  | 25   
  | 2  | 48  | 0   
   | 26  | 0  | 0  
   | 0  | 0   | 324   |
| Furman             | 42   | 163  | 2   | 48  | 9   | 68  
  | 0  | 13  | 9-16-1   | 68   
   | 0  | 13   
  | 0  | 0   | 0   
   | 0   | 0  | 0  
   | 0  | 0   | 231   |
| Duke*              | 41   | 234  | 3   | 42  | 21  | 188   
  | 3  | 25  | 21-28-0  | 188  
   | 3  | 25   
  | 0  | 0   | 0   
   | 0   | 1  | 20   
   | 0  | 20  | 422   |
| at Miami*          | 23   | 94   | 1   | 62  | 32  | 469   
  | 4  | 51  | 32-55-4  | 469  
   | 4  | 51   
  | 1  | 22  | 0   
   | 22  | 1  | 29   
   | 0  | 29  | 563   | | | |
| Rhode Island       |  |  |   |   |   |   
  |  |   |  |  
   |  |  
  |  |   | | | | |
   |   |  |  
   |  |   |   |
| North Carolina*    |  |  |   |   |   |   
  |  |   |  |  
   |  |  
  |  |   | | | | |
   |   |  |  
   |  |   |   |
| at Notre Dame      |  |  |   |   |   |   
  |  |   |  |  
   |  |  
  |  |   | | | | |
   |   |  |  
   |  |   |   |
| Wake Forest*       |  |  |   |   |   |   
  |  |   |  |  
   |  |  
  |  |   | | | | |
   |   |  |  
   |  |   |   |
| at Georgia Tech*   |  |  |   |   |   |   
  |  |   |  |  
   |  |  
  |  |   | | | | |
   |   |  |  
   |  |   |   |
| Pitt*              |  |  |   |   |   |   
  |  |   |  |  
   |  |  
  |  |   | | | | |
   |   |  |  
   |  |   |   |
| at Virginia*       |  |  |   |   |   |   
  |  |   |  |  
   |  |  
  |  |   | |
   |   |  |  
   |  |   |   |
| Opponent totals    | 197  | 850  | 11  | 62  | 93  | 1122  
  | 9  | 58  | 93-156-6   | 1122   
   | 9  | 58   
  | 6  | 125   | 0   
   | 26  | 6  | 72   
   | 0  | 29  | 1972  |
| Virginia Tech      | 210  | 748  | 7   | 54  | 80  | 1043  
  | 11   | 72  | 80-136-5   | 1043   
   | 11   | 72   
  | 15   | 310   | 0   
   | 71  | 6  | 39   
   | 0  | 25  | 1791  |
|                    | Furman<br>Duke*<br>at Miami*<br>Rhode Island<br>North Carolina*<br>at Notre Dame<br>Wake Forest*<br>at Georgia Tech*<br>Pitt*<br>at Virginia*<br>Opponent totals | at Boston College* 48<br>Old Dominion 43<br>Furman 42<br>Duke* 41<br>at Miami* 23<br>Rhode Island<br>North Carolina*<br>at Notre Dame<br>Wake Forest*<br>at Georgia Tech*<br>Pitt*<br>at Virginia*<br><b>Opponent totals</b> 197 | OPPONENT         N0.         YDS           at Boston College*         48         157           Old Dominion         43         202           Furman         42         163           Duke*         41         234           at Miami*         23         94           Rhode Island             North Carolina*             at Notre Dame             Wake Forest*             at Georgia Tech*             Pitt*             at Virginia* | OPPONENT         NO.         YDS         TD           at Boston College*         48         157         3           Old Dominion         43         202         2           Furman         42         163         2           Duke*         41         234         3           at Miami*         23         94         1           Rhode Island              North Carolina*              at Notre Dame              Wake Forest*              at Georgia Tech*              Pitt*         at Virginia* | OPPONENT         NO.         YDS         TD         LG           at Boston College*         48         157         3         28           Old Dominion         43         202         2         33           Furman         42         163         2         48           Duke*         41         234         3         42           at Miami*         23         94         1         62           Rhode Island               North Carolina*               at More Dame               Wake Forest*               at Georgia Tech*               pitt*         at Virginia* | OPPONENT         NO.         YDs         TD         LG         NO.           at Boston College*         48         157         3         28         15           Old Dominion         43         202         2         33         16           Furman         42         163         2         48         9           Duke*         41         234         3         42         21           at Miami*         23         94         1         62         32           Rhode Island                 North Carolina*                  at Motre Dame                  Wake Forest*                  at Georgia Tech*                  Pitt* </td <td>OPPONENT         NO.         YDS         TD         LG         NO.         YDS           at Boston College*         48         157         3         28         15         275           Old Dominion         43         202         2         33         16         122           Furman         42         163         2         48         9         68           Duke*         41         234         3         42         11         80         32           Rhode Island         23         94         1         62         32         469           North Carolina*         5         5         5         5         5         5           at Motre Dame         5         5         5         5         5         5           Wake Forest*         5         5         5         5         5         5         5           at Georgia Tech*         5         5         5         5         5         5         5           Pitt*         at Virginia*         5         5         1         62         93         1122</td> <td>OPPONENT         NO.         YDS         TD         LG         NO.         YDS         TD           at Boston College*         48         157         3         28         15         275         2           Old Dominion         43         202         2         33         16         122         0           Furman         42         163         2         48         9         68         0           Duke*         41         234         3         42         21         188         3           at Miami*         23         94         1         62         32         469         4           Rhode Island</td> <td>OPPONENT         NO.         YDS         TD         LG         NO.         YDS         ZD         LG           at Boston College*         48         157         3         28         15         275         2         58           Old Dominion         43         202         2         33         16         122         0         25           Furman         42         163         2         48         9         68         0         13           Duke*         41         234         3         42         21         188         3         25           at Miami*         23         94         1         62         32         469         4         51           Rhode Island                   51           North Carolina*</td> <td>OPPONENT         NO.         YDS         TD         LG         NO.         YDS         TD         LG         CMP-ATT-INT           at Boston College*         48         157         3         28         15         275         2         58         15-27-1           Old Dominion         43         202         2         33         16         122         0         25         16-30-0           Furman         42         163         2         48         9         68         0         13         9-16-1           Duke*         41         234         3         42         21         188         3         25         21-28-0           at Miami*         23         94         1         62         32         469         4         51         32-55-4           Rhode Island               51         32-55-4           North Carolina*               51         32-55-4           Wake Forest*                51         32-55-4           th</td> <td>OPPONENT         NO.         YDS         TD         LG         NO.         YDS         TD         LG         CMP-ATT-INT         YDS           at Boston College*         48         157         3         28         15         275         2         58         15-27-1         275           Old Dominion         43         202         2         33         16         122         0         25         16-30-0         122           Furman         42         163         2         48         9         68         0         13         9-16-1         68           Duke*         41         234         3         42         21         188         3         25         21-28-0         188           at Miami*         23         94         1         62         32         469         4         51         32-55-4         469           Rhode Island               51         32-55-4         469           North Carolina*</td> <td>OPPONENT         NO.         YDS         TD         LG         NO.         YDS         TD         LG         CMP-ATT-INT         YDS         TD           at Boston College*         48         157         3         28         15         275         2         58         15-27-1         275         2           Old Dominion         43         202         2         33         16         122         0         25         16-30-0         122         0           Furman         42         163         2         48         9         68         0         13         9-16-1         68         0           Duke*         41         234         3         42         21         188         3         25         21-28-0         188         3           at Miami*         23         94         1         62         32         469         4         51         32-55-4         469         4           Rhode Island                             <td< td=""><td>OPPONENT         NO.         YDS         TD         LG         NO.         YDS         TD         LG         CMP-ATT-INT         YDS         TD         LG           at Boston College*         48         157         3         28         15         275         2         58         15-27-1         275         2         58           Old Dominion         43         202         2         33         16         122         0         25         16-30-0         122         0         25           Furman         42         163         2         48         9         68         0         13         9-16-1         68         0         13           Duke*         41         234         3         42         21         188         3         25         21-28-0         188         3         25           Rhode Island         23         94         1         62         32         469         4         51         32-55-4         469         4         51           Rhode Island                   51         32-55-4         469</td><td>OPPONENT         NO.         YDs         TD         LG         NO.         YDs         TD         LG         CMP-ATT-INT         YDs         TD         LG         NO.           at Boston College*         48         157         3         28         15         275         2         58         15-27-1         275         2         58         15-27-1         275         2         58         3         20         25         16-30-0         122         0         25         16-30-0         122         0         25         16-30-0         122         0         25         2         58         3         0         13         9-16-1         68         0         13         9-16-1         68         0         13         0         13         0         13         0         13         0         13         0         13         0         13         0         13         0         13         0         13         0         13         0         13         10         14         10         14         0         13         13         10         14         10         14         10         10         10         10         10         10</td><td>OPPONENT         NO.         YDs         TD         LG         NO.         YDs           at Boston College*         48         157         3         28         15         275         2         58         15-27-1         275         2         58         3         55           Old Dominion         43         202         2         33         16         122         0         25         16-30-0         122         0         25         2         48           Furman         42         163         2         48         9         68         0         13         9-16-1         68         0         13         2         15         1         2         2         10         0         0         0         0         0         0         0         0         0         0         0         0         <td< td=""><td>OPPONENT         NO.         YDS         TD         LG         NO.         YDS         TD         LG         CMP-ATT-INT         YDS         TD         LG         NO         YDS         TD           at Boston College*         48         157         3         28         15         275         2         58         15-27-1         275         2         58         3         55         0           Old Dominion         43         202         2         33         16         122         0         25         16-30-0         122         0         25         2         48         0           Furman         42         163         2         48         9         68         0         13         9-16-1         68         0         13         0<td>OPPONENT         NO.         YDs         TD         LG         NO.         YDs         TD         LG         CMP-ATT-INT         YDs         TD         LG         NO.         YDs         TD         LG         NO.</td><td>OPPONENT         NO.         YDS         TD         LG         NO.         YDS</td><td>OPPONENT       NO.       YDS       TD       LG       NO.       YDS       TD       LG</td><td>OPPONENT       No.       YDs       TD       LG       NO.       YDs       TD       LG       CMP-ATT-INT       YDs       TD       LG       NO.       YDs       LG       NO.</td><td>OPPONENT       NO.       YDs       TD       LG       NO.       YDs       YDs&lt;</td></td></td<></td></td<></td> | OPPONENT         NO.         YDS         TD         LG         NO.         YDS           at Boston College*         48         157         3         28         15         275           Old Dominion         43         202         2         33         16         122           Furman         42         163         2         48         9         68           Duke*         41         234         3         42         11         80         32           Rhode Island         23         94         1         62         32         469           North Carolina*         5         5         5         5         5         5           at Motre Dame         5         5         5         5         5         5           Wake Forest*         5         5         5         5         5         5         5           at Georgia Tech*         5         5         5         5         5         5         5           Pitt*         at Virginia*         5         5         1         62         93         1122 | OPPONENT         NO.         YDS         TD         LG         NO.         YDS         TD           at Boston College*         48         157         3         28         15         275         2           Old Dominion         43         202         2         33         16         122         0           Furman         42         163         2         48         9         68         0           Duke*         41         234         3         42         21         188         3           at Miami*         23         94         1         62         32         469         4           Rhode Island | OPPONENT         NO.         YDS         TD         LG         NO.         YDS         ZD         LG           at Boston College*         48         157         3         28         15         275         2         58           Old Dominion         43         202         2         33         16         122         0         25           Furman         42         163         2         48         9         68         0         13           Duke*         41         234         3         42         21         188         3         25           at Miami*         23         94         1         62         32         469         4         51           Rhode Island                   51           North Carolina* | OPPONENT         NO.         YDS         TD         LG         NO.         YDS         TD         LG         CMP-ATT-INT           at Boston College*         48         157         3         28         15         275         2         58         15-27-1           Old Dominion         43         202         2         33         16         122         0         25         16-30-0           Furman         42         163         2         48         9         68         0         13         9-16-1           Duke*         41         234         3         42         21         188         3         25         21-28-0           at Miami*         23         94         1         62         32         469         4         51         32-55-4           Rhode Island               51         32-55-4           North Carolina*               51         32-55-4           Wake Forest*                51         32-55-4           th | OPPONENT         NO.         YDS         TD         LG         NO.         YDS         TD         LG         CMP-ATT-INT         YDS           at Boston College*         48         157         3         28         15         275         2         58         15-27-1         275           Old Dominion         43         202         2         33         16         122         0         25         16-30-0         122           Furman         42         163         2         48         9         68         0         13         9-16-1         68           Duke*         41         234         3         42         21         188         3         25         21-28-0         188           at Miami*         23         94         1         62         32         469         4         51         32-55-4         469           Rhode Island               51         32-55-4         469           North Carolina* | OPPONENT         NO.         YDS         TD         LG         NO.         YDS         TD         LG         CMP-ATT-INT         YDS         TD           at Boston College*         48         157         3         28         15         275         2         58         15-27-1         275         2           Old Dominion         43         202         2         33         16         122         0         25         16-30-0         122         0           Furman         42         163         2         48         9         68         0         13         9-16-1         68         0           Duke*         41         234         3         42         21         188         3         25         21-28-0         188         3           at Miami*         23         94         1         62         32         469         4         51         32-55-4         469         4           Rhode Island <td< td=""><td>OPPONENT         NO.         YDS         TD         LG         NO.         YDS         TD         LG         CMP-ATT-INT         YDS         TD         LG           at Boston College*         48         157         3         28         15         275         2         58         15-27-1         275         2         58           Old Dominion         43         202         2         33         16         122         0         25         16-30-0         122         0         25           Furman         42         163         2         48         9         68         0         13         9-16-1         68         0         13           Duke*         41         234         3         42         21         188         3         25         21-28-0         188         3         25           Rhode Island         23         94         1         62         32         469         4         51         32-55-4         469         4         51           Rhode Island                   51         32-55-4         469</td><td>OPPONENT         NO.         YDs         TD         LG         NO.         YDs         TD         LG         CMP-ATT-INT         YDs         TD         LG         NO.           at Boston College*         48         157         3         28         15         275         2         58         15-27-1         275         2         58         15-27-1         275         2         58         3         20         25         16-30-0         122         0         25         16-30-0         122         0         25         16-30-0         122         0         25         2         58         3         0         13         9-16-1         68         0         13         9-16-1         68         0         13         0         13         0         13         0         13         0         13         0         13         0         13         0         13         0         13         0         13         0         13         0         13         10         14         10         14         0         13         13         10         14         10         14         10         10         10         10         10         10</td><td>OPPONENT         NO.         YDs         TD         LG         NO.         YDs           at Boston College*         48         157         3         28         15         275         2         58         15-27-1         275         2         58         3         55           Old Dominion         43         202         2         33         16         122         0         25         16-30-0         122         0         25         2         48           Furman         42         163         2         48         9         68         0         13         9-16-1         68         0         13         2         15         1         2         2         10         0         0         0         0         0         0         0         0         0         0         0         0         <td< td=""><td>OPPONENT         NO.         YDS         TD         LG         NO.         YDS         TD         LG         CMP-ATT-INT         YDS         TD         LG         NO         YDS         TD           at Boston College*         48         157         3         28         15         275         2         58         15-27-1         275         2         58         3         55         0           Old Dominion         43         202         2         33         16         122         0         25         16-30-0         122         0         25         2         48         0           Furman         42         163         2         48         9         68         0         13         9-16-1         68         0         13         0<td>OPPONENT         NO.         YDs         TD         LG         NO.         YDs         TD         LG         CMP-ATT-INT         YDs         TD         LG         NO.         YDs         TD         LG         NO.</td><td>OPPONENT         NO.         YDS         TD         LG         NO.         YDS</td><td>OPPONENT       NO.       YDS       TD       LG       NO.       YDS       TD       LG</td><td>OPPONENT       No.       YDs       TD       LG       NO.       YDs       TD       LG       CMP-ATT-INT       YDs       TD       LG       NO.       YDs       LG       NO.</td><td>OPPONENT       NO.       YDs       TD       LG       NO.       YDs       YDs&lt;</td></td></td<></td></td<> | OPPONENT         NO.         YDS         TD         LG         NO.         YDS         TD         LG         CMP-ATT-INT         YDS         TD         LG           at Boston College*         48         157         3         28         15         275         2         58         15-27-1         275         2         58           Old Dominion         43         202         2         33         16         122         0         25         16-30-0         122         0         25           Furman         42         163         2         48         9         68         0         13         9-16-1         68         0         13           Duke*         41         234         3         42         21         188         3         25         21-28-0         188         3         25           Rhode Island         23         94         1         62         32         469         4         51         32-55-4         469         4         51           Rhode Island                   51         32-55-4         469 | OPPONENT         NO.         YDs         TD         LG         NO.         YDs         TD         LG         CMP-ATT-INT         YDs         TD         LG         NO.           at Boston College*         48         157         3         28         15         275         2         58         15-27-1         275         2         58         15-27-1         275         2         58         3         20         25         16-30-0         122         0         25         16-30-0         122         0         25         16-30-0         122         0         25         2         58         3         0         13         9-16-1         68         0         13         9-16-1         68         0         13         0         13         0         13         0         13         0         13         0         13         0         13         0         13         0         13         0         13         0         13         0         13         10         14         10         14         0         13         13         10         14         10         14         10         10         10         10         10         10 | OPPONENT         NO.         YDs         TD         LG         NO.         YDs           at Boston College*         48         157         3         28         15         275         2         58         15-27-1         275         2         58         3         55           Old Dominion         43         202         2         33         16         122         0         25         16-30-0         122         0         25         2         48           Furman         42         163         2         48         9         68         0         13         9-16-1         68         0         13         2         15         1         2         2         10         0         0         0         0         0         0         0         0         0         0         0         0 <td< td=""><td>OPPONENT         NO.         YDS         TD         LG         NO.         YDS         TD         LG         CMP-ATT-INT         YDS         TD         LG         NO         YDS         TD           at Boston College*         48         157         3         28         15         275         2         58         15-27-1         275         2         58         3         55         0           Old Dominion         43         202         2         33         16         122         0         25         16-30-0         122         0         25         2         48         0           Furman         42         163         2         48         9         68         0         13         9-16-1         68         0         13         0<td>OPPONENT         NO.         YDs         TD         LG         NO.         YDs         TD         LG         CMP-ATT-INT         YDs         TD         LG         NO.         YDs         TD         LG         NO.</td><td>OPPONENT         NO.         YDS         TD         LG         NO.         YDS</td><td>OPPONENT       NO.       YDS       TD       LG       NO.       YDS       TD       LG</td><td>OPPONENT       No.       YDs       TD       LG       NO.       YDs       TD       LG       CMP-ATT-INT       YDs       TD       LG       NO.       YDs       LG       NO.</td><td>OPPONENT       NO.       YDs       TD       LG       NO.       YDs       YDs&lt;</td></td></td<> | OPPONENT         NO.         YDS         TD         LG         NO.         YDS         TD         LG         CMP-ATT-INT         YDS         TD         LG         NO         YDS         TD           at Boston College*         48         157         3         28         15         275         2         58         15-27-1         275         2         58         3         55         0           Old Dominion         43         202         2         33         16         122         0         25         16-30-0         122         0         25         2         48         0           Furman         42         163         2         48         9         68         0         13         9-16-1         68         0         13         0 <td>OPPONENT         NO.         YDs         TD         LG         NO.         YDs         TD         LG         CMP-ATT-INT         YDs         TD         LG         NO.         YDs         TD         LG         NO.</td> <td>OPPONENT         NO.         YDS         TD         LG         NO.         YDS</td> <td>OPPONENT       NO.       YDS       TD       LG       NO.       YDS       TD       LG</td> <td>OPPONENT       No.       YDs       TD       LG       NO.       YDs       TD       LG       CMP-ATT-INT       YDs       TD       LG       NO.       YDs       LG       NO.</td> <td>OPPONENT       NO.       YDs       TD       LG       NO.       YDs       YDs&lt;</td> | OPPONENT         NO.         YDs         TD         LG         NO.         YDs         TD         LG         CMP-ATT-INT         YDs         TD         LG         NO.         YDs         TD         LG         NO. | OPPONENT         NO.         YDS         TD         LG         NO.         YDS | OPPONENT       NO.       YDS       TD       LG       NO.       YDS       TD       LG | OPPONENT       No.       YDs       TD       LG       NO.       YDs       TD       LG       CMP-ATT-INT       YDs       TD       LG       NO.       YDs       LG       NO. | OPPONENT       NO.       YDs       TD       LG       NO.       YDs       YDs< |

Games: 5 Avg/rush: 4.3 Avg/catch: 12.1 Pass effic: 131.38 KR avg: 20.8 PR avg: 12.0

All purpose avg/game: 434.0 Total offense avg/gm: 394.4

				TACKLES		SACKS	FU	MBLE	PA	SS DEFEN	SE	BLKD	PA	T ATTEMP	TS		
DATE	OPPONENT	SOLO	AST	TOTAL	TFL-YDS	NO-YDS	FF	FR-YDS	INT-YDS	QBH	BRK	KICK	KICK	RUN	RCV	SAF	PTS
Aug 31	at Boston College*	44	46	90	8.0-26	2.0-12	1	2-0	3-0	1	4	0	5-5	0	0	0	35
Sept. 7	Old Dominion	33	42	75	7.0-14	1.0-5	2	2-0	0-0	0	2	0	2-2	0	0	0	17
Sept. 14	Furman	35	36	71	6.0-37	4.0-29	1	1-0	1-1	2	1	0	2-2	0	0	0	17
Sept. 27	Duke*	33	44	77	3.0-14	1.0-9	0	1-0	1-0	5	3	0	6-6	0	0	0	45
Oct. 5	at Miami*	40	16	56	5.0-16	2.0-13	0	0-0	0-0	3	2	0	4-3	1	0	0	35
Oct. 12	Rhode Island																
Oct. 19	North Carolina*																
Nov. 2	at Notre Dame																
Nov. 9	Wake Forest*																
Nov. 16	at Georgia Tech*																
Nov. 23	Pitt*																
Nov. 29	at Virginia*																
	Opponent totals	185	184	369	29.0-107	10.0-68	4	6-0	5-1	11	12	0	19-18	1	0	0	149
	Virginia Tech	162	183	345	36.0-149	17.0-108	3	2-0	6-20	23	17	0	18-18	0	0	0	135

						PUNTING					FIEL	D GOALS			ľ	ICKOFFS		
DATE	OPPONENT	NO	YDS	AVG	LG	BLKD	TB	FC	50+	120	ATT-MADE	LG	BLKD	NO	YDS	AVG	TB	OB
Aug 31	at Boston College*	6	231	38.5	48	0	0	2	0	1	1-0	0	0	6	387	64.5	3	0
Sept. 7	Old Dominion	5	205	41.0	49	0	0	1	0	2	1-1	34	0	4	243	60.8	1	0
Sept. 14	Furman	6	252	42.0	52	0	0	1	1	4	1-1	22	0	3	194	64.7	2	0
Sept. 27	Duke*	4	169	42.2	55	0	0	3	1	1	1-1	31	0	8	494	61.8	2	0
Oct. 5	at Miami*	3	146	48.7	57	0	1	1	2	0	0-0	0	0	5	312	62.4	3	0
Oct. 12	Rhode Island																	
Oct. 19	North Carolina*																	
Nov. 2	at Notre Dame																	-
Nov. 9	Wake Forest*																	
Nov. 16	at Georgia Tech*																	
Nov. 23	Pitt*																	
Nov. 29	at Virginia*																	
	Opponent totals	24	1003	41.8	57	0	1	8	4	8	4-3	34	0	26	1630	62.7	11	0
	Virginia Tech	25	1210	48.4	69	0	2	14	13	10	5-3	35	0	25	1553	62.1	15	3

# The Last Time

## TEAM

Scored 90+ points 99, vs. Emory & Henry (11/22/19) Scored 80-89 points 86, vs. Roanoke College (9/30/1905) Scored 70-79 points 77, vs. Akron (10/14/95) Scored 60-69 points 62. vs. William & Mary (9/08/18) Scored 50-59 points 59, vs North Carolina (10/21/17) Scored 40-49 points 42, vs. Miami (10/5/19) Back-to-back 40+ games vs. BC (49), vs. ECU (54), 2016 Three straight 40+ games at NCSU (41), vs. CMU (45), vs. WF (52), 2010 Four straight 40+ gamesNCSU (41), CMU (45), WF (52), Duke (44), 2010 500, at Pittsburgh (9/11/93) Rushed for 500+ yards Rushed for 400-499 yards 444, vs. Marshall (9/12/09) Rushed for 300-399 yards 318, at Old Dominion (9/22/18) Rushed for 200-299 yards 224, vs. Cincinnati (12/31/18) 504, at Syracuse (11/09/02) Passed for 500+ yards Passed for 400-499 yards 406, at Pittsburgh (10/27/16) Passed for 300-399 yards 344, at Boston College (8/31/19) Passed for 200-299 yards 272, vs. Old Dominion (9/7/19) Rushed/Passed for 200+ yards 443, vs. Cincinnati (12/31/18) 224 rush, 219 pass 600, at Old Dominion (9/22/18) Had 600+ yards in total offense Had 500-599 yards in total offense 582, vs. ODU (9/23/17) Scored on first offensive play vs. Appalachian State, 2011 David Wilson, 20-yard run vs. Virginia (11/24/12) Won on final offensive play Cody Journell 29 yd FG Lost on final offensive play North Carolina (11/21/15) Quinshad Davis 5-yd pass from Marquise Williams (OT) 34-31, vs. Virginia (11/23/18) Won in overtime Lost in overtime 30-27 (OT), vs. North Carolina (11/21/15) Recorded a safety vs. East Carolina (9/24/16) Recorded two defensive TDs vs North Carolina (10/21/17) Zero punts in a game vs. William & Mary (9/08/18) vs. Boston College (11/03/18) Zero sacks allowed in a game at Virginia (11/24/17) Recorded a shutout Held opp. to 0 yards or less rushing 15, vs. Florida State (11/08/12) Blocked two kicks in a game vs. Pitt (11/18/17) Scored special teams TD vs. Virginia (11/23/18)

## INDIVIDUAL

Played an overtime game

Scored defensive & special teams TD

Rushed for 200+ yards 253, Darren Evans, vs. Maryland (11/06/08) Rushed for 150-199 yards 156, Steven Peoples, at ODU (9/22/18) NC State (10/02/10) Two players rushed for 100 yards (Darren Evans, 160 yds. & Tyrod Taylor, 121 yds.) Three players rushed for 100 yards at South Carolina (10/12/74) Phil Rogers (120), Roscoe Coles (111) & George Heath (104) Had 40+ carries 42, Cyrus Lawrence, vs. Memphis St. (10/03/81) Had 30-39 carries 33, Travon McMillian, at Boston College (10/31/15) Had 20-29 carries 20, Steven Peoples, at Old Dominion (9/22/18) Logan Thomas (23) & Had two players with 20+ carries Trey Edmunds (22) vs. Marshall (9/21/13) Tommy Francisco, vs. VMI (11/24/66) Rushed for 6 TDs Rushed for 5 TDs Lee Suggs, at UCF (11/11/00) Rushed for 4 TDs Trey Edmunds, at Miami (11/09/13) Rushed for 3 TDs David Wilson, vs. Appalachian State (9/03/11) Rushed for 2 TDs Steven Peoples at Old Dominion (9/22/18) Passed for 500+ yards 504, Bryan Randall, at Syracuse (11/09/02) Passed for 300-499 yards 344, Ryan Willis at Boston College (8/31/19) Passed for 200-299 yards 272, Ryan Willis vs. Old Dominion) at Old Dominion (9/22/18) Two QBs each pass for 100+ yards (Josh Jackson, 151 yds. & Ryan Willis, 131 yds.)

vs North Carolina (10/21/17)

vs. Virginia (11/23/18)

Passed for 5 TDs	Josh Jackson, at ECU (9/16/17)
Passed for 4 TDs	Ryan Willis, at Boston College (8/31/19
Passed for 3 TDs	Hendon Hooker, at Miami (10/5/19)
Passed for 2 TDs	Ryan Willis, vs. Old Dominion (9/7/19)
Two QBs with 2 TD passes a	
Two QBS with 2 TD passes a	vs. Appalachian State (9/03/11)
Had 50+ pass attempts	52, Ryan Willis, vs Notre Dame (10/06/18)
Had 40-49 pass attempts	47, at Boston College (8/31/19)
Had 30-39 pass attempts	31, Ryan Willis, vs. Cincinnati (12/31/18)
Had 20-29 pass attempts	28, Ryan Willis, vs. Old Dominion (9/7/19))
Had 30+ pass completions	31, Ryan Willis, vs Notre Dame (10/06/18)
Had 20-29 pass completions	
QB rush/pass for 100 yards	Logan Thoms vs. Duke (10/26/13)
	(101 rush, 214 pass)
Had 10+ receptions 1	2, Damon Hazelton, vs Notre Dame (10/06/18)
Had 250+ yards receiving	279, Ernest Wilford, at Syracuse (11/09/02)
Had 200-249 yards receiving	227, Isaiah Ford, vs. Tulsa (12/26/15)
Had 100+ yards receiving	131, Damon Hazelton at ODU (9/22/18)
Three players with 100+ rece	iving at Pittsburgh (10/27/16)
Isaiah Ford (	143), Bucky Hodges (145), Cam Phillips (109)
Had 4 TD receptions	Ernest Wilford at Syracuse (11/09/02)
Had 3 TD receptions	Dalton Keene at Miami (10/5/19)
Had 2 TD receptions	Steven Peoples, vs. ODU (9/23/17)
Intercepted 3 passes	Kendall Fuller, vs. Duke (10/26/13)
Intercepted 2 passes Ca	aleb Farley, Jermaine Waller at Miami (10/5/19)
Returned a KO for TD	Demitri Knowles, at North Carolina (10/06/12)
Returned punt for TD	Greg Stroman, vs North Carolina (10/21/17)
Returned an INT for TD	Greg Stroman, at Georgia Tech (11/11/17)
Returned a fumble for TD	Ricky Walker, vs North Carolina (10/21/17)
Returned blocked punt for TD	<b>0</b>
Returned blocked FG for TD	Adonis Alexander vs. Duke (11/05/16)
Returned blocked PAT for 2 p	
Blocked an extra point	Dadi Nicolas, vs. Miami (10/23/14)
Blocked a FG	Tim Settle at Virginia (11/24/17)
Blocked a punt	Tre Turner vs. Virginia (11/23/18)
Scored a def. and special tea	
	kansas St. (8/25/02) (49-yd. INT & 69-yd. PR) DeAngelo Hall
Returned two punts for TDs	vs. Syracuse (10/11/03) (58 & 60 yds.)
Successful 2-point conversio	
Successial 2-point conversio	Damon Hazelton, reception
Made 6 FGs	Joey Slye, at Pittsburgh (10/27/16)
Made 5 FGs	Chris Kinzer, vs. Vanderbilt (11/15/86)
Made 4 FGs	Joey Slye, at Boston College (10/31/15)
Made 3 FGs	Brian Johnson, vs Notre Dame (10/06/18)
	Wayne Latimer, vs. Florida State (10/11/1975)
Kicked a 50-59 FG	50, Joey Slye, at Miami (11/04/17)
Kicked a 40-49 FG	43, Brian Johnson, vs Notre Dame (10/06/18)
Kicked two 40+ yards FGs in	
,	Oscar Bradburn vs. Boston College (11/03/18)
	9, Oscar Bradburn, vs. Old Dominion (9/7/19)

## 2019 VIRGINIA TECH FO

# The Last Time – Opponent

Had 200-249 yards receiving

Had 100+ yards receiving Two players w/100+ yards receiving

Had 4 TD receptions

Had 3 TD receptions

Had 2 TD receptions

Intercepted 3 passes

Intercepted 2 passes

Returned a KO for TD

Returned punt for TD

Returned an INT for TD

Blocked an extra point

Blocked a FG

Made 6 FGs

Made 5 FGs

Made 4 FGs

Made 3 FGs

Kicked a 60+ FG

Kicked a 50-59 FG

Kicked two 50+ FGs

Blocked a punt

2-point conversion

Returned blocked punt for TD

Returned blocked PAT for 2 pts

Returned blocked FG for TD

## ΤΕΑΜ

- Scored 70+ points Scored 60-69 points Scored 50-59 points Scored 40-49 points Rushed for 500+ yards Rushed for 400-499 yards Rushed for 300-399 yards Rushed for 200-299 yards Had 50-99 yards rushing Had FEWER than 50 yards rushing
- Passed for 500+ yards Passed for 400-499 yards Had 50-99 yards passing Had FEWER than 50 yards passing Had 800+ yards in total offense Had 700-799 yards in total offense Had 600-699 yards in total offense Had 500-599 yards in total offense

Recorded a safety Recorded a defensive TD Shut out Tech Blocked two kicks in a game Scored a special teams TD Scored defensive & special teams TD

## INDIVIDUAL

Rushed for 200+ yards 204, Brenden Knox, vs. Marshall (12/01/18) Rushed for 150-199 yards 120, Justice Hill, vs. Ok State (12/28/17) Rushed for 100-149 yards 178, Dexter Williams, vs Notre Dame (10/06/18) Two players rushed for 100 yards at Pittsburgh (11/10/18) Qadree Ollison (235), Darrin Hall (186) Three players rushed for 100 yards Had 40+ carries 40, Tobias Oliver vs. Georgia Tech (10/25/18) Had 35-39 carries 38, Derrick Knight, Boston College (11/22/03) Rushed for 6 TDs Willis McGahee, Miami (12/07/02) Rushed for 5 TDs Chris Brantley, Rutgers (10/31/92) Rushed for 4 TDs Qadree Ollison, at Pittsburgh (11/10/18) Rushed for 3 TDs Stone Smartt, vs. Old Dominion (9/7/19) Rushed for 2 TDs Passed for 500+ yards Passed for 400-499 yards 494, Blake LaRussa, at ODU (9/22/18) Passed for 300-399 yards 371, Will Grier vs. West Virginia (9/03/17) Passed for 5 TDs Passed for 4 TDs N' Kosi Perry, at Miami (10/5/19) Passed for 3 TDs Bryce Perkins, vs Virginia (11/23/18) 53, Will Grier vs. West Virginia (9/03/17) Had 50+ pass attempts Had 40-49 pass attempts 49, Blake LaRussa, at ODU (9/22/18) Had 30-39 34, Isaiah Greene, vs. Marshall (12/01/18) pass attempts Had 30+ pass completions 30, Blake LaRussa, at ODU (9/22/18) 28, N'Kosi Perry, at Miami (10/5/19) Had 20-29 pass comps QB rush/pass for 100 yards Bryce Perkins, vs Virginia (11/23/18) 259 yds passing, 112 yds rushing

Had 11+ receptions 13, Gary Jennings Jr., vs. West Virginia (9/03/17) Had 250+ yards receiving NEVER

77, Alabama (10/27/73) 66, Washington & Lee (11/03/51) 52, at Pittsburgh (11/10/18) 49, vs. Georgia Tech (10/25/18) 748, Alabama (10/27/73) 492, at Pittsburgh (11/10/18) 309, vs. Georgia Tech (11/12/16) 256, vs. Cincinnati (12/31/18) 94, at Miami (10/05/19) 34 vs. William & Mary (9/08/18)

NFVFR 494, at Old Dominion (9/22/18) 68, vs. Furman (9/14/19) 0, vs. Georgia Tech (10/25/18) 833, Alabama (10/27/73) NEVER 654, at Pittsburgh (11/10/18) 563, at Miami (10/5/19)

Boston College [2] (10/18/08) vs. Clemson (9/30/17) Cincinnati (9/16/95) Duke (9/16/06) vs Miami (11/17/18) Alabama (8/31/13)

NEVER

**NEVER** 

NFVFR

NEVER

Kicked a 40-49 FG 40, Harrison Butker, vs. Georgia Tech (11/12/16) Kicked a 70+ punt Kicked a 60-69 punt TURNOVERS THE LAST TIME TECH...

Lost two fumbles	at Boston College (8/31/19)
Lost three fumbles	vs. Miami (10/23/14)
Lost four fumbles	vs. Liberty (9/03/16)
Lost five or more fumbles	5, vs. Tennessee (9/10/16)

Returned/recovered a fumble for TD Julian Love, vs Notre Dame (10/06/18)

224, Cam Worthy, East Carolina (9/13/14)

Travis Fulgham, 188, Jonathan Duhart, 142

136, Brevin Jordan, at Miami (10/5/19)

Aaron Beasley, West Virginia (9/22/94)

Dorian O'Daniel, vs. Clemson (9/30/17)

Nigel Bradham, Florida State (12/04/10)

Richard Ash, Western Michigan (9/27/14)

Nasir Adderley, vs. Delaware (9/09/17)

Nathan Peterman pass to James Conner

Freeman Jones, at North Carolina (10/13/18)

Matt Amendola vs. Okla. State (12/28/17)

51, Cole Murphy, at Syracuse (10/15/16)

67, Nicholas Conte, vs. Virginia (11/26/16)

51 & 53, Ross Martin, Duke (10/26/13)

76, Alex Henery, Nebraska (9/19/09)

Cordrea Tankersley, vs. Clemson, 2016 (12/03/16)

Chris Brantley, Rutgers (10/31/92)

Coby Fleener, Stanford (1/03/11)

Christion Jones, Alabama (8/31/13)

Jeff Thomas, vs Miami (11/17/18)

T.J. Lee, East Carolina (8/30/08)

Gabriel Terry, Miami (11/1/2012)

Alex Henery, Nebraska (9/19/09)

at Pittsburgh (10/27/16)

NEVER

NEVER

NEVER

Jeff Thomas, Miami (10/5/19)

at Miami (10/5/19)

at Boston College, Ryan Willis (8/31/19) Threw three interceptions Logan Thomas vs. Duke (10/26/13) Threw four interceptions Maurice DeShazo vs. Virginia (11/19/94) Threw five interceptions 7, vs. Florida St. (10/10/59) Threw six or more interceptions

#### THE LAST TIME AN OPPONENT...

Lost two fumbles	at North Carolina (10/13/18)
Lost three fumbles	vs Virginia (11/23/18)
Lost four fumbles	Arkansas St. (8/25/02)
Lost five or more fumbles	5, Clemson (9/14/85)
Threw three interceptions	at Florida State (9/03/18)
Threw four interceptions	Miami (10/5/19)
Threw five interceptions	Georgia Tech (11/1/07)
Threw six or more interceptions	6, Rutgers (11/21/98)



#### ALUMNI STADIUM • CHESTNUT HILL, MASS. • AUG. 31, 2019 • ATT: 35,213

Despite 344 yards and four touchdowns passing from quarterback Ryan Willis, the Virginia Tech football fell 35-38 to Boston College in an ACC game played Saturday afternoon and a game that marked the season opener for both teams.

The Hokies had won in their previous two visits to Chestnut Hill, but turnovers doomed them in this one, as the Hokies committed five of them and the Eagles scored 14 points off of those turnovers.

Trailing 35-21 late in the fourth quarter, the Hokies went on an 18-play march that used 2:30 off the clock and scored on an 11-yard touchdown pass from Willis to Kaleb Smith with 2:13 remaining. But on the ensuing possession, BC tailback AJ Dillon ran for 11 yards on third-and-9, and the Eagles ran out the clock for the win.

The Hokies actually led early in the game, taking a 14-7 advantage after a 20-yard touchdown pass from Willis to freshman receiver Tayvion Robinson. The extra point gave the Hokies the lead with 11:29 left in the first half.

But the remainder of the second quarter was all BC, as the Eagles took the lead and never trailed again, converting two Tech turnovers into 14 points. BC first tied the game at 14 on a 17-yard touchdown run by Dillon with 7:58 left in the half, and moments later, took advantage of a Willis fumble that gave the Eagles great field position at the Tech 17. That drive ended with a 17-yard touchdown pass from Anthony Brown to Kobay White with 6:20 remaining in the half that gave BC a 21-14 lead.

The critical turnover, though, came toward the end of the first half when Tech's Hezekiah Grimsley muffed a punt, which BC recovered at the Tech 20. Two plays later, Brown scampered into the end zone, giving the Eagles a 28-14 advantage. Tech drove into BC territory on its final drive of the half, but a Willis pass into the end zone was intercepted by BC's Joseph Sparacio.

The Hokies managed to cut the lead to 28-21 on a 10-yard touchdown pass from Willis to James Mitchell with 3:09 left in the third quarter, but the Eagles answered on a 1-yard touchdown run by David Bailey with 7:53 left in the game.

Tech finished with 442 yards of offense, while the Eagles ended with 432 yards.

SCORING	1	2	3	4	F
Virginia Tech	7	7	7	7	28
Boston College	7	21	0	7	35

**1st - 12:01** BC Flowers 33 yd pass from Brown (Boumerhi kick), (5-67, 1:18)

 1st - 04:43
 VT Grimsley, H 55 yd pass from Willis (Johnson kick), (6-79, 2:51)

 2nd - 11:29
 VT Robinson, T 20 yd pass from Willis (Johnson, B kick), (9-88, 3:31)

**2nd - 07:58** BC Dillon 17 yd run (Boumerhi kick), (9-75, 3:27)

- **2nd 06:20** BC White 17 yd pass from Brown (Boumerhi kick), (3-17, 0:42)
- **2nd 02:08** BC Brown 28 yd run (Boumerhi kick), (2-28, 0:14)
- **3rd 03:09** VT Mitchell 11 yd pass from Willis (Johnson kick), (11-59, 5:27)
- **4th 07:53** BC Bailey 1 yd run (Boumerhi kick), (11-56, 3:31)

4th - 02:13 VT Smith 11 yd pass from Willis (Johnson kick), (18-83, 5:40)

TEAM STATS	νт	BC
First downs	29	18
Rushing yds.	42-98	48-157
Passing yds.	344	275
Punt return yds.	9	23
Passes	29-47-3	15-27-1
Punts-avg.	6-45.5	6-38.5
Fumbles-lost	0-0	0-0
Penalties-yds.	4-20	6-32
Time of poss.	33:58	26:02

#### **INDIVIDUAL STATS**

Rushing — VT: King10-33, McClease 11-32, Holston 6-19, Willis 13-13, Turner 1-7; BC: Dillon 23-81, Bailey 12-38, Flowers 3-25, Brown 5-15, Richardson 1-2, TEAM 4 (-4). Passing — VT: Willis 29-47-3 344; BC: Brown 15-26-0, White 0-1-1.

**Receiving** — VT: Grimsley 4-98, Robinson 6-72, Smith 4-62, Turner 5-49, Mitchell 2-22, Patterson 2-19, Keene 4-13, McClease 1-6, King 1-3; BC: Flowers 2-91, White 3-73, Long 4-53, Bailey 1-27, Idrizi 2-20, Dillon 1-9, Burt 1-3, Glines 1--1.

GAME TWO



LANE STADIUM • BLACKSBURG, VA. • SEPT. 7, 2019 • ATT: 57,282

Virginia Tech grabbed an early lead and never relinquished it en route to a 31-17 nonconference victory over Old Dominion on Saturday afternoon at Lane Stadium.

The victory pushed the Hokies to 1-1 on the season, while ODU fell to 1-1. Tech also avenged last season's 49-35 loss to the Monarchs in Norfolk.

Tech took command on its opening possession, marching 77 yards in 10 plays. A 20-yard pass play from quarterback Ryan Willis to tight end James Mitchell got the Hokies to the ODU 4, and on the next play, Keshawn King scored on a 4-yard run. Brian Johnson's extra point gave the Hokies a 7-0 lead less than 4 minutes into the game.

Tech pushed the lead to 24-3 on a Willis touchdown run on the first drive of the second half. Tech went 93 yards in 12 plays, finishing it off with a 1-yard run by Willis with 6:40 remaining in the third quarter.

The Monarchs made it a game with touchdowns on back-to-back drives spanning the third and fourth quarters. ODU quarterback Stone Smartt scored on a 3-yard run with 1:24 left in the third quarter, and then Smart added another rushing touchdown minutes later with a 15-yard scamper that cut the Tech lead to 24-17 with 13:15 remaining.

But a long kickoff return by Terius Wheatley put the Hokies in great position, and Tech capitalized when Willis threw a 13-yard touchdown pass to Phil Patterson with just under 12 minutes to go. The Hokies weren't threatened again.

Tech finished with 403 yards of offense – led by Willis' 272 yards passing. ODU had 324 yards of offense.

SCORING	1	2	3	4	F
Old Dominion	3	0	7	7	17
Virginia Tech	10	7	7	7	31

**1st - 11:30** VT King 4 yd run (Johnson kick), (10-77, 3:30)

- 1st 04:47 ODU RICE, Nick 34 yd field goal, (12-48, 6:43)
- 1st 01:12 VT Johnson 24 yd field goal, (9-70, 3:30)
- 2nd 05:17 VT Grimsley 9 yd pass from Willis (Johnson kick), (8-59, 2:48)
- 3rd 06:40 VT Willis 1 yd run (Johnson kick), (12-93, 5:21)
- 3rd 01:24 ODU SMARTT, Stone 3 yd run (RICE, Nick kick), (10-75, 5:16)
- 3rd 03:09 VT Mitchell 11 yd pass from Willis (Johnson kick), (11-59, 5:27)
- 4th 13:15 ODU SMARTT, Stone 15 yd run (RICE, Nick kick), (5-78, 1:34)
- 4th 11:56 VT Patterson 13 yd pass from Willis (Johnson kick), (3-17, 1:08)

TEAM STATS	ODU	VT
First downs	19	21
Rushing yds.	43-202	39-131
Passing yds.	122	272
Punt return yds.	0	1
Passes	16-30-0	16-28-0
Punts-avg.	5-41.0	3-56.7
Fumbles-lost	1-0	2-2
Penalties-yds.	6-66	6-65
Time of poss.	33:20	26:40

#### **INDIVIDUAL STATS**

Rushing — VT: McClease 20-72, King 6-23, Willis 8-34, Hooker 3-7, Robinson 1-3, Steward 1-0; ODU: Davis 11-81, Strong 8-51, Smartt 16-48, deWeaver 2-8, Watson 1-7, Spencer 1-6, Cunningham 3-2.

Passing - VT: Willis 16-28-0; ODU: Smartt 16-30-0.

Receiving — VT: Robinson 4-62, Turner 3-60, Grimsley 2-45, Patterson 3-44, K. Smith 2-32, Mitchell 1-20, McClease 1-9; ODU: Williams 3-36, Herslow 3-31, Kumah 3-24, Strong 3-22, Watson 4-9.

**GAME THREE** 



#### LANE STADIUM • BLACKSBURG, VA. • SEPT. 14, 2019 • ATT: 52,314

Tré Turner scored second half touchdowns rushing and receiving, helping Virginia Tech rally to a 24-17 nonconference victory over Furman on Saturday at Lane Stadium.

The win marked Tech's second straight and moved the Hokies to 2-1 on the season. Furman fell to 1-2.

The Hokies trailed 14-3 at halftime after Furman converted two Virginia Tech turnovers into touchdowns, but the Hokies scored on their first two possessions of the second half to grab the lead, and then Turner's 29-yard touchdown run with 5:04 remaining sealed the win.

Tech tailback Keshawn King rushed for 119 yards in his first collegiate start, and his 54-yard run on the second play of the second half got the Hokies going. The play set up a 3-yard touchdown run by James Mitchell that cut the Furman lead to 14-10 with 10 minutes left in the third quarter.

A fumble by Furman's Devin Wynn on the ensuing possession was costly, with the Hokies converting on Ryan Willis' 2-yard touchdown pass to Turner with 8:12 left in the third. That score enabled Virginia Tech to grab a 17-14 lead, and it never trailed again.

Turner's 29-yard touchdown run gave Tech some breathing room. The Hokies allowed a Furman field goal late, but recovered an onsides kick in the final minute and ran out the clock.

Turner, a receiver, rushed for 68 yards and caught four passes for 29 yards. Willis completed 17 of 21 for 123 yards, with a touchdown and an interception.

Devin Abrams paced Furman (1-2) with 72 yards rushing on 10 carries. The Paladins only had 231 yards of offense.

SCORING	1	2	3	4	F
Furman	0	14	0	3	17
Virginia Tech	3	0	14	7	24

1st - 05:37 VT Johnson 35 yd field goal (10-28, 4:34)

- 2nd 14:56 FUR Devin Abrams 4 yd run (Grayson Atkins kick) (6-41, 3:16)
- 2nd 05:35 FUR Darren Grainger 15 yd run (Grayson Atkins kick), (9-42, 5:10)
- 3rd 10:00 VT Mitchell, J 3 yd run (Johnson, B kick), (6-83, 2:15)
- 3rd 08:12 VT Turner, T 2 yd pass from Willis, R (Johnson, B kick) (4-26, 1:38)
- 4th 05:04 VT Turner, T 29 yd run (Johnson, B kick) (5-62, 1:51)
- **4th 01:49** FUR Grayson Atkins 22 yd field goal (10-70, 3:15)

TEAM STATS	FUR	VT
First downs	12	18
Rushing yds.	42-163	43-227
Passing yds.	68	123
Punt return yds.	0	1
Passes	9-16-1	17-21-1
Punts-avg.	6-42.0	4-52.0
Fumbles-lost	1-1	1-1
Penalties-yds.	3-15	6-40
Time of poss.	30:12	29:48

#### **INDIVIDUAL STATS**

Rushing — VT: King 12-119, Turner 5-68, McClease 10-24, Robinson 1-21, Steward 1-3, Mitchell 1-3, Willis 10--5; FUR: Abrams 10-72, Wynn 13-66, Grainger 15-19, Gordon 1-5, Watkins 3-1.

Passing - VT: Willis 17-21-1 123; FUR: Grainger 8-15-1 63.

Receiving — VT: Robinson 4-31, Turner 4-29, K. Smith 2-22, King, 2-16, Keene 2-14, Mitchell 2-10; FUR: Gordon 4-33, Anderson 2-19, Miller 1-8, Wynn 1-5, Armstrong 1-3. DUKE45VIRGINIA TECH10

#### LANE STADIUM • BLACKSBURG, VA. • SEPT. 27, 2019 • ATT: 59,537

Duke quarterback Quentin Harris threw two touchdown passes and ran for a score, lifting the Blue Devils to a 45-10 victory over Virginia Tech in an ACC game played Friday night at Lane Stadium.

With the loss, the Hokies fell to 2-2 on the season, 0-2 in the ACC. Duke moved to 3-1 overall, 1-0 in league play.

The Hokies led 3-0 at the end of the first quarter after a 20-yard field goal by Brian Johnson, but the Blue Devils converted a Tech fumble into a Harris touchdown pass to Noah Gray with a little more than 11 minutes left in the half. That started a string in which Duke scored touchdowns on three straight possessions to end the first half.

Duke added to its lead in the third quarter with a 32-yard field goal from AJ Reed and a 42-yard touchdown run by Harris.

Tech's lone score in the second half came on a 72-yard touchdown pass from quarterback Ryan Willis to Damon Hazelton with 2:31 remaining in the third quarter.

Deshawn McClease rushed for 102 yards on 17 carries. Willis completed 7 of 18 for 112 yards, with a touchdown and an interception, as the Hokies finished with just 259 yards.

Harris led the Blue Devils, completing 20 of 27 for 163 yards and two touchdowns. He also rushed for 100 yards on 17 carries on a night when Duke wound up with 422 yard

SCORING	1	2	3	4	F
Duke	0	21	10	14	45
Virginia Tech	3	0	7	0	10

1st - 00:27 VT Johnson 20 yd field goal (10-38, 5:19)

- 2nd 11:20 DU Gray, N 16 yd pass from Harris (Reed kick) (1-16, 0:05)
- 2nd 06:43 DU Gray, N 1 yd pass from Harris (Reed kick) (9-67, 3:32)
- 2nd 00:39 DU Jackson, D 25 yd pass from Calhoun (Reed kick) (9-91, 3:46)
- **3rd 05:56** DU Reed 31 yd field goal (10-49, 3:08)
- 3rd 03:30 DU Harris 42 yd run (Reed kick) (1-42, 0:08)
- 3rd 02:21 VT Hazelton, D 72 yd pass from Willis (Johnson kick) (3-78, 0:54)
- 4th 12:25 DU Jackson, D 32 yd run (Reed kick) (10-75, 5:06)
- 4th 03:37 DU Katrenick, C. 9 yd run (Reed kick) (11-57, 7:24)

TEAM STATS	DU	νт
First downs	24	14
Rushing yds.	41-234	43-139
Passing yds.	188	120
Punt return yds.	20	25
Passes	21-28-0	8-20-1
Punts-avg.	4-42.2	5-41.2
Fumbles-lost	0-0	1-1
Penalties-yds.	8-62	5-52
Time of poss.	32:14	27:46

#### **INDIVIDUAL STATS**

Rushing — VT: McClease 17-102, Steward 7-25, King 6-16, Willis 4-5, Robinson 2-3, Patterson 1-1, Mitchell 1-1, Turner 1-(-4), Hooker 4-(-11); DU: Harris 17-100, Jackson 9-55, Durant 11-29, Parker 1-28, Brown 2-13, Katrenick 1-9 Passing — VT: Willis 7-18-1 112, Hooker 1-2 8; DU: Harris 20-27 163, Calhoun 1-1 25

Receiving — VT: Hazelton 1-72, Robinson 4-25, Grimsley 1-9, Patterson 1-9, McClease 1-5; DU: Durant 3-53, Gray 6-50, Jackson 5-45, Young 2-22, Bobo 2-12, Calhoun 3-6

GAME FOUR



### HARD ROCK STADIUM • MIAMI GARDENS, FL • OCT. 5, 2019 • ATTENDANCE:

53,183

Deshawn McClease scored on a 3-yard run with 1:03 remaining to lift Virginia Tech to a wild 42-35 ACC victory over Miami on Saturday afternoon at Hard Rock Stadium.

With the win, the Hokies moved to 3-2 overall, 1-2 in ACC play. Miami, coming off a bye week, fell to 2-3 overall, 0-2 in the league. Tech also snapped a two-game losing streak to Miami.

The Hokies managed to pull out the victory despite squandering a 28-0 first half lead. Miami rallied in the fourth quarter, scoring 21 unanswered points – the final seven on a 62-yard run by Deejay Dallas that tied the game at 28 with 3:16 remaining. But the Hokies answered. Tech went on a 63-yard march that took five plays and scored on a 3-yard run by McClease that gave it a 42-35 edge with 1:03 left. Miami had one last chance. The 'Canes drove to the Tech 10 on the ensuing possession, but Tech linebacker Alan Tisdale broke up a N'Kosi Perry pass on the game's final play to seal the victory for the Hokies.

The Hokies grabbed that 28-0 lead primarily because Tech's defense forced five first half turnovers. The Hokies intercepted Miami quarterback Jarren Williams on each of the 'Canes first three possessions. Jermaine Waller intercepted two of those, and Tech scored touchdowns off both, with Hendon Hooker – making his first collegiate start – rushing for a score and throwing a 20-yard touchdown pass to tight end Dalton Keene. The Hokies later converted a Mike Harley fumble in a 1-yard touchdown run by James Mitchell.

Tech also scored in a more traditional fashion. The Hokies went on a 12-play, 80yard march spanning the first and second quarter that ended with Hooker's second touchdown pass to Keene – a 17-yarder that gave Tech a 28-0 advantage early in the second quarter.

In the fourth quarter, Hooker threw a 5-yard touchdown pass to Keene to give the Hokies a 35-14 lead before Miami rallied to tie the game.

Taking over for Ryan Willis, Hooker, a redshirt sophomore completed 10 of 20 passes for 184 yards, with three touchdowns, and he also rushed for 76 yards and a score. Keene caught five passes for 73 yards and three touchdowns.

Tech's defense finished with nine tackles for a loss and a season-high seven sacks.

SCORING		1	2	3	4	F
Virginia Tec	h	21	7	0	14	42
Miami		0	7	7	21	35
1st - 09:48	VT Hooker 12 yo	d run (John	son kick	) (8-48	3:54)	
1st - 03:19						
1st - 02:16	VT Keene 20 yd pass (Johnson kick) (2-23, 0:36) VT Mitchell 1 yd run (Johnson kick) (4-20, 0:54)					
2nd - 09:30						
2110 - 09:30	VT Keene 17 yd					
2nd - 0:00	UM Pope 38 yd pass (Baxa kick) (5-84, 0:53)					
3rd - 09:38	UM Jordan 6 yd pass (Baxa kick) (8-88, 3:33)					
4th - 12:43	VT Keene 5 yd pass (Johnson kick) (4-80, 1:35)					
4th - 07:03	UM Thomas 13	yd pass (B	axa kick	)(10-65	5, 5:40)	
4th - 04:55	UM Thomas 25	yd pass (D	allas rus	sh) (6-6	1, 1:12)	
/th - 03-16	LIM Dollas 62 vo	ruch (Bay	a kick fa	ilad) (2-	60 0.50)	

 4th - 03:16
 UM Dallas 62 yd rush (Baxa kick failed) (2-69, 0:50)

 4th - 01:03
 VT McClease 3 yd run (Johnson kick) (5-63, 2:13)

TEAM STATS	VT	UM
First downs	17	27
Rushing yds.	43-153	23-94
Passing yds.	184	469
Punt return yds.	3	29
Passes	10-20-0	32-55-4
Punts-avg.	7-50.1	3-48.7
Fumbles-lost	0-0	2-1
Penalties-yds.	5-50	11-90
Time of poss.	28.45	31:15

#### **INDIVIDUAL STATS**

Rushing — VT: Hooker 16-76, McClease 14-57, King 12-19, Mitchell 1-1; UM: Dallas 6-66, Harris 2-19, Harley 2-18, Thomas 1-8, Murphy 1-1, Williams 2-(-2), Perry 9-(-16). Passing — VT: Hooker 10-20-0 184; UM: Perry 28-47-1 422, Williams 4-7-3 47, Team 0-1-0 0.

**Receiving** — VT: Mitchell 3-75, Keene 5-73, Hazelton 1-29, Robinson 1-7; UM: Jordan 7-136, Thomas 6-124, Wiggins 4-64, Pope 2-45, Osborn 3-44, Harley 5-36, Dallas 3-12, Harris 1-6, Parrot 1-2.