					7	/_			/			•	ATE	CH		
	V										V	ΥΟΜΕΝ'	SOCCER			
											Record	Home	Away	Neutral	Streak	
										Overall	0-3-0	0-0-0	0-3-0	0-0-0	L3	
										ACC	0-2-0	0-0-0	0-2-0		L2	
	V									Non-conference	0-1-0	0-0-0	0-1-0	0-0-0	L1	
11	ICAA	TO		RN	AM	ENT				S - 5 ROUND	OF 16	APPEARA	NCES - 2013	COLLEG	E CUP	
	20 So												formatio			
SEPT	EMBE	R (0-	3-(0)							Friday Sen	t. 25 - 6 PM			
Sat. 12	at #11							-3 I				Thomps				
^E Thur. 17								-3 I				•			V/	
^N Sun. 20	at #1				olina *			-1 [Blacksbur	g, virginia			
^E Fri. 25	#11 V	/IRG	IN	A			6	p.n	n.						V	
Octob	oer (0-	0-0))								VS	. #11 Virgi	nia Cavaliers			
^N Thu. 1	#2 FL			S1	TATE *			8 p.	m.			Series: Virainia	a leads 17-4-1		®	
^R Sun. 4	#12 P	PITTS	SB	UR	GH *			зр.	. m.	Virginia Tech		•	, 2020 - L, 3-1	#11 \	/irginia	
^E Fri. 9	at #7		Э					7 p		HOKIES			, _020 E, 01		LIERS	
^R Thur. 15								7 p.		0-3-0			•	-	-1-1	
^R Sun. 18			LE.	*				3 p.		ACC: 0-2-0		Gameday	Coverage ki.es/20WS-LiveStats	100	2: 0-1-1	
^E Sat. 24 ^R Thu. 29	NAVY at Wa		oro	ot *				4p. 7ρ		Head Coach	LIVE	Broadcast: AC		Head Co	ach	
111u. 29	al VVa	Ke I	ore	SI				7 p		Chugger Adair		Link: https://e		Steve Swar		
NOVE	MBEF	R (0)-0)-0)					at Tech: 118-56-20					316-95-49	
^N Sun. 1	at Bos	ston	Co	lleg	e *	-	1:30	p.r	n.	10th seaso Career: same	on	AC			21st season 120-158-60	
Tue. 10	ACC	Quai	ter	fina	ls @			ŤΒ		same			ESPN		B1st season	
Fri. 13	ACC S			als (@			TΒ								
Sun. 15	ACC I	Final	@					ΤB	A	Noting the Hokies in			ompson field i			
BOLD H	lome matc	h pla	ved	at T	hompso	n Fie	ld			- In home openers,			Knowledg	<u>e with Nı</u>	umbers	
All Times	are EST	-			-					coach Chugger Adair. Overall, the Hokies are				00		
* Atlanti @ ACC	c Coast Co Champions					olina				unbeaten in 19 straight (15-0-4). - The Hokies had won 11 in a row before 2018's				22		
	onampion.	Sinp	ou	, y, i v		onna							Saves for goalkeep			
	Informatio												three matches for T			
N ACC I	letwork Ex letwork	ttra								- In the nine home openers under Adair, Tech has						
	nal Sports	Netw	ork								utscored its opponents 30-3 with six shutouts, cluding three straight.					
Pop	kings are ba	anad	an L	Inito	d Sacar	Con	ohoo	noll		- The Hokies have tr		t 38 minutes, 37				
	vas release								o that	seconds in their home						
	ing on tean					•				East Carolina's Courtney Cash scored 5:33 into the match on Aug. 26, 2016 before Tech got an Consecutive starts for junior			r Emmalee			
										equalizer and then wer	,	0	McCarter, dating b	ack to Aug. 24	, 2018 versus	
2	020 A	\C	С	SI	tand	lin	as			- The Cash goal was	s the last so	cored on Tech in	UNCW, the longest	active streak o	n the team.	
-					ept. 23 -					a home opener, as the consecutive scoreless						
										- Overall, the program				270		
	_						-		I	in home openers, los	ing just the	e 1993 (Detroit,	Minutes played by Haugen and Averi			
					PTS				PCT	Sept. 18, 4-0) and 200	00 (Seton H	all, Aug. 27, 3-2)	matches. The last H			
1. Clemso		2	0	0	6	3			1.00	home openers. - Tech has 13 shutor	uts in 28 ho	me openers and	the first three mato	hes were Jayl	yn Thompson,	
Florida	State Carolina	2 2	0 0	0 0	6 6	2 2	0 0		1.00 1.00	twice have registered			Kelsey Irwin and A			
4. Pittsbu		∠ 1	0	0	о З	2	0		1.00	2009-12. The Hokies I			played 310 minutes (included two overtir			
Louisvi	0	1	1	0	3	1	1		.500	- 1993 and 2018. - Only once has Tec	h hosted a r	ranked oppopent	that to 400 minutes			
Notre I		1	1	0	3	1	1		.500	for its home opener - S						
7. Duke		0	0	2	2	1	0	2	.667	Tennessee. Marika Gr	ay scored to	wice (17:07 and		2		
8. Virgin		0	1	1	1	1	1		.500	19:30) Ashley Owens		en shots as Tech	Tech freshmen - V	ictoria Haug	en and Averi	
Wake		0	1	1	1	0	2		.167	held on for a 2-1 victor - The Hokies lates		ener before this	Visage - who have	played every	minute of their	
10. Bostor		0	0	0	0	0	0		.000	season was competer			first three matches			
Syracu Miami	se	0	1 2	0	0 0	0	1 3		.000 .000	Tech shut out Liberty 5		<i></i>	longest stretch to sta was Kelsey Irwin's			
	ia Tech	0 0	2	0 0	0	0 0	3 3		.000	 In the contest agai set the school record 			career in 2016. Price			
+iigili		0	~	0	v					points (8) in a single ga			was Kelly Conhee	ney's 260 str		
Of note, NC St	ate is not cor	mpetin	g this	s fall						been matched.			played to start her c	areer in 2009.		
-	@HOK									VIRGINIA TECH W			- HOKIES			

HOKIESPORTS.COM



Longest win streak:



General Information
School (Nickname)Virginia Tech (Hokies)
City, ZipBlacksburg, Va. 24061
Founded
Enrollment
Colors Chicago maroon & burnt orange
AffiliationNCAA, Division I
Conference Atlantic Coast (17th season)
President Dr. Timothy D. Sands
Athletics Director Whit Babcock

Team Information

Overall Record In 201912-5-2
Home/Away/Neutral 7-2-1/3-3-1/2-0-0
Conference Record4-4-2
Home/Away3-1-1/1-3-1
Conference FinishT-Eighth
Conference TournamentN/A
Starters Returning/Lost7/4
Lettermen Returning/Lost12/8
Newcomers11

Soccer Information

Home FieldThomp	oson Field (2,028)
Surface	.natural bluegrass
Dimensions	75 by 125 yards
First season	1993
All-Time Record	270-226-46
All-Time ACC Record	
All-Time ACC Tournament Record	4-7-2
ACC Finals Appearances (last)	
NCAA Appearances (last)	11 (2020)
All-Time NCAA Record	12-11-1
College Cup Appearances (last)	1 (2013)

Media Information

Women's Soccer Contact	Marc Mullen
Office Phone	
Cell Phone	540-998-5900
Email	marcm@vt.edu
Office Address 401 Ca	assell Coliseum, 2nd Floor
	75 Washington Street SW
Bla	cksburg, VA 24061-0502
Athletics Website	hokiesports.com

Support Staff

ouppoirt oran	
Game Operations Manager	Jerry Cheynet
Marketing & Promotions	Bob Gavaghan
Webmaster	Damian Salas
Photographer	Dave Knachel
Videographer	Maddy McVey
ACC Network	Alex Balog

TECH VERSUS VIRGIN

Overall: 4-17-1 • ACC: 3-11-0 • Streak: L2 Home: 2-5-0 • Away: 1-11-0 • Neutral: 1-1-1 First Meeting: Oct. 20, 1994 in Charlottesville, Va. - L, 5-0 Last Meeting: Sept. 12, 2020 in Charlottesville, Va. - L, 3-1 Virginia Tech Virginia Total goals scored: 12 62 Average: 0.55 2.82 Most goals scored: 4 (2013) 8 (2004) Shutouts by (last): 2 (2018) 14 (2019) Largest Margin of win:

2 (2013)

1 (2018)

ΙΑ		1 - ACC C 2 - NCAA Char		ionship - Sen ship - Round	
	Last 1	0 Meetings - 2-	-8-	<u>0</u>	
020	Sept. 12	Charlottesville, Va.		1-3 L	
019	Sept. 26	Charlottesville, Va.		0-2 L	
018	Sept. 27	Blacksburg, Va.	W	1-0	
016	Sept. 16	Charlottesville, Va.		0-2 L	
014	Oct. 26	Blacksburg, Va.		0-2 L	
013	Nov. 8	¹ Cary, N.C.	W	4-2	
013	Oct. 31	Charlottesville, Va.		0-2 L	
012	Oct. 21	Blacksburg, Va.		0-5 L	
044	NI 00			A 4 1	

2011 Oct. 20 Charlottesville, Va.

TECH ON THIS DATE - SEPT. 25 Overall: 1-6-1 • ACC: 0-5-1 • Streak: L3 Last 10 Matches - 1-6-1 Home: 1-4-0 • Away: 0-2-1 • Neutral: 0-0-0 2016 Sun. DUKE * First match: 1993, UNCG, Greensboro, N.C. - L, 6-0 Last match: 2016, Duke, Blacksburg, Va. • L, 4-0 2011 Sun. BOSTON COLLEGE * Tech Opponents 1008 Thu. at Miami * Total goals scored: 3 20 2005 Sun. at Wake Forest * 0.38 2.5 1998 Fri. G. WASHINGTON Average: 6 (1993) Most goals (last): 1 (2011) 1994 Sun. OLD DOMINION W 1-0 1993 Sat. at UNCG 1 (1994) 5 (2016) Shutouts by (last): Largest win (last): 1 (1994) 6 (1993) Longest win streak: 1 (1994) 3 (2011-)

8 (2004)

8 (1994-07)

Tech versus Virginia, last time in Blacksburg

- Despite the lopsided overall mark against the Cavaliers, Tech has won two-of-seven matches played in Blacksburg, including the last one contested at Thompson Field in 2018, a quite memorable one.

- The contest was first postponed due to Hurricane Florence, then Mother Nature found a way to effect the rescheduled contest as the Hokies battled No. 6 Virginia through rain, an hour lightning delay and soggy conditions over the final 16 minutes to pull off a 1-0 victory.

- The lone goal in the match was scored off an Emily Gray corner as Jordan Hemmen headed in the ball just in front of Virginia goalkeeper Laurel lvory and into the back of the net in the 14th minute.

- Virginia outshot the Hokies in the second half 6-3, but Tech goalkeeper Mandy McGlynn came up big each time, making six stops to register her sixth shutout of the season.

Tech versus Virginia - Round 1

- Tech and Virginia opened its 2020 campaigns on Sept. 12 against each other in the first non-conference regular season match between the two teams since 1996, a 1-0 Cavaliers win in Charlottesville (Sept. 24). - Before Tech joined the ACC, the two teams played a total of three non-conference matches with Virginia

winning all three (1994 and 1995). - The Cavaliers won the first of the two scheduled matches two weeks ago by a 3-1 count in Charlottesville.

- The teams are playing a home-and-home series this year, both non-conference matches. Only four times in the series history prior have the two squads squared off twice during a season with mixed results - and prior to this year, the second match had always been in a postseason tournament.

Year	1st M	2nd M	Tourney
2004	L, 3-0 A	L, 8-0	ACC
2008	W, 1-0 H	T, 1-1	ACC
2011	L, 4-0 A	L, 2-0	NCAA
2013	L, 2-0 A	W, 4-2	ACC
2020	L, 3-1 A	-	

INTERVIEW POLICY

Game Days - Coach Adair and requested players will be available to the media postgame following a 10-minute cooling off period. However, Covid-related game management changes require these interviews to be virtual events only. Please contact Marc Mullen (c: 540-998-5900; e: marcm@vt.edu) prior to the event if interested in this format and details will be made available for how to participate. Non Game Days - All coach or player interview requests need to be arranged through Marc Mullen. Players and coaches should not be contacted directly under any circumstances.

UPCOMING FOR TECH WOMEN'S SOCCER

FRIDAY	SATURDAY	SUNDAY	MONDAY	TUESDAY	WEDNESDAY	THURSDAY
vs. Virginia Thompson Field Blacksburg, Va. 6 p.m.	practice Moseley Field Blacksburg, Va. 8 a.m.	OFF DAY	practice Moseley Field Blacksburg, Va. 9 a.m.	OFF DAY	practice Moseley Field Blacksburg, Va. 9 a.m.	vs. Florida State Thompson Field Blacksburg, Va. 8 p.m.
			DIA AVAILABIL	ITY NONE		
contact SID @HOKI	contact SID ESWSOCCER	NONE	contact SID		contact SID HOKIESPORT	contact SID



A September start to the season, nothing new

- For the first time since the 2002 season, the Hokies kicked off the year with its first match of the season in the month of September.

- Tech opened that campaign as a member of the BIG EAST on Sept. 1, under head coach Jerry Cheynet, with a 5-0 loss at No. 7 Notre Dame.

- In all, the Hokies have started their season eight times in September including their first seven seasons as a program (1993-99).

- The latest start to a Tech season, before the 2020 campaign, goes all the way back to its first year of competition - 1993 under head coach Sam Okpodu. The Hokies opened on Sept. 6 with a 4-3 victory at Liberty and actually won four straight to start the year.

Tech in season openers

- Overall, the Hokies are now 17-8-3 in season openers and were unbeaten in 11 straight (10-0-1) until the loss to Virginia (Sept. 12). The Hokies had won nine straight before a 2018 season-opening 0-0 tie to San Diego.

- Under head coach **Chugger Adair**, the program is 8-1-1 in season openers and has outscored its opponents 26-5 in those 10 matches.

Season openers away from Blacksburg

- Overall, the Hokies are 10-8-0 in season openers played away from Blacksburg and had a five match winning streak, until this year's defeat.

- Tech had not lost a season opener since a 2-1 defeat at Davidson on Aug. 23, 2008.

- On the road, Tech has an 8-8 mark, while the Hokies are 2-0 at a neutral site

- Under Adair, the program is 4-1-0 in season openers away from Blacksburg and has outscored its opponents 9-4 in them.

Tech success under Adair - non-conference

- Tech has lost just 15 non-conference matches under Adair, 10 of those have been in the postseason - seven in the NCAAs and three in the ACCs.

- The five losses in the regular season include on the road at Tennessee, Sept. 10, 2017 (3-1); Alabama, Aug. 30, 2018 (1-0); and this year at Virginia.

- The two losses in Blacksburg include - Ohio State on Sept. 1, 2016 (2-1) and Nebraska on Sept. 9, 2011 (4-3, 20T).

- In 10 seasons under Adair, Tech is 65-5-6 in nonconference regular-season matches.

Tech in ACC openers - overall and on the road

- In 17 years in the league, Tech is 5-11-1 in ACC openers, 1-7-1 in ACC openers on the road and has faced a ranked opponent in "eight" straight.

- The Hokies won their first ever ACC opener at Maryland, 2-0, on Sept. 3, 2004 and earned a draw at No. 25 Miami (1-1) on Sept. 25, 2008.

- Tech has been outscored 19-5 in nine road ACC openers, have not scored since the opener at No. 6 Maryland (Sept. 18, 2011) in a 2-1 loss and have been shutout in four straight.

Facing Clemson in the ACC opener

- Sept. 17's match at Clemson marked the third time Tech opened its ACC season against the Tigers, but it was the first time on the road.

- On Sept. 24, 2009, Tech's *Julian Johnson* scored in the 97th minute for a 2-1 Hokies' victory.

- Five years later, on Sept. 19, 2014, No. 2 Tech and No. 17 Clemson met in Blacksburg with the Hokies winning 2-0 despite playing the final 40 minutes with just 10 players.

Facing an unranked Tar Heel team

- Due to the United Soccer Coaches poll on hold until Sept. 22, Tech's Sept. 20 match at North Carolina marked the first time ever the Hokies faced an "unranked" Tar Heel team.

- In its history against UNC, the Tar Heels have been ranked no lower than 18th (twice), has been ranked in the top 10, 18 times and in the top 5, 15 times, including the last five meetings.

- In the first poll of the season, UNC was the topranked team in the nation.

Double figure win streak, RS-NC

- Coupling last year's 8-0 start with two wins before the start of its 2018 ACC slate, Tech had won 10 straight non-conference regular-season matches between the Alabama and Virginia losses.

- That streak matched the third longest span in Tech history, and all four of those had been attained with Adair on staff.

- During a remarkable run from Sept. 11, 2011 until Aug. 28, 2016, the Hokies were unbeaten in 39 straight non-conference regular season matches that included wins streaks of 15 (9/1/13 to 8/28/15), 13 (9/11/11 to 8/25/13) and nine (9/2/15 to 8/28/16).

- Tech's first 10-match non-conference regular season streak started Sept. 5, 2010, when Adair was the associate head coach, and ended on Sept. 4, 2011, his first year as the head coach.

Starting Streaks for the Hokies

- During the 2019 season, five players started all 19 matches, with two of those pushing their active starts streak into the 60s - departed seniors *Jaylyn Thompson* (69) and *Mandy McGlynn* (60).

- Among returners, junior **Emmalee McCarter** now holds the longest active starting streak on the team at 42 straight, followed by **Molly Feighan** and **Grace Sklopan**, who are now at 22 straight. **Emma Steigerwald** (11) is the only other Hokie over 10.

- Then, there is **Emily Gray** who has started every game she has played for the Hokies. In 2018, she started 22 times, becoming the first freshman at Tech to start every match since 2013 (*Murielle Tiernan*).

- Gray was at 32 straight starts before missing the match at Clemson (Sept. 29) last year due to a seasonending injury. She has now started in 35 matches, the second most on the team, but not consecutive.

Gray converts PK for Tech's first goal of 2020

- With less than six minutes left in the Tech's season opener at Virginia (Sept. 12), **Emily Gray** converted on a penalty kick (after a Cavalier handball in the box) to avoid the team's first shutout loss in a season opener since 2002 - 5-0 at Notre Dame on Sept. 1.

- The Hokies have been shutout four times in season openers - at American, Sept. 2, 1995, 2-0; at UNCG, Aug. 29, 1997, 1-0 and at San Diego, Aug. 17, 2018, a 0-0 double overtime draw.

Tech back to successful on PKs

- Gray's successful penalty kick at Virginia (Sept. 12) coupled with **Nicole Kozlova's** converted PK at Clemson last year (Sept. 29) now has Tech 2-for-2 with current players, while Kozlova make ended a string of five straight misses by Hokies.

- In its history, Tech is 25-for-32 on PK attempts in the regular season and had converted 23-of-25 prior to that 0-for-5 stretch.

- In the postseason, Tech has gone to a shootout in three matches - twice in the 2008 ACC tournament and once in the 2013 NCAA Championship. The team won all three while converting 9-of-11 attempts.

SEASON/CAREER NUMBERS

JLAJUN/CARLI		IDLKS
Goals	2020	Career
Emily Gray	1	7
Nicole Kozlova		5
Molly Feighan		3
Emmalee McCarter		3
Allyson Brown		5 1
Makenzie Graham Grace Sklopan	-	1
Karlie Johnson	_	6
Emma Steigerwald		1
Assists	2020	Career
Molly Feighan		6
Emmalee McCarter		5
Emily Gray		8
Nicole Kozlova		2
Karlie Johnson Grace Sklopan		1
Emma Steigerwald	-	1
Allyson Brown	_	2
Allyson Brown		2
Points	2020	Career
Emily Gray	2	22
Karlie Johnson		13
Allyson Brown		12
Molly Feighan		12
Nicole Kozlova		12
Emmalee McCarter		11
Grace Sklopan		3
Emma Steigerwald Makenzie Graham		3 2
wakenzie Granam	-	2
Game winners	2020	Career
Emily Gray		3
Nicole Kozlova		2
Molly Feighan		1
Grace Sklopan		1
Emmalee McCarter		1
Karlie Johnson		3 1
Allyson Brown Emma Steigerwald	-	1
		Ļ
Multiple Goal Games	2020	Career
Emily Gray		1
Nicole Kozlova		1
		_
Penalty Kicks	2020	Career
Emily Gray	1-1	1-1
Nicole Kozlova		1-1
GOALKEEPER		
Minutes	2020	Career
Alia Skinner	270	270
Goals Against Average		Career
Alia Skinner	2.33	2.33
C	0000	0
Saves Alia Skinner	2020 22	Career 22
	22	22
Save Percentage	2020	Career
Alia Skinner	75.9	75.9
<u>Wins</u>	2020	Career
Shutouts	2020	Career

NUMERICAL ROSTER

	ILMOAL NOOT	- 5 %							
No.	Name	CI.	Pos.	Ht.	Club	Hometown	High School	<u>No.</u>	<u>Name</u>
0	Dare Burnett	r-Fr.	GK	5-10	FC Virginia DA	Ashburn, Va.	Briar Woods	14	Alexa Anderson
00	Alice Hamel	r-Jr.	GK	5-8	LMVSC Patriots	West Springfield, Va.	West Springfield	8	Sydney Ash
1	Alia Skinner	Fr.	GK	5-9	United Soccer Alliance DA	Fleming Island, Fla.	Fleming Island	23	Kate Bonshak
2	Riley McCarthy	Fr.	D	5-4	FC Virginia DA	Clifton, Va.	James W. Robinson	15	Allyson Brown
3	Kendall Feighan	r-Fr.	М	5-3	New York City FC DA	Pleasant Valley, N.Y.	Arlington	22	Taylor Bryan
4	Emily Gray	Jr.	Μ	5-4	Penn Fusion DA	Sewell, N.J.	Washington Township	0	Dare Burnett
5	Ayden Yates	Fr.	F	5-6	Charlotte Soccer Academy DA	Davidson, N.C.	Lake Norman Charter	16	Erin Carleton
6	Caroline Cipolla	Sr.	D	5-4	Richmond United ECNL	Richmond, Va.	Mills E. Godwin	6	Caroline Cipolla
8	Sydney Ash	So.	D	5-8	FC Virginia DA	Leesburg, Va.	Riverside	3	Kendall Feighan
9	Emma Steigerwald	Jr.	F	5-4	Penn Fusion DA	Downingtown, Pa.	Downingtown East	26	Molly Feighan
10	Nicole Kozlova	r-So.	F	5-5	GS United	Toronto, Ontario, Canada	William Lyon Mackenzie C.I.	28	Makenzie Graham
11	Grace Sklopan	Jr.	М	5-3	McLean ECNL	Alexandria, Va.	Thomas A. Edison	4	Emily Gray
12	Tori Powell	Fr.	F	5-9	FC Virginia DA	Haymarket, Va.	Battlefield	00	Alice Hamel
13	Karlie Johnson	Jr.	F	5-9	FC Dallas DA	Keller, Texas	Keller	20	Victoria Haugen
14	Alexa Anderson	Sr.	М	5-5	BRYC Elite	Alexandria, Va.	Falls Church	25	Calista Heister
15	Allyson Brown	Sr.	F	5-7	Loudoun SC	Leesburg, Va.	Loudoun County	18	Kara Henderson
16	Erin Carleton	Fr.	М	5-8	Concorde Fire Platinum ECNL	Powder Springs, Ga.	Hillgrove	13	Karlie Johnson
18	Kara Henderson	r-Jr.	Μ	5-7	Tophat SC ECNL	Atlanta, Ga.	Norcross	10	Nicole Kozlova
19	Holly Rose Weber	r-Fr.	М	5-6	McLean ECNL	Springfield, Va.	Bishop Ireton	24	Emmalee McCarter
20	Victoria Haugen	Fr.	D	5-7	FC Virginia DA	Bristow, Va.	Patriot	2	Riley McCarthy
21	Averi Visage	Fr.	D	5-10	Concorde Fire Platinum ECNL	Acworth, Ga.	Harrison	30	S.A. Phillips
22	Taylor Bryan	Fr.	F	5-5	Fury FC DA	Brooklyn, N.Y.	Xaverian	12	Tori Powell
23	Kate Bonshak	Fr.	F	5-4	Lehigh Valley United	Whitehall, Pa.	Whitehall	1	Alia Skinner
24	Emmalee McCarter	Jr.	F/M	5-6	South Carolina United FC	Charleston, S.C.	James Island Charter	11	Grace Sklopan
25	Calista Heister	So.	F	5-7	WNY Flash Academy ECNL	Olean, N.Y.	Olean	9	Emma Steigerwald
26	Molly Feighan	Jr.	F	5-5	Lagrange Chargers	Pleasant Valley, N.Y.	Arlington	27	Ava Veith
27	Ava Veith	Fr.	D	5-9	Richmond United ECNL	Williamsburg, Va.	Bruton	21	Averi Visage
28	Makenzie Graham	So.	М	5-9	Pittsburgh Riverhounds	State College, Pa.	State College	19	Holly Rose Weber
30	S.A. Phillips	r-So.	GK	5-7	South Carolina United FC	Pawleys Island, S.C.	Waccamaw	5	Ayden Yates

COACHING/SUPPORT STAFF

Charles "Chugger" Adair	Head Coach (San Diego, 1993), 10th Season
Drew Kopp	Associate Head Coach (Pittsburgh, 1999), Ninth Season
Matt Gwilliam	Assistant Coach (Elizabethtown, 2001), Sixth Season
Macaulay Soto	Director of Women's Soccer Operations (Messiah, 2016), Fourth Season
Brandon Dillard	Associate Director of Strength and Conditioning (Virginia Tech, 2009), 11th season
Emily Whitaker	Assistant Director of Sports Medicine (Roanoke College, 2018), Second Season

PRONUNCIATIONS

ALLYSON Brown	AL-uh-sin
DARE Burnett	DAIR
Caroline CIPOLLA	Suh-POLE-uh
Kendall FEIGHAN	FAY-in
Molly FEIGHAN	FAY-in
Victoria HAUGEN	HOW-gin
Calista HEISTER	HIGH-stir
Nicole KOZLOVA	Koz-LOW-vuh

ALIA Skinner uh-LEE-uh
Grace SKLOPANSKLO-pin
Emma STEIGERWALD STY-gur-wald
Ava VEITH VYTH
Averi VISAGEVis-idge
Matt GWILLIAM GWILL-um

ROSTER BY CLASS

<u>Seniors (3)</u> Anderson, Brown, Cipolla

Juniors (8) M. Feighan, Gray, *Hamel, *Henderson, Johnson, McCarter, Sklopan, Steigerwald * = Redshirt

Sophomores (5) Ash, Graham, Heister, *Kozlova, *Phillips Freshmen (13)

Bonshak, Bryan, *Burnett, Carleton, *K. Feighan, Haugen, McCarthy, Powell, Skinner, Veith, Visage, *Weber, Yates

Follow the Hokies

on social media

HokiesWSoccer

Virginia (12)

virginia (12)	
Alexa Anderson	Alexandria
Sydney Ash	Leesburg
Allyson Brown	Leesburg
Dare Burnett	Ashburn
Caroline Cipolla	Richmond
Alice Hamel	West Springfield
Victoria Haugen	Bristow
Riley McCarthy	Clifton
Tori Powell	Haymarket
Grace Sklopan	Alexandria
Ava Veith	Williamsburg
Holly Rose Weber.	Springfield

ROSTER BY STATE

New York (4)

Taylor Bryan.....Brooklyn Kendall Feighan.....Pleasant Valley Molly Feighan.....Pleasant Valley Calista Heister....Olean

Georgia (3)

Erin Carleton Powder Springs Kara Henderson Atlanta Averi Visage

Pennsylvania (3) Vn Kate Bonshak

Kate Bonshak....... Whitehall Makenzie GrahamState College Emma Steigerwald......Downingtown

South Carolina (2)

Emmalee McCarter..... Charleston S.A. Phillips Pawleys Island

Florida (1)

Alia Skinner.....Fleming Island

New Jersey (1)

Emily Gray.....Sewell

North Carolina (1) Ayden Yates Davidson

Texas (1) Karlie Johnson.....Keller

@HOKIESWSOCCER





More Numbers to Know

Seniors the Hokies lost to graduation after the 2019 season - Jordan Hemmen, Kelsey Irwin, Mikayla Mance, Mandy McGlynn Bridget Patch, Jaylyn Thompson and Lilly Weber.

342/480

The combined starts and games played for the seven Hokies lost to graduation, while they also combined for 25 goals and 21 assists.

0

The number of combined minutes played in a collegiate game for the four goalkeepers on the Hokies' roster at the start of the year, tied for the fewest at the school since the first ever season played at Tech (1993).

5/12/32

Goals, points and shots for **Nicole Kozlova**, who led the team a year ago in each category. The Hokie will miss most of this year as she has been called up to the Ukrainian Senior National Team for a couple of camps that include four UEFA Women's Euro 2021 qualifiers (two in September, two in October).

2

Feighans on the Tech roster as **Molly Feighan**, a junior, has been joined by younger sister **Kendall Feighan**, who was at the University of Georgia a year ago, but did not play soccer for the Bulldogs.

In 2019, Tech had another pair of sisters - the Webers (Lilly and **Holly Rose Weber**), however they never played together as Holly Rose suffered a season-ending injury in the first match of the year.

The last sisters to play in a game at the same time was *Marie* and *Kari Johnston*, who played a combined 46:30 during the 2016 season, the last time was the entire second half versus Longwood (Sept. 13).

Feighan and McCarter dual threats in 2019

- With her output last season, **Molly Feighan** became the first Tech player to register three or more goals and assists in a single season since 2015 - *Ashley Meier* (6g, 5a).

- **Emmalee McCarter** matched Feighan's output in Tech's last match at Pittsburgh, scoring her third goal of the year off a corner which held for the game winner. - The pair each scored three times and dished out four assists for 10 points.

Freshmen starters/appearances for the Hokies

- At Clemson (Sept. 17) and North Carolina (Sept. 20), Tech started five freshmen – Alia Skinner, Taylor Bryan, Victoria Haugen, Tori Powell and Averi Visage – while at UNC both freshmen Erin Carleton and Ayden Yates came in as a subs.

- The last time Tech started five freshmen in a match was, ironically, versus Clemson on October 21, 2018 when **Karlie Johnson**, **Grace Sklopan**, **Emily Gray**, **Emmalee McCarter** and Kiersten Hening were all in the starting lineup, while a total of seven played in the game (**Molly Feighan** and **Emma Steigerwald**).

Holding down the UNC offense

- Despite the 1-0 loss at North Carolina (Sept. 20), the Hokies did something rarely done against the Tar Heels, holding them to one goal or fewer for just the fourth time in 21 meetings.

- Two of those matches were shutouts in Blacksburg, including a 1-0 win on October 4, 2009 versus No. 1 UNC.

- The only other time before Sunday, Tech held UNC to one goal (or fewer) on the road was in Chapel Hill on October 15, 2006 in a 1-0 loss.

Helping to hold down UNC

- Alia Skinner's nine saves in that match against the Tar Heels was the most by a Tech freshman goalkeeper in a match since *Dayle Colpitts* stopped 11 shots in a 5-3 loss at No. 11 Texas A&M on Aug. 27, 2010.

WHAT IS A HOKIE?

This is probably the most frequently asked question regarding Virginia Tech athletics and the answer dates back to 1896 when Virginia Agricultural and Mechanical College changed its name to Virginia Polytechnic Institute.

With it came a contest held by the student body for writing a new cheer and senior O.M. Stull won first prize for his "Old Hokie" yell. Later, when asked if "Hokie" had any special meaning, Stull said the words had no hidden or symbolic meaning, but had been thought up in an effort to get attention. "Hokie" soon became a nickname for all Tech teams and for those people loyal to Tech athletics. Below is the "Old Hokie" yell:

Hoki, Hoki, Hoki Hy! Tech! Tech! V.P.I.! Sola-Rex Sola-Rah! Polytech-Vir-gin-i-a!! Rae, Ri, V.P.I.

JUST "VIRGINIA TECH", PLEASE!

While the full name of the school is Virginia Polytechnic Institute and State University, the school is commonly referred to as "Virginia Tech." Founded in 1872, as Virginia Agricultural and Mechanical College, the university changed its named to Virginia Polytechnic Institute in 1896. Fans of the athletic department, as well as media covering the Hokies, shortened the name to VPI, but it eventually became Virginia Tech. The "State University" was added in 1970 to bring the official title to what it is today Those covering Hokie athletics are asked to refer to the university as "Virginia Tech." VPI and SU, VPI&SU, VT, VA Tech or Virginia Tech University are **not recognized names and should not be used.**

THOMPSON FIELD HOME OF THE HOKIES

Thompson Field serves as the home of the Tech men's and women's soccer teams as well as the lacrosse team. Located in the center of the Tech athletics complex, the facility ranks as one of the finest for both soccer and lacrosse in the ACC. Located across from Lane Stadium, the Hokies' football home, Thompson Field was completed in the fall of 2003 and dedicated in 2008 in the name of Sandra D. Thompson, a longtime supporter of women's athletics at Tech.

The field is a bluegrass playing surface and measures approximately 75 by 120 yards. It is equipped with an underground irrigation and drainage system that allows for it to be ready for play quickly following rainstorms.

The athletics department has gradually made improvements since the venue opened in 2003. The most recent updates to the complex includes new light fixtures and a video board for the start of the 2019 soccer season and access to upgraded team rooms for use during pregame and halftime of matches played at Thompson Field.

In 2005, workers completed a new restroom facility for the complex, and during the summer of 2008, a new game operations center was erected atop the stadium above the grandstand.

The approximately 900-square foot facility now includes one dedicated broadcast booth for ACC Network TV broadcasts. The area also has two covered areas on each end devoted to camera locations for broadcasts or team use. There is a similar booth on the opposite side of the center, where working media members who are covering the Hokies have access along with the opportunity for teams to record their video as another option.

In the main area of the center is a large working area for game operations, which includes the scoreboard and video board, PA, official statistics and visiting school officials.

The climate-controlled facility contains a state-ofthe-art sound system and Ethernet capability The Internet-ready facility allows Tech's official athletics website, hokiesports.com, to originate live stats of the Hokies' matches from the press box. Above the grandstand is a wired camera deck.

Between each team's bench area is the Sandy D. Thompson Press Box. Formerly the press operations center for the field, the facility is now used as a halftime room for game officials and as an auxiliary area for press and game operations. This is also were the replay monitor is housed for ACC Broadcasts.

Thompson Field, which has been expanded since it was opened, now features approximately 2,028 bench-back seats, where each fan has an unobstructed view of the playing surface. Spacious area around the field allows for nearly 1,500 more fans to watch games.

QUICK FACTS

Women's Soccer		
Seasons in use	18th Season	
Overall Record	104-45-20 (.675)	Games: 169
ACC Record	35-33-13 (.512)	Games: 81
Big East Record	1-2-0 (.333)	Games: 3
vs. Non-conference	68-10-7 (.841)	Games: 85
vs. Ranked Teams	16-33-9 (.353)	Games: 58
in Overtimes	8-7-17 (.516)	Games: 32



On December 7, 2010, Virginia Tech Director of Athletics Jim Weaver announced the hiring of Tech's fourth head women's soccer coach Charles "Chugger" Adair, the associate head coach for the team the previous five seasons. The 2019 season marked Adair's 14th season in Blacksburg and his ninth year as the Hokies' head coach. In that time, he's become the all-time wins leader in program history, ending the 2019 campaign with a 118-53-20 overall record, and became just the second soccer coach at the school to reach the 100-win milestone with the team's victory at Miami on Sept. 23 (Jerry Cheynet, 238 wins, 28 seasons for Tech men's soccer). He's also just the 10th women's soccer head coach to reach that mark in the ACC.

Prior to Adair's arrival, the women's program just once (2004) made the postseason - playing a game in both the ACC and NCAA tournaments. Since, the team has qualified for six ACC tournaments, playing for the conference title twice (2008 & 2013), and earned eight straight bids to the NCAA championship (2008-15) and 10 overall, as the Hokies made back-to-back trips in 2018 and 2019. Tech has reached the Sweet 16 four times under Adair (2009, 2011, 2014, 2018), but enjoyed its greatest success in 2013. That record-setting season included the Hokies posting a school-record 19 wins (most by any soccer team at the school), playing for the ACC title and advancing to the NCAA

College Cup, where their season ended with a 3-2 loss to Florida State in a national semifinal game.

Under Adair, Tech has seen its only two draft choices selected in the NWSL draft. Jazmine Reeves was the 21st overall pick by the Boston Breakers in 2014, while Mandy McGlynn was chosen one spot higher with the No. 20 pick by Sky Blue FC in 2020. Tech has also had its only three All-Americans under Adair's tutelage - Reeves (1st, 2013), Murielle Tiernan (3rd, 2015) and McGlynn (2nd, 2019) - and two of its three Academic All-Americans - Katie Yensen (3rd, 2014) and McGlynn (1st, 2019).

Along with the great strides the Hokies have made on the pitch, the Tech women's soccer program is also known for producing outstanding students who are major contributors off of it. Each year, the Hokies boast a high team grade point average and have student-athletes who compete for state, regional and national academic recognition. In fact, during the 2017-18 academic season, the team posted a program-tying best ever team GPA of 3.53 in the spring semester. In addition, both Ashley Meier (2015) and Alani Johnson (2017) have received an ACC Postgraduate Scholarship, with Meier also earning an NCAA Postgraduate Scholarship as well. Lastly, in 2018, Heather Timothy became Tech's sixth women's soccer player to earn the Skelton Award for Academic Excellence in Athletics - the highest designation handed out by the Tech athletics department.

In his nine seasons at Tech, Adair has led his program to a winning record each year, but saw a streak of double-digit win totals come to an end in 2017 as the team posted a 7-6-5 mark, with the five ties setting a program record. Despite an 11-win season in 2016 - the team's ninth straight year with at least 10 wins - the Hokies saw their eight-year run of making the NCAA championship come to an end.

In 2018, Tech returned to the 11-win mark and the NCAA tournament and reached the Round of 16. Along the way, the Hokies were one of two teams to knock off a nationally-seeded team in the opening round - defeating No. 17 Texas (a four seed) 1-0 in Austin, Texas - the Longhorns lone home loss of the year. Another 1-0 victory, this one in double overtime, in round two over Arkansas advanced Tech to its fourth ever Sweet 16. The Hokies ended the year ranked in two major polls - 21st by the United Soccer Coaches and 23rd by Top Drawer Soccer. He was also on the sidelines as the Hokies played the program's 500th career match (August 19 versus Georgetown) and recorded its 250th career victory (Sept. 23 at Villanova).

The team followed that performance up racing out to a 9-0 start to the 2019 campaign, which was tied for the second-longest all-time streak to start a season at the school. However, injuries plagued the Hokies as they entered ACC play, but still posted a 4-4-2 mark, its fifth .500 or better record in league play under Adair. The team did not make the ACC tournament, but won 12 matches and hosted an NCAA first round match, both were firsts since 2015.

In 2015, the Hokies went 15-4-2 and won their opening round game in the NCAA Championship, while in the 2014 season, Adair led the Hokies to a 16-6 record and advanced to the Sweet 16 for the third time in school history. During that season, the Hokies set a school record for most goals in a season, with 62, and fewest goals allowed in a season, surrendering just 18, and reached a program-best No. 2 ranking in the country after starting the season at 10-0-0.

In their record-setting 2013 campaign, the Hokies beat three ranked teams during the regular season and then blew out then-No. 1 Virginia 4-2 in the ACC Tournament semifinals. They added two more ranked foes to their list of conquests when they downed West Virginia 1-0 and knocked off Santa Clara by advancing on penalty kicks in the NCAA Championship. The Hokies were a No. 1 seed in the tournament and hosted four games in Blacksburg. The Hokies scored a then school-record 56 goals, breaking the mark of 45 set by the 2012 team, and shut out 12 opponents, tying the mark also set by the 2012 squad. They finished the season with a school-best No. 4 ranking.

In 2012, Adair's second season as the head coach, he led Tech to a 13-6-1 record, which marked the program's fifth straight 10-win season. Tech's six losses were the fewest in program history, at the time, and 12 of the 13 wins were shutouts. The team started 9-0-0, climbing into the Top 10 in the national rankings for the first time in school history, reaching the No. 8 spot in late September. The Hokies played host to their first NCAA Championship game in Blacksburg, as they welcomed No. 14 Georgetown to Thompson Field, though it resulted in a 3-2 loss in overtime.

In Adair's first season as the head coach (2011), Tech matched its best finish in program history (at the time), making it all the way to the Sweet 16 of the NCAA Championship. Adair led the Hokies to a 14-8-1 overall record, which included 11 shutouts.

Adair came to Tech in 2006 and served as the associate head coach under previous head coach Kelly Cagle for five seasons before being promoted. In Adair's first season as an assistant to Cagle, the Hokies suffered a losing season, but have not suffered a losing season since. In 2008, the Hokies advanced to the finals of the ACC Championship for the first time, falling to North Carolina 3-0, and in 2009, the Hokies won 16 games, then a school record, and earned a final ranking of No. 12.

Adair came to Tech after holding the associate head coaching position at UC Santa Barbara for two seasons. While at UCSB, his role involved all aspects of the soccer program, including recruiting, coaching, scouting, player management, community relations and camps. Prior to his arrival at UCSB, he worked a six-year stint as Youth Soccer Coach/ Assistant Director of Competitive Older Ages for the Del Mar Sharks.

He served as an assistant for the University of San Diego's men's soccer team from 1998-2000. He moved from there and spent a season as an assistant coach for both the men's and women's soccer teams at Pacific University in Portland, Ore.

Adair also possesses a great deal of playing experience, having played professionally for 10 years, including stints with the Los Angeles Galaxy of Major League Soccer and the U.S. National Futsal Team. He also spent time playing for the San Diego Sockers, Wichita Wings, Portland Timbers, San Diego Flash, Minnesota Thunder, Seattle Sounders, Milwaukee Wave, Carolina Dynamo and A.A. Ghent (Belgium) from 1993-2003.

Adair played soccer at the University of San Diego after transferring from San Diego State in the early 1990s. He earned All-America honors, was a two-year captain and helped USD to the NCAA finals, where the Toreros lost to Virginia. He scored 27 goals and had 23 assists in his three years at USD. He got his bachelor's degree in business administration from USD in 1993 and he received his MBA from USD in 1996.

Adair is married to the former Shelbylynn McBride, and they have a daughter, Callie Lynn and a son, Austin Tate. He also has two other daughters Alexandra and Madeline, and a son Jack.



THE ADAIR FILE

<u>Record at Tech</u>

Season:10th	Games
Record:118-56-20 (.660)	194
ACC Record:41-41-13 (.500)	95
vs. Non-conference:77-15-7 (.813)	99
vs. Ranked Teams 17-43-8 (.309)	68
Record at Home	95
Record on Road 41-31-7 (.563)	79
Record at Neutral15-3-2 (.800)	20

Personal

Hometown: Chula Vista, California Wife: former Shelbylynn McBride Children: daughters Alexandra, Madeline and Callie, sons Jack and Austin

Education

High School: Hilltop High College: University of San Diego (B.S. in business administration, 1993) Postgrad: University of San Diego (MBA, 1996)

Playing Experience

San Diego State (1989) University of San Diego (1990-1993) Professionally (1993-2003)

Coaching Experience

1998-00	Men's assistant coach,
	University of San Diego
2002	Men's and women's assistant coach,
	Pacific University
2003	Women's assistant coach,
	San Diego Spirit (WUSA)
2004-06	Women's assistant coach,
	UC Santa Barbara
2006-10	Women's associate head coach,
	Virginia Tech
2011-	Women's head coach,
	Virginia Tech

Year-By-Year Record

2011	14-8-1 (4-5-1 ACC) NCAA Round of 16
2012	13-6-1 (4-5-1 ACC) NCAA 1st round
2013	19-5-3 (9-3-1 ACC) ACC runners up,
	NCAA College Cup semifinalist
2014	16-6-0 (5-5-0 ACC) NCAA Round of 16
2015	15-4-2 (6-3-1 ACC) NCAA 2nd round
2016	11-5-3 (3-4-3 ACC)
2017	7-6-5 (1-5-4 ACC)
2018	11-8-3 (5-5-0 ACC) NCAA Round of 16
2019	12-4-2 (4-4-2 ACC) NCAA 1st round
2020	0-3-0







More Numbers to Know

5

Goals scored by junior **Emily Gray** in a span of 330 minutes played. Removing the four minutes played at Virginia last year (Sept. 26), before her seasonending injury, Gray had scored in four straight matches prior to last weekend.

60

Straight matches goalkeeper *Mandy McGlynn* started for the Hokies before the match at Virginia (Sept. 12). Freshman **Alia Skinner** was Tech's first goalie to start not named McGlynn since Blayne Fink at Miami on October 23, 2016.

2002

The last season Tech opened with at least three matches away from Blacksburg - seven that year (5 road, 2 neutral). It was also the latest home opener to a season - Sept. 24 - before 2020.





2020 Box Scores

Match 1 - Virginia Tech at Virginia (Sept. 12 in Charlottesville, Va.)

Match 2 - #25 Virginia Tech at Clemson (Sept. 17 in Clemson, S.C.)

irginia Tech (0-1-0) vs. irginia (1-0-0)	Goals by period 1 2 Total	Virginia Tech (0-2-0, 0-1-0 ACC) vs. Clemson (2-0-0, 1-0-0 ACC)	Goals by period 1 2 Total
ginia (1-0-0) te: 09/12/20 • Attendance: 243 ather:	Virginia Tech 0 1 1 Virginia 1 2 3	Clemson (2-0-0, 1-0-0 ACC) Date: 09/17/20 • Attendance: 227 Weather:	Virginia Tech 0 0 0 Clemson 0 3 3
qinia Tech	Virginia	Virginia Tech	Clemson
# Player Sh SO G A Min	Po # Player Sh SO G A Min	Po # Player Sh SO G A Min	Po # Player Sh SO G A Min
4 Grav, Emily 1 1 1 - 82	mid2 Zandi, Sydney 1 66	m 4 Gray, Emily 1 82	def 2 Morris, Makenna 2 82
7 Hening, Kiersten 90 9 Steigerwald Emma 1 79	mid6 Sumpter, Anna 3 1 63 mid7 Spaanstra, Alexa 4 2 1 - 68	d 9 Steigerwald, Emma 90 m 11 Sklopan, Grace 1 90	def 4 White, Harper 78 mid6 Dudley, Devi 43
11 Sklopan, Grace 90	def 8 Clark, Sarah 43	f 12 Powell, Tori 69	def 7 Dawson, Sydney 82
20 Haugen Victoria 90	fwd9 Ordonez, Diana 2 1 1 - 52 def 12 Constant, Claire 58	m 18 Henderson, Kara 82 d 20 Haugen, Victoria 1 90	mid11 Haley, Kimber 47 mid15 Hershfelt, Hal 1 1 83
21 Visage, Averi 90 24 McCarter, Emmalee 84	fwd13 Jarrett, Rebecca 2 46 mid14 Dawson, Emma 35	d 21 Visage, Averi 90 f 22 Bryan, Taylor 2 47	fwd17 Speckmaier, Mariana 1 71 fwd21 Morris, Maliah 2 1 - 1 61
26 Feighan, Molly 43	def 19 Guidry, Samar 1 1 83	m 24 McCarter, Emmalee 1 1 74	mid23 Conti, Caroline 3 3 2 - 66
28 Graham, Makenzie 1 72 Substitutes	def 20 Staude, Talia 90 Substitutes	d 28 Graham, Makenzie 77 Substitutes	mid24 Bornkamp, Megan 4 3 - 1 82 Substitutes
6 Cipolla, Caroline 14 12 Powell, Tori 49	3 Serepca, Ashlynn 1 1 44 4 Lexow, Cam 1 1 - 1 22	7 Hening, Kiersten 29 13 Johnson, Karlie 2 1 40	19 Guion, Renee 1 60 20 Jones, Courtney 1 1 43
13 Johnson, Karlie 18	5 Sieracki, Lizzy 25	16 Carleton, Erin 19	22 Bruns, Lauren 1 29
19 Weber Holly Rose 11	11 McCormack, Lacey 2 1 25 16 Rouse, Laney 1 47	25 Heister, Calista 1 1 - 21 Totals 9 3 0 0	38 Moehler, Jackson 30
22 Bryan, Taylor - - 26 Totals 3 1 0	22 Godfrey, Lia 1 1 1 50 25 Gorzak, Alissa 2 2 - - 51 30 Theoret, Alexis - - - 32		TM TEAM - 1 1 - 0 Totals 16 10 3 2
	<u>30 Theoret, Alexis 32</u> Totals 21 9 3 4	# Goalkeepers Min GA Saves	# Goalkeepers Min GA Saves
# Coolling and Nim CA Course		1 Skinner, Alia 90:00 3 7	51 Hancuff, Hensley 90:00 0 3
# Goalkeepers Min GA Saves 1 Skinner, Alia 90:00 3 6	# Goalkeepers Min GA Saves 0 Ivory, Laurel 90:00 1 0	Shots by period 1 2 Total	Saves by period 1 2 Total
Shots by period 1 2 Total	Saves by period 1 2 Total	Virginia Tech 2 7 9 Clemson 8 8 16	Virginia Tech 5 2 7 Clemson 1 2 3
Virginia Tech 1 2 3	Virginia Tech 3 3 6		
firginia 10 11 21	Virginia 0 0 0	Corner kicks 1 2 Total Virginia Tech 1 1 2	
Corner kicks 1 2 Total /irginia Tech 2 3 5		Clemson 1 4 5	
Virginia Tech 2 3 5 Virginia 5 6 11		Scoring summary:	
Scoring summary:		No. Time Team Goal scorer I 1. 54:37 CLE Conti, Caroline (1) E	Assist Description Bornkamp, Megan
No. Time Team Goal scorer As	ssist Description uidry, Samar	2. 66:19 CLE OWN GOAL ((unassisted) Morris, Maliah
78:00 UVA Spaanstra, Alexa (1) Go	exow, Cam	Cautions and ejections:	,
Se	erepca, Ashlynn	YC-CLE #11 (66:14); YC-CLE #24 (77:56)	
,. ,	enalty kick	Win-Hancuff, Hensley (2-0). Loss-Skinner, Alia (0-2)	I.
autions and ejections:		Stadium: Historic Riggs Field Officials: Referee: Sorin Stoica; Asst. Referee: Tarik	Veledar; Kevin Huet;
Nin-Ivory, Laurel (1-0). Loss-Skinner, Alia (0-1). Stadium: Klockner Stadium		Alt. Official: William Bethea; Offsides: Virginia Tech 2, Clemson 1.	
Officials: Referee: Karl Kummer; Asst. Referee: Mark H	Heisel; Otto Leon;	· · · · · · · · · · · · · · · · · · ·	Official's signature
It. Official: Julie Heiry;)ffsides: Virginia Tech 1, Virginia 1.			
	Official's signature		
Match 3 - Virginia Tech at North	1 Carolina (Sept. 20 in Chapel Hill, N.C.)	Match 4 - Virginia at Virgin	nia Tech (Sept. 25 in Blacksburg, Va.)
-			(
/irginia Tech (0-3-0, 0-2-0 ACC) vs. North Carolina (2-0-0, 2-0-0 ACC)	Goals by period12TotalVirginia Tech000		
veather:	North Carolina 1 0 1		
	North Carolina		
/irginia Tech o # Player Sh SO G A Min	North Carolina Po # Player Sh SO G A Min		
k 1 Skinner, Alia 90	gk 0 Dickey, Claudia 90		
wd9 Steigerwald, Emma 90	def 4 Tolentino, Paige 90		
nid11 Sklopan, Grace 90 wd12 Powell, Tori 1 65	mid6 Otto, Taylor 62 def 7 Dorsey, Julia 1 1 90		
nid18 Henderson, Kara 67	mid8 Pinto, Brianna 5 4 1 - 62		
lef 20 Haugen, Victoria 90 lef 21 Visage, Averi 90	fwd10 Jones, Rachel 2 62 mid11 Fox, Emily 42		
wd22 Bryan, Taylor 32	fwd13 Cox, Isabel 2 2 62		
vd 24 McCarter, Emmalee 90 nid 28 Graham, Makenzie 85	mid24 Dellaperuta, Talia 62 def 25 Bell, Maycee 3 1 90		
Substitutes 5 Yates, Ayden 11	Substitutes 2 Allen, Abby		
7 Hening, Kiersten 5	5 McCabe, Mary Elliott 5		
13 Johnson, Karlie 15 16 Carleton, Erin 50	16 Gambone, Aleigh 28 20 Moore, Libby 28		
19 Weber, Holly Rose 9	22 Hansen, Tori 28		
25 Heister, Calista 12 26 Feighan, Molly 18	26 Klanke, Hallie 1 23 28 Pierce, Maggie 1 28		
Totals 3 1 0 0	52 Brown, Izzy 2 1 - 28 Totals 19 10 1 1		
# Goalkeepers Min GA Saves	# Goalkeepers Min GA Saves		
	# Goalkeepers Min GA Saves 0 Dickey, Claudia 90:00 0 1		
Skinner, Alia 90:00 1 9 hots by period 1 2 Total	0 Dickey, Claudia 90:00 0 1 Saves by period 1 2 Total		
Skinner, Alia 90:00 1 9 Shots by period 1 2 Total /irginia Tech 1 2 3	0 Dickey, Claudia 90:00 0 1 Saves by period 1 2 Total Virginia Tech 3 6 9		
Skinner, Alia 90:00 1 9 Shots by period 1 2 Total /irginia Tech 1 2 3 North Carolina 8 11 19	0 Dickey, Claudia 90:00 0 1 Saves by period 1 2 Total Virginia Tech 3 6 9		
Skinner, Ålia 90:00 1 9 shots by period 1 2 Total //rginia Tech 1 2 3 orth Carolina 8 11 19 corner kicks 1 2 Total	0 Dickey, Claudia 90:00 0 1 Saves by period 1 2 Total Virginia Tech 3 6 9		
Skinner, Ålia 90:00 1 9 ihots by period 1 2 Total irrignia Tech 1 2 3 Jorth Carolina 8 11 19 Sorner kicks 1 2 Total Irrignia Tech 1 0 1	0 Dickey, Claudia 90:00 0 1 Saves by period 1 2 Total Virginia Tech 3 6 9		
Skinner, Alia 90:00 1 9 ihots by period 1 2 Total irginia Tech 1 2 3 torth Carolina 8 11 19 10 1 10 1 torth Carolina 1 2 Total 1 19 10 1 10 1 10 1 10 1 10 1 10 1 3 10 1 10 1 10 1 10 1 3 10 1 10 1 3 10 1 10 1	0 Dickey, Claudia 90:00 0 1 <u>Saves by period 1 2 Total</u> Virginia Tech 3 6 9 North Carolina 0 1 1		
Skinner, Alia 90:00 1 9 hots by period 1 2 Total irginia Tech 1 2 3 orth Carolina 8 11 19 orner kicks 1 2 Total irginia Tech 1 0 1 orth Carolina 7 6 13 coring summary: 10. Time Team Goal scorer As	0 Dickey, Claudia 90:00 0 1 Saves by period 1 2 Total Virginia Tech 3 6 9	_	
Skinner, Ålia 90:00 1 9 ihots by period 1 2 Total i'irginia Tech 1 2 3 forth Carolina 8 11 19 corner kicks 1 2 Total i'rginia Tech 1 0 1 forth Carolina 7 6 13 coring summary: 0 Col Time Team Cool scorer Ast 1. 14:44 UNC Pinto, Brianna (2) Mot	0 Dickey, Claudia 90:00 0 1 Saves by period 1 2 Total Virginia Tech 3 6 9 North Carolina 0 1 1 ssist Description	_	
I Skinner, Alia 90:00 1 9 Shots by period 1 2 Total /lriginia Tech 1 2 3 vorth Carolina 8 11 19 Corner kicks 1 2 Total /lriginia Tech 1 0 1 North Carolina 7 6 13 Scoring summary: No. Time Team Goal scorer Astronomic Carolina (2) Me 1. 14:44 UNC Pinto, Brianna (2) Me Cautions and ejections: Cautions and ejections: Cautions and ejections: Cautions and ejections:	0 Dickey, Claudia 90:00 0 1 Saves by period 1 2 Total Virginia Tech 3 6 9 North Carolina 0 1 1 ssist Description eza, Sam	_	
Skinner, Ália 90:00 1 9 Shots by period 1 2 7 Irignia Tech 1 2 3 Jorth Carolina 8 11 19 Corner kicks 1 2 Total Irignia Tech 1 0 1 Jorth Carolina 7 6 13 Scoring summary: Ko Time Team Goal scorer As 1 14:44 UNC Pinto, Brianna (2) Me autions and ejections: Jin-Dickey, Claudia (2-0-0). Loss-Skinner, Alia (0-3-ft addum: Dorrance Field	0 Dickey, Claudia 90:00 0 1 Saves by period 1 2 Total Virginia Tech 3 6 9 North Carolina 0 1 1 ssist Description eza, Sam 0).		
Skinner, Ålia 90:00 1 9 shots by period 1 2 Total ringinia Tech 1 2 3 torth Carolina 8 11 19 corner kicks 1 2 Total ringinia Tech 1 0 1 lorth Carolina 7 6 13 scoring summary: No Time Team Goal scorer Ast No. Time Team Goal scorer Ast 1. 14:44 UNC Pinto, Brianna (2) Mot	0 Dickey, Claudia 90:00 0 1 Saves by period 1 2 Total Virginia Tech 3 6 9 North Carolina 0 1 1 ssist Description eza, Sam 0).		

Official's signature





2019 Final Stats

@HokiesWSoccer Virginia Tech Combined Team Statistics (as of Nov 21, 2019) All games

TEAM STATISTICS VT OPP SHOT STATISTICS 000000000000000000000000000000000000	
NON-CONFERENCE 8-1 4-1 2-0 2-0 Date Opponent Score Att. Player gp g a pts sh sks sog sog	
NON-CONFERENCE 8-1 4-1 2-0 2-0 Date Opponent Score Att. Player gp g a pts sh sks sog sog	
Date Opponent Score Att. Aug 22 LIBERTY w 3-0 1667 Aug 25 CINCINNATI w 2-0 863 4 Gray, Emily 10 4 2 12 32 156 15 4.69 Aug 25 CINCINNATI w 2-0 1687 26 Feighan, Molly 19 3 4 10 30 100 13 433 Sep 05 ALABAMA w 2-0 1237 8 Invin, Kelsey 15 3 2 8 9.333 7 .778 Sep 08 YALE w 2-1 559 12 Mance, Mikayla 19 3 1 7 23 .30 9.391 % Sep 15 at UNCW w 1-0 501 11 Sklopan, Grace 19 1 1 3 10 10 3.300 9.310 % Sep 15 at #1 Virginia L 1-3 753	
Aug 22 LIBERTY w 3-0 1667 10 Kozlova, Nicole 18 5 2 12 32 15 6.49 Aug 35 CINCINNATI w 2-0 1687 4 Gray, Emily 10 4 2 10 17 235 9 529 Sep 01 vs Auburn w 3-1 397 24 McCarter, Emmalee 19 3 4 10 0.100 13 4.333 7.778 Sep 05 ALABAMA w 2-0 1237 8 Invin, Kelsey 15 3 2 8 9 3.30 9 3.91 9.31 7.778 Sep 05 ALABAMA w 2-0 501 11 Sklopan, Grace 19 1 1 3 18 0.56 5.278 % Sep 15 at UNCW w 1-0 501 11 Sklopan, Grace 19 1 1 3 10 10.00 1.000 1.000 1.000 1.000 1.000 1.000 1.000 1 1.000 <td< th=""><th></th></td<>	
Aug 25 CINCINNATI w 2-0 863 4 Gray, Emily 10 4 2 10 17 235 9 529 I Aug 30 at Georgia w 2-0 1687 26 Feighan, Molly 19 3 4 10 24 10 31 137 13 330 Sep 05 ALABAMA w 2-0 1237 8 Invin, Kelsey 15 3 2 8 9 333 7 778 Sep 05 ALABAMA w 2-0 1237 8 Invin, Kelsey 15 3 2 8 9 333 7 778 Sep 08 YALE w 2-1 559 12 Mance, Mikayla 19 3 1 7 23 130 9 391 300 300 300 300 300 300 300 1 300 1 10 10 1 1000 1 1000 1 1000 1 1000 1 1000 1 1000 1	
I Aug 30 at Georgia w 2-0 1687 26 Feighan, Molly 19 3 4 10 30 100 13 433 I Sep 01 vs Auburn w 3-1 397 24 McCarter, Emmale 19 3 4 10 24 125 12 500 Sep 05 VALE w 2-1 559 12 Mance, Mikayla 19 3 1 7 23 130 9 391 % Sep 13 vs Col. of Charleston w 1-0 437 19 Weber, Illy 19 1 1 3 18 056 5.278 % Sep 13 at 10/rginia L 0-2 2415 28 Grahan, Mak 8 1 0 2 6 167 3.500 Sep 24 at # 10/rginia L 0-2 2415 28 Grahan, Mak 8 1<0 2 1.000 1.1000 * Sep 25 at # 10 DUKE Toz 0.01 1.3 3.000 1 1.3 3.000	2 1-1
! Sep 01 vs Auburn w 3-1 397 24 McCarter, Emmalee 19 3 4 10 24 12 500 Sep 05 ALABAMA w 2-0 1237 8 Invin, Kelsey 15 3 2 8 9 333 7.778 Sep 05 ALABAMA w 2-0 1237 14 Wakes 14 13 10 24 12 13 2 8 9 333 7.778 Sep 06 ALABAMA w 2-0 17 15 10 Wakes 11 13 10 13 10 23 130 9 31 17 23 130 9 31 10 13 10 24 1000 3 300 Sep 21 at HIVirginia L 0-2 2415 28 Graham, Mak 8 10 2 11.000 11.000 3 300 13 300 14 47 87 1000 11.000 10.000 4.00 10 10.00 10.000	3 0-0
Sep 05 ALABAMA w 2-0 1237 8 Invin, Kelsey 15 3 2 8 9 333 7 778 Sep 08 YALE w 2-1 559 12 Mance, Mikayia 19 3 1 7 23 13 0 9 331 7 778 % Sep 13 vs Col. of Charleston w 1-0 437 19 Weber, Lilly 19 1 1 3 10 100 3 300 * Sep 21 MIAMI (FL) w 2-0 947 15 Brown, Mlyson 13 1 0 2 6 167 3 500 * Sep 22 at #1 Virginia L 0-2 2415 28 Graham, Mak 8 1 0 2 1 100 1 100 1 100 1 100 1 100 1 100 1 100 1 100 1 100 1 100 1 100 1 100 1 100 1 100 <td>1 0-0</td>	1 0-0
Sep 08 YALE w 2-1 559 12 Mance, Mikayla 19 3 1 7 23 130 9 391 % Sep 13 vs Col. of Charleston w 1-0 437 19 Weber, Lilly 19 1 1 3 18 0.66 5 278 % Sep 13 at UNCW w 1-0 501 11 Sklopan, Grace 19 1 1 3 18 0.66 5 278 % Sep 15 at UNCW w 2-0 947 15 Brown, Allyson 13 1 0 2 6 167 3 500 * Sep 26 at #1 Virginia L 0-2 2415 28 Graham, Mak 8 1 0 2 1 100 1 1000 1 100 1 100 1 100 1 100 1 100 1 100 0 120 1 100 0 000 1 100 0 000 1 100 0 1 1	1 0-0
% Sep 13 vs Col. of Charleston w 1-0 437 19 Weber, Lilly 19 1 1 3 18 0.56 5 278 % Sep 15 at UNCW w 1-0 501 11 Skapan, Grace 19 1 1 3 18 0.56 5 278 % Sep 15 at UNCW w 1-0 501 11 Skapan, Grace 19 1 1 3 18 0.56 5 278 % Sep 26 at #1 Virginia L 0-2 2415 28 Graham, Mak 8 1 0 2 11.000 11.000 1.000 * Sep 29 at #9 Clemson L 1-3 753 22 Patch, Bridget 12 1 0 1 1 23 0.00 1 1.000 1 1.000 1 1 3 0.00 1 1 3 0.00 1 1 1.000 1 1 1.000 1 1.000 1 1 1.000 1 1.000 1 1	1 0-0
% Sep 15 at UNCW w 1-0 501 11 Sklopan, Grace 19 1 1 3 10 100 3 300 * Sep 21 MLAMI (FL) w 2-0 947 15 Brown, Allyson 13 1 0 2 6 .667 3 .500 * Sep 20 at #1 Virginia L 0-2 2415 28 Graham, Mak 8 1 0 2 6 .167 3 .500 * Oct 06 #10 DUKE To2 0-0 618 9 Steigerwald, Emma 19 0 1 1 3 .000 1 .1000 * Oct 10 #5 FLORIDA STATE Lo2 2-3 1017 13 Johnson, Karlie 19 0 1 1 .000 1 .100 .000 * Oct 13 at NC State Tot 1-1 210 .000 1 .100 .000 .000 .000 .000 .000 .000 .000 .000 .000 .000 .000 .000 .000 .0	2 0-0
* Sep 21 MIAMI (FL) w 2-0 947 15 Brown, Ållyson 13 1 0 2 6 167 3 500 * Sep 26 at #1 Virginia L 0-2 2415 28 Graham, Mak 8 1 0 2 1 1.000 1 1.000 * Sep 26 at #1 Virginia L 0-2 2415 28 Graham, Mak 8 1 0 2 1 1.000 1 1.000 * Oct 10 # 5 FLORIDA STATE Lo2 2-3 1017 13 Johnson, Karlie 19 0 1 1 3 0.00 1 33 0.00 1 33 0.00 1 33 0.00 1 33 0.00 1 33 0.00 1 33 0.00 1 33 0.00 1 33 0.00 1 33 0.00 1 33 0.00 1 1 3000 1 33 0.00 1 1 0.00 1 1 0.00 1 1	1 0-0
* Sep 26 Sep 29 at #9 Clemson L 0-2 2415 L-3 28 Graham, Mak 8 1 0 2 1<000 1<000 * Oct 06 * 0ct 06 * 0ct 10 * Oct 10 * Oct 13 * Oct 10 * Oct 13 * Oct 18 # SFLORIDA STATE * Lo2 Lo2 2-3 1017 13 Johnson, Karlie 19 0 1 1 23 000 11.478 * Oct 10 * Oct 13 * Oct 18 WAKE FOREST * Oct 24 WOSTON COLLEGE * W 2-1 522 16 Hemmen, Jordan 18 0 0 1 1 3 000 1 .333 * Oct 27 at # 3North Carolina * Oct 27 L 0-2 2113 25 Hemmen, Jordan 18 0	1 0-0
* Sep 29 at #9 Clemson L 1-3 753 22 Patch, Bridget 12 1 0 2 11.000 11.000 * Oct 06 #10 DUKE To2 0-0 618 9 Steigenwald, Emma 19 0 1 1 23 000 11 478 * Oct 10 #5 FLORIDA STATE Lo2 2-3 1017 13 Johnson, Karlie 19 0 1 1 55 000 1 2000 1 478 * Oct 13 at NC State Tot 1-1 210 3 Thompson, Jaylyn 19 0 1 1 000 1 3000 1 333 * Oct 27 at #3 North Carolina L 0-2 2113 25 Heister, Calista 15 0 0 2 000 2 000 2 000 2 000 2 000 2 000 2 000 2 000 2 000 2 000 2 000 2 000 2 000 2 000	0 0-0
* Oct 06 #10 DUKE To2 0-0 618 9 Steigerwald, Emma 19 0 1 1 23 000 11 478 * Oct 10 #5 FLORIDA STATE Lo2 2-3 1017 13 Johnson, Karlie 19 0 1 1 23 000 1 478 * Oct 13 at NC State Tot 1-1 210 3 Thompson, Jaylyn 19 0 1 1 3 000 1 333 * Oct 18 WAKE FOREST W 1-0 619 7 Henmen, Jordan 18 0 0 10 000 4 400 * Oct 27 at #3 North Carolina L 0-2 2113 25 Heister, Calista 15 0 0 0 0 0 2 000 2 1000 * Oct 31 at Pittsburgh W 1-0 18 Henderson, Kara 11 0 0 0 0 0 0 0 0 0 0 0 0 0 0 0 <td>0 0-0</td>	0 0-0
* Oct 10 #5 FLORIDA STATE Lo2 2-3 1017 13 Johnson, Karlie 19 0 1 1 5 0.00 1 200 * Oct 13 at NC State Tot 1-1 210 3 Thompson, Jaylyn 19 0 1 1 3 0.00 1 3333 * Oct 18 WAKE FOREST w 1-0 619 7 Hening, Kiersten 19 0 1 1 1 0.00 0 0.000 * Oct 27 at #3 North Carolina L 0-2 2113 25 Heister, Calista 15 0 0 0 1 0.000 4 400 * Oct 31 at Pittsburgh w 1-0 18 Hederson, Kara 11 0 0 2 0.00 2 0.00 2 0.00 2 0.00 2 0.00 2 0.00 2 0.00 2 0.00 0 0.00 0 0.00 0 0.000 0 0.00 0 0.00 0 0.00 0 0	0 0-0
* Oct 13 at NC State Tot 1-1 210 3 Thompson, Jaylyn 19 0 1 1 3 0.00 1 .333 * Oct 18 WAKE FOREST w 1-0 619 7 Hening, Kiersten 19 0 1 1 1 0.00 0 0.00 * Oct 27 at #3 North Carolina L 0-2 2113 25 Heister, Calista 15 0 0 2 0.00 2 1.000 4 400 * Oct 27 at #3 North Carolina L 0-2 2113 25 Heister, Calista 15 0 0 2 0.00 2 1.000 * Oct 31 at Pittsburgh w 1-0 182 Henderson, Kara 11 0 0 2 0.00 2 0.000 2 0.000 0 0.000 0 0.000 0 0.000 0 0.000 0 0.000 0 0.000 0 0.000 0 0.000 0 0.000 0 0.000 0 0.000 <	0 0-0
* Oct 18 WAKE FOREST w 1-0 619 7 Hening, Kiersten 19 0 1 1 1.000 0.000 * Oct 24 BOSTON COLLEGE w 2-1 522 16 Hening, Kiersten 19 0 1 1 1.000 0 0.000 * Oct 27 at #3 North Carolina L 0-2 2113 25 Heister, Calista 15 0 0 0 2 0.000 0 0.000 0 0.000 0 0.000 0 0.000 0 0.000 0 0.000 0 0.000 0	0 0-0
* Oct 24 BOSTON COLLEGE w 2-1 522 16 Hemmen, Jordan 18 0 0 10 000 4 400 * Oct 27 at #3 North Carolina L 0-2 2113 25 Heister, Calista 15 0 0 0 2 000 2 1000 2 1000 2 1000 2 1000 2 1000 2 1000 2 1000 2 1000 2 1000 2 1000 2 1000 2 1000 2 1000 0 0 2 1000 0 000 2 1000 0 000 2 1000 0 000	0 0-0
* Oct 27 at #3 North Carolina L 0-2 2113 25 Heister, Calista 15 0 0 2 .000 2 1.000 * Oct 31 at Pittsburgh w 1-0 182 18 Henderson, Kara 11 0 0 0 2 .000 2 1.000 Nov 15 #24 XAVIER L 0-1 633 6 Cipolla, Caroline 3 0	0 0-0
* Oct 31 at Pittsburgh Nov 15 w 1-0 182 18 Henderson, Kara 11 0 0 0 2 0.00 2 1.000 0 0.000 Nov 15 # 24 XAVIER L 0-1 633 6 Cipolla, Caroline 3 0 0 0 0 0 0.000 0 0.000 ! - Bulldog Classic, Athens, Ga. '' Orle, Olivia 8 0 0 0 0 0.000	0 0-0
Nov 15 # 24 XAVIER L 0-1 633 6 Cipolla, Caroline 3 0 0 1 000 0 000 ! - Bulldog Classic, Athens, Ga. . <td>0 0-0</td>	0 0-0
1 - Bulldog Classic, Athens, Ga. % - Battle by the Beach, Wilmington, N.C. * - ACC match TEAM STATISTICS Y OPP SHOT STATISTICS Goals-Shot attempts 26-218 1.37 0.79 Shot pct. .119 Shots on goal-Attempts 99-218 99-218 92-197 SoG pct. .454 Shots/Game 11.5 CORNER KICKS 92 20 78 27 Ash, Sydney 5 0 0 0 0.000 0 0.000 10 0 0 0 0 0 0.000 0 0.000 11.5 10.4 0 0 0 0 0.000 0 0.000 11.5 10.4 0 <	0 0-0
! - Bulldog Classic, Athens, Ga. % - Battle by the Beach, Wilmington, N.C. * - ACC match TEAM STATISTICS Y OPP SHOT STATISTICS Goals-Shot attempts 26-218 Goals-Shot attempts 26-218 119 .079 Shot pct. .119 Shots on goal-Attempts 99-218 99-218 92-197 SoG pct. .454 Shots/Game 11.5 CORNER KICKS 92 Goals by Period 1st 2nd OT OT OT 0.454 Y Y Y Y Opponents 19 17.0 de 10 0 0 0.000 0.000 Y Y OPP Y Y Y 11.5 10.4 Y Y Y Y Y Y Y Y Y Y Y Y Y Y Y Y Y Y Y Y <	0 0-0
% - Battle by the Beach, Wilmington, N.C. 14 Anderson, Alexa 1 0 0 0 0.000 0 0.000 * - ACC match 1 0 0 0 0 0 0 0.000 0 0.000 TEAM STATISTICS VT OPP 10 0	0 0-0
* - ACC match 2 Weber, Holly 1 0 0 0 0.000 0 0.000 TEAM STATISTICS VT OPP SHOT STATISTICS Goals-Shot attempts 26-218 15-197 19 15 10 40 197 .076 92 .467 SHOT STATISTICS Opponents 19 15 10 40 197 .076 92 .467 Shot pct. .119 .076 .077 76 .835 Shots on goal-Attempts 99-218 92-197 Opponents 19 1748:37 15 0.77 76 .835 Shots/Game .11.5 .10.4 Goals by Period 1st 2nd OT OTZ Total CORNER KICKS 92 78 78 13 13 0 0 26	0 0-0
TEAM STATISTICS VT OPP SHOT STATISTICS Goals-Shot attempts 26-218 15-197 Goals-Shot attempts 26-218 15-197 Goals scored per game 1.37 0.79 Shot pct. .119 .076 Shots on goal-Attempts 99-218 92-197 SOG pct. .454 .467 Shots/Game 11.5 10.4 CORNER KICKS 92 78	0 0-0
TEAM STATISTICS VT OPP SHOT STATISTICS Goals-Shot attempts 26-218 15-197 Goals-Shot attempts 26-218 15-197 Goals scored per game 1.37 0.79 Shot pct. .119 .076 Shots on goal-Attempts 99-218 92-197 SOG pct. .454 .467 Shots/Game 11.5 10.4 CORNER KICKS 92 78	0 0-0
SHOT STATISTICS Goals-Shot attempts 26-218 15-197 Goals scored per game 1.37 0.79 Shot pct. .119 .076 Shots on goal-Attempts 99-218 92-197 SOG pct. .454 .467 Shots/Game 11.5 10.4 CORNER KICKS 92 78	5 1-2
Goals-Shot attempts 26-218 15-197 ## Goalie GP Min. GA GAAvg Saves Pct Goals scored per game 1.37 0.79 1 McGlynn, Mandy 19 1748:37 15 0.77 76 .835 Shot pct. .119 .076 Total 19 1748:37 15 0.77 77 .837 Shots on goal-Attempts 99-218 92-197 Opponents 19 1748:37 26 1.34 73 .737 SOG pct. .454 .467 .467 .454 .467 .467 .454 .467 .454 .467 .454 .467 .454 .467 .454 .467 .454 .467 .467 .454 .467 .454 .467 .454 .467 .454 .467 .	J 1-2
Goals scored per game 1.37 0.79 1 McGlynn, Mandy 19 1748:37 15 0.77 76 .835 Shot pct. .119 .076 Total 19 1748:37 15 0.77 76 .835 Shots on goal-Attempts 99-218 92-197 Opponents 19 1748:37 26 1.34 73 .737 SOG pct. .454 .467 .467 .454 .467 .454 .467 .748:37 0 T 0T 0T2 Total 0T01 012 Total .737 .737 CORNER KICKS 92 78 Virginia Tech 13 13 0 0 26	W-L-T Sł
Shot pct. .119 .076 Total 19 1748:37 15 0.77 77 .837 Shots on goal-Attempts 99-218 92-197 Opponents 19 1748:37 26 1.34 73 .737 SOG pct. .454 .467 Shots/Game 11.5 10.4 Goals by Period 1st 2nd OT OT2 Total CORNER KICKS 92 78 Virginia Tech 13 13 0 0 26	12-5-2 10
Shots on goal-Attempts 99-218 92-197 Opponents 19 1748:37 26 1.34 73 .737 SOG pct. .454 .467 Shots/Game 11.5 10.4 Goals by Period 1st 2nd OT OTz Total CORNER KICKS 92 78 Virginia Tech 13 13 0 0 26	12-5-2 1
SOG pct. .454 .467 Shots/Game 11.5 10.4 Goals by Period 1st 2nd OT OT2 Total CORNER KICKS 92 78 Virginia Tech 13 13 0 0 26	5-12-2
Shots/Game 11.5 10.4 Goals by Period 1st 2nd OT OT2 Total CORNER KICKS 92 78 Virginia Tech 13 13 0 0 26	
CORNER KICKS 92 78 Virginia Tech 13 13 0 0 26	
PENALTY KICKS 1-1 1-2 Opponents 6 8 0 1 15	
PENALTIES	
Yellow cards 9 16 Shots by Period 1st 2nd OT OT2 Total	
Red cards 1 0 Virginia Tech 108 103 4 3 218	
ATTENDANCE Opponents 88 98 3 8 197	
Total 8682 7861	
Dates/Avg Per Date 10/868 7/1123 Saves by Period 1st 2nd OT OT2 Total	
Neutral Site #/Avg 2/417 Virginia Tech 36 36 0 5 77	
Opponents 37 34 2 0 73	
Corners by Period 1st 2nd OT OT2 Total	
Virginia Tech 45 46 1 0 92	
Opponents 38 36 1 3 78	





2020 Stats

@HokiesWSoccer Virginia Tech Combined Team Statistics (as of Sep 20, 2020) All games

RECORD:		OVE	RALL		НОМЕ	AWA	Y	l	NEUTR/	۱L				
ALL GAMES		0-	-3		0-0	0-3			0-0					
CONFERENCE		0-	-2		0-0	0-2			0-0					
NON-CONFERENCE		0-	-1		0-0	0-1			0-0					
Date Opponent		Score	Att.	##	Player	gp	g a	pts	sh sh%	soa	sog%	aw	pk-att	
09/12/20 at Virginia	L	1-3	243	4	Gray, Emily	3	1 0	2	4 .250		.500	0	1-1	
* 09/17/20 at Clemson	L	0-3	227	22	Bryan, Taylor	3	0 0	0	2 .000	0	.000	0	0-0	
* 09/20/20 at North Carolina	L	0-1	0	13	Johnson, Karlie	3	0 0	0	2 .000	1	.500	0	0-0	
				28	Graham, Makenzie	3	0 0	0	1 .000	0	.000	0	0-0	
TEAM STATISTICS	VT		OPP	25	Heister, Calista	2	0 0	0	1 .000	1	1.000	0	0-0	
SHOT STATISTICS				24	McCarter, Emmalee	3	0 0	0	1 .000	1	1.000	0	0-0	
Goals-Shot attempts	1-15		7-56	20	Haugen, Victoria	3	0 0	0	1 .000	0	.000	0	0-0	
Goals scored per game	0.33		2.33	12	Powell, Tori	3	0 0	0	1 .000	0	.000	0	0-0	
Shot pct.	.067		.125	11	Sklopan, Grace	3	0 0	0	1 .000	0	.000	0	0-0	
Shots on goal-Attempts	5-15		29-56	9	Steigerwald, Emma	3	0 0	0	1 .000	0	.000	0	0-0	
SOG pct.	.333		.518	26	Feighan, Molly	2	0 0	0	0.000	0	.000	0	0-0	
Shots/Game	5.0		18.7	21	Visage, Averi	3	0 0	0	0.000	0	.000	0	0-0	
CORNER KICKS	8		29	19	Weber, Holly Rose	2	0 0	0	0.000	0	.000	0	0-0	
PENALTY KICKS	1-1		0-1	18	Henderson, Kara	3	0 0	0	0.000	0	.000	0	0-0	
PENALTIES				16	Carleton, Erin	3	0 0	0	0.000	0	.000	0	0-0	
Yellow cards	0		2	7	Hening, Kiersten	3	0 0	0	0.000	0	.000	0	0-0	
Red cards	0		0	6	Cipolla, Caroline	1	0 0	0	0.000	0	.000	0	0-0	
ATTENDANCE				5	Yates, Ayden	1	0 0	0	0.000	0	.000	0	0-0	
Total	0		470		Total	3	1 0	2	15 .067	5	.333	0	1-1	
Dates/Avg Per Date	0/0		3/157		Opponents	3	77	21	56 .125	29	.518	3	0-1	
Neutral Site #/Avg	0/0				••									
				##	Goalie	GP	Min.	GA	GAAvg Sa	ves	Pct	W-L		Sho
				1	Skinner, Alia	3	270:00	7	2.33	22	.759	0-3-	-0	0/0
					Total	3	270:00	7	2.33	22	.759	0-3-	-0	0
					Opponents	3	270:00	1	0.33	4	.800	3-0-	-0	2
					als by Period	1st	2nd	Tota	<u> </u>					
					ginia Tech	0	1	1						
				Ор	ponents	2	5	7	,					
					ots by Period	1st	2nd	Tota						
					ginia Tech	4	11	15						
				Ор	ponents	26	30	56	i					
				Sa	ves by Period	1st	2nd	Tota						
					ginia Tech	11	11	22						
				Ор	ponents	1	3	4	ļ					
				Co	rners by Period	1st	2nd	Tota						
					ginia Tech	4	4	8	5					
					ponents	13	16	29)					

Opponents	13	16	29
Fouls by Period	1st	2nd	Total
Virginia Tech	7	11	18
Opponents	10	14	24





2020 Broadcast Roster



Dare Burnett r-Fr. 5-10 Ashburn, Va.



Alice Hamel GK 5-8 r-Jr. GK Springfield, Va.



Alia Skinner 5-9 Fr. GK Fleming Island, Fla.



Riley McCarthy Fr. D 5-4 Clifton, Va.



Kendall Feighan r-Fr. 5-3 Μ Pleasant Valley, N.Y.



5-4 Jr. Μ Sewell, N.J.



Ayden Yates 5-6 F Fr. Davidson, N.C.



Caroline Cipolla 5-4 Sr. D Richmond, Va.



Sydney Ash 5-8 So. D Leesburg, Va.



Emma Steigerwald 5-4 Jr. F Downingtown, Pa.



Nicole Kozlova F 5-5 r-So. Toronto, Ontario, Canada



Grace Sklopan 5-3 Jr. Μ Alexandria, Va.



Tori Powell 5-9 F Fr. Haymarket, Va.

#19

5-6




Karlie Johnson F 5-9 Jr. Keller, Texas



Alexa Anderson Sr. 5-5 Μ Alexandria, Va.



Allyson Brown Sr. 5-7



Erin Carleton Powder Springs, Ga.

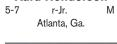


Fr. Whitehall. Pa.



5-7 r-So. GK Pawleys Island, S.C.







Emmalee McCarter 5-6 Jr. F/M Charleston, S.C.



Holly Rose Weber

r-Fr.

Springfield, Va.

Μ

Calista Heister F 5-7 So. Olean, N.Y.



5-7 Fr. D Bristow, Va.




5-5 F Jr. Pleasant Valley, N.Y. **@HOKIESWSOCCER**



Averi Visage 5-10 Fr. D Acworth, Ga.



Ava Veith 5-9 D Fr. Williamsburg, Va. VIRGINIA TECH WOMEN'S SOCCER



Taylor Bryan 5-5 Fr. Brooklyn, N.Y.

F



Makenzie Graham 5-9 So. Μ State College, Pa.



Kate Bonshak 5-4 F



S.A. Phillips HOKIESPORTS.COM















