MILONIES

2020-21 Virginia Tech Men's Basketball Game Notes

Game Info

Wednesday, Nov. 25 | Noon ET | Game 1 Cassell Coliseum | Blacksburg, Va.

On the Call

Bailey Angle (PxP)
Mack McCarthy (Analyst)



Schedule

NOVEMBER

Virginia Tech Hokies '19-20 Record16-16, 7-13

'19-20 Record	16-16, 7-13 ACC
Starters R/L	3/2
Head Coach	Mike Young
Record at School (Years)	16-16 (2nd)

Radford

Highlanders



NUMBERS TO KNOW

Point guard Wabissa
Bede comes back with the
most career assists of any
player in the toughest
conference in America
(ACC), owning 282 in his
career at Tech so far.

3

• Of the top 12 players in 3-pointers made coming back in the league, the Hokies boast three of them in sophomores Jalen Cone (64), Hunter Cattoor (51) and Nahiem Alleyne (49).

9

 Nine is how newcomers Mike Young welcomes to his roster, while he returns six letterwinners, including three starters – Wabissa Bede, Nahiem Alleyne and Tyrece Radford.

SERIES HISTORY

Radford Series	Tech leads 8-2
First Meeting	Tech won 70-56 in 1988
Last Meeting	Tech won 95-68 in 2017
Last Five	Tech 4-1
In Blacksburg	Tech 7-2
Under Young	0-0
Average score	Tech, 74 - Radford, 61

AT THE RIM

- Kicking off the 2020-21 season Wednesday in front of the Hokie Faithful, all 250 of them, Virginia Tech will play host to Radford at noon.
- Tech, which has won two in a row against the Highlanders, leads the all-time series 8-2, which dates back to 1988.
- In the last meeting, Tech won 95-68 in 2017 behind 20 points apiece from Justin Bibbs and Kerry Blackshear Jr. (More on page 5)
- Tech has fared well in season openers since 2000, owning an 18-2 record its last 20 games.
- Tech coach Mike Young is 15-3 in home openers, including last year's 74-42 win over Coppin State on Nov. 8.
- Young has never faced Radford or RU coach Mike Jones in his 18 years of coaching.

WHO TO WATCH



- The longest-tenured Hokie, grad student Wabissa Bede returns to Blacksburg after leading the ACC in assist-turnover ratio last season (3.34).
- He also finished with the second-most assists ever by a Tech junior with 177 (Justin Robinson, 185).
- After redshirting in 2018-19, guard Tyrece Radford came upon the scene with some flash last year and returns as the Hokies' leading scorer from a year ago.
- Averaging 10.2 points and a 60.4 FG%, look for "Boots" to be one of the ACC's most efficient players this season.



LAST TIME OUT

- The Hokies took on 14th-seeded UNC in the ACC Tournament in Greensboro, North Carolina, and lost 78-56 in the first round despite 14 points from Hunter Cattoor.
- Tech did not shoot it well (29%) and was outscored in the paint 32-12.

	INOVE	INOVERIEDEN					
	25	RADFORD (ACCNX)	Noon				
	28	vs. Temple (espnews) ¹	8 р.м.				
	29	vs. USF (ESPN2) ¹	8 р.м.				
	DECE	MBER					
	3	VMI (ACCN)	8 р.м.				
	8	PENN STATE (TBA) ²	TBA				
	15	CLEMSON* (TBA)	TBA				
	19	COPPIN STATE (TBA)	TBA				
	21	LONGWOOD (ACCN)	TBA				
	29	Міамі (Fla.)* (тва)	TBA				
	JANU	ARY					
	2	AT No. 4/4 VIRGINIA* (TBA)	TBA				
6 AT [RV/RV] LOUISVILLE* (ACCN)							
	10	NOTRE DAME* (TRA)	TRA				

2	AT No. 4/4 VIRGINIA* (TBA)	TBA
6	AT [RV/RV] LOUISVILLE* (ACCN)	TBA
10	Notre Dame* (tba)	TBA
12	No. 9/8 Duke* (тва)	TBA
17	AT WAKE FOREST* (TBA)	TBA
20	Boston College* (TBA)	TBA
23	AT [/RV] SYRACUSE* (TBA)	TBA
27	AT NOTRE DAME* (TBA)	TBA
30	No. 4/4 Virginia* (tba)	TBA

	` '	
FEB	RUARY	
3	ат Рітт* (тва)	TBA
6	ат Міамі (Fla.)* (тва)	TBA
9	No. 21/18 FLORIDA STATE* (TBA)	TBA
13	[RV/RV] LOUISVILLE* (TBA)	TBA
16	AT No. 16/16 NORTH CAROLINA* (TBA)	TBA
20	at No. 21/18 Florida State* (tba)	TBA
23	[/rv] Georgia Tech* (tba)	TBA
27	Wake Forest* (tba)	TBA
ΜΔΙ	RCH	

MARCH				
6	AT NC STATE* (TBA)	TBA		
9-13	vs. TBA (TBA) ³	TBA		

- * ACC GAME | AP POLL RANKING/COACHES POLL RANKING
- 1 AIR FORCE RESERVE BASKETBALL HALL OF FAME SHOOTOUT TIP-OFF TOURNAMENT (UNCASVILLE, CONN.)
- 2 ACC/B1G CHALLENGE (BLACKSBURG, VA.)
- 3 ACC TOURNAMENT (WASHINGTON, D.C.)

VIRGINIA TECH CONTACT INFO

<u>Lance Dozier</u> | Phone: (507) 993-1898 | Email: lance17@vt.edu Assistant Director, Strategic Communications <u>Matt Johnson</u> | Phone: (336) 692-2690 | Email: mattj3@vt.edu Student Assistant, Strategic Communications

Social









@HokiesMBB /HokieSports



Key Information Game 1 - Radford

AP Top 25 Poll - Preseason

Nov. 9 | Opponents in italics

	1 - 7		
#	Team (1st place)	Record	Points
1	Gonzaga (28)	0-0	1541
2	Baylor (24)	0-0	1540
3	Villanova (11)	0-0	1501
4	Virginia (1)	0-0	1364
5	lowa	0-0	1273
6	Kansas	0-0	1221
7	Wisconsin	0-0	1150
8	Illinois	0-0	1105
9	Duke	0-0	1073
10	Kentucky	0-0	1038
11	Creighton	0-0	922
12	Tennessee	0-0	919
13	Michigan State	0-0	820
14	Texas Tech	0-0	790
15	West Virginia	0-0	651
16	North Carolina	0-0	465
17	Houston	0-0	438
18	Arizona State	0-0	402
19	Texas	0-0	380
20	Oregon	0-0	375
21	Florida State	0-0	351
22	UCLA	0-0	336
23	Ohio State	0-0	270
24	Rutgers	0-0	190
25	Michigan	0-0	160

Receiving Votes: LSU 146, Memphis 69, Florida 69, Alabama 50, Indiana 48, *Louisville* 41, Richmond 40, Stanford 14, Providence 9, Saint Louis 8, Auburn 8, UConn 6, San Diego St. 6, BYU 4, Loyola Chicago 3, Seton Hall 2, UNI 1, UNC Greensboro 1

Coaches' Top 25 Poll - Week 18

Nov. 12 | Opponents in italics

#	Team (1st place)	Record	Points
1	Baylor (12)	0-0	764
2	Gonzaga (10)	0-0	762
3	Villanova (8)	0-0	755
4	Virginia (1)	0-0	666
5	Kansas	0-0	612
6	lowa (1)	0-0	587
7	Wisconsin	0-0	579
8	Duke (1)	0-0	555
9	Kentucky	0-0	541
10	Illinois	0-0	523
11	Creighton	0-0	458
12	Michigan State	0-0	437
13	Texas Tech	0-0	420
14	Tennessee	0-0	383
15	West Virginia	0-0	347
16	North Carolina	0-0	266
17	Arizona State	0-0	240
T-18	Houston	0-0	203
T-18	Florida State	0-0	203
20	Oregon	0-0	193
21	UCLA	0-0	145
22	Texas	0-0	137
23	Rutgers	0-0	104
24	Ohio State	0-0	102
25	Alabama	0-0	62

Receiving Votes: Louisville 55, Florida 52, Michigan 38, LSU 27, Dayton 23, San Diego St 23, Richmond 21, Maryland 15, Indiana 14, Seton Hall 12, Memphis 12, UConn 11, Stanford 10, Oklahoma St 9, UNI 8, BYU 8, Providence 4, Syracuse 4, Purdue 3

OUR NAME

When referring to our name, we ask that you use Virginia Tech, Hokies or Tech - and not 'Vah Tech'. Thank you!

GENERAL INFORMATION	
University Name	Virginia Tech
LocationFounded	Blacksburg, Va.
Founded	1872
Enrollment	36,000
President	Dr Timothy Sands
Director of Athletics	Whit Babcock
Nickname	
Mascot	Hokie Bird
Colors	Chicago Maroon and Burnt Orange
Affilliation	
Conference	Atlantic Coast
Home Court	
Capacity	8,925

INFORMATION

1111 01111111111	
2019-120 Record	16-16
Conference Record/Finish	7-13 (T-10th in ACC)
Starters Returning/Lost	3/2
Letterwinners Returning/Lo	st6/4
Newcomers	9 (4 freshmen 3 grad transfers 2 sit-out transfers now eligible)

STAFF

SIAFF	
Head Coach	Mike Young (Emery & Henry, 1986)
Virginia Tech Record/Years	
Overall Record/Years	315-260 / Entering 19th
Associate Head Coach	Chester Frazier (Illinois, 2009)
Assistant Coach	Christian Webster (Harvard, 2013)
Assistant Coach	Kevin Giltner (Wofford, 2012)
Chief of Staff	Stephanie Ballein (Virginia Tech, 1990, 1995)
	Matt Olinger (Liberty, 2007)
Director of Player Personnel	Ryan Nadeau (Michigan State, 2016)
Special Assistant to the Head Coach	Ace Custis (Virginia Tech, 1997)
Director, Sports Medicine	Hisham Ziyout (Salisbury, 2015)
	David Jackson (Virginia Tech, 1997, 1999)
Assistant Director, Equipment Services	Bruce Garnes (Virginia Tech, 1994, 1996)
Graduate Assistant	Will Stigall (Wofford, 2019)
	Eric Wagenlander (Wofford, 2017)
Administrative Assistant	Isabelle Schneiderman (Virginia Tech, 2019)

ROSTER

		_					
No.	Name	Pos.	Ht.	Wt.	CI.	Hometown	High School/Last School
0	Hunter Cattoor	G	6-3	200	So.	Orlando, Fla.	Bishop Moore
1	Joseph "Joe" Bamisil	le G	6-4	195	Fr.	Chesterfield, Va.	Monacan
2	Cartier Diarra	G	6-4	185	Gr.	Florence, S.C.	West Florence/Kansas State
3	Wabissa Bede	G	6-1	195	Gr.	North Andover, Mass.	Cushing Academy
4	Nahiem Alleyne	G	6-4	195	So.	Buford, Ga.	Mountain View
5	David N'Guessan	F	6-9	205	Fr.	De Lier, Netherlands	Mt. Zion Prep
10	Grant Yates	F	6-8	205	r-So.	Gainesville, Va.	Battlefield/Christopher Newport
11	Gill Williamson	F	6-8	195	Fr.	Richmond, Va.	St. Christopher's
13	Darius Maddox	G	6-5	185	Fr.	Bowie, Md.	Oak Hill Academy
15	Jalen Cone	G	5-10	165	So.	Walkertown, N.C.	Walkertown
21	John Ojiako	F	6-10	245	So.	Lagos, Nigeria	Admiral Farragut
22	Keve Aluma	F	6-9	235	r-Jr.	Berlin, Md.	Stephen Decatur/Wofford
23	Tyrece Radford	G	6-2	200	r-So.	Baton Rouge, La.	McKinley
25	Justyn Mutts	F	6-7	230	r-Jr.	Millville, N.J.	St. Augustine Prep/Delaware
35	Cordell Pemsl	F	6-9	250	Gr.	Dubuque, Iowa	Wahlert/Iowa

Pronunciations

Nahiem Alleyne	na-HEEM ah-LEAN
Keve Aluma	Kev-aye
Joseph "Joe" Bamisile	BAM-uh-seal
Wabissa Bede	.wa-BEE-sah BEE-dee
Hunter Cattoor	cuh-TOUR

Cartier Diarra	Car-tee-YARE JOTT-ah
David N'Guessan	GEW-sahn
John Ojiako	OH-gee-ah-co
Tyrece Radford	TIE-reese
Cassell Coliseum	Castle





2019-20 ACC Standings

#	Team	Overall	ACC	Pct.
1.	No. 7/8 Florida State	25-6	16-4	.800
2.	No. 22/22 Virginia	23-7	15-5	.750
	No. 10/10 Louisville	24-7	15-5	.750
	No. 12/11 Duke	25-6	15-5	.750
5.	Georgia Tech	17-14	11-9	.550
6.	NC State	20-12	10-10	.500
	Syracuse	18-14	10-10	.500
	Notre Dame	20-12	10-10	.500
9.	Clemson	16-15	9-11	.500
10.	Miami (Fla.)	15-16	7-13	.350
	Boston College	13-19	7-13	.350
	Virginia Tech	16-16	7-13	.350
13.	Wake Forest	13-18	6-14	.300
	Pitt	16-17	6-14	.300
	North Carolina	14-19	6-14	.300

2020-21 ACC Predicted Order of Finish

#	Team (First-place votes)	Points
1.	Virginia (97)	2214
2.	Duke (34)	2146
3.	Florida State (15)	1973
4.	North Carolina (7)	1933
5.	Louisville (2)	1693
6.	Syracuse	1234
7.	Miami (Fla.)	1223
8.	NC State	1149
9.	Georgia Tech	1147
	Clemson	1057
11.	Virginia Tech	794
	Notre Dame	769
13.	Pitt	635
14.	Boston College	404
	Wake Forest	229

Preseason All-ACC Team

First Team
Garrison Brooks, North Carolina
Sam Hauser, Virginia
Scottie Barnes, Florida State
Jalen Johnson, Duke
Aamir Simms, Clemson
Chris Lykes, Miami (Fla.)

Second Team
David Johnson, Louisville
Jose Alvarado, Georgia Tech
M.J. Walker, Florida State
Kihei Clark, Virginia
Wendell Moore Jr., Duke

Preseason ACC Player of the YearGarrison Brooks, North Carolina

Preseason ACC Freshman of the Year Scottie Barnes, Florida State

A WIN WOULD

- Make the Hokies win their fifth straight season opener and Coach Young 2-0 in openers at Tech.
- Would extend their winning streak over Radford to three games, dating back to 2015.
- Would make Young 2-0 on Nov. 25 at Tech, as the Hokies defeated then-No. 3 Michigan State on Nov. 25 last year in Maui.

NOT THE FIRST TIME

- This will mark the second time the Hokies have opened their season taking on the Highlanders.
- The last time it took place was on Nov. 10, 2005, which was an 80-50 win for Tech in an NABC Classic game in Cassell.

MY TURN

- Coach Young this fall created a non-profit called MY TURN, which is an anti-bullying organization.
- Through this organization, Coach Young hopes to bring attention and awareness to bullying in schools, as well as prevention tactics to the community at Tech and the surrounding areas.
- Growing up in Southwest Virginia, Coach Young spent a lot of time in Cassell Coliseum with his late father, Bob Young, whose service and dedication as an educator and coach impacted many young lives in the new river valley community.
- Following in his father's footsteps, Coach Young's passion for coaching and teaching makes him a great advocate for promoting change and equality.

THAT NEW, NEW

- Tech is tied for the 12th-most newcomers in the nation, bringing in nine players this past offseason.
- Two of those guys were already on campus in Keve Aluma and Grant Yates, but had to sit out last year due to NCAA transfer rules.
- Speaking of transfers, Tech welcomed three this past summer in Cartier Diarra (Kansas State), Justyn Mutts (Delaware) and Cordell Pemsl (Iowa). Mutts has two years of eligibility, while Diarra and Pemsl each have one season left. However, the NCAA waived the players' eligibility that compete in winter sports, therefore all three could return an additional year.
- Then the other four players are freshmen, with three being on scholarship and one is a walk-on.
- The Hokies have the most newcomers of any team in the ACC.
- Here is how Tech ranks among high-major conferences with bringing in new players:

School	Newcomers
Arkansas (SEC)	12
Arizona (Pac-12)	11
Kentucky (SEC)	10
Kansas State (Big 12)	9
Mississippi State (SEC)	9
Virginia Tech (ACC)	9

NOT TOO SHABBY

• Tech ranked highly in a few categories nationally last season and hopes to do the same this season, with those including being fifth in turnovers per game (9.9), fifth in assist-turnover ratio (1.48), 13th in 3-point field goals per game (9.8) and 17th in personal fouls per game (14.8).

OLDER AND WISER

- Last season, Tech was one of the youngest teams in the country (second among high-majors, trailing Utah), playing seven underclassmen in its nine-player rotation.
- This season, it got a little older and wiser with the addition of three grad transfers, as well as its core of now-sophomores having a year of experience, which should equate to a more poised Hokie bunch.
- The three grad transfers have combined for 252 games under their belts, giving the Hokies some much-needed experience.

WHAT'S NOT TO LIKE?

- KenPom has the Hokies at No. 32 out of 351 teams in its preseason rankings, which are based off of adjusted efficiency margin.
- Out of the ACC, it has Tech tabbed as the seventh best team in the league.

SMALL BUT MIGHTY

- Among high-major conference teams, there are only 35 players that are less than six feet tall, including Tech's Jalen Cone, standing at 5-foot-10.
- Of those 35, 19 of them are walk-ons, while the other 16 are on scholarship.
- In the ACC, Cone is one of eight players shorter than six feet, and is just one of five scholarship players in the league.
- Where does Cone rank among the group in points per game? He ranks sixth, averaging 8.0 last year.
- The other two in the league above him you likely have heard of Miami (Fla.)'s Chris Lykes (15.4 ppg, 5'7") and UVA's Kihei Clark (10.8 ppg, 5'9").

FIRST-YEAR WINS

- Tech coach Mike Young tallied 16 wins his first year in Blacksburg, making him tied for the fifth-most wins by a first-year Tech coach in school history.
- The 16 wins were the most by a first-year Tech coach since 1999-00 when Ricky Stokes had 16 as well.

HOME SWEET HOME

- Wrapping up nonconference play with a win over Maryland Eastern Shore, the Hokies extended their home nonconference winning streak to 32 games, which is a school record.
- Tech is in elite company among high-major schools, sitting with the third-best win streak.

Team	Conference	Streak
Butler	BIG EAST	58
Florida State	ACC	37
Virginia Tech	ACC	32
Auburn	SEC	28

BOOTS ON THE BOARDS

- For just the third time in school history since joining the ACC in 2004, Tech had a freshman lead the team in rebounding last season when Tyrece Radford brought down 199 boards.
- The other two instances were done by household names as well, with Dorian Finney-Smith (232) in 2011-12 and Jeff Allen (251) in 2007-08 doing so.



General Notes Game 1 - Radford

LAST TIME TEAM...

Tech scored 100 points and won: 103-79, vs. Washington, 11-17-17 Tech scored 100 points and lost: 100-104 2OT vs. Maryland, 2-27-10

Tech played in overtime: 79-77, 2OT, vs. North Carolina, 1-22-20

Tech played in consecutive overtime games: 82-77 vs. UAB, 11-28-15 & 79-81 vs. Northwestern. 12-1-15

Tech played 2 OT: 79-77, 2OT, vs. North Carolina, 1-22-20

Tech played 3 OT: 95-102, 3OT, vs. Miami (Fla.), 1-19-20 Tech scored 100+ points: 100-64 vs. Delaware State, 11-20-19

Tech scored 90-99 points: 95-102, 3OT, vs. Miami (Fla.), 1-19-20

Tech scored 80-89 points: 80-70 at Wake Forest, 1-14-20 Tech scored 70-79 points: 70-58 vs. Clemson, 3-4-20

Tech scored 60-69 points: 64-88 at No. 6/6 Duke, 2-22-20

Tech scored 50-59 points: 56-78 vs. North Carolina, 3-10-20 Tech scored 40-49 points: 47-24 at NC State, 2-2-19

Tech scored 30-39 points: 39-65 at No. 19/19 Virginia, 1-4-20

Tech scored 20-29 points: 27-40 at McGuire Hospital, 2-2-46

Tech scored 10-19 points: 16-45 at Virginia, 1-30-39

Tech scored less than 10 points: 9-29 vs. North Carolina, 1-12-35

Tech allowed 100+ points: 95-102, 30T, vs. Miami (Fla.), 1-19-20 Tech allowed 90-99 points: 77-90 vs. BYU, 11-27-19

Tech allowed 80-89 points: 64-88 at No. 6/6 Duke, 2-22-20

Tech allowed 70-79 points: 56-78 vs. North Carolina, 3-10-20 Tech allowed 60-69 points: 56-64 at Notre Dame, 3-7-20

Tech allowed 50-59 points: 70-58 vs. Clemson, 3-4-20 Tech allowed 40-49 points: 73-46 vs. Gardner-Webb, 12-15-19 Tech allowed 30-39 points: 92-37 vs. Maryland Eastern Shore, 12-29-19

Tech allowed 20-29 points: 47-24 at NC State, 2-2-19 Tech allowed 10-19 points: 60-19 vs. Lynchburg College, 1-9-46 Tech allowed less than 10 points: 28-9 vs. Hampden-Sydney, 1-17-23

Tech scored at least 60 points in a half: 66, 2nd half, vs. The Citadel, 11-12-17

Largest margin of victory: 83 points vs. Randolph Macon Academy, 87-4, 1-10-1911 Largest margin of victory in an ACC game: 29 points vs. Wake Forest, 94-65, 1-15-11

Tech defeated a ranked opponent on the road: 47-24 at No. 23/22 NC State, 2-2-19 Tech defeated a ranked opponent at home: 77-72 vs. No. 3/2 Duke, 2-26-19

Tech defeated a ranked opponent on a neutral court: 71-66 vs. No. 3 Michigan State, 11-25-19, Maui

Tech defeated a defending national champion: 80-69 vs. North Carolina, 1-22-18
Tech held opponent without a double-figure scorer: 65-47 vs. Miami, ACC Tournament, 3-12-09

No Tech player scored in double figures: 41-57 vs. Temple, 2-25-96

Tech had six players score in double figures: at Boston College, 2-25-17 Tech had seven players score in double figures: vs. The Citadel, 12-17-16 Tech did not make a 3-point field goal: at Providence, 2-1-03

Tech's opponent did not make a 3-point field goal: at NC State, 2-10-10 Tech did not shoot a free throw in the first half: vs. No. 5/6 Florida State, 2-4-20

Tech did not shoot a free throw in the second half: vs. Virginia, 12-5-10

Tech's opponent did not shoot a free throw: vs. VMI, 12-21-19 Tech held an opponent under 10 points in a half: 9 points, vs. Eastern Michigan, 12-22-11

Tech held an opponent under 20 points in a half: 12 points, vs. Coppin State , 11-8-19

Tech had double figures in blocked shots: 13, 87-82, vs. West Virginia, 11-12-13

Tech came back from a double-figure deficit to win: 12 points vs. North Carolina, 1-22-20

Lost a double-digit lead: 12 points vs. Boston College, 2-8-20
Tech led by 20 or more points at halftime of a game: 23 points vs. Maryland Eastern Shore, 12-29-19
Tech had 20-29 assists in a game: 21 vs. Pitt, 2-15-20

Tech had 30 or more assists: 36 vs. The Citadel, 11-12-17

Tech won a neutral-court game (no tourney): 73-61 vs. Washington (Atlantic City, N.J.), 12-15-18 Tech held a team under 20 percent from the field: 16.7% at NC State, 2-2-19

Tech won an NCAA Tournament game: 67-58 vs. Liberty (NCAA Tournament), 3-24-19

LAST TIME PLAYER...

A Tech player recorded a triple-double: Chris Clarke (13 pts./12 rebs./10 ast.) vs. The Citadel, 12-17-16 Two Tech players recorded double-doubles in a game: Landers Nolley II (18 pts./12 rebs.) & Tyrece Radford (26 pts./10 rebs.) vs. Miami (Fla.), 2-19-20

Two Tech players recorded double-doubles in consecutive games: vs. UNC, ACC Tournament, 3-13-09 and vs. Duquesne, NIT, 3-18-09

Tech player had five or more steals: Nickeil Alexander-Walker (6) vs. Miami (Fla.), 1-30-19

Tech player had 10 or more assists in a game: Wabissa Bede (10) vs. Delaware State, 11-20-19 Tech player had 20 or more rebounds in a game: Jeff Allen (21) vs. Longwood, 12-14-08

Two Tech players had double figures in rebounds: Landers Nolley II (12 rebs.) & Tyrece Radford (10

rebs.) vs. Miami (Fla.), 2-19-20 Two Tech players had five or more assists: Wabissa Bede (6) & Tyrece Radford (5) vs. UMES 12-29-19 Three Tech players had five or more assists: Chris Clarke (10) Justin Robinson (6), Seth Allen (6) vs. The

Citadel, 12-17-16 Four Tech players had five or more assists: Kerry Blackshear (8), Devin Wilson (7), Justin Robinson (7), Chris Clarke (5) vs. The Citadel, 11-12-17

Three Tech players had five or more 3-pointers: Nahiem Alleyne (5), Jalen Cone (5), Isaiah Wilkins (5) vs. Delaware State, 11-20-19

Two Tech players scored 20 or more points: Tyrece Radford (26 points) & Jalen Cone (20 points) vs. Miami

Three Tech players scored 20 or more points: Nickeil Alexander-Walker (25 points), Ahmed Hill (23 points) and Justin Robinson (23 points) vs. Purdue, 11-18-18 Same two Tech players scored 20 or more points in consecutive games: Nickeil Alexander-Walker &

Kerry Blackshear Jr., 11-10 & 11-12-17 Tech freshman scored 20 or more points in a game: Tyrece Radford (26 points) & Jalen Cone (20) vs.

Two Tech freshmen scored in double figures in a game: Hunter Cattoor (14 points), Jalen Cone (11) Landers Nolley (10) vs. North Carolina, 3-10-20

Three Tech freshmen scored in double figures in a game: Hunter Cattoor (14 points), Jalen Cone (11) Landers Nolley (10) vs. North Carolina, 3-10-20

Four Tech freshmen scored in double figures in a game: Landers Nolley II (21 points), Tyrece Radford (21) Jalen Cone (15) and Nahiem Alleyne (10) at Wake Forest, 1-14-20

Tech player scored 30-39 points in a game: 30, Landers Nolley at Clemson, 11-5-19 Tech player scored 40-49 points in a game: 41, Dorenzo Hudson vs. Seton Hall, 1-2-10

Tech player scored 50+ points in a game: 51, Bimbo Coles vs. Southern Miss., 2-6-88

Tech player had consecutive double-doubles: Kerry Blackshear Jr., 2-18-19, 2-23-19 & 2-26-19
Tech player had three consecutive double-doubles: Kerry Blackshear Jr., 2-18-19, 2-23-19 & 2-26-19

Tech freshman had consecutive double-doubles: Kerry Blackshear Jr., 12-13-15 & 12-19-15 Tech allowed a triple-double: Dennis Smith Jr. (27 pts., 11 rebs., 11 assists), at NC State, 1-4-17 Tech had a walk-on score in double figures: Christian Beyer, 13 pts., vs. Alabama A&M, 12-14-14

What's a Hokie?



The answer leads all the way back to 1896 when Virginia Agricultural and Mechanical College changed its name to Virginia Polytechnic Institute. With the change came the necessity for writing a new cheer and a contest for such a purpose was held by the student body.

Senior O.M. Stull won first prize for his "Hokie" yell which is still used today. Later, when asked if "Hokie" had any special meaning, Stull explained the word was solely the product of his imagination and was used only as an attention-getter for his yell. It soon became a nickname for all Tech teams and for those people loyal to Tech athletics.

The official university school colors - Chicago Maroon and Burnt Orange - also were introduced in 1896. The colors were chosen by a committee because they made a 'unique combination' not worn elsewhere at the time. The official definition of "hokie" is "a loyal Virginia Tech Fan".

WHERE THEY AT

- Tech has 15 players on the squad who represent 10 states and two international countries (Netherlands, Nigeria), making it tied for eighth in the country for most states and countries represented on a roster this season.
- · Virginia leads the way with three players Joseph "Joe" Bamisile, Gill Williamson, Grant Yates – while Maryland has two players – Keve Aluma and Darius Maddox.
- New Mexico, Penn and UT Martin are No. 1 nationally with 15 players from different states and countries, while in the ACC, Boston College (13) is first and Florida State is tied with the Hokies for the second most in the league with 12.
- Of the 23 schools that have 12 or more players from different spots, nine are from high-major conferences, including BC, Kentucky, Butler, FSU, Iowa State, Nebraska, Tennessee, Tulane and the Hokies.

'19 CLASS OF HIGH-MAJOR COACHES

- Out of the seven high-major conferences (ACC, American, BIG EAST, B1G, Big 12, Pac-12 and SEC), there were 14 head coaches hired for the 2019-20 season.
- Virginia Tech coach Mike Young was just one of six coaches that were a mid-major coach to jump up to the big leagues, joining Alabama's Nate Oats (Buffalo), Arkansas' Eric Musselman (Nevada), Tulane's Ron Hunter (Georgia State) and Washington State's Kyle Smith (San Francisco).
- Of the 14 new coaches, Young was the longest-tenured coach to leave, following his 17-year stint as the head guy at Wofford.
- The NBA saw three of its coaches jump into the college ranks, with Michigan's Juwon Howard (Miami Heat), Nebraska's Fred Hoiberg (Chicago Bulls) and Vanderbilt's Jerry Stackhouse (Memphis Grizzlies).
- In this cycle, only one assistant coach was promoted from within and that was Temple's Aaron McKie, who served as an assistant under Fran Dunphy for five seasons in Philadelphia.
- Former Hokie coach Buzz Williams, who is at Texas A&M, was one of just two coaches to jump ship and go high-major for high-major, with UCLA's Mick Cronin (Cincinnati) being the other.
- A full breakdown of the 14 coaches in the cycle is below, with the SEC welcoming the most among the seven leagues with four. The Big 12 was the lone conference not make coaching change heading into the 2019-20 season.

School	Name	Previous Team	Record
Cincinnati	John Brannen	Northern Kentucky (HC)	20-10
Arkansas	Eric Musselman	Nevada (HC)	20-12
Michigan	Juwon Howard	Miami Heat (NBA Assistant)	19-12
UCLA	Mick Cronin	Cincinnati (HC)	18-12
St. John's	Mike Anderson	Arkansas (HC)	17-15
Texas A&M	Buzz Williams	Virginia Tech (HC)	16-14
Alabama	Nate Oats	Buffalo (HC)	16-15
Virginia Tech	Mike Young	Wofford (HC)	16-16
Washington St.	Kyle Smith	San Francisco (HC)	16-16
Temple	Aaron McKie	Temple (Assistant)	14-17
Cal	Mark Fox	*Georgia (HC)	14-18
Tulane	Ron Hunter	Georgia State (HC)	12-18
Vanderbilt	Jerry Stackhouse	Memphis Grizzlies (NBA Assistant)	11-21
Nebraska	Fred Hoiberg	Chicago Bulls (NBA HC)	7-25

^{*} Coach Mark Fox last coached Georgia in 2017-18.



4

RECORD WHEN...

Leading at the half:	13-4
Trailing at the half:	3-11
Tied at the half:	0-1
Playing Overtime:	1-1
Shooting 50% or better:	3-1
Shooting between 40-49.9%:	7-7
Shooting less than 40%:	5-8
Opponents shoot 50% or better:	0-3
Opponents shoot less than 50%:	16-13
VT outrebounds its opponent:	8-1
Opponent outrebounds VT:	8-15
Teams are tied in rebounds:	0-0
VT shoots 70% FT or better:	10-6
VT shoots less than 70% FT:	6-10
Scoring less than 50 points:	0-1
Scoring 50-59 points:	0-6
Scoring 60-69 points:	5-6
Scoring 70-79 points:	7-2
Scoring 80-89 points:	2-0
Scoring 90 or more points:	2-1
Allowing less than 30 points:	0-0
Allowing 30-39 points:	1-0
Allowing 40-49 points:	2-0
Allowing 50-59 points:	7-1
Allowing 60-69 points:	4-4
Allowing 70-79 points:	3-6
Allowing 80-89 points:	0-2
Allowing 90 or more points:	0-2
Game decided by 1-4 points or OT:	2-4
Game decided by 5-10 points:	6-3
Game decided by 11+ points:	8-9
Playing in the morning:	0-0
Playing at night:	11-9
Playing in the afternoon:	5-7
Playing on Monday:	1-0
Playing on Tuesday:	3-4
Playing on Wednesday:	5-3
Playing on Thursday:	0-0
Playing on Friday:	1-1
Playing on Saturday:	4-7
Playing on Sunday:	2-1
Playing in November:	6-2
Playing in December	4-1
Playing in January	4-4
Playing in February	1-6
Playing in March	1-3

TEAM AVERAGES

- Of the 14 categories below, Tech owns eight categories to its name, including a good size separation free-throw percentage (+6.9) and assists per game (+1.3) based off of last year's stats.
- The Highlanders on the other hand own a substantial rebounding margin over Tech (+6.9).

	TRI	V 7
KenPom Ranking	308	32
Points per game	71.9	68.6
Field-goal percentage	46.4	41.9
3-point percentage	35.5	35.2
Free-throw percentage	64.2	71.1
Rebounds per game	36.5	33.9
Assists per game	13.3	14.6
Blocks per game	2.1	2.9
Steals per game	5.3	6.0
Points allowed per game	66.1	66.5
Defensive field-goal perentage	42.0	41.6
Defensive 3-point percentage	32.6	32.2
Rebound margin	+4.2	-2.7
Assist/turnover ratio	1.3	1.5

LAST TIME OUT VS. RADFORD



Official Basketball Box Score -- Game Totals -- Final Statistics
Radford vs Virginia Tech
12/06/17 6:00 PM at Cassell Coliseum, Blacksburg, Va.



Radford 68 • 4-4

		Total	3-Ptr		Reb	oun	ds .							
##	Player	FG-FGA	FG-FGA	FT-FTA	Off	Def	Tot	PF	TP	Α	TO	Blk	Stl	Min
03	Christian Bradford *	2-7	0-3	1-1	0	1	1	0	5	2	0	0	1	22
05	Donald Hicks *	0-3	0-1	0-0	2	0	2	4	0	0	0	0	0	18
14	Justin Cousin *	2-5	1-4	1-1	1	1	2	3	6	0	1	0	0	19
24	Ed Polite Jr *	5-9	0-3	5-7	4	4	8	3	15	5	3	2	3	29
32	Randy Phillips *	2-5	0-0	2-2	0	6	6	1	6	0	2	0	0	18
01	Carlik Jones	3-8	0-2	3-4	1	2	3	1	9	1	2	0	0	27
02	Tristan Owens	1-1	0-0	0-0	0	0	0	0	2	0	0	0	0	3
04	Devin Cooper	0-1	0-0	0-0	0	0	0	0	0	0	0	0	0	2
10	Caleb Tanner	2-5	2-5	4-4	0	0	0	1	10	1	1	0	1	18
11	Travis Fields Jr	2-5	0-2	0-0	0	0	0	1	4	1	1	0	0	15
13	Leroy Butts IV	0-0	0-0	0-0	0	0	0	0	0	0	1	0	0	8
15	Devonnte Holland	4-5	0-0	1-1	0	0	0	5	9	0	2	2	0	17
23	Anias Saunders	0-0	0-0	0-0	0	0	0	0	0	0	0	0	0	1
45	Darius Bolstad	1-1	0-0	0-0	1	0	1	2	2	0	0	0	0	3
	Team				1	0	1							
	Totals	24-55	3-20	17-20	10	14	24	21	68	10	13	4	5	200

Virginia Tech 95 • 8-1

		lotal	3-Ptr		Ret	oun	ds .							
##	Player	FG-FGA	FG-FGA	FT-FTA	Off	Def	Tot	PF	TP	Α	TO	Blk	Stl	Min
04	N. Alexander-Walker *	1-3	0-0	7-9	0	3	3	3	9	0	0	0	1	20
05	Justin Robinson *	5-6	0-0	1-2	2	1	3	3	11	9	4	0	1	30
10	Justin Bibbs *	8-10	4-5	0-0	0	0	0	0	20	0	0	0	1	30
13	Ahmed Hill *	3-6	1-4	2-2	1	4	5	1	9	1	2	0	0	31
24	Kerry Blackshear Jr. *	4-6	1-1	11-11	2	4	6	3	20	0	1	2	0	26
01	Tyrie Jackson	2-4	0-1	2-2	0	0	0	2	6	0	0	0	1	8
03	Wabissa Bede	3-5	0-1	0-0	0	1	1	3	6	0	0	0	0	10
11	Devin Wilson	2-3	1-2	0-0	1	5	6	1	5	0	0	0	1	12
14	P.J. Horne	2-5	0-0	0-1	1	1	2	1	4	0	0	1	0	7
15	Chris Clarke	1-2	1-1	2-2	0	2	2	0	5	2	0	1	1	24
21	Nick Fullard	0-0	0-0	0-0	0	0	0	0	0	0	0	0	0	1
22	Justin Ammerman	0-0	0-0	0-2	0	0	0	0	0	0	0	0	0	1
	Team				0	0	0				1			
	Totals	31-50	8-15	25-31	7	21	28	17	95	12	8	4	6	200

FG % 1st Half: 16-25 64.0% 2nd half: 15-25 60.0% Game: 31-50 62.0% Deadbald SFG % 1st Half: 7-9 77.8% 2nd half: 1-6 16.7% Game: 8-15 53.3% Rebounds FT % 1st Half: 8-9 88.9% 2nd half: 17-22 77.3% Game: 25-31 80.6%

Officials: Mike Eades, Dwayne Gladden, Jeremy Mosier Technical fouls: Radford-None. Virginia Tech-Tyrie Jackson. Attendance: 7265

Score by periods	1st	2nd	Total
Radford	30	38	68
Virginia Tech	47	48	95

Last FG - RAD 2nd-00:43, VT 2nd-01:11. Largest lead - RAD by 4 1st-18:55, VT by 29 2nd-03:56. RAD led for 01:46. VT led for 37:55. Game was tied for 00:19. Points Paint T/O Chance Break Benc RAD 34 13 10 7 36 VT 40 18 5 14 26

> Score tied - 0 times. Lead changed - 1 time

LAST TIME OUT VS. RADFORD

- Tech stormed off to a big halftime lead, going up 17 points at the break in Cassell and never looked back, outscoring the Highlanders by 10 points in the second half.
- Tech's Justin Bibbs and Kerry Blackshear Jr. led the charge on the offensive end, scoring 20 points each to combine for 42 percent of the Hokies' scoring.
- Though he didn't play too much, the lone Hokie that played in the game and is still on the roster is guard Wabissa Bede, who played in 10 minutes of action and did fairly well with limited minutes off the bench, tallying six points and a rebound when he was a freshman.
- $\bullet \ \, \text{The Hokies did about whatever they wanted on offense, shooting a blistering 62 percent in the win.}$

SCOUTING RADFORD

- The Highlanders, in somewhat similar shoes to the Hokies, welcome a bunch of newcomers to their squad this year with eight. Losing all five starters from a year ago, Radford was picked to finish sixth in the preseason Big South standings out of 11 teams.
- Mike Jones enters his 10th season as the head coach at Radford, following a two-year stint at VCU where he saw great success working under then-head coach Shaka Smart, contributing to a Final Four run in 2011. Since his arrival to the NRV, Jones has led Radford to three conference championships (two regular season) and 159 wins for the red and white.
- Radford's returning leading scorer is Chyree Walker, a 6-foot-5 forward who averaged 3.1 points and 2.7 rebounds per game last season.
- Last season, one of the reasons the Highlanders went on to win 21 games was because of their offensive rebounding ability, averaging 10.7 offensive boards a game.



General Notes Game 1 - Radford

GET 'EM FROM DEEP

- Hunter Cattoor started to get into a rhythm from the perimeter closing the season last year.
- The guard, who was averaging 1.4 3-point makes per game before Feb. 15, finished another level since that game versus Pitt Feb. 15 with a 2.9 mark on a 47.4 percent clip over his last eight outings.
- So, though his attempts were about the same with one more a pop, he made more at a higher rate, making him a reliable threat off the bench, and is someone to watch heading into this year for another jump in shooting percentages coming most likely.
- In his last game, with maybe a glimpse of what's to come, he hit four 3s against North Carolina.

Player	PPG	3FG%	3FGA
Hunter Cattoor (First 23 Gs)	6.0	37.1	3.9
Hunter Cattoor (Last 8 Gs)	8.1	47.4	4.8

TEAM ON THEIR BACK

- The ACC has had its fair share of teams that are carried by freshmen, especially in recent memory.
- Tech, similar to Duke the last couple of years, had its freshmen score more than 50 points per game last year, which ranked it fourth all-time on the ACC freshman season team superlatives record book.
- Of the 51.7 points from last season, the Hokies return 36.2 points from that (70.0 percent) bunch.

Team	W-L	PPG
Duke (2018-19)	32-6	64.0
Duke (2017-18)	29-8	61.2
Duke (1982-83)	11-17	52.9
Virginia Tech (2019-20)	16-16	51.7
Georgia Tech (1982-83)	13-15	46.9

THE LONE SWEEP

- Last season, Tech swept Clemson with defeating the Tigers once on the road (Nov. 5) and once at home (March 4) for its lone sweep of a team on the year.
- It marked just the second-ever over the Tigers (2017).
- The Hokies had six players hit a 3-pointer, including four players hitting at least two.

MAKE IT RAIN

- Tech let it rip with six guys hitting a 3-pointer against Clemson in its final home game of the 2019-20 season, which is a trend it accomplished a few times that season.
- In their 32 games last season, the Hokies had nine games with six or more guys hitting a triple and went 6-3 in those games.
- Tech had six guys hit a 3 against Coppin State (11/8) and USC Upstate (11/13), marking the first time that has happened in consecutive games since December 2018 vs. Central Connecticut State (1st) and VMI (5th).
- Since 2010, the Hokies have had 31 games in which they have had at least six players make a 3. In those games, they are 26-5 (.839).
- The most they've had hit a 3 is eight players in a game, which has happened just once since 2010 (Houston Baptist on Nov. 21, 2017).

STARTERS GAME-BY-GAME

Opponent	Date	Guard	Guard	Guard	Guard	Forward	First off the Bench
Clemson (W, 67-60)	Nov. 5	Wabissa Bede	Hunter Cattoor	Isaiah Wilkins	Landers Nolley II	P.J. Horne	Tyrece Radford
Coppin State (W, 74-42)	Nov. 8	Wabissa Bede	Nahiem Alleyne	Isaiah Wilkins	Landers Nolley II	P.J. Horne	4 players
USC Upstate (W, 80-57)	Nov. 13	Wabissa Bede	Nahiem Alleyne	Tyrece Radford	Landers Nolley II	P.J. Horne	2 players
Lehigh (W, 79-53)	Nov. 16	Wabissa Bede	Nahiem Alleyne	Tyrece Radford	Landers Nolley II	P.J. Horne	3 players
Delaware State (W, 100-64)	Nov. 20	Wabissa Bede	Nahiem Alleyne	Tyrece Radford	Landers Nolley II	P.J. Horne	Isaiah Wilkins
No. 3/3 Michigan St. (W, 71-66)	Nov. 25	Wabissa Bede	Nahiem Alleyne	Tyrece Radford	Landers Nolley II	P.J. Horne	2 players
Dayton (L, 89-62)	Nov. 26	Wabissa Bede	Nahiem Alleyne	Tyrece Radford	Landers Nolley II	P.J. Horne	2 players
BYU (L, 90-77)	Nov. 27	Wabissa Bede	Nahiem Alleyne	Tyrece Radford	Landers Nolley II	P.J. Horne	Hunter Cattoor
No. 10/8 Duke (L, 77-63)	Dec. 6	Wabissa Bede	Nahiem Alleyne	Tyrece Radford	Landers Nolley II	P.J. Horne	3 players
Chattanooga (W, 63-58)	Dec. 11	Wabissa Bede	Nahiem Alleyne	Tyrece Radford	Landers Nolley II	P.J. Horne	2 players
Gardner-Webb (W, 73-46)	Dec. 15	Wabissa Bede	Nahiem Alleyne	Tyrece Radford	Landers Nolley II	P.J. Horne	Hunter Cattoor
VMI (W, 64-55)	Dec. 21	Wabissa Bede	Nahiem Alleyne	Tyrece Radford	Landers Nolley II	P.J. Horne	Hunter Cattoor
UMES (W, 92-37)	Dec. 29	Wabissa Bede	Nahiem Alleyne	Tyrece Radford	Landers Nolley II	P.J. Horne	John Ojiako
No. 19/19 Virginia (L, 65-39)	Jan. 4	Wabissa Bede	Nahiem Alleyne	Tyrece Radford	Landers Nolley II	P.J. Horne	3 players
Syracuse (W, 67-63)	Jan. 7	Wabissa Bede	Nahiem Alleyne	Tyrece Radford	Landers Nolley II	P.J. Horne	Hunter Cattoor
NC State (W, 62-58)	Jan. 11	Wabissa Bede	Nahiem Alleyne	Tyrece Radford	Landers Nolley II	P.J. Horne	2 players
Wake Forest (W, 80-70)	Jan. 14	Wabissa Bede	Hunter Cattoor	Tyrece Radford	Landers Nolley II	P.J. Horne	2 players
Syracuse (L, 71-69)	Jan. 18	Wabissa Bede	Jalen Cone	Tyrece Radford	Landers Nolley II	P.J. Horne	Nahiem Alleyne
North Carolina (W, 79-77 2OT)	Jan. 22	Wabissa Bede	Jalen Cone	Tyrece Radford	Landers Nolley II	P.J. Horne	4 players
Boston College (L, 61-56)	Jan. 25	Wabissa Bede	Jalen Cone	Hunter Cattoor	Isaiah Wilkins	P.J. Horne	3 players
Miami (Fla.) (L, 71-61)	Jan. 28	Wabissa Bede	Nahiem Alleyne	Tyrece Radford	Landers Nolley II	P.J. Horne	2 players
No. 5/6 Florida State (L, 74-63)	Feb. 1	Wabissa Bede	Nahiem Alleyne	Tyrece Radford	Landers Nolley II	P.J. Horne	4 players
Georgia Tech (L, 76-57)	Feb. 4	Wabissa Bede	Nahiem Alleyne	Tyrece Radford	Landers Nolley II	P.J. Horne	2 players
Boston College (L, 77-74 OT)	Feb. 8	Wabissa Bede	Nahiem Alleyne	Tyrece Radford	Landers Nolley II	P.J. Horne	2 players
Pitt (W, 67-57)	Feb. 15	Wabissa Bede	Nahiem Alleyne	Tyrece Radford	Landers Nolley II	P.J. Horne	John Ojiako
Miami (Fla.) (L, 102-95 3OT)	Feb. 19	Wabissa Bede	Nahiem Alleyne	Tyrece Radford	Landers Nolley II	P.J. Horne	2 players
No. 6/6 Duke (L, 88-64)	Feb. 22	Wabissa Bede	Nahiem Alleyne	Tyrece Radford	Landers Nolley II	P.J. Horne	4 players
[RV/RV] Virginia (L, 56-53)	Feb. 26	Wabissa Bede	Nahiem Alleyne	Tyrece Radford	Isaiah Wilkins	John Ojiako	3 players
No. 11/10 Louisville (L, 68-52)	March 1	Wabissa Bede	Nahiem Alleyne	Tyrece Radford	Isaiah Wilkins	John Ojiako	2 players
Clemson (W, 70-58)	March 4	Wabissa Bede	Nahiem Alleyne	Tyrece Radford	Landers Nolley II	P.J. Horne	2 players
Notre Dame (L, 64-56)	March 7	Wabissa Bede	Nahiem Alleyne	Tyrece Radford	Landers Nolley II	P.J. Horne	2 players
North Carolina (L, 78-56)	March 10	Wabissa Bede	Nahiem Alleyne	Tyrece Radford	Landers Nolley II	P.J. Horne	John Ojiako



6

A SELECT CREW

- There were only two players in the ACC that averaged more than 10 points, six rebounds and shot over 60 percent last year.
- The two players were NC State's DJ Funderburk and the Hokies' Tyrece Radford.
- The funny thing is, one is a guard and the other is a forward, with an eight-inch differential in height, as Radford stands 6'2" and Funderburk 6'10".
- Both players are back this year.

Player	PTS	REB	FG%
DJ Funderburk (NC State)	12.8	6.1	60.9
Tyrece Radford (Virginia Tech)	10.2	6.2	60.4

LEADIN' OFF THE BENCH

- Last season, Tech had two players come off the bench and score in double figures seven times in the Mike Young era.
- Interestingly enough, it did not happen at all in 2018-19 and just once the year before in 2017-18 (vs. lowa in ACC/B1G Challenge).
- So, expect more of the same with a deeper bench in Young's second season in Blacksburg.

STEPPING UP DOWN THE STRETCH

- Guard Tyrece Radford put together his best stretch towards the end of the season, leading the Hokies in scoring five of their last 12 games since Jan. 28, 2019 at Miami (Fla.).
- Radford played well above his averages over the last 12 games, especially in scoring, with being more aggressive (hence the uptick in attempts).

Player	PPG	FG%	FGA
Tyrece Radford (First 20 Gs)	8.4	64.1	6.1
Tyrece Radford (Last 12 Gs)	13.0	56.8	9.8

A NEW RECORD

- Though it's not one to bang your chest about, the Hokies did set the most 3-point attempts taken in school history last year with 896. The previous high was set in 2018-19 of 831.
- However, it did not accumulate to the most made 3s in school history, though, with it being the second most ever made with 315, which led the ACC.

BENCH MOB

- The Hokies' bench scored 30 points in three straight ACC games (Miami, Duke, UVA), which is something that had happened only twice in the ACC era ('04). They had an ACC-high 36 points vs. UVA on Feb. 26, 2019.
- The other occasion took place in 2015 during a four-game stretch (UVA, Pitt, WF, 'Cuse).
- Some of that bench will be expected to take on a larger this season, with potentially starting.

TEAM GAME-BY-GAME

-		_						i				_	_					_	_	_
Opponent	Date	Score		FG-FGA		3FG-FGA	PCT	FT-FTA	PCT	OFF		TOT	AVG		Α	то	BLK		PTS	AVG
at Clemson	11/05/2019	67-60	W	22-57	.386	9-27	.333	14-20	.700	9	35	44	44.0	15	11	13	1	4	67	67.0
Coppin St.	11/08/2019	74-42	W	27-61	.443	11-33	.333	9-12	.750	5	44	49	46.5	13	17	15	5	7	74	70.5
USC Upstate	11/13/2019	80-57	W	31-58	.534	13-27	.481	5-7	.714	6	25	31	41.3	11	19	8	6	6	80	73.7
Lehigh	11/16/2019	79-53	W	31-65	.477	14-37	.378	3-4	.750	12	24	36	40.0	8	19	10	4	8	79	75.0
Delaware St.	11/20/2019	100-64	W	35-62	.565	21-37	.568	9-14	.643	9	32	41	40.2	13	29	11	3	4	100	80.0
vs Michigan St.	11/25/2019	71-66	W	23-52	.442	10-21	.476	15-22	.682	8	19	27	38.0	16	16	9	6	8	71	78.5
vs Dayton	11/26/2019	62-89	L	22-51	.431	8-21	.381	10-18	.556	4	17	21	35.6	19	13	10	3	7	62	76.1
vs BYU	11/27/2019	77-90	L	31-58	.534	11-22	.500	4-7	.571	4	24	28	34.6	13	14	8	2	1	77	76.3
Duke	12/06/2019	63-77	L	27-56	.482	5-20	.250	4-6	.667	7	24	31	34.2	6	12	14	2	2	63	74.8
Chattanooga	12/11/2019	63-58	W	23-59	.390	6-21	.286	11-14	.786	13	23	36	34.4	10	12	7	2	5	63	73.6
Gardner-Webb	12/15/2019	73-46	W	25-57	.439	13-32	.406	10-15	.667	6	36	42	35.1	14	15	9	0	7	73	73.5
VMI	12/21/2019	64-55	W	21-61	.344	7-26	.269	15-24	.625	13	22	35	35.1	8	14	7	3	9	64	72.8
UMES	12/29/2019	92-37	W	32-72	.444	12-31	.387	16-19	.842	19	34	53	36.5	9	20	2	4	7	92	74.2
at Virginia	01/04/2020	39-65	L	13-48	.271	4-25	.160	9-11	.818	5	20	25	35.6	12	6	13	0	7	39	71.7
at Syracuse	01/07/2020	67-63	W	21-50	.420	10-36	.278	15-21	.714	8	25	33	35.5	18	20	11	0	6	67	71.4
NC State	01/11/2020	72-58	W	22-59	.373	9-22	.409	19-21	.905	7	34	41	35.8	14	13	8	3	6	72	71.4
at Wake Forest	01/14/2020	80-70	W	27-55	.491	9-25	.360	17-29	.586	5	27	32	35.6	24	13	9	4	11	80	71.9
Syracuse	01/18/2020	69-71	L	25-59	.424	15-37	.405	4-8	.500	7	26	33	35.4	14	22	7	1	1	69	71.8
North Carolina	01/22/2020	79-77	Wot2	24-65	.369	14-37	.378	17-21	.810	8	31	39	35.6	17	16	9	3	4	79	72.2
at Boston College	01/25/2020	56-61	L	22-55	.400	7-21	.333	5-10	.500	8	26	34	35.6	19	11	14	2	8	56	71.4
at Miami (FL)	01/28/2020	61-71	L	24-59	.407	8-22	.364	5-9	.556	7	24	31	35.3	19	14	12	5	11	61	70.9
Florida St.	02/01/2020	63-74	L	25-58	.431	7-30	.233	6-6	1.000	6	24	30	35.1	12	12	10	2	4	63	70.5
at Georgia Tech	02/04/2020	57-76	L	21-55	.382	4-23	.174	11-18	.611	8	22	30	34.9	17	12	10	3	4	57	69.9
Boston College	02/08/2020	73-77	Lot	29-66	.439	8-26	.308	7-11	.636	8	25	33	34.8	21	11	10	2	5	73	70.0
Pittsburgh	02/15/2020	67-57	W	25-57	.439	12-32	.375	5-6	.833	6	29	35	34.8	13	21	10	4	6	67	69.9
Miami (FL)	02/19/2020	95-102	Lot3	31-86	.360	9-30	.300	24-28	.857	13	32	45	35.2	23	11	8	8	6	95	70.9
at Duke	02/22/2020	64-88	L	25-67	.373	8-24	.333	6-7	.857	5	26	31	35.0	21	13	8	3	5	64	70.6
Virginia	02/26/2020	53-56	L	19-51	.373	9-27	.333	6-7	.857	4	19	23	34.6	10	10	7	5	4	53	70.0
at Louisville	03/01/2020	52-68	L	19-50	.380	10-30	.333	4-6	.667	4	22	26	34.3	16	12	16	1	7	52	69.4
Clemson	03/04/2020	70-58	W	26-48	.542	12-26	.462	6-11	.545	2	32	34	34.3	16	17	16	1	8	70	69.4
at Notre Dame	03/07/2020	56-64	L	21-58	.362	10-32	.313	4-6	.667	3	24	27	34.1	14	12	9	2	9	56	69.0
vs North Carolina	03/10/2020	56-78	L	18-62	.290	10-36	.278	10-11	.909	11	19	30	33.9	17	11	7	5	6	56	68.6
Total		2194		787-1877	.419	315-896	.352	305-429	.711	240	846	1086	33.9	472	468	317	95	193	2194	68.6
Opponents		2128		771-1852	.416	254-788	.322	332-484	.686	289	901	1190	37.2	447	411	382	102	132	2128	66.5

Virginia Tech Averages

Games Played	Points/ game	FG Pct	3FG Pct	FT Pct	Rebounds/ game	Assists/ game	Turnovers/ game	Assist/Turnover ratio	Steals/ game	Blocks/ game
32	68.6	41.9	35.2	71.1	33.9	14.6	9.9	1.5	6.0	3.0



General Notes Game 1 - Radford

GOOD THINGS COME TO AN END

- After guard Nahiem Alleyne did not knock down one from 3-point land versus Virginia Feb. 26, 2019, it snapped his 13-game streak of making at least one.
- Before the matchup with the Cavaliers, that was the longest active streak in the ACC. It would go on to finish tied for the fifth-longest in the league.
- Of those streaky shooters last year, only two return in Alleyne and Syracuse's Boeheim.

LET IT GO

• Tech went 14-2 last year when holding a lead with five minutes to go. The two losses came at Boston College on Jan. 25 and Feb. 19 vs. Miami.

LAST TIME UPDATE

- The last time section of the notes took a dent after the triple-overtime thriller versus Miami (Fla.) that got over at 11:46 p.m.
- The Hokies scored 90-plus points for the second time in 2019-20 and first since their 55-point win over Maryland Eastern Shore on Dec. 29, 92-37.
- On the other end of the spectrum, Tech gave up over 100 points for the first time since Jan. 21, 2019 at North Carolina, a 103-82 loss. Fourty-two games had passed in between that time frame.

DISHIN' THE ROCK

- The Hokies went 4-1 last year when racking up more than 20 assists as a team in a game.
- Of the five, two of those came against Syracuse, which, likely, was due to the Orange's 2-3 zone.
- The Highlanders are expected to play a little bit of 2-3 zone on Wednesday, so look for Tech to potentially hit its stride when Radford does so.

OVERTIME HISTORY LESSON

- When the Hokies played in their first overtime game in 2019-20, it had been a while since they last played some 'free basketball.'
- The extra session vs. UNC on Jan. 22 marked the first time Tech played OT since the 2019 ACC Tournament against Florida State, a 65-63 heartbreaking loss.
- When the Tar Heels and Hokies went into double overtime, it marked the first time since 2017 versus Virginia, an 80-78 win, that it went into two OTs.
- Tech two weeks later played in overtime with Boston College and fell at home.
- Then against Miami (Fla.), the Hokies went into triple overtime for the first time since 1983, a four-point loss at West Virginia, 90-86.
- It was Tech's fourth triple overtime (it has never been to four or more), tying its longest game ever. In real time, the game went 2 hours & 41 minutes.
- The contest was the longest game ever at Cassell, as the other three 3OT games were not at home.

OPPONENT GAME-BY-GAME

				Total		3-Point	ers	Free th	rows		Reb	ounds								
Opponent	Date	Score		FG-FGA	PCT	3FG-FGA	PCT	FT-FTA	PCT	OFF	DEF	TOT	AVG	PF	Α	то	BLK	STL	PTS	AVG
at Clemson	11/05/2019	67-60	W	22-64	.344	7-29	.241	9-15	.600	8	28	36	36.0	16	9	8	2	4	60	60.0
Coppin St.	11/08/2019	74-42	W	14-71	.197	6-39	.154	8-11	.727	15	30	45	40.5	14	6	16	1	8	42	51.0
USC Upstate	11/13/2019	80-57	W	20-53	.377	3-25	.120	14-18	.778	10	23	33	38.0	10	8	13	2	3	57	53.0
Lehigh	11/16/2019	79-53	W	21-53	.396	7-22	.318	4-5	.800	8	20	28	35.5	9	14	19	1	5	53	53.0
Delaware St.	11/20/2019	100-64	W	26-62	.419	9-27	.333	3-7	.429	7	19	26	33.6	12	15	12	1	5	64	55.2
vs Michigan St.	11/25/2019	71-66	W	24-59	.407	8-23	.348	10-14	.714	17	26	43	35.2	20	13	16	2	3	66	57.0
vs Dayton	11/26/2019	62-89	L	35-55	.636	11-24	.458	8-14	.571	8	30	38	35.6	21	22	14	1	2	89	61.6
vs BYU	11/27/2019	77-90	L	32-59	.542	17-34	.500	9-11	.818	4	25	29	34.8	16	22	6	2	3	90	65.1
Duke	12/06/2019	63-77	L	30-63	.476	7-26	.269	10-10	1.000	8	24	32	34.4	11	14	7	4	8	77	66.4
Chattanooga	12/11/2019	63-58	W	22-53	.415	9-27	.333	5-10	.500	9	24	33	34.3	14	12	10	2	1	58	65.6
Gardner-Webb	12/15/2019	73-46	W	16-55	.291	7-28	.250	7-16	.438	7	27	34	34.3	12	12	11	4	3	46	63.8
VMI	12/21/2019	64-55	W	21-51	.412	13-30	.433	0-0	.000	8	31	39	34.7	19	13	23	4	4	55	63.1
UMES	12/29/2019	92-37	W	14-59	.237	7-26	.269	2-5	.400	12	22	34	34.6	13	10	14	7	1	37	61.1
at Virginia	01/04/2020	39-65	L	25-54	.463	7-21	.333	8-10	.800	6	32	38	34.9	11	14	11	2	6	65	61.4
at Syracuse	01/07/2020	67-63	W	23-53	.434	6-17	.353	11-17	.647	9	25	34	34.8	17	6	9	1	6	63	61.5
NC State	01/11/2020	72-58	W	22-69	.319	6-30	.200	8-12	.667	13	30	43	35.3	16	15	9	5	4	58	61.3
at Wake Forest	01/14/2020	80-70	W	23-55	.418	7-20	.350	17-23	.739	8	29	37	35.4	27	10	18	3	1	70	61.8
Syracuse	01/18/2020	69-71	L	29-60	.483	6-24	.250	7-10	.700	5	30	35	35.4	14	10	4	2	6	71	62.3
North Carolina	01/22/2020	79-77	Wot2	28-64	.438	7-22	.318	14-20	.700	6	37	43	35.8	15	17	13	2	1	77	63.1
at Boston College	01/25/2020	56-61	L	21-48	.438	8-20	.400	11-27	.407	7	29	36	35.8	11	11	11	4	8	61	63.0
at Miami (FL)	01/28/2020	61-71	L	26-53	.491	6-15	.400	13-16	.813	6	30	36	35.8	12	10	16	4	5	71	63.3
Florida St.	02/01/2020	63-74	L	28-57	.491	10-22	.455	8-11	.727	6	27	33	35.7	8	16	9	5	4	74	63.8
at Georgia Tech	02/04/2020	57-76	L	29-55	.527	8-18	.444	10-21	.476	8	29	37	35.7	18	15	10	3	4	76	64.3
Boston College	02/08/2020	73-77	Lot	23-53	.434	11-29	.379	20-26	.769	6	26	32	35.6	14	17	13	6	3	77	64.9
Pittsburgh	02/15/2020	67-57	W	21-60	.350	5-21	.238	10-18	.556	12	25	37	35.6	12	11	9	4	5	57	64.6
Miami (FL)	02/19/2020	95-102	Lot3	33-79	.418	7-28	.250	29-32	.906	15	40	55	36.4	19	10	13	8	2	102	66.0
at Duke	02/22/2020	64-88	L	27-62	.435	11-26	.423	23-31	.742	14	35	49	36.9	13	14	9	9	4	88	66.8
Virginia	02/26/2020	53-56	L	21-49	.429	6-21	.286	8-10	.800	7	27	34	36.8	12	14	11	5	2	56	66.4
at Louisville	03/01/2020	52-68	L	26-57	.456	6-20	.300	10-15	.667	11	29	40	36.9	9	12	12	0	7	68	66.5
Clemson	03/04/2020	70-58	W	20-57	.351	9-35	.257	9-13	.692	7	25	32	36.7	15	11	12	2	5	58	66.2
at Notre Dame	03/07/2020	56-64	L	23-54	.426	10-26	.385	8-11	.727	9	35	44	36.9	6	14	16	1	6	64	66.1
vs North Carolina	03/10/2020	56-78	L	26-56	.464	7-13	.538	19-25	.760	13	32	45	37.2	11	14	8	3	3	78	66.5
Total		2128		771-1852	.416	254-788	.322	332-484	.686	289	901	1190	37.2	447	411	382	102	132	2128	66.5
Virginia Tech		2194		787-1877	.419	315-896	.352	305-429	.711	240	846	1086	33.9	472	468	317	95	193	2194	68.6

Opponents Averages

Games Played	Points/ game	FG Pct	3FG Pct	FT Pct	Rebounds/ game	Assists/ game	Turnovers/ game	Assist/Turnover ratio	Steals/ game	Blocks/ game
32	66.5	41.6	32.2	68.6	37.2	12.8	11.9	1.1	4.1	3.2

ON THE GLASS

- The Hokies went a solid 8-1 when outrebounding their opponents on the glass last season.
- With more added depth down low, expect those nine instances last year to increase, with the addition of Keve Aluma (6-9, Wofford), Justyn Mutts (6-7, Delaware) and Cordell Pemsl (6-9, lowa) making their presence felt on the boards.

PRETTY RARE

- Tech, which averaged 68.8 points per game last year, went 11-3 when it scored 70 or more.
- The Hokies scored 70-plus versus Boston College and lost on Feb. 8, marking their first time doing so since Nov. 27 when they took on BYU at the Maui Jim Maui Invitational in a 90-77 setback.
- Then when they scored 95 against Miami (Fla.) in a triple-overtime thriller, it marked their third loss in that fashion.

CHECKING IN ON NET LAST YEAR

- The NET rankings came out on Monday, Dec. 16, 2019, and the Hokies were at No. 62. Tech went 3-7 against quadrant I teams last year and went 4-9 the year before that.
- Tech's best win of the season came against then-No. 3/3 Michigan State, which finished seventh in NFT.
- · Tech finished the season ranked No. 92.
- In 2018-19, the Hokies, after making a run to the Sweet 16, finished in the final NET rankings at 12th.
- Ironically, Wofford, which was coached by Mike Young at the time, came in two spots below at No. 14.

WELL DONE, NAW

- Former Hokie and New Orleans Pelican Nickeil Alexander-Walker was named to TeamWorld in the 2020 NBA Rising Stars Game last year, which he played on Valentine's Day in Chicago.
- Alexander-Walker tallied six points, two rebounds, four assists one block and a steal in 20 minutes off the bench.
- Team USA won 151-131 in front of over 20,000.

GET IT GOING FROM DOWNTOWN

- Tech was one of the better shooting teams from beyond the arc in the country last season and a big reason why is because it had multiple guys that can stroke it.
- Tech ranked 13th nationally in 3-point field goals made per game with 9.8 and was one of only four schools in a high-major conference to average 9.8 or more makes a game.

Team	3FG	3PG	G
Alabama	334	10.8	31
Marquette	301	10.0	30
Villanova	307	9.9	31
Virginia Tech	315	9.8	32

BENCH MADE STRIDES

- After Tech's bench was essentially non-existent vs. Chattanooga on Dec. 11 (season-low 5 points), it woke up and ripped off three straight games of scoring 30 or more points on Dec. 15, 21 & 29.
- During that stretch, the Hokies' reserves averaged 40.3 points per game after scoring a combined 121 points, including tying a seasonhigh 49 vs. UMES.
- Tech's bench was made up of four players, with three of the four being freshmen.
- In ACC play, the Hokies' bench averaged 21.7 points per game during the 20-game stretch, with an ACC-high of 36 points at versus [RV/RV] Virginia on Feb. 26.
- With much added depth and potentially rotating 10 players a game, watch out for Tech's bench to be a strong suit once again in 2020-21.

DISHIN' IT OUT

- Tech's Wabissa Bede showed his flashes of being one of the better point guards in the land, racking up seven games of owning eight or more assists last season.
- The mark made him one of only 14 high-major players to do so, and was one of only two in the ACC. He tied for 23rd nationally among all players.

Player	8+ AST G
Zavier Simpson (Michigan)	15
Charlie Moore (DePaul)	10
Kendric Davis (SMU)	10
Markell Johnson (NC State)	10
Ashton Hagans (Kentucky)	9
Cam Mack (Nebraska)	9
Wabissa Bede (Virginia Tech)	7
Marcus Carr (Minnesota)	7
Nico Mannion (Arizona)	7
Cassius Winston (Michigan St.)	7
Tyrese Haliburton (Iowa State)	7
Tre Jones (Duke)	7
TJ Haws (BYU)	7
Andrew Nembhard (Florida)	7

COMEBACK KIDS

- Though it was tough on the fans, with all the ups and downs that come with digging yourself out of a hole, the Hokies found a way to do so, facing double-digit deficits in three ACC games and completing the comeback last season.
- The Hokies came back from a 12-point deficit vs. North Carolina. And then previously doubledigit deficits two games in a row (at 'Cuse, vs. NC State), marking the first time doing so since 2017.
- Tech trailed 10-0 to start NC State, then ripped off a 13-0 run to take a lead it would not relent.
- Earlier in the week at Syracuse, the 11-point deficit was Tech's largest comeback of the season and marked its biggest comeback since Nov. 18, 2018 versus then-No. 23 Purdue (12 points).
- The last time Tech had consecutive games of trailing by 10 or more and coming back to win was on Feb. 12, 2017 versus Virginia (14 points) and Feb. 14, 2017 against Pitt (13).

NBA & G-LEAGUE

NAW'S FIRST SEASON

- Nickeil Alexander-Walker has left his mark on Virginia Tech and is working on making a name for himself at the next level with the New Orleans Pelicans.
- A first-round draft pick last summer, the Toronto native played in 47 games for the Pels in the 2019-20 NBA season. On Feb. 26, he was moved down to the Erie Bayhawks, then came back up when the bubble in Orlando started.
- He scored a career-high 27 points against the Miami Heat on Saturday, Nov. 16. He followed it up the next game on Sunday, Nov. 17 with 19 points, five rebounds and four assists versus the Warriors.
- The guard had a big summer with the team, starring on its NBA Summer League squad with having numerous 20-point performances in Las Vegas.



 Season
 G
 P
 R
 A
 B
 S
 FG%
 M

 2019-20
 47
 5.7
 1.8
 1.9
 0.2
 0.4
 36.8
 12.6

HANGIN' IN

- It was a little bit of a whirlwind for Tech alums Nickeil Alexander-Walker, Justin Robinson and Ahmed Hill last year, with all three going up and down and all around on their quest to solidifying a roster spot in the NBA.
- Robinson, who signed as an undrafted free agent after the NBA Draft concluded with the Washington Wizards, was waived on Jan. 4.
- Hill signed with the Hornets this summer on a two-way deal, but was released in early November. However, he landed nicely on his feet, with now playing on the NAZ Suns, the G-League affiliate of the Phoenix Suns.
- Justin Bibbs, who plays for the Boston Celtics' affiliate (Maine Red Claws), hit a game-winner on Jan. 19, 2019, finishing with 15 points and six assists.



General Notes Game 1 - Radford

GAME-BY-GAME HIGHS

Oursenant	D-4-	Dainta	Dala accorde	0	Charle	Dia da
Opponent (W. 67.60)	Date	Points	Rebounds	Assists	Steals	Blocks
Clemson (W, 67-60)	Nov. 5	30 - Landers Nolley II	8 - Wabissa Bede	6 - Wabissa Bede	2 - Landers Nolley II	1 - Wabissa Bede
Coppin State (W, 74-42)	Nov. 8	18 - Nahiem Alleyne	9 - Wabissa Bede	10 - Wabissa Bede	2 - Wabissa Bede	2 - Tyrece Radford
USC Upstate (W, 80-57)	Nov. 13	23 - Landers Nolley II	6 - Landers Nolley II	8 - Wabissa Bede	2 - (2 players)	2 - John Ojiako
Lehigh (W, 79-53)	Nov. 16	27 - Landers Nolley II	11 - Tyrece Radford	6 - Wabissa Bede	3 - Wabissa Bede	1 - (4 players)
Delaware State (W, 100-64)	Nov. 20	20 - Nahiem Alleyne	8 - Tyrece Radford	10 - Wabissa Bede	1 - (4 players)	2 - Nahiem Alleyne
No. 3/3 Michigan St. (W, 71-66)	Nov. 25	22 - Landers Nolley II	7 - P.J. Horne	5 - (2 players)	3 - Landers Nolley II	2 - Landers Nolley II
Dayton (L, 89-62)	Nov. 26	15- Landers Nolley II	6 - Landers Nolley II	6 - Wabissa Bede	3 - Wabissa Bede	2 - P.J. Horne
BYU (L, 90-77)	Nov. 27	22 - Landers Nolley II	7 - Landers Nolley II	7 - Wabissa Bede	1 - Landers Nolley II	1 - (2 players)
No. 10/8 Duke (L, 77-63)	Dec. 6	15 - P.J. Horne	8 - Landers Nolley II	5 - Wabissa Bede	1 - (2 players)	2 - P.J. Horne
Chattanooga (W, 63-58)	Dec. 11	22 - Nahiem Alleyne	8 - Wabissa Bede	7 - Wabissa Bede	2 - (2 players)	1 - (2 players)
Gardner-Webb (W, 73-46)	Dec. 15	18 - Landers Nolley II	10 - Tyrece Radford	5 - Wabissa Bede	3 - Hunter Cattoor	None
VMI (W, 64-55)	Dec. 21	14 - Hunter Cattoor	10 - Tyrece Radford	4 - Tyrece Radford	2 - (3 players)	2 - John Ojiako
UMES (W, 92-37)	Dec. 29	18 - Landers Nolley II	10 - Landers Nolley II	6 - Wabissa Bede	2 - Tyrece Radford	3 - John Ojiako
No. 19/19 Virginia (L, 65-39)	Jan. 4	18 Landers Nolley II	5 - (2 players)	2 - (2 players)	2 - (3 players)	None
Syracuse (W, 67-63)	Jan. 7	19 - Jalen Cone	9 - Tyrece Radford	8 - Wabissa Bede	2 - Wabissa Bede	None
NC State (W, 72-58)	Jan. 11	29 - Landers Nolley II	9 - Tyrece Radford	7 - Wabissa Bede	2 - Wabissa Bede	2 - Tyrece Radford
Wake Forest (W, 80-70)	Jan. 14	21 - 2 players	13 - Tyrece Radford	9 - Wabissa Bede	4 - Tyrece Radford	2 - 2 players
Syracuse (L, 71-69)	Jan. 18	17 - Jalen Cone	6 - 2 players	7 - Landers Nolley II	1 - P.J. Horne	1 - Landers Nolley II
North Carolina (W, 79-77, 2OT)	Jan. 22	22 - Landers Nolley II	7 - 2 players	8 - Wabissa Bede	2 - Wabissa Bede	1 - 3 players
Boston College (L, 61-56)	Jan. 25	15 - Landers Nolley II	9 - Tyrece Radford	5 - Wabissa Bede	4 - Wabissa Bede	1 - 2 players
Miami (Fla.) (L, 71-61)	Jan. 28	24 - Tyrece Radford	8 - Tyrece Radford	8 - Wabissa Bede	3 - Tyrece Radford	2 - 2 players
No. 5/6 Florida State (L, 74-63)	Feb. 1	18 - Tyrece Radford	7 - Landers Nolley II	6 - Wabissa Bede	2 - Hunter Cattoor	2 - P.J. Horne
Georgia Tech (L, 76-57)	Feb. 4	12 - Tyrece Radford	7 - Landers Nolley II	3 - Hunter Cattoor	4 - Isaiah Wilkins	2 - Wabissa Bede
Boston College (L, 77-73 OT)	Feb. 8	29 - Landers Nolley II	11 - Landers Nolley II	4 - Tyrece Radford	2 - (2 players)	1 - (2 players)
Pitt (W, 67-57)	Feb. 15	18 - P.J. Horne	12 - Landers Nolley II	6 - Landers Nolley II	2 - Landers Nolley II	1 - (4 players)
Miami (Fla.) (L, 102-95 3OT)	Feb. 19	26 - Tyrece Radford	11 - Landers Nolley II	6 - Wabissa Bede	3 - Tyrece Radford	5 - John Ojiako
No. 6/6 Duke (L, 88-64)	Feb. 22	16 - Tyrece Radford	9 - Tyrece Radford	5 - Isaiah Wilkins	3 - Ísaiah Wilkins	1 - (3 players)
[RV/RV] Virginia (L, 56-53)	Feb. 26	13 - Landers Nolley II	5 - Landers Nolley II	2 - Wabissa Bede	1 - (4 players)	1 - (5 players)
No. 11/10 Louisville (L, 68-52)	March 1	15 - Jalen Cone	9 - Tyrece Radford	4 - Wabissa Bede	2 - (2 players)	1 - P.J. Horne
Clemson (W, 70-58)	March 4	17 - P.J. Horne	8 - Landers Nolley II	5 - Wabissa Bede	5 - P.J. Horne	1 - Wabissa Bede
Notre Dame (L, 64-56)	March 7	14 - P.J. Horne	7 - (2 players)	5 - Wabissa Bede	3 - Hunter Cattoor	1 - (2 players)
North Carolina (L, 78-56)	March 10	14 - Hunter Cattoor	7 - John Ojiako	5 - Wabissa Bede	1 - (6 players)	2 - (2 players)
, ,					(-1)	() -)/

MEDIA GAMEDAY PROCEDURES

<u>Parking</u>

Media members who have been approved to come to Cassell Coliseum and work on gamedays will have their names placed on an approved parking list for Lot 1, which is across from Cassell off of Washington Street and Beamer Way.

Health and Safety Protocols

Temperature checks will be administered at the west entrance of Cassell Coliseum (which is across the main parking lot – Lot 1) and individuals must affirm that they do not feel ill or have been in contact with an individual who has the COVID-19 virus.

A mask must be worn at all times on the arena grounds and in the press area. Media representatives must bring their own mask that fully covers their nose and mouth, plus any other personal protective equipment they wish to use.

All media will be required to enter Cassell Coliseum through the west entrance.

Credentials

Outside media and one pool videographer and photographer are currently permitted at Cassell Coliseum in a limited capacity.

There will be no season credentials for the 2020-21 season, with single-game credentials made available on-site and will not be mailed.

Media, after getting their temperature checked outside of Cassell at the west entrance and it being a successful screening, will receive their credential and may enter the arena. Please bring your own lanyard. The media entrance/credential pickup area will open 90 minutes prior to tipoff.

Refreshments/Food

Upon entering the facility, media will proceed to the section 18 concession stand. A box meal and drink will be distributed pregame.

Seating

Individuals must sit in their assigned seat at the location of their place card on press row. Seats will be properly distanced. To the greatest extent possible, everyone must adhere to physical distancing guidelines while moving within the press area and must wear a mask at all times – this is non-negotiable, and failure to adhere will result in your ejection from the press area.

Media Room

Please note, the media workroom will not be available for use this season. All work pregame and postgame must be done at the media member's assigned seat on press row. Please plan for very limited media services on press row. Each individual will receive a flip card and game notes for both teams at their seat location. Paper copies of stats will not be distributed during or after the game.

ACC Video Portal

The pool videographer, which will rotate between WDBJ, WSLS and WFXR, will provide video highlights postgame to the ACC's media portal. Media must follow the ACC's guidelines for use of highlights.

ACC Pool Photography

The ACC will operate a Box account for sharing pool photography from each game. Matt Gentry of the Roanoke Times, like Tech football home games, will upload and share photos that media will be able to use.

Court Enclosure Access

Aside from the pool photographer and videographer, approved university staff and the televising network approved personnel, no other media representatives are permitted within the court enclosure. This includes all times, including pregame, halftime and postgame, as well as during the competition.

Wi-Fi

For the pool photographer and videographer that may be shooting on the court, please use the network called 'Courtside' (password is VTCourtside2016!!). And for the media up in press row, please use the network called 'Pressrow' (password is VTAthletics2019!).

Postgame Interviews

All postgame interviews will be conducted through Zoom, with no in-person interviews taking place. Select student-athletes (go first) and head coach Mike Young (second) will be available roughly 10 minutes after the game for both home and away events.

Links for the video conference will be provided to media ahead of time. The visiting team postgame press conference Zoom link will be distributed to media ahead of time as well.

Please utilize headphones to listen to the postgame media sessions to eliminate background noise. Tech athletics will be sure to have no music played in Cassell during the postgame interviews.



DOUBLE FIGURES SCORING Tyrece Radford 13 Nahiem Alleyne 12 Jalen Cone 12 **Hunter Cattoor** 10 Wabissa Bede 3 1 John Ojiako **20-POINT GAMES** Tyrece Radford 3 Nahiem Alleyne 2 Jalen Cone 1 SCORING LEADER Tyrece Radford 5 Nahiem Alleyne 4 Jalen Cone 2 **Hunter Cattoor** 2 **REBOUNDING LEADER** Tyrece Radford 12 Wabissa Bede 3 Jalen Cone 1 John Ojiako 1 ASSIST LEADER Wabissa Bede 26 Tyrece Radford 2 **Hunter Cattoor** 11 **BLOCK LEADER** John Oiiako 9 Wabissa Bede 8 Tyrece Radford 5 Nahiem Alleyne 4 **Hunter Cattoor** 1 Jalen Cone 1 **STEAL LEADER** Wabissa Bede 11 Tyrece Radford 10 **Hunter Cattoor** 9 Nahiem Alleyne 3 Jalen Cone 2 John Ojiako 1 **30-PLUS MINUTES** Wabissa Bede 15 Tyrece Radford 12 Nahiem Alleyne 10 Jalen Cone 3 **Hunter Cattoor** 2

2019-20 SUPERLATIVES

FLOOR GENERALS

- Tech's Wabissa Bede was one of the best point guards in the nation in sharing the rock and limiting his miscues last year, boasting the sixthbest assist-turnover ratio nationally with a 3.31 mark.
- · All six players return this year.

Player	Α	то	G	A/T R
Connor McCaffrey (Iowa)	124	27	31	4.59
Grayson Murphy (Belmont)	203	55	33	3.69
Alex Hunter (Furman)	117	33	32	3.55
Pierre Crockrell II (Pacific)	109	32	33	3.41
Mitch Ballock (Creighton)	95	28	31	3.39
Wabissa Bede (Virginia Tech)	177	53	32	3.34

EFFICIENT AS THEY GET

• If you throw minimums out the window (at least 20% of possessions used, eg.), Tyrece Radford ranked No. 17 in the country in offensive efficiency rating last year with a 126.1 clip, according to KenPom. He finished shooting a team-high 60.4 percent on the year.

SOMETHING CLICKED

- When Jalen Cone subbed in at the Dome Jan.
 7, 2020, he caught fire and hasn't slowed down since.
- Cone went on to score a career-high 19 points on 5-of-7 shooting, with two four-point plays.
- Before he went scoreless at Miami (Fla.), he averaged 13.7 points and shot 50.0 percent over those six games, way up from his season total of 8.1 points a game and 46.4 % from the field. He scored in double figures in five of the six games.
- So what clicked? Cone said in his postgame interview on ACC Network at Syracuse that he stayed patient and his confidence grew with each shot after preparing for moments like that.

THE FIRST

- Since the Hokies joined in the ACC in 2004, Mike Young became the first Tech coach to win two of his first three road games last year.
- Young earned wins on the road at Clemson on Nov. 5 in the season opener and at Syracuse Jan.
 7.

Coach	W	L
Mike Young (2019-20)	at CLEM, at 'Cuse	at UVA
Buzz Williams (2014-15)		at FSU, at UofL, at UNC
James Johnson (2012-13)	at Miami (Fla.)	at ND, at UVA
Seth Greenberg (2004-05)	at GT	at Duke, at FSU

FRESHMEN LEADING THE CHARGE

- Tech has had its freshmen carry the load last year, with the Hokies finishing ranked fourth nationally in highest percentage of minutes played by freshmen (63.9%) and second among high-majors (Memphis).
- The Hokies also ranked second nationally in percentage of points scored by freshmen (74.8%), which was first among high-majors.
- With majority of those freshmen back, now as sophomores, expect big things from the sophomore class this season.

ONE OF THE BEST IN 2019

- Tech coach Mike Young fielded one of the better records in the 2019 calendar year, sitting tied for second in Division I versus Division I games.
- Young racked up 20 wins at Wofford, getting 16 in conference play, three in the SoCon tourney and one in the NCAA Tournament, while 10 Ws at Tech.

Coach	Team(s)	R	WP
Mark Few	Gonzaga	33-3	.917
Mike Young	VT/Wofford	30-4	.882
Ritchie McKay	Liberty	30-4	.882
Tony Bennett	Virginia	33-5	.868
Mike Krzyzewski	Duke	32-6	.842

VERY FEW MISCUES

- Over the last 11 seasons in Division I, there have been 85 games when a team commits two or less turnovers, including Tech's game against Maryland Eastern Shore last year. It only happened nine times that season.
- Tech played 35 minutes of turnover-free basketball before it coughed up its first miscue, as it was on pace to be just the second team in the last decade to complete a game with zero TOs (Wisconsin, 2015 vs. lowa).
- A staple of Mike Young's system, Tech finished second in the ACC last year in turnovers per game with 9.9, trailing Notre Dame (9.8).

FRESHIES BEYOND THE ARC

- Since 1992, according to Sports-Reference, Tech became the only team to have four freshmen make at least 49 triples in a single season last year.
- Of the mighty four, three return with Landers Nolley II transferred to Memphis this past offseason.
- As said on page one, those three, now sophomores, are in the top 12 of the ACC coming back this year of made 3s.

Player	Team	Year	3s
Landers Nolley	Virginia Tech	r-Fr.	68
Jalen Cone	Virginia Tech	Fr.	64
Hunter Cattoor	Virginia Tech	Fr.	51
Nahiem Alleyne	Virginia Tech	Fr.	49

RECAPPIN' THE MSU WIN

- The win over then-No. 3/3 Michigan State in Maui last year marked coach Mike Young's first ranked win at Tech, his first win over coach Tom Izzo and the Hokies' first-ever victory over Michigan State.
- It was Tech's second straight win over a ranked Big Ten team, ironically, following its win over then-No. 23/22 Purdue last season at the Charleston Classic in the title game.
- Marked Tech's second straight game of coming up with a win against the AP's No. 3 team, which it hadn't done since 1962 (Kentucky) and '64 (Vandy).
- First win over a top-10 team during a nonconference game since Dec. 3, 1983 vs. No.
 7 NC State and its first over a top-five team since Dec. 12, 1964 vs. No. 3 Vanderbilt.



General Notes Game 1 - Radford

STREAKS...

Overall	Loss 3
Unranked teams anywhere	Loss 3
Ranked teams anywhere	Lost 5
Home	Won 1
Home ACC	Won 1
Home nonconference	Won 32
Home ranked teams	Lost 2
Home unranked teams	Won 1
Road	Lost 6
Road ACC	Lost 6
Road ranked teams	Lost 4
Road unranked teams	Lost 4
Neutral	Lost 4
Neural ranked teams	Won 1
Neutral unranked teams	Lost 4

CONSECUTIVE STARTS...

Wabissa Bede	38 games
Nahiem Alleyne	13 games
Tyrece Radford	13 games
Keve Aluma	8 games
Cartier Diarra	7 games

CONSECUTIVE GAMES WITH A 3...

Hunter Cattoor	4 games
Jalen Cone	2 games
Cartier Diarra	2 games

ACTIVE PROS... (according to Euro Basket)

Nickeil Alexander-	Walker	New Orleans Pelicans
Seth Allen		JuveCaserta
Jeff Allen	San Ca	rlos in Dominican Rep. TBS
C.J. Barksdale		Salou in Spanish EBA
Justin Bibbs		Maine Red Claws
Malcolm Delaney		FC Barcelona Lassa
Zabian Dowdell		Pistoia
Jarell Eddie	Universi	idad Catolica de Murcia CB
Erick Green		Real Betis
Shane Henry	Reales	LV in Dominican Rep. LNB
Ahmed Hill		Northern Arizona Suns
Will Johnston		Sydney City Comets
Robert Krabbenda	ım Rot	terdam in Dutch Eredivisie
Zach LeDay		Žalgiris Kaunas - Lithuania
Malik Mueller		Hamburg in German BBL
Ty Outlaw		Lavrio in Greek A1
Cadarian Raines		Beroe in Bulgarian NBL
Justin Robinson		Delaware Blue Coats
Joey van Zegeren		Castello
A.D. Vassallo		Astros in Mexican LNBP
Deron Washington	1	Trieste

ON THIS DATE... (Nov. 25)

Overall		10-2 (.833)
Conferen	ce Record	0-0 (.000)
Neutral		5-2 (.714)
Televised	Games	4-2 (.667)
Overtime	Games	0-0 (.000)
Streak		Won 2
Last	W, 71-65 vs. N	o. 3 Michigan St., 2019
Last Five		3-2

ACC REPPIN' WELL

- When the Hokies took down then-No. 3/3 Michigan State in Maui in 2019, they joined two other ACC teams that have taken down a top-10 foe, joining then-No. 4/4 Duke over then-No. 3/3 Kansas and then-[RV/RV] Florida State over then-No. 6/6 Florida.
- However, Tech was the only team of the three to not be in either (AP, Coaches) Top 25 poll or receiving votes, thus the biggest upset.

Team	Opponent	Score	Location
Virginia Tech	#3/3 MSU	71-66	Maui
#4/4 Duke	#3/3 Kansas	68-66	New York
[RV/RV] FSU	#6/6 Florida	63-51	Gainesville

ON COVER OF LETHAL WEAPON

- The Hokies started 5-0 in back-to-back seasons in 2018-19 and 2019-20, marking the first time Tech has done that since the falls of 1981 and 1982.
- The starts for those teams were 9-0 ('81) and 7-0 ('82), while Tech began 2018-19 5-0 before falling at Penn State in the ACC/B1G Challenge.
- Tech started last season 6-0 before losing to Dayton in the semifinals of the Maui invite.

565 AND COUNTING

- Tech has hit a 3-pointer in 565 straight games.
- Since the 3-point arc was added for the 1986-87 season, the Hokies have hit at least one 3 in all but three games.
- The last time Tech didn't record a 3-pointer in a game was at Providence on Feb. 1, 2003.

EIGHT-HUNDID

• In November of 2019, when the Hokies took down USC Upstate, it marked the 800th men's basketball contest in Cassell Coliseum.

RAINING 3s

- The Hokies were pretty good from downtown last season, hitting the most 3s in the ACC (315).
- On Nov. 20, 2019, they broke two records with their 21 triples against Delaware State.
- The school record, which stood at 18 against Central Connecticut State on Dec. 1, 2018, fell, while the ACC record of 20 set by Florida State against Maine on Dec. 8, 2007, was broken too.
- And, to top it off, Tech did its feat of 21 with a longer way to go, with the new 3-point line distance put into play last season.

Team	3FG	ATT	%	3 Line
Virginia Tech (2019-20)	21	37	56.8	22'11/4"
Florida State (2007-08)	20	35	57.1	19'9"
Virginia Tech (2018-19)	18	33	54.5	20'9"

LET'S KEEP IT GOING

- Tech hasn't lost a home nonconference game since Dec. 30, 2015 against West Virginia (88-63), owning a 32-game streak.
- The previous best was 23, which was set twice from 1980-84 and 2005-09. The current streak began on Nov. 11, 2016, against Maine.

CARRY THE LOAD

- When Tech had three players (Jalen Cone, Nahiem Alleyne, Isaiah Wilkins) hit five 3-pointers against Delaware State, it marked the first time that three players have hit at least four 3s in a game since Nov. 17, 2017, when Tech beat Washington 103-79 in Madison Square Garden.
- It also was the first time in at least a decade Tech had three players with five triples to their name.
- It marked the first time a high-major has had three players with five or more 3s in a game since March 4, 2019, when Virginia had Kyle Guy (8), De'Andre Hunter (5) and Ty Jerome (5) accomplished the feat against Syracuse.
- Wilkins has transferred to Wake Forest, but both Cone (64 3s) and Alleyne (49) return.

SHARING THE ROCK

- According to KenPom, a Virginia Tech alum by the way, Wabissa Bede was one of the best in the nation in assist rate (assists divided by FGs made by player's teammates while he is on the court.)
- He ranked 29th nationally and eighth among high-majors with a 34.9 assist rate.

SO, WHY DID THEY PLAYING WELL?

- If you look at how the Hokies played Mike Young's first season, one thing stood out very few turnovers.
- According to KenPom, Tech had a turnover percentage of 14.7, good for fifth nationally.
- Tech got a good amount of its points from the 3-point line, sitting No. 5 for averaging 42.8 percent of its points distribution from 3-land in 2019-20.

HOME IS WHERE THE HEART IS

- Mike Young grew up in Radford, Virginia, which is approximately 20 minutes away from Blacksburg, the home of the Hokies.
- Ironically enough, one of Young's first-ever college basketball games as a kid was a Virginia Tech game inside Cassell Coliseum, a place where Young now calls his home.

HE'S MORE THAN A POINT GUARD

- Known as a stocky guy, weighing 200 lbs and being called a fire hydrant by Jay Bilas, Wabissa Bede has been a force on the boards so far, as well as playing the distributor role, a role he played sparingly the last two years with the all-time assists leader, Justin Robinson, running the point.
- In his game against Coppin State in 2019, Bede almost did something that hasn't happened in three years, a double-double with just rebounds and assists, collecting 10 assists and nine rebounds. (Chris Clarke on Dec. 17, 2016, triple-double).
- And speaking of Robinson, the last time a player had 10 assists after Bede's night versus Coppin State was when Robinson tallied the single-game school record with 13 versus Central Connecticut State on Dec. 1, 2018. Bede dished out 10 again a few weeks later vs. Delaware State on Nov. 20.

TIME TO STEP UP

- The Hokies lost four letterwinners from a year ago, including their leading scorer in Landers Nolley II (15.5 ppg), who ended up at Memphis.
- Tech coach Mike Young welcomes nine newcomers, including three grad transfers who are poised to contribute right away.



POINTS, REBOUNDS & ASSISTS GAME-BY-GAME

Opponent	Date	Score		0	1	2	3	4	11	14	15	21	23	24
Opponent	Date	Score		CATTOOR,HU	WILKINS,IS	NOLLEY II,	BEDE,WABIS	ALLEYNE,NA	PALMER, BRE	HORNE,P.J.	CONE, JALEN	OJIAKO,JOH	RADFORD,TY	JOHNSON,BR
at Clem	11/05/2019	67-60	W	0-4-0	4-6-2	30-5-0	7-8-6	11-3-1	DNP	8-7-2	3-1-0	0-1-0	4-4-0	DNP
Coppin	11/08/2019	74-42	W	5-8-3	7-7-0	11-7-1	3-9-10	18-2-0	0-1-0	9-3-2	5-1-0	6-2-0	10-8-1	0-1-0
USCU	11/13/2019	80-57	W	9-0-1	2-4-2	23-6-3	7-2-8	9-2-4	DNP	9-4-0	11-1-0	4-3-0	6-4-1	DNP
Lehigh	11/16/2019	79-53	W	11-1-2	2-4-0	27-5-4	4-3-6	5-2-1	DNP	14-5-0	8-1-4	0-2-0	8-11-2	0-1-0
DSU	11/20/2019	100-64	W	8-6-4	15-6-7	10-1-3	5-5-10	20-4-1	DNP	7-2-1	17-1-1	9-7-0	9-8-2	0-0-0
vs MSU	11/25/2019	71-66	W	10-2-3	2-1-1	22-4-5	11-3-5	10-3-1	DNP	12-7-1	2-2-0	2-2-0	0-1-0	DNP
vs UD	11/26/2019	62-89	L	12-1-0	3-3-1	15-6-1	6-2-6	9-2-3	DNP	7-3-1	0-0-0	4-1-0	6-2-1	DNP
vs BYU	11/27/2019	77-90	L	3-4-0	3-1-0	22-7-1	11-4-7	12-3-4	DNP	13-4-1	2-0-0	2-2-0	9-2-1	DNP
Duke	12/06/2019	63-77	L	0-0-0	7-4-2	7-8-4	12-4-5	6-2-1	DNP	15-6-0	2-0-0	2-0-0	12-7-0	DNP
UTC	12/11/2019	63-58	W	DNP	0-1-1	19-6-3	7-8-7	22-5-0	DNP	2-5-0	3-1-0	2-1-0	8-7-1	DNP
GW	12/15/2019	73-46	W	11-1-2	13-2-3	18-9-3	8-1-5	0-2-1	DNP	3-5-0	6-1-1	4-9-0	10-10-0	0-1-0
VMI	12/21/2019	64-55	W	14-5-1	13-4-2	4-2-2	4-3-2	5-2-2	DNP	6-4-0	9-1-0	2-0-1	7-10-4	0-0-0
UMES	12/29/2019	92-37	W	17-4-1	4-4-2	18-10-3	0-3-6	5-1-2	2-3-0	7-5-0	11-4-1	15-8-0	13-2-5	0-2-0
at UVa	01/04/2020	39-65	L	4-1-1	3-0-1	18-5-2	0-4-2	2-2-0	DNP	4-5-0	0-1-0	0-1-0	8-3-0	DNP
at Syr	01/07/2020	67-63	W	3-0-3	3-3-1	13-5-4	2-3-8	6-3-1	DNP	12-2-0	19-1-1	2-2-0	7-9-2	DNP
NCSU	01/11/2020	72-58	W	5-4-2	0-3-0	29-7-1	2-2-7	5-4-2	DNP	3-6-0	10-1-0	0-1-0	18-9-1	DNP
at Wake	01/14/2020	80-70	W	0-1-0	0-2-1	21-3-2	6-3-9	10-2-0	DNP	7-5-0	15-0-0	0-2-0	21-13-1	0-1-0
Syr	01/18/2020	69-71	L	0-0-0	5-3-2	13-6-7	9-5-3	17-3-4	DNP	9-5-0	14-0-1	DNP	2-6-5	DNP
UNC	01/22/2020	79-77	Wot2	5-2-1	2-1-0	22-7-2	8-5-8	11-2-3	DNP	6-5-0	18-7-2	5-2-0	2-3-0	DNP
at BC	01/25/2020	56-61	L	3-3-2	3-2-0	15-2-2	9-5-5	10-3-0	DNP	3-6-1	6-0-1	0-2-0	7-9-0	DNP
at Miami	01/28/2020	61-71	L	6-4-1	3-1-1	14-5-2	1-2-8	7-2-0	DNP	6-4-1	0-2-0	0-1-0	24-8-1	DNP
FSU	02/01/2020	63-74	L	10-2-2	7-1-0	14-7-2	4-5-6	7-0-1	DNP	0-3-0	3-1-0	0-1-0	18-6-1	DNP
at GaTech	02/04/2020	57-76	L	2-2-3	7-3-1	10-7-2	3-1-2	5-2-2	DNP	5-3-0	7-0-1	2-1-0	12-3-1	4-5-0
BC	02/08/2020	73-77	Lot	0-1-1	3-1-0	29-11-1	5-2-3	16-5-2	DNP	4-4-0	6-1-0	0-1-0	10-4-4	DNP
Pitt	02/15/2020	67-57	W	6-1-0	3-2-2	7-12-6	2-3-3	7-1-4	DNP	18-1-1	12-1-1	4-9-0	8-3-4	DNP
Miami	02/19/2020	95-102	Lot3	6-1-0	0-0-0	18-11-1	8-5-6	9-3-0	DNP	2-4-0	20-0-2	6-6-0	26-10-2	DNP
at Duke	02/22/2020	64-88	L	10-1-0	11-6-5	3-1-0	3-4-2	9-1-1	DNP	0-2-0	6-2-1	6-4-0	16-9-4	0-0-0
UVa	02/26/2020	53-56	L	6-2-1	0-2-1	13-5-2	5-2-3	2-1-1	DNP	9-2-0	8-1-0	2-3-0	8-4-2	DNP
at LOU	03/01/2020	52-68	L	2-2-0	0-0-1	6-1-1	2-5-4	12-3-1	DNP	5-2-0	15-1-1	2-3-1	8-9-3	DNP
Clem	03/04/2020	70-58	W	9-7-0	8-2-2	7-8-3	4-1-5	3-3-2	0-0-0	17-3-0	6-1-1	0-1-0	16-6-4	0-0-0
at ND	03/07/2020	56-64	L	12-4-1	4-2-0	7-4-3	2-1-5	9-1-1	DNP	14-7-0	0-1-2	0-0-0	8-7-0	DNP
vs UNC	03/10/2020	56-78	L	14-3-0	0-3-2	10-3-1	5-5-5	2-1-0	0-0-0	6-4-0	11-1-1	4-7-0	4-2-2	0-0-0

C	n			Λ		ъ	-7	10	Τ.	$\boldsymbol{\pi}$	TC
3	r	ы	C.	VΑN	ь	ш			ш	Α	TS

Opponent	Date	2nd Chance Points	Points in the Paint	Fastbreak Points	Points off TOs	Bench Points
Clemson (W, 67-60)	Nov. 5	10	16	11	<u>3</u>	18
Coppin State (W, 74-42)	Nov. 8	7	22	9	18	26
USC Upstate (W, 80-57)	Nov. 13	4	26	5	18	26
Lehigh (W, 79-53)	Nov. 16	10	26	8	26	21
Delaware State (W, 100-64)	Nov. 20	15	22	15	16	49
No. 3/3 Michigan St. (W, 71-66)	Nov. 25	6	22	9	20	16
Dayton (L, 89-62)	Nov. 26	<u>0</u>	24	5	11	19
BYU (L, 90-77)	Nov. 27	4	30	2	11	10
No. 10/8 Duke (L, 77-63)	Dec. 6	6	40	3	11	11
Chattanooga (W, 63-58)	Dec. 11	18	26	7	7	<u>5</u>
Gardner-Webb (W, 73-46)	Dec. 15	8	16	11	12	34
VMI (W, 64-55)	Dec. 21	14	22	11	26	38
JMES (W, 92-37)	Dec. 29	20	30	22	19	49
No. 19/19 Virginia (L, 65-39)	Jan. 4	2	16	5	5	7
Syracuse (W, 67-63)	Jan. 7	5	14	14	7	27
NC State (W, 72-58)	Jan. 11	4	22	15	10	15
Wake Forest (W, 80-70)	Jan. 14	7	30	19	19	25
Syracuse (L, 71-69)	Jan. 18	6	<u>12</u>	<u>0</u>	3	22
North Carolina (W, 79-77 2OT)	Jan. 22	10	20	9	4	23
Boston College (L, 61-56)	Jan. 25	9	22	5	13	32
Miami (Fla.) (L, 71-61)	Jan. 28	11	24	4	19	9
No. 5/6 Florida State (L, 74-63)	Feb. 1	5	32	8	18	20
Georgia Tech (L, 76-57)	Feb. 4	10	22	8	11	22
Boston College (L, 77-74 OT)	Feb. 8	4	34	15	18	9
Pitt (W, 67-57)	Feb. 15	5	16	6	9	25
Miami (Fla.) (L, 102-95 3OT)	Feb. 19	17	38	15	12	32
No. 6/6 Duke (L, 88-64)	Feb. 22	7	26	15	7	33
[RV/RV] Virginia (L, 56-53)	Feb. 26	4	14	<u>0</u>	7	36
No. 11/10 Louisville (L, 68-52)	March 1	2	12	<u>0</u>	11	28
Clemson (W, 70-58)	March 4	2	24	5	11	23
Notre Dame (L, 64-56)	March 7	6	18	4	14	16
North Carolina (L, 78-56)	March 10	14	12	0	7	29



General Notes Game 1 - Radford

SELLING OUT CASSELL

- The Hokies sold out 11 games last season, including eight ACC games. The eight were Duke, NC State, Syracuse, UNC, Pitt, BC, FSU and UVA.
- Virginia Tech ACC home games against Virginia, Wake Forest, Syracuse, Duke, Louisville, Georgia Tech and Miami (Fla.) sold out in 2018-19.
- The Hokies sold out nine games in the 2017-18 season, including seven of the nine home ACC games, a mark that equaled 2018-19.
- Now, with Covid-19 in play, the Hokies will not be selling out any games this season, with a capacity set at 250 people, per a mandate by the Commonwealth of Virginia.

THE BIG THREE-HUNDO

- When Mike Young and Co. took down the Tigers in Clemson in last year's season opener, he became just one of 71 active coaches at the time in Division I to have 300 or more wins.
- Last year after the season opener, eight coaches have joined the club in Richmond's Chris Mooney, Liberty's Ritchie McKay, Albany's Will Brown, St. Bonaventure's Mark Schmidt, Northwestern St.'s Mike McConathy, Iona's Tim Cluess, VCU's Mike Rhoades and Cal's Mark Fox.

Coach	Record	Schools
71. Ritchie McKay (Liberty)	319-245 (.566)	5
72. Jim Christian (Boston College)	317-273 (.537)	4
73. Chris Mooney (Richmond)	316-261 (.548)	3
74. Mike Young (Virginia Tech)	315-260 (.548)	2

• Of the now 80 now active head coaches with 300-plus wins, Young is one of only 28 to win at least 300 games at just two schools or less during a coaching tenure.

Coach	Record	Schools
22. Fran O'Hanlon (Lafayette)	343-406 (.458)	1
23. James Jones (Yale)	333-280 (.543)	1
24. Tod Kowalczyk (Toledo)	320-256 (.556)	2
25. Mike Young (Virginia Tech)	315-260 (.548)	2

AVERAGES IN WINS & LOSSES

- When comparing the two averages in wins and losses for the Hokies last season, the biggest things that are glaring are points allowed per game (+17.8) and rebound margin (+10.3).
- So if Tech is losing badly in those categories, or when it's not raining from 3 (31.2% in Ls), it could be a long day for the Hokies.

Categories	Ws	Ls
Points per game	74.9	62.3
Field-goal percentage	44.2	39.6
3-point percentage	38.7	31.2
Free-throw percentage	71.5	70.4
Rebounds per game	38.0	29.9
Assists per game	17.0	12.3
Blocks per game	3.1	2.9
Steals per game	6.6	5.4
Points allowed per game	57.6	75.4
Defensive field-goal perentage	35.9	47.5
Defensive 3-point percentage	38.7	37.6
Rebound margin	+1.9	-8.4
Assist/turnover ratio	1.8	1.2

TEAM HIGHS & LOWS

POINTS	100		Delaware St. (11/20/2019)
POINTS	95		Miami (FL) (02/19/2020)
	92		UMES (12/29/2019)
	80		at Wake Forest (01/14/2020)
	80		USC Upstate (11/13/2019)
FIELD GOALS MADE	35		Delaware St. (11/20/2019)
FIELD GOALS MADE	32		UMES (12/29/2019)
FIELD GOAL ATTEMPTS	86		Miami (FL) (02/19/2020)
	72		UMES (12/29/2019)
FIELD GOAL PERCENTAGE	.565	(35-62)	Delaware St. (11/20/2019)
	.542	(26-48)	Clemson (03/04/2020)
3 PT FG MADE	21		Delaware St. (11/20/2019)
	15		Syracuse (01/18/2020)
3 PT FG ATTEMPTS	37		North Carolina (01/22/2020)
	37		Syracuse (01/18/2020)
	37		Delaware St. (11/20/2019)
	37		Lehigh (11/16/2019)
3 PT FG PERCENTAGE	.568	(21-37)	Delaware St. (11/20/2019)
	.500	(11-22)	vs BYU (N) (11/27/2019)
FREE THROWS MADE	24		Miami (FL) (02/19/2020)
	19		NC State (01/11/2020)
FREE THROW ATTEMPTS	29		at Wake Forest (01/14/2020)
	28		Miami (FL) (02/19/2020)
FREE THROW PERCENTAGE	1.000	(6-6)	Florida St. (02/01/2020)
	.909	(10-11)	vs North Carolina (N) (03/10/
REBOUNDS	53		UMES (12/29/2019)
	49		Coppin St. (11/08/2019)
ASSISTS	29		Delaware St. (11/20/2019)
	22		Syracuse (01/18/2020)
STEALS	11		at Miami (FL) (01/28/2020)
	11		at Wake Forest (01/14/2020)
BLOCKED SHOTS	8		Miami (FL) (02/19/2020)
	6		vs Michigan St. (N) (11/25/20
	6		USC Upstate (11/13/2019)
TURNOVERS	16		Clemson (03/04/2020)
	16		at Louisville (03/01/2020)
FOULS	24		Miami (FL) (02/19/2020)
	24		at Wake Forest (01/14/2020)

Deponent - Game Highs Points 102	·			
90	Opponent - Game Highs			
Section Sect	POINTS	102		Miami (FL) (02/19/2020)
B8		90		vs BYU (N) (11/27/2019)
Tell Property Pr		89		vs Dayton (N) (11/26/2019)
FIELD GOALS MADE 35		88		at Duke (02/22/2020)
FIELD GOAL ATTEMPTS 79 Miami (FL) (02/19/2020)		78		vs North Carolina (N) (03/10/
FIELD GOAL ATTEMPTS 79	FIELD GOALS MADE	35		vs Dayton (N) (11/26/2019)
TILDE Coppin St. (11/08/2019)		33		Miami (FL) (02/19/2020)
FIELD GOAL PERCENTAGE	FIELD GOAL ATTEMPTS	79		Miami (FL) (02/19/2020)
S42 (32-59) vs BYU (N) (11/27/2019)		71		Coppin St. (11/08/2019)
3 PT FG MADE	FIELD GOAL PERCENTAGE	.636	(35-55)	vs Dayton (N) (11/26/2019)
3 VMI (12/21/2019)		.542	(32-59)	vs BYU (N) (11/27/2019)
3 PT FG ATTEMPTS 39 Coppin St. (11/08/2019) 35 Clemson (03/04/2020) 3 PT FG PERCENTAGE 5.38 (7-13) vs North Carolina (N) (03/10) vs BYU (N) (11/27/2019) FREE THROWS MADE 29 Miami (FL) (02/19/2020) Miami (FL) (02/19/2020) FREE THROW ATTEMPTS 32 Miami (FL) (02/19/2020) at Duke (02/22/2020) FREE THROW PERCENTAGE 1.000 (10-10) Duke (12/06/2019) 306 (29-32) Miami (FL) (02/19/2020) ASSISTS 22 vs BYU (N) (11/27/2019) 32 24 Duke (02/22/2020) ASSISTS 22 vs BYU (N) (11/27/2019) 32 25 PSU (N) (11/27/2019) 32 35 PSU (N) (11/26/2019) 36 36 PSU (11/08/2019) 37 PSU (11/08/2019) 38 38 PSU (N) (11/26/2019) 39 30 PSU (N) (11/26/2019) 30 PSU (N) (11/26/2019) 30 PSU (N) (11/26/2019) 31 Duke (12/06/2019) 32 PSU (N) (11/20/2020) 33 PSU (N) (11/20/2020) 34 PSU (02/22/2020) 35 PSU (N) (11/27/2019) 35 PSU (N) (11/27/2019) 36 PSU (02/22/2020) 37 PSU (N) (12/21/2019) 38 PSU (N) (12/21/2019) 39 30 PSU (N) (12/21/2019) 31 PSU (N) (12/21/2019) 32 PSU (N) (12	3 PT FG MADE	17		vs BYU (N) (11/27/2019)
35 Clemson (03/04/2020)		13		VMI (12/21/2019)
3 PT FG PERCENTAGE	3 PT FG ATTEMPTS	39		Coppin St. (11/08/2019)
STEALS B A BLOCKED SHOTS		35		Clemson (03/04/2020)
FREE THROWS MADE 29 Miami (FL) (0/219/2020) at Duke (0/27/2020) at Duke (0/27/	3 PT FG PERCENTAGE	.538	(7-13)	vs North Carolina (N) (03/10/
23		.500	(17-34)	vs BYU (N) (11/27/2019)
FREE THROW ATTEMPTS 32 Mlami (FL) (02/19/2020) at Duke (02/22/2020) at Duke (02/2	FREE THROWS MADE	29		Miami (FL) (02/19/2020)
STEALS S Copp St. Cop		23		at Duke (02/22/2020)
REBOUNDS 1.000 (10-10) Duke (12/06/2019) (29-32) Miami (FL) (02/19/2020) (29-32) (29-3	FREE THROW ATTEMPTS	32		Miami (FL) (02/19/2020)
906 (29-32) Miami (FL) (02/19/2020)		31		
REBOUNDS 55 Miami (FL) (02/19/2020)	FREE THROW PERCENTAGE	1.000	(10-10)	Duke (12/06/2019)
49 at Duke (02/22/2020)		.906	(29-32)	Miami (FL) (02/19/2020)
ASSISTS 22 vs BYU (N) (11/27/2019) vs Dayton (N) (11/26/2019) vs Dayton (N) (11/26/2019) vs Dayton (N) (11/26/2019) vs Dayton (N) (11/26/2019) est Duke (12/06/2019) est Duke (12/06/2019) est Duke (02/22/2020) est Duke (02/222/2020) est Duke (02/2	REBOUNDS	55		
22 vs Dayton (N) (11/26/2019) STEALS		49		
STEALS 8 at Boston College (01/25/20? 8 Duke (12/06/2019) 8 Coppin St. (11/08/2019) 8 ELOCKED SHOTS 9 at Duke (02/22/2020) 8 Miami (FL) (02/19/2020) 9 TURNOVERS 23 VMI (12/21/2019) 19 Lehigh (11/16/2019) 9 TURNOVERS 27 at Wake Forest (01/14/2020)	ASSISTS			
8		22		vs Dayton (N) (11/26/2019)
8 Coppin St. (11/08/2019) BLOCKED SHOTS 9 at Duke (02/22/2020) 8 Miami (FL) (02/19/2020) TURNOVERS 23 VMI (12/21/2019) 19 Lehigh (11/16/2019) FOULS 27 at Wake Forest (01/14/2020)	STEALS	8		
BLOCKED SHOTS 9 at Duke (02/22/2020) 8 Miami (FL) (02/19/2020) TURNOVERS 23 VMI (12/21/2019) 19 Lehigh (11/16/2019) FOULS 27 at Wake Forest (01/14/2020)		8		Duke (12/06/2019)
8 Miami (FL) (02/19/2020) TURNOVERS 23 VMI (12/21/2019) 19 Lehigh (11/16/2019) FOULS 27 at Wake Forest (01/14/2020)		8		Coppin St. (11/08/2019)
TURNOVERS 23 VMI (12/21/2019) 19 Lehigh (11/16/2019) FOULS 27 at Wake Forest (01/14/2020)	BLOCKED SHOTS	9		at Duke (02/22/2020)
19				
FOULS 27 at Wake Forest (01/14/2020)	TURNOVERS	:		1
		19		
21 vs Dayton (N) (11/26/2019)	FOULS			
		21		vs Dayton (N) (11/26/2019)

POINTS	39		at Virginia (01/04/2020)
	52		at Louisville (03/01/2020)
	53		Virginia (02/26/2020)
	56		vs North Carolina (N) (03/10/
	56		at Notre Dame (03/07/2020)
	56		at Boston College (01/25/202
FIELD GOALS MADE	13		at Virginia (01/04/2020)
	18		vs North Carolina (N) (03/10/
FIELD GOAL ATTEMPTS	48		Clemson (03/04/2020)
. 1225 GOAL AT 12111 10	48		at Virginia (01/04/2020)
FIELD GOAL PERCENTAGE	.271	(13-48)	at Virginia (01/04/2020)
TILLD GOAL TERCENTAGE	.290	(18-62)	vs North Carolina (N) (03/10/
3 PT FG MADE	.250	(10-02)	at Georgia Tech (02/04/2020
S PI PG MADE	4		at Virginia (01/04/2020)
3 PT FG ATTEMPTS	20		Duke (12/06/2019)
OF I FO ALLEMPIS	20		at Boston College (01/25/202
			at Boston College (01/25/202 Chattanooga (12/11/2019)
	21		
			vs Dayton (N) (11/26/2019)
3 PT FG PERCENTAGE	21	(4.25)	vs Michigan St. (N) (11/25/20
S PI FU PEKCENIAGE	.160	(4-25) (4-23)	at Virginia (01/04/2020)
		(4-23)	at Georgia Tech (02/04/2020
FREE THROWS MADE	3		Lehigh (11/16/2019)
	4		at Notre Dame (03/07/2020)
	4		at Louisville (03/01/2020)
	4		Syracuse (01/18/2020)
	4		Duke (12/06/2019)
	4		vs BYU (N) (11/27/2019)
FREE THROW ATTEMPTS	4		Lehigh (11/16/2019)
	6		at Notre Dame (03/07/2020)
	6		at Louisville (03/01/2020)
	6		Pittsburgh (02/15/2020)
	6		Florida St. (02/01/2020)
	6		Duke (12/06/2019)
FREE THROW PERCENTAGE	.500	(5-10)	at Boston College (01/25/202
	.500	(4-8)	Syracuse (01/18/2020)
REBOUNDS	21		vs Dayton (N) (11/26/2019)
	23		Virginia (02/26/2020)
ASSISTS	6		at Virginia (01/04/2020)
	10		Virginia (02/26/2020)
STEALS	1		Syracuse (01/18/2020)
	1		vs BYU (N) (11/27/2019)
BLOCKED SHOTS	0		at Syracuse (01/07/2020)
	0		at Virginia (01/04/2020)
	0		Gardner-Webb (12/15/2019)
TURNOVERS	2		UMES (12/29/2019)
	7		vs North Carolina (N) (03/10/
	7		Virginia (02/26/2020)
	7		Syracuse (01/18/2020)
	7		VMI (12/21/2019)
	7		Chattanooga (12/11/2019)
FOULS	6		Duke (12/06/2019)
	8		VMI (12/21/2019)
	8		Lehigh (11/16/2019)

Opponent - Game Lows			
POINTS	37		UMES (12/29/2019)
	42		Coppin St. (11/08/2019)
	46		Gardner-Webb (12/15/2019)
	53		Lehigh (11/16/2019)
	55		VMI (12/21/2019)
FIELD GOALS MADE	14		UMES (12/29/2019)
	14		Coppin St. (11/08/2019)
FIELD GOAL ATTEMPTS	48		at Boston College (01/25/202
	49		Virginia (02/26/2020)
FIELD GOAL PERCENTAGE	.197	(14-71)	Coppin St. (11/08/2019)
	.237	(14-59)	UMES (12/29/2019)
3 PT FG MADE	3		USC Upstate (11/13/2019)
	5		Pittsburgh (02/15/2020)
3 PT FG ATTEMPTS	13		vs North Carolina (N) (03/10/
	15		at Miami (FL) (01/28/2020)
3 PT FG PERCENTAGE	.120	(3-25)	USC Upstate (11/13/2019)
	.154	(6-39)	Coppin St. (11/08/2019)
FREE THROWS MADE	0		VMI (12/21/2019)
	2		UMES (12/29/2019)
FREE THROW ATTEMPTS	0		VMI (12/21/2019)
	5		UMES (12/29/2019)
	5		Lehigh (11/16/2019)
FREE THROW PERCENTAGE	.400	(2-5)	UMES (12/29/2019)
REBOUNDS	26		Delaware St. (11/20/2019)
	28		Lehigh (11/16/2019)
ASSISTS	6		at Syracuse (01/07/2020)
	6		Coppin St. (11/08/2019)
STEALS	1		North Carolina (01/22/2020)
	1		at Wake Forest (01/14/2020)
	1		UMES (12/29/2019)
DI COMPT CHICAGO	1		Chattanooga (12/11/2019)
BLOCKED SHOTS	0		at Louisville (03/01/2020)
	1		at Notre Dame (03/07/2020)
	1		at Syracuse (01/07/2020) vs Dayton (N) (11/26/2019)
	1		Delaware St. (11/20/2019) Lehigh (11/16/2019)
	1		Coppin St. (11/08/2019)
TURNOVERS	4		
IURNUVERS	6		Syracuse (01/18/2020)
FOULS	6		vs BYU (N) (11/27/2019) at Notre Dame (03/07/2020)
FUULS	8		at Notre Dame (03/07/2020) Florida St. (02/01/2020)
	8		1 101 1ua St. (UZ/U1/ZUZU)



14 -

PROGRAM HISTORY First Year 1908 All-Time Record 1,482-1,234 (.545) Conference Record 459-639 (.418) Televised Games 245-232 (.514) Overtime Games 69-53 (.566) VT Ranked 86-42 (.672) NCAA Tournaments 9 (most recent 2018-19) 13 (most recent 2015-16) NIT Appearances 26 (2018-19) Most wins

No. 8 (1995)

Highest AP Ranking CASSELL COLISEUM

Capacity	8,925
Seasons in Use	60th season
Tech Record	614-202 (.752)
ACC Record	76-61 (.555)
vs. Nonconference	421-71 (.856)
vs. Ranked Teams	24-54 (.308)

2020-21 RECRUITING CLASS

- Coach Mike Young signed his second recruiting class in Blacksburg in November, bringing in three-star Sean Pedulla, who reigns from Edmond, Oklahoma.
- With assistant coach Kevin Giltner being the lead recruiter, Tech brings in a 6-foot-1 guard who rated as a top-165 prospect, according to 247Sports.
- For more info on Sean, look below:

A four-year letterwinner ... Has guided Edmond Memorial to three state tournaments ... Two-time all-state selection ... COAC Offensive Player of the Year ... Averaged 17.6 points a game last season ... Scored 30 points and hit a game-winner in the McGuinness Classic tournament championship game ... Four-time all-tournament team selection ... Coached by Shane Cowherd at Edmond Memorial ... Rated the 165th-best prospect in the 2021 class on 247Sports ... Tabbed the second-best player in the state of Oklahoma and the 25th-best point guard nationally, according to 247Sports ... Chose the Hokies over Minnesota and Oklahoma State ... Born in Oklahoma City, Oklahoma ... Son of Dominic and Bernadette Pedulla ... Planning on majoring in general engineering ... Career objective is to play in the NBA.



PLAYER HIGHS & LOWS

Virginia Tech - Individual Game Hi	ghs		
POINTS	30		Landers Nolley II at Clemson (11/05/2019)
	29		Landers Nolley II vs Boston College (02/08/202
	29		Landers Nolley II vs NC State (01/11/2020)
	27		Landers Nolley II vs Lehigh (11/16/2019)
	26		Tyrece Radford vs Miami (FL) (02/19/2020)
FIELD GOALS MADE	12		Landers Nolley II vs Boston College (02/08/202
	12		Landers Nolley II at Clemson (11/05/2019)
FIELD GOAL ATTEMPTS	23		Landers Nolley II at Clemson (11/05/2019)
	22		Landers Nolley II vs Boston College (02/08/202
FIELD GOAL PERCENTAGE (min 5 made)	.875	(7-8)	Tyrece Radford vs Clemson (03/04/2020)
	.857	(6-7)	Nahiem Alleyne vs Syracuse (01/18/2020)
	.857	(6-7)	Tyrece Radford vs Duke (12/06/2019)
3 PT FG MADE	7		Landers Nolley II vs Lehigh (11/16/2019)
	6		Jalen Cone vs North Carolina (01/22/2020)
3 PT FG ATTEMPTS	13		Landers Nolley II vs Syracuse (01/18/2020)
	12		Landers Nolley II vs Lehigh (11/16/2019)
3 PT FG PERCENTAGE (min 2 made)	1.000	(3-3)	Jalen Cone vs USC Upstate (11/13/2019)
	1.000	(2-2)	P.J. Horne vs Michigan St. (N) (11/25/2019)
FREE THROWS MADE	10		Landers Nolley II vs North Carolina (01/22/2020
	9		Landers Nolley II vs Miami (FL) (02/19/2020)
	9		Landers Nolley II vs NC State (01/11/2020)
FREE THROW ATTEMPTS	12		Tyrece Radford at Wake Forest (01/14/2020)
	11		Landers Nolley II vs North Carolina (01/22/2020
FREE THROW PERCENTAGE (min 3 made)	1.000	(8-8)	Landers Nolley II vs Michigan St. (N) (11/25/20
inizi ining ii ziteziti Aez (iiiii 5 iiiaue)	1.000	(7-7)	Jalen Cone at Georgia Tech (02/04/2020)
	1.000	(6-6)	Landers Nolley II vs Virginia (02/26/2020)
	1.000	(6-6)	Tyrece Radford vs Miami (FL) (02/19/2020)
	1.000	(5-5)	Nahiem Alleyne vs Chattanooga (12/11/2019)
	1.000	(4-4)	John Ojiako vs North Carolina (N) (03/10/2020)
	1.000	(4-4)	Nahiem Alleyne at Notre Dame (03/07/2020)
	1.000	(4-4)	Jalen Cone at Syracuse (01/07/2020)
	1.000	(4-4)	Hunter Cattoor at Virginia (01/04/2020)
	1.000	(3-3)	Jalen Cone vs North Carolina (N) (03/10/2020)
	1.000	(3-3)	Nahiem Alleyne vs Boston College (02/08/2020)
	1.000	(3-3)	Nahiem Alleyne vs UMES (12/29/2019)
	1.000	(3-3)	Jalen Cone vs VMI (12/21/2019)
	1.000	(3-3)	Isaiah Wilkins vs Gardner-Webb (12/15/2019)
REBOUNDS	1.000	(3-3)	Tyrece Radford at Wake Forest (01/14/2020)
REBOUNDS	12		Landers Nolley II vs Pittsburgh (02/15/2020)
ASSISTS	10		Wabissa Bede vs Delaware St. (11/20/2019)
A331313	10		Wabissa Bede vs Coppin St. (11/20/2019)
STEALS	5		
JILALJ	4		P.J. Horne vs Clemson (03/04/2020) Isaiah Wilkins at Georgia Tech (02/04/2020)
	4		Wabissa Bede at Boston College (01/25/2020)
	4		
BLOCKED SHOTS	5		Tyrece Radford at Wake Forest (01/14/2020) John Ojiako vs Miami (FL) (02/19/2020)
PLUCKED SHUIS			
TURNOVERS	3 9		John Ojiako vs UMES (12/29/2019)
IUNNUVEKS			Landers Nolley II vs Duke (12/06/2019)
TOUR S	6		Wabissa Bede at Miami (FL) (01/28/2020)
FOULS	5		John Ojiako at Duke (02/22/2020)
	5		P.J. Horne vs Miami (FL) (02/19/2020)
	5		Nahiem Alleyne vs Boston College (02/08/2020)
	5		Wabissa Bede at Boston College (01/25/2020)
	5		John Ojiako at Wake Forest (01/14/2020)
	5		Landers Nolley II at Wake Forest (01/14/2020)
	5		Isaiah Wilkins at Clemson (11/05/2019)

Opponent - Individual Game Highs	i		
POINTS	28		Garrison Brooks vs North Carolina (01/22/2020)
	27		Isaiah Wong vs Miami (FL) (02/19/2020)
	27		Devin Vassell vs Florida St. (02/01/2020)
	26		Buddy Boeheim vs Syracuse (01/18/2020)
	24		Obi Toppin vs Dayton (N) (11/26/2019)
FIELD GOALS MADE	11		Garrison Brooks vs North Carolina (01/22/2020)
	10		Buddy Boeheim vs Syracuse (01/18/2020)
	10		Obi Toppin vs Dayton (N) (11/26/2019)
FIELD GOAL ATTEMPTS	21		John Crosby vs Delaware St. (11/20/2019)
	20		Buddy Boeheim vs Syracuse (01/18/2020)
FIELD GOAL PERCENTAGE (min 5 made)	1.000	(5-5)	Kolby Lee vs BYU (N) (11/27/2019)
	.857	(6-7)	Dalton Nixon vs BYU (N) (11/27/2019)
3 PT FG MADE	7		Devin Vassell vs Florida St. (02/01/2020)
	6		Travis Evee vs VMI (12/21/2019)
3 PT FG ATTEMPTS	13		Buddy Boeheim vs Syracuse (01/18/2020)
	12		Travis Evee vs VMI (12/21/2019)
3 PT FG PERCENTAGE (min 2 made)	1.000	(7-7)	Devin Vassell vs Florida St. (02/01/2020)
	1.000	(2-2)	Jonathan Scott vs Chattanooga (12/11/2019)
	1.000	(2-2)	Dalton Nixon vs BYU (N) (11/27/2019)
	1.000	(2-2)	Omari Peek-Green vs Delaware St. (11/20/2019)
FREE THROWS MADE	14		Isaiah Wong vs Miami (FL) (02/19/2020)
	9		Steffon Mitchell vs Boston College (02/08/2020)
FREE THROW ATTEMPTS	14		Isaiah Wong vs Miami (FL) (02/19/2020)
	11		Steffon Mitchell vs Boston College (02/08/2020)
FREE THROW PERCENTAGE (min 3 made)	1.000	(14-14)	Isaiah Wong vs Miami (FL) (02/19/2020)
	1.000	(7-7)	Everette Hammond vs USC Upstate (11/13/2019)
	1.000	(4-4)	Tre Jones at Duke (02/22/2020)
	1.000	(4-4)	Chris Lykes vs Miami (FL) (02/19/2020)
	1.000	(4-4)	DJ Vasiljevic vs Miami (FL) (02/19/2020)
	1.000	(4-4)	Devin Vassell vs Florida St. (02/01/2020)
	1.000	(4-4)	Harlond Beverly at Miami (FL) (01/28/2020)
	1.000	(4-4)	Jairus Hamilton at Boston College (01/25/2020)
	1.000	(4-4)	Wendell Moore vs Duke (12/06/2019)
	1.000	(4-4)	Vernon Carey vs Duke (12/06/2019)
	1.000	(4-4)	Zac Seljaas vs BYU (N) (11/27/2019)
	1.000	(4-4)	John Newman III at Clemson (11/05/2019)
	1.000	(3-3)	T.J. Gibbs at Notre Dame (03/07/2020)
	1.000	(3-3)	Isaiah Wong at Miami (FL) (01/28/2020)
	1.000	(3-3)	Armando Bacot vs North Carolina (01/22/2020)
REBOUNDS	18		Keith Stone vs Miami (FL) (02/19/2020)
	15		Steffon Mitchell vs Boston College (02/08/2020)
	15		Aamir Simms at Clemson (11/05/2019)
ASSISTS	9		Markell Johnson vs NC State (01/11/2020)
	9		Jalen Crutcher vs Dayton (N) (11/26/2019)
STEALS	4		Au'Diese Toney vs Pittsburgh (02/15/2020)
	4		Dejuan Clayton vs Coppin St. (11/08/2019)
BLOCKED SHOTS	3		Devon Daniels vs NC State (01/11/2020)
	3		Ty Gibson vs UMES (12/29/2019)
	3		Ludovic Dufeal vs Gardner-Webb (12/15/2019)
TURNOVERS	7		Travis Evee vs VMI (12/21/2019)
Town C	6		Derryck Thornton vs Boston College (02/08/2020
FOULS	5		Sam Waardenburg vs Miami (FL) (02/19/2020)
	5 5		Xavier Johnson vs Pittsburgh (02/15/2020)
	5		Jairus Hamilton vs Boston College (02/08/2020)
	i		Luka Kraljevic vs Boston College (02/08/2020)
	5 5		Armando Bacot vs North Carolina (01/22/2020) Marek Dolezaj at Syracuse (01/07/2020)
	5		Tyler Creammer vs VMI (12/21/2019)
	5		Malik Hall vs Michigan St. (N) (11/25/2019)
	5		Tevin Mack at Clemson (11/05/2019)
	J		1.01.1.1.dck dt Gleffison (11/03/2013)



CATEGORY LEADERS

Poir	nts			
##	Player	G	Pts	Pts/G
2	Nolley II, Landers	32	495	15.5
23	Radford, Tyrece	32	325	10.2
4	Alleyne, Nahiem	32	281	8.8
15	Cone, Jalen	32	255	8.0
14	Horne, P.J.	32	242	7.6
0	Cattoor, Hunter	31	203	6.5
3	Bede, Wabissa	32	165	5.2
1	Wilkins, Isaiah	32	137	4.3
21	Ojiako, John	31	85	2.7
24	Johnson, Branden	11	4	0.4
11	Palmer, Brendan	4	2	0.5

Fiel	d Goal Percentage			
##	Player	FG	Att	Pc
23	Radford, Tyrece	134	222	.604
21	Ojiako, John	33	61	.541
14	Horne, P.J.	92	206	.447
0	Cattoor, Hunter	69	165	.418
15	Cone, Jalen	80	196	.408
4	Alleyne, Nahiem	92	237	.388
2	Nolley II, Landers	171	462	.370
3	Bede, Wabissa	64	173	.370
1	Wilkins, Isaiah	49	144	.340
24	Johnson, Branden	2	7	.286
11	Palmer, Brendan	1	4	.250

##	Player	3FG	Att	Pct
15	Cone, Jalen	64	140	.457
0	Cattoor, Hunter	51	127	.402
4	Alleyne, Nahiem	49	126	.389
14	Horne, P.J.	45	129	.349
2	Nolley II, Landers	68	215	.316
1	Wilkins, Isaiah	23	81	.284
3	Bede, Wabissa	14	63	.222
23	Radford, Tyrece	1	12	.083

Fou	Fouls				
##	Player	G	PF	PF/G	
14	Horne, P.J.	32	71	2.2	
2	Nolley II, Landers	32	63	2.0	
3	Bede, Wabissa	32	60	1.9	
4	Alleyne, Nahiem	32	51	1.6	
15	Cone, Jalen	32	47	1.5	

Foul Outs				
##	Player	G	FO	
21	Ojiako, John	31	2	
14	Horne, P.J.	32	1	
2	Nolley II, Landers	32	1	
3	Bede, Wabissa	32	1	
4	Alleyne, Nahiem	32	1	

Sco	coring Average				
##	Player	G	Pts	Pts/G	
2	Nolley II, Landers	32	495	15.5	
23	Radford, Tyrece	32	325	10.2	
4	Alleyne, Nahiem	32	281	8.8	
15	Cone, Jalen	32	255	8.0	
14	Horne, P.J.	32	242	7.6	
0	Cattoor, Hunter	31	203	6.5	
3	Bede, Wabissa	32	165	5.2	
1	Wilkins, Isaiah	32	137	4.3	
21	Ojiako, John	31	85	2.7	
11	Palmer, Brendan	4	2	0.5	
24	Johnson, Branden	11	4	0.4	

##	Player	G	Att	Att/G
2	Nolley II, Landers	32	462	14.4
4	Alleyne, Nahiem	32	237	7.4
23	Radford, Tyrece	32	222	6.9
14	Horne, P.J.	32	206	6.4
15	Cone, Jalen	32	196	6.1

Fiel	d Goals Made			
##	Player	G	Made	Made/G
2	Nolley II, Landers	32	171	5.3
23	Radford, Tyrece	32	134	4.2
4	Alleyne, Nahiem	32	92	2.9
14	Horne, P.J.	32	92	2.9
15	Cone, Jalen	32	80	2.5

	I			
##	Player	G	Att	Att/G
2	Nolley II, Landers	32	215	6.7
15	Cone, Jalen	32	140	4.4
14	Horne, P.J.	32	129	4.0
0	Cattoor, Hunter	31	127	4.1
4	Alleyne, Nahiem	32	126	3.9

3-P	3-Point FG Made				
##	Player	G	Made	Made/G	
2	Nolley II, Landers	32	68	2.1	
15	Cone, Jalen	32	64	2.0	
0	Cattoor, Hunter	31	51	1.6	
4	Alleyne, Nahiem	32	49	1.5	
14	Horne, P.J.	32	45	1.4	

			• • • •	
##	Player	Made	Att	Pct
15	Cone, Jalen	31	35	.886
2	Nolley II, Landers	85	109	.780
4	Alleyne, Nahiem	48	63	.762
1	Wilkins, Isaiah	16	22	.727
23	Radford, Tyrece	56	81	.691
21	Ojiako, John	19	28	.679
0	Cattoor, Hunter	14	22	.636
14	Horne, P.J.	13	22	.591
3	Bede, Wabissa	23	46	.500

Rebounds						
##	Player	G	Reb	Reb/G		
23	Radford, Tyrece	32	199	6.2		
2	Nolley II, Landers	32	186	5.8		
14	Horne, P.J.	32	133	4.2		
3	Bede, Wabissa	32	118	3.7		
21	Ojiako, John	31	85	2.7		

Rebounds Average					
##	Player	G	Reb	Reb/G	
23	Radford, Tyrece	32	199	6.2	
2	Nolley II, Landers	32	186	5.8	
14	Horne, P.J.	32	133	4.2	
3	Bede, Wabissa	32	118	3.7	
21	Ojiako, John	31	85	2.7	

##	Player	G	OReb	OReb/G
23	Radford, Tyrece	32	70	2.2
21	Ojiako, John	31	35	1.1
2	Nolley II, Landers	32	25	0.8
14	Horne, P.J.	32	25	0.8
1	Wilkins, Isaiah	32	21	0.7

Def	Defensive Rebounds						
##	Player	G	DReb	DReb/G			
2	Nolley II, Landers	32	161	5.0			
23	Radford, Tyrece	32	129	4.0			
14	Horne, P.J.	32	108	3.4			
3	Bede, Wabissa	32	108	3.4			
0	Cattoor, Hunter	31	73	2.4			

##	Player	G	Att	Att/G
2	Nolley II, Landers	32	109	3.4
23	Radford, Tyrece	32	81	2.5
4	Alleyne, Nahiem	32	63	2.0
3	Bede, Wabissa	32	46	1.4
15	Cone, Jalen	32	35	1.1

Free Throws Made						
##	Player	G	Made	Made/G		
2	Nolley II, Landers	32	85	2.7		
23	Radford, Tyrece	32	56	1.8		
4	Alleyne, Nahiem	32	48	1.5		
15	Cone, Jalen	32	31	1.0		
3	Bede, Wabissa	32	23	0.7		
	Deac, Wabissa	J 22	23			

##	Player	G	Ast	Ast/G
3	Bede, Wabissa	32	177	5.5
2	Nolley II, Landers	32	77	2.4
23	Radford, Tyrece	32	55	1.7
4	Alleyne, Nahiem	32	46	1.4
1	Wilkins, Isaiah	32	43	1.3

Stea	Steals					
##	Player	G	Stl	StI/G		
3	Bede, Wabissa	32	33	1.0		
23	Radford, Tyrece	32	31	1.0		
0	Cattoor, Hunter	31	31	1.0		
1	Wilkins, Isaiah	32	25	0.8		
2	Nolley II, Landers	32	24	0.8		

Bloc	Blocked Shots						
##	Player	G	Blk	Blk/G			
21	Ojiako, John	31	23	0.7			
14	Horne, P.J.	32	21	0.7			
3	Bede, Wabissa	32	15	0.5			
23	Radford, Tyrece	32	10	0.3			
2	Nolley II, Landers	32	10	0.3			

Minutes						
##	Player	G	Min	Min/G		
2	Nolley II, Landers	32	969	30:17		
3	Bede, Wabissa	32	949	29:39		
14	Horne, P.J.	32	896	28:00		
23	Radford, Tyrece	32	847	26:27		
4	Alleyne, Nahiem	32	832	25:59		

Turnovers							
##	Player	G	TO	TO/G			
2	Nolley II, Landers	32	87	2.7			
3	Bede, Wabissa	32	53	1.7			
15	Cone, Jalen	32	30	0.9			
14	Horne, P.J.	32	29	0.9			
4	Alleyne, Nahiem	32	27	0.8			

DOUBLE-DOUBLE TRACKER							
Opponent	Date	Player	Points	Rebounds	Assists	Blocks	Steals
Gardner-Webb (W, 73-46)	Dec. 15	Tyrece Radford	10	10	0	0	1
UMES (W, 82-37)	Dec. 29	Landers Nolley II	18	10	3	0	0
Wake Forest (W, 80-70)	Jan. 14	Tyrece Radford	21	13	1	0	4
Boston College (L, 77-73 OT)	Feb. 8	Landers Nolley II	29	11	1	1	0
Miami (Fla.) (L, 102-95 3OT)	Feb. 19	Landers Nolley II	18	11	1	1	0
Miami (Fla.) (L, 102-95 3OT)	Feb. 19	Tyrece Radford	26	10	2	1	3



Game 1 - Radford Head Coach Mike Young



Mike YOUNG

- Second season at Virginia Tech
- 19th as a head coach in Division I
- Produced three AP All-America selections at Wofford
- Took Wofford to five NCAA Tournament appearances

The Young File

PERSONAL

BORN: May 1, 1963 HOMETOWN: Radford, Virginia FAMILY: Wife (Margaret), Children (Cooper & Davis) COACHING RECORD AT VIRGINIA TECH: 16-16 (2nd year) CAREER HEAD COACHING RECORD: 315-260 (.548)

EDUCATION

Emory & Henry (1986)
JOINED TECH STAFF: April 7, 2019
YEARS OF COLLEGIATE HEAD COACHING: 19
YEARS OF COLLEGIATE COACHING: 34

COACHING CAREER

Year	School
1986-88	Assistant Coach, Emory & Henry
1988-89	Assistant Coach, Radford
1989-02	Assistant Coach, Wofford
2002-19	Head Coach, Wofford
2019-present	Head Coach, Virginia Tech

ACCOMPLISHMENTS

Five NCAA Tournaments

2019, 2015, 2014, 2011, 2010

Five SoCon Tournament Championships 2019, 2015, 2014, 2011, 2010

Four SoCon Regular-Season Titles 2019, 2015, 2011, 2010

Two-time National Coach of the Year 2019 (Sporting News), 2010 (Hugh Durham)

Three AP All-America Selections

Fletcher Magee (2018-19) Karl Cochran (2014-15) Noah Dahlman (2009-10)

Four SoCon Player of the Years

Fletcher Magee (2017-18, 2018-19) Karl Cochran (2014-15) & Noah Dahlman (2009-10)

All-SoCon

24 selections (Coaches) 34 selections (media)

Having just three players returning who saw minutes the previous year in 2018-19 on the team, Young had to act quickly when hired on April 7, 2019 and build a roster to compete in the best conference in the nation. Adding a staff and six scholarship players in a hurry, Young's first season in Blacksburg started off with a bang, as the Hokies went down to South Carolina and defeated Clemson in style to give Young his first Hokie and ACC win, as well as his 300th career victory.

Another big-time W came at the prestigious Maui Jim Maui Invitational against then-No. 3 Michigan State. On ESPN2 with Dan Shulman and Jay Bilas on the call, the young Hokies (7 of the 9 rotation players were underclassmen) pulled off one of the bigger upsets of the season with a 71-66 win. With the upset of Sparty, it marked the first time since 1964 that Tech beat a top-five team in nonconference play.

Despite being the shortest and second-youngest squad among high-major conference teams, Young and Co. tallied 16 wins to make it the most victories by a first-year head coach at Tech since 1999-00 and tied for the fifth-most wins ever by a first-year Hokie coach. He also became the first coach to win two of his first three road ACC games in school history.

Leaning on a mix of young and old in his first season, Young developed junior Wabissa Bede into one of the finer point guards in the country, as Bede would go on to finish with the sixth-best assist-to-turnover ratio nationally (3.34) and first in the ACC. And under Young's tutelage, redshirt freshman Tyrece Radford blossomed into one of the better all-around players in the league, with being one of only two players in the ACC to average 10 points, six rebounds and shoot over 60 percent from the field.

Under the direction of Young, the Hokies put together some new records during the 2019-20 season. On Nov. 20 versus Delaware State, Tech racked up 21 3-pointers, marking the most in school history and the most ever by an ACC team. Speaking of 3s, the 315 hit last season were the second-most in school history.

Four freshmen hit 49 or more 3-pointers, which was the most by any program in over the last 25 years. Behind the young bucks, Tech finished 13th nationally in 3-pointers made per game with 9.9 triples a contest, which was the most in school history.

Utilizing its freshmen on the offensive end last year, Tech finished with its freshmen averaging 50.7 points per game, which is the fourth-most in ACC history behind Duke's 2018-19, 2017-18, 1982-83 teams.

Making sure his team played the game the right way by limiting miscues, Young's prowess showed on Dec. 29 when Tech committed only two turnovers against Maryland Eastern Shore to tie a school record. The Hokies would go on to finish fourth in the nation in fewest turnovers committed per game (9.9).

The Radford, Virginia native joined the Hokies after a record-setting 17-year tenure as the head coach at Wofford. The Terriers posted a 30-5 overall record in 2018-19, including a perfect 18-0 mark in Southern Conference play, and registered a convincing 84-68 win over Seton Hall in the first round of the 2019 NCAA Tournament.

The 2019 Sporting News Coach of the Year, Young built the Terriers into one of the Southern Conference's preeminent programs and a perennial NCAA Tournament participant. He guided Wofford to five NCAA Tournament berths over the past 10 seasons and five Southern Conference championships. In addition to the on-court success, 100 percent of Young's student-athletes at Wofford who completed their eligibility graduated.

YEAR BY YEAR

Year	School	Rec.	Conf.	Postseason
2019-20	Virginia Tech	16-16	7-13	
2018-19	Wofford	30-5	18-0	NCAA Round of 32
2017-18	Wofford	21-13	11-7	CIT
2016-17	Wofford	16-17	10-8	
2015-16	Wofford	15-17	11-7	
2014-15	Wofford	28-7	16-2	NCAA First Round
2013-14	Wofford	20-13	11-5	NCAA First Round
2012-13	Wofford	13-19	7-11	
2011-12	Wofford	19-14	12-6	CBI
2010-11	Wofford	21-13	14-4	NCAA First Round
2009-10	Wofford	26-9	15-3	NCAA First Round
2008-09	Wofford	16-14	12-8	
2007-08	Wofford	16-16	8-12	
2006-07	Wofford	10-20	5-13	
2005-06	Wofford	11-18	6-9	
2004-05	Wofford	14-14	7-9	
2003-04	Wofford	9-20	4-12	
2002-03	Wofford	14-15	8-8	






Head Coach Mike Young Game 1 - Radford

BOUNCE BACK TIME

• When Mike Young loses a basketball game, it rarely spills into the next game, with his teams bouncing back with a W, especially over the last five years with him being .587 by going 37-26.

• Young went 4-0 last year after a loss and 9-3 the year prior with the Terriers. He is 5-10 at Tech.

Season	G	W	L	Pct.
2002-03	14	7	7	.500
2003-04	19	7	12	.368
2004-05	13	5	8	.385
2005-06	17	8	9	.471
2006-07	19	6	13	.316
2007-08	15	7	8	.467
2008-09	13	8	5	.615
2009-10	8	5	3	.625
2010-11	12	9	3	.750
2011-12	13	8	5	.615
2012-13	18	9	9	.500
2013-14	12	7	5	.583
2014-15	6	5	1	.833
2015-16	16	9	7	.563
2016-17	16	10	6	.625
2017-18	12	9	3	.750
2018-19	4	4	0	1.000
2019-20	15	5	10	.333
Total	242	128	114	.529



WHEN IT COUNTS

- Mike Young brings a polished resume from his time at Wofford and you can see that in the numbers he carries regarding finishing a lead when his teams have had one over his years of coaching, with 18 season to be exact.
- Over the last six years when Young has had a lead with five minutes to go, he usually holds on to it to preserve the win, boasting a .910 winning percentage to his name.
- Since his arrival to Tech, the Hokies have carried the trend also, owning a 13-2 record.


Year	G	w	L	Pct.
2014-15	25	23	2	.920
2015-16	17	14	3	.824
2016-17	17	15	2	.882
2017-18	21	19	2	.905
2018-19	27	27	0	1.000
2019-20	16	14	2	.875
Total	123	112	11	.911
Opponent	G	w	L	Pct.
High-Major	13	10	3	.769
Mid-Major	110	102	8	.927
Conference	73	64	9	.877
Nonconference	50	48	2	.960
Postseason			2	.778

WHAT THEY'RE SAYING



So much for our No. 1 this week! That was quick. What a win for @HokiesMBB and first-year Virginia Tech coach Mike Young.





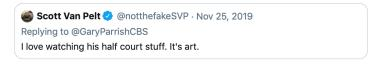


Today we saw why many NBA folks felt that Mike Young could be an offensive coordinator at the professional level. Guy is a genius offensively.



The best compliment I could give Mike Young is that when you talk to any coach from the Southern Conference, where he spent the previous 17 seasons, they all say the same thing: He's a GREAT basketball coach.

Ask @ForbesETSUhoops.





Mike Young can coach, people.



Game 1 - Radford Player Pages



HUNTER CATTOOR (cuh-TOUR)

Sophomore | 6-3 | 200 G | Orlando, Fla.

High School Bishop Moore

Major: Human Development



JOSEPH "JOE" BAMISILE

Freshman | 6-4 | 195 G | Chesterfield, Va.

High School Monacan

Major: Public Relations

1

AT THE RIM

- Played in 31 games, drawing three starts.
- Led the team in scoring against North Carolina (3/10) in the first round of the ACC Tournament, collecting 14 points, three rebounds and a steal.
- Made a career-high five 3-pointers on his way to a career-best 17 point against Maryland Eastern Shore (12/29).
- Originally committed to Wofford, but signed with the Hokies after Virginia Tech's hiring of Mike Young.
- · Four-year letterwinner at Bishop Moore High School.
- FHSAA 6A first-team All-State and District Player of the Year.
- Scored 1,420 points in high school and a 3-star (247 Sports).
- Also played quarterback on Bishop Moore's football team for one season.

CAREER HIGHS

Statistic	Value	
Points	17	vs UMES 12/29/19
Rebounds	8	vs Coppin St. 11/08/19
Assists	4	vs Delaware St. 11/20/19
Steals	3	at Notre Dame 03/07/20, vs Gardner-Webb 12/15/19
Blocks	1	4 times
FG Made	6	vs UMES 12/29/19
FG Attempts	11	vs North Carolina 03/10/20
3FG Made	5	vs UMES 12/29/19
3FG Attempts	10	vs North Carolina 03/10/20
FT Made	4	vs VMI 12/21/19, at Virginia 01/04/20
FT Attempts	7	vs VMI 12/21/19

GAME-BY-GAME STATS

	onent Date GS M					3-Point	ers	Free t			Rebo									
Opponent	Date	GS	MIN	FG-FGA	PCT	3FG-3FGA	PCT	FT-FTA	PCT	OFF	DEF	тот	AVG	PF	Α	T/O	BLK	STL	PTS	AVG
at Clemson	11/05/2019	*	27:13	0-3	.000	0-2	.000	0-0	.000	0	4	4	4.0	1	0	1	0	0	0	0.0
Coppin St.	11/08/2019		22:03	2-6	.333	1-5	.200	0-0	.000	1	7	8	6.0	1	3	1	1	1	5	2.5
USC Upstate	11/13/2019		22:36	3-7	.429	3-6	.500	0-0	.000	0	0	0	4.0	0	1	1	0	0	9	4.7
Lehigh	11/16/2019		21:54	4-8	.500	3-7	.429	0-0	.000	0	1	1	3.3	0	2	0	1	2	11	6.3
Delaware St.	11/20/2019		23:07	3-6	.500	2-4	.500	0-0	.000	0	6	6	3.8	1	4	0	0	0	8	6.6
vs Michigan St.	11/25/2019		30:13	4-8	.500	2-5	.400	0-0	.000	0	2	2	3.5	3	3	0	1	1	10	7.2
vs Dayton	11/26/2019		30:30	4-7	.571	4-6	.667	0-2	.000	0	1	1	3.1	3	0	1	0	1	12	7.9
vs BYU	11/27/2019		21:01	1-2	.500	1-2	.500	0-1	.000	0	4	4	3.3	3	0	1	0	0	3	7.3
Duke	12/06/2019		17:36	0-2	.000	0-2	.000	0-0	.000	0	0	0	2.9	1	0	1	0	0	0	6.4
Gardner-Webb	12/15/2019		16:53	4-7	.571	2-4	.500	1-2	.500	0	1	1	2.7	2	2	0	0	3	11	6.9
VMI	12/21/2019		24:37	4-8	.500	2-6	.333	4-7	.571	1	4	5	2.9	1	1	0	0	2	14	7.5
UMES	12/29/2019		22:56	6-9	.667	5-7	.714	0-0	.000	1	3	4	3.0	1	1	0	0	1	17	8.3
at Virginia	01/04/2020		22:37	0-1	.000	0-1	.000	4-4	1.000	0	1	1	2.8	0	1	0	0	2	4	8.0
at Syracuse	01/07/2020		20:09	1-7	.143	1-6	.167	0-0	.000	0	0	0	2.6	2	3	1	0	1	3	7.6
NC State	01/11/2020		19:39	1-5	.200	1-4	.250	2-2	1.000	0	4	4	2.7	0	2	0	0	1	5	7.5
at Wake Forest	01/14/2020	*	18:30	0-2	.000	0-2	.000	0-0	.000	0	1	1	2.6	2	0	1	0	0	0	7.0
Syracuse	01/18/2020		08:41	0-3	.000	0-3	.000	0-0	.000	0	0	0	2.5	1	0	0	0	0	0	6.6
North Carolina	01/22/2020		15:49	1-3	.333	1-2	.500	2-2	1.000	0	2	2	2.4	1	1	0	0	1	5	6.5
at Boston College	01/25/2020	*	18:57	1-3	.333	1-2	.500	0-0	.000	0	3	3	2.5	2	2	1	0	1	3	6.3
at Miami (FL)	01/28/2020		23:18	2-3	.667	2-3	.667	0-0	.000	1	3	4	2.6	3	1	0	1	1	6	6.3
Florida St.	02/01/2020		23:47	4-7	.571	2-5	.400	0-0	.000	0	2	2	2.5	2	2	1	0	2	10	6.5
at Georgia Tech	02/04/2020		18:34	1-5	.200	0-2	.000	0-0	.000	0	2	2	2.5	0	3	0	0	0	2	6.3
Boston College	02/08/2020		15:03	0-3	.000	0-3	.000	0-0	.000	0	1	1	2.4	1	1	1	0	2	0	6.0
Pittsburgh	02/15/2020		13:49	2-7	.286	2-6	.333	0-0	.000	0	1	1	2.4	2	0	1	0	0	6	6.0
Miami (FL)	02/19/2020		11:33	2-5	.400	2-3	.667	0-0	.000	0	1	1	2.3	0	0	1	0	0	6	6.0
at Duke	02/22/2020		15:53	4-6	.667	2-3	.667	0-0	.000	0	1	1	2.3	2	0	1	0	1	10	6.2
Virginia	02/26/2020		19:33	2-6	.333	2-4	.500	0-0	.000	0	2	2	2.3	1	1	0	0	1	6	6.1
at Louisville	03/01/2020		14:01	1-3	.333	0-1	.000	0-0	.000	0	2	2	2.3	2	0	1	0	2	2	6.0
Clemson	03/04/2020		17:05	3-5	.600	2-4	.500	1-2	.500	0	7	7	2.4	3	0	1	0	1	9	6.1
at Notre Dame	03/07/2020		24:25	4-7	.571	4-7	.571	0-0	.000	0	4	4	2.5	1	1	0	0	3	12	6.3
vs North Carolina	03/10/2020		25:56	5-11	.455	4-10	.400	0-0	.000	0	3	3	2.5	2	0	0	0	1	14	6.5
Totals		3	627:58	69-165	.418	51-127	.402	14-22	.636	4	73	77	2.5	44	35	16	4	31	203	6.5

CAREER STATS

				Field G	oals	3-Poi	int	F-Thr	ows		Rebo	unds	5						Sco	ring
SEASON	TEAM	GP-GS	MIN/AVG	FG-FGA	FG%	3FG-FGA	3FG%	FT-FTA	FT%	OFF	DEF	тот	AVG	PF-FO	AST	то	BLK	STL	PTS	AVG
2019-20	Hokies	31-3	628/20.3	69-165	.418	51-127	.402	14-22	.636	4	73	77	2.5	44-0	35	16	4	31	203	6.5
TOT	ΔΙ	31-3	628/20 3	69-165	418	51-127	402	14-22	636	4	73	77	2.5	44-0	35	16	4	31	203	6.5

AT THE RIM

- Averaged 28 points, seven rebounds and two assists as a junior at Monacan High School in 2018-19.
- Richmond Times-Dispatch's first-team all-metro.
- VHSL AAAA first-team all-state.
- Region 4B co-player of the year.
- NBPA Top 100 all-camp team (Virginia).
- Rated 61st overall and the 15th-best shooting guard on Rivals.
- Tabbed 64th overall and 13th-best shooting guard on ESPN.
- Ranks 66th overall and the 12th-best shooting guard on 247 Sports.
- Chose the Hokies over Northwestern and West Virginia.
- Coach Young and his high school coach, R.J. Spelsberg, played together in college at Emory & Henry on the basketball team.
- Born in Richmond, Virginia.
- Son of John and Grace Bamisile.
- Brother of Michael and Daniel.
- · Majoring in public relations.

Player Pages Game 1 - Radford



CARTIER DIARRA (Car-tee-YARE JOTT-ah)

Graduate student | 6-4 | 185 G | Florence, S.C.

High School/Last School
West Florence/Kansas State

Masters: Consumer studies

WABISSA **BEDE** (wa-BEE-sah BEE-dee)

Graduate student | 6-1 | 195 G | North Andover, Mass.

High School
Cushing Academy

Masters: Agricultural & life sciences with a concentration in leadership

3

2020 First-Team Academic All-Big 12

AT THE RIM

- Played in 95 games, drawing 58 starts at Kansas State.
- Averaged 13.3 points, 3.8 rebounds, 4.2 assists and 1.8 steals per game in 2019-20 and was one of only seven players nationally to average that stat line or better.
- One of only two Big 12 players to rank in the league's top five in assists and steals and top 15 for scoring this past season.
- Led the Wildcats in 20-point games, boasting five in 2019-20.
- Earned Big 12 Player of the Week after scoring a career-high 25 points against Tulsa thanks to a career-best six 3-pointers
- Had 15 games of owning two or more steals this past year.
- Posted the first 10-assist outing by a Kansas State player since 2014 and led the Wildcats in assists in 21 games last year.
- Born in Manhattan, New York on Feb. 6.
- Son of Sirima Diarra and Danyelle Lee.
- Brother of Abraham, Cyncere and LadiRoyale.
- Earned his undergraduate degree at Kansas State in human development and family sciences.

CAREER HIGHS

Statistic	Value	
Points	25	vs Tulsa 12/29/19, vs West Virginia 01/18/20
Rebounds	8	vs Marquette 12/07/19
Assists	10	vs Alabama St. 12/11/19
Steals	5	vs Florida A&M 12/02/19, vs Bradley 11/27/19
Blocks	3	at Iowa St. 02/08/20
FG Made	8	vs North Dakota St. 11/05/19, vs Tulsa 12/29/19, vs West Virginia 01/18/20
FG Attempts	21	vs North Dakota St. 11/05/19
3FG Made	6	vs Tulsa 12/29/19
3FG Attempts	11	at Iowa St. 02/08/20, vs Tulsa 12/29/19
FT Made	8	at Oklahoma St. 03/04/20, vs Mississippi St. 12/14/19
FT Attempts	12	vs Mississippi St. 12/14/19

CAREER STATS

C/ 1111		J																		
				Field G	oals	3-Poi	nt	F-Thro	ws		Rebo	unds	;						Sco	ring
SEASON	TEAM	GP-GS	MIN/AVG	FG-FGA	FG%	3FG-FGA	3FG%	FT-FTA	FT%	OFF	DEF	TOT	AVG	PF-FO	AST	то	BLK	STL	PTS	AVG
2017-18	KState	37-22	879/23.8	90-192	.469	34-84	.405	47-65	.723	22	71	93	2.5	89-3	73	69	3	28	261	7.1
2018-19	KState	26-9	662/25.5	55-136	.404	27-74	.365	40-57	.702	19	66	85	3.3	53-1	44	44	8	24	177	6.8
2019-20	KState	32-27	997/31.2	148-359	.412	51-167	.305	79-118	.669	21	101	122	3.8	77-4	134	103	10	58	426	13.3
TOTAL FO	R Hokies	0-0	0/0.0	0-0	.000	0-0	.000	0-0	.000	0	0	0	0.0	0-0	0	0	0	0	0	0.0
TOT	ΔI	95.50	2529/26 7	202-607	426	112-225	245	166-240	602	62	220	200	2.2	210.0	251	216	21	110	964	0.1

2018-19 ACC Academic Honor Roll

AT THE RIM

- Played in all 32 games, starting each contest.
- Fourth in the ACC in assists per game (5.55) and first in assist-turnover ratio (3.31) last year. Then was fourth in ACC-only games with 5.00 assists p/g and second with a 2.70 A/TO ratio.
- Filled up the stat sheet against North Carolina (3/10) in the first round of the ACC Tournament, collecting five points, five rebounds, five assists, two blocks and a steal.
- Dished out five assists, scored two points, pulled down a board and owned one block at Notre Dame (3/7).
- Posted two points, five rebounds and four assists at No. 11/10 Louisville (3/1).
- Played in 35 games, starting 28 of those in 2018-19.

CAREER HIGHS

Statistic	Value	
Points	14	vs UMES 12/28/18
Rebounds	9	vs Coppin St. 11/08/19
Assists	10	vs Coppin St. 11/08/19, vs Delaware St. 11/20/19
Steals	4	4 times
Blocks	2	4 times
FG Made	6	vs Duke 12/06/19
FG Attempts	13	vs BYU 11/27/19
3FG Made	4	vs UMES 12/28/18
3FG Attempts	5	vs Duke 02/26/19, vs BYU 11/27/19
FT Made	6	vs Houston Baptist 11/21/17
FT Attempts	9	vs Michigan St. 11/25/19

GAME-BY-GAME STATS

				100	aı	3-Point	ers	Free ti	nrows		Kebo	unas								
Opponent	Date	GS	MIN	FG-FGA	PCT	3FG-3FGA	PCT	FT-FTA	PCT	OFF	DEF	TOT	AVG	PF	Α	T/O	BLK	STL	PTS	AVG
at Clemson	11/05/2019	*	31:44	2-4	.500	0-1	.000	3-4	.750	0	8	8	8.0	3	6	3	1	0	7	7.0
Coppin St.	11/08/2019	*	24:15	1-4	.250	1-3	.333	0-0	.000	0	9	9	8.5	2	10	2	0	2	3	5.0
USC Upstate	11/13/2019	*	25:44	3-8	.375	1-2	.500	0-0	.000	0	2	2	6.3	2	8	2	1	1	7	5.7
Lehigh	11/16/2019	*	25:14	2-6	.333	0-2	.000	0-0	.000	0	3	3	5.5	1	6	1	0	3	4	5.3
Delaware St.	11/20/2019	*	23:15	2-3	.667	1-2	.500	0-2	.000	0	5	5	5.4	0	10	0	0	1	5	5.2
vs Michigan St.	11/25/2019	*	30:43	3-10	.300	0-3	.000	5-9	.556	0	3	3	5.0	4	5	2	1	0	11	6.2
vs Dayton	11/26/2019	*	33:34	2-9	.222	0-4	.000	2-3	.667	0	2	2	4.6	3	6	1	0	3	6	6.1
vs BYU	11/27/2019	*	34:07	5-13	.385	1-5	.200	0-1	.000	1	3	4	4.5	2	7	2	0	0	11	6.8
Duke	12/06/2019	*	35:03	6-10	.600	0-1	.000	0-0	.000	0	4	4	4.4	0	5	2	0	0	12	7.3
Chattanooga	12/11/2019	*	38:26	3-7	.429	1-1	1.000	0-0	.000	2	6	8	4.8	1	7	2	1	1	7	7.3
Gardner-Webb	12/15/2019	*	24:18	3-5	.600	1-2	.500	1-2	.500	1	0	1	4.5	1	5	2	0	0	8	7.4
VMI	12/21/2019	*	29:36	1-3	.333	0-1	.000	2-2	1.000	0	3	3	4.3	0	2	1	0	0	4	7.1
UMES	12/29/2019	*	19:55	0-4	.000	0-2	.000	0-0	.000	0	3	3	4.2	0	6	0	1	1	0	6.5
at Virginia	01/04/2020	*	30:23	0-2	.000	0-1	.000	0-0	.000	0	4	4	4.2	3	2	2	0	2	0	6.1
at Syracuse	01/07/2020	*	33:38	0-1	.000	0-0	.000	2-2	1.000	0	3	3	4.1	1	8	3	0	2	2	5.8
NC State	01/11/2020	*	27:40	0-3	.000	0-3	.000	2-2	1.000	0	2	2	4.0	2	7	2	0	2	2	5.6
at Wake Forest	01/14/2020	*	28:40	3-5	.600	0-2	.000	0-4	.000	1	2	3	3.9	4	9	2	0	0	6	5.6
Syracuse	01/18/2020	*	25:13	4-7	.571	1-3	.333	0-1	.000	2	3	5	4.0	4	3	0	0	0	9	5.8
North Carolina	01/22/2020	*	44:19	3-9	.333	1-2	.500	1-2	.500	0	5	5	4.1	2	8	1	0	2	8	5.9
at Boston College	01/25/2020	*	36:25	3-8	.375	1-2	.500	2-3	.667	0	5	5	4.1	5	5	2	0	4	9	6.1
at Miami (FL)	01/28/2020	*	37:11	0-5	.000	0-1	.000	1-4	.250	1	1	2	4.0	1	8	6	2	2	1	5.8
Florida St.	02/01/2020	*	32:02	2-6	.333	0-2	.000	0-0	.000	0	5	5	4.0	2	6	2	0	1	4	5.7
at Georgia Tech	02/04/2020	*	15:53	1-1	1.000	1-1	1.000	0-0	.000	0	1	1	3.9	3	2	1	2	0	3	5.6
Boston College	02/08/2020	*	32:36	2-6	.333	1-3	.333	0-0	.000	0	2	2	3.8	2	3	2	0	1	5	5.6
Pittsburgh	02/15/2020	*	21:06	1-3	.333	0-2	.000	0-0	.000	1	2	3	3.8	3	3	0	0	0	2	5.4
Miami (FL)	02/19/2020	*	48:01	3-9	.333	1-4	.250	1-3	.333	0	5	5	3.8	1	6	1	1	2	8	5.5
at Duke	02/22/2020	*	28:31	1-6	.167	1-2	.500	0-0	.000	1	3	4	3.9	1	2	2	1	0	3	5.4
Virginia	02/26/2020	*	22:22	2-4	.500	1-2	.500	0-0	.000	0	2	2	3.8	0	3	2	0	1	5	5.4
at Louisville	03/01/2020	*	21:51	1-2	.500	0-1	.000	0-0	.000	0	5	5	3.8	2	4	1	0	0	2	5.3
Clemson	03/04/2020	*	27:47	2-2	1.000	0-0	.000	0-0	.000	0	1	1	3.7	2	5	1	1	1	4	5.3
at Notre Dame	03/07/2020	*	26:11	1-2	.500	0-0	.000	0-0	.000	0	1	1	3.6	1	5	2	1	0	2	5.2
vs North Carolina	03/10/2020	*	33:02	2-6	.333	0-3	.000	1-2	.500	0	5	5	3.7	2	5	1	2	1	5	5.2
Totals		32	948:45	64-173	.370	14-63	.222	23-46	.500	10	108	118	3.7	60	177	53	15	33	165	5.2

CAREER STATS

SEASON	TEAM	GP-GS	MIN/AVG	FG-FGA	FG%	3FG-FGA	3FG%	FT-FTA	FT%	OFF	DEF	TOT	AVG	PF-FO	AST	то	BLK	STL	PTS	AVG
2017-18	Hokies	28-0	233/8.3	25-51	.490	9-17	.529	11-18	.611	4	20	24	0.9	27-1	23	9	3	7	70	2.5
2018-19	Hokies	35-26	886/25.3	51-127	.402	23-65	.354	7-13	.538	8	78	86	2.5	58-0	82	37	3	38	132	3.8
2019-20	Hokies	32-32	949/29.6	64-173	.370	14-63	.222	23-46	.500	10	108	118	3.7	60-1	177	53	15	33	165	5.2
тот	AL	95-58	2068/21.8	140-351	.399	46-145	.317	41-77	.532	22	206	228	2.4	145-2	282	99	21	78	367	3.9

Game 1 - Radford Player Pages



NAHIEM ALLEYNE (na-HEEM ah-LEAN)

Sophomore | 6-4 | 195 G | Buford, Ga.

High School Mountain View

Major: Human Development



DAVID **N'GUESSAN** (GEW-sahn)

Freshman | 6-9 | 205 F | De Lier, Netherlands

High School Mt. Zion Prep

Major: Sociology

5

2019-20 ACC Men's Basketball All-Academic Team

AT THE RIM

- Played in all 32 games, drawing 27 starts.
- Tallied two points, one rebound and a steal against North Carolina (3/10) in the first round of the ACC Tournament.
- Arguably his best game last season came against Chattanooga (12/11), racking up a career-high 22 points thanks to three 3-pointers and a perfect clip (5-for-5) from the line.
- Two-year letterwinner at Mountain View High School.
- GHSA All-State and All-Region.
- Averaged 17.2 points per game and made 63 three-pointers in the 2018-19 season.
- A three-star on 247 Sports.
- Ranked as the 21st-best player in the state of Georgia.

CAREER HIGHS

Statistic	Value	
Points	22	vs Chattanooga 12/11/19
Rebounds	5	vs Boston College 02/08/20, vs Chattanooga 12/11/19
Assists	4	4 times
Steals	2	vs Michigan St. 11/25/19
Blocks	2	vs Delaware St. 11/20/19
FG Made	7	vs Delaware St. 11/20/19, vs Chattanooga 12/11/19
FG Attempts	16	vs Boston College 02/08/20
3FG Made	5	vs Delaware St. 11/20/19, vs Syracuse 01/18/20
3FG Attempts	10	vs Boston College 02/08/20
FT Made	5	at Clemson 11/05/19, vs Chattanooga 12/11/19, at Wake Forest 01/14/20
FT Attempts	6	at Clemson 11/05/19, at Wake Forest 01/14/20

GAME-BY-GAME STATS

				Tota	al	3-Point	ers	Free t	hrows		Rebo	und	5							
Opponent	Date	GS	MIN	FG-FGA	PCT	3FG-3FGA	PCT	FT-FTA	PCT	OFF	DEF	тот	AVG	PF	Α	T/O	BLK	STL	PTS	AVC
at Clemson	11/05/2019		22:44	2-9	.222	2-6	.333	5-6	.833	0	3	3	3.0	1	1	1	0	1	11	11.0
Coppin St.	11/08/2019	*	23:28	6-8	.750	4-6	.667	2-2	1.000	0	2	2	2.5	0	0	1	0	0	18	14.5
USC Upstate	11/13/2019	*	25:13	3-6	.500	1-3	.333	2-3	.667	0	2	2	2.3	0	4	0	1	0	9	12.7
Lehigh	11/16/2019	*	20:43	1-7	.143	0-3	.000	3-4	.750	0	2	2	2.3	0	1	0	0	0	5	10.8
Delaware St.	11/20/2019	*	31:15	7-11	.636	5-9	.556	1-1	1.000	0	4	4	2.6	0	1	0	2	1	20	12.6
vs Michigan St.	11/25/2019	*	33:51	3-10	.300	2-4	.500	2-3	.667	0	3	3	2.7	2	1	0	0	2	10	12.2
vs Dayton	11/26/2019	*	30:57	3-8	.375	0-1	.000	3-5	.600	0	2	2	2.6	2	3	1	0	0	9	11.7
vs BYU	11/27/2019	*	36:28	5-8	.625	2-4	.500	0-0	.000	0	3	3	2.6	1	4	2	1	0	12	11.8
Duke	12/06/2019	*	32:25	2-6	.333	1-3	.333	1-2	.500	2	0	2	2.6	0	1	1	0	1	6	11.1
Chattanooga	12/11/2019	*	35:32	7-13	.538	3-7	.429	5-5	1.000	1	4	5	2.8	1	0	2	0	0	22	12.2
Gardner-Webb	12/15/2019	*	23:15	0-4	.000	0-2	.000	0-0	.000	0	2	2	2.7	1	1	1	0	0	0	11.1
VMI	12/21/2019	*	27:43	2-7	.286	0-2	.000	1-3	.333	0	2	2	2.7	0	2	1	0	0	5	10.6
UMES	12/29/2019	*	25:05	1-10	.100	0-5	.000	3-3	1.000	1	0	1	2.5	0	2	1	0	0	5	10.2
at Virginia	01/04/2020	*	22:14	1-9	.111	0-1	.000	0-0	.000	0	2	2	2.5	2	0	0	0	1	2	9.6
at Syracuse	01/07/2020	*	22:55	2-6	.333	2-6	.333	0-2	.000	1	2	3	2.5	3	1	2	0	0	6	9.3
NC State	01/11/2020	*	21:18	1-6	.167	1-1	1.000	2-3	.667	0	4	4	2.6	2	2	0	0	0	5	9.1
at Wake Forest	01/14/2020		17:58	2-3	.667	1-2	.500	5-6	.833	0	2	2	2.6	2	0	0	0	1	10	9.1
Syracuse	01/18/2020		28:32	6-7	.857	5-6	.833	0-0	.000	0	3	3	2.6	1	4	0	0	0	17	9.6
North Carolina	01/22/2020		33:47	4-11	.364	3-9	.333	0-0	.000	0	2	2	2.6	0	3	0	0	0	11	9.6
at Boston College	01/25/2020		23:07	4-9	.444	2-4	.500	0-1	.000	0	3	3	2.6	3	0	1	1	0	10	9.7
at Miami (FL)	01/28/2020	*	17:51	3-4	.750	1-2	.500	0-0	.000	0	2	2	2.6	2	0	0	0	1	7	9.5
Florida St.	02/01/2020	*	21:56	2-6	.333	1-4	.250	2-2	1.000	0	0	0	2.5	3	1	1	0	0	7	9.4
at Georgia Tech	02/04/2020	*	30:03	2-5	.400	1-4	.250	0-0	.000	1	1	2	2.4	3	2	1	0	0	5	9.2
Boston College	02/08/2020	*	37:12	5-16	.313	3-10	.300	3-3	1.000	0	5	5	2.5	5	2	0	0	0	16	9.5
Pittsburgh	02/15/2020	*	29:43	3-6	.500	1-4	.250	0-0	.000	0	1	1	2.5	2	4	3	0	0	7	9.4
Miami (FL)	02/19/2020	*	29:03	4-8	.500	1-3	.333	0-0	.000	0	3	3	2.5	1	0	0	0	1	9	9.4
at Duke	02/22/2020	*	20:46	3-8	.375	1-3	.333	2-3	.667	0	1	1	2.4	4	1	1	0	0	9	9.4
Virginia	02/26/2020	*	23:35	1-5	.200	0-1	.000	0-0	.000	0	1	1	2.4	2	1	0	1	0	2	9.1
at Louisville	03/01/2020	*	27:06	4-7	.571	4-5	.800	0-0	.000	0	3	3	2.4	2	1	2	0	1	12	9.2
Clemson	03/04/2020	*	19:32	1-3	.333	1-2	.500	0-0	.000	0	3	3	2.4	3	2	2	0	0	3	9.0
at Notre Dame	03/07/2020	*	21:29	2-5	.400	1-2	.500	4-4	1.000	0	1	1	2.4	3	1	2	0	1	9	9.0
vs North Carolina	03/10/2020	*	14:54	0-6	.000	0-2	.000	2-2	1.000	0	1	1	2.3	0	0	1	0	1	2	8.8
Totals	. ,,,,,,,,,,,,,,,,,,,,,,,,,,,,,,,,,,,,,	27	831:41	92-237	.388	49-126	.389	48-63	.762	6	69	75	2.3	51	46	27	6	12	281	8.8

CAREER STATS

				Field G	ioals	3-Poi	nt	F-Thr	ows		Rebo	und	5						Sco	ring
SEASON	TEAM	GP-GS	MIN/AVG	FG-FGA	FG%	3FG-FGA	3FG%	FT-FTA	FT%	OFF	DEF	TOT	AVG	PF-FO	AST	то	BLK	STL	PTS	AVG
2019-20	Hokies	32-27	832/26.0	92-237	.388	49-126	.389	48-63	.762	6	69	75	2.3	51-1	46	27	6	12	281	8.8
TOT	AL	32-27	832/26.0	92-237	.388	49-126	.389	48-63	.762	6	69	75	2.3	51-1	46	27	6	12	281	8.8

AT THE RIM

- A consensus three-star by Rivals and 247 Sports.
- Averaged 15 points, seven rebounds and three assists per game at Mt. Zion Prep during the 2019-20 season.
- Coached by head coach Roderick Harrison and associate head coach Brian Scott.
- · Was a team captain.
- Led the Warriors to two elite eight appearances in the National Prep School Championship.
- Rated 39th-best power forward and sixth-best player in the state of Maryland on 247 Sports.
- Tabbed the 36th-best forward by Rivals.
- · Chose the Hokies over St. Joseph's, VCU and Washington St.
- · Born in De Lier, The Netherlands.
- Son of Pierre and Ester N'Guessan.
- Brother of Rick, Sander and Lucas.
- His brother Lucas played basketball at East Tennessee State.
- Majoring in sociology.

Player Pages Game 1 - Radford



GRANT YATES

r-Sophomore | 6-8 | 205 F | Gainesville, Va.

High School/Last School
Battlefield/Christopher Newport

Major: Finance - investment management

GILL WILLIAMSON

Freshman | 6-8 | 195 F | Richmond, Va.

High School
St. Christopher's

Major: Business management

11

AT THE RIM

- · Sat out 2019-20 due to NCAA transfer rules.
- Walk-on after transferring from Christopher Newport University.
- At Christopher Newport, he appeared in 19 games as a freshman in the 2018-19 season.
- Scored 17 points and grabbed 11 rebounds on the season. High School: Played all four years for head coach Randall Bills at Battlefield High School.
- Helped lead team to Northern District championship.
- Born in Fairfax, Virginia.
- Son of Brad and Signe Yates.
- · Has one sister, Ella.

AT THE RIM

- A three-sport athlete in high school at St. Christopher's, playing basketball, football and lacrosse.
- All-conference basketball player for head coach Hamil Jones, while being an all-state quarterback under head coach Lance Clelland in football and a three-year letterwinner for head coach John Burke in lacrosse.
- · Honor roll student and three-time merit list member.
- · Chose the Hokies over JMU and Virginia.
- Born in Richmond, Virginia.
- · Son of Randy and Karen Williamson.
- · Has two sisters, Elise and Madison.

Game 1 - Radford Player Pages



DARIUS MADDOX

Freshman | 6-5 | 185 G | Bowie, Md. *High School* Oak Hill Academy

Major: Sports media & analytics

3

JALEN CONE

Sophomore | 5-10 | 165 G | Walkertown, N.C.

High School Walkertown

Major: Human Development

15

AT THE RIM

- Scored over 350 points last year at St. John's High School.
- Led the Cadets to a 27-12 record and finishing with a top-10 ranking in the state via MaxPreps.
- Rated 92nd overall and the 20th-best shooting guard on Rivals.
- Tabbed 93rd overall and 22nd-best shooting guard on ESPN.
- Ranks 84th overall and the 14th-best shooting guard on 247 Sports.
- Chose the Hokies over Cincinnati, Creighton, Georgetown and Seton Hall.
- Born in Rochester, New York.
- Son of Shawn and Stephanie Maddox.
- Brother of Lauryn, Destiny and Justice.
- Majoring in sports media and analytics.

AT THE RIM

- Played in all 32 games, drawing three starts.
- Made 2.20 triples per game in ACC play, which is sixth.
- Had a double-figure scoring outing against North Carolina (3/10) in the first round of the ACC Tournament, collecting 11 points, one rebound, an assist and a steal.
- Posted a team-high 15 points off of five 3-pointers, one rebound and an assist at No. 11/10 Louisville (3/1).
- Recorded eight points, including two 3-pointers, and one rebound against [RV/RV] Virginia (2/26).
- Had a career-high 20 points versus Miami (Fla.) (2/19).
- Reclassified from the 2020 class and graduated from high school this past summer a year early.
- Ranked 53rd in the ESPN 100 rankings for the Class of 2020.
- Has a daughter named Ivy Faithe Cone.

CAREER HIGHS

Statistic	Value	
Points	20	vs Miami (FL) 02/19/20
Rebounds	7	vs North Carolina 01/22/20
Assists	4	vs Lehigh 11/16/19
Steals	2	at Notre Dame 03/07/20
Blocks	1	vs North Carolina 01/22/20
FG Made	6	vs North Carolina 01/22/20
FG Attempts	14	vs Miami (FL) 02/19/20
3FG Made	6	vs North Carolina 01/22/20
3FG Attempts	11	vs North Carolina 01/22/20
FT Made	7	at Georgia Tech 02/04/20
FT Attempts	7	vs Miami (FL) 02/19/20, at Georgia Tech 02/04/20

GAME-BY-GAME STATS

Opponent Date GS			Tot	al	3-Point	ers	Free t			Rebo										
Opponent	Date	GS	MIN	FG-FGA	PCT	3FG-3FGA	PCT	FT-FTA	PCT	OFF	DEF	тот	AVG	PF	Α	T/O	BLK	STL	PTS	AVG
at Clemson	11/05/2019		08:16	1-2	.500	1-1	1.000	0-0	.000	0	1	1	1.0	0	0	0	0	0	3	3.0
Coppin St.	11/08/2019		15:45	2-7	.286	1-4	.250	0-0	.000	0	1	1	1.0	2	0	3	0	0	5	4.0
USC Upstate	11/13/2019		14:16	4-5	.800	3-3	1.000	0-0	.000	0	1	1	1.0	3	0	1	0	0	11	6.3
Lehigh	11/16/2019		14:46	3-5	.600	2-4	.500	0-0	.000	0	1	1	1.0	2	4	1	0	0	8	6.8
Delaware St.	11/20/2019		17:55	5-8	.625	5-7	.714	2-2	1.000	1	0	1	1.0	1	1	2	0	1	17	8.8
vs Michigan St.	11/25/2019		09:17	1-1	1.000	0-0	.000	0-1	.000	0	2	2	1.2	3	0	2	0	0	2	7.7
vs Dayton	11/26/2019		07:20	0-1	.000	0-0	.000	0-0	.000	0	0	0	1.0	2	0	1	0	0	0	6.6
vs BYU	11/27/2019		05:53	0-3	.000	0-2	.000	2-2	1.000	0	0	0	0.9	1	0	0	0	0	2	6.0
Duke	12/06/2019		04:57	1-3	.333	0-0	.000	0-0	.000	0	0	0	0.8	0	0	0	0	0	2	5.6
Chattanooga	12/11/2019		14:26	1-3	.333	1-1	1.000	0-0	.000	0	1	1	0.8	1	0	1	0	0	3	5.3
Gardner-Webb	12/15/2019		15:42	2-6	.333	1-5	.200	1-1	1.000	0	1	1	0.8	0	1	1	0	0	6	5.4
VMI	12/21/2019		12:38	2-6	.333	2-3	.667	3-3	1.000	0	1	1	0.8	1	0	0	0	0	9	5.7
UMES	12/29/2019		25:11	4-7	.571	3-4	.750	0-0	.000	0	4	4	1.1	2	1	0	0	0	11	6.1
at Virginia	01/04/2020		09:30	0-3	.000	0-2	.000	0-0	.000	0	1	1	1.1	2	0	2	0	0	0	5.6
at Syracuse	01/07/2020		18:46	5-7	.714	5-7	.714	4-4	1.000	0	1	1	1.1	1	1	1	0	0	19	6.5
NC State	01/11/2020		21:13	3-8	.375	2-4	.500	2-2	1.000	0	1	1	1.1	2	0	0	0	0	10	6.8
at Wake Forest	01/14/2020		22:14	5-8	.625	4-6	.667	1-2	.500	0	0	0	1.0	0	0	0	0	1	15	7.2
Syracuse	01/18/2020	*	32:08	5-11	.455	4-8	.500	0-0	.000	0	0	0	0.9	2	1	1	0	0	14	7.6
North Carolina	01/22/2020	*	35:15	6-13	.462	6-11	.545	0-0	.000	1	6	7	1.3	3	2	2	1	0	18	8.2
at Boston College	01/25/2020	*	22:48	2-5	.400	2-4	.500	0-0	.000	0	0	0	1.2	4	1	3	0	0	6	8.1
at Miami (FL)	01/28/2020		14:33	0-2	.000	0-2	.000	0-0	.000	0	2	2	1.2	3	0	1	0	0	0	7.7
Florida St.	02/01/2020		12:22	1-3	.333	1-2	.500	0-0	.000	0	1	1	1.2	0	0	0	0	0	3	7.5
at Georgia Tech	02/04/2020		24:28	0-3	.000	0-2	.000	7-7	1.000	0	0	0	1.2	1	1	1	0	0	7	7.4
Boston College	02/08/2020		15:22	3-4	.750	0-1	.000	0-0	.000	1	0	1	1.2	1	0	0	0	0	6	7.4
Pittsburgh	02/15/2020		18:54	4-6	.667	4-5	.800	0-0	.000	0	1	1	1.2	0	1	1	0	1	12	7.6
Miami (FL)	02/19/2020		35:51	5-14	.357	4-9	.444	6-7	.857	0	0	0	1.1	2	2	1	0	0	20	8.0
at Duke	02/22/2020		22:56	2-9	.222	2-7	.286	0-0	.000	0	2	2	1.1	1	1	0	0	0	6	8.0
Virginia	02/26/2020		17:38	3-6	.500	2-5	.400	0-0	.000	1	0	1	1.1	0	0	1	0	0	8	8.0
at Louisville	03/01/2020		27:31	5-12	.417	5-10	.500	0-1	.000	0	1	1	1.1	1	1	2	0	0	15	8.2
Clemson	03/04/2020		25:01	2-6	.333	2-6	.333	0-0	.000	0	1	1	1.1	1	1	1	0	0	6	8.1
at Notre Dame	03/07/2020		21:06	0-8	.000	0-7	.000	0-0	.000	0	1	1	1.1	1	2	1	0	2	0	7.9
vs North Carolina	03/10/2020		25:30	3-11	.273	2-8	.250	3-3	1.000	0	1	1	1.1	4	1	0	0	1	11	8.0
Totals		3	589:29	80-196	.408	64-140	.457	31-35	.886	4	32	36	1.1	47	22	30	1	6	255	8.0

CAREER STATS

				Field G	ioals	3-Poi	int	F-Thr	ows		Rebo	und	3						Scor	ring
SEASON	TEAM	GP-GS	MIN/AVG	FG-FGA	FG%	3FG-FGA	3FG%	FT-FTA	FT%	OFF	DEF	тот	AVG	PF-FO	AST	то	BLK	STL	PTS	AVG
2019-20	Hokies	32-3	589/18.4	80-196	.408	64-140	.457	31-35	.886	4	32	36	1.1	47-0	22	30	1	6	255	8.0
TOT	AL	32-3	589/18.4	80-196	.408	64-140	.457	31-35	.886	4	32	36	1.1	47-0	22	30	1	6	255	8.0



Player Pages Game 1 - Radford



JOHN **OJIAKO** (OH-gee-ah-co)

Sophomore | 6-10 | 235 F | Lagos, Nigeria

High School Admiral Farragut

Major: Human nutrition, foods and exercise

KEVE **ALUMA** ((Kev-aye)

r-Junior | 6-9 | 235 F | Berlin, Md.

High School/Last School
Stephen Decatur/Wofford

Major: Human Development

22

AT THE RIM

- Played in 31 games, drawing two starts.
- Tallied four points, seven rebounds and two blocks vs. North Carolina (3/10) in the first round of the ACC Tournament.
- In his second straight start, recorded two points, three rebounds and an assist at No. 11/0 Louisville (3/1).
- Earned the first start of his career against [RV/RV] Virginia (2/26), logging two points, three rebounds and a block.
- Played a career-high 23 minutes and swatted a career-best five blocks and had six rebounds & six points vs. Miami (2/19).
- Originally from Nigeria, played his high school basketball first in Kentucky and last year in St. Petersburg, Florida.
- Rated as No. 25 center in the nation and No. 10 player in Florida by ESPN.
- Three-star prospect on 247 Sports and Rivals.com.
- Hopes to become a medical doctor.

CAREER HIGHS

Statistic	Value	
Points	15	vs UMES 12/29/19
Rebounds	9	vs Pittsburgh 02/15/20, vs Gardner-Webb 12/15/19
Assists	1	at Louisville 03/01/20, vs VMI 12/21/19
Steals	2	vs USC Upstate 11/13/19
Blocks	5	vs Miami (FL) 02/19/20
FG Made	5	vs UMES 12/29/19
FG Attempts	10	vs UMES 12/29/19
FT Made	5	vs UMES 12/29/19
FT Attempts	6	vs UMES 12/29/19

GAME-BY-GAME STATS

				Tot	al	3-Point	ers	Free ti				unds								
Opponent	Date	GS	MIN	FG-FGA		3FG-3FGA		FT-FTA		OFF	DEF	тот	AVG	PF	Α	T/O	BLK	STL	PTS	AVG
at Clemson	11/05/2019		04:19	0-0	.000	0-0	.000	0-0	.000	0	1	1	1.0	0	0	0	0	0	0	0.0
Coppin St.	11/08/2019		14:42	2-4	.500	0-0	.000	2-2	1.000	1	1	2	1.5	2	0	1	1	0	6	3.0
USC Upstate	11/13/2019		15:00	2-2	1.000	0-0	.000	0-0	.000	2	1	3	2.0	1	0	0	2	2	4	3.3
Lehigh	11/16/2019		13:02	0-1	.000	0-0	.000	0-0	.000	2	0	2	2.0	0	0	1	0	0	0	2.5
Delaware St.	11/20/2019		20:09	3-6	.500	0-0	.000	3-5	.600	3	4	7	3.0	4	0	2	1	0	9	3.8
vs Michigan St.	11/25/2019		10:06	1-1	1.000	0-0	.000	0-0	.000	1	1	2	2.8	0	0	0	1	0	2	3.5
vs Dayton	11/26/2019		11:57	2-3	.667	0-0	.000	0-2	.000	1	0	1	2.6	0	0	0	0	0	4	3.6
vs BYU	11/27/2019		04:56	1-2	.500	0-0	.000	0-0	.000	1	1	2	2.5	2	0	1	0	0	2	3.4
Duke	12/06/2019		06:24	1-2	.500	0-0	.000	0-0	.000	0	0	0	2.2	0	0	0	0	0	2	3.2
Chattanooga	12/11/2019		04:56	1-2	.500	0-0	.000	0-0	.000	0	1	1	2.1	1	0	0	0	0	2	3.1
Gardner-Webb	12/15/2019		21:01	1-2	.500	0-0	.000	2-3	.667	2	7	9	2.7	2	0	0	0	0	4	3.2
VMI	12/21/2019		10:44	1-2	.500	0-0	.000	0-1	.000	0	0	0	2.5	3	1	0	2	1	2	3.1
UMES	12/29/2019		20:03	5-10	.500	0-0	.000	5-6	.833	4	4	8	2.9	1	0	0	3	1	15	4.0
at Virginia	01/04/2020		07:57	0-0	.000	0-0	.000	0-0	.000	0	1	1	2.8	0	0	0	0	0	0	3.7
at Syracuse	01/07/2020		06:16	1-2	.500	0-0	.000	0-1	.000	2	0	2	2.7	1	0	0	0	0	2	3.6
NC State	01/11/2020		08:16	0-0	.000	0-0	.000	0-0	.000	0	1	1	2.6	0	0	1	1	1	0	3.4
at Wake Forest	01/14/2020		08:21	0-1	.000	0-0	.000	0-0	.000	1	1	2	2.6	5	0	0	2	0	0	3.2
North Carolina	01/22/2020		07:38	2-2	1.000	0-0	.000	1-2	.500	2	0	2	2.6	4	0	0	0	0	5	3.3
at Boston College	01/25/2020		03:22	0-0	.000	0-0	.000	0-0	.000	0	2	2	2.5	0	0	0	0	0	0	3.1
at Miami (FL)	01/28/2020		03:21	0-2	.000	0-0	.000	0-0	.000	0	1	1	2.5	1	0	1	0	0	0	3.0
Florida St.	02/01/2020		09:57	0-0	.000	0-0	.000	0-0	.000	1	0	1	2.4	0	0	0	0	0	0	2.8
at Georgia Tech	02/04/2020		04:53	1-1	1.000	0-0	.000	0-0	.000	0	1	1	2.3	1		0	0	0	2	2.8
Boston College	02/08/2020		06:13	0-1	.000	0-0	.000	0-0	.000	0	1	1	2.3	2	0	1	0	0	0	2.7
Pittsburgh	02/15/2020		14:08	2-3	.667	0-0	.000	0-0	.000	3	6	9	2.5	1		1	1	1	4	2.7
Miami (FL)	02/19/2020		23:28	2-4	.500	0-0	.000	2-2	1.000	2	4	6	2.7	4	0	1	5	0	6	2.8
at Duke	02/22/2020		19:57	3-4	.750	0-0	.000	0-0	.000	0	4	4	2.7	5	0	1	1	0	6	3.0
Virginia	02/26/2020	*	09:12	1-1	1.000	0-0	.000	0-0	.000	0	3	3	2.7	0	0	0	1	0	2	2.9
at Louisville	03/01/2020	*	13:51	1-2	.500	0-0	.000	0-0	.000	2	1	3	2.8	3	1	2	0	0	2	2.9
Clemson	03/04/2020		05:25	0-0	.000	0-0	.000	0-0	.000	0	1	1	2.7	2	0	3	0	0	0	2.8
at Notre Dame	03/07/2020		01:08	0-0	.000	0-0	.000	0-0	.000	0	0	0	2.6	0	0	0	0	0	0	2.7
vs North Carolina	03/10/2020		14:26	0-1	.000	0-0	.000	4-4	1.000	5	2	7	2.7	2	0	1	2	0	4	2.7
Totals		2	325:08	33-61	.541	0-0	.000	19-28	.679	35	50	85	2.7	47	2	17	23	6	85	2.7

CAREER STATS

				Field G	ioals	3-Poi	int	F-Thr	ows	1	Rebo	und	S						Sco	ring
SEASON	TEAM	GP-GS	MIN/AVG	FG-FGA	FG%	3FG-FGA	3FG%	FT-FTA	FT%	OFF	DEF	тот	AVG	PF-FO	AST	то	BLK	STL	PTS	AVG
2019-20	Hokies	31-2	325/10.5	33-61	.541	0-0	.000	19-28	.679	35	50	85	2.7	47-2	2	17	23	6	85	2.7
тот	AL	31-2	325/10.5	33-61	.541	0-0	.000	19-28	.679	35	50	85	2.7	47-2	2	17	23	6	85	2.7

AT THE RIM

- Sat out 2019-20 due to NCAA transfer rules.
- Played in 68 games, including starting 34 contests, his sophomore season at Wofford.
- Averaged seven points and seven rebounds per game in 2018-19
- Racked up the second-most rebounds on the team with 239.
- Scored in double figures eight times and recorded two double-doubles
- Had a knack on the offensive glass, ranking fifth in the SoCon with 2.8 offensive rebounds per game in league action.
- In his free time, he enjoys playing soccer.

CAREER HIGHS

Statistic	Value	
Points	14	vs Mars Hill 11/23/18, vs The Citadel 01/03/19
Rebounds	12	vs Samford 01/24/19
Assists	4	at Oklahoma 11/18/18
Steals	3	vs Samford 01/24/19
Blocks	3	at Furman 02/23/19, at ETSU 02/07/19, vs VMI 03/09/19
FG Made	6	vs Chattanooga 01/26/19, vs Samford 01/24/19
FG Attempts	9	vs Samford 01/24/19
3FG Attempts	1	at High Point 11/10/18
FT Made	6	vs Mars Hill 11/23/18, at Mercer 01/31/19, vs Seton Hall 03/21/19
FT Attempts	9	at Mercer 01/31/19

CAREER STATS

					i ieiu o	vais	3-1-0		1 - 1 11111	J142		Keno	unus							300	ııııy
Г	SEASON	TEAM	GP-GS	MIN/AVG	FG-FGA	FG%	3FG-FGA	3FG%	FT-FTA	FT%	OFF	DEF	TOT	AVG	PF-FO	AST	то	BLK	STL	PTS	AVG
Γ	2017-18	WOF	33-2	439/13.3	30-53	.566	0-0	.000	24-42	.571	45	68	113	3.4	63-2	18	20	13	6	84	2.5
	2018-19	WOF	35-34	930/26.6	94-141	.667	0-1	.000	54-94	.574	92	147	239	6.8	81-3	34	36	31	23	242	6.9
T	OTAL FOR	Hokies	0-0	0/0.0	0-0	.000	0-0	.000	0-0	.000	0	0	0	0.0	0-0	0	0	0	0	0	0.0
Ī	TOTA	\L	68-36	1369/20.1	124-194	.639	0-1	.000	78-136	.574	137	215	352	5.2	144-5	52	56	44	29	326	4.8

24

Game 1 - Radford Player Pages



TYRECE RADFORD (TIE-reese)

r-Sophomore | 6-2 | 200 G | Baton Rouge, La.

High School
Cushing Academy

Major: Human development



JUSTYN MUTTS

r-Junior | 6-7 | 230 F | Millville, N.J.

High School/Last School
St. Augustine Prep/Delaware

Major: Agricultural & life sciences with a concentration in education

25

AT THE RIM

- Played in all 32 games, drawing 29 starts.
- One of two ACC players to average more than 10 points, six rebounds and shoot over 60 percent (NCSU's DJ Funderburk).
- Finished ranked 14th in the ACC in offensive rebounds per game with a 2.23 average. He had 70 on the year.
- Tallied four points, two rebounds and two assists against North Carolina (3/10) in the first round of the ACC Tournament.
- Owned eight points, seven rebounds and two steals at Notre Dame (3/7).
- Redshirted last year after being a four-year starter in the state of Louisana during prep days.
- All-State at McKinley as a senior, averaging 22 points and six rebounds as a senior, leading Panthers to state semifinals.

CAREER HIGHS

Statistic	Value	
Points	26	vs Miami (FL) 02/19/20
Rebounds	13	at Wake Forest 01/14/20
Assists	5	vs UMES 12/29/19, vs Syracuse 01/18/20
Steals	4	at Wake Forest 01/14/20
Blocks	2	vs Coppin St. 11/08/19, vs NC State 01/11/20
FG Made	10	vs Miami (FL) 02/19/20, at Miami (FL) 01/28/20
FG Attempts	21	vs Miami (FL) 02/19/20
3FG Made	1	vs Gardner-Webb 12/15/19
3FG Attempts	2	vs Lehigh 11/16/19, vs Gardner-Webb 12/15/19
FT Made	7	at Wake Forest 01/14/20
FT Attempts	12	at Wake Forest 01/14/20

GAME-BY-GAME STATS

				Tota	al	3-Point	ers	Free t	hrows		Rebo	unds								
Opponent	Date	GS	MIN	FG-FGA	PCT	3FG-3FGA	PCT	FT-FTA	PCT	OFF	DEF	TOT	AVG	PF	Α	T/O	BLK	STL	PTS	AVG
at Clemson	11/05/2019		12:31	1-2	.500	0-0	.000	2-2	1.000	1	3	4	4.0	1	0	0	0	0	4	4.0
Coppin St.	11/08/2019		20:36	5-7	.714	0-1	.000	0-1	.000	1	7	8	6.0	2	1	0	2	0	10	7.0
USC Upstate	11/13/2019	*	18:59	3-4	.750	0-0	.000	0-0	.000	2	2	4	5.3	1	1	1	1	2	6	6.7
Lehigh	11/16/2019	*	29:03	4-6	.667	0-2	.000	0-0	.000	6	5	11	6.8	1	2	0	0	1	8	7.0
Delaware St.	11/20/2019	*	20:04	3-4	.750	0-0	.000	3-4	.750	3	5	8	7.0	2	2	1	0	1	9	7.4
vs Michigan St.	11/25/2019	*	09:47	0-0	.000	0-0	.000	0-0	.000	1	0	1	6.0	1	0	0	0	1	0	6.2
vs Dayton	11/26/2019	*	20:12	2-3	.667	0-1	.000	2-2	1.000	1	1	2	5.4	3	1	1	0	1	6	6.1
vs BYU	11/27/2019	*	19:51	4-5	.800	0-0	.000	1-2	.500	2	0	2	5.0	1	1	0	0	0	9	6.5
Duke	12/06/2019	*	24:29	6-7	.857	0-0	.000	0-0	.000	3	4	7	5.2	1	0	0	0	0	12	7.1
Chattanooga	12/11/2019	*	33:37	3-6	.500	0-0	.000	2-4	.500	4	3	7	5.4	3	1	0	0	2	8	7.2
Gardner-Webb	12/15/2019	*	26:35	4-7	.571	1-2	.500	1-2	.500	2	8	10	5.8	1	0	1	0	1	10	7.5
VMI	12/21/2019	*	26:21	3-9	.333	0-1	.000	1-2	.500	7	3	10	6.2	0	4	0	1	1	7	7.4
UMES	12/29/2019	*	18:00	5-8	.625	0-1	.000	3-4	.750	1	1	2	5.8	0	5	0	0	2	13	7.8
at Virginia	01/04/2020	*	26:42	2-2	1.000	0-0	.000	4-6	.667	1	2	3	5.6	0	0	1	0	2	8	7.9
at Syracuse	01/07/2020	*	24:32	2-2	1.000	0-0	.000	3-4	.750	1	8	9	5.9	4	2	1	0	0	7	7.8
NC State	01/11/2020	*	30:10	8-11	.727	0-0	.000	2-2	1.000	2	7	9	6.1	1	1	0	2	0	18	8.4
at Wake Forest	01/14/2020	*	34:33	7-9	.778	0-0	.000	7-12	.583	2	11	13	6.5	2	1	0	0	4	21	9.2
Syracuse	01/18/2020	*	24:17	0-4	.000	0-0	.000	2-2	1.000	2	4	6	6.4	2	5	0	0	0	2	8.8
North Carolina	01/22/2020	*	20:50	1-3	.333	0-0	.000	0-0	.000	1	2	3	6.3	0	0	1	1	0	2	8.4
at Boston College	01/25/2020		18:08	3-4	.750	0-0	.000	1-2	.500	5	4	9	6.4	1	0	2	0	0	7	8.4
at Miami (FL)	01/28/2020	*	27:08	10-13	.769	0-0	.000	4-5	.800	3	5	8	6.5	4	1	1	0	3	24	9.1
Florida St.	02/01/2020	*	29:53	8-10	.800	0-1	.000	2-2	1.000	2	4	6	6.5	3	1	2	0	1	18	9.5
at Georgia Tech	02/04/2020	*	26:18	5-9	.556	0-0	.000	2-4	.500	1	2	3	6.3	1	1	1	0	0	12	9.6
Boston College	02/08/2020	*	37:19	5-11	.455	0-0	.000	0-1	.000	2	2	4	6.2	3	4	1	1	2	10	9.6
Pittsburgh	02/15/2020	*	36:28	3-5	.600	0-1	.000	2-2	1.000	1	2	3	6.1	2	4	2	1	1	8	9.6
Miami (FL)	02/19/2020	*	50:43	10-21	.476	0-0	.000	6-6	1.000	5	5	10	6.2	4	2	1	1	3	26	10.2
at Duke	02/22/2020	*	31:54	7-15	.467	0-1	.000	2-2	1.000	2	7	9	6.3	1	4	3	0	0	16	10.4
Virginia	02/26/2020	*	34:28	4-8	.500	0-0	.000	0-1	.000	1	3	4	6.3	0	2	1	0	1	8	10.3
at Louisville	03/01/2020	*	32:50	3-5	.600	0-1	.000	2-2	1.000	2	7	9	6.3	0	3	1	0	0	8	10.2
Clemson	03/04/2020	*	29:34	7-8	.875	0-0	.000	2-5	.400	1	5	6	6.3	1	4	2	0	0	16	10.4
at Notre Dame	03/07/2020	*	30:26	4-8	.500	0-0	.000	0-0	.000	1	6	7	6.4	0	0	1	0	2	8	10.4
vs North Carolina	03/10/2020	*	20:17	2-6	.333	0-0	.000	0-0	.000	1	1	2	6.2	1	2	0	0	0	4	10.2
Totals		29	846:35	134-222	.604	1-12	.083	56-81	.691	70	129	199	6.2	47	55	25	10	31	325	10.2

CAREER STATS

-					Field G	oals	3-Poi	nt	F-Thr	ows		Rebo	unds							Sco	ring
-	SEASON	TEAM	GP-GS	MIN/AVG	FG-FGA	FG%	3FG-FGA	3FG%	FT-FTA	FT%	OFF	DEF	TOT	AVG	PF-FO	AST	то	BLK	STL	PTS	AVG
ſ	2019-20	Hokies	32-29	847/26.5	134-222	.604	1-12	.083	56-81	.691	70	129	199	6.2	47-0	55	25	10	31	325	10.2
	TOT	AL	32-29	847/26.5	134-222	.604	1-12	.083	56-81	.691	70	129	199	6.2	47-0	55	25	10	31	325	10.2

AT THE RIM

- Played in all 33 games at Delaware, starting 32 of those contests.
- Averaged 12.2 points, 8.4 rebounds and 2.2 assists this past year.
- Led Delaware in rebounding and was fifth in the conference in rebounds per game with 8.4.
- Second on the team in points per game (12.2).
- Turned in 11 double-doubles, the third most in the league.
- Had 19 double-digit scoring outings and 13 double-figure rebounding efforts.
- Best game came against Hofstra, scoring a career-high 30 points.
- Became the first Delaware player since 1996 (Greg Smith) to post consecutive 20-point, 15-rebound games.
- Named CAA Co-Player of the Week on Dec. 2.
- Sat out the 2018-19 season after transferring from High Point.
- Appeared in 28 games at High Point, making 18 starts his freshman season in 2017-18.
- Big South All-Freshman Team.
- Led the team in blocks with 32 and ranked second in steals with 30.
- Scored in double figures seven times.
- Averaged 6.0 points per game.
- Born on Jan. 4, 1999.
- · Son of Jarett Mutts and Laketta Habersham.
- Siblings are Darone, Cachet, Tiana, Keenan, Marques and Deuce.
- Father, Jarett, played basketball for Rutgers-Camden.
- Chose the Hokies over Mississippi State and Houston.
- Graduated with a psychology degree from Delaware.

CAREER HIGHS

Statistic	Value	
Points	30	at Hofstra 01/23/20
Rebounds	16	vs UMES 11/29/19
Assists	5	vs Stony Brook 11/27/19, vs Col. of Charleston 03/08/20
Steals	4	vs Villanova 12/14/19, at James Madison 01/09/20
Blocks	4	vs Hofstra 03/09/20
FG Made	14	at Hofstra 01/23/20
FG Attempts	17	at Hofstra 01/23/20
3FG Made	1	at Saint Francis (PA) 11/19/19, vs Columbia 12/02/19
3FG Attempts	3	vs Oakland 11/08/19, vs Stony Brook 11/27/19
FT Made	8	vs UMES 11/29/19
FT Attempts	8	vs UMES 11/29/19, vs Columbia 12/02/19

CAREER STATS

				Field G	oals	3-Poi	nt	F-Thre	ows		Rebo	unds						- 1	Sco	ring
SEASON	TEAM	GP-GS	MIN/AVG	FG-FGA	FG%	3FG-FGA	3FG%	FT-FTA	FT%	OFF	DEF	TOT	AVG	PF-FO	AST	то	BLK	STL	PTS	AVG
2019-20	UD	33-32	1047/31.7	162-301	.538	2-18	.111	75-102	.735	66	210	276	8.4	110-7	72	82	34	44	401	12.2
TOTAL FOR	R Hokies	0-0	0/0.0	0-0	.000	0-0	.000	0-0	.000	0	0	0	0.0	0-0	0	0	0	0	0	0.0
TOTA	AL.	33-32	1047/31.7	162-301	.538	2-18	.111	75-102	.735	66	210	276	8.4	110-7	72	82	34	44	401	12.2



Player Pages Game 1 - Radford



CORDELL PEMSL

Graduate Student | 6-9 | 250 F | Dubuque, Iowa

High School/Last School Wahlert/Iowa

Masters: Consumer studies



AT THE RIM

- Played in 96 games at lowa, starting 14 of those contests.
- Averaged 2.8 points, 3.2 rebounds and 1.2 assists this past year.
- Recorded three eight-rebound games all against ranked foes in 2019-20.
- Dished our four assists in three games this past season.
- Turned in a 61.7 field-goal percentage in 2016-17, which ranks second all-time in lowa's record book.
- Has pulled down over 400 rebounds and scored 550 points in his career.
- A career 58.2 percent shooter.
- Posted a career-high 21 points versus Stetson on Dec. 5.
- Played arguably the best game of his college career at Cassell Coliseum, registering six points, a career-high 14 rebounds, including seven offensive, and a block versus Tech in the ACC/B1G Challenge on Nov. 28, 2017.
- Born on Aug. 15.
- Son of Katy Pemsl.
- Earned his undergraduate degree in communications studies at lowa.

CAREER HIGHS

Statistic	Value	
Points	21	vs Stetson 12/05/16
Rebounds	14	at Virginia Tech 11/28/17
Assists	6	at Virginia Tech 11/28/17
Steals	4	vs South Dakota 03/15/17
Blocks	3	vs Rutgers 01/08/17
FG Made	9	vs Stetson 12/05/16
FG Attempts	12	vs Indiana 03/09/17
3FG Made	1	vs Maryland 01/10/20
3FG Attempts	1	5 times
FT Made	7	vs Wisconsin 01/23/18
FT Attempts	8	vs Alabama St. 11/12/17, vs Wisconsin 01/23/18, vs North Dakota 12/20/16

CAREER STATS

				Field G	oals	3-Poi	nt	F-Thro	ows		Rebo	unds							Sco	ring
SEASON	TEAM	GP-GS	MIN/AVG	FG-FGA	FG%	3FG-FGA	3FG%	FT-FTA	FT%	OFF	DEF	TOT	AVG	PF-FO	AST	TO	BLK	STL	PTS	AVG
2016-17	lowa	34-14	655/19.3	116-188	.617	0-1	.000	69-120	.575	61	108	169	5.0	84-0	37	53	24	25	301	8.9
2017-18	Iowa	32-0	525/16.4	65-115	.565	0-0	.000	51-76	.671	37	107	144	4.5	53-0	47	45	10	7	181	5.7
2018-19	Iowa	2-0	29/14.7	2-3	.667	0-0	.000	4-4	1.000	3	5	8	4.0	5-0	2	5	1	0	8	4.0
2019-20	Iowa	28-0	355/12.7	26-53	.491	1-4	.250	26-42	.619	22	67	89	3.2	30-0	34	26	9	8	79	2.8
TOTAL FOR	Hokies	0-0	0/0.0	0-0	.000	0-0	.000	0-0	.000	0	0	0	0.0	0-0	0	0	0	0	0	0.0
TOTA	\L	96-14	1564/16.3	209-359	.582	1-5	.200	150-242	.620	123	287	410	4.3	172-0	120	129	44	40	569	5.9



Game 1 - Radford NCAA Rankings

NCAA STATS

Statistic	National Rank	Conference Rank	Value National Leader	Value Conference Value
3-pt Field Goal Attempts (350 ranked)	14	2	896 North Florida	1,031 Notre Dame 899
Assist Turnover Ratio (350 ranked)	5	2	1.48 Notre Dame	1.68 Notre Dame 1.68
Assists Per Game (350 ranked)	56	3	14.6 Belmont	18.3 Notre Dame 16.5
Blocked Shots Per Game (350 ranked)	192	11	3.0 FIU	6.6 Duke 6.1
Defensive Rebounds per Game (350 ranked)	106	7	26.44 Utah St.	30.00 North Carolina 28.09
Fewest Fouls (350 ranked)	33	4	472 Penn Virginia Notre Dame	397 Virginia 397 397 Notre Dame 397 397
Fewest Turnovers (350 ranked)	6	2	317 Western III.	290 Notre Dame 315
Field-Goal Percentage (350 ranked)	274	12	41.9 Dayton	52.5 Duke 47.0
Field-Goal Percentage Defense (350 ranked)	99	8	41.6 Memphis	36.1 Virginia 36.9
Free Throw Attempts (350 ranked)	339	14	429 Hampton	821 Wake Forest 726
Free Throws Made (350 ranked)	335	14	305 Arkansas St.	578 Wake Forest 542
Free-Throw Percentage (350 ranked)	171	10	71.1 North Dakota St.	79.8 Miami (FL) 75.9
Offensive Rebounds Per Game (350 ranked)	325	15	7.50 West Virginia	15.19 North Carolina 13.79
Personal Fouls Per Game (350 ranked)	17	4	14.8 Notre Dame	12.4 Notre Dame 12.4
Rebound Margin (350 ranked)	305	13	-3.3 Houston	9.5 North Carolina 7.6
Scoring Defense (350 ranked)	97	7	66.5 Virginia	52.4 Virginia 52.4
Scoring Margin (350 ranked)	169	10	2.1 Gonzaga	19.6 Duke 14.5
Scoring Offense (350 ranked)	253	11	68.6 Gonzaga	87.4 Duke 82.5
Steals Per Game (350 ranked)	205	9	6.0 SFA	10.5 Florida St. 8.8
Three Pt FG Defense (350 ranked)	125	8	32.2 Arkansas	27.2 Georgia Tech 28.5
Three-Point Field Goals Per Game (350 ranked)	13	1	9.8 North Florida	11.8 Virginia Tech 9.8
Three-Point Field-Goal Percentage (350 ranked)	81	3	35.2 BYU	42.2 Louisville 37.6
Total 3-point FGM (350 ranked)	12	1	315 North Florida	391 Virginia Tech 315
Total Assists (350 ranked)	51	4	468 Belmont	604 Notre Dame 528
Total Blocks (350 ranked)	177	11	95 FIU	210 Duke 188
Total Rebounds (350 ranked)	225	11	1,086 Winthrop	1,388 North Carolina 1,382
Total Rebounds Per Game (350 ranked)	258	13	33.94 Buffalo	41.94 North Carolina 41.88
Total Steals (350 ranked)	197	9	193 SFA	324 Florida St. 273
Turnover Margin (346 ranked)	54	5	2.0 UNC Greensboro	6.4 Florida St. 3.4
Turnovers Forced (350 ranked)	276	10	11.94 SFA	21.61 Florida St. 16.65
Turnovers Per Game (349 ranked)	4	2	9.9 Liberty	9.4 Notre Dame 9.8
Won-Lost Percentage (350 ranked)	190	10	50.0 Gonzaga	93.9 Florida St. 83.9

Statistic	Player	National	Conference	Value	National Leader	Value	Conference	Value
Statistic	riayei	Rank	Rank	value	National Leader	value	Leader	value
3-pt Field Goal Attempts (247 ranked)	Landers Nolley II	72	5	215	Jhivvan Jackson, UTSA	342	Buddy Boeheim, Syracuse	262
Assist Turnover Ratio (250 ranked)	Wabissa Bede	6	1	3.34	Connor McCaffery, Iowa	4.59	Wabissa Bede, Virginia Tech	3.34
Assists Per Game (250 ranked)	Wabissa Bede	34	4	5.5	Kameron Langley, N.C. A&T	8.0	Markell Johnson, NC State	6.8
Blocked Shots Per Game (249 ranked)					Osasumwen Osaghae, FIU	3.81	Manny Bates, NC State	2.86
Defensive Rebounds per Game (250 ranked)	Landers Nolley II	207	12	5.03	John Mooney, Notre Dame	9.06	John Mooney, Notre Dame	9.06
Double Doubles (247 ranked)					John Mooney, Notre Dame	25	John Mooney, Notre Dame	25
Field-Goal Percentage (250 ranked)					Udoka Azubuike, Kansas	74.8	Vernon Carey, Duke	57.7
Free Throw Attempts (246 ranked)					Mason Jones, Arkansas	282	Vernon Carey, Duke	218
Free Throws Made (249 ranked)					Mason Jones, Arkansas	233	Vernon Carey, Duke	146
Free-Throw Percentage (250 ranked)	Landers Nolley II	212	10	78.0	Terrell Gomez, CSUN	94.8	Joseph Girard III, Syracuse	89.4
Minutes Per Game (250 ranked)					Kyle Lofton, St. Bonaventure	38:25	Kihei Clark, Virginia	37:04
Offensive Rebounds Per Game (248 ranked)	Tyrece Radford	212	15	2.19	Cletrell Pope, Bethune-Cookman	4.62	John Mooney, Notre Dame	3.65
Points Per Game (250 ranked)	Landers Nolley II	215	9	15.5	Markus Howard, Marquette	27.8	Elijah Hughes, Syracuse	19.0
Rebounds Per Game (249 ranked)					Kevin Marfo, Quinnipiac	13.3	John Mooney, Notre Dame	12.7
Steals Per Game (246 ranked)					Jacob Gilyard, Richmond	3.19	Jose Alvarado, Georgia Tech	2.21
Three-Point Field Goals Per Game (235 ranked)	Landers Nolley II	188	9	2.13	Markus Howard, Marquette	4.17	Buddy Boeheim, Syracuse	3.03
	Jalen Cone	235	11	2.00				
Three-Point Field-Goal Percentage (90 ranked)					Stefan Gonzalez, UC Davis	47.7	Buddy Boeheim, Syracuse	37.0
Total 3-point FGM (245 ranked)	Landers Nolley II	156	8	68	Dru Kuxhausen, McNeese	125	Buddy Boeheim, Syracuse	97
	Jalen Cone	194	11	64				
Total Assists (245 ranked)	Wabissa Bede	27	3	177	Kameron Langley, N.C. A&T	247	Markell Johnson, NC State	210
Total Blocks (244 ranked)					Osasumwen Osaghae, FIU	122	Manny Bates, NC State	83
Total Field Goal Attempts (247 ranked)	Landers Nolley II	50	2	462	Jhivvan Jackson, UTSA	693	Elijah Hughes, Syracuse	465
Total Field Goals Made (245 ranked)	Landers Nolley II	193	7	171	Ben Stanley , Hampton	295	Garrison Brooks, North Carolina	207
Total Minutes (250 ranked)					Jordan Ford, Saint Mary's (CA)	1292:56	Elijah Hughes, Syracuse	1175:11
Total Points (246 ranked)	Landers Nolley II	170	6	495	Jhivvan Jackson, UTSA	856	Elijah Hughes, Syracuse	609
Total Rebounds (250 ranked)					Kevin Marfo, Quinnipiac	400	John Mooney, Notre Dame	394
Total Steals (246 ranked)					Jacob Gilyard, Richmond	99	Steffon Mitchell, Boston College	68
Triple Doubles (3 ranked)					Mason Faulkner, Western Caro.	2	Markell Johnson, NC State	1
					Kameron Langley, N.C. A&T	2		



Box Scores Game 1 - Radford

LAST FOUR BOX SCORES



Virginia Tech at Louisville
03/01/20 KFC Yum! Center Joseph

Virgi	nia Tech - 52		Re	cord: 15	-14 (6-1:	2)													
				FG	3P	FT	Re	bou	ınds	Fo	uls	TP	AS	τ0	0.7	Blo	cks	,	Sh
NO.	Name		Min	M-A	M-A	M-A	OR	DR	TOT	PF	FD	IP	AS	10	51	BS	BA	+/-	1 st FG
21	John Ojiako	F	13:51	1-2	0-0	0-0	2	1	3	3	0	2	1	2	0	0	0	-8	3P
1	Isaiah Wilkins	G	15:34	0-1	0-1	0-0	0	0	0	2	0	0	1	2	1	0	0	-7	FT
3	Wabissa Bede	G	21:51	1-2	0-1	0-0	0	5	5	2	1	2	4	1	0	0	0	1	2 nd FG
4	Nahiem Alleyne	G	27:06	4-7	4-5	0-0	0	3	3	2	0	12	1	2	1	0	0	-13	3P
23	Tyrece Radford	G	32:50	3-5	0-1	2-2	2	7	9	0	3	8	3	1	0	0	0	-18	FT
14	P.J. Horne		22:54	2-9	1-7	0-0	0	2	2	3	1	5	0	0	2	1	0	-3	GM FG
0	Hunter Cattoor		14:01	1-3	0-1	0-0	0	2	2	2	1	2	0	1	2	0	0	-8	3P
2	Landers Nolley II		24:22	2-9	0-4	2-3	0	1	1	1	2	6	1	5	1	0	0	-12	FT
15	Jalen Cone		27:31	5-12	5-10	0-1	0	1	1	1	1	15	1	2	0	0	0	-12	
Tear	m						0	0	0			0		0		•			
Take	da			10 E0	10.20	A C	4	22	O.C	10	0	EO	10	10	7	4	^	10	

26-57 6-20 10-15

VT LOU

10-24 5-15 2-3 9-26 5-15 2-3 19-50 10-30 4-6 41.79 33.39 66.79 34.69 33.39 66.79 38.0% 33.39 66.7% G% PT% T% G% PT% T% G% PT%

ota	ıls		19-50	10-30	4-6	4	22	26	16	9	52	12	16	7	1	0	-16				
												Te	echn	ical	Foul	s::N	ONE				
uis	sville - 68	Re	ord: 24	-6 (15-4)																
			FG	3P	FT	Re	bou	ınds	Fo	uls	TP	40	то	ет	Blo	cks	+/-	Sh	ootir	ng By Pe	riod
0.	Name	Min	M-A	M-A	M-A	OR	DR	TOT	PF	FD	110	AS	10	31	BS	BA	+/-	1 st FG	96	11-27	40.7%
24	Dwayne Sutton F	32:26	3-5	1-2	1-1	4	5	9	3	1	8	0	1	1	0	0	17	3P	T%	2-10	20.0%
33	Jordan Nwora F	35:42	8-16	2-8	2-3	2	10	12	0	6	20	2	1	1	0	0	14	FT	%	3-4	75%
23	Steven Enoch C	27:58	2-9	0-0	4-6	2	9	11	2	4	8	1	2	0	0	0	14	2 nd FG	96	15-30	50.0%
0	Lamarr Kimble G	22:46	2-5	0-2	1-3	0	0	0	0	3	5	0	1	3	0	0	9	3P	T%	4-10	40.0%
30	Ryan McMahon G	23:00	4-6	2-3	0-0	0	1	1	2	0	10	3	2	0	0	0	10	FT	%	7-11	63.6%
10	Samuell Williamson	19:15	2-5	0-1	0-0	0	1	1	0	0	4	0	2	1	0	0	4	GM FG	96	26-57	45.6%
13	David Johnson	22:15	4-7	0-1	0-0	3	1	4	0	0	8	6	1	1	0	1	15	3P	T%	6-20	30.0%
2	Darius Perry	10:58	0-1	0-1	2-2	0	0	0	2	2	2	0	2	0	0	0	-2	FT	%	10-15	66.7%
11	Quinn Slazinski	03:28	0-1	0-1	0-0	0	2	2	0	0	0	0	0	0	0	0	-1	D	ead l	Ball Rebo	unds: 3, 0
1	Keith Oddo	01:06	1-1	1-1	0-0	0	0	0	0	0	3	0	0	0	0	0	0				
20	Josh Nickelberry	01:06	0-1	0-0	0-0	0	0	0	0	0	0	0	0	0	0	0	0				

12	0	6	20	2	1	1	0	0	14		FT%	3-4	75
11	2	4	8	1	2	0	0	0	14	21	nd FG%	15-30	50.09
0	0	3	5	0	1	3	0	0	9		3PT%	4-10	40.09
1	2	0	10	3	2	0	0	0	10		FT%	7-11	63.69
1	0	0	4	0	2	1	0	0	4	G	M FG%	26-57	45.69
4	0	0	8	6	1	1	0	1	15		3PT%	6-20	30.09
0	2	2	2	0	2	0	0	0	-2	Ш	FT%	10-15	66.79
2	0	0	0	0	0	0	0	0	-1		Dead	Ball Rebo	unds: 3
0	0	0	3	0	0	0	0	0	0				
0	0	0	0	0	0	0	0	0	0				
0			0		0					ĺ			
40	0	10	60	10	10	7	0	-	10				

			0	0	0			0		0				
57	6-20	10-15	11	29	40	9	16	68	12	12	7	0	1	16
									Te	chni	cal	Fouls	:::N	ONE
í ra	Points	*	\neg	VT	LO	-							,	
			_	٧ı			Per	iod	by Pe	eriod	I Sc	oring	1	
Ŀ	Turnov	vers		11	19	╝			1st	2nc	i	тот	Ť	
F	Paint			12	32	١.		_					Ť.	
5	Secon	d Chan	се	2	13		V	١	27	25		52		
F	ast B	reaks		0	6	П	LC		27	41		68	t	
E	Bench			28	17	П.	LC	,,	21	441		00		



Clemson at Virginia Tech

9-30 6-21 1-1 30.0% 28.6% 100%

Shooting By Period

47.6% 40.0% 66.7% 59.3% 50.0% 0% 54.2% 46.2% 54.5%

Shoot FG% 3PT% FT%

FT% 3PT% FT% M FG% 3PT% FT% 1-1 11-27 3-14 8-12 20-57 9-35 9-13 40.7% 21.4% 66.7% 35.1% 25.7% 69.2%

				FG	3P	FT	Re	bou	nds	Fo	uls					Blo	cks	
NO.	Name		Min	M-A	M-A	M-A	OR	DR	тот	PF	FD	TP	AS	то	ST	BS	ВА	+/-
25	Aamir Simms	F	24:20	2-4	1-3	0-0	1	4	5	2	1	5	1	4	0	1	0	-16
0	Clyde Trapp	G	27:58	2-6	2-5	2-2	0	3	3	1	3	8	0	1	0	0	0	-4
2	Al-Amir Dawes	G	21:49	1-7	1-5	2-2	0	1	1	3	2	5	0	1	0	0	0	-6
13	Tevin Mack	G	28:00	5-12	2-8	0-0	2	4	6	1	0	12	1	0	1	0	0	-11
15	John Newman III	G	29:33	2-6	0-2	2-3	0	3	3	1	4	6	4	2	0	1	0	-14
12	Alex Hemenway		22:26	3-6	3-6	0-0	0	2	2	3	0	9	1	0	0	0	0	-21
55	Trey Jemison		08:52	2-3	0-1	0-1	0	4	4	0	1	4	0	0	1	0	0	3
5	Hunter Tyson		12:07	3-6	0-2	2-3	3	2	5	1	4	8	2	2	1	0	0	-3
10	Curran Scott		10:19	0-3	0-2	0-0	0	0	0	1	0	0	0	1	0	0	0	-4
21	Khavon Moore		04:55	0-3	0-1	0-0	0	1	-1	2	0	0	1	1	2	0	0	-2
11	Parker Fox		02:36	0-0	0-0	0-0	0	0	0	0	0	0	1	0	0	0	0	5
20	O'Neil McBride		02:36	0-0	0-0	0-0	0	1	-1	0	0	0	0	0	0	0	0	5
31	Wells Hoag		02:36	0-1	0-0	0-0	0	0	0	0	0	0	0	0	0	0	1	5
32	Paul Grinde		01:53	0-0	0-0	1-2	1	0	1	0	1	1	0	0	0	0	0	3
Tear	n						0	0	0			0		0				
Tota	ls			20-57	9-35	9-13	7	25	32	15	16	58	11	12	5	2	1	-12

Virgi	nia Tech - 70		Re	cord: 16	-14 (7-1	2)														
				FG	3P	FT	Re	bou	ınds	Fo	uls	ΤP	40	то	от.	Blo	cks	+/-	Shooti	ng By Pe
NO.	Name		Min	M-A	M-A	M-A	OR	DR	TOT	PF	FD	IP	AS	10	51	BS	BA	+/-	1st FG%	10-21
2	Landers Nolley II	F	25:25	2-9	1-4	2-2	0	8	8	0	3	7	3	4	1	0	1	0	3PT%	4-10
14	P.J. Horne	F	30:27	6-10	4-7	1-2	1	2	3	1	1	17	0	0	5	0	1	11	FT%	6-9
3	Wabissa Bede	G	27:47	2-2	0-0	0-0	0	1	1	2	3	4	5	1	1	1	0	2	2 nd FG%	16-27
4	Nahiem Alleyne	G	19:32	1-3	1-2	0-0	0	3	3	3	0	3	2	2	0	0	0	-3	3PT%	8-16
23	Tyrece Radford	G	29:34	7-8	0-0	2-5	1	5	6	1	5	16	4	2	0	0	0	5	FT%	0-2
0	Hunter Cattoor		17:05	3-5	2-4	1-2	0	7	7	3	1	9	0	1	1	0	0	11	GM FG%	26-48
15	Jalen Cone		25:01	2-6	2-6	0-0	0	1	1	1	2	6	1	1	0	0	0	22	3PT%	12-26
21	John Ojiako		05:25	0-0	0-0	0-0	0	1	1	2	0	0	0	3	0	0	0	3	FT%	6-11
1	Isaiah Wilkins		15:58	3-4	2-3	0-0	0	2	2	2	0	8	2	1	0	0	0	15	Dead	Ball Rebox
24	Branden Johnson		01:53	0-1	0-0	0-0	0	0	0	1	0	0	0	0	0	0	0	-3		
11	Brendan Palmer		01:53	0-0	0-0	0-0	0	0	0	0	0	0	0	1	0	0	0	-3		
Tea	n			•	•	•	0	2	2			0		0		•				
Tota	ıls			26-48	12-26	6-11	2	32	34	16	15	70	17	16	8	1	2	12		
	•												Te	echn	ical	Foul	s::N	ONE		

U	U	3		F1%	6-1
0	0	15	_	Dead	Ball R
0	0	-3			
0	0	-3			
1	2	12			
oul	s::N	ONE			
Sc	orin	g			

Tigers	Hokies	Dointo from	Tigoro	Hakiaa	.	_		
7 (48[40:20)	17 (and a-27)		•	HUKIES	Period by	/ Per	ioa S	coring
(/	,	Turriovers	12	11		1st	2nd	TOT
7(2 nd 16:13)	13(2 nd 10:03)	Paint	16	24				
1	11	Second Chance	13	2	Tigers	25	33	58
	0	Fast Breaks	5	5		20	40	70
14:09	25:40	Bench	22	23	nokies	30	40	70
	7 (1 st 18:28) 7(2 nd 16:13)	7 (1 st 18:28) 17 (2 nd 2:37) 7(2 nd 16:13) 13(2 nd 10:03) 11 0	7 (1st 18:28) 17 (2 nd 2:37) Turnovers 7(2 nd 16:31) 13(2 nd 10:03) Paint 11 Second Chance 0 Fast Breaks	7 (1st 18:28) 17 (2nd 2:37) 7(2nd 16:13) 13(2nd 10:03) 11 Second Chance 13 0 Fast Breaks 5	7 (1 st 18:28) 17 (2 nd 2:37) 7(2 nd 16:13) 13(2 nd 10:03) 11 2 Second Chance 16 24 Second Chance 13 2 Fast Breaks 5 5 5	7 (1 st 18.28) 17 (2 st 2:37) Points from Tigers Hokies Turnovers 12 11 Turnovers 12 11 Turnovers 12 1 Turnovers 13 1 Turnovers 12 1 Turnovers 13	7 (1 st 18.28) 17 (2 rd 2.37) 7 (1 rd 16.13) 13(2 rd 10.03) Paint 16 24 Second Chance 13 2 Tigers 25 Tiger	7 (1 st 18.28) 17 (2 nd 2.37) 7 (1 st 16.18) 13 (2 nd 10.03) 12 11 15 12 11 15 12 11 15 12 11 15 12 11 15 12 11 15 12 11 15 12 11 15 12 11 15 12 11 15 12 12

NC44

Official Basketball Box Score - Final

Virginia Tech at Notre Dame

03/07/20 Purcell Pavilion at the Joyce Center, Notre Dame, IN

2019-20 Men's Basketball

33.3% 40.0% 80% 51.9%

36.4% 66.7% 42.6% 38.5%

72.7%

Virgir	nia Tech - 56		Re	cord: 16	-15 (7-13	3)															
				FG	3P	FT	Re	bou	nds	Fo	uls	ΤP	AS	τ0	ОТ.	Blo	cks		Shootii	ng By Pe	eriod
NO.	Name		Min	M-A	M-A	M-A	OR	DR	TOT	PF	FD	IP	AS	10	51	BS	BA	+/-	1st FG%	6-28	21.4%
2	Landers Nolley II	F	26:21	3-12	1-5	0-2	1	3	4	4	1	7	3	1	0	0	0	-7	3PT%	3-17	17.6%
14	P.J. Home	F	31:38	5-9	4-8	0-0	1	6	7	3	0	14	0	1	0	0	0	5	FT%	2-4	50%
3	Wabissa Bede	G	26:11	1-2	0-0	0-0	0	1	1	1	0	2	5	2	0	1	0	3	2 nd FG%	15-30	50.0%
4	Nahiem Alleyne	G	21:29	2-5	1-2	4-4	0	1	1	3	2	9	1	2	1	0	0	-2	3PT%	7-15	46.7%
23	Tyrece Radford	G	30:26	4-8	0-0	0-0	1	6	7	0	2	8	0	1	2	0	1	0	FT%	2-2	100%
1	Isaiah Wilkins		17:16	2-7	0-3	0-0	0	2	2	1	0	4	0	1	1	1	0	-5	GM FG%	21-58	36.2%
15	Jalen Cone		21:06	0-8	0-7	0-0	0	1	1	1	0	0	2	1	2	0	0	-23	3PT%	10-32	31.3%
0	Hunter Cattoor		24:25	4-7	4-7	0-0	0	4	4	1	1	12	1	0	3	0	0	-5	FT%	4-6	66.7%
21	John Ojiako		01:08	0-0	0-0	0-0	0	0	0	0	0	0	0	0	0	0	0	-6	Dead	Ball Rebo	unds: 1, 0
Tear	n						0	0	0			0		0							
Tota	ls			21-58	10-32	4-6	3	24	27	14	6	56	12	9	9	2	1	-8			
						_	_			_			_			_	d = N	ONE			

													16	ecnn	icai	rou	Silv	OINE		
Notre	Dame - 64		Re	cord: 19	9-12 (10-	10)														
				FG	3P	FT	Re	bou	ınds	Fo	uls	TP	40	то	ОТ.	Blo	cks	+/-	Shootii	ng By Pe
NO.	Name		Min	M-A	M-A	M-A	OR	DR	TOT	PF	FD	IP	AS	10	51	BS	BA	+/-	1st FG%	9-27
11	Juwan Durham	F	12:17	1-5	0-0	0-0	2	2	4	0	1	2	0	0	0	0	1	1	3PT%	6-15
33	John Mooney	F	30:44	2-8	1-3	2-2	3	10	13	0	3	7	0	2	3	1	0	1	FT%	4-5
0	Rex Pflueger	G	28:07	2-6	1-4	2-2	2	6	8	3	2	7	0	3	1	0	0	10	2 nd FG%	14-27
3	Prentiss Hubb	G	37:48	2-6	1-4	1-3	0	1	1	0	2	6	6	5	2	0	1	2	3PT%	4-11
10	T.J. Gibbs	G	36:07	7-12	5-8	3-3	0	1	1	1	2	22	2	2	0	0	0	19	FT%	4-6
14	Nate Laszewski		21:50	3-4	1-2	0-1	0	3	3	1	2	7	0	2	0	0	0	-2	GM FG%	23-54
23	Dane Goodwin		28:50	6-12	1-4	0-0	1	8	9	1	2	13	4	2	0	0	0	9	3PT%	10-26
13	Nikola Djogo		04:17	0-1	0-1	0-0	0	3	3	0	0	0	2	0	0	0	0	0	FT%	8-11
Tear	n						1	1	2			0		0					Dead	Ball Rebo
Tota	ils			23-54	10-26	8-11	9	35	44	6	14	64	14	16	6	1	2	8		
													Te	echn	ical	Foul	s::N	ONE		

							Te	chnical	Fouls::N
	VT	ND	Points from	VT	ND	Perio	d by F	Period	Scorina
		15 (2 nd 10:02)	Turnovers	14	7	-	1st	2nd	TOT
Best Scoring Run	6(1st 4:23)	13(1st 6:42)	Paint	18	26	VT	17	39	
Lead Changes		4	Second Chance	6	11	VI	1/	39	56
Times Tied		2	Fast Breaks	4	4	ND	28	36	64
Time with Lead	01:23	35:58	Bench	16	20	ND	20	30	64



Official Basketball Box Score - Final North Carolina at Virginia Tech 03/10/20 Greensboro Odiseum Complex, Greensbor 2020 New York Life ACC Tournament

Shooting By Per 1st FG% 9-25 3PT% 3-7 FT% 11-14 2nd FG% 17-31 3PT% 4-6 FT% 8-11 GM FG% 26-56 3PT% 7-13 FT% 19-25 Dead Ball Rebo

36.0% 42.9% 78.6% 54.8% 66.7% 72.7% 46.4% 53.8% 76.0%

| Report | 14-18 | | 14-18 | | 14-18 | | 14-18 | | 14-18 | | 14-18 | | 14-18 | | 14-18 | | 14-18 | | 14-18 | | 14-18 | | 14-18 | | 14-18 | | 14-18 | | 14-18 | | 14-18 | | 14-18 | | 14-18 | | 14-18 | | 14-18 | | 14-18 | | 14-18 | | 14-18 | | 14-18 | | 14-18 | | 14-18 | | 14-18 | | 14-18 | | 14-18 | | 14-18 | | 14-18 | | 14-18 | | 14-18 | | 14-18 | | 14-18 | | 14-18 | | 14-18 | | 14-18 | | 14-18 | | 14-18 | | 14-18 | | 14-18 | | 14-18 | | 14-18 | | 14-18 | | 14-18 | | 14-18 | | 14-18 | | 14-18 | | 14-18 | 14-18 | | 14-18 | | 14-18 | | 14-18 | | 14-18 | | 14-18 | | 14-18 | | 14-18 | | 14-18 | | 14-18 | | 14-18 | | 14-18 | | 14-18 | 14-18 | | 14-18 | | 14-18 | | 14-18 | | 14-18 | | 14-18 | | 14-18 | | 14-18 | | 14-18 | | 14-18 | | 14-18 | | 14-18 | | 14-18 | 14-18 | | 14-18 | | 14-18 | | 14-18 | | 14-18 | | 14-18 | | 14-18 | | 14-18 | | 14-18 | | 14-18 | | 14-18 | | 14-18 | | 14-18 | 14-18 | | 14-18 | | 14-18 | | 14-18 | | 14-18 | | 14-18 | | 14-18 | | 14-18 | | 14-18 | | 14-18 | | 14-18 | | 14-18 | | 14-18 | 14-18 | | 14-18 | | 14-18 | | 14-18 | | 14-18 | | 14-18 | | 14-18 | | 14-18 | | 14-18 | | 14-18 | | 14-18 | | 14-18 | | 14-18 | | 14-18 | | 14-18 | | 14-18 | | 14-18 | | 14-18 | | 14-18 | | 14-18 | | 14-18 | | 14-18 | | 14-18 | | 14-18 | | 14-18 | | 14-18 | | 14-18 | | 14-18 | | 14-18 | | 14-18 | | 14-18 | | 14-18 | | 14-18 | | 14-18 | | 14-18 | | 14-18 | | 14-18 | | 14-18 | | 14-18 | | 14-18 | | 14-18 | | 14-18 | | 14-18 | | 14-18 | | 14-18 | 14-18 | | 14-18 | | 14-18 | | 14-18 | | 14-18 | | 14-18 | | 14-18 | | 14-18 | | 14-18 | | 14-18 | | 14-18 | | 14-18 | | 14-18 | 14-18 | | 14-18 | | 14-18 | | 14-18 | | 14-18 | | 14-18 | | 14-18 | | 14-18 | | 14-18 | | 14-18 | | 14-18 | | 14-18 | | 14-18 | 14-18 | | 14-18 | | 14-18 | | 14-18 | | 14-18 | | 14-18 | | 14-18 | | 14-18 | | 14-18 | | 14-18 | | 14-18 | | 14-18 | | 14-18 | 14-18 | | 14-18 | | 14-18 | | 14-18 | | 14-18 | | 14-18 | | 14-18 | | 14-18 | | 14-18 | | 14-18 | | 14-18 | | 14-18 | | 14-18 | 14-18 | | 14-18 | | 14-18 | | 14-18 | | 14-18 | | 14-18 | | 14-18 North Carolina - 78 NO. Name

5 Armando Bacot

15 Garrison Brooks

1 Leaky Black

2 Cole Anthony

4 Brandon Robinson

55 Christian Roelling

2 Justin Pierce

3 Andrew Platek

13 Jeremiah Francis

22 Walker Miller

11 Shea Rush

25 Caleb Ellis

30 K.J. Smith

34 Robbis O'Han

35 Ryan McAdoo Min M-A

= 29:01 5-9
= 33:41 6-11
= 25:51 2-4
= 34:24 3-10
= 33:38 5-8
= 17:46 1-5
= 17:46 1-5
= 02:29 0-1
= 02:09 0-0
= 00:21 0-0
= 00:21 0-0
= 00:21 0-0
= 00:21 0-0
= 00:21 0-0
= 00:21 0-0
= 00:21 0-0
= 00:21 0-0 F 29:01 F 33:41 G 25:51 G 34:24 G 30:38 17:46 15:13 07:03 02:29 02:09 Ryan McAdoo Team Totals

													Т	ech	nica	Fou	ıls: N	ONE	
/irgir	nia Tech - 56		R	ecord: 1	16-16														
				FG	3P	FT	Re	bou	ınds	Fo	uls	тв	40	то	ет	Blo	cks	+/-	
NO.	Name		Min	M-A	M-A	M-A	OR	DR	TOT	PF	FD	11	~3	10	31	BS	BA	-/-	1 st
2	Landers Nolley II	F	28:16	4-11	2-6	0-0	1	2	3	1	0	10	1	1	1	0	0	-26	
14	P.J. Horne	F	25:34	2-8	2-6	0-0	3	1	4	4	1	6	0	1	0	1	0	-10	
3	Wabissa Bede	G	33:02	2-6	0-3	1-2	0	5	5	2	4	5	5	1	1	2	1	-20	2 nd
4	Nahiem Alleyne	G	14:54	0-6	0-2	2-2	0	1	1	0	1	2	0	1	1	0	0	-17	
23	Tyrece Radford	G	20:17	2-6	0-0	0-0	1	1	2	1	0	4	2	0	0	0	0	-10	
21	John Ojiako		14:26	0-1	0-0	4-4	5	2	7	2	2	4	0	1	0	2	0	-12	GM
0	Hunter Cattoor		25:56	5-11	4-10	0-0	0	3	3	2	1	14	0	0	1	0	0	-12	
15	Jalen Cone		25:30	3-11	2-8	3-3	0	1	1	4	2	11	1	0	1	0	2	-8	╵┕
1	saiah Wilkins		11:23	0-2	0-1	0-0	0	3	3	1	0	0	2	0	1	0	0	3	
11	Brendan Palmer		00:21	0-0	0-0	0-0	0	0	0	0	0	0	0	0	0	0	0	1	
24	Branden Johnson		00:21	0-0	0-0	0-0	0	0	0	0	0	0	0	0	0	0	0	1	
Tear	n						1	0	1			0		2					i
Tota	ls			18-62	10-36	10-11	11	19	30	17	11	56	11	7	6	5	3	-22	Ì
										•			Т	ech	nica	Fοι	ıls: N	ONE	

	UNC	VT	Points from	UNC	VT	D			Scorina
Biggest lead	25 (2 nd 5:47)	4 (1 st 18:42)	Turnovers	5	7	Perio	1st	2nd	TOT
Best Scoring Run	13 (2 nd 5:47)	6 (2 nd 3:59)		32	12		+		
Lead Changes	1		Second Chance	15	14	UNC	32	46	78
Times Tied)	Fast Breaks	5	0	VT	26	30	50
Time with Lead	36:24	03:03	Bench	14	29	٧١	26	30	56

hooting By F G% 9-31 PT% 6-18 T% 2-2 G% 9-31 PT% 4-18 T% 8-9 G% 18-62 PT% 10-36 T% 10-11 Dead Ball Reb 29.09 33.39 1009 100% 29.0% 22.2% 88.9% 29.0% 27.8% 90.9%



28

Game 1 - Radford Season Stats

COMBINED SEASON STATS

Game Records

Record	Overall	Home	Away	Neutral
ALL GAMES	16-16	12-6	3-7	1-3
CONFERENCE	7-13	4-6	3-7	0-0
NON-CONFERENCE	9-3	8-0	0-0	1-3

Score by Periods

Team	1st	2nd	ОТ	тот
Virginia Tech	983	1167	44	2194
Opponents	1001	1074	53	2128

Team Box Score

Na	Blaver				Tota		3-Poi	nt	F-Thre	ow		Reb	ounds									
NO.	Player	GP-GS	MIN	AVG	FG-FGA	FG%	3FG-FGA	3FG%	FT-FTA	FT%	OFF	DEF	TOT	AVG	PF	DQ	Α	то	BLK	STL	PTS	AVG
2	NOLLEY II, Landers	32-29	968:53	30.3	171-462	.370	68-215	.316	85-109	.780	25	161	186	5.8	63	1	77	87	10	24	495	15.5
23	RADFORD, Tyrece	32-29	846:35	26.5	134-222	.604	1-12	.083	56-81	.691	70	129	199	6.2	47	0	55	25	10	31	325	10.2
4	ALLEYNE, Nahiem	32-27	831:41	26.0	92-237	.388	49-126	.389	48-63	.762	6	69	75	2.3	51	1	46	27	6	12	281	8.8
15	CONE, Jalen	32-3	589:29	18.4	80-196	.408	64-140	.457	31-35	.886	4	32	36	1.1	47	0	22	30	1	6	255	8.0
14	HORNE, P.J.	32-30	896:07	28.0	92-206	.447	45-129	.349	13-22	.591	25	108	133	4.2	71	1	11	29	21	23	242	7.6
0	CATTOOR, Hunter	31-3	627:58	20.3	69-165	.418	51-127	.402	14-22	.636	4	73	77	2.5	44	0	35	16	4	31	203	6.5
3	BEDE, Wabissa	32-32	948:45	29.6	64-173	.370	14-63	.222	23-46	.500	10	108	118	3.7	60	1	177	53	15	33	165	5.2
1	WILKINS, Isaiah	32-5	458:24	14.3	49-144	.340	23-81	.284	16-22	.727	21	63	84	2.6	33	1	43	16	4	25	137	4.3
21	OJIAKO, John	31-2	325:08	10.5	33-61	.541	0-0	.000	19-28	.679	35	50	85	2.7	47	2	2	17	23	6	85	2.7
11	PALMER, Brendan	4-0	10:42	2.7	1-4	.250	0-3	.000	0-0	.000	1	3	4	1.0	0	0	0	2	0	1	2	0.5
24	JOHNSON, Branden	11-0	46:19	4.2	2-7	.286	0-0	.000	0-1	.000	4	7	11	1.0	9	0	0	0	1	1	4	0.4
Tea	ım										35	43	78					15				
Tot	:al	32	6550		787-1877	.419	315-896	.352	305-429	.711	240	846	1086	33.9	472	7	468	317	95	193	2194	68.6
Op	ponents	32	6550		771-1852	.416	254-788	.322	332-484	.686	289	901	1190	37.2	447	9	411	382	102	132	2128	66.5

Team Statistics

	HOKIES	OP
Scoring	2194	2128
Points per game	68.6	66.5
Scoring margin	+2.1	
Field goals-att	787-1877	771-1852
Field goal pct	.419	.416
3 point fg-att	315-896	254-788
3-point FG pct	.352	.322
3-pt FG made per game	9.8	7.9
Free throws-att	305-429	332-484
Free throw pct	.711	.686
F-Throws made per game	9.5	10.4
Rebounds	1086	1190
Rebounds per game	33.9	37.
Rebounding margin	-3.3	
Assists	468	41:
Assists per game	14.6	12.8
Turnovers	317	382
Turnovers per game	9.9	11.9
Turnover margin	+2.0	
Assist/turnover ratio	1.5	1.3
Steals	193	137
Steals per game	6.0	4.3
Blocks	95	102
Blocks per game	3.0	3.3
Winning streak	0	
Home win streak	1	
Attendance	159747	9613
Home games-Avg/Game	18-8875	10-961
Neutral site-Avg/Game	-	4-512

Team Results

Date	Opponent		Score	Att.
11/05/2019	at Clemson	w	67-60	7500
11/08/2019	Coppin St.	W	74-42	9275
11/13/2019	USC Upstate	w	80-57	8536
11/16/2019	Lehigh	W	79-53	9275
11/20/2019	Delaware St.	w	100-64	8421
11/25/2019	vs Michigan St.	W	71-66	2400
11/26/2019	vs Dayton	L	62-89	2400
11/27/2019	vs BYU	L	77-90	2400
12/06/2019	Duke	L	63-77	9275
12/11/2019	Chattanooga	w	63-58	8348
12/15/2019	Gardner-Webb	w	73-46	9275
12/21/2019	VMI	w	64-55	7446
12/29/2019	UMES	w	92-37	7642
01/04/2020	at Virginia	L	39-65	14629
01/07/2020	at Syracuse	w	67-63	16504
01/11/2020	NC State	W	72-58	9275
01/14/2020	at Wake Forest	w	80-70	4873
01/18/2020	Syracuse	L	69-71	9275
01/22/2020	North Carolina	Wot2	79-77	9275
01/25/2020	at Boston College	L	56-61	6981
01/28/2020	at Miami (FL)	L	61-71	5197
02/01/2020	Florida St.	L	63-74	9275
02/04/2020	at Georgia Tech	L	57-76	4727
02/08/2020	Boston College	Lot	73-77	9275
02/15/2020	Pittsburgh	w	67-57	9275
02/19/2020	Miami (FL)	Lot3	95-102	8428
02/22/2020	at Duke	L	64-88	9314
02/26/2020	Virginia	L	53-56	9275
03/01/2020	at Louisville	L	52-68	18104
03/04/2020	Clemson	W	70-58	8901
03/07/2020	at Notre Dame	L	56-64	8301
03/10/2020	vs North Carolina	L	56-78	13310



Conference Season Stats Game 1 - Radford

CONFERENCE SEASON STATS

Game Records

Record	Overall	Home	Away	Neutral
ALL GAMES	7-13	4-6	3-7	0-0
CONFERENCE	7-13	4-6	3-7	0-0
NON-CONFERENCE	0-0	0-0	0-0	0-0

Score by Periods

,				
Team	1st	2nd	ОТ	тот
Virginia Tech	565	694	44	1303
Opponents	670	670	53	1393

Team Box Score

NIA	Diavar				Tota	I	3-Poi	nt	F-Thr	ow		Rebo	unds	,								
NO.	Player	GP-GS	MIN	AVG	FG-FGA	FG%	3FG-FGA	3FG%	FT-FTA	FT%	OFF	DEF	TOT	AVG	PF	DQ	Α	то	BLK	STL	PTS	AVG
2	NOLLEY II, Landers	20-17	630:25	31.5	103-299	.344	33-134	.246	57-74	.770	19	101	120	6.0	49	1	47	61	6	13	296	14.8
23	RADFORD, Tyrece	20-18	583:13	29.2	96-157	.611	0-4	.000	43-60	.717	39	93	132	6.6	31	0	35	21	6	19	235	11.8
15	CONE, Jalen	20-3	410:49	20.5	53-133	.398	44-99	.444	20-23	.870	3	19	22	1.1	25	0	14	18	1	4	170	8.5
4	ALLEYNE, Nahiem	20-15	503:17	25.2	54-139	.388	32-78	.410	24-32	.750	4	42	46	2.3	44	1	27	17	2	8	164	8.2
14	HORNE, P.J.	20-18	596:03	29.8	53-135	.393	28-91	.308	13-21	.619	7	75	82	4.1	48	1	5	15	14	15	147	7.4
3	BEDE, Wabissa	20-20	606:36	30.3	37-95	.389	8-33	.242	12-25	.480	6	64	70	3.5	42	1	100	37	9	20	94	4.7
0	CATTOOR, Hunter	20-3	366:12	18.3	29-86	.337	22-65	.338	9-10	.900	1	41	42	2.1	27	0	18	12	1	19	89	4.5
1	WILKINS, Isaiah	20-4	267:49	13.4	27-86	.314	12-48	.250	7-11	.636	14	30	44	2.2	22	1	22	12	2	17	73	3.7
21	OJIAKO, John	19-2	164:06	8.6	14-25	.560	0-0	.000	3-5	.600	13	28	41	2.2	29	2	1	11	11	2	31	1.6
24	JOHNSON, Branden	4-0	19:37	4.9	2-4	.500	0-0	.000	0-1	.000	2	4	6	1.5	4	0	0	0	0	1	4	1.0
11	PALMER, Brendan	1-0	01:53	1.9	0-0	.000	0-0	.000	0-0	.000	0	0	0	0.0	0	0	0	1	0	0	0	0.0
Tea	ım										22	30	52					9				
Tot	tal	20	4150		468-1159	.404	179-552	.324	188-262	.718	130	527	657	32.9	321	7	269	214	52	118	1303	65.2
Ор	ponents	20	4150		500-1166	.429	150-470	.319	243-348	.698	171	592	763	38.2	276	7	250	220	72	91	1393	69.7

Team Statistics

	HOKIES	OP
Scoring	1303	1393
Points per game	65.2	69.7
Scoring margin	-4.5	
Field goals-att	468-1159	500-1166
Field goal pct	.404	.429
3 point fg-att	179-552	150-470
3-point FG pct	.324	.319
3-pt FG made per game	9.0	7.5
Free throws-att	188-262	243-348
Free throw pct	.718	.698
F-Throws made per game	9.4	12.2
Rebounds	657	763
Rebounds per game	32.9	38.
Rebounding margin	-5.3	
Assists	269	250
Assists per game	13.5	12.
Turnovers	214	220
Turnovers per game	10.7	11.
Turnover margin	+0.3	
Assist/turnover ratio	1.3	1.3
Steals	118	9:
Steals per game	5.9	4.0
Blocks	52	72
Blocks per game	2.6	3.0
Winning streak	0	
Home win streak	1	
Attendance	91529	96130
Home games-Avg/Game	10-9153	10-961
Neutral site-Avg/Game	-	0-0

Team Results

realli Nesults				
Date	Opponent		Score	Att.
11/05/2019	at Clemson	W	67-60	7500
12/06/2019	Duke	L	63-77	9275
01/04/2020	at Virginia	L	39-65	14629
01/07/2020	at Syracuse	w	67-63	16504
01/11/2020	NC State	w	72-58	9275
01/14/2020	at Wake Forest	w	80-70	4873
01/18/2020	Syracuse	L	69-71	9275
01/22/2020	North Carolina	Wot2	79-77	9275
01/25/2020	at Boston College	L	56-61	6981
01/28/2020	at Miami (FL)	L	61-71	5197
02/01/2020	Florida St.	L	63-74	9275
02/04/2020	at Georgia Tech	L	57-76	4727
02/08/2020	Boston College	Lot	73-77	9275
02/15/2020	Pittsburgh	w	67-57	9275
02/19/2020	Miami (FL)	Lot3	95-102	8428
02/22/2020	at Duke	L	64-88	9314
02/26/2020	Virginia	L	53-56	9275
03/01/2020	at Louisville	L	52-68	18104
03/04/2020	Clemson	W	70-58	8901
03/07/2020	at Notre Dame	L	56-64	8301



30 -

Game 1 - Radford TV/Broadcast Roster



Hunter CATTOOR Joseph "Joe" BAMISILE G | 6-3 | 200 | So. Orlando, Fla. (cuh-TOUR)



G | 6-4 | 195 | Fr. Chesterfield, Va. (BAM-uh-seal)



Cartier DIARRA G | 6-4 | 185 | Gr. Florence, S.C. (Car-tee-YARE JOTT-ah)



Wabissa BEDE G | 6-0 | 195 | Gr. North Andover, Mass. (wa-BEE-sah BEE-dee)



Nahiem ALLEYNE G | 6-4 | 195 | So. Buford, Ga. (na-HEEM ah-LEAN)



David N'GUESSAN F | 6-9 | 205 | Fr. De Lier, Netherlands (GEW-sahn)



Grant YATES F | 6-8 | 1205 | r-So. Gainesville, Va.



Gill WILLIAMSON F | 6-8 | 195 | Fr. Richmond, Va.



Darius MADDOX G | 6-5 | 185 | Fr. Bowie, Md.



Jalen CONE G | 5-10 | 165 | So. Walkertown, N.C.



John OJIAKO F | 6-10 | 245 | So. Lagos, Nigera (OH-gee-ah-co)



Keve ALUMA F | 6-9 | 235 | r-Jr. Berlin, Md. (Kev-aye)



Tyrece RADFORD G | 6-2 | 200 | r-So. Baton Rouge, La. (TIE-reese)



Justyn MUTTS F | 6-7 | 230 | r-Jr. Millville, N.J.



Cordell PEMSL F | 6-9 | 250 | Gr. Dubuque, Iowa



Mike YOUNG Emory & Henry, 1986 Second season



Chester FRAZIER Head Coach Associate Head Coach Illinois, 2009 Second season



Christian WEBSTER Assistant Coach Harvard, 2013 Fifth season



Kevin GILTNER **Assistant Coach** Wofford, 2012 Second season

