2020-21 Virginia Tech Men's Basketball Game Notes

Game Info

Saturday, Jan. 2 | 2 p.m. ET | Game 10 John Paul Jones Arena | Charlottesville, Va.

On the Call

Wes Durham (PxP) Dan Bonner (Analyst)



NOVEMEBER

RADFORD (ACCNX)

MIAMI (FLA.)* (ACCN)

25

29

Schedule

INFORMATION

No. 24/RV Virginia Tech

Hokies

Record	8-1, 2-0 ACC
Starters R/L	3/2
Head Coach	Mike Young
Record at School (Years)	24-17 (2nd)

No. 23/24 Virginia

Cavaliers



Record	5-2, 1-0 ACC
Starters R/L	3/2
Head Coach	Tony Bennett
Record at School (Years)	

NUMBERS TO KNOW

Only two times has Tech started ACC play 3-0 since it joined the league in 2004-05, with doing so in 2006-07 and 2018-19. A win Saturday would be the third

The Hokies have started the season 8-1, which they haven't done in two years. Tech started the Sweet 16 year (2018-19) 14-1 and got up to as high as No. 9 in the AP poll.

· After averaging just 2.5 steals through its first seven games of the season, Tech has kicked it up a notch defensively and swiped 21 steals its last two contests.

PROJECTED STARTERS (Based off last game)

#	Name	Ρ	R	Α	В	S
3	Wabissa Bede (G)	5.7	2.0	3.1	0.2	0.9
4	Nahiem Alleyne (G)	11.1	1.7	1.1	0.0	0.6
22	Keve Aluma (F)	16.0	6.7	1.4	1.2	8.0
23	Tyrece Radford (G)	10.8	5.9	2.2	0.6	0.6
25	Justyn Mutts (F)	6.6	5.9	2.1	8.0	0.7

AT THE RIM

- · Hitting the road for the first time in over a month, the No. 24/RV Virginia Tech men's basketball team will play at in-state rival No. 23/24 Virginia on Saturday at 2 p.m. on ACCN.
- The Hokies and Cavaliers played each other twice last season, with UVA coming out on top both times, including winning in Blacksburg thanks to a clutch game-winner. (More on page 5)
- Tech, which is 56-95 in the all-time series with UVA, is 14-39 when away against UVA.
- The two schools have played each other only four times when they both are ranked and the Hokies are 1-3 in those matchups.
- Tech's Mike Young is 0-3 against UVA's Tony Bennett, losing 74-39 in 2012 in Charlottesville when he was at Wofford and twice last season.

WHO TO WATCH



- Justyn Mutts, who only had cracked the double figures scoring plateau twice coming into the Miami (Fla.) game this season, exploded for a seasonhigh 15 points.
- The Delaware transfer almost had a doubledouble, too, grabbing nine rebounds.



After already setting

his career high for

season, Keve Aluma

did it again with his

best performance yet

(career-high 26 PTS).

 The redshirt junior also filled up the stat

rebounds, four assists

sheet, owning six

points twice this

LAST TIME OUT

- Getting up by as many as 17 points over Miami (Fla.), the Hokies held off a 'Canes comeback to win by two, 80-78.
- · Getting stellar play from its bigs, Tech got a combined 41 points and 15 rebounds from forwards Justyn Mutts and Keve Aluma.

28 VS. TEMPLE (ESPNEWS)1 CANCELED 29 vs. No. 3/3 VILLANOVA (ESPNU)1 W, 81-73 (OT) 29 vs. USF (ESPN2)1 W, 76-58 **DECEMBER** W, 64-57 VMI (ACCN) 8 PENN STATE (ESPNU)2 L, 75-55 15 No. 24/RV CLEMSON* (ACCN) W, 66-60 19 COPPIN STATE (RSN) W, 97-57 W, 84-58 21 LONGWOOD (ACCN)

W, 77-62

W, 80-78

JAN	UARY	
2	AT No. 23/24 VIRGINIA* (ACCN)	2 p.m.
6	AT [RV/RV] LOUISVILLE* (ACCN)	6:30 р.м.
10	Notre Dame* (ACCN)	6 р.м.
12	No. 20/RV DUKE* (ESPN/2/U)	7 p.m.
17	AT WAKE FOREST* (ACCN)	6 р.м.
20	Boston College* (ACCN)	7 P.M.
23	at Syracuse* (rsn)	Noon
27	at Notre Dame* (rsn)	7 p.m.
30	No. 23/24 VIRGINIA* (ACCN)	6 р.м.

FEDE	ALLA DV	
LERI	RUARY	
3	at Pitt* (rsn)	7 p.m.
6	at Miami (Fla.)* (rsn)	NOON
9	No. 18/19 Florida State* (accn)	8:30 P.M.
13	[RV/RV] LOUISVILLE* (ESPN/2)	Noon
16	at [rv/rv] North Carolina* (espn/2)	7 p.m.
20	AT No. 18/19 FLORIDA STATE* (ESPN2)	Noon
23	Georgia Tech* (rsn)	7 P.M.
27	Wake Forest* (ACCN)	Noon
MAR	CH	
_		

MAR	СН	
6	AT [RV/RV] NC STATE* (RSN)	2 p.N
9-13	vs. TBA (TBA) ³	TBA

- * ACC GAME | AP POLL RANKING/COACHES POLL RANKING
- 1 AIR FORCE RESERVE BASKETBALL HALL OF FAME SHOOTOUT TIP-OFF TOURNAMENT (UNCASVILLE, CONN.)
- 2 ACC/B1G CHALLENGE (BLACKSBURG, Va.)
- 3 ACC TOURNAMENT (GREENSBORO, N.C.)

VIRGINIA TECH CONTACT INFO

Lance Dozier | Phone: (507) 993-1898 | Email: lance17@vt.edu Assistant Director, Strategic Communications Matt Johnson | Phone: (336) 692-2690 | Email: mattj3@vt.edu Student Assistant, Strategic Communications

Social









/HokieSports



AP Top 25 Poll - Week 6

Dec. 28 | Opponents in italics

Deci 20 Opponents in italies			
#	Team (1st place)	Record	Points
1	Gonzaga (62)	7-0	1598
2	Baylor (2)	6-0	1537
3	Kansas	8-1	1458
4	Villanova	8-1	1370
5	Houston	7-0	1313
6	Wisconsin	8-1	1249
7	Tennessee	6-0	1217
8	Texas	7-1	1109
9	West Virginia	7-2	1080
10	lowa	7-2	1008
11	Creighton	7-2	926
12	Missouri	6-0	888
13	Texas Tech	7-2	821
14	Rutgers	6-1	659
15	Illinois	7-3	650
16	Michigan	7-0	582
17	Michigan State	6-2	431
18	Florida State	5-1	377
19	Northwestern	6-1	350
20	Duke	3-2	290
T-21	J	6-1	252
	Minnesota	8-1	252
23	Virginia	4-2	238
24	Virginia Tech	7-1	230
25	Ohio State	7-2	216

Receiving Votes: Xavier 178, SDSU 172, UNC 57, Arkansas 55, Clemson 50, Colorado 50, St Louis 49, Florida 20, Louisville 18, BYU 12, Georgia 10, NC State 8, Indiana 4, UCLA 4, Richmond 3, UCF 2, WKU 2, Boise State 2, SMU 1, Drake 1, Chattanooga 1

Coaches' Top 25 Poll - Week 6

Dec. 28 | Opponents in italics

#	Team (1st place)	Record	Points
1	Gonzaga (29)	7-0	797
2	Baylor (3)	6-0	771
3	Villanova	8-1	698
4	Kansas	8-1	674
5	Houston	7-0	636
6	Tennessee	6-0	612
7	Wisconsin	8-1	576
8	West Virginia	7-2	543
9	Texas	7-1	526
10	Creighton	7-2	462
11	lowa	7-2	442
12	Missouri	6-0	407
13	Rutgers	6-1	359
14	Texas Tech	7-2	347
15	Michigan	7-0	338
16	Illinois	7-3	320
17	Oregon	6-1	194
18	Michigan State	6-2	182
19	Florida State	5-1	178
T-20	Xavier	8-1	164
T-20	Ohio State	7-2	164
22	Northwestern	6-1	117
23	San Diego State	6-1	112
T-24	Virginia	4-2	107
T-24	Minnesota	8-1	107

Receiving Votes: Virginia Tech 95; Duke 87; UNC 76; Colorado 58; Clemson 57; Arkansas 48; St Louis 26; UCLA 25; Richmond 17; Louisville 17; Florida 8; Stanford 7; NC State 6; LA Tech 6; SMU 5; Drake 5; UConn 5; UCF 5; Boise St. 5; Purdue 4; OSU 3

OUR NAME

When referring to our name, we ask that you use Virginia Tech, Hokies or Tech - and not 'Vah Tech'. Thank you!

G ENERAL	INFORMATION
-----------------	-------------

University Name	Virginia Tech
Location	Blacksburg, Va.
Founded	1872
Enrollment	36,000
President	Dr. Timothy Sands
Director of Athletics	Whit Babcock
Nickname	
Mascot	Hokie Bird
Colors	Chicago Maroon and Burnt Orange
Affilliation	NCAA Division I
Conference	Atlantic Coast
Home Court	Cassell Coliseum
Capacity	

INFORMATION

1111 011111111111	
2019-20 Record	16-16
Starters Returning/Lost	3/2
Letterwinners Returning/Lost	6/4
Newcomers	9 (4 freshmen 3 grad transfers 2 sit-out transfers now eligible)

STAFF

SIAFF	
Head Coach	Mike Young (Emery & Henry, 1986)
Virginia Tech Record/Years	24-17 / Second season 323-261 / Entering 19th Chester Frazier (Illinois, 2009)
Overall Record/Years	323-261 / Entering 19th
Associate Head Coach	Chester Frazier (Illinois, 2009)
Assistant Coach	Christian Webster (Harvard, 2013)
Assistant Coach	Kevin Giltner (Wofford, 2012)
Chief of Staff	Stephanie Ballein (Virginia Tech, 1990, 1995)
	Matt Olinger (Liberty, 2007)
Director of Player Personnel	Ryan Nadeau (Michigan State, 2016)
Special Assistant to the Head Coach	Ace Custis (Virginia Tech, 1997)
Director, Sports Medicine	Hisham Ziyout (Salisbury, 2015)
	David Jackson (Virginia Tech, 1997, 1999)
Assistant Director, Equipment Services	Bruce Garnes (Virginia Tech, 1994, 1996)
Graduate Assistant	Will Stigall (Wofford, 2019)
	Eric Wagenlander (Wofford, 2017)
Administrative Assistant	Isabelle Schneiderman (Virginia Tech, 2019)

ROSTER

No.	Name	Pos.	Ht.	Wt.	CI.	Hometown	High School/Last School
0	Hunter Cattoor	G	6-3	200	So.	Orlando, Fla.	Bishop Moore
1	Joseph "Joe" Bamisil	e G	6-4	195	Fr.	Chesterfield, Va.	Monacan
2	Cartier Diarra	G	6-4	185	Gr.	Florence, S.C.	West Florence/Kansas State
3	Wabissa Bede	G	6-1	195	Gr.	North Andover, Mass.	Cushing Academy
4	Nahiem Alleyne	G	6-4	195	So.	Buford, Ga.	Mountain View
5	David N'Guessan	F	6-9	205	Fr.	De Lier, Netherlands	Mt. Zion Prep
10	Grant Yates	F	6-8	205	r-So.	Gainesville, Va.	Battlefield/Christopher Newport
11	Gill Williamson	F	6-8	195	Fr.	Richmond, Va.	St. Christopher's
13	Darius Maddox	G	6-5	185	Fr.	Bowie, Md.	Oak Hill Academy
15	Jalen Cone	G	5-10	165	So.	Walkertown, N.C.	Walkertown
21	John Ojiako	F	6-10	245	So.	Lagos, Nigeria	Admiral Farragut
22	Keve Aluma	F	6-9	235	r-Jr.	Berlin, Md.	Stephen Decatur/Wofford
23	Tyrece Radford	G	6-2	200	r-So.	Baton Rouge, La.	McKinley
25	Justyn Mutts	F	6-7	230	r-Jr.	Millville, N.J.	St. Augustine Prep/Delaware
35	Cordell Pemsl	F	6-9	250	Gr.	Dubuque, Iowa	Wahlert/Iowa

Pronunciations

Nahiem Alleyne	na-HEEM ah-LEAN
Keve Aluma	Kev-aye
Joseph "Joe" Bamisile	BAM-uh-sill
Wabissa Bede	wa-BEE-sah BEE-dee
Hunter Cattoor	cuh-TOUR

Cartier Diarra	Car-tee-YAIRE JOTT-ah
David N'Guessan	Guh-SAHN
John Ojiako	OH-gee-ah-co
Tyrece Radford	TIE-reese
Cassell Coliseum	Castle





ACC Standings

# 1. 7.	Team No. 24/RV Virginia Tec [RV/RV] NC State [RV/RV] Louisville Syracuse No. 23/24 Virginia No. 20/RV Duke [RV/RV] Clemson No. 18/19 Florida State Pitt Georgia Tech Wake Forest Miami (Fla.) [RV/RV] North Carolina Notre Dame	6-1 6-1 5-2 3-2 7-1 5-2 5-2 5-3 2-0 4-3 5-4 3-5	2-0 2-0 1-0 1-0 1-0 1-1 1-1 1-1 1-1 0-0 0-2 0-2 0-2	Pct889 .857 .857 .714 .600 .875 .714 .625 1.000 .571 .556 .375 .250
	Boston College	2-6	0-2	.250

ACC Predicted Order of Finish

#	Team (First-place votes)	Points
1.	Virginia (97)	2214
2.	Duke (34)	2146
3.	Florida State (15)	1973
4.	North Carolina (7)	1933
5.	Louisville (2)	1693
6.	Syracuse	1234
7.	Miami (Fla.)	1223
8.	NC State	1149
9.	Georgia Tech	1147
10.	Clemson	1057
11.	Virginia Tech	794
12.	Notre Dame	769
13.	Pitt	635
14.	Boston College	404
15.	Wake Forest	229

Preseason All-ACC Team

First Team
Garrison Brooks, North Carolina
Sam Hauser, Virginia
Scottie Barnes, Florida State
Jalen Johnson, Duke
Aamir Simms, Clemson
Chris Lykes, Miami (Fla.)

Second Team
David Johnson, Louisville
Jose Alvarado, Georgia Tech
M.J. Walker, Florida State
Kihei Clark, Virginia
Wendell Moore Jr., Duke

Preseason ACC Player of the YearGarrison Brooks, North Carolina

Preseason ACC Freshman of the Year Scottie Barnes, Florida State

A WIN WOULD

- Make the Hokies 3-0 in league play and atop the ACC standings for being tied for first place. It would be just the third time in school history Tech began its first three ACC games with wins.
- Be revenge for getting swept last year by UVA and make coach Mike Young 1-3 versus the Cavaliers and coach Tony Bennett.
- Extend Tech's winning streak to five games and then snap its four-game skid to UVA, dating back to Feb. 10, 2018, a one-point overtime road win.
- Be just Tech's second win in a ranked-ranked game with UVA.

BEST IN THE COMMONWEALTH

- The Hokies and Cavaliers both typically aren't ranked in the AP Top 25 poll when they face each other twice a year, but have seen that trend change in recent years.
- Only four times has it happened and this Saturday will be the third time in just the last three seasons.
- Tech has only been ranked higher once in the previous four ranked-ranked outings, with that coming in 1995, an eight-point win.

Date	Ranking	W/L	Site
Feb. 28, 2019	#20 VT, #3 UVA	L, 64-58	VT
Jan. 15, 2019	#9 VT, #4 UVA	L, 81-59	UVA
Dec. 28, 1995	#21 VT, #22 UVA	W, 72-64	ROA
Jan. 19, 1983	#17 VT, #7 UVA	L, 74-64	RICH

OUT IN TRANSITION

- For the first time in the Mike Young era, the Hokies had four straight games of scoring in double digits in the fastbreak points category, topping the previous high of three straight contests, which was done two times prior to this season.
- Tech had 12 fastbreak points against Clemson, 15 versus Coppin State, 13 against Longwood and 15 versus Miami (Fla.) for an average of 13.8.
- Tech, which averaged 9.5 fastbreak points per game last year against nonconference foes and just 8.1 versus ACC opponents, is averaging 11.1 so far this season.
- According to KenPom, the Hokies' tempo is on a little more of an uptick compared to last year, with them averaging 67.6 (adjusted tempo rating) this year to 65.5 last season.

NOT THE FASTEST BY ANY STRETCH

- Saturday's game will showcase two of the 'slower' teams among high-major conferences (P5, AAC, BIG EAST), as UVA owns the slowest tempo at 60.8 and Tech is the 21st-slowest among high majors at 67.6.
- Last year's games were pretty much the first to the mid-50s wins. Tech only had 39 in the first round and just 53 in the second outing, compared to UVA's 65 in the first game and 56 in the second.
- Interestingly enough, coach Mike Young's teams only scored exactly 39 points his first two times against UVA's Tony Bennett, making 53 in the most recent one the high for an average of just 43.7 ppg.

DOUBLE TROUBLE

- Forwards Keve Aluma and Justyn Mutts sure came to play against Miami (Fla.) this past Tuesday, carrying Tech to a victory with not its best play out of its guards in some time.
- The two combined for quite the stat line: 41 points, 15 rebounds, six assists, four steals and three blocks.
- In doing so, the two set some career and season highs, including Aluma's career high in points (26), assists (4, tied) and blocks (3, tied) and Mutts' career best in 3s made (3) and season highs for points (15), rebounds (9, tied) and steals (3).

BOOTS FLIRTIN' W/ DOUBLE-DOUBLES

- Tyrece "Boots" Radford has come oh so close to getting his first double-double of the season, and really, has come close twice his last two games.
- Boots had nine points and eight rebounds against Longwood on Dec. 21 to wrap up noncon, then came back with a 13-point, nine-rebound outing versus Miami (Fla.) on Tuesday.
- He's averaging 11 points and 8.5 rebounds per game his last two contests.
- The Louisiana native had three double-doubles last year, including two of those coming in ACC play (Wake, Miami).

NA STAYIN' STEADY

- Sophomore Nahiem Alleyne, who is in the top three for best shooters on the team (Cone, Cattoor), has been pretty steady this season from downtown.
- The guard has made at least one triple in all but one game this year, with that one being against VMI.
- That day, he went 0 for 7 and really dropped his 3-point percentage average, which is 40.9% on the season. If you take that game away, he's shooting 48.6% from 3.
- If you remember last season, the Georgia native made a 3 in 13 consecutive games, which tied for the fifth-longest of any ACC player last year. And of that group, only him and Syracuse's Buddy Boeheim returned this season.
- This season, he ranks fifth in the ACC in 3-point field-goal percentage (40.9%) among players that have hit at least 15 triples. He will face another player on that list on Saturday in UVA's Trey Murphy (51.6%), who ranks second.

CAUSING HAVOC DEFENSIVELY

- Tech forced Miami (Fla.) into committing 19 turnovers on Tuesday, which was a season high for the 'Canes, as well as a season high forced by Tech.
- Over the last seven seasons, Tech has only done that (forced 19 or more TOs against an ACC team) five times, making it a first in the Mike Young era and for the first time since 2017.

Date	Opponent	TOs	Site
Dec. 29, 2020	Miami (Fla.)	19	VT
Feb. 25, 2017	Boston College	19	BC
Jan. 4, 2017	NC State	20	NCSU
Feb. 28, 2016	Wake Forest	19	WF
Feb. 7, 2015	Florida State	20	VT



3

General Notes Game 10 - No. 23/24 Virginia

LAST TIME TEAM...

Tech scored 100 points and won: 103-79, vs. Washington, 11-17-17 Tech scored 100 points and lost: 100-104 2OT vs. Maryland, 2-27-10

Tech played in overtime: 81-73, OT, vs. No. 3/3 Villanova, 11-28-20 Tech played in consecutive overtime games: 82-77 vs. UAB, 11-28-15 & 79-81 vs. Northwestern, 12-1-15

Tech played 2 OT: 79-77, 2OT, vs. North Carolina, 1-22-20

Tech played 3 OT: 95-102, 3OT, vs. Miami (Fla.), 1-19-20 Tech scored 100+ points: 100-64 vs. Delaware State, 11-20-19

Tech scored 90-99 points: 97-57 vs. Coppin State, 12-29-20

Tech scored 80-89 points: 80-78 vs. Miami (Fla.), 12-29-20 Tech scored 70-79 points: 76-58 vs. USF, 11-29-20

Tech scored 60-69 points: 66-60 vs. No. 24/RV Clemson, 12-15-20

Tech scored 50-59 points: 55-75 vs. Penn State, 12-8-20 Tech scored 40-49 points: 47-24 at NC State, 2-2-19

Tech scored 30-39 points: 39-65 at No. 19/19 Virginia, 1-4-20

Tech scored 20-29 points: 27-40 at McGuire Hospital, 2-2-46 Tech scored 10-19 points: 16-45 at Virginia, 1-30-39

Tech scored less than 10 points: 9-29 vs. North Carolina, 1-12-35

Tech allowed 100+ points: 95-102, 30T, vs. Miami (Fla.), 1-19-20 Tech allowed 90-99 points: 77-90 vs. BYU, 11-27-19

Tech allowed 80-89 points: 64-88 at No. 6/6 Duke, 2-22-20

Tech allowed 70-79 points: 80-78 vs. Miami (Fla.), 12-29-20 Tech allowed 60-69 points: 66-60 vs. No. 24/RV Clemson, 12-15-20

Tech allowed 50-59 points: 84-58 vs. Longwood, 12-21-20
Tech allowed 40-49 points: 73-46 vs. Gardner-Webb, 12-15-19
Tech allowed 30-39 points: 92-37 vs. Maryland Eastern Shore, 12-29-19

Tech allowed 20-29 points: 47-24 at NC State, 2-2-19 Tech allowed 10-19 points: 60-19 vs. Lynchburg College, 1-9-46 Tech allowed less than 10 points: 28-9 vs. Hampden-Sydney, 1-17-23

Tech scored at least 60 points in a half: 66, 2nd half, vs. The Citadel, 11-12-17

Largest margin of victory: 83 points vs. Randolph Macon Academy, 87-4, 1-10-1911 Largest margin of victory in an ACC game: 29 points vs. Wake Forest, 94-65, 1-15-11

Tech defeated a ranked opponent on the road: 47-24 at No. 23/22 NC State, 2-2-19 Tech defeated a ranked opponent at home: 66-60 vs. No. 24/RV Clemson, 12-15-20

Tech defeated a ranked opponent on a neutral court: 81-73, OT, vs. No. 3/3 Villanova, 11-28-20

Tech defeated a defending national champion: 80-69 vs. North Carolina, 1-22-18 Tech held opponent without a double-figure scorer: 65-47 vs. Miami, ACC Tournament, 3-12-09

No Tech player scored in double figures: 41-57 vs. Temple, 2-25-96

Tech had six players score in double figures: at Boston College, 2-25-17 Tech had seven players score in double figures: vs. The Citadel, 12-17-16 Tech did not make a 3-point field goal: at Providence, 2-1-03

Tech's opponent did not make a 3-point field goal: at NC State, 2-10-10 Tech did not shoot a free throw in the first half: vs. No. 3/3 Villanova, 11-28-20

Tech did not shoot a free throw in the second half: vs. Virginia, 12-5-10

Tech's opponent did not shoot a free throw: vs. VMI, 12-21-19 Tech held an opponent under 10 points in a half: 9 points, vs. Eastern Michigan, 12-22-11

Tech held an opponent under 20 points in a half: 12 points, vs. Coppin State , 11-8-19

Tech had double figures in blocked shots: 13, 87-82, vs. West Virginia, 11-12-13

Tech came back from a double-figure deficit to win: 12 points vs. No. 3/3 Villanova, 11-28-20

Lost a double-digit lead: 12 points vs. Boston College, 2-8-20
Tech led by 20 or more points at halftime of a game: 21 points vs. USF, 11-29-20
Tech had 20-29 assists in a game: 21 vs. Pitt, 2-15-20

Tech had 30 or more assists: 36 vs. The Citadel, 11-12-17

Tech held a team under 20 percent from the field: 16.7% at NC State, 2-2-19

Tech won an NCAA Tournament game: 67-58 vs. Liberty (NCAA Tournament), 3-24-19

A Tech player recorded a triple-double: Chris Clarke (13 pts./12 rebs./10 ast.) vs. The Citadel, 12-17-16 Two Tech players recorded double-doubles in a game: Landers Nolley II (18 pts./12 rebs.) & Tyrece Radford (26 pts./10 rebs.) vs. Miami (Fla.), 2-19-20

Two Tech players recorded double-doubles in consecutive games: vs. UNC, ACC Tournament, 3-13-09 and vs. Duquesne, NIT, 3-18-09

Tech player had five or more steals: Nickeil Alexander-Walker (6) vs. Miami (Fla.), 1-30-19

Tech player had 10 or more assists in a game: Wabissa Bede (10) vs. Delaware State, 11-20-19 Tech player had 20 or more rebounds in a game: Jeff Allen (21) vs. Longwood, 12-14-08

Two Tech players had double figures in rebounds: Landers Nolley II (12 rebs.) & Tyrece Radford (10 rebs.) vs. Miami (Fla.), 2-19-20

Two Tech players had five or more assists: Wabissa Bede (5) & Hunter Cattoor (5) vs. Coppin St 12-19-20 Three Tech players had five or more assists: Chris Clarke (10) Justin Robinson (6), Seth Allen (6) vs. The

Citadel, 12-17-16 Four Tech players had five or more assists: Kerry Blackshear (8), Devin Wilson (7), Justin Robinson (7), Chris Clarke (5) vs. The Citadel, 11-12-17

Three Tech players had five or more 3-pointers: Nahiem Alleyne (5), Jalen Cone (5), Isaiah Wilkins (5) vs. Delaware State, 11-20-19

Eight or more Tech players made a 3-pointer: 8 players vs. Coppin State, 12-19-20 Two Tech players scored 20 or more points: Keve Aluma (23 points) & Nahiem Alleyne (20 points) vs. No. 3/3 Villanova, 11-28-20

Three Tech players scored 20 or more points: Nickeil Alexander-Walker (25 points), Ahmed Hill (23 points) and Justin Robinson (23 points) vs. Purdue, 11-18-18

Same two Tech players scored 20 or more points in consecutive games: Nickeil Alexander-Walker & Kerry Blackshear Jr., 11-10 & 11-12-17

Tech freshman scored 20 or more points in a game: Tyrece Radford (26 points) & Jalen Cone (20) vs.

Two Tech freshmen scored in double figures in a game: Hunter Cattoor (14 points), Jalen Cone (11) Landers Nolley (10) vs. North Carolina, 3-10-20

Three Tech freshmen scored in double figures in a game: Hunter Cattoor (14 points), Jalen Cone (11) Landers Nolley (10) vs. North Carolina, 3-10-20

Four Tech freshmen scored in double figures in a game: Landers Nolley II (21 points), Tyrece Radford (21) Jalen Cone (15) and Nahiem Alleyne (10) at Wake Forest, 1-14-20

Tech player scored 30-39 points in a game: 30, Landers Nolley at Clemson, 11-5-19 Tech player scored 40-49 points in a game: 41, Dorenzo Hudson vs. Seton Hall, 1-2-10

Tech player scored 50+ points in a game: 51, Bimbo Coles vs. Southern Miss., 2-6-88

Tech player had consecutive double-doubles: Kerry Blackshear Jr., 2-18-19, 2-23-19 & 2-26-19 Tech player had three consecutive double-doubles: Kerry Blackshear Jr., 2-18-19, 2-23-19 & 2-26-19

Tech freshman had consecutive double-doubles: Kerry Blackshear Jr., 12-13-15 & 12-19-15 Tech allowed a triple-double: Dennis Smith Jr. (27 pts., 11 rebs., 11 assists), at NC State, 1-4-17

Tech had a walk-on score in double figures: Christian Beyer, 13 pts., vs. Alabama A&M, 12-14-14

What's a Hokie?



The answer leads all the way back to 1896 when Virginia Agricultural and Mechanical College changed its name to Virginia Polytechnic Institute. With the change came the necessity for writing a new cheer and a contest for such a purpose was held by the student body.

Senior O.M. Stull won first prize for his "Hokie" yell which is still used today. Later, when asked if "Hokie" had any special meaning, Stull explained the word was solely the product of his imagination and was used only as an attention-getter for his yell. It soon became a nickname for all Tech teams and for those people loyal to Tech athletics.

The official university school colors - Chicago Maroon and Burnt Orange - also were introduced in 1896. The colors were chosen by a committee because they made a 'unique combination' not worn elsewhere at the time. The official definition of "hokie" is "a loyal Virginia Tech Fan".

WHERE THEY AT

- Tech has 15 players on the squad who represent 10 states and two international countries (Netherlands, Nigeria), making it tied for eighth in the country for most states and countries represented on a roster this season.
- · Virginia leads the way with three players Joseph "Joe" Bamisile, Gill Williamson, Grant Yates – while Maryland has two players – Keve Aluma and Darius Maddox.
- New Mexico, Penn and UT Martin are No. 1 nationally with 15 players from different states and countries, while in the ACC, Boston College (13) is first and Florida State is tied with the Hokies for the second most in the league with 12.
- Of the 23 schools that have 12 or more players from different spots, nine are from high-major conferences, including BC, Kentucky, Butler, FSU, Iowa State, Nebraska, Tennessee, Tulane and the Hokies.

'19 CLASS OF HIGH-MAJOR COACHES

- · Out of the seven high-major conferences (ACC, American, BIG EAST, B1G, Big 12, Pac-12 and SEC), there were 14 head coaches hired for the 2019-20 season.
- Virginia Tech coach Mike Young was just one of six coaches that were a mid-major coach to jump up to the big leagues, joining Alabama's Nate Oats (Buffalo), Arkansas' Eric Musselman (Nevada), Tulane's Ron Hunter (Georgia State) and Washington State's Kyle Smith (San Francisco).
- Of the 14 new coaches, Young was the longest-tenured coach to leave, following his 17-year stint as the head guy at Wofford.
- The NBA saw three of its coaches jump into the college ranks, with Michigan's Juwon Howard (Miami Heat), Nebraska's Fred Hoiberg (Chicago Bulls) and Vanderbilt's Jerry Stackhouse (Memphis Grizzlies).
- In this cycle, only one assistant coach was promoted from within and that was Temple's Aaron McKie, who served as an assistant under Fran Dunphy for five seasons in Philadelphia.
- Former Hokie coach Buzz Williams, who is at Texas A&M, was one of just two coaches to jump ship and go high-major for high-major, with UCLA's Mick Cronin (Cincinnati) being the other.
- A full breakdown of the 14 coaches in the cycle is below, with the SEC welcoming the most among the seven leagues with four. The Big 12 was the lone conference not make coaching change heading into the 2019-20 season.

School	Name	Previous Team	2019-20 Record
Cincinnati	John Brannen	Northern Kentucky (HC)	20-10
Arkansas	Eric Musselman	Nevada (HC)	20-12
Michigan	Juwon Howard	Miami Heat (NBA Assistant)	19-12
UCLA	Mick Cronin	Cincinnati (HC)	18-12
St. John's	Mike Anderson	Arkansas (HC)	17-15
Texas A&M	Buzz Williams	Virginia Tech (HC)	16-14
Alabama	Nate Oats	Buffalo (HC)	16-15
Virginia Tech	Mike Young	Wofford (HC)	16-16
Washington St.	Kyle Smith	San Francisco (HC)	16-16
Temple	Aaron McKie	Temple (Assistant)	14-17
Cal	Mark Fox	*Georgia (HC)	14-18
Tulane	Ron Hunter	Georgia State (HC)	12-18
Vanderbilt	Jerry Stackhouse	Memphis Grizzlies (NBA Ass	sistant) 11-21
Nebraska	Fred Hoiberg	Chicago Bulls (NBA HC)	7-25

^{*} Coach Mark Fox last coached Georgia in 2017-18.



4

2020-21 RECORD WHEN...

Leading at the half:	7-0
Trailing at the half:	0-1
Tied at the half:	1-0
Playing Overtime:	0-0
Shooting 50% or better:	2-0
Shooting between 40-49.9%:	5-0
Shooting less than 40%:	1-1
Opponents shoot 50% or better:	2-0
Opponents shoot less than 50%:	7-0
VT outrebounds its opponent:	5-1
Opponent outrebounds VT:	2-0
Teams are tied in rebounds:	1-1
VT shoots 70% FT or better:	5-0
VT shoots less than 70% FT:	3-1
Scoring less than 50 points:	0-0
Scoring 50-59 points:	0-1 2-0
Scoring 60-69 points:	2-0
Scoring 70-79 points: Scoring 80-89 points:	3-0
Scoring 80-89 points: Scoring 90 or more points:	3-0 1-0
Allowing less than 30 points:	0-0
Allowing 30-39 points:	0-0
Allowing 40-49 points:	0-0
Allowing 50-59 points:	4-0
Allowing 60-69 points:	2-0
Allowing 70-79 points:	2-1
Allowing 80-89 points:	0-0
Allowing 90 or more points:	0-0
Game decided by 1-4 points or OT:	1-0
Game decided by 5-10 points:	3-0
Game decided by 11+ points:	4-1
Playing in the morning:	0-0
Playing at night:	7-1
Playing in the afternoon:	1-0
Playing on Monday:	1-0
Playing on Tuesday:	2-1
Playing on Wednesday:	1-0
Playing on Thursday:	1-0
Playing on Friday:	0-0
Playing on Saturday:	2-0
Playing on Sunday:	1-0
Playing in November:	3-0
Playing in December	5-1
Playing in January	0-0
Playing in February	0-0
Playing in March	0-0

TEAM AVERAGES

- Of the 14 categories below, Tech owns just four categories to its name, including a good size separation in points per game (+2.3) and rebounds per game (+2.8).
- The Cavaliers on the other hand own a substantial FT% (+8.7) and block margin (+1.0).

	Y	V 7
KenPom Ranking	17	41
Points per game	73.3	75.6
Field-goal percentage	49.1	45.7
3-point percentage	36.1	36.5
Free-throw percentage	78.4	69.7
Rebounds per game	33.6	36.4
Assists per game	14.0	13.8
Blocks per game	4.3	3.3
Steals per game	5.1	4.6
Points allowed per game	60.7	64.2
Defensive field-goal perentage	40.5	42.2
Defensive 3-point percentage	34.4	34.4
Rebound margin	+4.6	+6.0
Assist/turnover ratio	1.6	1.1

LAST TIME vs. VIRGINIA



Official Basketball Box Score - Final **Virginia at Virginia Tech** 02/26/20 Cassell Coliseum, Blacksburg, VA 2019-20 Men's Basketball Game Time: 7:00 PM Game Duration: 1:51 Attendance: 9.275

Officials: Lee Cassell, Mike Roberts, Clarence Armstrong

Virgir	irginia - 56 Record: 20-7 (12-5)																	
				FG	3P	FT	Re	bou	nds	Fo	uls	ΤP	46	Τ0	ST	Blocks		+/-
NO.	Name		Min	M-A	M-A	M-A	OR	DR	тот	PF	FD	1	ž	2	31	BS	ВА	+/-
25	Mamadi Diakite	F	35:53	8-12	1-1	2-2	1	5	6	2	2	19	0	2	0	2	2	1
30	Jay Huff	F	12:47	1-2	0-0	0-0	0	2	2	1	0	2	0	2	0	2	0	-1
0	Kihei Clark	G	38:49	4-7	2-4	0-0	0	6	6	0	0	10	6	3	1	0	0	3
2	Braxton Key	G	33:25	3-7	0-2	4-6	3	8	11	3	5	10	2	1	1	1	1	8
53	Tomas Woldetensae	G	27:29	1-8	1-6	2-2	0	3	3	4	3	5	4	3	0	0	1	-11
13	Casey Morsell		33:49	3-10	1-5	0-0	1	2	3	1	0	7	1	0	0	0	1	6
23	Kody Stattmann		16:50	1-3	1-3	0-0	0	1	1	0	0	3	1	0	0	0	0	9
22	Francisco Caffaro		00:58	0-0	0-0	0-0	0	0	0	1	0	0	0	0	0	0	0	0
Team					2	0	2			0		0						
Totals 21-49 6-21 8-10			7	27	34	12	10	56	14	11	2	5	5	3				

	000						
1 st	FG%	11-24	45.8%				
	3PT%	3-10	30.0%				
	FT%	1-2	50%				
2 nd	FG%	10-25	40.0%				
	3PT%	3-11	27.3%				
	FT%	7-8	87.5%				
GM	FG%	21-49	42.9%				
	3PT%	6-21	28.6%				
	FT%	8-10	80.0%				
Dead Ball Rebounds: 2, 2							

Shooting By Period

Technical Fouls::NONE

Virgir	nia Tech - 53		Rec	ord: 15-	-13 (6-1	11)												
				FG	3P	FT	Re	bou	nds	Fo	uls	TP	40	то	ст	Blo	cks	+/-
NO.	Name		Min	M-A	M-A	M-A	OR	DR	TOT	PF	FD	117	AS	10	31	BS	ВА	+/-
21	John Ojiako	F	09:12	1-1	0-0	0-0	0	3	3	0	1	2	0	0	0	1	0	-4
1	Isaiah Wilkins	G	10:32	0-3	0-2	0-0	0	2	2	1	1	0	1	0	0	1	1	7
3	Wabissa Bede	G	22:22	2-4	1-2	0-0	0	2	2	0	1	5	3	2	1	0	1	-6
4	Nahiem Alleyne	G	23:35	1-5	0-1	0-0	0	1	1	2	0	2	1	0	0	1	0	-6
23	Tyrece Radford	G	34:28	4-8	0-0	0-1	1	3	4	0	1	8	2	1	1	0	1	-8
0	Hunter Cattoor		19:33	2-6	2-4	0-0	0	2	2	1	2	6	1	0	1	0	1	8
2	Landers Nolley II		31:52	3-10	1-5	6-6	1	4	5	3	5	13	2	3	1	1	1	-10
14	P.J. Horne		30:48	3-8	3-8	0-0	0	2	2	3	1	9	0	0	0	1	0	1
15	Jalen Cone		17:38	3-6	2-5	0-0	1	0	1	0	0	8	0	1	0	0	0	3
Tear	n						1	0	1			0		0				
Tota	le			10-51	0-27	6-7	1	10	23	10	12	53	10	7	1	5	5	-3

Shootii	ng By Pe	eriod
1st FG%	5-24	20.8%
3PT%	1-13	7.7%
FT%	0-0	0%
2 nd FG%	14-27	51.9%
3PT%	8-14	57.1%
FT%	6-7	85.7%
GM FG%	19-51	37.3%
3PT%	9-27	33.3%
FT%	6-7	85.7%
Dead	Ball Rebo	ounds: 0, 2


Dead Ball Rebounds: 0

	Cavs	Hokies
Biggest lead	15 (1 st 1:28)	3 (2 nd 3:31)
Best Scoring Run	6(1 st 14:33)	6(2 nd 8:20)
Lead Changes	4	1
Times Tied	3	3
Time with Lead	35:17	02:32

Points from	Cavs	Hokies	ſ	F
Turnovers	6	7	ľ	
Paint	22	14	lt	
Second Chance	8	4		
Fast Breaks	2	0	ı	
Bench	10	36		

Period by	/ Per	iod S	coring
	1st	2nd	TOT
Cavs	26	30	56
Hokies	11	42	53

Technical Fouls::NONE



LAST TIME vs. VIRGINIA

- Trailing by as many as 15 points, the Hokies went to work and began to chip away at the deficit and ended up tying the game at 53-all with 11 seconds remaining after a clutch runner in the lane by Tyrece Radford, but UVA responded with a clutch play itself, as Kihei Clark hit a game-winning 3-pointer with two ticks left to win.
- Tech didn't do itself any favors early, scoring as little as 11 points in the first half, which was the lowest ever in either half since it joined the ACC in 2004-05, thanks to shooting just 20.8 percent from the field. But a better second half (51.9 FG%) paved the way to make it a game.
- The Hokies' bench shined once again, outscoring UVA's bench 36-10 with Jalen Cone (8 points) and Hunter Cattoor (6) combining for 14 of those 36.
- Tech limited its miscues, coughing up only seven turnovers compared to forcing eight Cavalier turnovers, and hit more 3s than UVA (9-6).

SCOUTING VIRGINIA

- Virginia is coming off a nine-point road win at Notre Dame (3-5, 0-2) on Wednesday, 66-57, having three players score in double figures, including a team-high 19 points from preseason All-ACC pick Kihei Clark.
- Bennett enters his 11th season as the head coach in Charlottesville, following his three-year stint at Washington State where he led the Cougars to consecutive NCAA Tournaments for the first time in school history. At UVA, Bennett has earned three National Coach of the Year awards and won the '19 NCAA title.
- The Cavaliers are led by Clark, who is averaging 10.6 points and 3.4 assists per game, and Marquette transfer Sam Hauser, who owns a team-high 12.9 points and team-best 6.4 rebounds per game.
- Committing only 8.9 turnovers a game, the Cavaliers rank fifth nationally and first in the ACC in that category, as well as playing fundamental defense with sitting seventh nationally and second in the conference in fouls per game with just 14.



FINDING A WAY TO GET IT DONE

- Tech, as most teams, doesn't do well in the win column when it allows its opponent to shoot better than 50 percent from the field.
- Since coach Mike Young has gotten here, the Hokies are 1-4 in games when its opponents shoot better than 50 percent.
- Before Tuesday, Tech was 0-4 in those situations, until it pulled out the win over Miami (Fla.), which shot 53.6 percent from the field.
- The only other team this season that the Hokies allowed their foe to shoot more than 50 percent was against Penn State (50.0%), the lone loss this season.

80 THE SWEET SPOT

- The Hokies, who are averaging 72.1 points per game over the last two seasons, are 8-1 when scoring 80 or more points in the Mike Young era.
- Tech dropped 80 on Miami, marking only the third time its scored 80 or more against an ACC team the last two seasons, and just the second in a regulation game (80 vs. WF, 95 vs. Miami in 3OT).
- Therefore, Tech tied its ACC high in the Young era Tuesday for a regulation game.

WAS A FUN RIDE

- Tech played all of its December games in the friendly confines of Cassell Coliseum, taking on six foes in total.
- December treated the Hokies well, winning five of those six contests, with its lone loss coming to Penn State in the ACC/B1G Challenge.
- Now, Tech will begin its slate in the New Year with two road contests at UVA (Jan. 2) and UofL (Jan. 6).

DUNK CITY

- The rim was rocking quite a bit in Tech's last game, with the Hokies tallying seven dunks against Longwood on Dec. 21.
- The seven dunks marked the most in the Mike Young era, topping the previous high of five set against Maryland Eastern Shore last year (Dec. 29).
- Keve Aluma had multiple dunks (2x) and then Nahiem Alleyne, David N'Guessan, Hunter Cattoor, Tyrece Radford and Justyn Mutts all had one and joined in on the 'dunk party' as well.
- To put it in perspective of how rare that instance was, Tech has three games this season (Coppin State, Villanova, USF) that it didn't get a single
- Last year, Tech had five games of three dunks, six games of two dunks and 11 games of just one.

DON'T MAKE 'EM LIKE ME ANYMORE

- Keve Aluma has been arguably Tech's best player so far this season, with being the team's leading scorer (14.8) and rebounder (6.8), and put it all together in Tech's most recent outing.
- Against Longwood last week, the redshirt junior put together quite the stat line, registering 14 points, four rebounds, three blocks, two steals and an assist in just 24 minutes of action.
- Because of that outing, he is just one of five ACC players and only 13 high-major guys, including lowa's Luka Garza, to do that stat line or better this season.

SOMETHING 'BOUT THOSE TWO

- When you look at the shortest players on the rosters for Virginia Tech and Miami (Fla.), it's not your typical 6-foot walk-on, as Tech's Jalen Cone (5'10") and Miami's Chris Lykes (5'7") are pretty short considering DI averages.
- But, despite their challenges of that, the two have formed a bond with one another and consider each other friends off the court.
- The two text regularly and Lykes has given Cone tips on best practices of overcoming his lack of height in the ACC, with Lykes being a couple of years older than Cone and sharing words of wisdom of what has worked for him over the years.

TEAM GAME-BY-GAME

				Tota	I	3-Point	ers	Free the	ows		Rebo	ounds	;							
Opponent	Date	Score		FG-FGA	PCT	3FG-FGA	PCT	FT-FTA	PCT	OFF	DEF	TOT	AVG	PF	Α	то	BLK	STL	PTS	AVG
Radford	11/25/2020	77-62	W	29-60	.483	11-26	.423	8-11	.727	8	22	30	30.0	18	18	10	4	4	77	77.0
vs Villanova	11/28/2020	81-73	Wot	27-57	.474	10-20	.500	17-23	.739	10	30	40	35.0	19	14	14	2	2	81	79.0
vs South Fla.	11/29/2020	76-58	W	27-50	.540	5-16	.313	17-21	.810	6	22	28	32.7	19	11	11	2	3	76	78.0
VMI	12/03/2020	64-57	W	21-60	.350	4-27	.148	18-27	.667	15	33	48	36.5	13	11	11	2	3	64	74.5
Penn St.	12/08/2020	55-75	L	20-54	.370	6-22	.273	9-18	.500	15	24	39	37.0	12	8	14	3	1	55	70.6
Clemson	12/15/2020	66-60	W	18-44	.409	5-16	.313	25-31	.806	7	26	33	36.3	17	9	16	4	2	66	69.8
Coppin St.	12/19/2020	97-57	W	30-58	.517	20-37	.541	17-24	.708	12	31	43	37.3	23	20	18	5	5	97	73.7
Longwood	12/21/2020	84-58	W	31-63	.492	10-32	.313	12-19	.632	14	25	39	37.5	11	19	8	4	9	84	75.0
Miami (FL)	12/29/2020	80-78	W	29-62	.468	9-23	.391	13-21	.619	8	20	28	36.4	11	14	11	4	12	80	75.6
Total		680		232-508	.457	80-219	.365	136-195	.697	95	233	328	36.4	143	124	113	30	41	680	75.6
Opponents		578		211-500	.422	66-192	.344	90-138	.652	69	205	274	30.4	173	101	115	27	50	578	64.2

OPPONENT GAME-BY-GAME

		Tota	I	3-Point	ers	Free th	rows		Rebo	ounds	3									
Opponent	Date	Score		FG-FGA	PCT	3FG-FGA	PCT	FT-FTA	PCT	OFF	DEF	TOT	AVG	PF	Α	то	BLK	STL	PTS	AVG
Radford	11/25/2020	77-62	W	21-53	.396	6-17	.353	14-21	.667	10	23	33	33.0	11	10	15	1	6	62	62.0
vs Villanova	11/28/2020	81-73	Wot	26-61	.426	9-25	.360	12-17	.706	7	24	31	32.0	23	11	8	4	2	73	67.5
vs South Fla.	11/29/2020	76-58	W	20-53	.377	3-10	.300	15-20	.750	10	18	28	30.7	23	5	13	0	5	58	64.3
VMI	12/03/2020	64-57	W	21-57	.368	7-24	.292	8-12	.667	6	24	30	30.5	20	9	9	5	4	57	62.5
Penn St.	12/08/2020	55-75	L	30-60	.500	12-23	.522	3-8	.375	8	25	33	31.0	17	15	5	6	6	75	65.0
Clemson	12/15/2020	66-60	W	19-50	.380	10-25	.400	12-14	.857	4	21	25	30.0	24	10	13	6	7	60	64.2
Coppin St.	12/19/2020	97-57	W	20-55	.364	5-26	.192	12-27	.444	11	18	29	29.9	20	10	18	1	11	57	63.1
Longwood	12/21/2020	84-58	W	24-55	.436	4-17	.235	6-9	.667	8	23	31	30.0	16	11	15	2	2	58	62.5
Miami (FL)	12/29/2020	80-78	W	30-56	.536	10-25	.400	8-10	.800	5	29	34	30.4	19	20	19	2	7	78	64.2
Total		578		211-500	.422	66-192	.344	90-138	.652	69	205	274	30.4	173	101	115	27	50	578	64.2
Virginia Tech		680		232-508	.457	80-219	.365	136-195	.697	95	233	328	36.4	143	124	113	30	41	680	75.6



6

SMALL BUT MIGHTY

- Among high-major conference teams, there are only 35 players that are less than six feet tall, including Tech's Jalen Cone, standing at 5-foot-10.
- Of those 35, 19 of them are walk-ons, while the other 16 are on scholarship.
- In the ACC, Cone is one of eight players shorter than six feet, and is just one of five scholarship players in the league.
- This week, Cone will go against two of the more famous shorter guys in the league, including Miami (Fla.)'s Chris Lykes and UVA's Kihei Clark.

UPTICK IN SHARING THE ROCK

- Sophomore guard Hunter Cattoor has improved his ball handling and decision making from last year, and it really has showed here the last couple of games for the Hokies.
- With Cartier Diarra opting out of the season (since Dec. 15), Cattoor has filled in as the secondary point guard, spelling Wabissa Bede, and has done a nice job, turning in eight assists his last two games.
- That two-game stretch of eight dimes is his best two-game stretch yet as a Hokie, topping his previous high of seven assists last season versus Delaware State on Nov. 20 and then-No. 3 Michigan State on Nov. 25
- Versus Coppin State on Dec. 19, he dished out a career-high five assists not bad for a guy who is known as a catch-and-shoot specialist.

UNDER A HANDFUL CAN SAY SO

- Tech is one of just four high-major schools this season to have two players drill five or more 3s together in the same game.
- The Hokies are one of two ACC schools ('Cuse) to do so this year, while the other two teams are two top-10 teams in No. 4 lowa (vs. UNC), which actually had three players accomplish the feat, and No. 5 Villanova (vs. Georgetown).

20-ASSIST PLATEAU

- Tech has had six games of 20 or more assists in the Young era and is 5-1 in those games, with the lone loss coming to Syracuse at home last year in a close one, 80-78.
- The Hokies had 20 assists against Coppin State for a season high, with three players owning at least four, including Wabissa Bede (5 ast.), Hunter Cattoor (5) and Jalen Cone (4).

TOP ITEMS IN YOUNG ERA

- To give perspective on how well the Hokies were clicking on all cylinders Saturday against Coppin State on Dec. 19, here are how some key items that stand out in the Mike Young era.
- Tech's bench exploded for 51 points, which is the most in the Young era, topping the previous high of 49, which was set twice Delaware State (Nov. 20) and Maryland Eastern Shore (Dec. 29).
- Tech's 20 3s were the second most in school history, as well as the Young era (21 vs. Delaware State).
- The 97 points were the second most in the Young era, topping the triple OT game against Miami (Fla.) last year of 95 points, but being a triple short of the Delaware State game's 100-point outing.
- Also, Tech had eight players make a 3 versus Coppin State, which hasn't happened at Tech since Nov. 21, 2017 against Houston Baptist (8 as well).

NOT GREAT, BOB - OH WAIT

- Tech had not been shooting the ball well from downtown as of late, making just five 3s versus then-No. 24/RV Clemson, six 3s against Penn State, four triples versus VMI and only five the one before that (USF) for a combined 20-of-81 clip (24.7%).
- In the Mike Young era, that was the fewest 3s made in a four-game stretch.
- So, after hitting just 20 3s its last four games heading into Coppin State, Tech ripped off the exact amount in just one game.

FALLING BUT WINNING THE GLASS

- Tech coach Mike Young is 12-2 at Tech when his Hokie team out-rebounds the opponent, with another instance of it happening in Tech's last game versus Penn State (39-33).
- It marked just the second loss when his group has outrebounded its opponent, with the only other loss coming last season against Boston College on Feb. 8, 2019, with a +1 differential.
- In fact, out of Tech's 20 ACC games last year, it only out-rebounded its league opponent three times, with two of those being versus Clemson.

BOOTS EXPANDING HIS VERSATILITY

- Guard Tyrece Radford, otherwise known as "Boots", tied his career high in assists against Radford, racking up five assists.
- Radford has done so three times now, with the other two coming last year against Syracuse (Jan. 18) and Maryland Eastern Shore (Dec. 29).
- Last year, the Louisiana native had seven games of four or more assists. So, after working on his passing ability this offseason, expect Boots to share the rock on an uptick this season instead of having his head down traditionally on his way to the rim.
- Since the season opener versus the Highlanders, Radford has found his groove with sharing the rock, leading the team in assists in three games so far, including Tech's game vs. Penn State (3 ast.).

GAME-BY-GAME HIGHS

Opponent	Date	Points	Rebounds	Assists	Steals	Blocks
Radford (W, 77-62)	Nov. 25	19 - Keve Aluma	7 - Joe Bamisile	5 - Tyrece Radford	1 - (4 players)	2 - (2 players)
No. 3/3 Villanova (W, 81-73) OT	Nov. 28	23 - Keve Aluma	13 - Tyrece Radford	5 - Tyrece Radford	2 - Justyn Mutts	2 - Keve Aluma
USF (W, 78-58)	Nov. 29	21 - Tyrece Radford	9 - Justyn Mutts	3 - (2 players)	2 - Wabissa Bede	1 - (2 players)
VMI (W, 64-57)	Dec. 3	17 - Keve Aluma	12 - Keve Aluma	6 - Justyn Mutts	2 - Keve Aluma	1 - (2 players)
Penn State (L, 75-55)	Dec. 8	11 - Jalen Cone	12 - Keve Aluma	3 -Tyrece Radford	1 - Tyrece Radford	1 - (3 players)
No. 24/RV Clemson (W, 66-60)	Dec. 15	15 - Tyrece Radford	6 - Hunter Cattoor	3 - Justyn Mutts	1 - (2 players)	2 - (2 players)
Coppin State (W, 97-57)	Dec. 19	18 - (2 players)	7 - Keve Aluma	5 - (2 players)	1 - (5 players)	3 - Justyn Mutts
Longwood (W, 84-58)	Dec. 21	18 - Jalen Cone	8 - Tyrcece Radford	8 - Wabissa Bede	2 - (4 players)	3 - Keve Block
Miami (Fla.) (W, 80-78)	Dec. 29	26 - Keve Aluma	9 - (2 players)	4 - Keve Aluma	3 - Justyn Mutts	3 - Keve Aluma

POINTS, REBOUNDS & ASSISTS GAME-BY-GAME

0t		Score		0	1	2	3	4	5	10	11	13	15	22	23	25	35
Opponent	Date	Score		CATTOOR,HU	BAMISILE,J	DIARRA,CAR	BEDE,WABIS	ALLEYNE,NA	N'GUESSAN,	YATES,GRAN	WILLIAMSON	MADDOX,DAR	CONE, JALEN	ALUMA,KEVE	RADFORD,TY	MUTTS,JUST	PEMSL,CORD
Rad	11/25/2020	77-62	W	12-2-0	3-7-0	8-2-3	9-3-2	14-1-2	0-1-0	DNP	DNP	0-0-0	DNP	19-3-2	9-3-5	2-4-4	1-1-0
vs VU	11/28/2020	81-73	Wot	5-1-0	0-0-0	5-3-3	8-3-3	20-1-1	DNP	DNP	DNP	DNP	DNP	23-8-1	8-13-5	12-6-1	0-1-0
vs USF	11/29/2020	76-58	W	13-1-2	0-0-0	10-2-3	0-1-3	7-2-1	0-0-0	DNP	DNP	DNP	DNP	12-4-0	21-3-0	3-9-2	10-6-0
VMI	12/03/2020	64-57	W	3-2-0	0-0-0	DNP	11-4-3	4-2-0	1-5-0	DNP	DNP	DNP	3-1-1	17-12-0	13-6-1	10-9-6	2-3-0
PSU	12/08/2020	55-75	L	0-1-0	1-1-0	7-3-0	7-0-1	10-0-0	5-4-1	DNP	DNP	0-0-0	11-2-1	8-12-1	4-5-3	0-3-0	2-5-1
Clem	12/15/2020	66-60	W	11-6-0	DNP	DNP	5-2-1	13-4-2	0-3-0	DNP	DNP	DNP	0-1-0	13-4-2	15-2-1	4-2-3	5-5-0
Coppin	12/19/2020	97-57	W	11-1-5	9-3-0	DNP	2-4-5	18-4-2	4-6-0	0-0-0	0-1-0	9-1-1	18-1-4	12-7-2	5-4-1	9-6-0	0-1-0
LWU	12/21/2020	84-58	W	8-3-3	11-2-0	DNP	5-0-8	7-0-1	5-7-0	0-1-0	0-1-0	0-1-1	18-1-0	14-4-1	9-8-3	4-5-1	3-3-1
Miami	12/29/2020	80-78	W	3-0-1	DNP	DNP	4-1-2	7-1-1	0-0-1	DNP	DNP	0-0-0	12-0-2	26-6-4	13-9-1	15-9-2	0-1-0



General Notes Game 10 - No. 23/24 Virginia

RARE, LIKE MR. CLEAN WITH HAIR

- Justyn Mutts, who doesn't have a bad hairdo himself, became just the fifth Hokie in the last decade to have a 10-point, nine-rebound, six-assist or better stat line and the first since 2019 (Nickeil Alexander-Walker) when he did so vs. VMI.
- Mutts is just one of two in the ACC players in the ACC to do so this year (Louisville's Carlik Jones).

Player	Date	PTS	REB	AST
Justyn Mutts (vs. VMI)	12/3/20	10	9	6
Nickeil Alexander- Walker (Miami)	3/8/19	21	10	8
Kerry Blackshear Jr. (Citadel)	11/12/17	22	15	8
Chris Clarke (Citadel)	12/17/16	13	12	10
Jeff Allen (Penn St.)	12/12/10	11	13	6

PUTTIN' ON THE CLAMPS

- Tech gave up less than 59 points in back-to-back games against USF and VMI, marking just the third time in the Mike Young era.
- The previous two times were a four-game stretch (Chattanooga, Gardner-Webb, VMI and Maryland Eastern Shore; Dec. 11-29) and a three-game stretch (Coppin State, USC Upstate and Lehigh; Nov. 8-16).

'ROUND THE BLOCK

- With more of an intentionality of scoring inside this season with the added presence down low compared to last year, Tech showcased that vs. USF with 42 points in the paint, which was most in the Mike Young era, spanning over 35 games.
- The previous high was 40 points against then-No. 10/8 Duke on Dec. 6 in Cassell, a 77-63 lost.

GETTIN' TO THE CHARITY STRIPE

- Coach Young was not happy with how little the Hokies got to the free-throw line last year, with an average of 13.4 per game, which ranked second-tolast in the ACC and was in the bottom 25 nationally.
- So now, with not being as dependent on the 3-ball and having more players that can get to the rim, Tech has increased that average to 22.1 this season, including a three-game stretch of 20-plus three-throw attempts versus Villanova, USF and VMI.
- Last year, the Hokies only had eight games (out of 32) of having 20 or more free throw attempts. When doing so, they were 7-1, with the lone loss being against Miami (Fla.) in triple overtime.
- Tech accomplished consecutive contests with 20-plus free throws only twice (Jan. 7-14) last year.

STARTIN' OUT HOT

- The Hokies have started the season out on a strong note, with defeating their opponent by 10 or more points twice through five games.
- In Young's final season at Wofford (2018-19), that was a norm, with his Terriers having 22 games of winning by double digits.
- Last season, though, Tech only won by 10 or more 10 times, including just four times against a highmajor conference opponent.
- The Hokies already have one double-digit win against a high-major team (USF) this year.

MORE ON THE DECK

- Sophomore Hunter Cattoor was a more balanced player in high school he shared recently, with doing a little bit of everything (3s, mid-range, floaters) at all three levels.
- Since his arrival to Blacksburg, he's been more of a catch-and-shoot player and is looking to buck that trend.
- So, against USF, the guard set a career-high eight free throw attempts and cashed in six of those. Cattoor last year, out of 31 games, only got to the line in eight games for a total of 22 free throw attempts. So expect more times than not he will put it on the deck and attack the rim.

LEVELIN' UP

- The grad transfer from Iowa, Cordell Pemsl, stepped up in a big way against USF, subbing in for Keve Aluma when he picked up his second foul early in the first half.
- Pemsl came in and made some big plays, playing 12 minutes and recording eight points and four rebounds alone in the first half.
- He would go on to finish with 10 points and six rebounds not bad for a role player who had 13 minutes, one point and two rebounds combined the first two games.

BENCH MOB HEATIN' UP

- In the USF win, the Hokies had five players score in double figures, which was a first this year and only the third time in the Mike Young era (UMES, Michigan St.; both with five players).
- Of those five players Sunday, two did so coming off the bench, respectively, in Cartier Diarra and Cordell Pemsl. Last season, that happened just eight times, with half of those in ACC play.

STARTERS GAME-BY-GAME

Opponent	Date	Guard	Guard	Guard	Guard	Forward	First off the Bench
Radford (W, 77-62)	Nov. 25	Wabissa Bede	Hunter Cattoor	Nahiem Alleyne	Tyrece Radford	Keve Aluma	2 players
No. 3/3 Villanova (W, 81-73) OT	Nov. 28	Wabissa Bede	Hunter Cattoor	Justyn Mutts	Tyrece Radford	Keve Aluma	2 players
USF (W, 76-58)	Nov. 29	Wabissa Bede	Nahiem Alleyne	Justyn Mutts	Tyrece Radford	Keve Aluma	4 players
VMI (W, 64-57)	Dec. 3	Wabissa Bede	Nahiem Alleyne	Justyn Mutts	Tyrece Radford	Keve Aluma	3 players
Penn State (L, 75-55)	Dec. 8	Wabissa Bede	Nahiem Alleyne	Justyn Mutts	Tyrece Radford	Keve Aluma	4 players
No. 24/RV Clemson (W, 66-60)	Dec. 15	Wabissa Bede	Nahiem Alleyne	Justyn Mutts	Tyrece Radford	Keve Aluma	Cordell Pemsl
Coppin State (W, 97-57)	Dec. 19	Wabissa Bede	Nahiem Alleyne	Justyn Mutts	Tyrece Radford	Keve Aluma	Hunter Cattoor
Longwood (W, 84-58)	Dec. 21	Wabissa Bede	Nahiem Alleyne	Justyn Mutts	Tyrece Radford	Keve Aluma	2 players
Miami (Fla.) (W, 80-78)	Dec. 29	Wabissa Bede	Nahiem Alleyne	Justyn Mutts	Tyrece Radford	Keve Aluma	Cordell Pemsl

SPECIALITY STATS

Opponent	Date	2nd Chance Points	Points in the Paint	Fastbreak Points	Points off TOs	Bench Points
Radford (W, 77-62)	Nov. 25	7	<u>20</u>	6	16	14
No. 3/3 Villanova (W, 81-73) OT	Nov. 28	9	32	16	5	25
USF (W, 76-58)	Nov. 29	8	42	7	19	33
VMI (W, 64-57)	Dec. 3	20	32	12	13	<u>9</u>
Penn State (L, 75-55)	Dec. 8	<u>6</u>	22	<u>4</u>	<u>4</u>	26
No. 24/RV Clemson (W, 66-60)	Dec. 15	8	24	12	17	16
Coppin State (W, 97-57)	Dec. 19	10	<u>20</u>	15	30	51
Longwood (W, 84-58)	Dec. 21	21	40	13	15	45
Miami (Fla.) (W, 80-78)	Dec. 29	11	32	15	10	15

8

THAT'S A FIRST

- Tech basketball under the direction of Coach Young is known for being a quality 3-point shooting team, with the Hokies finishing with the most 3s made last year in the ACC with 315.
- So when they are having an off shooting night from downtown, it's tough to overcome it and get a win.
- Last year, Tech had three instances when it made five or less 3s and went 0-3 in those games.
- This year, with not being as reliant on the deep ball, Tech made only five triples versus USF, but still earned a blowout win, a first in the Mike Young era.

DOWNTOWN, A STAPLE

- As you know, 3-point shooting is a staple of the Coach Young offense.
- And to back up his prowess, Young is one of only two coaches whose teams have ranked in the top 80 nationally in 3P% each of the last six years (since 2014-15).
- The only others are Saint Mary's Randy Bennet, Duke's Coach K, Michigan State's Tom Izzo and Gonzaga's Mark Few each with five a piece.

TOP-THREE WINS

• There are only two teams since '10 that have won a game against a top-3 team in their first six games of the season in consecutive years, with it being Tech and Duke ('17, '18).

THE FEW, THE PROUD

- Only eight players this season have racked up 13 rebounds and dished out five assists in a game, with Tyrece Radford accomplishing the feat against then-No. 3 Villanova.
- Three of those players reside in the ACC, with Radford, Duke's Jalen Johnson and Pitt's Justin Champagnie.

WITH THE BEST OF THEM

 Over the last five seasons, only Tech, Duke, UNC and Kansas have the most wins against AP topfive teams, with all four squads owning six games apiece since 2016.

UPSET TIDBITS

- Coach Young earned his second ranked win at Tech, following his upset of then-No. 3 Michigan State last November in Maui, and makes him 2-0 at Tech versus the AP's third-ranked team.
- For the third time in Coach Young's last four seasons he's earned a top-five win (No. 5 North Carolina, 2017, when he was at Wofford).
- Tech now has three straight seasons of winning a nonconference tournament game against a ranked opponent (No. 23/22 Purdue, 2018, Charleston Classic).

THE GLASS

- Tech didn't control the glass too much last year in games against ACC teams, with only outrebounding its ACC opponent three times out of 21 games.
- But what was a weakness, with a good amount of that coming down to size, last year is arguably now a strength, as the Hokies out-rebounding third-ranked Villanova by nine.
- Tyrece Radford tied his career high with 13 boards to lead the charge on the glass for Tech.
- Keve Aluma (8) and Justyn Mutts (6) combined for 14 boards, including three of those being offensive.

BEEN A MINUTE

- Tech scored 81 against then-No. 3/3 Villanova, marking the first time the Hokies have scored 80 or more points since Feb. 19, 2020 against Miami (Fla.) in a triple overtime thriller.
- A total of seven games came in between the Miami and 'Nova games.
- The Hokies are 5-1 when they score 80-plus points under Coach Young. The lone loss was the Miami (Fla.) triple OT contest, a 102-95 setback.

COMEBACK KIDS

- Tech put together a 12-point comeback against the third-ranked 'Cats in the win.
- The last time the Hokies were down double digits and came back to win was vs. UNC on Jan. 22, 2020, which was also a game that went into overtime.

EFFICIENT AS THEY COME

- Forward Keve Aluma had quite the debut vs. Radford, netting seven of his 10 shots for a career-high 19 points.
- The redshirt junior likely won't keep a 70 percent field-goal percentage going all season, but it is something to keep an eye on the rest of the way.
- In his final season at Wofford (2018-19), Aluma shot 67 percent from the floor, which ranked 17th among all Division I players (minimum 140 FGA).
- So, expect a high clip from the Maryland native this season.

THE LONE SWEEP

- Last season, Tech swept Clemson with defeating the Tigers once on the road (Nov. 5) and once at home (March 4) for its lone sweep of a team on the year.
- It marked just the second-ever over the Tigers (2017).
- The Hokies had six players hit a 3-pointer, including four players hitting at least two.

SOMETHING ABOUT 4

- Tech, which didn't necessarily have a handful of high-end scorers in Mike Young's first season, looks like it does now, as six players made at least four shots against Radford.
- So there must be something about the No. 4, as Tech also had four steals, with four players getting one swipe apiece.
- Last year, Tech didn't have a single game of six players making four or more field goals (closest was five players twice), marking the Radford game a first in the Mike Young era a promising sign for the Hokies of a more well-balanced attack offensively.

NBA & G-LEAGUE

NAW IN YEAR 2

- Nickeil Alexander-Walker has left his mark on Virginia Tech and is working on making a name for himself at the next level with the New Orleans Pelicans.
- A first-round draft pick in 2019, the Toronto native played in 47 games for the Pels in the 2019-20 NBA season. On Feb. 26, he was moved down to the Erie Bayhawks, then came back up when the bubble in Orlando started.
- He scored a career-high 27 points against the Miami Heat on Saturday, Nov. 16. He followed it up the next game on Sunday, Nov. 17 with 19 points, five rebounds and four assists versus the Warriors, for his best two-game stretch of the season.
- This season, NAW has played in two games for the Pelicans and is coming off a 11-point, four-assist performance on Dec. 29 at Phoenix.



 Season
 G
 P
 R
 A
 B
 S
 FG%
 M

 2019-20
 47
 5.7
 1.8
 1.9
 0.2
 0.4
 36.8
 12.6

 2020-21
 2
 7.0
 0.5
 2.0
 0.0
 0.5
 41.7
 12.7

HANGIN' IN

- It was a little bit of a whirlwind for Tech alums Nickeil Alexander-Walker, Justin Robinson and Ahmed Hill last year, with all three going up and down and all around on their quest to solidifying a roster spot in the NBA.
- Robinson, who signed as an undrafted free agent after the NBA Draft concluded with the Washington Wizards, was waived on Jan. 4.
- Hill signed with the Hornets this summer on a two-way deal, but was released in early November. However, he landed nicely on his feet, with now playing on the NAZ Suns, the G-League affiliate of the Phoenix Suns.
- Justin Bibbs, who plays for the Boston Celtics' affiliate (Maine Red Claws), hit a game-winner on Jan. 19, 2019, finishing with 15 points and six assists



General Notes Game 10 - No. 23/24 Virginia

2020-21 SUPERLATIVES	
DOUBLE FIGURES SCORING Keve Aluma Nahiem Alleyne Tyrece Radford Jalen Cone Hunter Cattoor Justyn Mutts Cartier Diarra Cordell Pemsl Wabissa Bede Joe Bamisile	8 5 4 3 3 1 1 1
20-POINT GAMES Keve Aluma Nahiem Alleyne Tyrece Radford	2 1 1
SCORING LEADER Keve Aluma Jalen Cone Tyrece Radford Nahiem Alleyne	4 3 2 1
REBOUNDING LEADER Keve Aluma Tyrece Radford Joe Bamisile Justyn Mutts Hunter Cattoor	3 3 1 2 1
ASSIST LEADER Wabissa Bede Tyrece Radford Keve Aluma Hunter Cattoor Cartier Diarra Justyn Mutts Nahiem Alleyne	3 3 2 1 1 1
BLOCK LEADER Keve Aluma Justyn Mutts Tyrece Radford Wabissa Bede David N'Guessan Cartier Diarra	5 4 3 1 1
STEAL LEADER Wabissa Bede Tyrece Radford Hunter Cattoor	4 3 3

SHARING IS CARING

- Tech dished out 18 assists versus the Highlanders, which was the third-most by an ACC team in season openers.
- The Hokies had 18 or more assists in seven games last year and went 6-1 on those contests, losing to Syracuse 71-69 at home in the lone setback.

Team	AST	Score
Wake Forest (vs. Delaware St.)	21	W, 111-51
Louisville (vs. Evansville)	19	W, 79-44
Virginia Tech (vs. Radford)	18	W, 77-62

BETTER LATE THAN NEVER

- Tech has three (!) players that just started playing basketball recently, with Keve Aluma, Cartier Diarra and John Ojiako all first playing basketball in high school.
- Each began that late for various reasons. Aluma was in love with soccer up until then, Diarra was a dancer and Ojiako had someone run into him on the street and told him he should give it a try.

MY TURN

- Coach Young this fall created a non-profit called MY TURN, which is an anti-bullying organization.
- Through this organization, Coach Young hopes to bring attention and awareness to bullying in schools, as well as prevention tactics to the community at Tech and the surrounding areas.
- Growing up in Southwest Virginia, Coach Young spent a lot of time in Cassell Coliseum with his late father, Bob Young, whose service and dedication as an educator and coach impacted many young lives in the new river valley community.
- Following in his father's footsteps, Coach Young's passion for coaching and teaching makes him a great advocate for promoting change and equality.

NOT TOO SHABBY

• Tech ranked highly in a few categories nationally last season and hopes to do the same this season, with those including being fifth in turnovers per game (9.9), fifth in assist-turnover ratio (1.48), 13th in 3-point field goals per game (9.8) and 17th in personal fouls per game (14.8).

WHAT'S NOT TO LIKE?

- KenPom had the Hokies at No. 35 out of 351 teams in its preseason rankings, which are based off of adjusted efficiency margin.
- Out of the ACC, it has Tech tabbed as the eighth best team in the league.

FIRST-YEAR WINS

3

3

2

2

5

2

2

- Tech coach Mike Young tallied 16 wins his first year in Blacksburg, making him tied for the fifthmost wins by a first-year Tech coach in school history.
- The 16 wins were the most by a first-year Tech coach since 1999-00 when Ricky Stokes had 16 as well.

YOUNG AT TECH RECORD WHEN	
Leading at the half:	20-4
Trailing at the half:	3-12
Tied at the half:	1-1
Playing Overtime:	1-1
Shooting 50% or better:	5-1
Shooting between 40-49.9%:	12-7
Shooting less than 40%:	6-9
Opponents shoot 50% or better:	1-4
Opponents shoot less than 50%:	23-13
VT outrebounds its opponent:	13-2
Opponent outrebounds VT:	9-15
Teams are tied in rebounds:	1-1
VT shoots 70% FT or better:	15-6
VT shoots less than 70% FT:	9-11
Scoring less than 50 points:	0-1
Scoring 50-59 points:	0-7
Scoring 60-69 points:	7-6
Scoring 70-79 points:	9-2
Scoring 80-89 points:	5-0
Scoring 90 or more points:	3-1
Allowing less than 30 points:	0-0
Allowing 30-39 points:	1-0
Allowing 40-49 points:	2-0
Allowing 50-59 points:	11-1
Allowing 60-69 points:	6-4
Allowing 70-79 points:	5-7
Allowing 80-89 points:	0-2
Allowing 90 or more points:	0-2
Game decided by 1-4 points or OT:	3-4
Game decided by 5-10 points:	9-3
Game decided by 11+ points:	12-10
Playing in the morning:	0-0
Playing at night:	18-10
Playing in the afternoon:	6-7
Playing on Monday:	2-0
Playing on Tuesday:	5-5
Playing on Wednesday:	6-3
Playing on Thursday:	1-0
Playing on Friday:	1-1
Playing on Saturday:	6-7 3-1
Playing in November:	
Playing in November: Playing in December	9-2 9-2
, 3	9-2 4-4
Playing in Fobruary	4-4 1-6
Playing in February Playing in March	1-6 1-3
riaying in March	1-3

THAT NEW, NEW

- Tech is tied for the 12th-most newcomers in the nation, bringing in nine players this past offseason.
- Two of those guys were already on campus in Keve Aluma and Grant Yates, but had to sit out last year due to NCAA transfer rules.
- Speaking of transfers, Tech welcomed three this past summer in Cartier Diarra (Kansas State), Justyn Mutts (Delaware) and Cordell Pemsl (Iowa). Mutts has two years of eligibility, while Diarra and Pemsl each have one season left. However, the NCAA waived the players' eligibility that compete in winter sports, therefore all three could return an additional year.
- Then the other four players are freshmen, with three being on scholarship and one is a walk-on.
- The Hokies have the most newcomers of any team in the ACC.



10

Keve Aluma

Justyn Mutts

Nahiem Alleyne

David N'Guessan

Tyrece Radford

Keve Aluma

Justyn Mutts

Nahiem Allevne

Wabissa Bede

30-PLUS MINUTES

STREAKS...

Overall	Won 4
Unranked teams anywhere	Won 3
Ranked teams anywhere	Won 2
Home	Won 4
Home ACC	Won 3
Home nonconference	Won 2
Home ranked teams	Won 1
Home unranked teams	Won 3
Road	Lost 6
Road ACC	Lost 6
Road ranked teams	Lost 4
Road unranked teams	Lost 4
Neutral	Won 2
Neural ranked teams	Won 2
Neutral unranked teams	Won 1

CONSECUTIVE STARTS...

Wabissa Bede	47 games
Tyrece Radford	22 games
Keve Aluma	16 games
Justyn Mutts	8 games
Nahiem Alleyne	7 games

CONSECUTIVE GAMES WITH A 3...

Nahiem Alleyne	5 games
Hunter Cattoor	4 games
Jalen Cone	3 games
Joe Bamisile	2 games
Cartier Diarra	1 game

ACTIVE PROS... (according to Euro Basket)

Nickeil Alexander-	Walker	New Orleans Pelicans
Seth Allen		JuveCaserta
Jeff Allen	San C	arlos in Dominican Rep. TBS
C.J. Barksdale		Salou in Spanish EBA
Justin Bibbs		Maine Red Claws
Malcolm Delaney		FC Barcelona Lassa
Zabian Dowdell		Pistoia
Jarell Eddie	Univer	rsidad Catolica de Murcia CB
Erick Green		Real Betis
Shane Henry	Real	es LV in Dominican Rep. LNB
Ahmed Hill		Northern Arizona Suns
Will Johnston		Sydney City Comets
Robert Krabbenda	am Ro	otterdam in Dutch Eredivisie
Zach LeDay		Žalgiris Kaunas - Lithuania
Malik Mueller		Hamburg in German BBL
Ty Outlaw		Lavrio in Greek A1
Cadarian Raines		Beroe in Bulgarian NBL
Justin Robinson		Delaware Blue Coats
Joey van Zegeren		Castello
A.D. Vassallo		Astros in Mexican LNBP
Deron Washington	1	Trieste

ON THIS DATE... (Jan. 2)

Overall		13-7 (.650)
Conference Rec	ord	3-3 (.500)
Away		5-2 (.714)
Televised Game	S	3-0 (1.000)
Overtime Game	S	3-0 (1.000)
Streak		Won 4
Last	W, 73-68 (OT)	vs. NC State, '16
Last Five		4-1

TEAM HIGHS & LOWS

Virginia Tech - Game Hi	ghs		
POINTS	97		Coppin St. (12/19/2020)
	84		Longwood (12/21/2020)
	81		vs Villanova (N) (11/28/2020
	80		Miami (FL) (12/29/2020)
	77		Radford (11/25/2020)
FIELD GOALS MADE	31		Longwood (12/21/2020)
	30		Coppin St. (12/19/2020)
FIELD GOAL ATTEMPTS	63		Longwood (12/21/2020)
	62		Miami (FL) (12/29/2020)
FIELD GOAL PERCENTAGE	.540	(27-50)	vs South Fla. (N) (11/29/202)
	.517	(30-58)	Coppin St. (12/19/2020)
3 PT FG MADE	20		Coppin St. (12/19/2020)
	11		Radford (11/25/2020)
3 PT FG ATTEMPTS	37		Coppin St. (12/19/2020)
	32		Longwood (12/21/2020)
3 PT FG PERCENTAGE	.541	(20-37)	Coppin St. (12/19/2020)
	.500	(10-20)	vs Villanova (N) (11/28/2020
FREE THROWS MADE	25		Clemson (12/15/2020)
	18		VMI (12/03/2020)
FREE THROW ATTEMPTS	31		Clemson (12/15/2020)
	27		VMI (12/03/2020)
FREE THROW PERCENTAGE	.810	(17-21)	
	.806	(25-31)	
REBOUNDS	48		VMI (12/03/2020)
	43		Coppin St. (12/19/2020)
ASSISTS	20		Coppin St. (12/19/2020)
	19		Longwood (12/21/2020)
STEALS	12		Miami (FL) (12/29/2020)
	9		Longwood (12/21/2020)
BLOCKED SHOTS	5		Coppin St. (12/19/2020)
	4		Miami (FL) (12/29/2020)
	4		Longwood (12/21/2020)
	4		Clemson (12/15/2020)
	4		Radford (11/25/2020)
TURNOVERS	18		Coppin St. (12/19/2020)
	16		Clemson (12/15/2020)
FOULS	23		Coppin St. (12/19/2020)
	19		vs South Fla. (N) (11/29/202)
	19		vs Villanova (N) (11/28/2020

Virginia Tech - Game Lows

POINTS	55		Penn St. (12/08/2020)
	64		VMI (12/03/2020)
	66		Clemson (12/15/2020)
	76		vs South Fla. (N) (11/29/2020
	77		Radford (11/25/2020)
FIELD GOALS MADE	18		Clemson (12/15/2020)
	20		Penn St. (12/08/2020)
FIELD GOAL ATTEMPTS	44		Clemson (12/15/2020)
	50		vs South Fla. (N) (11/29/2020
FIELD GOAL PERCENTAGE	.350	(21-60)	VMI (12/03/2020)
	.370	(20-54)	Penn St. (12/08/2020)
3 PT FG MADE	4		VMI (12/03/2020)
	5		Clemson (12/15/2020)
	5		vs South Fla. (N) (11/29/2020
3 PT FG ATTEMPTS	16		Clemson (12/15/2020)
	16		vs South Fla. (N) (11/29/2020
3 PT FG PERCENTAGE	.148	(4-27)	VMI (12/03/2020)
	.273	(6-22)	Penn St. (12/08/2020)
FREE THROWS MADE	8		Radford (11/25/2020)
	9		Penn St. (12/08/2020)
FREE THROW ATTEMPTS	11		Radford (11/25/2020)
	18		Penn St. (12/08/2020)
FREE THROW PERCENTAGE	.500		Penn St. (12/08/2020)
	.619	(13-21)	Miami (FL) (12/29/2020)
REBOUNDS	28		Miami (FL) (12/29/2020)
	28		vs South Fla. (N) (11/29/2020
ASSISTS	8		Penn St. (12/08/2020)
	9		Clemson (12/15/2020)
STEALS	1		Penn St. (12/08/2020)
	2		Clemson (12/15/2020)
	2		vs Villanova (N) (11/28/2020)
BLOCKED SHOTS	2		VMI (12/03/2020)
	2		vs South Fla. (N) (11/29/2020
	2		vs Villanova (N) (11/28/2020)
TURNOVERS	8		Longwood (12/21/2020)
	10		Radford (11/25/2020)
FOULS	11		Miami (FL) (12/29/2020)
	11		Longwood (12/21/2020)

Opponent - Game Highs			
POINTS	78		Miami (FL) (12/29/2020)
	75		Penn St. (12/08/2020)
	73		vs Villanova (N) (11/28/2020
	62		Radford (11/25/2020)
	60		Clemson (12/15/2020)
FIELD GOALS MADE	30		Miami (FL) (12/29/2020)
	30		Penn St. (12/08/2020)
FIELD GOAL ATTEMPTS	61		vs Villanova (N) (11/28/2020
	60		Penn St. (12/08/2020)
FIELD GOAL PERCENTAGE	.536	(30-56)	Miami (FL) (12/29/2020)
	.500	(30-60)	Penn St. (12/08/2020)
3 PT FG MADE	12		Penn St. (12/08/2020)
	10		Miami (FL) (12/29/2020)
	10		Clemson (12/15/2020)
3 PT FG ATTEMPTS	26		Coppin St. (12/19/2020)
	25		Miami (FL) (12/29/2020)
	25		Clemson (12/15/2020)
	25		vs Villanova (N) (11/28/2020
3 PT FG PERCENTAGE	.522	(12-23)	Penn St. (12/08/2020)
	.400	(10-25)	Miami (FL) (12/29/2020)
	.400	(10-25)	Clemson (12/15/2020)
FREE THROWS MADE	15		vs South Fla. (N) (11/29/2020
	14		Radford (11/25/2020)
FREE THROW ATTEMPTS	27		Coppin St. (12/19/2020)
	21		Radford (11/25/2020)
FREE THROW PERCENTAGE	.857	(12-14)	1
	.800	(8-10)	Miami (FL) (12/29/2020)
REBOUNDS	34		Miami (FL) (12/29/2020)
	33		Penn St. (12/08/2020)
	33		Radford (11/25/2020)
ASSISTS	20		Miami (FL) (12/29/2020)
	15		Penn St. (12/08/2020)
STEALS	11		Coppin St. (12/19/2020)
	7		Miami (FL) (12/29/2020)
	7		Clemson (12/15/2020)
BLOCKED SHOTS	6		Clemson (12/15/2020)
	6		Penn St. (12/08/2020)
TURNOVERS	19		Miami (FL) (12/29/2020)
	18		Coppin St. (12/19/2020)
FOULS	24		Clemson (12/15/2020)
	23		vs South Fla. (N) (11/29/2020
	23		vs Villanova (N) (11/28/2020

	23		vs Villanova (N) (11/28/2020
Opponent - Game Lows			
POINTS	55		Penn St. (12/08/2020)
	64		VMI (12/03/2020)
	66		Clemson (12/15/2020)
	76		vs South Fla. (N) (11/29/2020
	77		Radford (11/25/2020)
FIELD GOALS MADE	18		Clemson (12/15/2020)
	20		Penn St. (12/08/2020)
FIELD GOAL ATTEMPTS	44		Clemson (12/15/2020)
	50		vs South Fla. (N) (11/29/2020
FIELD GOAL PERCENTAGE	.350	(21-60)	VMI (12/03/2020)
	.370	(20-54)	Penn St. (12/08/2020)
3 PT FG MADE	4		VMI (12/03/2020)
	5		Clemson (12/15/2020)
	5		vs South Fla. (N) (11/29/2020
3 PT FG ATTEMPTS	16		Clemson (12/15/2020)
	16		vs South Fla. (N) (11/29/2020
3 PT FG PERCENTAGE	.148	(4-27)	VMI (12/03/2020)
	.273	(6-22)	Penn St. (12/08/2020)
FREE THROWS MADE	8		Radford (11/25/2020)
	9		Penn St. (12/08/2020)
FREE THROW ATTEMPTS	11		Radford (11/25/2020)
	18		Penn St. (12/08/2020)
FREE THROW PERCENTAGE	.500	(9-18)	Penn St. (12/08/2020)
	.619	(13-21)	Miami (FL) (12/29/2020)
REBOUNDS	28		Miami (FL) (12/29/2020)
	28		vs South Fla. (N) (11/29/2020
ASSISTS	8		Penn St. (12/08/2020)
	9		Clemson (12/15/2020)
STEALS	1		Penn St. (12/08/2020)
	2		Clemson (12/15/2020)
	2		vs Villanova (N) (11/28/2020
BLOCKED SHOTS	2		VMI (12/03/2020)
	2		vs South Fla. (N) (11/29/2020
	2		vs Villanova (N) (11/28/2020
TURNOVERS	8		Longwood (12/21/2020)
	10		Radford (11/25/2020)
FOULS	11		Miami (FL) (12/29/2020)
	11		Longwood (12/21/2020)



General Notes Game 10 - No. 23/24 Virginia

PROGRAM HISTORY First Year 1908 All-Time Record 1,492-1,235 (.547) Conference Record 461-639 (.419) Televised Games 252-233 (.520) Overtime Games 70-53 (.569) VT Ranked 88-43 (.671) NCAA Tournaments 9 (most recent 2018-19) 13 (most recent 2015-16) NIT Appearances 26 (2018-19) Most wins Highest AP Ranking No. 8 (1995)


CASSELL COLISEUM

Capacity	8,925
Seasons in Use	60th season
Tech Record	620-203 (.753)
ACC Record	78-61 (.561)
vs. Nonconference	424-72 (.855)
vs. Ranked Teams	25-54 (.316)

2020-21 RECRUITING CLASS

- · Coach Mike Young signed his second recruiting class in Blacksburg in November, bringing in three-star Sean Pedulla, who reigns from Edmond, Oklahoma.
- With assistant coach Kevin Giltner being the lead recruiter, Tech brings in a 6-foot-1 guard who rated as a top-165 prospect, according to 247Sports.
- For more info on Sean, look below:

A four-year letterwinner ... Has guided Edmond Memorial to three state tournaments ... Two-time all-state selection ... COAC Offensive Player of the Year ... Averaged 17.6 points a game last season ... Scored 30 points and hit a game-winner in the McGuinness Classic tournament championship game \dots Four-time all-tournament team selection \dots Coached by Shane Cowherd at Edmond Memorial ... Rated the 165th-best prospect in the 2021 class on 247Sports ... Tabbed the second-best player in the state of Oklahoma and the 25th-best point guard nationally, according to 247Sports ... Chose the Hokies over Minnesota and Oklahoma State ... Born in Oklahoma City, Oklahoma ... Son of Dominic and Bernadette Pedulla ... Planning on majoring in general engineering ... Career objective is to play in the NBA.



PLAYER HIGHS & LOWS

Virginia Tech - Individual Game H	ighs		
POINTS	26		Keve Aluma vs Miami (FL) (12/29/2020)
1 - 1 - 1 - 1 - 1 - 1 - 1 - 1 - 1 - 1 -	23		Keve Aluma vs Villanova (N) (11/28/2020)
	21		Tyrece Radford vs South Fla. (N) (11/29/2020)
	20		Nahiem Alleyne vs Villanova (N) (11/28/2020)
	19		Keve Aluma vs Radford (11/25/2020)
FIELD GOALS MADE	9		Keve Aluma vs Miami (FL) (12/29/2020)
	9		Tyrece Radford vs South Fla. (N) (11/29/2020)
	9		Keve Aluma vs Villanova (N) (11/28/2020)
FIELD GOAL ATTEMPTS	16		Keve Aluma vs Miami (FL) (12/29/2020)
	15		Jalen Cone vs Longwood (12/21/2020)
FIELD GOAL PERCENTAGE (min 5 made)	.750	(9-12)	Tyrece Radford vs South Fla. (N) (11/29/2020)
, , , , , , , , , , , , , , , , , , , ,	.700	(7-10)	Keve Aluma vs Radford (11/25/2020)
3 PT FG MADE	6	(Jalen Cone vs Longwood (12/21/2020)
511161M51	5		Jalen Cone vs Coppin St. (12/19/2020)
	5		Nahiem Alleyne vs Coppin St. (12/19/2020)
3 PT FG ATTEMPTS	15		Jalen Cone vs Longwood (12/21/2020)
ooanenio	11		Jalen Cone vs Coppin St. (12/19/2020)
3 PT FG PERCENTAGE (min 2 made)	1.000	(3-3)	Darius Maddox vs Coppin St. (12/19/2020)
J G . ERCENTAGE (IIIII E IIIGUE)	1.000	(2-2)	Keve Aluma vs Coppin St. (12/19/2020)
	1.000	(2-2)	Justyn Mutts vs Villanova (N) (11/28/2020)
FREE THROWS MADE	9	(2 2)	Keve Aluma vs Clemson (12/15/2020)
TREE THROWS MADE	7		Keve Aluma vs Clemson (12/15/2020)
	7		Keve Aluma vs VMI (12/03/2020)
FREE THROW ATTEMPTS	13		Keve Aluma vs VMI (12/03/2020)
TREE THROW ATTERN 15	12		Keve Aluma vs Clemson (12/15/2020)
FREE THROW PERCENTAGE (min 3 made)	1.000	(4-4)	Justyn Mutts vs Coppin St. (12/19/2020)
FREE THROW PERCENTAGE (IIIII 3 IIIaue)	1.000	(4-4)	Wabissa Bede vs VMI (12/03/2020)
	1.000	(4-4)	Nahiem Alleyne vs Radford (11/25/2020)
	1.000	(3-3)	Cordell Pemsl vs Clemson (12/15/2020)
REBOUNDS	1.000	(3-3)	Tyrece Radford vs Villanova (N) (11/28/2020)
REBOUNDS	12		Keve Aluma vs Penn St. (12/08/2020)
	12		Keve Aluma vs VMI (12/03/2020)
ASSISTS	8		Wabissa Bede vs Longwood (12/21/2020)
A331313	6		Justyn Mutts vs VMI (12/03/2020)
STEALS	3		Justyn Mutts vs Miami (FL) (12/29/2020)
STEALS	2		Nahiem Alleyne vs Miami (FL) (12/29/2020)
	2		Wabissa Bede vs Miami (FL) (12/29/2020)
	2		Hunter Cattoor vs Miami (FL) (12/29/2020)
	2		Hunter Cattoor vs Longwood (12/21/2020)
	2		Keve Aluma vs Longwood (12/21/2020)
	2		David N'Guessan vs Longwood (12/21/2020)
	2		Wabissa Bede vs Longwood (12/21/2020)
	2		Keve Aluma vs VMI (12/03/2020)
	2		Wabissa Bede vs South Fla. (N) (11/29/2020)
	2		Justyn Mutts vs Villanova (N) (11/28/2020)
BLOCKED SHOTS	3		Keve Aluma vs Miami (FL) (12/29/2020)
	3		Keve Aluma vs Longwood (12/21/2020)
	3		Justyn Mutts vs Coppin St. (12/19/2020)
TURNOVERS	4		Keve Aluma vs Coppin St. (12/19/2020)
	4		Justyn Mutts vs Coppin St. (12/19/2020)
	4		Wabissa Bede vs Coppin St. (12/19/2020)
	4		Justyn Mutts vs Clemson (12/15/2020)
	4		Cartier Diarra vs Penn St. (12/08/2020)
	4		Keve Aluma vs South Fla. (N) (11/29/2020)
	4		Justyn Mutts vs Villanova (N) (11/28/2020)
FOULS	5		David N'Guessan vs Coppin St. (12/19/2020)
10013	5		Justyn Mutts vs South Fla. (N) (11/29/2020)
	5		Wabissa Bede vs Villanova (N) (11/28/2020)
	5		Cartier Diarra vs Villanova (N) (11/28/2020)
	3		Curtici Dialia vs villatiova (iv) (11/20/2020)

POINTS	25		Collin Gillespie vs Villanova (N) (11/28/2020)
POINTS	23		Izaiah Brockington vs Penn St. (12/08/2020)
	24 19		Anthony Tarke vs Coppin St. (12/19/2020)
	18		Al-Amir Dawes vs Clemson (12/15/2020)
	17		Caleb Daniels vs Villanova (N) (11/28/2020)
FIELD GOALS MADE	10		Izaiah Brockington vs Penn St. (12/08/2020)
FIELD GOALS MADE	8		Collin Gillespie vs Villanova (N) (11/28/2020)
FIELD GOAL ATTEMPTS	16		Greg Parham vs VMI (12/03/2020)
FIELD GOAL ATTEMPTS	15		Anthony Tarke vs Coppin St. (12/19/2020)
	15		Jeremiah Robinson-Earl vs Villanova (N) (11/2
FIELD GOAL PERCENTAGE (min 5 made)	1.000	(5-5)	Nysier Brooks vs Miami (FL) (12/29/2020)
FIELD GOAL PERCENTAGE (IIIII 5 IIIade)	.750	(6-8)	Matt Cross vs Miami (FL) (12/29/2020)
3 PT FG MADE	.730	(0-0)	Al-Amir Dawes vs Clemson (12/15/2020)
S PI FG MADE	į		
	4		Matt Cross vs Miami (FL) (12/29/2020)
	4		Myreon Jones vs Penn St. (12/08/2020)
	-		Collin Gillespie vs Villanova (N) (11/28/2020)
B PT FG ATTEMPTS	11		Al-Amir Dawes vs Clemson (12/15/2020)
	9	(0.0)	Isaiah Wong vs Miami (FL) (12/29/2020)
3 PT FG PERCENTAGE (min 2 made)	1.000	(2-2)	Cole Swider vs Villanova (N) (11/28/2020)
	.667	(4-6)	Matt Cross vs Miami (FL) (12/29/2020)
	.667	(2-3)	Justin Hill vs Longwood (12/21/2020)
	.667	(2-3)	Clyde Trapp vs Clemson (12/15/2020)
	.667	(2-3)	Izaiah Brockington vs Penn St. (12/08/2020)
	.667	(2-3)	Sam Sessoms vs Penn St. (12/08/2020)
FREE THROWS MADE	6		Aamir Simms vs Clemson (12/15/2020)
	5		Isaiah Wong vs Miami (FL) (12/29/2020)
	5		Isaiah Gross vs Coppin St. (12/19/2020)
	5		Collin Gillespie vs Villanova (N) (11/28/2020)
	5		Fah'Mir Ali vs Radford (11/25/2020)
FREE THROW ATTEMPTS	9		Anthony Tarke vs Coppin St. (12/19/2020)
	8		Collin Gillespie vs Villanova (N) (11/28/2020)
FREE THROW PERCENTAGE (min 3 made)	1.000	(6-6)	Aamir Simms vs Clemson (12/15/2020)
	1.000	(4-4)	Jeremiah Robinson-Earl vs Villanova (N) (11/2
	1.000	(3-3)	Caleb Murphy vs South Fla. (N) (11/29/2020)
REBOUNDS	12		Myles Lewis vs VMI (12/03/2020)
	9		Harlond Beverly vs Miami (FL) (12/29/2020)
	9		Jeremiah Robinson-Earl vs Villanova (N) (11/2
ASSISTS	6		Harlond Beverly vs Miami (FL) (12/29/2020)
	6		Jamari Wheeler vs Penn St. (12/08/2020)
STEALS	4		Koby Thomas vs Coppin St. (12/19/2020)
	4		Anthony Tarke vs Coppin St. (12/19/2020)
BLOCKED SHOTS	3		Jake Stephens vs VMI (12/03/2020)
	2		Aamir Simms vs Clemson (12/15/2020)
	2		Jonathan Baehre vs Clemson (12/15/2020)
	2		Sam Sessoms vs Penn St. (12/08/2020)
	2		Myles Lewis vs VMI (12/03/2020)
TURNOVERS	5		Harlond Beverly vs Miami (FL) (12/29/2020)
	5		Kenan Sarvan vs Coppin St. (12/19/2020)
	5		Al-Amir Dawes vs Clemson (12/15/2020)
	5		Caleb Murphy vs South Fla. (N) (11/29/2020)
	5		David Collins vs South Fla. (N) (11/29/2020)
FOULS	5		Leslie Nkereuwem vs Longwood (12/21/2020)
	5		Koby Thomas vs Coppin St. (12/19/2020)
	5		Kaelon Harkema vs Coppin St. (12/19/2020)
	5		Sean Conway vs VMI (12/03/2020)
	5		Michael Durr vs South Fla. (N) (11/29/2020)



12 -

CATEGORY LEADERS

Poir	Points					
##	Player	G	Pts	Pts/G		
22	Aluma, Keve	9	144	16.0		
4	Alleyne, Nahiem	9	100	11.1		
23	Radford, Tyrece	9	97	10.8		
0	Cattoor, Hunter	9	66	7.3		
15	Cone, Jalen	6	62	10.3		
25	Mutts, Justyn	9	59	6.6		
3	Bede, Wabissa	9	51	5.7		
2	Diarra, Cartier	4	30	7.5		
1	Bamisile, Joe	7	24	3.4		
35	Pemsl, Cordell	9	23	2.6		
5	N'Guessan, David	8	15	1.9		
13	Maddox, Darius	5	9	1.8		

##	Player	FG	Att	Pct
22	Aluma, Keve	50	92	.543
35	Pemsl, Cordell	8	15	.533
23	Radford, Tyrece	36	71	.507
0	Cattoor, Hunter	19	39	.487
5	N'Guessan, David	5	11	.455
25	Mutts, Justyn	20	45	.444
2	Diarra, Cartier	10	23	.435
13	Maddox, Darius	3	7	.429
4	Alleyne, Nahiem	32	76	.421
15	Cone, Jalen	22	55	.400
3	Bede, Wabissa	19	49	.388
1	Bamisile, Joe	8	23	.348

##	Player	3FG	Att	Pct
13	Maddox, Darius	3	3	1.000
0	Cattoor, Hunter	13	28	.464
4	Alleyne, Nahiem	18	44	.409
22	Aluma, Keve	9	23	.391
15	Cone, Jalen	17	46	.370
3	Bede, Wabissa	7	22	.318
25	Mutts, Justyn	6	19	.316
23	Radford, Tyrece	4	15	.267
1	Bamisile, Joe	2	9	.222
2	Diarra, Cartier	1	8	.125

Sco	ring Average			
##	Player	G	Pts	Pts/G
22	Aluma, Keve	9	144	16.0
4	Alleyne, Nahiem	9	100	11.1
23	Radford, Tyrece	9	97	10.8
15	Cone, Jalen	6	62	10.3
2	Diarra, Cartier	4	30	7.5
0	Cattoor, Hunter	9	66	7.3
25	Mutts, Justyn	9	59	6.6
3	Bede, Wabissa	9	51	5.7
1	Bamisile, Joe	7	24	3.4
35	Pemsl, Cordell	9	23	2.6
5	N'Guessan, David	8	15	1.9
13	Maddox, Darius	5	9	1.8

##	Player	G	Att	Att/G
22	Aluma, Keve	9	92	10.2
4	Alleyne, Nahiem	9	76	8.4
23	Radford, Tyrece	9	71	7.9
15	Cone, Jalen	6	55	9.2
3	Bede, Wabissa	9	49	5.4

Fiel	Field Goals Made					
##	Player	G	Made	Made/G		
22	Aluma, Keve	9	50	5.6		
23	Radford, Tyrece	9	36	4.0		
4	Alleyne, Nahiem	9	32	3.6		
15	Cone, Jalen	6	22	3.7		
25	Mutts, Justyn	9	20	2.2		

##	Player	G	Att	Att/0
15	Cone, Jalen	6	46	7.7
4	Alleyne, Nahiem	9	44	4.9
0	Cattoor, Hunter	9	28	3.1
22	Aluma, Keve	9	23	2.6
3	Bede, Wabissa	9	22	2.4

##	Player	G	Made	Made/G
4	Alleyne, Nahiem	9	18	2.0
15	Cone, Jalen	6	17	2.8
0	Cattoor, Hunter	9	13	1.4
22	Aluma, Keve	9	9	1.0
3	Bede, Wabissa	9	7	0.8

Fou	Fouls					
##	Player	G	PF	PF/G		
25	Mutts, Justyn	9	24	2.7		
22	Aluma, Keve	9	19	2.1		
3	Bede, Wabissa	9	18	2.0		
4	Alleyne, Nahiem	9	14	1.6		
23	Radford, Tyrece	9	14	1.6		

##	Player	Made	Att	Pct
15	Cone, Jalen	1	1	1.000
4	Alleyne, Nahiem	18	21	.857
1	Bamisile, Joe	6	7	.857
0	Cattoor, Hunter	15	19	.789
23	Radford, Tyrece	21	28	.750
2	Diarra, Cartier	9	13	.692
25	Mutts, Justyn	13	19	.684
3	Bede, Wabissa	6	9	.667
22	Aluma, Keve	35	54	.648
35	Pemsl, Cordell	7	11	.636
5	N'Guessan, David	5	13	.385

##	Player	G	Reb	Reb/G
22	Aluma, Keve	9	60	6.7
23	Radford, Tyrece	9	53	5.9
25	Mutts, Justyn	9	53	5.9
35	Pemsl, Cordell	9	26	2.9
5	N'Guessan, David	8	26	3.3

##	Player	G	Reb	Reb/G
22	Aluma, Keve	9	60	6.7
23	Radford, Tyrece	9	53	5.9
25	Mutts, Justyn	9	53	5.9
5	N'Guessan, David	8	26	3.3
35	Pemsl, Cordell	9	26	2.9

##	Player	G	OReb	OReb/G
22	Aluma, Keve	9	22	2.4
23	Radford, Tyrece	9	15	1.7
25	Mutts, Justyn	9	15	1.7
5	N'Guessan, David	8	9	1.1
1	Bamisile, Joe	7	5	0.7

##	Player	G	DReb	DReb/G
22	Aluma, Keve	9	38	4.2
23	Radford, Tyrece	9	38	4.2
25	Mutts, Justyn	9	38	4.2
35	Pemsl, Cordell	9	21	2.3
0	Cattoor, Hunter	9	17	1.9

Fou	Foul Outs					
##	Player	G	FO			
2	Diarra, Cartier	4	1			
25	Mutts, Justyn	9	1			
3	Bede, Wabissa	9	1			
5	N'Guessan, David	8	1			

##	Player	G	Att	Att/G
22	Aluma, Keve	9	54	6.0
23	Radford, Tyrece	9	28	3.1
4	Alleyne, Nahiem	9	21	2.3
0	Cattoor, Hunter	9	19	2.1
25	Mutts, Justyn	9	19	2.1

Fre	Free Throws Made				
##	Player	G	Made	Made/G	
22	Aluma, Keve	9	35	3.9	
23	Radford, Tyrece	9	21	2.3	
4	Alleyne, Nahiem	9	18	2.0	
0	Cattoor, Hunter	9	15	1.7	
25	Mutts, Justyn	9	13	1.4	

##	Player	G	Ast	Ast/G
3	Bede, Wabissa	9	28	3.1
23	Radford, Tyrece	9	20	2.2
25	Mutts, Justyn	9	19	2.1
22	Aluma, Keve	9	13	1.4
0	Cattoor, Hunter	9	11	1.2

Stea	Steals					
##	Player	G	Stl	StI/G		
3	Bede, Wabissa	9	8	0.9		
22	Aluma, Keve	9	7	0.8		
0	Cattoor, Hunter	9	6	0.7		
25	Mutts, Justyn	9	6	0.7		
4	Alleyne, Nahiem	9	5	0.6		

Bloc	Blocked Shots			
##	Player	G	Blk	Blk/G
22	Aluma, Keve	9	11	1.2
25	Mutts, Justyn	9	7	0.8
23	Radford, Tyrece	9	5	0.6
3	Bede, Wabissa	9	2	0.2
2	Diarra, Cartier	4	1	0.3

##	Player	G	Min	Min/G
23	Radford, Tyrece	9	281	31:10
22	Aluma, Keve	9	248	27:34
25	Mutts, Justyn	9	236	26:11
4	Alleyne, Nahiem	9	235	26:07
3	Bede, Wabissa	9	229	25:27

Tur	novers			
##	Player	G	то	TO/G
25	Mutts, Justyn	9	24	2.7
22	Aluma, Keve	9	22	2.4
3	Bede, Wabissa	9	15	1.7
23	Radford, Tyrece	9	10	1.1
2	Diarra, Cartier	4	9	2.3

DOUBLE-DOUBLE TRACKER

Opponent Date Player Points Rebounds Assists Blocks Steals





Mike YOUNG

- Second season at Virginia Tech
- 19th as a head coach in Division I
- Produced three AP All-America selections at Wofford
- Took Wofford to five NCAA Tournament appearances

The Young File

PERSONAL

BORN: May 1, 1963 HOMETOWN: Radford, Virginia FAMILY: Wife (Margaret), Children (Cooper & Davis) COACHING RECORD AT VIRGINIA TECH: 24-17 (2nd year) CAREER HEAD COACHING RECORD: 323-261 (.553)

EDUCATION

Emory & Henry (1986)
JOINED TECH STAFF: April 7, 2019
YEARS OF COLLEGIATE HEAD COACHING: 19
YEARS OF COLLEGIATE COACHING: 34

COACHING CAREER

Year	School
1986-88	Assistant Coach, Emory & Henry
1988-89	Assistant Coach, Radford
1989-02	Assistant Coach, Wofford
2002-19	Head Coach, Wofford
2019-present	Head Coach, Virginia Tech

ACCOMPLISHMENTS

Five NCAA Tournaments

2019, 2015, 2014, 2011, 2010

Five SoCon Tournament Championships 2019, 2015, 2014, 2011, 2010

Four SoCon Regular-Season Titles 2019, 2015, 2011, 2010

Two-time National Coach of the Year 2019 (Sporting News), 2010 (Hugh Durham)

Three AP All-America Selections

Fletcher Magee (2018-19) Karl Cochran (2014-15) Noah Dahlman (2009-10)

Four SoCon Player of the Years

Fletcher Magee (2017-18, 2018-19) Karl Cochran (2014-15) & Noah Dahlman (2009-10)

All-SoCon

24 selections (Coaches) 34 selections (media)

Having just three players returning who saw minutes the previous year in 2018-19 on the team, Young had to act quickly when hired on April 7, 2019 and build a roster to compete in the best conference in the nation. Adding a staff and six scholarship players in a hurry, Young's first season in Blacksburg started off with a bang, as the Hokies went down to South Carolina and defeated Clemson in style to give Young his first Hokie and ACC win, as well as his 300th career victory.

Another big-time W came at the prestigious Maui Jim Maui Invitational against then-No. 3 Michigan State. On ESPN2 with Dan Shulman and Jay Bilas on the call, the young Hokies (7 of the 9 rotation players were underclassmen) pulled off one of the bigger upsets of the season with a 71-66 win. With the upset of Sparty, it marked the first time since 1964 that Tech beat a top-five team in nonconference play.

Despite being the shortest and second-youngest squad among high-major conference teams, Young and Co. tallied 16 wins to make it the most victories by a first-year head coach at Tech since 1999-00 and tied for the fifth-most wins ever by a first-year Hokie coach. He also became the first coach to win two of his first three road ACC games in school history.

Leaning on a mix of young and old in his first season, Young developed junior Wabissa Bede into one of the finer point guards in the country, as Bede would go on to finish with the sixth-best assist-to-turnover ratio nationally (3.34) and first in the ACC. And under Young's tutelage, redshirt freshman Tyrece Radford blossomed into one of the better all-around players in the league, with being one of only two players in the ACC to average 10 points, six rebounds and shoot over 60 percent from the field.

Under the direction of Young, the Hokies put together some new records during the 2019-20 season. On Nov. 20 versus Delaware State, Tech racked up 21 3-pointers, marking the most in school history and the most ever by an ACC team. Speaking of 3s, the 315 hit last season were the second-most in school history.

Four freshmen hit 49 or more 3-pointers, which was the most by any program in over the last 25 years. Behind the young bucks, Tech finished 13th nationally in 3-pointers made per game with 9.9 triples a contest, which was the most in school history.

Utilizing its freshmen on the offensive end last year, Tech finished with its freshmen averaging 50.7 points per game, which is the fourth-most in ACC history behind Duke's 2018-19, 2017-18, 1982-83 teams.

Making sure his team played the game the right way by limiting miscues, Young's prowess showed on Dec. 29 when Tech committed only two turnovers against Maryland Eastern Shore to tie a school record. The Hokies would go on to finish fourth in the nation in fewest turnovers committed per game (9.9).

The Radford, Virginia native joined the Hokies after a record-setting 17-year tenure as the head coach at Wofford. The Terriers posted a 30-5 overall record in 2018-19, including a perfect 18-0 mark in Southern Conference play, and registered a convincing 84-68 win over Seton Hall in the first round of the 2019 NCAA Tournament.

The 2019 Sporting News Coach of the Year, Young built the Terriers into one of the Southern Conference's preeminent programs and a perennial NCAA Tournament participant. He guided Wofford to five NCAA Tournament berths over the past 10 seasons and five Southern Conference championships.

YEAR BY YEAR

Year	School	Rec.	Conf.	Postseason
2020-21	Virginia Tech	8-1	2-0	
2019-20	Virginia Tech	16-16	7-13	
2018-19	Wofford	30-5	18-0	NCAA Round of 32
2017-18	Wofford	21-13	11-7	CIT
2016-17	Wofford	16-17	10-8	
2015-16	Wofford	15-17	11-7	
2014-15	Wofford	28-7	16-2	NCAA First Round
2013-14	Wofford	20-13	11-5	NCAA First Round
2012-13	Wofford	13-19	7-11	
2011-12	Wofford	19-14	12-6	CBI
2010-11	Wofford	21-13	14-4	NCAA First Round
2009-10	Wofford	26-9	15-3	NCAA First Round
2008-09	Wofford	16-14	12-8	
2007-08	Wofford	16-16	8-12	
2006-07	Wofford	10-20	5-13	
2005-06	Wofford	11-18	6-9	
2004-05	Wofford	14-14	7-9	
2003-04	Wofford	9-20	4-12	
2002-03	Wofford	14-15	8-8	






BOUNCE BACK TIME

• When Mike Young loses a basketball game, it rarely spills into the next game, with his teams bouncing back with a W, especially over the last five years with him being .587 by going 37-26.

Season	G	W	L	Pct.
2002-03	14	7	7	.500
2003-04	19	7	12	.368
2004-05	13	5	8	.385
2005-06	17	8	9	.471
2006-07	19	6	13	.316
2007-08	15	7	8	.467
2008-09	13	8	5	.615
2009-10	8	5	3	.625
2010-11	12	9	3	.750
2011-12	13	8	5	.615
2012-13	18	9	9	.500
2013-14	12	7	5	.583
2014-15	6	5	1	.833
2015-16	16	9	7	.563
2016-17	16	10	6	.625
2017-18	12	9	3	.750
2018-19	4	4	0	1.000
2019-20	15	5	10	.333
2020-21	1	1	0	1.000
Total	243	129	114	.531



WHEN IT COUNTS

- Mike Young brings a polished resume from his time at Wofford and you can see that in the numbers he carries regarding finishing a lead when his teams have had one over his years of coaching.
- Over the last seven years when Young has had a lead with five minutes to go, he usually holds on to it to preserve the win, boasting a .915 winning percentage to his name.
- Since his arrival to Tech, the Hokies have carried the trend also, owning a 20-2 record.

Year	G	W	L	Pct.
2014-15	25	23	2	.920
2015-16	17	14	3	.824
2016-17	17	15	2	.882
2017-18	21	19	2	.905
2018-19	27	27	0	1.000
2019-20	16	14	2	.875
2020-21	7	7	0	1.000
Total	130	119	11	.915
Total Opponent	130 G	119 W	11 L	.915 Pct.
Opponent	G	w	L	Pct.
Opponent High-Major	G 16	W 13	L	Pct. .813
Opponent High-Major Mid-Major	G 16 114	W 13 106	L 3	Pct. .813

WHAT THEY'RE SAYING



FINAL: Virginia Tech 81, No. 3 Villanova 73.

Marks the second year in a row Va Tech knocks off a top-three team in November. Hokies erase a 12-point deficit in the final nine minutes, then overcome a weird ending to regulation. **Mike Young** can coach, man. Keve Aluma was terrific.



Matthew Gutierrez
@MatthewGut21

Already starting to regret placing Virginia Tech in the bottom portion of the ACC. The way they move so well offensively and defend with energy, they'll compete in conference play



Today we saw why many NBA folks felt that Mike Young could be an offensive coordinator at the professional level. Guy is a genius offensively.



Only Mike Krzyzewski (5) has more wins vs AP Top 5 teams away from home than Mike Young (3) over in the last four seasons.

Young's wins: 2017 at 5 UNC 2019 vs 3 MSU (Maui) 2020 vs 3 VILL (Mohegan Sun)

**Leonard Hamilton and Chris Beard also have 3 such wins.

11:11 PM · 11/28/20 · Twitter Web App

15 Retweets 4 Quote Tweets 70 Likes



FINAL: Virginia Tech 81, No. 3 Villanova 73 (OT)

Hell of a win for the Hokies in a game that was put together less than 48 hours ago.

Keve Aluma followed Mike Young from Wofford to Blacksburg and just finished with 23 points and 8 rebounds in the win.



The "basketball gods" rewarded @HokiesMBB. They deserved to win this game. @NovaMBB defense inside & out has been a major issue in two of three games. Mike Young, as was ascribed to great Bear Bryant, "can take yours & beat his and take his & beat yours."



HUNTER CATTOOR (cuh-TOUR)

Sophomore | 6-3 | 200 G | Orlando, Fla.

High School Bishop Moore

Major: Human Development



JOSEPH "JOE" BAMISILE (BAM-uh-sill)

Freshman | 6-4 | 195 G | Chesterfield, Va.

High School Monacan

Major: Public Relations

1

AT THE RIM

- · Has played in nine games, earning two starts.
- Chipped in three points, two steals and an assist against Miami (Fla.) (12/29) in 17 minutes of action.
- Tallied eight points, three rebounds and three assists versus Longwood (12/21).
- Played his best game as a distributor, turning in a career-high five assists against Coppin State (12/19) and had 11 points.
- Grabbed a team-high six rebounds and scored 11 points vs. then-No. 24/RV Clemson (12/15).
- Played more aggressive offensively against USF (11/29), driving more to the rim and got the charity stripe a career-high eight times (made 6 FTs) on his way to a season-high 13 points.
- Played in 31 games, drawing three starts in 2019-20.
- Originally committed to Wofford, but signed with the Hokies after Virginia Tech's hiring of Mike Young.
- Four-year letterwinner at Bishop Moore High School.
- FHSAA 6A first-team All-State and District Player of the Year.
- Scored 1,420 points in high school and a 3-star (247 Sports).
- Also played quarterback on Bishop Moore's football team for one season.

CAREER HIGHS

Statistic	Value	
Points	17	vs UMES 12/29/19
Rebounds	8	vs Coppin St. 11/08/19
Assists	5	vs Coppin St. 12/19/20
Steals	3	at Notre Dame 03/07/20, vs Gardner-Webb 12/15/19
Blocks	1	4 times
FG Made	6	vs UMES 12/29/19
FG Attempts	11	vs North Carolina 03/10/20
3FG Made	5	vs UMES 12/29/19
3FG Attempts	10	vs North Carolina 03/10/20
FT Made	6	vs South Fla. 11/29/20
FT Attempts	8	vs South Fla. 11/29/20

GAME-BY-GAME STATS

				Tota	al	3-Point	ers Free throws Rebounds				5									
Opponent	Date	GS	MIN	FG-FGA	PCT	3FG-3FGA	PCT	FT-FTA	PCT	OFF	DEF	TOT	AVG	PF	Α	T/O	BLK	STL	PTS	AVG
Radford	11/25/2020	*	25:10	4-6	.667	4-6	.667	0-0	.000	0	2	2	2.0	1	0	0	0	1	12	12.0
vs Villanova	11/28/2020	*	14:12	1-3	.333	1-2	.500	2-2	1.000	0	1	1	1.5	0	0	0	0	0	5	8.5
vs South Fla.	11/29/2020		20:38	3-5	.600	1-3	.333	6-8	.750	0	1	1	1.3	1	2	2	0	0	13	10.0
VMI	12/03/2020		17:42	1-5	.200	1-3	.333	0-0	.000	0	2	2	1.5	2	0	1	0	0	3	8.3
Penn St.	12/08/2020		00:08	0-0	.000	0-0	.000	0-0	.000	0	1	1	1.4	0	0	0	0	0	0	6.6
Clemson	12/15/2020		19:54	3-5	.600	2-4	.500	3-4	.750	0	6	6	2.2	2	0	0	0	0	11	7.3
Coppin St.	12/19/2020		18:51	3-4	.750	2-3	.667	3-4	.750	0	1	1	2.0	4	5	0	0	1	11	7.9
Longwood	12/21/2020		23:34	3-7	.429	1-5	.200	1-1	1.000	0	3	3	2.1	1	3	1	0	2	8	7.9
Miami (FL)	12/29/2020		17:19	1-4	.250	1-2	.500	0-0	.000	0	0	0	1.9	0	1	1	0	2	3	7.3
Totals		2	157:29	19-39	.487	13-28	.464	15-19	.789	0	17	17	1.9	11	11	5	0	6	66	7.3

Player A	Averages										
Games Played					FT Pct	Rebounds/ game	Assists/ game	Turnovers/ game	Assist/Turnover ratio	Steals/ game	Blocks/ game
9	17.5	7.3	48.7	46.4	78.9	1.9	1.2	0.6	2.2	0.7	0.0

CAREER STATS

				Field G	ioals	3-Point		F-Throws		Rebounds					Scoring					
SEASON	TEAM	GP-GS	MIN/AVG	FG-FGA	FG%	3FG-FGA	3FG%	FT-FTA	FT%	OFF	DEF	TOT	AVG	PF-FO	AST	то	BLK	STL	PTS	AVG
2019-20	Hokies	31-3	628/20.3	69-165	.418	51-127	.402	14-22	.636	4	73	77	2.5	44-0	35	16	4	31	203	6.5
2020-21	Hokies	9-2	157/17.5	19-39	.487	13-28	.464	15-19	.789	0	17	17	1.9	11-0	11	5	0	6	66	7.3
тот	AL	40-5	40-5 785/19.6 88-204 .431 64-155 .413 29-41 .707 4 90 94 2.4 55-0 46 2		21	4	37	269	6.7											

AT THE RIM

- · Has played in seven games.
- Put together his first double figures scoring game, ending up with 11 points in just five minutes versus Longwood (12/21).
- Posted a career-high nine points, one offensive rebound and a block against Coppin State (12/19).
- Hit a free throw and pulled down a board vs. Penn St. (12/8).
- Played 11 minutes, pulling down a team-high seven rebounds and scoring three points against Radford (11/25).
- Averaged 28 points, seven rebounds and two assists as a junior at Monacan High School in 2018-19.
- Richmond Times-Dispatch's first-team all-metro.
- VHSL AAAA first-team all-state.
- Region 4B co-player of the year.
- NBPA Top 100 all-camp team (Virginia).
- Rated 61st overall and the 15th-best shooting guard on Rivals
- Tabbed 64th overall and 13th-best shooting guard on ESPN.
- Ranked 66th overall and the 12th-best shooting guard on 247 Sports.
- Chose the Hokies over Northwestern and West Virginia.
- Coach Young and his high school coach, R.J. Spelsberg, played together in college at Emory & Henry on the basketball team.
- · Majoring in public relations.

CAREER HIGHS

Statistic	Value	
Points	11	vs Longwood 12/21/20
Rebounds	7	vs Radford 11/25/20
Blocks	1	vs Coppin St. 12/19/20
FG Made	4	vs Longwood 12/21/20
FG Attempts	8	vs Radford 11/25/20
3FG Made	1	vs Coppin St. 12/19/20, vs Longwood 12/21/20
3FG Attempts	2	vs Radford 11/25/20, vs Coppin St. 12/19/20, vs Villanova 11/28/20
FT Made	2	vs Coppin St. 12/19/20, vs Longwood 12/21/20
FT Attempts	2	vs Penn St. 12/08/20, vs Coppin St. 12/19/20, vs Longwood 12/21/20

GAME-BY-GAME STATS

				Tota	al	3-Point	ers	Free t	hrows		Rebo	und	5							
Opponent	Date	GS	MIN	FG-FGA	PCT	3FG-3FGA	PCT	FT-FTA	PCT	OFF	DEF	тот	AVG	PF	Α	T/O	BLK	STL	PTS	AVG
Radford	11/25/2020		11:35	1-8	.125	0-2	.000	1-1	1.000	3	4	7	7.0	0	0	1	0	0	3	3.0
vs Villanova	11/28/2020		06:01	0-2	.000	0-2	.000	0-0	.000	0	0	0	3.5	0	0	0	0	0	0	1.5
vs South Fla.	11/29/2020		11:06	0-2	.000	0-1	.000	0-0	.000	0	0	0	2.3	0	0	1	0	0	0	1.0
VMI	12/03/2020		03:57	0-0	.000	0-0	.000	0-0	.000	0	0	0	1.8	0	0	1	0	0	0	0.8
Penn St.	12/08/2020		02:42	0-1	.000	0-1	.000	1-2	.500	0	1	1	1.6	0	0	0	0	0	1	0.8
Coppin St.	12/19/2020		09:24	3-4	.750	1-2	.500	2-2	1.000	1	2	3	1.8	2	0	0	1	0	9	2.2
Longwood	12/21/2020		05:17	4-6	.667	1-1	1.000	2-2	1.000	1	1	2	1.9	0	0	0	0	0	11	3.4
Totals		0	50:02	8-23	.348	2-9	.222	6-7	.857	5	8	13	1.9	2	0	3	1	0	24	3.4

Player <i>I</i>	Averages										
Games Played	Minutes/ game	Points/ game			FT Pct	Rebounds/ game	Assists/ game	Turnovers/ game	Assist/Turnover ratio	Steals/ game	Blocks/ game
7	7.1	3.4	34.8	22.2	85.7	1.9	0.0	0.4	0.0	0.0	0.1

				Field G	ioals	3-Poi	nt	F-Thr	ows		Rebo	und	5						Sco	ring
SEASON	TEAM	GP-GS	MIN/AVG	FG-FGA	FG%	3FG-FGA	3FG%	FT-FTA	FT%	OFF	DEF	тот	AVG	PF-FO	AST	то	BLK	STL	PTS	AVG
2020-21	Hokies	7-0	50/7.1	8-23	.348	2-9	.222	6-7	.857	5	8	13	1.9	2-0	0	3	1	0	24	3.4
тот	AL	7-0	50/7.1	8-23	.348	2-9	.222	6-7	.857	5	8	13	1.9	2-0	0	3	1	0	24	3.4



CARTIER **DIARRA** (Car-tee-YAIRE JOTT-ah)

Graduate student | 6-4 | 185 G | Florence, S.C.

High School/Last School
West Florence/Kansas State

Masters: Consumer studies



WABISSA **BEDE** (wa-BEE-sah BEE-dee)

Graduate student | 6-1 | 195 G | North Andover, Mass.

High School
Cushing Academy

Masters: Agricultural & life sciences with a concentration in leadership

2020 First-Team Academic All-Big 12

AT THE RIM

- Has played in four games.
- Totaled seven points, three rebounds and a block against Penn State (12/8).
- Cracked the double-digit plateau for the first time at Tech, posting 10 points and finished with three assists and two rebounds against USF (11/29).
- Owned five points, three rebounds and three assists versus No. 3/3 Villanova (11/28).
- Played in 95 games, drawing 58 starts at Kansas State.
- Averaged 13.3 points, 3.8 rebounds, 4.2 assists and 1.8 steals per game in 2019-20 and was one of only seven players nationally to average that stat line or better.
- One of only two Big 12 players to rank in the league's top five in assists and steals and top 15 for scoring this past season.
- Led the Wildcats in 20-point games, boasting five in 2019-20.
- Earned Big 12 Player of the Week after scoring a career-high 25 points against Tulsa thanks to a career-best six 3-pointers
- Earned his undergraduate degree at Kansas State in human development and family sciences.

CAREER HIGHS

Statistic	Value	
Points	25	vs Tulsa 12/29/19, vs West Virginia 01/18/20
Rebounds	8	vs Marquette 12/07/19
Assists	10	vs Alabama St. 12/11/19
Steals	5	vs Florida A&M 12/02/19, vs Bradley 11/27/19
Blocks	3	at Iowa St. 02/08/20
FG Made	8	vs North Dakota St. 11/05/19, vs Tulsa 12/29/19, vs West Virginia 01/18/20
FG Attempts	21	vs North Dakota St. 11/05/19
3FG Made	6	vs Tulsa 12/29/19
3FG Attempts	11	at Iowa St. 02/08/20, vs Tulsa 12/29/19
FT Made	8	at Oklahoma St. 03/04/20, vs Mississippi St. 12/14/19
FT Attempts	12	vs Mississippi St. 12/14/19

GAME-BY-GAME STATS

				Tota	al	3-Point	ers	Free th	rows	1	Rebo	unds	5							
Opponent	Date	GS	MIN	FG-FGA	PCT	3FG-3FGA	PCT	FT-FTA	PCT	OFF	DEF	тот	AVG	PF	A	T/O	BLK	STL	PTS	AVG
Radford	11/25/2020		19:28	4-6	.667	0-2	.000	0-0	.000	0	2	2	2.0	2	3	2	0	0	8	8.0
vs Villanova	11/28/2020		24:18	1-8	.125	0-3	.000	3-4	.750	2	1	3	2.5	5	3	3	0	0	5	6.5
vs South Fla.	11/29/2020		16:00	3-5	.600	0-1	.000	4-5	.800	1	1	2	2.3	0	3	0	0	0	10	7.7
Penn St.	12/08/2020		18:32	2-4	.500	1-2	.500	2-4	.500	1	2	3	2.5	3	0	4	1	0	7	7.5
Totals		0	78:18	10-23	.435	1-8	.125	9-13	.692	4	6	10	2.5	10	9	9	1	0	30	7.5

ı	Player <i>F</i>	Averages										
	Games Played	Minutes/ game	Points/ game	FG Pct	3FG Pct	FT Pct	Rebounds/ game	Assists/ game	Turnovers/ game	Assist/Turnover ratio	Steals/ game	Blocks/ game
	4	19.6	7.5	43.5	12.5	69.2	2.5	2.3	2.3	1.0	0.0	0.3

CAREER STATS

				Field G	oals	3-Poi	nt	F-Thro	ws		Rebo	unds							Sco	ring
SEASON	TEAM	GP-GS	MIN/AVG	FG-FGA	FG%	3FG-FGA	3FG%	FT-FTA	FT%	OFF	DEF	TOT	AVG	PF-FO	AST	TO	BLK	STL	PTS	AVG
2017-18	KState	37-22	879/23.8	90-192	.469	34-84	.405	47-65	.723	22	71	93	2.5	89-3	73	69	3	28	261	7.1
2018-19	KState	26-9	662/25.5	55-136	.404	27-74	.365	40-57	.702	19	66	85	3.3	53-1	44	44	8	24	177	6.8
2019-20	KState	32-27	997/31.2	148-359	.412	51-167	.305	79-118	.669	21	101	122	3.8	77-4	134	103	10	58	426	13.3
2020-21	Hokies	4-0	78/19.6	10-23	.435	1-8	.125	9-13	.692	4	6	10	2.5	10-1	9	9	1	0	30	7.5
TOTAL FO	R Hokies	4-0	78/19.6	10-23	.435	1-8	.125	9-13	.692	4	6	10	2.5	10-1	9	9	1	0	30	7.5
T0T		00 50	2017/2014	202 710	407		220	175 252			~	220		220.0	200	225	22			

2018-19 ACC Academic Honor Roll

AT THE RIM

- Has played in nine games, drawing nine starts.
- Tallied four points, two assists, two steals and a rebound against Miami (Fla.) (12/29).
- Dished out a season-high eight assists and had five points and two steals versus Longwood (12/21).
- Cracked the double-digit scoring plateau for the first time this season, posting 11 points and four rebounds vs. VMI (12/3).
- Was steady versus No. 3/3 Villanova (11/28) with eight points, three rebounds and three assists.
- Played in all 32 games, starting each contest.
- Fourth in the ACC in assists per game (5.55) and first in assist-turnover ratio (3.31) last year. Then was fourth in ACC-only games with 5.00 assists p/g and second with a 2.70 A/TO ratio.
- Filled up the stat sheet against North Carolina (3/10) in the first round of the ACC Tournament, collecting five points, five rebounds, five assists, two blocks and a steal.
- Posted two points, five rebounds and four assists at No. 11/10 Louisville (3/1).
- Played in 35 games, starting 28 of those in 2018-19.

CAREER HIGHS

Statistic	Value	
Points	14	vs UMES 12/28/18
Rebounds	9	vs Coppin St. 11/08/19
Assists	10	vs Coppin St. 11/08/19, vs Delaware St. 11/20/19
Steals	4	4 times
Blocks	2	5 times
FG Made	6	vs Duke 12/06/19
FG Attempts	13	vs BYU 11/27/19
3FG Made	4	vs UMES 12/28/18
3FG Attempts	5	vs Duke 02/26/19, vs BYU 11/27/19, vs VMI 12/03/20
FT Made	6	vs Houston Baptist 11/21/17
FT Attempts	9	vs Michigan St. 11/25/19

GAME-BY-GAME STATS

				Tota	al	3-Point	ers	Free th	irows	1	Rebo	und	5							
Opponent	Date	GS	MIN	FG-FGA	PCT	3FG-3FGA	PCT	FT-FTA	PCT	OFF	DEF	TOT	AVG	PF	Α	T/O	BLK	STL	PTS	AVG
Radford	11/25/2020	*	21:40	4-8	.500	1-1	1.000	0-0	.000	0	3	3	3.0	2	2	2	2	1	9	9.0
vs Villanova	11/28/2020	*	22:42	3-8	.375	2-4	.500	0-0	.000	1	2	3	3.0	5	3	1	0	0	8	8.5
vs South Fla.	11/29/2020	*	25:23	0-1	.000	0-0	.000	0-0	.000	0	1	1	2.3	1	3	1	0	2	0	5.7
VMI	12/03/2020	*	28:31	3-9	.333	1-5	.200	4-4	1.000	0	4	4	2.8	2	3	1	0	0	11	7.0
Penn St.	12/08/2020	*	29:15	3-6	.500	1-3	.333	0-0	.000	0	0	0	2.2	2	1	2	0	0	7	7.0
Clemson	12/15/2020	*	32:34	2-5	.400	0-1	.000	1-2	.500	0	2	2	2.2	1	1	1	0	0	5	6.7
Coppin St.	12/19/2020	*	19:20	1-3	.333	0-2	.000	0-0	.000	0	4	4	2.4	1	5	4	0	1	2	6.0
Longwood	12/21/2020	*	23:29	2-6	.333	1-4	.250	0-0	.000	0	0	0	2.1	1	8	0	0	2	5	5.9
Miami (FL)	12/29/2020	*	26:11	1-3	.333	1-2	.500	1-3	.333	0	1	1	2.0	3	2	3	0	2	4	5.7
Totals		9	229:04	19-49	.388	7-22	.318	6-9	.667	1	17	18	2.0	18	28	15	2	8	51	5.7

PI	layer A	verages										
	Games Played	Minutes/ game	Points/ game	FG Pct	3FG Pct	FT Pct	Rebounds/ game	Assists/ game	Turnovers/ game	Assist/Turnover ratio	Steals/ game	Blocks/ game
	9	25.5	5.7	38.8	31.8	66.7	2.0	3.1	1.7	1.9	0.9	0.2

				Field G	oals	3-Poi	nt	F-Thr	ows		Rebo	unds							Scor	ring
SEASON	TEAM	GP-GS	MIN/AVG	FG-FGA	FG%	3FG-FGA	3FG%	FT-FTA	FT%	OFF	DEF	TOT	AVG	PF-FO	AST	TO	BLK	STL	PTS	AVG
2017-18	Hokies	28-0	233/8.3	25-51	.490	9-17	.529	11-18	.611	4	20	24	0.9	27-1	23	9	3	7	70	2.5
2018-19	Hokies	35-26	886/25.3	51-127	.402	23-65	.354	7-13	.538	8	78	86	2.5	58-0	82	37	3	38	132	3.8
2019-20	Hokies	32-32	949/29.6	64-173	.370	14-63	.222	23-46	.500	10	108	118	3.7	60-1	177	53	15	33	165	5.2
2020-21	Hokies	9-9	229/25.5	19-49	.388	7-22	.318	6-9	.667	1	17	18	2.0	18-1	28	15	2	8	51	5.7
тот	AL	104-67	2297/22.1	159-400	.398	53-167	.317	47-86	.547	23	223	246	2.4	163-3	310	114	23	86	418	4.0



NAHIEM ALLEYNE (na-HEEM ah-LEAN)

Sophomore | 6-4 | 195 G | Buford, Ga.

High School Mountain View

Major: Human Development



DAVID **N'GUESSAN** (Guh-SAHN)

Freshman | 6-9 | 205 F | De Lier, Netherlands

High School Mt. Zion Prep

Major: Sociology

5

2019-20 ACC Men's Basketball All-Academic Team

AT THE RIM

- · Has played in nine games, drawing eight starts.
- Recorded seven points, two steals, one rebound and an assist against Miami (Fla.) (12/29).
- Played a season-low 19 minutes versus Longwood (12/21), recording seven points, an assist and a steal.
- Tied his career high for most 3s in a game with five against Coppin State (12/19), finishing with a game-high 18 points and had four rebounds, two assists and a steal.
- Hit three 3-pointers on his way to 13 points and chipped in four rebounds vs. then-No. 24/RV Clemson (12/15).
- Off the bench, dropped 20 points versus No. 3/3 Villanova (11/28) behind four triples and had a rebound and an assist.
- Played in all 32 games, drawing 27 starts in 2019-20.
- Two-year letterwinner at Mountain View High School.
- GHSA All-State and All-Region.
- Averaged 17.2 points per game and made 63 three-pointers in the 2018-19 season.
- A three-star on 247 Sports.
- Ranked as the 21st-best player in the state of Georgia.

CAREER HIGHS

CINTELINI		—
Statistic	Value	
Points	22	vs Chattanooga 12/11/19
Rebounds	5	vs Boston College 02/08/20, vs Chattanooga 12/11/19
Assists	4	4 times
Steals	2	vs Michigan St. 11/25/19, vs Miami (FL) 12/29/20
Blocks	2	vs Delaware St. 11/20/19
FG Made	7	vs Delaware St. 11/20/19, vs Chattanooga 12/11/19, vs Villanova 11/28/20
FG Attempts	16	vs Boston College 02/08/20
3FG Made	5	vs Delaware St. 11/20/19, vs Syracuse 01/18/20, vs Coppin St. 12/19/20
3FG Attempts	10	vs Boston College 02/08/20
FT Made	5	at Clemson 11/05/19, vs Chattanooga 12/11/19, at Wake Forest 01/14/20
FT Attempts	6	at Clemson 11/05/19, at Wake Forest 01/14/20

GAME-BY-GAME STATS

				Tota	al	3-Pointe	ers	Free ti	hrows		Rebo	und	s							
Opponent	Date	GS	MIN	FG-FGA	PCT	3FG-3FGA	PCT	FT-FTA	PCT	OFF	DEF	тот	AVG	PF	Α	T/O	BLK	STL	PTS	AVG
Radford	11/25/2020	*	31:46	4-8	.500	2-4	.500	4-4	1.000	0	1	1	1.0	2	2	2	0	1	14	14.0
vs Villanova	11/28/2020		29:13	7-12	.583	4-6	.667	2-2	1.000	0	1	1	1.0	2	1	0	0	0	20	17.0
vs South Fla.	11/29/2020	*	23:55	2-7	.286	1-3	.333	2-2	1.000	0	2	2	1.3	2	1	0	0	0	7	13.7
VMI	12/03/2020	*	27:01	2-10	.200	0-7	.000	0-1	.000	0	2	2	1.5	0	0	0	0	0	4	11.3
Penn St.	12/08/2020	*	22:14	3-8	.375	1-4	.250	3-4	.750	0	0	0	1.2	3	0	1	0	0	10	11.0
Clemson	12/15/2020	*	29:20	4-7	.571	3-5	.600	2-2	1.000	0	4	4	1.7	2	2	1	0	0	13	11.3
Coppin St.	12/19/2020	*	27:03	6-11	.545	5-9	.556	1-2	.500	0	4	4	2.0	1	2	2	0	1	18	12.3
Longwood	12/21/2020	*	19:56	2-6	.333	1-4	.250	2-2	1.000	0	0	0	1.8	1	1	0	0	1	7	11.6
Miami (FL)	12/29/2020	*	24:36	2-7	.286	1-2	.500	2-2	1.000	1	0	1	1.7	1	1	2	0	2	7	11.1
Totals		8	235:03	32-76	.421	18-44	.409	18-21	.857	1	14	15	1.7	14	10	8	0	5	100	11.1

Games Played Minutes/ game Points/ game FG Pct PC Pct FT Pct Pct Pct Rebounds/ game Assists/ Turnovers/ game Assist/Turnovers/ ratio 9 2.6.1 11.1 42.1 40.9 85.7 1.7 1.1 0.9 1.1 0.9 1.1 0.9 1.1 0.9 1.1 0.9 1.1 0.9 1.1 0.9 1.1 0.9 1.1 0.9 1.1 0.9

CAREER STATS

				Field G	oals	3-Poi	nt	F-Thr	ows		Rebo	unds	5						Sco	ring
SEASON	TEAM	GP-GS	MIN/AVG	FG-FGA	FG%	3FG-FGA	3FG%	FT-FTA	FT%	OFF	DEF	тот	AVG	PF-FO	AST	то	BLK	STL	PTS	AVG
2019-20	Hokies	32-27	832/26.0	92-237	.388	49-126	.389	48-63	.762	6	69	75	2.3	51-1	46	27	6	12	281	8.8
2020-21	Hokies	9-8	235/26.1	32-76	.421	18-44	.409	18-21	.857	1	14	15	1.7	14-0	10	8	0	5	100	11.1
тот	AL	41-35	1067/26.0	124-313	.396	67-170	.394	66-84	.786	7	83	90	2.2	65-1	56	35	6	17	381	9.3

AT THE RIM

- Has played in eight games.
- Dished out an assist in two minutes of action against Miami (Fla.) (12/29).
- Pulled down a career-high seven rebounds versus Longwood (12/21) and had five points and a career-best two steals.
- Tallied four points and six rebounds vs. Coppin State (12/19).
- Came in off the bench versus then-No. 24/RV Clemson (12/15) and tallied three rebounds in five minutes of action.
- A consensus three-star by Rivals and 247 Sports.
- Averaged 15 points, seven rebounds and three assists per game at Mt. Zion Prep during the 2019-20 season.
- Coached by head coach Roderick Harrison and associate head coach Brian Scott.
- Was a team captain.
- Led the Warriors to two elite eight appearances in the National Prep School Championship.
- Rated 39th-best power forward and sixth-best player in the state of Maryland on 247 Sports.
- Tabbed the 36th-best forward by Rivals.
- Chose the Hokies over St. Joseph's, VCU and Washington St.
- Born in De Lier, The Netherlands.
- Brother of Rick, Sander and Lucas.
- His brother Lucas played basketball at East Tennessee State.
- Majoring in sociology.

CAREER HIGHS

Statistic	Value	
Points	5	vs Penn St. 12/08/20, vs Longwood 12/21/20
Rebounds	7	vs Longwood 12/21/20
Assists	1	vs Penn St. 12/08/20, vs Miami (FL) 12/29/20
Steals	2	vs Longwood 12/21/20
Blocks	1	vs South Fla. 11/29/20
FG Made	2	vs Penn St. 12/08/20, vs Longwood 12/21/20
FG Attempts	3	vs Coppin St. 12/19/20
3FG Attempts	1	vs Radford 11/25/20
FT Made	2	vs Coppin St. 12/19/20
FT Attempts	5	vs Coppin St. 12/19/20

GAME-BY-GAME STATS

				Tot	al	3-Pointe	ers	Free th	rows		Rebo	unds	5							
Opponent	Date	GS	MIN	FG-FGA	PCT	3FG-3FGA	PCT	FT-FTA	PCT	OFF	DEF	тот	AVG	PF	Α	T/O	BLK	STL	PTS	AVG
Radford	11/25/2020		06:36	0-2	.000	0-1	.000	0-0	.000	1	0	1	1.0	1	0	0	0	0	0	0.0
vs South Fla.	11/29/2020		07:42	0-0	.000	0-0	.000	0-0	.000	0	0	0	0.5	2	0	0	1	0	0	0.0
VMI	12/03/2020		07:57	0-1	.000	0-0	.000	1-2	.500	2	3	5	2.0	1	0	0	0	0	1	0.3
Penn St.	12/08/2020		11:39	2-2	1.000	0-0	.000	1-2	.500	2	2	4	2.5	0	1	0	0	0	5	1.5
Clemson	12/15/2020		05:03	0-1	.000	0-0	.000	0-0	.000	2	1	3	2.6	1	0	1	0	0	0	1.2
Coppin St.	12/19/2020		18:06	1-3	.333	0-0	.000	2-5	.400	1	5	6	3.2	5	0	3	0	1	4	1.7
Longwood	12/21/2020		17:16	2-2	1.000	0-0	.000	1-4	.250	1	6	7	3.7	2	0	1	0	2	5	2.1
Miami (FL)	12/29/2020		02:10	0-0	.000	0-0	.000	0-0	.000	0	0	0	3.3	0	1	0	0	0	0	1.9
Totals		0	76:30	5-11	.455	0-1	.000	5-13	.385	9	17	26	3.3	12	2	5	1	3	15	1.9

riayei i	averages										
Games Played	Minutes/ game	Points/ game	FG Pct	3FG Pct	FT Pct	Rebounds/ game	Assists/ game	Turnovers/ game	Assist/Turnover ratio	Steals/ game	Blocks/ game
8	9.6	1.0	45.5	0.0	39.5	3.3	0.3	0.6	0.4	0.4	0.1

CAREER STATS

Γ					Field G	ioals	3-Poi	nt	F-Thr	ows		Rebo	und	5						Sco	ring
1	EASON	TEAM	GP-GS	MIN/AVG	FG-FGA	FG%	3FG-FGA	3FG%	FT-FTA	FT%	OFF	DEF	TOT	AVG	PF-FO	AST	то	BLK	STL	PTS	AVG
Γ	2020-21	Hokies	8-0	76/9.6	5-11	.455	0-1	.000	5-13	.385	9	17	26	3.3	12-1	2	5	1	3	15	1.9
Ī	тот	AL	8-0	76/9.6	5-11	.455	0-1	.000	5-13	.385	9	17	26	3.3	12-1	2	5	1	3	15	1.9

18



GRANT YATES

r-Sophomore | 6-8 | 205 F | Gainesville, Va.

High School/Last School Battlefield/Christopher Newport

Major: Finance - investment management



GILL WILLIAMSON

Freshman | 6-8 | 195 F | Richmond, Va.

High School St. Christopher's

Major: Business management

11

AT THE RIM

- Has played in two games.
- Pulled down his first collegiate board vs. Longwood (12/21).
- Played his first game as a Hokie against Coppin State (12/19), coming for two minutes off the bench and took a 3-point shot.
- Sat out 2019-20 due to NCAA transfer rules.
- Walk-on after transferring from Christopher Newport University.
- At Christopher Newport, he appeared in 19 games as a freshman in the 2018-19 season.
- Scored 17 points and grabbed 11 rebounds on the season. High School: Played all four years for head coach Randall Bills at Battlefield High School.
- · Helped lead team to Northern District championship.
- Born in Fairfax, Virginia.
- · Son of Brad and Signe Yates.
- Has one sister, Ella.

CAREER HIGHS

Statistic	Value	
Rebounds	1	vs Longwood 12/21/20
FG Attempts	1	vs Coppin St. 12/19/20
3FG Attempts	1	vs Coppin St. 12/19/20

GAME-BY-GAME STATS

				Tota	al	3-Pointe	ers	Free th	rows	F	Rebo	unds	5						
Opponent	Date	GS	MIN	FG-FGA	PCT	3FG-3FGA	PCT	FT-FTA	PCT	OFF	DEF	тот	AVG	PF	A T	O BLI	STL	PTS	AVG
Coppin St.	12/19/2020		02:26	0-1	.000	0-1	.000	0-0	.000	0	0	0	0.0	0	0	0 0	0	0	0.0
Longwood	12/21/2020		01:28	0-0	.000	0-0	.000	0-0	.000	0	1	1	0.5	0	0	0 0	0	0	0.0
Totals		0	03:54	0-1	.000	0-1	.000	0-0	.000	0	1	1	0.5	0	0	0 (0	0	0.0

Player <i>F</i>	verages										
Games Played	Minutes/ game	Points/ game	FG Pct	3FG Pct		Rebounds/ game	Assists/ game	Turnovers/ game	Assist/Turnover ratio	Steals/ game	Blocks/ game
2	2.0	0.0	0.0	0.0	0.0	0.5	0.0	0.0	0.0	0.0	0.0

CAREER STATS

				Field G	oals	3-Poi	nt	F-Thr	ows		Rebo	und	5						Sco	ring
SEASON	TEAM	GP-GS	MIN/AVG	FG-FGA	FG%	3FG-FGA	3FG%	FT-FTA	FT%	OFF	DEF	тот	AVG	PF-FO	AST	то	BLK	STL	PTS	AVG
2020-21	Hokies	2-0	4/2.0	0-1	.000	0-1	.000	0-0	.000	0	1	1	0.5	0-0	0	0	0	0	0	0.0
тот	AL	2-0	4/2.0	0-1	.000	0-1	.000	0-0	.000	0	1	1	0.5	0-0	0	0	0	0	0	0.0

AT THE RIM

- Has played in two games.
- Gathered an offensive rebound versus Longwood (12/21).
- In his first-ever game as a Hokie, recorded a rebound and a block against Coppin State (12/19) in two minutes of action.
- A three-sport athlete in high school at St. Christopher's, playing basketball, football and lacrosse.
- All-conference basketball player for head coach Hamil Jones, while being an all-state quarterback under head coach Lance Clelland in football and a three-year letterwinner for head coach John Burke in lacrosse.
- · Honor roll student and three-time merit list member.
- · Chose the Hokies over JMU and Virginia.
- Born in Richmond, Virginia.
- · Son of Randy and Karen Williamson.
- · Has two sisters, Elise and Madison.

CAREER HIGHS

Statistic	Value	
Rebounds	1	vs Coppin St. 12/19/20, vs Longwood 12/21/20
Blocks	1	vs Coppin St. 12/19/20
FG Attempts	1	vs Coppin St. 12/19/20

GAME-BY-GAME STATS

				Tota	al	3-Pointe	ers	Free th	rows	R	ebo	und	5						
Opponent	Date	GS	MIN	FG-FGA	PCT	3FG-3FGA	PCT	FT-FTA	PCT	OFF I	DEF	тот	AVG	PF.	A T/C	BLK	STL	PTS	AVG
Coppin St.	12/19/2020		02:26	0-1	.000	0-0	.000	0-0	.000	0	1	1	1.0	1	0 0	1	0	0	0.0
Longwood	12/21/2020		01:28	0-0	.000	0-0	.000	0-0	.000	1	0	1	1.0	0	0 0	0	0	0	0.0
Totals		0	03:54	0-1	.000	0-0	.000	0-0	.000	1	1	2	1.0	1	0 0	1	0	0	0.0

Ų	riayer A	verages										
I	Games Played	Minutes/ game	Points/ game	FG Pct	3FG Pct		Rebounds/ game	Assists/ game	Turnovers/ game	Assist/Turnover ratio	Steals/ game	Blocks/ game
	2	2.0	0.0	0.0	0.0	0.0	1.0	0.0	0.0	0.0	0.0	0.5

			Field G	ioals	3-Poi	int	F-Thr	ows		Rebo	und	5						Sco	ring
SEASON TEAM	GP-GS	MIN/AVG	FG-FGA	FG%	3FG-FGA	3FG%	FT-FTA	FT%	OFF	DEF	TOT	AVG	PF-F0	AST	то	BLK	STL	PTS	AVG
2020-21 Hokie	2-0	4/2.0	0-1	.000	0-0	.000	0-0	.000	1	1	2	1.0	1-0	0	0	1	0	0	0.0
TOTAL	2-0	4/2.0	0-1	.000	0-0	.000	0-0	.000	1	1	2	1.0	1-0	0	0	1	0	0	0.0



DARIUS MADDOX

Freshman | 6-5 | 185 G | Bowie, Md.

High School Oak Hill Academy

Major: Sports media & analytics

3

JALEN CONE

Sophomore | 5-10 | 165 G | Walkertown, N.C.

High School Walkertown

Major: Human Development

15

AT THE RIM

- Has played in five games this season.
- Blocked his first collegiate shot against Miami (Fla.) (12/29).
- Chipped in a rebound and an assist versus Longwood (12/21).
- Tallied career highs in points (9), 3-pointers made (3), assists (1), rebounds (1) and minutes (9) against Coppin State (12/19).
- Came in off the bench for two minutes against Penn State (12/8).
- Played two minutes off the bench against Radford (11/25).
- Scored over 350 points last year at St. John's High School.
- Led the Cadets to a 27-12 record and finishing with a top-10 ranking in the state via MaxPreps.
- Rated 92nd overall and the 20th-best shooting guard on Rivals.
- Tabbed 93rd overall and 22nd-best shooting guard on ESPN.
- Ranks 84th overall and the 14th-best shooting guard on 247
 Sports
- Chose the Hokies over Cincinnati, Creighton, Georgetown and Seton Hall.
- Born in Rochester, New York.
- Son of Shawn and Stephanie Maddox.
- Brother of Lauryn, Destiny and Justice.
- · Majoring in sports media and analytics.

CAREER HIGHS

Statistic	Value	
Points	9	vs Coppin St. 12/19/20
Rebounds	1	vs Coppin St. 12/19/20, vs Longwood 12/21/20
Assists	1	vs Coppin St. 12/19/20, vs Longwood 12/21/20
Blocks	1	vs Miami (FL) 12/29/20
FG Made	3	vs Coppin St. 12/19/20
FG Attempts	4	vs Coppin St. 12/19/20
3FG Made	3	vs Coppin St. 12/19/20
3FG Attempts	3	vs Coppin St. 12/19/20

GAME-BY-GAME STATS

	GS	MIN	FG-FGA	DCT															
			1 0-1 OA	PCI	3FG-3FGA	PCT	FT-FTA	PCT	OFF	DEF	TOT	AVG	PF	Α	T/O	BLK	STL	PTS	AVG
1/25/2020		02:09	0-0	.000	0-0	.000	0-0	.000	0	0	0	0.0	0	0	0	0	0	0	0.0
2/08/2020		02:42	0-0	.000	0-0	.000	0-0	.000	0	0	0	0.0	0	0	0	0	0	0	0.0
2/19/2020		09:22	3-4	.750	3-3	1.000	0-0	.000	1	0	1	0.3	2	1	1	0	0	9	3.0
2/21/2020		03:56	0-1	.000	0-0	.000	0-0	.000	1	0	1	0.5	1	1	0	0	0	0	2.3
2/29/2020		06:00	0-2	.000	0-0	.000	0-0	.000	0	0	0	0.4	0	0	0	1	0	0	1.8
	0	24:09	3-7	.429	3-3	1.000	0-0	.000	2	0	2	0.4	3	2	1	1	0	9	1.8
2	/08/2020 /19/2020 /21/2020	/08/2020 /19/2020 /21/2020 /29/2020	/08/2020 02:42 /19/2020 09:22 /21/2020 03:56	/08/2020 02:42 0-0 /19/2020 09:22 3-4 /21/2020 03:56 0-1 /29/2020 06:00 0-2	/08/2020 02:42 0-0 .000 /19/2020 09:22 3-4 .750 /21/2020 03:56 0-1 .000 /29/2020 06:00 0-2 .000	/08/2020 02:42 0-0 .000 0-0 /19/2020 09:22 3-4 .750 3-3 /21/2020 03:56 0-1 .000 0-0 /29/2020 06:00 0-2 .000 0-0	/08/2020 02:42 0-0 .000 0-0 .000 /19/2020 09:22 3-4 .750 3-3 1.000 /21/2020 03:56 0-1 .000 0-0 .000 /29/2020 06:00 0-2 .000 0-0 .000	/08/2020 02:42 0-0 .000 0-0 .000 0-0 /19/2020 09:22 3-4 .750 3-3 1.000 0-0 /21/2020 03:56 0-1 .000 0-0 .000 0-0 /29/2020 06:00 0-2 .000 0-0 .000 0-0	/08/2020 02:42 0-0 .000 0-0 .000 0-0 .000 /19/2020 09:22 3-4 .750 3-3 1.000 0-0 .000 /21/2020 03:56 0-1 .000 0-0 .000 0-0 .000 /29/2020 06:00 0-2 .000 0-0 .000 0-0 .000	/08/2020 02:42 0-0 .000 0-0 .000 0-0 .000 0 /19/2020 09:22 3-4 .750 3-3 1.000 0-0 .000 1 /21/2020 03:56 0-1 .000 0-0 .000 0-0 .00 1 /29/2020 06:00 0-2 .000 0-0 .000 0-0 .000 0-0 .000	/08/2020 02:42 0-0 .000 0-0 .000 0-0 .00 0 </td <td>/08/2020 02:42 0-0 .000 0-0 .000 0-0 .000 0<</td> <td>/08/2020 02:42 0-0 .000 0-0 .000 0-0 .000 0<</td> <td>08/2020 02:42 0.0 .000 0.0 .000 0.0 .000 0 0 0 0 0 0</td> <td>082020 02:42 0.0 0.00 0.0 0.0 0.0 0.0 0.0 0 0 0 0 0</td> <td>082020 02:42 0.0 0.00 0.0 0.0 0.0 0.0 0.0 0 0 0 0 0</td> <td>082020 02:42 0.0 0.00 0.0 0.0 0.0 0.0 0.0 0 0 0 0 0</td> <td>08/2020 02:42 0.0 0.00 0.0 0.0 0.0 0.0 0.0 0 0 0 0 0</td> <td>08/2020 02:42 0-0 .000 0-0 .000 0-0 .000 0 0 0 0 0 0</td>	/08/2020 02:42 0-0 .000 0-0 .000 0-0 .000 0<	/08/2020 02:42 0-0 .000 0-0 .000 0-0 .000 0<	08/2020 02:42 0.0 .000 0.0 .000 0.0 .000 0 0 0 0 0 0	082020 02:42 0.0 0.00 0.0 0.0 0.0 0.0 0.0 0 0 0 0 0	082020 02:42 0.0 0.00 0.0 0.0 0.0 0.0 0.0 0 0 0 0 0	082020 02:42 0.0 0.00 0.0 0.0 0.0 0.0 0.0 0 0 0 0 0	08/2020 02:42 0.0 0.00 0.0 0.0 0.0 0.0 0.0 0 0 0 0 0	08/2020 02:42 0-0 .000 0-0 .000 0-0 .000 0 0 0 0 0 0

Player A	Averages										
Games Played	Minutes/ game	Points/ game	FG Pct	3FG Pct	FT Pct	Rebounds/ game	Assists/ game	Turnovers/ game	Assist/Turnover ratio	Steals/ game	Blocks/ game

CAREER STATS

				Field G	ioals	3-Po	int	F-Thr	ows	-	Rebo	und	5						Sco	ring
SEASON	TEAM	GP-GS	MIN/AVG	FG-FGA	FG%	3FG-FGA	3FG%	FT-FTA	FT%	OFF	DEF	тот	AVG	PF-FO	AST	то	BLK	STL	PTS	AVG
2020-21	Hokies	5-0	24/4.8	3-7	.429	3-3	1.000	0-0	.000	2	0	2	0.4	3-0	2	1	1	0	9	1.8
тот	AL	5-0	24/4.8	3-7	.429	3-3	1.000	0-0	.000	2	0	2	0.4	3-0	2	1	1	0	9	1.8

AT THE RIM

- Has played in six games after sitting out the first three contests this year due to coming back from an offseason injury.
- · Has hit 13 3-pointers his last three games.
- Scored in double figures for the third straight game, owning 12 points, two assists and a steal against Miami (Fla.) (12/29).
- Recorded 18 points for the second straight game, with getting it done off of six 3s, tying his career high, and had one rebound as well versus Longwood (12/21).
- Poured in a season-high 18 points thanks to five 3-pointers and tied his career high of four assists vs. Coppin State (12/19).
- Played in all 32 games in 2020-21, drawing three starts.
- Made 2.20 triples per game in ACC play, which is sixth.
- Posted a team-high 15 points off of five 3-pointers, one rebound and an assist at No. 11/10 Louisville (3/1).
- Recorded eight points, including two 3-pointers, and one rebound against [RV/RV] Virginia (2/26).
- Had a career-high 20 points versus Miami (Fla.) (2/19).
- Reclassified from the 2020 class and graduated from high school this past summer a year early.
- Ranked 53rd in the ESPN 100 rankings for the Class of 2020.
- Has a daughter named Ivy Faithe Cone.

CAREER HIGHS

Statistic	Value	
Points	20	vs Miami (FL) 02/19/20
Rebounds	7	vs North Carolina 01/22/20
Assists	4	vs Lehigh 11/16/19, vs Coppin St. 12/19/20
Steals	2	at Notre Dame 03/07/20
Blocks	1	vs North Carolina 01/22/20
FG Made	6	vs North Carolina 01/22/20, vs Coppin St. 12/19/20, vs Longwood 12/21/20
FG Attempts	15	vs Longwood 12/21/20
3FG Made	6	vs North Carolina 01/22/20, vs Longwood 12/21/20
3FG Attempts	15	vs Longwood 12/21/20
FT Made	7	at Georgia Tech 02/04/20
FT Attempts	7	vs Miami (FL) 02/19/20, at Georgia Tech 02/04/20

GAME-BY-GAME STATS

				Tota	al	3-Point	ers	Free t	hrows		Rebo	und	5							
Opponent	Date	GS	MIN	FG-FGA	PCT	3FG-3FGA	PCT	FT-FTA	PCT	OFF	DEF	тот	AVG	PF	A	T/O	BLK	STL	PTS	AVG
VMI	12/03/2020		14:07	1-4	.250	1-4	.250	0-0	.000	0	1	1	1.0	1	1	1	0	0	3	3.0
Penn St.	12/08/2020		19:24	4-12	.333	3-8	.375	0-0	.000	1	1	2	1.5	0	1	0	0	0	11	7.0
Clemson	12/15/2020		12:23	0-2	.000	0-1	.000	0-0	.000	0	1	1	1.3	1	0	1	0	0	0	4.7
Coppin St.	12/19/2020		22:20	6-12	.500	5-11	.455	1-1	1.000	0	1	1	1.3	2	4	0	0	0	18	8.0
Longwood	12/21/2020		20:16	6-15	.400	6-15	.400	0-0	.000	0	1	1	1.2	0	0	0	0	0	18	10.0
Miami (FL)	12/29/2020		15:04	5-10	.500	2-7	.286	0-0	.000	0	0	0	1.0	0	2	0	0	1	12	10.3
Totals		0	103:34	22-55	.400	17-46	.370	1-1	1.000	1	5	6	1.0	4	8	2	0	1	62	10.3

Player I	Averages										
Games Played	Minutes/ game	Points/ game	FG Pct	3FG Pct	FT Pct	Rebounds/ game	Assists/ game	Turnovers/ game	Assist/Turnover ratio	Steals/ game	Blocks/ game
6	17.3	10.3	40.0	37.0	100.0	1.0	1.3	0.3	4.0	0.2	0.0

				Field G	oals	3-Poi	nt	F-Thr	ows		Rebo	unds	5						Sco	ring
SEASON	TEAM	GP-GS	MIN/AVG	FG-FGA	FG%	3FG-FGA	3FG%	FT-FTA	FT%	OFF	DEF	тот	AVG	PF-FO	AST	то	BLK	STL	PTS	AVG
2019-20	Hokies	32-3	589/18.4	80-196	.408	64-140	.457	31-35	.886	4	32	36	1.1	47-0	22	30	1	6	255	8.0
2020-21	Hokies	6-0	104/17.3	22-55	.400	17-46	.370	1-1	1.000	1	5	6	1.0	4-0	8	2	0	1	62	10.3
TOT	ΓAL	38-3	693/18.2	102-251	.406	81-186	.435	32-36	.889	5	37	42	1.1	51-0	30	32	1	7	317	8.3



JOHN **OJIAKO** (OH-gee-ah-co)

Sophomore | 6-10 | 235 F | Lagos, Nigeria

High School Admiral Farragut

Major: Human nutrition, foods and exercise

KEVE **ALUMA** (Kev-aye)

r-Junior | 6-9 | 235 F | Berlin, Md.

High School/Last School
Stephen Decatur/Wofford

Major: Human Development

22

AT THE RIM

- · Has not seen action so far this season.
- Played in 31 games, drawing two starts.
- Tallied four points, seven rebounds and two blocks vs. North Carolina (3/10) in the first round of the ACC Tournament.
- In his second straight start, recorded two points, three rebounds and an assist at No. 11/0 Louisville (3/1).
- Earned the first start of his career against [RV/RV] Virginia (2/26), logging two points, three rebounds and a block.
- Played a career-high 23 minutes and swatted a career-best five blocks and had six rebounds & six points vs. Miami (2/19).
- Originally from Nigeria, played his high school basketball first in Kentucky and last year in St. Petersburg, Florida.
- Rated as No. 25 center in the nation and No. 10 player in Florida by ESPN.
- Three-star prospect on 247 Sports and Rivals.com.
- Hopes to become a medical doctor.

CARFFR HIGHS

CHILLIA	110	
Statistic	Value	
Points	15	vs UMES 12/29/19
Rebounds	9	vs Pittsburgh 02/15/20, vs Gardner-Webb 12/15/19
Assists	1	at Louisville 03/01/20, vs VMI 12/21/19
Steals	2	vs USC Upstate 11/13/19
Blocks	5	vs Miami (FL) 02/19/20
FG Made	5	vs UMES 12/29/19
FG Attempts	10	vs UMES 12/29/19
FT Made	5	vs UMES 12/29/19
FT Attempts	6	vs UMES 12/29/19

CAREER STATS

				Field G	ioals	3-Poi	nt	F-Thr	ows		Rebo	und	5						Sco	ring
SEASON	TEAM	GP-GS	MIN/AVG	FG-FGA	FG%	3FG-FGA	3FG%	FT-FTA	FT%	OFF	DEF	тот	AVG	PF-FO	AST	то	BLK	STL	PTS	AVG
2019-20	Hokies	31-2	325/10.5	33-61	.541	0-0	.000	19-28	.679	35	50	85	2.7	47-2	2	17	23	6	85	2.7
TOT	ΓAL	31-2	325/10.5	33-61	.541	0-0	.000	19-28	.679	35	50	85	2.7	47-2	2	17	23	6	85	2.7

ACC Player of the Week (11/30)

AT THE RIM

- Has played in eight games, drawing eight starts.
- Scored a career-high 26 points against Miami (Fla.) (12/29) on 9-of-16 shooting, including a 7-of-10 clip from the charity stripe, and had six rebounds, four assists and three blocks.
- Turned in his third straight game of scoring in double figures and filled up the stat sheet elsewhere, recording 14 points, four rebounds, three blocks and two steals vs. Longwood (12/21).
- Balled out versus No. 3/3 Villanova (11/28)., reupping his career high, at the time, with 23 points and eight rebounds.
- Played in 68 games, including starting 34 contests, his sophomore season at Wofford. Averaged seven points and seven rebounds per game in 2018-19.
- Scored in double figures eight times and recorded two double-doubles.
- Had a knack on the offensive glass, ranking fifth in the SoCon with 2.8 offensive rebounds per game in league action.
- In his free time, he enjoys playing soccer.

CAREER HIGHS

Statistic	Value	
Points	26	vs Miami (FL) 12/29/20
Rebounds	12	vs Samford 01/24/19, vs Penn St. 12/08/20, vs VMI 12/03/20
Assists	4	at Oklahoma 11/18/18, vs Miami (FL) 12/29/20
Steals	3	vs Samford 01/24/19
Blocks	3	5 times
FG Made	9	vs Miami (FL) 12/29/20, vs Villanova 11/28/20
FG Attempts	16	vs Miami (FL) 12/29/20
3FG Made	3	vs Radford 11/25/20
3FG Attempts	5	vs Radford 11/25/20
FT Made	9	vs Clemson 12/15/20
FT Attempts	13	vs VMI 12/03/20

GAME-BY-GAME STATS

				Tota	al	3-Point	ers	Free t	hrows		Rebo	und	5							
Opponent	Date	GS	MIN	FG-FGA	PCT	3FG-3FGA	PCT	FT-FTA	PCT	OFF	DEF	TOT	AVG	PF	Α	T/O	BLK	STL	PTS	AVG
Radford	11/25/2020	*	24:01	7-10	.700	3-5	.600	2-2	1.000	0	3	3	3.0	3	2	2	2	0	19	19.0
vs Villanova	11/28/2020	*	38:55	9-14	.643	1-1	1.000	4-7	.571	2	6	8	5.5	2	1	3	2	0	23	21.0
vs South Fla.	11/29/2020	*	24:04	5-8	.625	2-3	.667	0-0	.000	1	3	4	5.0	4	0	4	0	1	12	18.0
VMI	12/03/2020	*	28:34	5-11	.455	0-4	.000	7-13	.538	4	8	12	6.8	2	0	1	1	2	17	17.8
Penn St.	12/08/2020	*	24:24	4-11	.364	0-1	.000	0-1	.000	7	5	12	7.8	0	1	3	0	0	8	15.8
Clemson	12/15/2020	*	25:34	2-4	.500	0-2	.000	9-12	.750	0	4	4	7.2	3	2	2	0	0	13	15.3
Coppin St.	12/19/2020	*	26:49	4-10	.400	2-2	1.000	2-2	1.000	4	3	7	7.1	1	2	4	0	1	12	14.9
Longwood	12/21/2020	*	24:23	5-8	.625	0-1	.000	4-7	.571	1	3	4	6.8	2	1	2	3	2	14	14.8
Miami (FL)	12/29/2020	*	31:18	9-16	.563	1-4	.250	7-10	.700	3	3	6	6.7	2	4	1	3	1	26	16.0
Totals		9	248:02	50-92	.543	9-23	.391	35-54	.648	22	38	60	6.7	19	13	22	11	7	144	16.0

۲	riayer <i>F</i>	averages										
	Games Played	Minutes/ game	Points/ game	FG Pct	3FG Pct	FT Pct	Rebounds/ game	Assists/ game	Turnovers/ game	Assist/Turnover ratio	Steals/ game	Blocks/ game
	9	27.6	16.0	54.3	39.1	64.8	6.7	1.4	2.4	0.6	0.8	1.2

				Field G	oals	3-Poi	nt	F-Thro	WS		Rebo	unds							Sco	ring
SEASON	TEAM	GP-GS	MIN/AVG	FG-FGA	FG%	3FG-FGA	3FG%	FT-FTA	FT%	OFF	DEF	TOT	AVG	PF-FO	AST	TO	BLK	STL	PTS	AVG
2017-18	WOF	33-2	439/13.3	30-53	.566	0-0	.000	24-42	.571	45	68	113	3.4	63-2	18	20	13	6	84	2.5
2018-19	WOF	35-34	930/26.6	94-141	.667	0-1	.000	54-94	.574	92	147	239	6.8	81-3	34	36	31	23	242	6.9
2020-21	Hokies	9-9	248/27.6	50-92	.543	9-23	.391	35-54	.648	22	38	60	6.7	19-0	13	22	11	7	144	16.0
TOTAL FO	R Hokies	9-9	248/27.6	50-92	.543	9-23	.391	35-54	.648	22	38	60	6.7	19-0	13	22	11	7	144	16.0
тот	AL	77-45	1617/21.0	174-286	.608	9-24	.375	113-190	.595	159	253	412	5.4	163-5	65	78	55	36	470	6.1



TYRECE RADFORD (TIE-reese)

r-Sophomore | 6-2 | 200 G | Baton Rouge, La.

Hiah School **Cushing Academy**

Major: Human development

JUSTYN MUTTS

r-Junior | 6-7 | 230 F | Millville, N.J.

High School/Last School St. Augustine Prep/Delaware

Major: Agricultural & life sciences with a concentration in education

AT THE RIM

- Has played in nine games, drawing nine starts.
- Had another near double-double for the second straight outing, posting 13 points and nine rebounds against Miami (Fla.) (12/29).
- Almost had a double-double versus Longwood (12/21), registering nine points and eight rebounds, while chipping in three assists and a block.
- Posted his first 20-point game of the season and the fourth of his career, racking up 21 points against USF (11/29) and also had three rebounds.
- Tied his career-high 13 rebounds versus No. 3/3 Villanova (11/28), while owning eight points & five assists in 44 minutes.
- Played in all 32 games, drawing 29 starts in 2019-20.
- One of two ACC players last year to average more than 10 points, six rebounds and shoot over 60 percent (NC State's DJ Funderburk).
- Finished ranked 14th in the ACC in offensive rebounds per game with a 2.23 average. He had 70 on the year.
- Redshirted in 2018-19 after being a four-year starter in the state of Louisana during prep days.

CAREER HIGHS

Statistic	Value	
Points	26	vs Miami (FL) 02/19/20
Rebounds	13	at Wake Forest 01/14/20, vs Villanova 11/28/20
Assists	5	4 times
Steals	4	at Wake Forest 01/14/20
Blocks	2	vs Coppin St. 11/08/19, vs NC State 01/11/20, vs Clemson 12/15/20
FG Made	10	vs Miami (FL) 02/19/20, at Miami (FL) 01/28/20
FG Attempts	21	vs Miami (FL) 02/19/20
3FG Made	1	5 times
3FG Attempts	3	4 times
FT Made	7	at Wake Forest 01/14/20
FT Attempts	12	at Wake Forest 01/14/20

GAME-BY-GAME STATS

Opponent	Date	GS	MIN	FG-FGA	PCT	3FG-3FGA	PCT	FT-FTA	PCT	OFF	DEF	TOT	AVG	PF	Α	T/O	BLK	STL	PTS	AVG
Radford	11/25/2020	*	29:44	4-9	.444	1-3	.333	0-0	.000	1	2	3	3.0	1	5	1	0	1	9	9.0
vs Villanova	11/28/2020	*	44:23	3-6	.500	0-0	.000	2-2	1.000	2	11	13	8.0	1	5	2	0	0	8	8.5
vs South Fla.	11/29/2020	*	26:35	9-12	.750	1-3	.333	2-2	1.000	0	3	3	6.3	1	0	1	1	0	21	12.7
VMI	12/03/2020	*	33:54	3-10	.300	1-3	.333	6-7	.857	4	2	6	6.3	1	1	2	0	1	13	12.8
Penn St.	12/08/2020	*	33:26	1-6	.167	0-3	.000	2-4	.500	1	4	5	6.0	3	3	1	1	1	4	11.0
Clemson	12/15/2020	*	36:05	5-11	.455	0-0	.000	5-6	.833	0	2	2	5.3	2	1	2	2	1	15	11.7
Coppin St.	12/19/2020	*	15:13	1-1	1.000	1-1	1.000	2-4	.500	2	2	4	5.1	3	1	0	0	0	5	10.7
Longwood	12/21/2020	*	27:11	4-7	.571	0-1	.000	1-2	.500	4	4	8	5.5	0	3	1	1	0	9	10.5
Miami (FL)	12/29/2020	*	34:00	6-9	.667	0-1	.000	1-1	1.000	1	8	9	5.9	2	1	0	0	1	13	10.8
Totals		9	280:31	36-71	.507	4-15	.267	21-28	.750	15	38	53	5.9	14	20	10	5	5	97	10.8

Player A	Averages										
Games Played	Minutes/ game	Points/ game	FG Pct	3FG Pct	FT Pct	Rebounds/ game	Assists/ game	Turnovers/ game	Assist/Turnover ratio	Steals/ game	Blocks/ game
9	31.2	10.8	50.7	26.7	75.0	5.9	2.2	1.1	2.0	0.6	0.6

CAREER STATS

				Field G	oals	3-Po	int	F-Thre	ows		Rebo	unds							Sco	ring
SEASON	TEAM	GP-GS	MIN/AVG	FG-FGA	FG%	3FG-FGA	3FG%	FT-FTA	FT%	OFF	DEF	TOT	AVG	PF-FO	AST	то	BLK	STL	PTS	AVG
2019-20	Hokies	32-29	847/26.5	134-222	.604	1-12	.083	56-81	.691	70	129	199	6.2	47-0	55	25	10	31	325	10.2
2020-21	Hokies	9-9	281/31.2	36-71	.507	4-15	.267	21-28	.750	15	38	53	5.9	14-0	20	10	5	5	97	10.8
тот	AL	41-38	1127/27.5	170-293	.580	5-27	.185	77-109	.706	85	167	252	6.1	61-0	75	35	15	36	422	10.3

AT THE RIM

- Has played in nine games, drawing eight starts.
- Racked up his most points at Tech with a season-high 15 points and pulled down a nine rebounds, tying his season high, to go along with three steals and two assists against Miami (Fla.) (12/29).
- · Posted four points, five rebounds and an assist versus Longwood (12/21).
- Recorded nine points, six rebounds and three blocks against Coppin State (12/19).
- Played in all 33 games at Delaware, starting 32.
- Averaged 12.2 points, 8.4 rebounds and 2.2 assists last year.
- Led Delaware in rebounding and was fifth in the conference in rebounds per game with 8.4.
- Second on the team in points per game (12.2).
- Sat out the 2018-19 season after transferring from High Point.
- Appeared in 28 games at High Point, making 18 starts his freshman season in 2017-18.
- Big South All-Freshman Team.
- Chose the Hokies over Mississippi State and Houston.
- Graduated with a psychology degree from Delaware.

CAREER HIGHS

Statistic	Value	
Points	30	at Hofstra 01/23/20
Rebounds	16	vs UMES 11/29/19
Assists	6	vs VMI 12/03/20
Steals	4	vs Villanova 12/14/19, at James Madison 01/09/20
Blocks	4	vs Hofstra 03/09/20
FG Made	14	at Hofstra 01/23/20
FG Attempts	17	at Hofstra 01/23/20
3FG Made	3	vs Miami (FL) 12/29/20
3FG Attempts	5	vs Miami (FL) 12/29/20
FT Made	8	vs UMES 11/29/19
FT Attempts	8	vs UMES 11/29/19, vs Columbia 12/02/19

GAME-BY-GAME STATS

				Tot	al	3-Point	ers	Free t	nrows		Rebo	und	s							
Opponent	Date	GS	MIN	FG-FGA	PCT	3FG-3FGA	PCT	FT-FTA	PCT	OFF	DEF	тот	AVG	PF	Α	T/O	BLK	STL	PTS	AVG
Radford	11/25/2020		20:46	1-3	.333	0-2	.000	0-0	.000	0	4	4	4.0	4	4	0	0	0	2	2.0
vs Villanova	11/28/2020	*	38:19	3-3	1.000	2-2	1.000	4-6	.667	1	5	6	5.0	4	1	4	0	2	12	7.0
vs South Fla.	11/29/2020	*	25:49	1-5	.200	0-2	.000	1-2	.500	1	8	9	6.3	5	2	1	0	0	3	5.7
VMI	12/03/2020	*	28:57	5-9	.556	0-1	.000	0-0	.000	4	5	9	7.0	4	6	3	1	0	10	6.8
Penn St.	12/08/2020	*	14:11	0-1	.000	0-0	.000	0-0	.000	1	2	3	6.2	0	0	3	1	0	0	5.4
Clemson	12/15/2020	*	24:48	1-6	.167	0-3	.000	2-2	1.000	2	0	2	5.5	3	3	4	2	1	4	5.2
Coppin St.	12/19/2020	*	24:48	2-4	.500	1-3	.333	4-4	1.000	1	5	6	5.6	1	0	4	3	0	9	5.7
Longwood	12/21/2020	*	23:19	2-3	.667	0-1	.000	0-0	.000	2	3	5	5.5	1	1	2	0	0	4	5.5
Miami (FL)	12/29/2020	*	34:40	5-11	.455	3-5	.600	2-5	.400	3	6	9	5.9	2	2	3	0	3	15	6.6
Totals		8	235:37	20-45	.444	6-19	.316	13-19	.684	15	38	53	5.9	24	19	24	7	6	59	6.6

riayei	Averages										
Games	Minutes/ game	Points/ game	FG Pct	3FG Pct	FT Pct	Rebounds/ game	Assists/ game	Turnovers/ game	Assist/Turnover ratio	Steals/ game	Blocks/ game
	26.2	6.6	44.4	31.6	68.4	5.9	2.1	2.7	0.8	0.7	0.8

CAREER STATS

				Field G	oals	3-Poi	nt	F-Thre	ows		Rebo	unds							Sco	ring
SEASON	TEAM	GP-GS	MIN/AVG	FG-FGA	FG%	3FG-FGA	3FG%	FT-FTA	FT%	OFF	DEF	TOT	AVG	PF-FO	AST	то	BLK	STL	PTS	AVG
2019-20	UD	33-32	1047/31.7	162-301	.538	2-18	.111	75-102	.735	66	210	276	8.4	110-7	72	82	34	44	401	12.2
2020-21	Hokies	9-8	236/26.2	20-45	.444	6-19	.316	13-19	.684	15	38	53	5.9	24-1	19	24	7	6	59	6.6
TOTAL FO	R Hokies	9-8	236/26.2	20-45	.444	6-19	.316	13-19	.684	15	38	53	5.9	24-1	19	24	7	6	59	6.6
TOT	AL	42-40	1282/30.5	182-346	.526	8-37	.216	88-121	.727	81	248	329	7.8	134-8	91	106	41	50	460	11.0



22 -



CORDELL PEMSL

Graduate Student | 6-9 | 250 F | Dubuque, Iowa

High School/Last School Wahlert/Iowa

Masters: Consumer studies



AT THE RIM

- · Has played in nine games.
- Being the first off the bench, pulled down a board against Miami (Fla.) (12/29).
- In eight minutes off the bench, recorded three points, three rebounds and an assist versus Longwood (12/21).
- Put together his best game yet as a Hokie, recording 10 points, which were his most since Nov. 24, 2019 against Cal Poly when he was at lowa, and six rebounds in 18 minutes of action against USF (11/29), as all three were season highs.
- Played in 96 games at lowa, starting 14 of those contests.
- Averaged 2.8 points, 3.2 rebounds and 1.2 assists last year.
- Recorded three eight-rebound games all against ranked foes in 2019-20.
- Turned in a 61.7 field-goal percentage in 2016-17, which ranks second all-time in lowa's record book.
- Played arguably the best game of his college career at Cassell Coliseum, registering six points, a career-high 14 rebounds, including seven offensive, and a block versus Tech in the ACC/ B1G Challenge on Nov. 28, 2017.
- Earned his undergrad degree in communications at lowa.

CAREER HIGHS

Statistic	Value	
Points	21	vs Stetson 12/05/16
Rebounds	14	at Virginia Tech 11/28/17
Assists	6	at Virginia Tech 11/28/17
Steals	4	vs South Dakota 03/15/17
Blocks	3	vs Rutgers 01/08/17
FG Made	9	vs Stetson 12/05/16
FG Attempts	12	vs Indiana 03/09/17
3FG Made	1	vs Maryland 01/10/20
3FG Attempts	1	5 times
FT Made	7	vs Wisconsin 01/23/18
FT Attempts	8	vs Alabama St. 11/12/17, vs Wisconsin 01/23/18, vs North Dakota 12/20/16

GAME-BY-GAME STATS

				Tot	al	3-Pointe	ers	Free ti	irows	1	Rebo	unds	5							
Opponent	Date	GS	MIN	FG-FGA	PCT	3FG-3FGA	PCT	FT-FTA	PCT	OFF	DEF	тот	AVG	PF	Α	T/O	BLK	STL	PTS	AVG
Radford	11/25/2020		07:05	0-0	.000	0-0	.000	1-4	.250	0	1	1	1.0	2	0	0	0	0	1	1.0
vs Villanova	11/28/2020		06:57	0-1	.000	0-0	.000	0-0	.000	0	1	1	1.0	0	0	0	0	0	0	0.5
vs South Fla.	11/29/2020		18:48	4-5	.800	0-0	.000	2-2	1.000	3	3	6	2.7	3	0	1	0	0	10	3.7
VMI	12/03/2020		09:20	1-1	1.000	0-0	.000	0-0	.000	0	3	3	2.8	0	0	0	0	0	2	3.3
Penn St.	12/08/2020		21:23	1-3	.333	0-0	.000	0-1	.000	0	5	5	3.2	1	1	0	0	0	2	3.0
Clemson	12/15/2020		14:18	1-3	.333	0-0	.000	3-3	1.000	0	5	5	3.5	2	0	2	0	0	5	3.3
Coppin St.	12/19/2020		03:52	0-0	.000	0-0	.000	0-0	.000	0	1	1	3.1	0	0	0	0	0	0	2.9
Longwood	12/21/2020		08:27	1-2	.500	0-0	.000	1-1	1.000	2	1	3	3.1	2	1	1	0	0	3	2.9
Miami (FL)	12/29/2020		08:42	0-0	.000	0-0	.000	0-0	.000	0	1	1	2.9	1	0	1	0	0	0	2.6
Totals		0	98:52	8-15	.533	0-0	.000	7-11	.636	5	21	26	2.9	11	2	5	0	0	23	2.6

Player <i>F</i>	Averages										
Games Played	Minutes/ game	Points/ game	FG Pct	3FG Pct	FT Pct	Rebounds/ game	Assists/ game	Turnovers/ game	Assist/Turnover ratio	Steals/ game	Blocks/ game
9	11.0	2.6	53.3	0.0	63.6	2.9	0.2	0.6	0.4	0.0	0.0

				Field G	oals	3-Poi	nt	F-Thro	ows		Rebo	unds							Scoring		
SEASON	TEAM	GP-GS	MIN/AVG	FG-FGA	FG%	3FG-FGA	3FG%	FT-FTA	FT%	OFF	DEF	TOT	AVG	PF-FO	AST	TO	BLK	STL	PTS	AVG	
2016-17	lowa	34-14	655/19.3	116-188	.617	0-1	.000	69-120	.575	61	108	169	5.0	84-0	37	53	24	25	301	8.9	
2017-18	lowa	32-0	525/16.4	65-115	.565	0-0	.000	51-76	.671	37	107	144	4.5	53-0	47	45	10	7	181	5.7	
2018-19	lowa	2-0	29/14.7	2-3	.667	0-0	.000	4-4	1.000	3	5	8	4.0	5-0	2	5	1	0	8	4.0	
2019-20	lowa	28-0	355/12.7	26-53	.491	1-4	.250	26-42	.619	22	67	89	3.2	30-0	34	26	9	8	79	2.8	
2020-21	Hokies	9-0	99/11.0	8-15	.533	0-0	.000	7-11	.636	5	21	26	2.9	11-0	2	5	0	0	23	2.6	
TOTAL FO	R Hokies	9-0	99/11.0	8-15	.533	0-0	.000	7-11	.636	5	21	26	2.9	11-0	2	5	0	0	23	2.6	
тот	AL	105-14	1663/15.8	217-374	.580	1-5	.200	157-253	.621	128	308	436	4.2	183-0	122	134	44	40	592	5.6	

NCAA Rankings

NCAA STATS

Statistic	National Rank	Conference Rank	Value	National Leader	Value Conference Leader	Value
3-pt Field Goal Attempts (330 ranked)	48	2	219	Liberty	335 Boston College	221
Assist Turnover Ratio (330 ranked)	112	7	1.10	lowa	2.29 Virginia	1.58
Assists Per Game (329 ranked)	161	10	13.8	Baylor	22.1 Syracuse	18.3
Blocked Shots Per Game (330 ranked)	149	11	3.3	IUPUI	7.0 Miami (FL)	4.9
Defensive Rebounds per Game (329 ranked)	194	8	25.89	Hawaii	34.00 Miami (FL)	30.00
Fewest Fouls (330 ranked)	206	13	143	Cal St. Fullerton	11 Wake Forest	37
Fewest Turnovers (330 ranked)	214	13	113	Fordham	7 Wake Forest	27
Field-Goal Percentage (330 ranked)	125	6	45.7	Gonzaga	55.7 Wake Forest	52.2
Field-Goal Percentage Defense (330 ranked)	163	10	42.2	Washington St.	33.7 Wake Forest	37.5
Free Throw Attempts (330 ranked)	43	2	195	Minnesota	300 North Carolina	223
Free Throws Made (330 ranked)	44	2	136	Minnesota	227 North Carolina	149
Free-Throw Percentage (330 ranked)	164	8	69.7	Colorado	85.4 Notre Dame	81.3
Offensive Rebounds Per Game (330 ranked)	152	8	10.56	New Mexico	17.20 North Carolina	15.56
Personal Fouls Per Game (330 ranked)	58	5	15.9	Cal St. Fullerton	11.0 Notre Dame	12.6
Rebound Margin (330 ranked)	73	6	6.0	Hawaii	20.5 North Carolina	12.4
Scoring Defense (330 ranked)	58	5	64.2	Tennessee	52.7 Clemson	55.1
Scoring Margin (330 ranked)	82	6	11.3	Wake Forest	35.5 Wake Forest	35.5
Scoring Offense (330 ranked)	124	5	75.6	Gonzaga	96.2 Wake Forest	91.0
Steals Per Game (330 ranked)	306	13	4.6	Wake Forest	15.0 Wake Forest	15.0
Three Pt FG Defense (330 ranked)	226	10	34.4	IUPUI	17.6 Pittsburgh	26.3
Three-Point Field Goals Per Game (330 ranked)	65	4	8.9	The Citadel	14.3 Wake Forest	10.0
Three-Point Field-Goal Percentage (330 ranked)	83	4	36.5	Baylor	45.9 Notre Dame	39.3
Total 3-point FGM (330 ranked)	45	1	80	Liberty	134 Virginia Tech	80
Total Assists (330 ranked)	89	3	124	lowa	215 Georgia Tech	133
Total Blocks (329 ranked)	86	5	30	Memphis	56 North Carolina	43
Total Rebounds (330 ranked)	83	2	328	BYU	432 North Carolina	400
Total Rebounds Per Game (330 ranked)	164	8	36.44	Hawaii	48.50 North Carolina	44.44
Total Steals (329 ranked)	216	11	41	Eastern Ky.	140 NC State	76
Turnover Margin (320 ranked)	179	10	0.2	Wake Forest	11.0 Wake Forest	11.0
Turnovers Forced (330 ranked)	246	12	12.78	Wake Forest	24.50 Wake Forest	24.50
Turnovers Per Game (330 ranked)	86	5	12.6	Fordham	7.0 Virginia	8.9
Won-Lost Percentage (317 ranked)	19	2	88.9	15 teams tied	100.0 Wake Forest	100.0

Statistic	Player	National Rank	Conference Rank	Value	National Leader	Value	Conference Leader	Value
3-pt Field Goal Attempts (235 ranked)	Jalen Cone Nahiem Alleyne	156 184	5 9	46 44	Rashad Williams, Oakland	102	Prentiss Hubb, Notre Dame	62
Assist Turnover Ratio (250 ranked)	Wabissa Bede	161	6	1.87	Robin Duncan, Vermont	12.00	Ian DuBose, Wake Forest	9.00
Assists Per Game (234 ranked)					Cameron Tucker, Alabama A&M	10.0	Xavier Johnson, Pittsburgh	5.1
Blocked Shots Per Game (201 ranked)	Keve Aluma	150	7	1.22	Joel Soriano, Fordham	4.00	Manny Bates, NC State	3.43
Defensive Rebounds per Game (245 ranked)					Elyjah Goss, IUPUI	13.00	Justin Champagnie, Pittsburgh	8.67
Double Doubles (150 ranked)	Keve Aluma	150	6	1	Malachi Smith, Chattanooga Terry Taylor, Austin Peay Jordan Goodwin, Saint Louis	7 7 7	Quincy Guerrier, Syracuse	4
Field-Goal Percentage (250 ranked)	Keve Aluma	93	4	54.3	Mate Colina, Hawaii	83.3	Quincy Guerrier, Syracuse	66.2
Free Throw Attempts (237 ranked)	Keve Aluma	24	1	54	Trayce Jackson-Davis, Indiana	86	Keve Aluma, Virginia Tech	54
Free Throws Made (230 ranked)	Keve Aluma	59	2	35	Marcus Carr, Minnesota Trayce Jackson-Davis, Indiana	63 63	M.J. Walker, Florida St.	37
Free-Throw Percentage (247 ranked)					9 players tied	100.0	Tariq Ingraham, Wake Forest Jahcobi Neath, Wake Forest Ismael Massoud, Wake Forest	100.0 100.0 100.0
Minutes Per Game (250 ranked)					Zach Cooks, NJIT	40:59	Prentiss Hubb, Notre Dame	37:40
Offensive Rebounds Per Game (234 ranked)	Keve Aluma	156	9	2.44	Joel Soriano, Fordham	6.00	Justin Champagnie, Pittsburgh	3.67
Points Per Game (249 ranked)	Keve Aluma	178	12	16.0	Luka Garza, Iowa	27.7	Matthew Hurt, Duke	18.8
Rebounds Per Game (250 ranked)	Keve Aluma	246	15	6.7	Elyjah Goss, IUPUI	16.0	Justin Champagnie, Pittsburgh	12.3
Steals Per Game (245 ranked)					Jacob Gilyard, Richmond	3.89	Jordan Goldwire, Duke	2.60
Three-Point Field Goals Per Game (237 ranked	Nahiem Alleyne	237	9	2.00	Wayne Arnold, Cal St. Fullerton	5.00	Jonah Antonio, Wake Forest	4.00
Three-Point Field-Goal Percentage (129 ranked	i)				Wayne Arnold, Cal St. Fullerton	83.3	Jonah Antonio, Wake Forest	57.1
Total 3-point FGM (205 ranked)	Nahiem Alleyne Jalen Cone	137 167	4 5	18 17	Matt Halvorsen, Western Caro.	41	Prentiss Hubb, Notre Dame	21
Total Assists (241 ranked)	Wabissa Bede	197	11	28	Kameron Langley, N.C. A&T	73	Prentiss Hubb, Notre Dame Xavier Johnson, Pittsburgh	36 36
Total Blocks (232 ranked)	Keve Aluma Justyn Mutts	79 232	5 15	11 7	Ike Obiagu, Seton Hall	35	Manny Bates, NC State	24
Total Field Goal Attempts (246 ranked)	Keve Aluma	191	6	92	Ayo Dosunmu, Illinois	170	Caleb Love, North Carolina	111
Total Field Goals Made (230 ranked)	Keve Aluma	90	2	50	Luka Garza, Iowa	102	Moses Wright, Georgia Tech	53
Total Minutes (250 ranked)	Tyrece Radford	144	5	280:31	Riley Grigsby, Seattle U	390:56	Prentiss Hubb, Notre Dame	301:18
Total Points (250 ranked)	Keve Aluma	80	2	144	Luka Garza, Iowa	277	Moses Wright, Georgia Tech	145
Total Rebounds (242 ranked)	Keve Aluma	126	7	60	Malachi Smith, Chattanooga	111	Justin Champagnie, Pittsburgh	74
	Justyn Mutts	216	11	53				
	Tyrece Radford	216	11	53				
Total Steals (235 ranked)					Jacob Gilyard, Richmond	35	Jose Alvarado, Georgia Tech Kadary Richmond, Syracuse	18 18
Triple Doubles (1 ranked)					Dalano Banton, Nebraska Teyvion Kirk, UIC Chandler Vaudrin, Winthrop	1 1 1		



LAST FOUR BOX SCORES



Official Basketball Box Score - Final **Miami at Virginia Tech** 12/29/20 Cassell Colseum, Blacksburg, VA 2020-21 Men's Basketball

Miam	i - 78	R	ecord: 4	-3 (0-2)														
NO.	Name	Min	FG M-A	3P M-A	FT M-A			inds TOT		uls FD	ΤP	AS	то	ST	Blo	cks BA	+/-	1 st
1	Anthony Walker I	12:18	1-3	0-1	0-0	0	0	0	2	0	2	2	3	0	0	0	12	
3	Nysier Brooks 0	20:38	5-5	0-0	0-0	2	4	6	2	1	10	1	2	0	1	0	3	
2	Isaiah Wong C	35:12	4-11	3-9	5-6	1	4	5	4	6	16	3	2	1	0	0	-4	2 ^{nc}
4	Elijah Olaniyi (34:06	4-8	1-4	2-2	0	3	3	1	2	11	2	1	0	0	1	-9	
5	Harlond Beverly 0	30:20	6-13	2-4	0-0	1	8	9	3	0	14	6	5	2	0	1	-8	
22	Deng Gak	14:45	4-4	0-0	0-0	0	3	3	2	0	8	0	0	1	1	0	-5	GN
33	Matt Cross	25:46	6-8	4-6	0-0	0	2	2	2	1	16	1	4	2	0	0	8	
13	Earl Timberlake	25:29	0-4	0-1	1-2	0	4	4	3	1	1	5	2	1	0	2	-7	ш
15	Willie Herenton	01:26	0-0	0-0	0-0	0	0	0	0	0	0	0	0	0	0	0	0	
Tear	n					1	1	2			0		0					
Tota	nls		30-56	10-25	8-10	5	29	34	19	11	78	20	19	7	2	4	-2	

Shoot	ting By Pe	eriod
1st FG%	14-27	51.9%
3PT%	2-9	22.2%
FT%	3-4	75%
2nd FG%	16-29	55.2%
3PT%	8-16	50.0%
FT%	5-6	83.3%
GM FG%		53.6%
3PT%	10-25	40.0%
FT%	8-10	80.0%

уг		_			20	_	-	_	of -	_	_	_	_	_	_	_	-1	
/irair	nia Tech - 80		Re	cord: 8	-1 (2-0)								Т	echr	ical	Fou	ls: N	ON
Tota	ls			30-56	10-25	8-10	5	29	34	19	11	78	20	19	7	2	4	-2
Tear	n						1	1	2			0		0				
15	Willie Herenton		01:26	0-0	0-0	0-0	0	0	0	0	0	0	0	0	0	0	0	0
13	Earl Timberlake		25:29	0-4	0-1	1-2	0	4	4	3	1	1	5	2	1	0	2	-7
33	Matt Cross		25:46	6-8	4-6	0-0	0	2	2	2	1	16	1	4	2	0	0	8
22	Deng Gak		14:45	4-4	0-0	0-0	0	3	3	2	0	8	0	0	1	1	0	-5
5	Harlond Beverly	G	30:20	6-13	2-4	0-0	1	8	9	3	0	14	6	5	2	0	1	-8
4	Elijah Olaniyi	G	34:06	4-8	1-4	2-2	0	3	3	1	2	11	2	1	0	0	1	-6
2	Isaiah Wong	G	35:12	4-11	3-9	5-6	1	4	5	4	6	16	3	2	1	0	0	-4
3	Nysier Brooks	С	20:38	5-5	0-0	0-0	2	4	6	2	1	10	1	2	0	1	0	3
1	Anthony Walker	F	12:18	1-3	0-1	0-0	0	0	0	2	0	2	2	3	0	0	0	12

											- 1	echr	ııcal	Fou	IS: N	ONE			
	Re	cord: 8	-1 (2-0)															
		FG	3P	FT	Re	bou	ınds	Fo	uls	ŦD	40	то	от	Blo	cks	+1	Shootii	ng By Pe	riod
	Min	M-A	M-A	M-A	OR	DR	TOT	PF	FD	11-	Α3	10	31	BS	BA	+/-	1st FG%	16-38	42.1%
F	31:18	9-16	1-4	7-10	3	3	6	2	7	26	4	1	1	3	0	2	3PT%	5-16	31.3%
F	34:40	5-11	3-5	2-5	3	6	9	2	4	15	2	3	3	0	1	8	FT%	5-8	62.5%
G	26:11	1-3	1-2	1-3	0	1	1	3	2	4	2	3	2	0	0	-3	2 nd FG%	13-24	54.2%
G	24:36	2-7	1-2	2-2	1	0	1	1	1	7	1	2	2	0	0	-8	3PT%	4-7	57.1%
G	34:00	6-9	0-1	1-1	1	8	9	2	1	13	1	0	1	0	0	7			61.5%
	08:42	0-0	0-0	0-0	0	1	1	1	0	0	0	1	0	0	0	0			46.8%
	17:19	1-4	1-2	0-0	0	0	0	0	2	3	1	1	2	0	1	3			39.1%
	15:04	5-10	2-7	0-0	0	0	0	0	2	12	2	0	1	0	0	8			61.9%
	02:10	0-0	0-0	0-0	0	0	0	0	0	0	1	0	0	0	0	-2	Dead	3all Rebo	unds: 4, 1
	06:00	0-2	0-0	0-0	0	0	0	0	0	0	0	0	0	1	0	-5			
			•		0	1	1			0		0							
		29-62	9-23	13-21	8	20	28	11	19	80	14	11	12	4	2	2			
					•						Т	echr	ical	Fou	ls: N	ONE			
	F G	Min F 31:18 F 34:40 G 26:11 G 24:36 G 34:00 08:42 17:19 15:04 02:10	Min FG MAA F 31:18 9-16 F 34:40 5-11 G 26:11 1-3 G 24:36 2-7 G 34:00 6-9 08:42 0-0 17:19 1-4 15:04 5-10 02:10 0-0 06:00 0-2	FG 3 2	Mile MA MA MA MA MA MA MA M	F 31:18 9-15 7-16	Fig. 3 Fig. 2 Fig. 3 F	FG 3P FT Rebounds F 3118 9.16 14.7-10 3 3 3 6 F 3440 5-11 3-5 2-5 3 6 F8 T0 T0 G 2638 2-7 1-2 2-2 1 0 1 G 3400 6-7 0-0 1 1 1 8 9 0842 0-0 0-0 0-0 0 1 1 1579 14-12 0-0 0-0 0 0 0 0500 0-2 0-0 0-0 0 0 0 0500 0-2 0-0 0-0 0 0 0 0500 0-2 0-0 0-0 0 0 0 0500 0-2 0-0 0-0 0 0 0 0500 0-2 0-0 0-0 0 0 0 0500 0-2 0-0 0-0 0 0 0 0500 0-2 0-0 0-0 0 0 0 0500 0-2 0-0 0-0 0 0 0 0500 0-2 0-0 0-0 0 0 0 0500 0-0 0-0 0-0 0 0 0500 0-0 0-0 0-0 0 0 0500 0-0 0-0 0-0 0 0 0500 0-0 0-0 0-0 0 0 0500 0-0 0-0 0-0 0 0 0500 0-0 0-0 0-0 0 0 0500 0-0 0-0 0-0 0 0 0500 0-0 0-0 0-0 0 0500 0-0 0-0 0-0 0-0 0 0500 0-0 0-0 0-0 0-0 0 0500 0-0 0-0 0-0 0-0 0 0500 0-0 0-0 0-0 0-0 0 0500 0-0 0-0 0-0 0-0 0 0500 0-0 0-0 0-0 0-0 0 0500 0-0 0-0 0-0 0-0 0-0 0 0500 0-0 0-0 0-0 0-0 0-0 0 0500 0-0 0-0 0-0 0-0 0-0 0 0500 0-0 0-0 0-0 0-0 0-0 0 0500 0-0 0-0 0-0 0-0 0-0 0-0 0 0500 0-0 0-0 0-0 0-0 0-0 0-0 0 0500 0-0 0-0 0-0 0-0 0-0 0-0 0-0 0 0500 0-0 0-0 0-0 0-0 0-0 0-0 0-0 0 0500 0-0 0-0 0-0 0-0 0-0 0-0 0-0 0 0500 0-0 0-0 0-0 0-0 0-0 0-0 0-0 0-0 0 0500 0-0 0-0 0-0 0-0 0-0 0-0 0-0 0-0 0 0500 0-0 0-0 0-0 0-0 0-0 0-0 0-0 0-0 0-0	Nin	FG SP T Rebounds Fouls	Fig. Fig.	No. No.	No. No.	New Control 1 1 2 2 2 3 3 4 2 4 4 5 4 2 4 4 5 4 4 4 4 4 4 4	No. No.	No. No.	Fig. Fig.	No. No.	Record: 5-1 (2-0) Min MA MA MA MA MA OR TOT FF RD TO RD ST Bickes 4/2 ST ST ST ST ST ST ST S

	Canes	Hokies
Biggest lead	4 (1 st 17:52)	17 (2 nd 16:05)
Best Scoring Run	8 (2 nd 5:44)	12 (1 st 1:15)
Lead Changes		5
Times Tied		3
Time with Lead	06:41	30:54

oints from	Canes	Hokies	Period by	Per	iod S	coring
urnovers	19	10		1st	2nd	TOT
aint	38	32				
econd Chance	5	11	Canes	33	45	78
ast Breaks	8	15	Hokies	42	38	80
ench	25	15	nokies	42	30	00



Official Basketball Box Score - Final **Longwood at Virginia Tech** 12/21/20 Cassell Coliseum, Blacksburg, VA 2020-21 Men's Basketball

Long	wood - 58		Re	cord: 1-	7													
NO.	Name		Min	FG M-A	3P M-A	FT M-A		bou DR	Inds TOT		uls FD	ΤP	AS	то	ST	Blo BS	cks BA	+/-
1	Christian Wilson	F	25:02	2-4	0-1	0-0	1	4	5	2	1	4	1	2	0	0	0	-23
4	Zac Watson	F	19:44	4-6	0-0	0-0	1	2	3	2	0	8	0	2	0	0	0	-17
35	Jesper Granlund	F	30:22	4-5	0-1	0-0	0	4	4	0	2	8	1	1	0	0	0	-17
11	Justin Hill	G	23:01	2-6	2-3	0-0	0	2	2	1	0	6	3	2	0	0	0	-15
55	Juan Munoz	G	29:40	3-10	1-6	0-0	0	2	2	3	2	7	3	4	2	0	1	-19
3	DeShaun Wade		27:32	2-9	1-4	2-2	0	3	3	2	1	7	1	0	0	1	1	-12
0	Leslie Nkereuwem		18:48	4-6	0-0	2-4	2	1	3	5	2	10	0	2	0	0	0	-9
13	Heru Bligen		19:58	3-6	0-1	2-3	0	1	1	1	3	8	2	1	0	1	2	-19
2	Nate Lliteras		02:23	0-2	0-1	0-0	0	0	0	0	0	0	0	0	0	0	0	1
5	Bennett Mohn		01:28	0-0	0-0	0-0	0	0	0	0	0	0	0	0	0	0	0	0
14	Abraham Deng		01:28	0-1	0-0	0-0	1	0	1	0	0	0	0	0	0	0	0	0
24	Cameron O'Connor		00:34	0-0	0-0	0-0	1	0	1	0	0	0	0	0	0	0	0	0
Tear	n						2	4	6			0		1				
Tota	ls			24-55	4-17	6-9	8	23	31	16	11	58	11	15	2	2	4	-26
														Tech	nica	l Foi	ile. V	JONE

1 st FG% 3PT% FT%	3-10	46.4%
		30.0%
FT%		
	1-2	50%
2 nd FG%	11-27	40.7%
3PT%	1-7	14.3%
FT%	5-7	71.4%
GM FG%	24-55	43.6%
3PT%	4-17	23.5%
FT%	6-9	66.7%
Dead E	Ball Rebo	unds: 1,

													CHILI	ıcaı	roui	15. 14	J
ginia Tech - 84		Re	cord: 7	'4													
			FG	3P	FT				uls	Ŧ	46	Τ0	CT.	Blo	cks	٦.	
O. Name		Min	M-A	M-A	M-A	OR	DR	TOT	PF	FD	IP	AS	10	31	BS	BA	ľ
2 Keve Aluma	F	24:23	5-8	0-1	4-7	1	3	4	2	4	14	1	2	2	3	1	1
5 Justvn Mutts	F	23:19	2-3	0-1	0-0	2	3	5	1	0	4	1	2	0	0	0	11

Virginia Tech - 84

NO. Name
22 Keve Aluma
25 Justyn Mutts
3 Wabissa Bede
4 Nahiem Alleyne
23 Tyrece Radford
0 Hunter Cattoor
15 Jalen Cone
5 David N Guessan
1 Joe Bamisile
1 Joe Bamisile
1 Joe Bamisile
13 Darius Naddox
10 Grant Yates
11 Gill Williamson
Team
Totals 2 3 5 1 0 0 0 0 1 2 4 4 8 0 2 0 3 3 1 1 0 1 1 0 0 1 6 7 2 2 2 1 3 2 2 1 1 0 1 1 0 0 1 1 0 0 1 1 0 0 1 1 0 0 1 1 0 0 1 1 0 0 1 1 0 0 1 1 0 0 F 23:19 2-3
G 23:29 2-6
G 19:56 2-6
G 27:11 4-7
23:34 3-7
20:16 6-15
17:16 2-2
08:27 1-2
05:17 4-6
03:56 0-1
01:28 0-0
01:28 0-0 1-4 1-4 0-1 1-5 6-15 0-0 0-0 1-1 0-0 0-0 0-0 0-0 2-2 1-2 1-1 0-0 1-4 1-1 2-2 0-0 0-0

' -	Shooti	ng By Pe	riod
-	1st FG%	12-31	38.7%
ı	3PT%	4-18	22.2%
ı	FT%	6-9	66.7%
1	2 nd FG%	19-32	59.4%
ı	3PT%	6-14	42.9%
1	FT%	6-10	60%
1	GM FG%	31-63	49.2%
ı	3PT%	10-32	31.3%
1	FT%	12-19	63.2%
	Dood	Dall Dahr	unde: 2 (

	Lngwd	Hokies	Poir
Biggest lead	2 (1 st 19:42)	28 (2 nd 2:23)	Turi
Best Scoring Run	8 (2 nd 13:05)	14 (1 st 12:44)	Pair
Lead Changes		5	Sec
Times Tied		3	Fast
Time with Lead	02:26	36:12	Ben

nts from	Lngwd	Hokies	ľ	Period by	/Per	iod S	coring
novers	0	15			1st	2nd	TOT
nt	32	40					
ond Chance	1	21		Lngwd	30	28	58
t Breaks	3	13		Hokies	24	50	84
nch	25	45		nokies	34	50	04



Coppin State - 57

Official Basketball Box Score - Final Coppin State at Virginia Tech 12/19/20 Cassell Collesum, Blackeburg, Va. 2020-21 Men's Basketball

Game Time: 5:30 PM Game Duration: 2:04 Attendance: 250

Officials: Anthony Franklin, Mark Schnur, Jeff Pon

			FG	3P	FT	Re	bou	ınds	Fo	uls	тв	۸C	то	ет	Blo	cks	+/-	Shooti	ng By Pe	riod
NO.	Name	Min	M-A	M-A	M-A	OR	DR	TOT	PF	FD	11	~3	10	31	BS	BA	+/-	1st FG%	8-21	38.1%
10	Koby Thomas F	30:59	2-8	0-2	0-0	2	5	7	5	1	4	1	4	4	0	0	-34	3PT%	4-12	33.3%
14	Domantas Sakickas F	11:56	1-2	0-0	0-0	1	1	2	3	1	2	0	1	0	0	0	-12	FT%	2-7	28.6%
22	Kenan Sarvan F	22:47	2-6	1-4	0-0	2	4	6	2	0	5	1	5	0	0	1	-13	2 nd FG%	12-34	35.3%
3	Anthony Tarke G	30:22	7-15	1-4	4-9	2	0	2	2	8	19	2	2	4	1	1	-37	3PT%	1-14	7.1%
4	Nendah Tarke G	25:25	2-3	1-2	2-7	0	1	1	0	4	7	2	0	0	0	0	-26	FT%	10-20	50%
12	Kyle Cardaci	29:37	1-7	1-7	1-2	0	4	4	1	3	4	1	0	2	0	0	-27	GM FG%	20-55	36.4%
0	Dwaine Jones	14:38	1-2	0-0	0-0	0	0	0	0	0	2	1	0	0	0	1	-12	3PT%	5-26	19.2%
25	Isaiah Gross	14:15	3-6	1-4	5-6	1	2	3	2	3	12	0	1	0	0	0	-11	FT%	12-27	44.4%
24	Kaelon Harkema	20:01	1-6	0-3	0-3	0	0	0	5	3	2	2	3	1	0	2	-28	Dead	Ball Rebo	unds: 8, 0
Tear	n	•		•		3	1	4			0		2							
Tota	ils		20-55	5-26	12-27	11	18	29	22	23	57	10	18	11	1	5	-40			

			,		-					4				
20-55	5-26	12-27	11	18	29	22	23	57	10	18	11	1	5	-40
Tecl	hnical	Fouls	Co	ach 2	2 nd 20	0:00	Ber	nch 2	2nd 1	5:53	Tho	mas	2 nd	14:12

/irgii	nia Tech - 97		R	ecord: 6														
				FG	3P	FT	Re	bou	ınds	Fo	uls	тв	46	то	ет	Blo	cks	l٠
NO.	Name		Min	M-A	M-A	M-A	OR	DR	TOT	PF	FD	11	~	10	31	BS	BA	ľ
22	Keve Aluma	F	26:49	4-10	2-2	2-2	4	3	7	1	4	12	2	4	1	0	0	:
25	Justyn Mutts	F	24:48	2-4	1-3	4-4	1	5	6	1	5	9	0	4	0	3	0	l
3	Wabissa Bede	G	19:20	1-3	0-2	0-0	0	4	4	1	1	2	5	4	1	0	0	l
4	Nahiem Alleyne	G	27:03	6-11	5-9	1-2	0	4	4	1	0	18	2	2	1	0	0	l
23	Tyrece Radford	G	15:13	1-1	1-1	2-4	2	2	4	3	1	5	1	0	0	0	0	l
0	Hunter Cattoor		18:51	3-4	2-3	3-4	0	1	1	4	3	11	5	0	1	0	0	ı
15	Jalen Cone		22:20	6-12	5-11	1-1	0	1	1	2	1	18	4	0	0	0	0	I
5	David N'Guessan		18:06	1-3	0-0	2-5	1	5	6	5	3	4	0	3	1	0	1	ı
35	Cordell Pemsl		03:52	0-0	0-0	0-0	0	1	1	0	0	0	0	0	0	0	0	l
13	Darius Maddox		09:22	3-4	3-3	0-0	1	0	1	2	0	9	1	1	0	0	0	l
1	Joe Bamisile		09:24	3-4	1-2	2-2	1	2	3	2	1	9	0	0	0	1	0	l
10	Grant Yates		02:26	0-1	0-1	0-0	0	0	0	0	0	0	0	0	0	0	0	l
11	Gill Williamson		02:26	0-1	0-0	0-0	0	1	1	1	0	0	0	0	0	1	0	l
Tear	m						2	2	4			0		0				Ī
Tota	als			30-58	20-37	17-24	12	31	43	23	19	97	20	18	5	5	1	Ī

Record: 1-6

Shooti	ng By Pe	riod
1st FG%	13-30	43.3%
3PT%	8-19	42.1%
FT%	5-9	55.6%
2 nd FG%	17-28	60.7%
3PT%	12-18	66.7%
FT%	12-15	80%
GM FG%	30-58	51.7%
3PT%	20-37	54.1%
FT%	17-24	70.8%

0.0	3011 00
NO.	Name
1	Jonathan Baehre
	NO .

VT | <u>ACC</u>

Official Basketball Box Score - Final Clemson at Virginia Tech 12/15/20 Cassell Colseum Blacksburg, Va. 2020-21 Men's Basketball

Game Time: 6:30 PM Game Duration: 2:07 Attendance: 250

Officials: Bert Smith, Tony Henderson, Clarence Armstrong

Clem	son - 60																	
NO	Name		Min	FG M-A	3P M-A	FT M-A			ınds TOT		uls FD	ΤP	AS	то	ST	Blo	cks BA	+/-
ď.							Ċ.				ID	_	_			ш		
1	Jonathan Baehre	F	23:18	2-6	1-2	2-2	0	3	3	2	1	7	0	0	3	2	2	0
25	Aamir Simms	F	30:59	4-6	1-1	6-6	1	2	3	4	5	15	1	2	2	2	0	15
0	Clyde Trapp	G	23:30	3-7	2-3	1-2	0	3	3	4	1	9	1	1	0	1	1	-3
2	Al-Amir Dawes	G	37:01	6-14	5-11	1-2	0	4	4	1	3	18	3	5	1	1	1	-5
4	Nick Honor	G	23:59	1-6	1-3	0-0	1	1	2	2	0	3	4	3	0	0	0	-12
24	PJ Hall		09:14	1-4	0-2	0-0	0	1	1	3	1	2	0	0	0	0	0	-17
10	Olivier-Maxence Prosper		09:21	0-1	0-1	0-0	0	1	1	1	0	0	0	0	0	0	0	-9
3	Chase Hunter		15:54	2-5	0-1	0-0	1	2	3	2	2	4	1	2	0	0	0	4
15	John Newman III		19:12	0-1	0-1	2-2	0	3	3	2	3	2	0	0	1	0	0	-5
12	Alex Hemenway		07:32	0-0	0-0	0-0	0	0	0	3	0	0	0	0	0	0	0	2
Tear	n						1	1	2			0		0				
Tota	ıls			19-50	10-25	12-14	4	21	25	24	16	60	10	13	7	6	4	-6
	Technical Fouls: NONE																	

	Shootii	ng By P	eriod
1 st	G%	9-27	33.3%
	BPT%	4-10	40.0%
	-Т%	5-6	83.3%
2 nd l	G%	10-23	43.5%
	BPT%	6-15	40.0%
- 1	-T%	7-8	87.5%
GMI	G%	19-50	38.0%
	BPT%	10-25	40.0%
	-T%	12-14	85.7%
	Dead	Ball Rebo	ounds: 3, 2

Virgi	nia Tech - 66		R	cord: 5	-1 (1-0)												
				FG	3P	FT	Re	bοι	ınds	Fo	uls	ΤP	40	то	СТ	Blo	cks	+/-
NO.	Name		Min	M-A	M-A	M-A	OR	DR	TOT	PF	FD	IP	AS	10	31	BS	BA	+/-
22	Keve Aluma	F	25:34	2-4	0-2	9-12	0	4	4	3	8	13	2	2	0	0	0	15
25	Justyn Mutts	F	24:48	1-6	0-3	2-2	2	0	2	3	1	4	3	4	1	2	1	-2
3	Wabissa Bede	G	32:34	2-5	0-1	1-2	0	2	2	1	1	5	1	1	0	0	0	11
4	Nahiem Alleyne	G	29:20	4-7	3-5	2-2	0	4	4	2	4	13	2	1	0	0	0	10
23	Tyrece Radford	G	36:05	5-11	0-0	5-6	0	2	2	2	4	15	1	2	1	2	3	3
35	Cordell Pemsl		14:18	1-3	0-0	3-3	0	5	5	2	2	5	0	2	0	0	2	-9
0	Hunter Cattoor		19:54	3-5	2-4	3-4	0	6	6	2	4	11	0	0	0	0	0	8
15	Jalen Cone		12:23	0-2	0-1	0-0	0	1	1	1	0	0	0	1	0	0	0	-11
5	David N'Guessan		05:04	0-1	0-0	0-0	2	1	3	1	0	0	0	1	0	0	0	5
Tear	n		•	•	•	•	3	1	4			0		2				
Tota	als			18-44	5-16	25-31	7	26	33	17	24	66	9	16	2	4	6	6
																_	e	t

Shooting By Period								
1st FG%	10-24	41.7%						
3PT%	4-8	50.0%						
FT%	8-11	72.7%						
2 nd FG%	8-20	40.0%						
3PT%	1-8	12.5%						
FT%	17-20	85%						
GM FG%	18-44	40.9%						
3PT%	5-16	31.3%						
FT%	25-31	80.6%						
Dead Ball Rebounds: 2, 0								

66	თ	16	2	4	6	6

	Tigers	Hokies
Biggest lead	1 (1st 2:37)	16 (2 nd 12:36)
Best Scoring Run	9 (2 nd 2:00)	11 (2 nd 12:36)
Lead Changes		2
Times Tied		4
Time with Lead	00:22	35:01

Tigers	Hokies		Pe
9	17		
14	24		
9 5	8		1
9	12		
8	16		н
	9	9 17 14 24 8 5 8 9 12	14 24 B 5 8 9 12

icai rouis: Pemsi 1 2.4										
eriod by Period Scoring										
	1st	2nd	TOT							
igers	27	33	60							
lokies	32	34	66							

	Eagles	Hokies					
Biggest lead	1 (1 st 16:28)	49 (2 nd 2:14)					
Best Scoring Run	9 (2 nd 0:27)	9 (1 st 4:44)					
ead Changes		4					
imes Tied	3						
ime with Lead	03:06	34:59					

Points from	Eagles	Hokies
Turnovers	12	30
Paint	28	20
Second Chance	12	10
Fast Breaks	11	15
Rench	20	51

Technical Fouls: NONE										
Period by Period Scoring										
	1st	2nd	TOT							
Eagles	22	35	57							
Hokies	39	58	97							

COMBINED SEASON STATS

Game Records

Record	Overall	Home	Away	Neutral
ALL GAMES	8-1	6-1	0-0	2-0
CONFERENCE	2-0	2-0	0-0	0-0
NON-CONFERENCE	6-1	4-1	0-0	2-0

Score by Periods

Team	1st	2nd	ОТ	ТОТ
Virginia Tech	302	361	17	680
Opponents	260	309	9	578

Team Box Score

N ₀	Dinyon				Tota	ı	3-Poi	int	F-Thr	ow		Rebounds										
NO.	Player	GP-GS	MIN	AVG	FG-FGA	FG%	3FG-FGA	3FG%	FT-FTA	FT%	OFF	DEF	TOT	AVG	PF	DQ	Α	то	BLK	STL	PTS	AVG
22	ALUMA, Keve	9-9	248:02	27.6	50-92	.543	9-23	.391	35-54	.648	22	38	60	6.7	19	0	13	22	11	7	144	16.0
4	ALLEYNE, Nahiem	9-8	235:03	26.1	32-76	.421	18-44	.409	18-21	.857	1	14	15	1.7	14	0	10	8	0	5	100	11.1
23	RADFORD, Tyrece	9-9	280:31	31.2	36-71	.507	4-15	.267	21-28	.750	15	38	53	5.9	14	0	20	10	5	5	97	10.8
15	CONE, Jalen	6-0	103:34	17.3	22-55	.400	17-46	.370	1-1	1.000	1	5	6	1.0	4	0	8	2	0	1	62	10.3
2	DIARRA, Cartier	4-0	78:18	19.6	10-23	.435	1-8	.125	9-13	.692	4	6	10	2.5	10	1	9	9	1	0	30	7.5
0	CATTOOR, Hunter	9-2	157:29	17.5	19-39	.487	13-28	.464	15-19	.789	0	17	17	1.9	11	0	11	5	0	6	66	7.3
25	MUTTS, Justyn	9-8	235:37	26.2	20-45	.444	6-19	.316	13-19	.684	15	38	53	5.9	24	1	19	24	7	6	59	6.6
3	BEDE, Wabissa	9-9	229:04	25.5	19-49	.388	7-22	.318	6-9	.667	1	17	18	2.0	18	1	28	15	2	8	51	5.7
1	BAMISILE, Joe	7-0	50:02	7.1	8-23	.348	2-9	.222	6-7	.857	5	8	13	1.9	2	0	0	3	1	0	24	3.4
35	PEMSL, Cordell	9-0	98:52	11.0	8-15	.533	0-0	.000	7-11	.636	5	21	26	2.9	11	0	2	5	0	0	23	2.6
5	N'GUESSAN, David	8-0	76:30	9.6	5-11	.455	0-1	.000	5-13	.385	9	17	26	3.3	12	1	2	5	1	3	15	1.9
13	MADDOX, Darius	5-0	24:09	4.8	3-7	.429	3-3	1.000	0-0	.000	2	0	2	0.4	3	0	2	1	1	0	9	1.8
11	WILLIAMSON, Gill	2-0	03:54	2.0	0-1	.000	0-0	.000	0-0	.000	1	1	2	1.0	1	0	0	0	1	0	0	0.0
10	YATES, Grant	2-0	03:54	2.0	0-1	.000	0-1	.000	0-0	.000	0	1	1	0.5	0	0	0	0	0	0	0	0.0
Tea	ım										14	12	26					4				
Tot	tal	9	1825		232-508	.457	80-219	.365	136-195	.697	95	233	328	36.4	143	4	124	113	30	41	680	75.6
Op	ponents	9	1825		211-500	.422	66-192	.344	90-138	.652	69	205	274	30.4	173	6	101	115	27	50	578	64.2

Team Statistics

	HOKIES	OPP
Scoring	680	578
Points per game	75.6	64.2
Scoring margin	+11.3	-
Field goals-att	232-508	211-500
Field goal pct	.457	.422
3 point fg-att	80-219	66-192
3-point FG pct	.365	.344
3-pt FG made per game	8.9	7.3
Free throws-att	136-195	90-138
Free throw pct	.697	.652
F-Throws made per game	15.1	10.0
Rebounds	328	274
Rebounds per game	36.4	30.4
Rebounding margin	+6.0	-
Assists	124	101
Assists per game	13.8	11.2
Turnovers	113	115
Turnovers per game	12.6	12.8
Turnover margin	+0.2	-
Assist/turnover ratio	1.1	0.9
Steals	41	50
Steals per game	4.6	5.6
Blocks	30	27
Blocks per game	3.3	3.0
Winning streak	4	-
Home win streak	4	-
Attendance	1750	0
Home games-Avg/Game	7-250	0-0
Neutral site-Avg/Game	-	2-0

Team Results

Date	Opponent		Score	Att.
11/25/2020	Radford	w	77-62	250
11/28/2020	vs Villanova	Wot	81-73	0
11/29/2020	vs South Fla.	w	76-58	0
12/03/2020	VMI	W	64-57	250
12/08/2020	Penn St.	L	55-75	250
12/15/2020	Clemson	W	66-60	250
12/19/2020	Coppin St.	w	97-57	250
12/21/2020	Longwood	w	84-58	250
12/29/2020	Miami (FL)	w	80-78	250

CONFERENCE SEASON STATS

Game Records

Record	Overall	Home	Away	Neutral
ALL GAMES	2-0	2-0	0-0	0-0
CONFERENCE	2-0	2-0	0-0	0-0
NON-CONFERENCE	0-0	0-0	0-0	0-0

Score by Periods

Team	1st	2nd	ОТ	ТОТ
Virginia Tech	74	72	0	146
Opponents	60	78	0	138

Team Box Score

Na	Blaver				Tota	al	3-Po	int	F-Th	row	ı	Rebounds										
NO.	Player	GP-GS	MIN	AVG	FG-FGA	FG%	3FG-FGA	3FG%	FT-FTA	FT%	OFF	DEF	тот	AVG	PF	DQ	Α	то	BLK	STL	PTS	AVG
22	ALUMA, Keve	2-2	56:52	28.4	11-20	.550	1-6	.167	16-22	.727	3	7	10	5.0	5	0	6	3	3	1	39	19.5
23	RADFORD, Tyrece	2-2	70:05	35.0	11-20	.550	0-1	.000	6-7	.857	1	10	11	5.5	4	0	2	2	2	2	28	14.0
4	ALLEYNE, Nahiem	2-2	53:56	27.0	6-14	.429	4-7	.571	4-4	1.000	1	4	5	2.5	3	0	3	3	0	2	20	10.0
25	MUTTS, Justyn	2-2	59:28	29.7	6-17	.353	3-8	.375	4-7	.571	5	6	11	5.5	5	0	5	7	2	4	19	9.5
0	CATTOOR, Hunter	2-0	37:13	18.6	4-9	.444	3-6	.500	3-4	.750	0	6	6	3.0	2	0	1	1	0	2	14	7.0
15	CONE, Jalen	2-0	27:27	13.7	5-12	.417	2-8	.250	0-0	.000	0	1	1	0.5	1	0	2	1	0	1	12	6.0
3	BEDE, Wabissa	2-2	58:45	29.4	3-8	.375	1-3	.333	2-5	.400	0	3	3	1.5	4	0	3	4	0	2	9	4.5
35	PEMSL, Cordell	2-0	23:00	11.5	1-3	.333	0-0	.000	3-3	1.000	0	6	6	3.0	3	0	0	3	0	0	5	2.5
5	N'GUESSAN, David	2-0	07:14	3.6	0-1	.000	0-0	.000	0-0	.000	2	1	3	1.5	1	0	1	1	0	0	0	0.0
13	MADDOX, Darius	1-0	06:00	6.0	0-2	.000	0-0	.000	0-0	.000	0	0	0	0.0	0	0	0	0	1	0	0	0.0
Tea	m										3	2	5					2				
Tot	al	2	400		47-106	.443	14-39	.359	38-52	.731	15	46	61	30.5	28	0	23	27	8	14	146	73.0
Ор	ponents	2	400		49-106	.462	20-50	.400	20-24	.833	9	50	59	29.5	43	0	30	32	8	14	138	69.0

Team Statistics

	HOKIES	OPF
Scoring	146	138
Points per game	73.0	69.0
Scoring margin	+4.0	-
Field goals-att	47-106	49-106
Field goal pct	.443	.462
3 point fg-att	14-39	20-50
3-point FG pct	.359	.400
3-pt FG made per game	7.0	10.0
Free throws-att	38-52	20-24
Free throw pct	.731	.833
F-Throws made per game	19.0	10.0
Rebounds	61	59
Rebounds per game	30.5	29.5
Rebounding margin	+1.0	-
Assists	23	30
Assists per game	11.5	15.0
Turnovers	27	32
Turnovers per game	13.5	16.0
Turnover margin	+2.5	-
Assist/turnover ratio	0.9	0.9
Steals	14	14
Steals per game	7.0	7.0
Blocks	8	8
Blocks per game	4.0	4.0
Winning streak	2	-
Home win streak	2	-
Attendance	500	0
Home games-Avg/Game	2-250	0-0
Neutral site-Avg/Game	-	0-0

Team Results

Date	Opponent		Score	Att.
12/15/2020	Clemson	W	66-60	250
12/29/2020	Miami (FL)	w	80-78	250



G | 6-3 | 200 | So. Orlando, Fla. (cuh-TOUR)



Hunter CATTOOR Joseph "Joe" BAMISILE G | 6-4 | 195 | Fr. Chesterfield, Va. (BAM-uh-sill)



Cartier DIARRA G | 6-4 | 185 | Gr. Florence, S.C. (Car-tee-YAIRE JOTT-ah)



Wabissa BEDE G | 6-0 | 195 | Gr. North Andover, Mass. (wa-BEE-sah BEE-dee)



Nahiem ALLEYNE G | 6-4 | 195 | So. Buford, Ga. (na-HEEM ah-LEAN)



David N'GUESSAN F | 6-9 | 205 | Fr. De Lier, Netherlands (Guh-SAHN)



Grant YATES F | 6-8 | 1205 | r-So. Gainesville, Va.



Gill WILLIAMSON F | 6-8 | 195 | Fr. Richmond, Va.



Darius MADDOX G | 6-5 | 185 | Fr. Bowie, Md.



Jalen CONE G | 5-10 | 165 | So. Walkertown, N.C.



John OJIAKO F | 6-10 | 245 | So. Lagos, Nigera (OH-gee-ah-co)



Keve ALUMA F | 6-9 | 235 | r-Jr. Berlin, Md. (Kev-aye)



Tyrece RADFORD G | 6-2 | 200 | r-So. Baton Rouge, La. (TIE-reese)



Justyn MUTTS F | 6-7 | 230 | r-Jr. Millville, N.J.



Cordell PEMSL F | 6-9 | 250 | Gr. Dubuque, Iowa



Mike YOUNG Emory & Henry, 1986 Second season



Chester FRAZIER Head Coach Associate Head Coach Illinois, 2009 Second season



Christian WEBSTER Assistant Coach Harvard, 2013 Fifth season



Kevin GILTNER **Assistant Coach** Wofford, 2012 Second season