

/IRGINIA TECH

2023-24 MEN'S BASKETBALI

13 NCAA APPEARANCES / 14 NIT APPEARANCES (2 CHAMPIONSHIPS) / 19 ALL-ACC SELECTIONS / 10 ALL-AMERICANS / 20 NBA DRAFT PICKS

LOUISVILLE CARDINALS

8-21, 3-15 ACC

GAME

THE MATCHUP

VIRGINIA TECH HOKIES

16-13. 8-10 ACC

Head Coach: Mike Young (Emory & Henry, 1986) Record at Virginia Tech: 89-64 (5th Season) Career Record: 388-308 (22nd Season)

Head Coach: Kenny Payne (Louisville, 2003) Record at Louisville: 12-49 (2nd Season)

Career Record: Same vs. Virginia Tech: 0-2

GAME 30 | VIRGINIA TECH at LOUISVILLE - MARCH 5, 2024 | 7PM | ESPNU | LOUISVILLE, KY. | KFC YUM! CENTER (22,090)



@HokiesMBB

vs. Louisville: 3-2 (3-2 at VT)

BROADCAST INFORMATION

AT

TV | ESPNU Mike Monaco, PxP Randolph Childress, Analyst

Zach Mackey, PxP Mike Burnop, Analyst



VIDEO STREAM

ESPN.com and ESPN app

LIVE STATS

stats.hokiesports.com @LouisvilleMBB

PROJECTED STARTERS

Vi	rgini	ia Tech	Ht.	Wt.	Yr.	Hometown	PPG	RPG	Other
G	3	Sean Pedulla	6-1	195	Jr.	Edmond, Okla.	15.7	4.3	3rd in ACC with 4.5 apg
G	0	Hunter Cattoor	6-3	200	Gr.	Orlando, Fla.	14.1	2.7	325 career 3FG (VT record)
G	2	MJ Collins	6-4	195	So.	Clover, S.C.	6.5	2.4	71 assists (2nd-most on team)
F	31	Robbie Beran	6-9	215	Gr.	Richmond, Va.	6.1	3.8	84.8 FT% (28-33)
F	15	Lynn Kidd	6-10	235	Sr.	Gainesville, Fla.	13.2	6.6	5 dbl-dbls on the season











KEY STORYLINES

THE SERIES

- Virginia Tech carries a threegame winning streak in the series into Tuesday's clash with the Cardinals.
- The Hokies defeated Louisville, 75-68, in this season's first meeting, which was the ACC opener for both squads on Dec. 3.
- UofL still leads the series, 36-11, which dates back to Jan. 28, 1979.
- The last time these two teams met in Louisville, VT snapped a nine-game losing skid to the Cards on the road en route to a 71-54 victory. It was the largest margin of victory by the Hokies at Louisville since a 20-point win (81-61) on Jan. 30, 1985.

- Tech is 3-8 against Louisville as ACC foes.
- The Hokies are 4-19 against UofL in the Derby City.

FIRST MATCHUP LOOKBACK

- MJ Collins erupted for a career-high 20 points on 5 for 10 shooting in leading Virginia Tech to a 75-68 win in its ACC opener on Dec. 3. The sophomore guard from Clover, S.C., knocked all three of his attempts from downtown and went 7 for 7 from the foul line in the winning effort. He also distributed four assists.
- Lynn Kidd chipped in 19 points, while Hunter Cattoor added 12.
- Tech shot 48% (12-25) in

- the second stanza to erase a 31-30 halftime deficit.
- Skyy Clark led five Cardinals in double figures with 16 points.

COMEBACK FOR THE AGES

- The Hokies erupted for 50 points on 63.3% shooting (19-30) in the second half to erase a 15-point deficit and dispatch Wake Forest, 87-76.
- It was the largest comeback victory of the Mike Young era and the second time this season Tech overcame a double-digit deficit to win (12 vs. Boise State).
- It was the largest comeback overall since Nov. 12, 2013 vs. West Virginia - 17 points with 8:21 to go in the 1H.

2023-24 SCHEDULE

RECORD	16-13
ACC	8-10
NON-CONFERENCE	8-3
HOME	13-2
AWAY	1-9
NEUTRAL	2-2

			13-2 1-9 2-2
NEUTRAL Date			
Date			2-2
	0		
	0		
11/6	Opponent	TV	Time/Result
	Coppin State	ACCNX	W, 100-55
	South Carolina ¹	ACCN	L, 77-79
	Campbell	ACCNX	W, 60-44
11/19	Wofford	ACCNX	W, 98-76
11/23	Boise State ²	ESPNU	W, 82-75
11/24	Iowa State ²	ESPN2	W, 71-62
11/26	#19 Florida Atlantic ²	ESPN	L, 50-84
11/29	at Auburn ³	ESPN2	L, 57-74
	Louisville *	ACCN	W, 75-68
	Valparaiso	CW	W, 71-50
	Vermont	ACCN	W, 73-51
	American	ACCNX	W, 77-55
12/30	at Wake Forest *	ESPN2	L, 63-86
4.10	at Florida Otata *	AOON	1 74 7
	at Florida State *	ACCN	L, 74-77
	#21 Clemson *	ESPN2	W, 87-72
	Miami *	ACCN	L, 71-75
1/17	at Virginia *	ESPNU	L, 57-65
	at NC State *	CW	W, 84-78
	Boston College *	ACCN	W, 76-71
	Georgia Tech *	ACCN	W, 91-67
1/29	#7 Duke *	ESPN	L, 67-77
2/3	at Miami *	ESPN	L, 74-82
	at Notre Dame *	CW	L, 66-74
	Florida State *	ESPNU	W, 83-7
	at #7 North Carolina *	ACCN	L, 81-96
	Virginia *	ESPN	W, 75-41
	at Pitt *	CW	w, 73-41 L, 64-79
	at Syracuse *	ESPNU	L, 04-78
LILI	at oyrabuse	LOT NU	L, 11-04
	Wake Forest *	CW	W, 87-76
3/2	Ward Fulgol	UII	11, 01-10
3/5	at Louisville * Notre Dame *	ESPNU ESPNU	7 PN 2:30 PN

All Times Eastern

- ACC Game
- 1 Hall of Fame Series Charlotte (Charlotte, N.C.)
- 2 ESPN Events Invitational (Orlando, Fla.)
- 3 ACC/SEC Challenge (Auburn, Ala.)
- 4 New York Life ACC Tournament (Washington, D.C.)



CONTACT INFO

Brian Cox | Phone: (540) 250-0624 Fmail: bcox90@vt edu Associate AD, Creative Communications

Will Copeland | Phone: (757) 814-0930 Fmail: cwill99@vt edu Associate Director, Creative Communications

QUICK FACTS

THE BASICS

University Name: Virginia Tech Location: Blacksburg, Va. Founded: 1872 Enrollment: 37,000 President: Dr. Tim Sands Director of Athletics: Whit Babcock Nickname: Hokies Mascot: HokieBird

Colors: Chicago Maroon and Burnt Orange Affiliation: NCAA Division I Conference: Atlantic Coast (18th Season)

FACILITY FACTS

CASSELL COLISEUM Capacity: 8,925 Record in Arena: 661-214 (.755) First Game: VT vs. Alabama (Jan. 3, 1962) Largest Crowd: 11,500 (vs. Purdue; Dec. 3, 1966)

TEAM INFORMATION

2022-23 Record: 19-15
Home/Away/Neutral: 13-4/2-10/4-1
Conference Record: 8-12
Home/Away: 6-4/2-8
Conference Finish: 11th
Conference Tournament: Second Round
Starters Returning/Lost: 2/3
Letterwinners Returning/Lost: 5/3
Newcomers: 7

Total seasons: 116 First season: 1908-09 All-Time Record: 1,553+1,285 All-Time ACC Record: 154-191 All-Time ACC Tournament Record: 15-18 ACCA Tournament Appearances (Titles): 1 (1 - 2022) NCAA Tournament Appearances (Last): 13 (2022) All-Time NCAA Record: 8-13



MEDIA INFORMATION

CREDENTIALS

Outlets interested in obtaining credentials to cover Virginia Tech basketball home games must apply for credentials via: media.hokiesports.com/credentials.

You may also email: bcox90@vt.edu.

All credentials for Virginia Tech home games this season will be issued on a single-game basis, and media seating is extremely limited.

INTERVIEW POLICY

During ACC play, Mike Young conducts weekly media press conferences, via Zoom. To request the Zoom link for a particular week, please email Brian Cox (bcox90@vt.edu).

Gamedays: Coach Mike Young and select players will be available to the media following a 10-minute cooling off period after the game. For home games, interviews of Coach Young and players will be conducted in-person in the Cassell Coliseum media center.

Non-Gamedays: All coach and player interview requests need to be arranged through the Virginia Tech Creative Communications Office - contact Brian Cox (c: 540-250-0624; e: bcox90@vt.edu). Players and coaches should not be contacted directly under any circumstances.



2023-24 VIRGINIA TECH NUMERICAL ROSTER

No.	Name	CI.	Pos.	Ht.	Wt.	Hometown	Previous School
0	Hunter Cattoor	Gr.	G	6-3	200	Orlando, Fla.	Bishop Moore
2	MJ Collins	So.	G	6-4	195	Clover, S.C.	Combine Academy
3	Sean Pedulla	Jr.	G	6-1	195	Edmond, Okla.	Edmond Memorial
4	Mekhi Long	Gr.	F	6-7	200	Bryans Road, Md.	Old Dominion
5	Patrick Wessler	r-Fr.	С	7-0	255	Matthews, N.C.	Combine Academy
10	Brandon Rechsteiner	Fr.	G	6-1	185	Acworth, Ga.	Etowah
11	John Camden	r-So.	F	6-8	220	Downingtown, Pa.	Memphis
13	Jaydon Young	Fr.	G	6-4	205	Goldsboro, N.C.	Greensboro Day School
15	Lynn Kidd	Sr.	С	6-10	235	Gainesville, Fla.	Clemson
23	Tyler Nickel	So.	G/F	6-7	220	Harrisonburg, Va.	North Carolina
31	Robbie Beran	Gr.	F	6-9	215	Richmond, Va.	Northwestern
33	Michael Ward	So.	G	6-2	175	Bethesda, Md.	Walt Whitman
34	Mylyjael Poteat	Sr.	F	6-9	265	Reidsville, N.C.	Rice
55	Conner Venable	Fr.	G	6-3	190	Washington, D.C.	The Heights School

COACHING & SUPPORT STAFF

Head Coach: Mike Young (Emory & Henry, 1986) **Record at VT:** 89-64 (5th Year)

Overall Record: 388-308 (22nd Year)
Assistant Coach: J.D. Byers (1st Year)
Assistant Coach: Kevin Giltner (5th Year)
Assistant Coach: Christian Webster (8th Year)
Chief of Staff: Stephanie Ballein (5th Year)

Special Assistant for Recruiting: Matt Olinger (5th Year)
Director of Player Personnel: Ryan Nadeau (6th Year)
Special Assistant to the Head Coach: Ace Custis (5th Year)
Strength & Conditioning: David Jackson (16th Year)

Athletic Trainer: Hisham Ziyout (5th Year)

PRONUNCIATION GUIDE

Hunter Cattoor	cuh-TOUR
Sean Pedulla	puh-DOOL-uh
Patrick Wessler	WES-lerr
Brandon Rechsteiner	WRECK-stein-er
Robbie Beran	BARE-in
Mylyjael Poteat	Muh-LIE-juhl POH-teet

ROSTER BY CLASS					
Freshmen (4)	Sophomores (4)	Juniors (1)	Seniors (5)		
Brandon Rechsteiner	John Camden*	Sean Pedulla	Robbie Beran^		
Jaydon Young	MJ Collins		Hunter Cattoor^		
Conner Venable	Tyler Nickel		Lynn Kidd		
Patrick Wessler*	Michael Ward		Mekhi Long^		
			Mylyjael Poteat		

* = Redshirt

^ = Graduate Student

SOCIAL



BY THE NUMBERS



Virginia Tech overcame a 15-point deficit against Wake Forest, marking its largest comefrom-behind victory of the Mike Young era and largest comeback since Nov. 12, 2013 vs. WVU (17).

26

The **Hokies** have racked up **26 home wins** over the last two seasons. On the other hand, Tech has only managed **three wins on the road**, including a 1-9 mark this season.



Lynn Kidd ranks third nationally in field-goal percentage at 66.4%, only trailing AJ Braun of Wright State (69.7%) and Keeshawn Kellman of FGCU (68.8%).

NOTEWORTHY

TIGHT AS A BANJO STRING

• "I was tight as a banjo string," Mike Young said of his team's first-half struggles vs. Wake Forest on Saturday. "We couldn't slow them down, we were behind everything, they're making shots left and right. I thought cutting it to nine going into the half was significant. We kind of needed it, and man, we took off to start the second half and Coach Forbes had to call a timeout. A good afternoon for the Hokies. I'm quite proud of our team."

RESUME BUILDING

 Tech, ranked No. 58 in the NET, has plenty of work to do to improve its NCAA tournament chances (resume below).

Quad	Record
1	3-8
2	3-4
3	4-1
4	6-0

EFFECTIVE HUNT

- Hunter Cattoor is one of the more underrated players in the ACC, perhaps because he does all the little things very well (screening, cutting, etc.).
- In ACC games alone, Cattoor leads the league in offensive rating (133.7) and is second in effective field-goal percentage (66.2%) per KenPom. He led the ACC in eFG% last season at 63.4% in league play.
- In ACC games alone, Cattoor is shooting 45.8% from three (44-96), which ranks first ahead of Wake Forest's Hunter Sallis' 45.7% (43-94).

DEVOTED TO DEVELOPMENT

- The Virginia Tech coaching staff takes great pride in player development and the numbers back that up.
- For the second straight season, the Hokies have at least one player in the top two of the ACC in points per game improvement from the prior season.
- Sean Pedulla ranked second in the ACC in 2022-23 in points per game improvement (+9.6). This season, Lynn Kidd and Tyler Nickel rank first and third, respectively, in that category.

Player	22-23	23-24	Change
Lynn Kidd (VT)	5.0	13.2	+8.2
J.R. Konieczny (ND)	1.6	8.4	+6.8

Tyler Nickel (VT)	2.1	8.5	+6.4
Ryan Dunn (UVA)	2.7	8.4	+5.7
Isaac McKneely (UVA)	6.7	12.2	+5.5

ALL GAS, NO BRAKES FOR PEDULLA

- Sean Pedulla ranks ninth among ACC players in conference-only scoring.
- He averages 16.8 points per game in ACC play.
- Mike Young joked that Pedulla is "all gas, there's not a brake on that boy."
- Sean Pedulla dialed up back-to-back 30-balls three weeks ago vs. then-No. 21 Clemson and Miami, earning him ACC player of the week honors.
- He joined former teammate Grant Basile as the only two Tech men's basketball players since 2004 to have back-to-back games of at least 30 points.
- Pedulla's 13 made field goals against the Hurricanes tied Basile for the Virginia Tech single-game record for a player in an ACC game.

PERFECT FROM THE LINE

- The Hokies went 16 for 16 from the freethrow line against Boston College. It was the first time since Nov. 13, 2022 Tech did not miss a free throw with double-digit attempts.
- The last time Tech hit at least 16 free throws without a miss was March 4, 2009 against No. 1 North Carolina in the ACC tournament in Atlanta, Ga. (17-17).
- VT ranks second in the ACC and sixth nationally in free-throw percentage at 79.6, trailing only Villanova (81.7), Princeton (81.2), Montana (80.2), Wake Forest (79.8) and Indiana State (79.7).

DIALING IT UP FROM DEEP

- Tech hit 11 3-pointers vs. Florida State on Feb. 13, marking the 12th time this season it has reached double-digit threes.
- The Hokies are 8-4 this season when knocking down at least 10 triples in a game.
- Under Mike Young, Tech is 43-12 when hitting double-digit threes in a game. Five of those losses came in Young's first season at VT.

WE DON'T TURN THE BALL OVER HERE

 If one attends a VT men's basketball practice, you are almost guaranteed to hear head coach Mike Young say at some point: "We don't turn the ball over here."

 Over the last six seasons, only one Mike Young team has ranked outside the top 65 in the nation for turnovers per game – this one.

Season	Turnovers Per Game	Rank
2023-24	11.2	110
2022-23	9.9	12
2021-22	10.9	37
2020-21	11.6	63
2019-20	9.9	4
2018-19	10.9	30

NEW KIDD ON THE BLOCK

 Lynn Kidd is one of the breakout stories in the ACC. From a player who only saw action in seven games his freshman season at Clemson*, to averaging 13.2 points and 6.6 rebounds per game as a senior at Virginia Tech, Mike Young and his staff have developed a force to be reckoned with down low.

Season	PPG	RPG	MPG	FG%
2020-21*	1.1	1.0	4.7	.333
2021-22	0.7	1.1	2.5	.375
2022-23	5.0	3.4	12.7	.664
2023-24	13.2	6.6	23.2	.664

 Entering this week, here's where Kidd ranks among ACC players in a few statistical categories.

Stat	#	Rank
Rebounding	6.6	13th
FG%	.664	1st
FT%	.871	4th
Double-Doubles	5	10th

HISTORY MADE IN HIS HOMETOWN

 Hunter Cattoor surpassed A.D. Vassallo for the most 3-pointers made in a career in program history against Boise State on Nov. 23. The record came in Cattoor's hometown of Orlando and was achieved in nine fewer games than Vassallo.

Seasons	Name	GP	3FG
2019-pr.	Hunter Cattoor	147	325
2005-09	A.D. Vassallo	133	267
2007-11	Malcolm Delaney	136	264
1986-89	Wally Lancaster	82	257
2014-18	Justin Bibbs	128	254

HUNT IN HIS BAG OFF THE COURT, TOO

• This past June, Hunter Cattoor and longtime girlfriend Chloe Brooks got engaged.

- His IG caption read: "Added another ring to our collection." Cattoor won the 2022 ACC title, while Brooks, a guard for VT women's basketball, won the 2023 ACC championship en route to the program's first-ever Final Four.
- Chloe Brooks is the second of Tech women's basketball head coach Kenny Brooks' three daughters.

YOUNG MOVING UP THE RANKS

• Mike Young is in his fifth season in Blacksburg and is tied for seventh in all-time wins at VT.

Name	Seasons	Record
Charles Moir	11 (1976-87)	213-119 (.642)
Seth Greenberg	9 (2003-12)	170-123 (.580)
Chuck Noe	7 (1955-62)	109-51 (.681)
Howie Shannon	7 (1964-71)	104-68 (.605)
Bill Foster	6 (1991-97)	101-78 (.564)
Buzz Williams	5 (2014-19)	100-69 (.592)
Mike Young	5 (2019-pr.)	89-64 (.582)
Don DeVoe	5 (1971-76)	88-45 (.662)

NON-CON NO JOKE

 According to the KenPom rankings, Tech played the second-toughest nonconference schedule since the service began keeping the metric.

Season	Nonconference Schedule Ranking
2006-07	135
2023-24	141
2007-08	150
2011-12	152
2010-11	158
2021-22	174

GRANDPA HUNT

- Hunter Cattoor played in his 137th career game last Tuesday vs. Boston College, setting a new program record. He passed Malcolm Delaney at 136 games played.
- "It's pretty cool, especially the whole kind of journey that I've had," Cattoor said. "And I wasn't
 supposed to be here. Early in my senior year, I thought I was going to be playing in the SoCon
 (originally committed to Wofford), so to have the most games at an ACC school is pretty cool
 and I feel super blessed."

SEVEN STRAIGHT TRIPS TO THE POSTSEASON

• With the Hokies' selection into the 2023 NIT, they have now been selected for a postseason tournament in seven consecutive seasons.

Year	Postseason Tournament	Head Coach
2023	NIT	Mike Young
2022	NCAA	Mike Young
2021	NCAA	Mike Young
2019	NCAA	Buzz Williams
2018	NCAA	Buzz Williams
2017	NCAA	Buzz Williams
2016	NIT	Buzz Williams

A pretty remarkable turnaround for a program that prior to 2017 had only gone to the NCAA
Tournament once (2007) in 20 years. Tech has been to the Big Dance a total of 13 times in
program history and 14 times to the NIT.

SHENANDOAH VALLEY STAND UP!

- Tyler Nickel hails from Harrisonburg, Va., in the Shenandoah Valley, the home region of two other Commonwealth basketball greats in Dell Curry and Ralph Sampson. Curry went on to play at Virginia Tech, finishing as the program's No. 2 all-time leading scorer with 2,385 career points and was drafted by the Utah Jazz in 1986. Sampson was a three-time national player of the year at Virginia, before being drafted as the No. 1 overall pick in the 1983 NBA Draft.
- However, it is Nickel who is the Virginia High School League's all-time leading scorer with 2,909 career points, passing the likes of Mac McClung, J.J. Redick, Moses Malone, Alonzo Mourning, Grant Hill and Allen Iverson on the way to the top.



ACC ACTIVE CAREER 3FG LEADERS

		_	
	NAME (SCHOOL)	3FG	GP
1.	Joe Girard III (Clemson)	384	154
2.	Darin Green, Jr. (Florida State)	363	142
3.	DJ Horne (NC State)	340	149
4.	Hunter Cattoor (Virginia Tech)	325	147
5.	Nijel Pack (Miami)	288	111
6.	Blake Hinson (Pitt)	286	125
7.	Cormac Ryan (North Carolina)	265	144
8.	RJ Davis (North Carolina)	253	130
9.	Damari Monsanto (Wake Forest)	190	80
10.	Casey Morsell (NC State)	168	146

ACC ACTIVE CAREER 3FG% LEADERS

	NAME (SCHOOL)	3FG-3FGA	3FG%
1.	Alex Hemenway (Clemson)	124-289	42.9
2.	Isaac McKneely (Virginia)	120-283	42.4
3.	Hunter Cattoor (Virginia Tech)	325-774	42.0
4.	Nijel Pack (Miami)	288-708	40.7
5.	Jaeden Zackery (Boston College)	108-269	40.1
6.	DJ Horne (NC State)	340-869	39.1
	Jake Heidbreder (Clemson)	119-304	39.1
8.	Damari Monsanto (Wake Forest)	189-494	38.3
9.	Darin Green (Florida State)	363-957	37.9
10.	Wooga Poplar (Miami)	105-278	37.8

VT CAREER GAMES PLAYED

NAME (YEARS)	GP
Hunter Cattoor (2019-pr.)	147
Malcolm Delaney (2007-11)	136
Dorenzo Hudson (2007-12)	135
Ahmed Hill (2014-19)	134
Jeff Allen (2007-11)	134
Terrell Bell (2007-11)	133
A.D. Vassallo (2005-09)	133
Devin Wilson (2013-18)	129
Erick Green (2009-13)	129
Justin Bibbs (2014-18)	128
Bobby Beecher (1982-86)	128
	Hunter Cattoor (2019-pr.) Malcolm Delaney (2007-11) Dorenzo Hudson (2007-12) Ahmed Hill (2014-19) Jeff Allen (2007-11) Terrell Bell (2007-11) A.D. Vassallo (2005-09) Devin Wilson (2013-18) Erick Green (2009-13) Justin Bibbs (2014-18)

VT CAREER 3FG%

	NAME (YEARS)	3FG-3FGA	3FG%
1.	Ty Outlaw (2015-19)	136-291	46.7
2.	Justin Bibbs (2014-18)	254-599	42.4
3.	Hunter Cattoor (2019-pr.)	325-774	42.0
4.	Eddie Lucas (1997-99)	121-294	41.2
5.	Jalen Cone (2019-21)	101-246	41.1

TEAM COMPARISON

VT	Stat	LOU
74.6	Points Per Game	72.2
70.6	Opponents Points Per Game	78.9
+4.0	Scoring Margin	-6.7
32.0	Rebounds Per Game	34.9
+0.2	Rebounding Margin	+0.2
.466	FG Percentage	.434
.452	FG Percentage Defense	.472
.355	3FG Percentage	.296
.343	3FG Percentage Defense	.370
8.2	3FG Made Per Game	5.2
.796	FT Percentage	.743
15.2	Assists Per Game	11.2
11.2	Turnovers Per Game	12.7

DANCIN' IN BACK-TO-BACK SEASONS

- In previous seasons in Virginia Tech history, the fastest head coach to make the NCAA Tournament was in Year Three. Those Hokies were Howie Shannon. Charlie Moir and Buzz Williams.
- Therefore, with Mike Young doing so in Year Two, he became the fastest Tech coach to make The Dance.
- The Hokies have also never had a head coach lead them to the NCAA Tournament in two of their first three seasons.
- Mike Young becomes just the third head coach in program history to register multiple trips to the NCAA Tournament, joining Charlie Moir and Buzz Williams.
- Here's a rundown of the head coaches who have guided Tech to the NCAA Tournament. # of App.

NCAAT Years

Charlie Moir	1979, 1980, 1985,	4
	1986	
Buzz Williams	2017, 2018, 2019	3
Mike Young	2021, 2022	2
Don DeVoe	1976	1
Bill Foster	1996	1
Seth Greenberg	2007	1
Howie Shannon	1967	1

ONE BIG FAMILY

Head Coach

- The camaraderie between the VT men's and women's basketball teams as described by **Hunter Cattoor:**
- "I'd say it's like a whole big family there. We play and practice in the same facility, so we see them every day, whether that's working out on our own time or during lift and practice. We see them all around. We're saying hey to them. I know Coach Brooks is doing a great job over there with that team. But I look at them as family. ... I think it's great for both programs to be together and support each other and want each other to do well."

50 SPOT

- Tech shot over 50% in a game five times during the 2020-21 season - going 5-0.
- Since Young got to Blacksburg, the Hokies are 42-5 in contests shooting 50% or greater - only losses: vs. BYU (11/27/19), vs.

- Miami (1/26/22), at College of Charleston (11/20/22), at Miami (1/31/23), vs. South Carolina (11/10/23).
- Since the 2010-11 season, Tech is 113-16 when shooting 50% or better.

COACH HUNT


- Mike Young had never let a player install a play before in his 38 years of coaching. He'd never had a player like Hunter Cattoor before, though.
- "He wants to be a coach," Young said on Oct. 3. "I had him install [a play] yesterday. I don't think I've ever done that in 38 years as a coach.
- "He commands a great deal of admiration and respect for what he's done here. [It] permeates throughout the program. I think he has embraced that and has done quite a good job thus far, and it'll be very important for this bunch."
- With defense being a point of emphasis for the entire Tech team heading into the season, Cattoor's tutelage will be crucial — and the teaching role is one he hopes to continue into the future. H/T Jack Brizendine

FOCUSED ON TEAM SUCCESS

- As Cattoor wraps up his career in Blacksburg this season, his focus will be on getting the team back to the top of the ACC — and he knows everyone's personal goals will come to fruition in the process.
- "At the end of the day, you want to go out on a high note. You want to compete for another ACC championship. You want to make it to the big dance and make a run,"
- "I think that's just the main thing to worry about — team success — and the individual success will come along." H/T Jack Brizendine

BYERS BOUGHT IN ON DEFENSIVE END

- J.D. Byers was hired as an assistant coach in April, bringing 13 years of experience at the Division I level with him to Blacksburg. He worked three stints with current Penn State head coach Mike Rhoades, most recently at VCU from 2017 to 2023.
- According to KenPom, VCU ranked 15th in adjusted defensive efficiency last season. Its three rankings the previous four seasons: seventh, 14th, 45th and seventh. Tech has only posted a top-40 defense five times since joining the ACC in 2004, the last time being 2019-20 under Buzz Williams (No. 20). H/T David Cunningham
- Though he wasn't necessarily the main reason why the Rams were so stingy on defense, Byers brought those lessons to Blacksburg. He watched Tech's games from last season through a unique lens since he wasn't involved, and the players said his feedback in specific areas has really helped.



SPECIALTY S	TAT TRA	CKER			
Opponent	Off TOs	Paint	2nd Chance	FB	Bench
Coppin State	30	36	8	10	50
South Carolina	11	36	7	6	17
Campbell	12	30	11	6	9
Wofford	23	44	18	19	33
Boise State	27	32	5	19	55
Iowa State	7	16	10	5	15
Florida Atlantic	11	32	6	5	17
at Auburn	5	14	14	3	29
Louisville	17	36	10	5	31
Valparaiso	17	55	11	4	15
Vermont	17	24	8	7	24
American	15	48	6	4	28
at Wake Forest	7	30	0	5	25
at Florida State	8	55	11	2	14
Clemson	19	34	8	6	39
Miami	12	32	11	8	2
at Virginia	6	20	6	17	12
at NC State	22	32	5	14	50
Boston College	19	28	4	6	13
Georgia Tech	4	36	9	0	38
Duke	11	36	8	2	L
at Miami	13	32	10	3	18
at Notre Dame	5	32	10	8	23
Florida State	23	16	10	7	23
at North Carolina	50	36	9	2	31
Virginia	24	36	6	4	30
at Pitt	11	32	6	11	10
at Syracuse	9	50	9	4	14
Wake Forest	16	42	7	4	Ē
at Louisville	10			ľ	
Notre Dame					
Total +/-	+65	-46	-59	+12	+53
Season Highs	30	50	18	19	50

FAST BREAK

Tech has registered **two** wins over **top five** programs under head coach Mike Young - most recently an 81-73 win over No. 3 Villanova on Nov. 28, 2020.

SCHOOL RECORDS

INDIVIDUAL	
Games Played (Season)	36, by 5 players
Games Started (Season)	36, by 5 players
Games Played (Career)	147, Hunter Cattoor (2019-pr.)
Games Started (Career)	126, Dell Curry (1982-86); Bobby Beecher (1982-86)
Consecutive Starts	123, Ace Custis (1993-97)
Minutes Played (Game)	55, by 3 players
Minutes Played (Season)	1,300, Malcolm Delaney (2010-11), 34 games
Minutes Played (Highest Season Average)	38.6, Jay Purcell (1991-92), 28 games
Minutes Played (Career)	4,688, Malcolm Delaney (2007-11)
Minutes Played (Highest Career Average)	35.1, Dale Solomon, 1978-82
Points (Overall Game)	52, Allan Bristow vs. George Washington (2-21-73)
Points (ACC Game)	37, Malcolm Delaney vs. Clemson (1-29-09)
Points (ACC Tournament Game)	32, Jalen Hudson vs. Wake Forest (3-10-15)
Points (NCAA Tournament)	29, Glen Combs vs. Indiana (3-17-67)
Points (NIT)	33, A.D. Vasallo vs. Duquesne (3-18-09)
Points (Season)	801, Erick Green (2012-13), 32 games
Points (ACC Season)	469, Erick Green (2012-13), 18 games
Points (Season Average)	26.6, Bimbo Coles (1988-89), 27 games
Points (Double-Figure Games, Season)	34, Dell Curry (1983-84), 35 games
Points (Career)	2,484, Bimbo Coles (1986-90)
Points (Career Average)	23.1, Allan Bristow (1970-73)
Points (Double-Figure Games, Career)	115, Dell Curry (1982-86)
Field Goals Made (Game)	22, Allan Bristow vs. George Washington (2-21-73)
3-Pointers Made (Game)	9, Hunter Cattoor at Florida State (1-29-22); Justin Robinson vs. Syracuse (1-26-19)
Field Goals Made (Season)	305, Dell Curry (1985-86), 30 games
3-Pointers Made (Season)	106, Wally Lancaster (1987-88), 29 games
Field Goals Made (Career)	1,021, Dell Curry (1982-86)
3-Pointers Made (Career)	325, Hunter Cattoor (2019-pr.)
Free Throws Made (Game)	20, by 3 players
Free Throws Made (Season)	230, Malcolm Delaney (2009-10), 33 games
Free Throws Made (Career)	721, Malcolm Delaney (2007-11)
Rebounds (Game)	36, Chris Smith vs. Washington & Lee (1-9-59)
Dobounds (Coosean)	
	495, Chris Smith (1959-60), 26 games
Rebounds (Career)	495, Chris Smith (1959-60), 26 games 1,508, Chris Smith (1957-61)
Rebounds (Career) Assists (Game)	495, Chris Smith (1959-60), 26 games 1,508, Chris Smith (1957-61) 12, by 3 players
Rebounds (Career) Assists (Game) Assists (Season)	495, Chris Smith (1959-60), 26 games 1,508, Chris Smith (1957-61) 12, by 3 players 192, Dave Sensibaugh (1975-76), 28 games
Rebounds (Career) Assists (Game) Assists (Season) Assists (Career)	495, Chris Smith (1959-60), 26 games 1,508, Chris Smith (1957-61) 12, by 3 players 192, Dave Sensibaugh (1975-76), 28 games 547, Bimbo Coles (1986-90)
Rebounds (Career) Assists (Game) Assists (Season) Assists (Career) Steals (Game)	495, Chris Smith (1959-60), 26 games 1,508, Chris Smith (1957-61) 12, by 3 players 192, Dave Sensibaugh (1975-76), 28 games 547, Bimbo Coles (1986-90) 8, by 3 players
Rebounds (Career) Assists (Game) Assists (Season) Assists (Career) Steals (Game) Steals (Season)	495, Chris Smith (1959-60), 26 games 1,508, Chris Smith (1957-61) 12, by 3 players 192, Dave Sensibaugh (1975-76), 28 games 547, Bimbo Coles (1986-90) 8, by 3 players 94, Jamon Gordon (2006-07), 34 games
Rebounds (Career) Assists (Game) Assists (Season) Assists (Career) Steals (Game) Steals (Season) Steals (Career)	495, Chris Smith (1959-60), 26 games 1,508, Chris Smith (1957-61) 12, by 3 players 192, Dave Sensibaugh (1975-76), 28 games 547, Bimbo Coles (1986-90) 8, by 3 players 94, Jamon Gordon (2006-07), 34 games 295, Dell Curry (1982-86)
Rebounds (Career) Assists (Game) Assists (Season) Assists (Career) Steals (Game) Steals (Season) Steals (Career)	495, Chris Smith (1959-60), 26 games 1,508, Chris Smith (1957-61) 12, by 3 players 192, Dave Sensibaugh (1975-76), 28 games 547, Bimbo Coles (1986-90) 8, by 3 players 94, Jamon Gordon (2006-07), 34 games 295, Dell Curry (1982-86) 9, Roy Brow vs. James Madison (12-6-86); vs.
Rebounds (Career) Assists (Game) Assists (Season) Assists (Career) Steals (Game) Steals (Season) Steals (Career) Blocks (Game)	495, Chris Smith (1959-60), 26 games 1,508, Chris Smith (1957-61) 12, by 3 players 192, Dave Sensibaugh (1975-76), 28 games 547, Bimbo Coles (1986-90) 8, by 3 players 94, Jamon Gordon (2006-07), 34 games 295, Dell Curry (1982-86) 9, Roy Brow vs. James Madison (12-6-86); vs. Baptist College (12-12-87)
Rebounds (Career) Assists (Game) Assists (Season) Assists (Career) Steals (Game) Steals (Season) Steals (Career) Blocks (Game)	495, Chris Smith (1959-60), 26 games 1,508, Chris Smith (1957-61) 12, by 3 players 192, Dave Sensibaugh (1975-76), 28 games 547, Bimbo Coles (1986-90) 8, by 3 players 94, Jamon Gordon (2006-07), 34 games 295, Dell Curry (1982-86) 9, Roy Brow vs. James Madison (12-6-86); vs. Baptist College (12-12-87) 100, Roy Brow (1987-88), 28 games
Rebounds (Career) Assists (Game) Assists (Season) Assists (Career) Steals (Game) Steals (Season) Steals (Career) Blocks (Game) Blocks (Season) Blocks (Career)	495, Chris Smith (1959-60), 26 games 1,508, Chris Smith (1957-61) 12, by 3 players 192, Dave Sensibaugh (1975-76), 28 games 547, Bimbo Coles (1986-90) 8, by 3 players 94, Jamon Gordon (2006-07), 34 games 295, Dell Curry (1982-86) 9, Roy Brow vs. James Madison (12-6-86); vs. Baptist College (12-12-87)
Rebounds (Career) Assists (Game) Assists (Season) Assists (Career) Steals (Game) Steals (Season) Steals (Career) Blocks (Game) Blocks (Season) Blocks (Career) TEAM	495, Chris Smith (1959-60), 26 games 1,508, Chris Smith (1957-61) 12, by 3 players 192, Dave Sensibaugh (1975-76), 28 games 547, Bimbo Coles (1986-90) 8, by 3 players 94, Jamon Gordon (2006-07), 34 games 295, Dell Curry (1982-86) 9, Roy Brow vs. James Madison (12-6-86); vs. Baptist College (12-12-87) 100, Roy Brow (1987-88), 28 games 251, Roy Brow (1984-88)
Rebounds (Career) Assists (Game) Assists (Season) Assists (Career) Steals (Game) Steals (Season) Steals (Career) Blocks (Game) Blocks (Season) Blocks (Career) TEAM Points (Game)	495, Chris Smith (1959-60), 26 games 1,508, Chris Smith (1957-61) 12, by 3 players 192, Dave Sensibaugh (1975-76), 28 games 547, Bimbo Coles (1986-90) 8, by 3 players 94, Jamon Gordon (2006-07), 34 games 295, Dell Curry (1982-86) 9, Roy Brow vs. James Madison (12-6-86); vs. Baptist College (12-12-87) 100, Roy Brow (1987-88), 28 games 251, Roy Brow (1984-88)
Rebounds (Career) Assists (Game) Assists (Season) Assists (Career) Steals (Game) Steals (Season) Steals (Career) Blocks (Game) Blocks (Season) Blocks (Career) TEAM Points (Game)	495, Chris Smith (1959-60), 26 games 1,508, Chris Smith (1957-61) 12, by 3 players 192, Dave Sensibaugh (1975-76), 28 games 547, Bimbo Coles (1986-90) 8, by 3 players 94, Jamon Gordon (2006-07), 34 games 295, Dell Curry (1982-86) 9, Roy Brow vs. James Madison (12-6-86); vs. Baptist College (12-12-87) 100, Roy Brow (1987-88), 28 games 251, Roy Brow (1984-88) 141, vs. Southern Miss (2-6-88) 2,646, 1987-88, 29 games
Rebounds (Career) Assists (Game) Assists (Season) Assists (Career) Steals (Game) Steals (Season) Steals (Career) Blocks (Game) Blocks (Game) Blocks (Career) TEAM Points (Game) Points (Season) Field Goals Made (Game)	495, Chris Smith (1959-60), 26 games 1,508, Chris Smith (1957-61) 12, by 3 players 192, Dave Sensibaugh (1975-76), 28 games 547, Bimbo Coles (1986-90) 8, by 3 players 94, Jamon Gordon (2006-07), 34 games 295, Dell Curry (1982-86) 9, Roy Brow vs. James Madison (12-6-86); vs. Baptist College (12-12-87) 100, Roy Brow (1987-88), 28 games 251, Roy Brow (1984-88) 141, vs. Southern Miss (2-6-88) 2,646, 1987-88, 29 games 52, vs. VMI (2-20-59)
Rebounds (Career) Assists (Game) Assists (Season) Assists (Career) Steals (Game) Steals (Season) Steals (Career) Blocks (Game) Blocks (Game) Blocks (Career) TEAM Points (Game) Points (Season) Field Goals Made (Game) Field Goals Made (Season)	495, Chris Smith (1959-60), 26 games 1,508, Chris Smith (1957-61) 12, by 3 players 192, Dave Sensibaugh (1975-76), 28 games 547, Bimbo Coles (1986-90) 8, by 3 players 94, Jamon Gordon (2006-07), 34 games 295, Dell Curry (1982-86) 9, Roy Brow vs. James Madison (12-6-86); vs. Baptist College (12-12-87) 100, Roy Brow (1987-88), 28 games 251, Roy Brow (1984-88) 141, vs. Southern Miss (2-6-88) 2,646, 1987-88, 29 games 52, vs. VMI (2-20-59) 1,058, 1983-84, 35 games
Rebounds (Career) Assists (Game) Assists (Season) Assists (Career) Steals (Game) Steals (Season) Steals (Career) Blocks (Game) Blocks (Game) Blocks (Career) TEAM Points (Game) Points (Season) Field Goals Made (Game) Field Goals Made (Season) FG Percentage (Game)	495, Chris Smith (1959-60), 26 games 1,508, Chris Smith (1957-61) 12, by 3 players 192, Dave Sensibaugh (1975-76), 28 games 547, Bimbo Coles (1986-90) 8, by 3 players 94, Jamon Gordon (2006-07), 34 games 295, Dell Curry (1982-86) 9, Roy Brow vs. James Madison (12-6-86); vs. Baptist College (12-12-87) 100, Roy Brow (1987-88), 28 games 251, Roy Brow (1984-88) 141, vs. Southern Miss (2-6-88) 2,646, 1987-88, 29 games 52, vs. VMI (2-20-59) 1,058, 1983-84, 35 games .722 (39-54), vs. Syracuse (1-28-76)
Rebounds (Career) Assists (Game) Assists (Season) Assists (Career) Steals (Game) Steals (Season) Steals (Career) Blocks (Game) Blocks (Game) Blocks (Career) TEAM Points (Game) Points (Game) Field Goals Made (Game) Field Goals Made (Season) FG Percentage (Game) FG Percentage (Season)	495, Chris Smith (1959-60), 26 games 1,508, Chris Smith (1957-61) 12, by 3 players 192, Dave Sensibaugh (1975-76), 28 games 547, Bimbo Coles (1986-90) 8, by 3 players 94, Jamon Gordon (2006-07), 34 games 295, Dell Curry (1982-86) 9, Roy Brow vs. James Madison (12-6-86); vs. Baptist College (12-12-87) 100, Roy Brow (1987-88), 28 games 251, Roy Brow (1984-88) 141, vs. Southern Miss (2-6-88) 2,646, 1987-88, 29 games 52, vs. VMI (2-20-59) 1,058, 1983-84, 35 games .722 (39-54), vs. Syracuse (1-28-76) .517 (1,030-1,993), 1981-82
Rebounds (Career) Assists (Game) Assists (Season) Assists (Career) Steals (Game) Steals (Season) Steals (Career) Blocks (Game) Blocks (Game) Blocks (Career) TEAM Points (Game) Points (Game) Field Goals Made (Game) Field Goals Made (Season) FG Percentage (Game) FG Percentage (Season) 3-Pointers Made (Game)	495, Chris Smith (1959-60), 26 games 1,508, Chris Smith (1957-61) 12, by 3 players 192, Dave Sensibaugh (1975-76), 28 games 547, Bimbo Coles (1986-90) 8, by 3 players 94, Jamon Gordon (2006-07), 34 games 295, Dell Curry (1982-86) 9, Roy Brow vs. James Madison (12-6-86); vs. Baptist College (12-12-87) 100, Roy Brow (1987-88), 28 games 251, Roy Brow (1984-88) 141, vs. Southern Miss (2-6-88) 2,646, 1987-88, 29 games 52, vs. VMI (2-20-59) 1,058, 1983-84, 35 games .722 (39-54), vs. Syracuse (1-28-76) .517 (1,030-1,993), 1981-82 21, vs. Delaware State (11-20-19)
Rebounds (Career) Assists (Game) Assists (Season) Assists (Career) Steals (Game) Steals (Season) Steals (Career) Blocks (Game) Blocks (Game) Blocks (Career) TEAM Points (Game) Points (Season) Field Goals Made (Game) Field Goals Made (Season) FG Percentage (Game) FG Percentage (Season) 3-Pointers Made (Season)	495, Chris Smith (1959-60), 26 games 1,508, Chris Smith (1957-61) 12, by 3 players 192, Dave Sensibaugh (1975-76), 28 games 547, Bimbo Coles (1986-90) 8, by 3 players 94, Jamon Gordon (2006-07), 34 games 295, Dell Curry (1982-86) 9, Roy Brow vs. James Madison (12-6-86); vs. Baptist College (12-12-87) 100, Roy Brow (1987-88), 28 games 251, Roy Brow (1984-88) 141, vs. Southern Miss (2-6-88) 2,646, 1987-88, 29 games 52, vs. VMI (2-20-59) 1,058, 1983-84, 35 games .722 (39-54), vs. Syracuse (1-28-76) .517 (1,030-1,993), 1981-82 21, vs. Delaware State (11-20-19) 327, 2018-19, 35 games
Rebounds (Career) Assists (Game) Assists (Season) Assists (Career) Steals (Game) Steals (Season) Steals (Career) Blocks (Game) Blocks (Game) Blocks (Career) TEAM Points (Game) Points (Game) Field Goals Made (Game) Field Goals Made (Season) FG Percentage (Game) FG Percentage (Season) 3-Pointers Made (Game)	495, Chris Smith (1959-60), 26 games 1,508, Chris Smith (1957-61) 12, by 3 players 192, Dave Sensibaugh (1975-76), 28 games 547, Bimbo Coles (1986-90) 8, by 3 players 94, Jamon Gordon (2006-07), 34 games 295, Dell Curry (1982-86) 9, Roy Brow vs. James Madison (12-6-86); vs. Baptist College (12-12-87) 100, Roy Brow (1987-88), 28 games 251, Roy Brow (1984-88) 141, vs. Southern Miss (2-6-88) 2,646, 1987-88, 29 games 52, vs. VMI (2-20-59) 1,058, 1983-84, 35 games .722 (39-54), vs. Syracuse (1-28-76) .517 (1,030-1,993), 1981-82 21, vs. Delaware State (11-20-19) 327, 2018-19, 35 games .720 (18-25), at Florida State (1-29-22)
Rebounds (Career) Assists (Game) Assists (Season) Assists (Career) Steals (Game) Steals (Season) Steals (Career) Blocks (Game) Blocks (Game) Blocks (Career) TEAM Points (Game) Points (Game) Points (Season) Field Goals Made (Game) Field Goals Made (Season) FG Percentage (Game) FG Percentage (Season) 3-Pointers Made (Season) 3-Pointers Made (Season) 3-FG Percentage (Game) 3-FG Percentage (Game) 3-FG Percentage (Season)	495, Chris Smith (1959-60), 26 games 1,508, Chris Smith (1957-61) 12, by 3 players 192, Dave Sensibaugh (1975-76), 28 games 547, Bimbo Coles (1986-90) 8, by 3 players 94, Jamon Gordon (2006-07), 34 games 295, Dell Curry (1982-86) 9, Roy Brow vs. James Madison (12-6-86); vs. Baptist College (12-12-87) 100, Roy Brow (1987-88), 28 games 251, Roy Brow (1984-88) 141, vs. Southern Miss (2-6-88) 2,646, 1987-88, 29 games 52, vs. VMI (2-20-59) 1,058, 1983-84, 35 games .722 (39-54), vs. Syracuse (1-28-76) .517 (1,030-1,993), 1981-82 21, vs. Delaware State (11-20-19) 327, 2018-19, 35 games .720 (18-25), at Florida State (1-29-22) .403 (290-720), 2016-17
Rebounds (Career) Assists (Game) Assists (Season) Assists (Career) Steals (Game) Steals (Game) Steals (Season) Steals (Career) Blocks (Game) Blocks (Game) Blocks (Career) TEAM Points (Game) Points (Game) Points (Season) Field Goals Made (Game) Field Goals Made (Season) FG Percentage (Game) FG Percentage (Season) 3-Pointers Made (Game) 3-Pointers Made (Season) 3FG Percentage (Game) 3FG Percentage (Season) Rebounds (Game)	495, Chris Smith (1959-60), 26 games 1,508, Chris Smith (1957-61) 12, by 3 players 192, Dave Sensibaugh (1975-76), 28 games 547, Bimbo Coles (1986-90) 8, by 3 players 94, Jamon Gordon (2006-07), 34 games 295, Dell Curry (1982-86) 9, Roy Brow vs. James Madison (12-6-86); vs. Baptist College (12-12-87) 100, Roy Brow (1987-88), 28 games 251, Roy Brow (1984-88) 141, vs. Southern Miss (2-6-88) 2,646, 1987-88, 29 games 52, vs. VMI (2-20-59) 1,058, 1983-84, 35 games .722 (39-54), vs. Syracuse (1-28-76) .517 (1,030-1,993), 1981-82 21, vs. Delaware State (11-20-19) 327, 2018-19, 35 games .720 (18-25), at Florida State (1-29-22) .403 (290-720), 2016-17 83, vs. VMI (2-19-61)
Assists (Game) Assists (Season) Assists (Career) Steals (Game) Steals (Season) Steals (Career) Blocks (Game) Blocks (Game) Blocks (Season) Blocks (Career) TEAM Points (Game) Points (Game) Points (Season) Field Goals Made (Game) Field Goals Made (Season) FG Percentage (Game) FG Percentage (Season) 3-Pointers Made (Game) 3-Pointers Made (Season) 3FG Percentage (Game) 3FG Percentage (Season) Rebounds (Game) Assists (Game)	495, Chris Smith (1959-60), 26 games 1,508, Chris Smith (1957-61) 12, by 3 players 192, Dave Sensibaugh (1975-76), 28 games 547, Bimbo Coles (1986-90) 8, by 3 players 94, Jamon Gordon (2006-07), 34 games 295, Dell Curry (1982-86) 9, Roy Brow vs. James Madison (12-6-86); vs. Baptist College (12-12-87) 100, Roy Brow (1987-88), 28 games 251, Roy Brow (1984-88) 141, vs. Southern Miss (2-6-88) 2,646, 1987-88, 29 games 52, vs. VMI (2-20-59) 1,058, 1983-84, 35 games .722 (39-54), vs. Syracuse (1-28-76) .517 (1,030-1,993), 1981-82 21, vs. Delaware State (11-20-19) 327, 2018-19, 35 games .720 (18-25), at Florida State (1-29-22) .403 (290-720), 2016-17 83, vs. VMI (2-19-61) 36, vs. The Citadel (11-12-17)
Rebounds (Career) Assists (Game) Assists (Season) Assists (Career) Steals (Game) Steals (Season) Steals (Career) Blocks (Game) Blocks (Game) Blocks (Career) TEAM Points (Game) Points (Game) Points (Season) Field Goals Made (Game) Field Goals Made (Season) FG Percentage (Game) FG Percentage (Game) 3-Pointers Made (Game) 3-Pointers Made (Season) 3FG Percentage (Game) 3FG Percentage (Season) Rebounds (Game)	495, Chris Smith (1959-60), 26 games 1,508, Chris Smith (1957-61) 12, by 3 players 192, Dave Sensibaugh (1975-76), 28 games 547, Bimbo Coles (1986-90) 8, by 3 players 94, Jamon Gordon (2006-07), 34 games 295, Dell Curry (1982-86) 9, Roy Brow vs. James Madison (12-6-86); vs. Baptist College (12-12-87) 100, Roy Brow (1987-88), 28 games 251, Roy Brow (1984-88) 141, vs. Southern Miss (2-6-88) 2,646, 1987-88, 29 games 52, vs. VMI (2-20-59) 1,058, 1983-84, 35 games .722 (39-54), vs. Syracuse (1-28-76) .517 (1,030-1,993), 1981-82 21, vs. Delaware State (11-20-19) 327, 2018-19, 35 games .720 (18-25), at Florida State (1-29-22) .403 (290-720), 2016-17 83, vs. VMI (2-19-61)

2023-24 HONORS WATCH



Sean Pedulla

The Almanac Top 100

• Ranked No. 96

ACC Player of the Week

• Jan. 15, 2024

Hunter Cattoor


ESPN Events Invitational

• All-Tournament team

Lynn Kidd

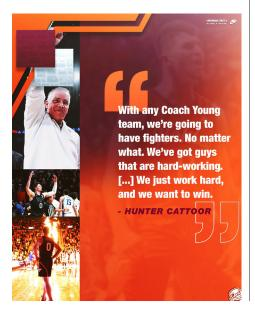
ACC Co-Player of the Week

• Dec. 26, 2023



BLUE COLLAR MENTALITY

 Fifth-year guard Hunter Cattoor talks about the work ethic and mentality a Coach Young team possesses.



EMBRACING ALL ASPECTS OF LIFE

- Robbie Beran has a deep connection with animals. He's pursuing a master's degree in applied animal behavior and welfare at Virginia Tech. Under his roof, Beran has his two dogs – Smokey (chihuahua) and Stella (a Labrador retriever/mutt mix) – then his girlfriend's dog, Ivy (golden retriever).
- The COVID-19 pandemic allowed Beran to embrace his connection with them and the emotional support they have to offer.
- Beran is also thrilled to be playing his final season of college basketball in the Commonwealth. The Richmond, Va., native is reunited with his sister, Annemarie, who attends the Edward Via College of Osteopathic Medicine (VCOM) in Blacksburg.

LEADING AT THE BREAK

Undated: Ech 26

- Over the last four seasons, Tech is 64-14 when leading at halftime.
- The Hokies are 76-19 in the Mike Young era when up at half.





NATIONAL POLLS

ASSOCIATED PRESS POLL

Updat	ed: Feb. 26		
Rank	School	Record	Points
1	Houston (53)	24-3	1540
2	Purdue (4)	25-3	1460
3	UConn (5)	25-3	1459
4	Tennessee	21-6	1338
5	Marguette	21-6	1243
6	Arizona	21-6	1188
7	Kansas	21-6	1156
8	Iowa State	21-6	1155
9	North Carolina	21-6	1130
10	Duke	21-6	976
11	Auburn	21-6	862
12	Creighton	20-8	738
13	Illinois	20-7	726
14	Alabama	19-8	695
<u>15</u>	Baylor	19-8	689
16	Kentucky	19-8	649
<u>17</u>	Saint Mary's	23-6	646
<u>18</u>	South Carolina	22-5	471
19	Washington State		361
20	San Diego State	21-7	305
21	Dayton	21-5	261
22	Utah State	22-5	207
23	Gonzaga	22-6	184
24	Florida	19-8	140
25	South Florida	21-5	127

Receiving Votes: BYU 92, Texas Tech 65, TCU 45, Clemson 45, Wake Forest 44, Wisconsin 42, Nevada 25, Colorado State 20, Arizona State 17, New Mexico 10, Florida Atlantic 8, Oklahoma 7, Nebraska 7, Mississippi State 5, Washington 4, Appalachian State 3, McNeese 1, Loyola Chicago 1, Indiana State 1

Dropped from Rankings: Colorado State 22, Texas Tech 23, BYU 25

USA TODAY COACHES' POLL

Upuai	eu. rep. 20		
Rank	School	Record	Points
1	Houston (25)	24-3	791
2	UConn (3)	25-3	756
3	Purdue (4)	25-3	755
4	Tennessee	21-6	698
5	Marquette	21-6	616
6	Iowa State	21-6	605
7	Arizona	21-6	597
8	North Carolina	21-6	589
9	Kansas	21-6	582
10	Duke	21-6	461
11	Auburn	21-6	426
12	Creighton	20-8	412
13	Alabama	19-8	372
14	Baylor	19-8	353
<u>15</u>	Kentucky	19-8	351
16	Illinois	20-7	348
<u>17</u>	Saint Mary's	23-6	332
18	South Carolina	22-5	214
<u>19</u>	San Diego State	21-7	153
20	Dayton	21-5	152
21	Washington State	21-7	149
22	Gonzaga	22-6	132
23	Utah State	22-5	114
24	Florida	19-8	98
25	South Florida	21-5	57

Receiving Votes: BYU 53, Wake Forest 51, TCU 36, Texas Tech 35, Wisconsin 20, Oklahoma 19, Clemson 15, Nevada 14, Virginia 10, Appalachian State 8, Nebraska 8, Seton Hall 7, Loyola Chicago 3, Northwestern 3, Indiana State 2, James Madison 2, Boise State 1

Dropped from Rankings: BYU 21, Texas Tech 23, Colorado State 24, TCU 25

TRACKING TECH

	AP	Coaches
Preseason	-	-
11/13	-	-
11/20	-	-
11/27	-	-
12/4	-	-
12/11	-	-
12/18	-	-
12/25	-	-
1/1	-	-
1/8	-	-
1/15	-	-
1/22	-	-
1/29	-	-
2/5	-	-
2/12	-	-
2/19	-	-
2/26	-	-
3/4	-	-
3/11	-	-
3/18	-	-
Final	-	-

Ratings Tracker (through March 3)ESPN.com BPI42KenPom.com52Massey66NCAA NET Rankings58Bart Torvik52

Virginia Tech's "Best" NET Wins:
lowa State 8
Boise State 24
Clemson 25
Wake Forest 31
Virginia 49
NC State 80
Florida State 93

2023-24 RANKING SUMMARY

Chaliatia	National	Conference	Volue	National Landon	Value Conference Value Leader		Value
Statistic	Rank	Rank Rank		Value National Leader		Leader	value
Assist/Turnover Ratio (351 ranked)	66	7	1.36	Colorado St.	1.85	Virginia	1.80
Assists Per Game (351 ranked)	60	2	15.2	Kansas	19.4	Duke	15.7
Bench Points per game (350 ranked)	132	3	20.90	South Carolina St.	36.52	Florida St.	28.34
Blocks Per Game (351 ranked)	299	14	2.5	App State	6.8	Virginia	5.2
Effective FG pct (351 ranked)	51	3	0.540	Indiana St.	0.600	Duke	0.557
Fastbreak Points (351 ranked)	305	11	6.79	TCU	19.17	Syracuse	13.57
Field Goal Percentage (351 ranked)	72	4	46.6	Wright St.	53.1	Duke	48.6
Field Goal Percentage Defense (351 ranked)	264	13	45.2	McNeese	38.1	Virginia	40.0
Fouls Per Game (351 ranked)	86	8	15.8	Creighton	11.4	Miami (FL)	13.1
Free Throw Attempts Per Game (351 ranked)	233	10	18.1	Winthrop	27.4	North Carolina	23.7
Free Throw Percentage (351 ranked)	6	2	79.6	Villanova	81.7	Wake Forest	79.8
Free Throws Made Per Game (351 ranked)	137	7	14.4	High Point	20.9	North Carolina	17.9
Rebound Margin (351 ranked)	203	10	0.2	Saint Mary's (CA)	11.9	North Carolina	6.7
Rebounds (Defensive) Per Game (351 ranked)	245	13	24.38	UT Martin	31.13	North Carolina	28.90
Rebounds (Offensive) Per Game (351 ranked)	335	15	7.62	Texas A&M	17.52	Georgia Tech North Carolina	11.90 11.90
Rebounds Per Game (351 ranked)	326	15	32.00	Florida	43.34	North Carolina	40.79
Scoring Defense (351 ranked)	130	7	70.6	Houston	57.2	Virginia	59.1
Scoring Margin (351 ranked)	129	7	3.9	McNeese	18.9	Duke	13.5
Scoring Offense (351 ranked)	150	11	74.6	Alabama	90.9	North Carolina	81.4
Steals Per Game (351 ranked)	313	13	5.2	UTEP	11.7	Syracuse	9.3
Three Point Attempts Per Game (351 ranked)	124	6	23.1	North Florida	33.6	Pittsburgh	27.3
Three Point Percentage (351 ranked)	100	8	35.5	Kentucky	40.8	Duke	38.4
Three Point Percentage Defense (351 ranked)	227	11	34.3	Louisiana	27.6	Pittsburgh	30.7
Three Pointers Per Game (351 ranked)	104	6	8.2	North Florida	12.0	Pittsburgh	9.7
Turnover Margin (351 ranked)	160	9	0.4	Houston	7.4	Virginia	4.0
Turnovers Forced Per Game (351 ranked)	196	6	11.62	UTEP	19.07	Florida St.	15.14
Turnovers Per Game (351 ranked)	110	9	11.2	Princeton	8.3	Virginia	8.3
Winning Percentage (351 ranked)	153	9	55.2	James Madison	90.3	Duke North Carolina	79.3 79.3

GAMES STARTED


	Streak	23-24	Career	ACC
<u>Hunter Cattoor</u>	13	28	99	56
MJ Collins	15	23	39	29
Sean Pedulla	17	27	61	38
Mekhi Long	-	5	69	2
Patrick Wessler	-	-	-	
Brandon Rechsteir	ner -	2	2	
John Camden	-	-	-	
Jaydon Young	-	-	-	
Lynn Kidd	29	29	34	21
Tyler Nickel	-	7	7	3
Robbie Beran	15	24	124	16
Michael Ward	-	-	-	
Mylyjael Poteat	-	-	3	_
Conner Venable	-	-	-	



NON-CONFERENCE BREAKDOWN

Team	NET	Result
Coppin State	360	W, 100-55
South Carolina	43	L, 77-79
Campbell	294	W, 60-44
Wofford	162	W, 98-76
Boise State	75	W, 82-75
<u>Iowa State</u>	5	W, 71-62
#19 Florida Atlantic	6	L, 50-84
Auburn	21	L, 57-74
Valparaiso	317	W, 71-50
Vermont	116	W, 73-51
American	301	W, 77-55





SEASON BREAKDOWN

TECH'S RECORD WHEN...

Overall	2023-24
Overall ACC	16-13 8-10
At home	13-2
On the road	1-9
At neutral sites	2-2
After a win	8-7
After a loss	7-6
In overtime	0-0
vs. ranked opponents	1-3
Winning the opening tip	9-5
Losing the opening tip	7-8
Decided by 1-4 points or OT	0-3
Decided by 5-10 points	6-4
Decided by 11-20 points	4-4
Decided by 21+ points	6-2
Leading at half	14-4
<u>Tied at half</u> Trailing at half	1- 1-8
VT shoots 50% or better	8-
VT shoots 30% of Better VT shoots 40-49.9%	7-9
VT shoots less than 40%	1-3
VT out-shoots opponent	12-4
Opp. out-shoots VT	4-9
Opp. shoots 40% or better	10-12
Opp. shoots less than 40%	6-
VT out-rebounds opponent	10-3
Opp. out-rebounds VT	6-10
Rebounds are tied	0-0
VT has more FT attempts	14-3
Opp. has more FT attempts	2-10
VT makes more 3-pointers	10-7
Opp. makes more 3-pointers	6-5
VT wins turnover battle	11-5
Opp. wins turnover battle Turnovers are tied	4-7 1-
VT scores 100+	1-(
VT scores 90-99 points	2-0
VT scores 80-89 points	5-
VT scores 70-79 points	7-5
VT scores 60-69 points	1-4
VT scores 50-59 points	0-3
VT scores < 50 points	0-0
Opp. scores > 99 points	0-0
Opp. scores 90-99 points	0-
Opp. scores 80-89 points	0-2
Opp. scores 70-79 points	7-7
Opp. scores 60-69 points	3-
Opp. scores 50-59 points	4-(
Opp. scores < 50 points	2-(
Playing on Monday	<u>Z-</u>
Playing on Monday Playing on Tuesday Playing on Wednesday	2-
Playing on Thursday	2-2
Playing on Friday	1-
Playing on Saturday	5-
Playing on Sunday	2-
In November	5-3
In December	4-
In January	4-4
In February	2-5
<u>In March</u>	J-(
Playing during the day	3-5
Playing at night	13-8
Wearing White	11-3
Wearing Maroon	1-4
Wearing Orange	2-4
Wearing Black	2-2

STARTING LINEUPS

W/L	
12-9	Sean Pedulla, Hunter Cattoor, MJ Collins, Robbie Beran, Lynn Kidd
0-1	Sean Pedulla, Hunter Cattoor, MJ Collins, Mekhi Long, Lynn Kidd
1-1	Sean Pedulla, Hunter Cattoor, Tyler Nickel, Robbie Beran, Lynn Kidd
1-1	Sean Pedulla, Hunter Cattoor, Tyler Nickel, Mekhi Long, Lynn Kidd
0-1	Sean Pedulla, MJ Collins, Tyler Nickel, Robbie Beran, Lynn Kidd
2-0	Brandon Rechsteiner, Hunter Cattoor, Tyler Nickel, Mekhi Long, Lynn Kidd

Margin of Victory/Defeat

	- 1	2	5	4	5	6	/	8	9	10	11-19	20+
Wins	-	-	-	-	1	1	2	1	1	-	4	6
Losses	-	1	1	1	-	-	-	3	-	1	4	2

Most First Half Points Most Second Half Points

Virginia Tech 53 vs. Clemson (1/10/24) Virginia Tech 55 (2x), last vs. Wofford (11/19/23) Opponents 50 by North Carolina (2/17/24) Opponents 56 by Miami (2/3/24)

Fewest Second Half Points

Fewest First Half Points

Virginia Tech18 at Virginia (1/17/24)Virginia Tech26 vs. FAU (11/26/23)Opponents16 (2x), last by Virginia (2/19/24)Opponents25 by Virginia (2/19/24)

Largest Halftime Lead Largest Margin of Victory

Virginia Tech26 vs. Coppin State (11/6/23)Virginia Tech45 vs. Coppin State (11/6/23)Opponents20 by Wake Forest (12/30/23)Opponents34 by FAU (11/26/23)

MISCELLANEOUS

MITACELLAMEAA	1						
How 1st Points Were S	cored	Rebounds Leader		Blocks Leader		15+ Rebounds	
Layup	8	Robbie Beran	4	Robbie Beran	16	Lynn Kidd	2
3FG	9	Hunter Cattoor	1	Hunter Cattoor	4		
Jumper	6	Lynn Kidd	15	MJ Collins	2	20+ Rebounds	
Dunk	2	Mekhi Long	5	Lynn Kidd	8	-	-
Free Throw	4	Sean Pedulla	6	Mekhi Long	2		
Tip-in	-	Mylyjael Poteat	3	Tyler Nickel	3	5+ Assists	
				Sean Pedulla	1	Hunter Cattoor	1
Scored VT's 1st Po	oints	Assists Leader		Mylyjael Poteat	4	MJ Collins	3
Robbie Beran	3	Robbie Beran	2	Patrick Wessler	1	Tyler Nickel	1
Hunter Cattoor	7	Hunter Cattoor	4			Sean Pedulla	14
MJ Collins	3	MJ Collins	4	10+ Points		Brandon Rechstein	er 1
Lynn Kidd	8	Lynn Kidd	3	Robbie Beran	5	Jaydon Young	1
Tyler Nickel	1	Mekhi Long	1	Hunter Cattoor	24		
Sean Pedulla	7	Tyler Nickel	4	MJ Collins	7	10+ Assists	
		Sean Pedulla	20	Lynn Kidd	21	Sean Pedulla	1
First Off VT Bench	1	Mylyjael Poteat	1	Tyler Nickel	14	Brandon Rechstein	er 1
Robbie Beran	2	Brandon Rechsteir	ner 5	Brandon Rechstei	ner 1		
MJ Collins	1	Patrick Wessler	1	Sean Pedulla	20	5+ Steals	
Mekhi Long	11	Jaydon Young	1	Mylyjael Poteat	6	-	-
Tyler Nickel	6						
Mylyjael Poteat	22	Steals Leader		20+ Points		5+ Blocks	
Brandon Rechsteir	ner 2	Robbie Beran	6	Hunter Cattoor	2	-	-
		Hunter Cattoor	11	MJ Collins	1		
Points Leader		MJ Collins	7	Lynn Kidd	4	Double-Doubles	
Hunter Cattoor	11	Lynn Kidd	5	Tyler Nickel	1	Lynn Kidd	5
MJ Collins	3	Mekhi Long	3	Sean Pedulla	6	Sean Pedulla	2
Lynn Kidd	8	Tyler Nickel	8				
Sean Pedulla	10	Sean Pedulla	12	30+ Points		Triple-Doubles	
Mylyjael Poteat	1	Mylyjael Poteat	2	Lynn Kidd	1	-	-
		Brandon Rechsteir		Sean Pedulla	2		
		Jaydon Young	2				
				10+ Rebounds			
				Robbie Beran	1		
				Lynn Kidd	6		
				Sean Pedulla	1		

THE LAST TIME

LAST TIME VIRGINIA TECH...

FROM THE STREET THE ST	
Scored 100+ points and won	100-55, vs. Coppin State, 11/6/23
Scored 100+ points and lost	100-104 (20T), vs. Maryland, 2/27/10
Played in OT	65-70 (OT), at Boston College, 12/21/22
Played in consecutive OTs	82-77 (OT), vs. UAB, 11/28/15;
Played in 20T	79-81 (OT), vs. Northwestern, 12/1/15
Played in 2OT Played in 3OT	79-77 (20T), vs. North Carolina, 1/22/20 95-102 (30T), vs. Miami (Fla.), 2/19/20
Scored 100+ points	100-55, vs. Coppin State, 11/6/23
Scored 90-99 points	91-67, vs. Georgia Tech, 1/27/24
Scored 80-89 points	87-76, vs. Wake Forest, 3/2/24
Scored 70-79 points	71-84, at Syracuse, 2/27/24
Scored 60-69 points	64-79, at Pitt, 2/24/24
Scored 50-59 points	57-65, at Virginia, 1/17/24
Scored 40-49 points	47-24, at #23 NC State, 2/2/19
Scored 30-39 points	39-65, at #19 Virginia, 1/4/20
Scored 20-29 points	27-40, at McGuire Hospital, 2/2/46
Scored 10-19 points	16-45, at Virginia, 1/30/39
Scored less than 10 points	9-29, vs. North Carolina, 1/12/35
Allowed 100+ points	95-102 (3OT), vs. Miami (Fla.), 1/19/20
Allowed 90-99 points	81-96, at #7 North Carolina, 2/17/24
Allowed 80-89 points	71-84, at Syracuse, 2/27/24
Allowed 70-79 points	87-76, vs. Wake Forest, 3/2/24
Allowed 60-69 points	91-67, vs. Georgia Tech, 1/27/24
Allowed 50-59 points	77-55, vs. American, 12/21/23
Allowed 40-49 points	75-41, vs. Virginia, 2/19/24
Allowed 30-39 points	65-39, vs. Radford, 11/15/21
Allowed 20-29 points Allowed 10-19 points	47-24, at #23 NC State, 2/2/19 60-19, vs. Lynchburg, 1/9/46
Allowed less than 10 points	28-9, vs. Hampden-Sydney, 1/17/1923
Scored at least 60 points in a half	66, 2nd Half, vs. The Citadel, 11/12/17
Largest margin of victory	83, vs. Randolph-Macon (87-4), 1/10/1911
Largest margin of victory in ACC	38, vs. Wake Forest (84-46), 2/27/21
Defeated a ranked opponent on the road	47-24, at #23 NC State, 2/2/19
Defeated a ranked opponent at home	87-72, vs. #21 Clemson, 1/10/24
Defeated a ranked opponent on a neutral court	82-67, vs. #7 Duke, 3/12/22
Defeated a defending national champion	65-51, vs. #8 Virginia, 1/30/21
Held opponent without a double-figure scorer	65-39, vs. Radford, 11/15/21
Failed to have a double-figure scorer	41-57, vs. Temple, 2/25/96
Had 5 or more players score in double figures	6, at #7 North Carolina, 2/17/24
Had 6 or more players score in double figures	at #7 North Carolina, 2/17/24
Had 7 or more players score in double figures	vs. Cornell, 12/8/21
Did not make a 3FG	at Providence, 2/1/03
Opponent did not make a 3FG	vs. Virginia, 2/14/22
Did not shoot a FT in the first half	vs. Miami, 1/13/24
Did not shoot a FT in the second half	at Syracuse, 2/27/24
Opponent did not shoot a FT	vs. Merrimack, 11/21/21
Opponent did not make a FT	vs. Florida State, 3/4/23
Held an opponent under 10 points in a half Held an opponent under 20 points in a half	9, vs. Eastern Michigan (1H), 12/22/11
Had double-figure blocked shots	17, vs. Pitt (1H), 2/7/22 10, vs. Wake Forest, 2/27/21
Came back from a double-figure deficit to win	15, vs. Wake Forest, 3/2/24
Lost a double-digit lead	10, at Miami, 2/3/24
Led by 20 or more points at halftime	20, vs. Virginia, 2/19/24
Had 20-29 assists in a game	20, vs. Wake Forest, 3/2/24
Had 30 or more assists	36, vs. The Citadel, 11/12/17
Held a team under 20 percent from the floor	16.7%, at No. 23/22 NC State, 2/2/19
Held a team under three made FGs in a half	2, vs. Notre Dame, 1/10/21
Won an ACC Tournament Championship	82-67, vs. #7 Duke, 3/12/22
Won an NCAA Tournament game	67-58, vs. Liberty, 3/24/19

WHAT'S A HOKIE?

The answer leads all the way back to 1896 when Virginia Agricultural and Mechanical College changed its name to Virginia Polytechnic Institute. With the change came the necessity for writing a new cheer and a contest for such a purpose was held by the student body.

Senior O.M. Stull won first prize for his "Hokie" yell which is still used today. Later, when asked if "Hokie" had any special meaning, Stull explained the word was solely the product of

his imagination and was used only as an attention-getter for his yell. It soon became a nickname for all Tech teams and for those people loyal to Tech athletics.

The official university school colors - Chicago Maroon and Burnt Orange - also were introduced in 1896. The colors were chosen by a committee because they made a 'unique combination' not worn elsewhere at the time. The official definition of "Hokie" is "a loyal Virginia Tech Fan."



OUR NAME

When referring to our name, we ask that you use Virginia Tech, Hokies or Tech - and not 'Vah Tech.' Thank you!

THE LAST TIME

LAST TIME A VIRGINIA TECH PLAYER...

Recorded a double-double	Lynn Kidd (12 pts./15 rebs.), vs. Florida State, 2/13/24
Recorded a triple-double	Justyn Mutts (12 pts./14 rebs./11 ast.), vs. Syracuse, 2/12/22
Two Tech players recorded double-doubles in same game	Sean Pedulla (15 pts./10 asts.) & Lynn Kidd (14 pts./11 rebs.), vs. Coppin State,
	11/6/23
Two Tech players recorded double-doubles in consecutive games	vs. North Carolina (ACC Tournament), 3/13/09;
	vs. Duquesne (NIT), 3/18/09
Had five or more steals	Sean Pedulla (5), at Georgia Tech, 2/15/23
Had 10 or more assists in a game	Brandon Rechsteiner (11), vs. American, 12/21/23
Had 20 or more rebounds in a game	Jeff Allen (21), vs. Longwood, 12/14/08
Two Tech players with double-figure rebounds	Grant Basile (10) and Lynn Kidd (10), vs. Delaware State, 11/7/22
Two Tech players had five or more assists	Sean Pedulla (6) & MJ Collins (5), vs. Wake Forest, 3/2/24
Three Tech players had five or more assists	Justyn Mutts (8), Hunter Cattoor (8) & Grant Basile (5),
	vs. Syracuse, 1/28/23
Four Tech players had five or more assists	Kerry Blackshear Jr. (8), Devin Wilson (7), Justin Robinson (7) &
	Chris Clarke (5), vs. The Citadel, 11/12/17
Three Tech players made five or more 3FG	Nahiem Alleyne (5), Jalen Cone (5) & Isaiah Wilkins (5),
5:11	vs. Delaware State, 11/20/19
Eight or more Tech players made a 3FG	8 players, at Pitt, 2/5/22
Two Tech players scored 20 or more points	Hunter Cattoor (26) & Lynn Kidd (21), vs. Wake Forest, 3/2/24
Three Tech players scored 20 or more points	Nickeil Alexander-Walker (25), Ahmed Hill (23) & Justin Robinson (23),
T Tkk	vs. #23 Purdue, 11/18/18
Two Tech players scored 20 or more points in consecutive games	Nickeil Alexander-Walker & Kerry Blackshear Jr., 11/10/17 & 11/12/17
Tech player scored 30 or more points in consecutive games	Sean Pedulla, 1/10/24 & 1/13/24
Tech freshman scored 20 or more points in a game	Sean Pedulla (20), at Florida State, 1/29/22
Three Tech freshmen scored in double figures in a game	Hunter Cattoor (14), Jalen Cone (11) & Lander Nolley II (10),
Four Tech freshmen scored in double figures in a game	vs. North Carolina, 3/10/20 Landers Nolley II (21), Tyrece Radford (21), Jalen Cone (15) &
Tour Tech freshinten scored in double figures in a game	Nahiem Alleyne (10), at Wake Forest, 1/14/20
Tech player scored 30-39 points in a game	Sean Pedulla (33), vs. Miami, 1/13/24
Tech player scored 40-49 points in a game	Dorenzo Hudson (41), vs. Seton Hall, 1/2/10
Tech player scored 50+ points in a game	Bimbo Coles (51), vs. Southern Miss, 2/6/88
Tech player had consecutive double-doubles	Justyn Mutts, 11/17/22, 11/18/22
Tech player had three consecutive double-doubles	Keve Aluma, 1/27/21, 1/30/21, 2/3/21
Tech freshman had consecutive double-doubles	Kerry Blackshear Jr., 12/13/15, 12/19/15
Tech allowed a triple-double	Dennis Smith Jr. (27 pts./11 rebs./11 ast.), at NC State, 1/4/17
Tech had a walk-on score double figures	Christian Beyer (13), vs. Alabama A&M, 12/14/14





CAREER RECORDS

Overall Record	388-308
Conference Games	218-172
Non-Conference Games	165-133
Conference Tournament	25-15
NCAA Tournament	1-7
Overtime Games	20-17
One-Point Games	12-15
vs. AP Top 25	10-32

VS. CURRENT ACC HEAD COACHES

Conch	AII	VT	Mofford
Coach	All	<u>VT</u>	Wofford
Earl Grant	1-3	1-3	
Brad Brownell	5-5	5-3	0-2
Jon Scheyer	1-2	1-2	
Leonard Hamilton	3-2	3-2	
Damon Stoudamire	1-0	1-0	-
Kenny Payne	2-0	2-0	-
Jim Larrañaga	4-8	3-7	1-1
Kevin Keatts	3-3	3-3	
Hubert Davis	2-3	2-3	
Micah Shrewsberry	1-1	1-1	-
Jeff Capel III	4-2	4-2	
Adrian Autry	0-1	0-1	-
Tony Bennett	4-6	4-5	0-1
Steve Forbes	9-6	3-3	6-3
Total	40-42	33-35	7-7

vs. Coach Young

vs. couch roung	
Earl Grant	3-1 at BC
Brad Brownell	5-5 at Clemson
Jon Scheyer	2-1 at Duke
Leonard Hamilton	2-3 at Florida State
<u>Damon Stoudamire</u>	0-1 at Georgia Tech
Kenny Payne	0-2 at Louisville
Jim Larrañaga	0-1 at GMU; 8-3 at Miami
Kevin Keatts	3-3 at NC State
<u>Hubert Davis</u>	3-2 at UNC
Micah Shrewsberry	1-0 at ND; 0-1 at Penn St.
Jeff Capel III	2-4 at Pitt
Adrian Autry	1-0 at Syracuse
Tony Bennett	6-4 at UVA
Steve Forbes	3-6 at ETSU; 3-3 at Wake

► COACH YOUNG: CAREER BREAKDOWN

Season	School	Ove	erall	Confe	rence	Finish	Postseason	Ranking	RPI/NET
2002-03	Wofford	14-15	.483	8-8	.500	T6th	-	-/-	219
2003-04	Wofford	9-20	.310	4-12	.250	T10th	-	-/-	273
2004-05	Wofford	14-14	.500	7-9	.438	8th	-	-/-	225
2005-06	Wofford	11-18	.379	6-9	.400	9th	-	-/-	287
2006-07	Wofford	10-20	.333	5-13	.278	T9th	-	-/-	295
2007-08	Wofford	16-16	.500	8-12	.400	8th	-	-/-	191
2008-09	Wofford	16-14	.533	12-8	.600	4th	-	-/-	177
2009-10	Wofford	26-9	.743	15-3	.833	1st	NCAA First Round	-/-	73
2010-11	Wofford	21-13	.618	14-4	.778	T1st	NCAA First Round	-/-	105
2011-12	Wofford	19-14	.576	12-6	.667	T2nd	CBI	-/-	178
2012-13	Wofford	13-19	.406	7-11	.389	T8th	-	-/-	253
2013-14	Wofford	20-13	.606	11-5	.688	T3rd	NCAA First Round	-/-	152
2014-15	Wofford	28-7	.800	16-2	.889	1st	NCAA First Round	RV/-	49
2015-16	Wofford	15-17	.469	11-7	.611	T3rd	-	-/-	202
2016-17	Wofford	16-17	.485	10-8	.556	T4th	-	-/-	189
2017-18	Wofford	21-13	.618	11-7	.611	T4th	CIT	-/-	141
2018-19	Wofford	30-5	.857	18-0	1.000	1st	NCAA Second Round	19/18	14
<u>Totals</u>	17 Seasons 2	99-244	.551	175-124	.585				
2019-20	Virginia Tech	16-16	.500	7-13	.350	T10th	-	-/-	92
2020-21	Virginia Tech	15-7	.682	9-4	.692	3rd	NCAA First Round	25/RV	51
2021-22	Virginia Tech	23-13	.639	11-9	.550	7th	NCAA First Round	RV/RV	27
2022-23	Virginia Tech	19-15	.559	8-12	.400	11th	NIT First Round	-/-	75
2023-24	Virginia Tech	16-13	.552	8-10	.444	-	-	-/-	60
Totals	5 Seasons	89-64	.582	43-48	.473				
Overall	22 Seasons 3	88-308	.557	218-172	.559				

► THE YOUNG FILE

Born	5/1/1963
Hometown	Radford, Virginia
Wife	Margaret
Children	Cooper, Davis
Education	Emory & Henry, 1986
Joined Tech Staff	4/7/2019
Years as College Head Co	oach 22
Years as College Coach	38

Coaching Career

<u>1986-88</u>	Assistant Coach, Emory & Henry
1988-89	Graduate Assistant, Radford
1989-98	Assistant Coach, Wofford
1998-02	Associate Head Coach, Wofford
2002-19	Head Coach, Wofford
2019-pr.	Head Coach, Virginia Tech

► ACCOMPLISHMENTS

Seven NCAA Tournaments

2022, 2021, 2019, 2015, 2014, 2011, 2010

One ACC Tournament Championship 2022

Five SoCon Tournament Championships 2019, 2015, 2014, 2011, 2010

Four SoCon Regular-Season Titles 2019, 2015, 2011, 2010

Two-time National Coach of the Year 2019 (Sporting News), 2010 (Hugh Durham)

Three AP All-America Selections

Fletcher Magee (2018-19), Karl Cochran (2014-15), Noah Dahlman (2009-10)

O HUNTER CATTOOR

GRADUATE STUDENT Guard | 6-3 | 200 | M.A. in Education, Liberal Arts and Human Sciences Orlando, Florida | Bishop Moore



Last name pronounced: cuh-TOUR

- 2022 ACC Tournament MVP; 31 points vs. Duke in title game.
- MVP of Basketball Hall of Fame Shootout vs. St. Bonaventure.
- · One of Tech's top threats from three.
- Had 12 games of hitting three or more 3FGs in back-to-back seasons (2020-22).
- Reached double-figure scoring 17 times as a junior.
- Erupted for nine 3-pointers (tied single-game program record) at Florida State, which was the turning point in the Hokies' 2021-22 season.
- Originally committed to Wofford, but signed with the Hokies after Virginia Tech's hiring of Mike Young.
- Four-year letterwinner at Bishop Moore High School.
- Scored 1,420 points in high school. Was a 3-star recruit (247 Sports).
- Also played quarterback on Bishop Moore's football team.
- Wants to coach basketball when playing career is over.

SEASON/CAREER BESTS

POINTS

Season 26 vs. Wake Forest (3/2/24) Career 31 vs. Duke (3/12/22)

REBOUNDS

Season 6 (2x), last at Wake Forest (12/30/23) Career 9 vs. Radford (11/15/21)

ASSISTS

Season 5 vs. Georgia Tech (1/27/24) Career 8 vs. Syracuse (1/28/23)

BLOCKS

Season 1 (5x), last at Syracuse (2/27/24) Career 3 vs. Wake Forest (2/27/21)

STEALS

Season 3 (2x), last vs. Boston College (1/23/24) Career 4 (2x), last vs. Miami (2/21/23)

MINUTES

Season 40 vs. South Carolina (11/10/23) Career 40 (4x), last vs. South Car. (11/10/23)

FIELD GOALS MADE

Season 9 vs. Wake Forest (3/2/24) Career 11 vs. Duke (3/12/22)

FIELD GOALS ATTEMPTED

Season 16 at Notre Dame (2/10/24) Career 16 (2x), last at Notre Dame (2/10/24)

3-PT. FIELD GOALS MADE

Season 5 (4x), last vs. Wake Forest (3/2/24) Career 9 at Florida State (1/29/22)

3-PT. FIELD GOALS ATTEMPTED

Season 11 (2x), last at Notre Dame (2/10/24) Career 11 (3x), last at Notre Dame (2/10/24)

FREE THROWS MADE

Season 8 at NC State (1/20/24) Career 8 at NC State (1/20/24)

FREE THROWS ATTEMPTED

Season 10 at NC State (1/20/24) Career 10 at NC State (1/20/24)

2023-24 GAME-BY-GAME STATS

				Tota	I	3-Point	ers	Free ti	nrows		Rebo	unds	5							
Opponent	Date	GS	MIN	FG-FGA	PCT	3FG-3FGA	PCT	FT-FTA	PCT	OFF	DEF	тот	AVG	PF	Α	то	BLK	STL	PTS	AVG
Coppin St.	11/06/2023	*	26:17	3-5	.600	3-5	.600	4-4	1.000	0	2	2	2.0	2	4	1	1	1	13	13.0
vs South Carolina	11/10/2023	*	40:00	4-12	.333	3-10	.300	2-2	1.000	0	4	4	3.0	3	0	0	0	0	13	13.0
Campbell	11/15/2023	*	35:01	4-11	.364	4-9	.444	0-0	.000	0	4	4	3.3	0	0	0	0	0	12	12.7
Wofford	11/19/2023	*	28:48	5-8	.625	4-7	.571	3-3	1.000	0	2	2	3.0	2	3	2	0	1	17	13.8
vs Boise St.	11/23/2023	*	36:51	5-11	.455	5-10	.500	4-5	.800	0	1	1	2.6	3	1	1	0	1	19	14.8
vs Iowa St.	11/24/2023	*	25:42	4-9	.444	3-7	.429	7-8	.875	0	3	3	2.7	5	1	1	0	1	18	15.3
vs Fla. Atlantic	11/26/2023	*	30:55	4-13	.308	0-8	.000	3-3	1.000	0	0	0	2.3	2	0	2	0	0	11	14.7
at Auburn	11/29/2023	*	31:57	4-11	.364	1-6	.167	7-9	.778	1	5	6	2.8	3	1	3	0	0	16	14.9
Louisville	12/03/2023	*	38:27	3-6	.500	1-3	.333	5-5	1.000	1	2	3	2.8	2	2	2	0	3	12	14.6
Valparaiso	12/09/2023	*	33:26	5-9	.556	3-6	.500	6-6	1.000	0	3	3	2.8	1	3	2	0	1	19	15.0
Vermont	12/16/2023	*	21:44	3-8	.375	2-5	.400	2-2	1.000	0	2	2	2.7	2	1	1	1	2	10	14.5
American	12/21/2023	*	27:26	3-6	.500	2-5	.400	1-2	.500	0	2	2	2.7	3	2	1	1	2	9	14.1
at Wake Forest	12/30/2023	*	32:36	5-7	.714	1-3	.333	3-3	1.000	0	6	6	2.9	3	2	1	0	0	14	14.1
at Florida St.	01/06/2024	*	37:42	6-8	.750	5-6	.833	2-2	1.000	1	4	5	3.1	1	1	2	0	1	19	14.4
Clemson	01/10/2024	*	13:52	0-0	.000	0-0	.000	0-0	.000	0	0	0	2.9	1	1	1	0	1	0	13.5
at Virginia	01/17/2024	*	38:23	5-10	.500	2-5	.400	0-0	.000	0	4	4	2.9	4	3	1	0	2	12	13.4
at NC State	01/20/2024	*	33:22	4-8	.500	3-6	.500	8-10	.800	0	4	4	3.0	1	2	1	0	1	19	13.7
Boston College	01/23/2024	*	35:32	4-6	.667	3-5	.600	6-6	1.000	0	3	3	3.0	1	3	2	1	3	17	13.9
Georgia Tech	01/27/2024	*	38:07	4-7	.571	3-6	.500	0-1	.000	0	4	4	3.1	3	5	1	0	1	11	13.7
Duke	01/29/2024	*	39:28	5-8	.625	2-4	.500	3-3	1.000	0	0	0	2.9	1	0	0	0	1	15	13.8
at Miami (FL)	02/03/2024	*	37:21	6-13	.462	5-11	.455	2-3	.667	1	0	1	2.8	4	3	0	0	0	19	14.0
at Notre Dame	02/10/2024	*	35:07	7-16	.438	4-11	.364	0-0	.000	0	2	2	2.8	1	2	1	0	1	18	14.2
Florida St.	02/13/2024	*	38:36	6-12	.500	4-6	.667	4-4	1.000	1	3	4	2.8	1	3	0	0	0	20	14.5
at North Carolina	02/17/2024	*	34:07	3-10	.300	1-6	.167	4-4	1.000	0	4	4	2.9	2	3	2	0	0	11	14.3
Virginia	02/19/2024	*	24:59	2-6	.333	2-4	.500	0-0	.000	0	2	2	2.8	1	1	0	0	1	6	14.0
at Pittsburgh	02/24/2024	*	25:22	2-6	.333	1-4	.250	2-2	1.000	0	1	1	2.8	5	1	1	0	0	7	13.7
at Syracuse	02/27/2024	*	38:24	5-10	.500	2-6	.333	0-0	.000	0	1	1	2.7	4	4	0	1	2	12	13.7
Wake Forest	03/02/2024	*	37:28	9-15	.600	5-10	.500	3-4	.750	0	3	3	2.7	0	2	0	0	1	26	14.1
Totals		28	917:01	120-251	.478	74-174	.425	81-91	.890	5	71	76	2.7	61	54	29	5	27	395	14.1

Player Averages

Games Played	Minutes/ game	Points/ game	FG Pct	Pct Pct FT Pct		Rebounds/ game	Assists/ game	Turnovers/ game	Assist/Turnover ratio	Steals/ game	Blocks/ game
28	32.8	14.1	47.8	42.5	89.0	2.7	1.9	1.0	1.9	1.0	0.2

PRODUCTION TRACKER

	This Season	Career
Scored 10+ Points	24	79
Scored 20+ Points	2	8
Led Tech in Scoring	11	22
Made 3+ 3FGs	15	55
Led Tech in 3FGM	18	64
Shot over 40% from 3	18	83
Had a Double-Double	-	-
Had Multiple Assists	16	73
Had Multiple Steals	6	39



SEASON	TEAM	GP-GS	MIN/AVG	FG-FGA	FG%	3FG-3FGA	3FG%	FT-FTA	FT%	OFF	DEF	тот	AVG	PF-FO	Α	то	BLK	STL	PTS	AVG
2019-20	VT	31-3	628/20.3	69-165	.418	51-127	.402	14-22	.636	4	73	77	2.5	44-0	35	16	4	31	203	6.5
2020-21	VT	22-2	492/22.3	57-125	.456	39-90	.433	34-43	.791	2	39	41	1.9	34-1	30	26	11	20	187	8.5
2021-22	VT	36-36	1183/32.9	121-278	.435	83-199	.417	36-50	.720	12	131	143	4.0	80-0	73	36	6	39	361	10.0
2022-23	VT	30-30	1024/34.1	104-242	.430	78-184	.424	39-51	.765	8	104	112	3.7	56-0	71	28	4	30	325	10.8
2023-24	VT	28-28	917/32.8	120-251	.478	74-174	.425	81-91	.890	5	71	76	2.7	61-2	54	29	5	27	395	14.1
TOTA	AL	147-99	4244/28.9	471-1061	.444	325-774	.420	204-257	.794	31	418	449	3.1	275-3	263	135	30	147	1471	10.0

2 MJ COLLINS

SOPHOMORE Guard | 6-4 | 195 | Communication

Clover, South Carolina | Combine Academy



- Should see a jump in production as a sophomore; has focused a great deal of time on his 3-point shot in the offseason.
- Coach Young would like to see MJ defend the opponent's best guard, taking that load off Cattoor.
- Hit the game-winning shot against Duke on Jan. 23, 2023.
- A two-year letterwinner at Westminster Catawba before transferring to Combine Academy for his
- Combine ended the season ranked No. 20 in the country with a 25-5 record and a state championship in 2021-22.
- All-state, all-conference and the Male Athlete of the Year after averaging 23 points per game as a
- Tabbed the second-best player in the state of South Carolina and the 27th-best combo guard nationally, according to 247Sports.
- Four-star recruit and ranked 22nd at his position by ESPN.
- · Chose the Hokies over Clemson, Oklahoma, Providence, South Florida and East Tennessee State.
- · His sister, Reneazia, won three state championships in track.

SEASON/CAREER BESTS

POINTS

Season 20 vs. Louisville (12/3/23) 20 vs. Louisville (12/3/23) Career

REBOUNDS

Season 7 vs. Miami (1/13/24) 8 vs. UNC (12/4/22) Career

ASSTSTS

Season 7 vs. Clemson (1/10/24) Career 7 vs. Clemson (1/10/24)

BLOCKS

Season 2 at Pitt (2/24/24) 2 at Pitt (2/24/24) Career

4 vs. Iowa State (11/24/23) Season 4 vs. Iowa State (11/24/23) Career

MINUTES

39 (2x), last at Syracuse (2/27/24) Season 39 (2x), last at Syracuse (2/27/24) Career

FIELD GOALS MADE

7 (2x), last at UNC (2/17/24) Season Career 7 vs. Duke (1/29/24)

FIELD GOALS ATTEMPTED

15 at UNC (2/17/24) Season Career 15 at UNC (2/17/24)

3-PT. FIELD GOALS MADE

3 (2x), last vs. Duke (1/29/24) Season 3 (3x), last vs. Duke (1/29/24) Career

3-PT. FIELD GOALS ATTEMPTED

6 (3x), last at UNC (2/17/24) Season 6 (3x), last at UNC (2/17/24)

FREE THROWS MADE

7 vs. Louisville (12/3/23) Season 7 vs. Louisville (12/3/23) Career

FREE THROWS ATTEMPTED

Season 7 vs. Louisville (12/3/23) 7 vs. Louisville (12/3/23)

2023-24 GAME-BY-GAME STATS

				Tota	al	3-Point	ers	Free t	hrows	F	Rebo	unds	5							
Opponent	Date	GS	MIN	FG-FGA	PCT	3FG-3FGA	PCT	FT-FTA	PCT	OFF	DEF	тот	AVG	PF	Α	TO F	3LK	STL	PTS	AVG
Coppin St.	11/06/2023	*	21:31	1-8	.125	0-3	.000	4-4	1.000	1	1	2	2.0	2	2	0	0	1	6	6.0
vs South Carolina	11/10/2023	*	17:51	1-3	.333	0-0	.000	0-0	.000	0	0	0	1.0	1	2	0	0	2	2	4.0
Campbell	11/15/2023	*	32:44	2-10	.200	0-3	.000	0-0	.000	0	3	3	1.7	0	4	1	1	2	4	4.0
Wofford	11/19/2023	*	26:23	2-5	.400	0-0	.000	2-2	1.000	0	3	3	2.0	1	3	0	0	0	6	4.5
vs Boise St.	11/23/2023	*	08:19	0-3	.000	0-1	.000	0-0	.000	0	0	0	1.6	3	0	0	0	0	0	3.6
vs Iowa St.	11/24/2023	*	27:46	1-8	.125	0-3	.000	2-2	1.000	1	4	5	2.2	1	3	2	0	4	4	3.7
vs Fla. Atlantic	11/26/2023	*	18:24	1-6	.167	0-1	.000	0-0	.000	0	0	0	1.9	0	0	2	0	3	2	3.4
Louisville	12/03/2023		23:49	5-10	.500	3-3	1.000	7-7	1.000	2	2	4	2.1	3	4	1	0	0	20	5.5
Valparaiso	12/09/2023		18:13	0-4	.000	0-2	.000	0-0	.000	0	1	1	2.0	1	1	2	0	0	0	4.9
American	12/21/2023		22:02	5-8	.625	1-3	.333	1-1	1.000	1	2	3	2.1	0	2	1	0	0	12	5.6
at Wake Forest	12/30/2023	*	19:33	0-3	.000	0-0	.000	0-0	.000	0	2	2	2.1	0	0	1	0	0	0	5.1
at Florida St.	01/06/2024		22:04	4-8	.500	2-5	.400	0-1	.000	1	3	4	2.3	1	1	1	0	0	10	5.5
Clemson	01/10/2024	*	32:39	1-5	.200	0-2	.000	0-0	.000	1	1	2	2.2	1	7	2	0	0	2	5.2
Miami (FL)	01/13/2024	*	34:17	1-6	.167	1-5	.200	3-4	.750	1	6	7	2.6	1	1	1	0	0	6	5.3
at Virginia	01/17/2024	*	33:59	1-3	.333	1-3	.333	0-0	.000	0	1	1	2.5	2	2	0	0	1	3	5.1
at NC State	01/20/2024	*	29:24	3-9	.333	1-3	.333	0-0	.000	1	2	3	2.5	1	1	3	0	1	7	5.3
Boston College	01/23/2024	*	33:10	5-12	.417	1-6	.167	0-0	.000	0	1	1	2.4	0	3	1	0	1	11	5.6
Georgia Tech	01/27/2024	*	33:39	3-9	.333	1-4	.250	0-0	.000	0	3	3	2.4	1	4	2	0	1	7	5.7
Duke	01/29/2024	*	33:57	7-13	.538	3-6	.500	0-0	.000	0	2	2	2.4	0	3	1	1	0	17	6.3
at Miami (FL)	02/03/2024	*	33:24	0-5	.000	0-3	.000	0-0	.000	0	3	3	2.5	1	3	0	0	1	0	6.0
at Notre Dame	02/10/2024	*	35:34	1-6	.167	0-4	.000	0-0	.000	1	2	3	2.5	2	5	1	0	0	2	5.8
Florida St.	02/13/2024	*	25:16	1-5	.200	1-3	.333	4-4	1.000	0	2	2	2.5	4	2	3	0	2	7	5.8
at North Carolina	02/17/2024	*	39:01	7-15	.467	2-6	.333	2-2	1.000	0	3	3	2.5	2	3	1	0	1	18	6.3
Virginia	02/19/2024	*	36:28	2-9	.222	0-3	.000	0-0	.000	1	4	5	2.6	1	5	3	0	0	4	6.3
at Pittsburgh	02/24/2024	*	35:51	4-10	.400	1-5	.200	0-0	.000	0	2	2	2.6	1	4	0	2	1	9	6.4
at Syracuse	02/27/2024	*	38:46	2-10	.200	1-5	.200	0-0	.000	0	1	1	2.5	0	1	2	0	0	5	6.3
Wake Forest	03/02/2024	*	33:44	5-7	.714	1-1	1.000	0-1	.000	0	1	1	2.4	2	5	2	0	1	11	6.5
Totals		23	767:48	65-200	.325	20-83	.241	25-28	.893	11	55	66	2.4	32	71	33	4	22	175	6.5

Player Averages

Games Played	Minutes/ game	Points/ game	FG Pct	3FG Pct	FT Pct	Rebounds/ game	Assists/ game	Turnovers/ game	Assist/Turnover ratio	Steals/ game	Blocks/ game
27	28.4	6.5	32.5	24.1	89.3	2.4	2.6	1.2	2.2	0.8	0.1

PRODUCTION TRACKER

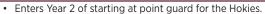
	This Season	Career
Scored 10+ Points	7	10
Scored 20+ Points	1	1
Led Tech in Scoring	3	3
Made multiple 3FGs	4	8
Led Tech in 3FGM	3	5
Shot over 40% from 3	4	13
Had a Double-Double	-	-
Had Multiple Assists	18	34
Had Multiple Steals	5	7



SEASON	TEAM	GP-GS	MIN/AVG	FG-FGA	FG%	3FG-3FGA	3FG%	FT-FTA	FT%	OFF	DEF	TOT	AVG	PF-FO	Α	то	BLK S	TL P	PTS A	AVG
2022-23	VT	34-16	840/24.7	49-141	.348	18-68	.265	24-30	.800	16	64	80	2.4	46-0	49	18	0	L2 1	140	4.1
2023-24	VT	27-23	768/28.4	65-200	.325	20-83	.241	25-28	.893	11	55	66	2.4	32-0	71	33	4 2	22 1	175	6.5
тоти	AL	61-39	1608/26.4	114-341	.334	38-151	.252	49-58	.845	27	119	146	2.4	78-0	120	51	4 3	34 3	315	5.2

3 SEAN PEDULLA

JUNIOR Guard | 6-1 | 195 | Sports Media and Analytics Edmond, Oklahoma | Edmond Memorial



Last name pronounced: puh-DOOL-uh

- Should emerge as a key leader on and off the court for Tech.
- Averaged 35.6 minutes per game as a sophomore a lot of responsibility and experience gained.
- Solid sharpshooter from downtown shot over 40% from three 18 times as a freshman.
- Posted a career-high 25 points vs. Florida State on March 4, 2023.
- · Guided Edmond Memorial to three state tournaments.
- Two-time all-state selection and COAC Offensive Player of the Year that averaged 17.6 points a game as a senior
- Rated the 165th-best prospect in the 2021 class on 247Sports.
- Tabbed the second-best player in the state of Oklahoma and the 25th-best point guard nationally, according to 247Sports.
- Chose the Hokies over Minnesota and Oklahoma State.
- One of Dominic and Bernadette Pedulla's nine children. His siblings JJ, Edmund and Claire won state championships in high school basketball, while Brendan won a state championship in rugby.

SEASON/CAREER BESTS

POINTS

Season 33 vs. Miami (1/13/24) Career 33 vs. Miami (1/13/24)

REBOUNDS

Season 10 vs. Miami (1/13/24) Career 10 vs. Miami (1/13/24)

ASSISTS

Season 10 vs. Coppin State (11/6/23) Career 10 vs. Coppin State (11/6/23)

BLOCKS

Season 1 vs. Boston College (1/23/24) Career 1(8x), last vs. Boston College (1/23/24)

STEALS

Season 4 vs. Clemson (1/10/24) Career 5 at Georgia Tech (2/15/23)

MINUTES

Season 39 vs. Duke (1/29/24)

Career 44 at Boston College (12/21/22)

FIELD GOALS MADE

Season 13 vs. Miami (1/13/24) Career 13 vs. Miami (1/13/24)

FIELD GOALS ATTEMPTED

Season 23 vs. Miami (1/13/24) Career 23 vs. Miami (1/13/24)

3-PT. FIELD GOALS MADE

Season 6 vs. Clemson (1/10/24) Career 6 (3x), last vs. Clemson (1/10/24)

3-PT. FIELD GOALS ATTEMPTED

Season 13 vs. Miami (1/13/24) Career 13 vs. Miami (1/13/24)

FREE THROWS MADE

Season 14 vs. Florida State (2/13/24) Career 14 vs. Florida State (2/13/24)

FREE THROWS ATTEMPTED

Season 16 vs. Florida State (2/13/24) Career 16 vs. Florida State (2/13/24)

2023-24 GAME-BY-GAME STATS

				Tota	ı	3-Pointe	ers	Free th	rows		Rebo	ounds	;							
Opponent	Date	GS	MIN	FG-FGA	PCT	3FG-3FGA	PCT	FT-FTA	PCT	OFF	DEF	тот	AVG	PF	Α	то	BLK	STL	PTS	AVG
Coppin St.	11/06/2023	*	26:16	5-11	.455	3-7	.429	2-2	1.000	1	3	4	4.0	2	10	2	0	2	15	15.0
vs South Carolina	11/10/2023	*	38:29	7-13	.538	3-6	.500	9-11	.818	1	8	9	6.5	1	5	2	0	1	26	20.5
Campbell	11/15/2023	*	25:50	2-9	.222	0-3	.000	1-2	.500	0	2	2	5.0	4	5	1	0	2	5	15.3
Wofford	11/19/2023	*	23:01	9-16	.563	0-0	.000	1-2	.500	1	4	5	5.0	2	2	1	0	0	19	16.3
vs Boise St.	11/23/2023	*	36:08	5-16	.313	1-3	.333	7-8	.875	0	6	6	5.2	1	7	3	0	2	18	16.6
vs Iowa St.	11/24/2023	*	32:56	5-9	.556	5-7	.714	2-2	1.000	0	4	4	5.0	2	6	5	0	1	17	16.7
vs Fla. Atlantic	11/26/2023	*	27:02	5-16	.313	0-4	.000	1-1	1.000	0	1	1	4.4	2	1	2	0	0	11	15.9
at Auburn	11/29/2023	*	27:42	0-9	.000	0-2	.000	4-6	.667	1	1	2	4.1	1	1	7	0	1	4	14.4
Louisville	12/03/2023	*	26:19	2-6	.333	0-3	.000	4-6	.667	1	4	5	4.2	4	4	4	0	0	8	13.7
Vermont	12/16/2023	*	16:21	2-5	.400	1-4	.250	2-2	1.000	0	2	2	4.0	1	1	0	0	0	7	13.0
at Wake Forest	12/30/2023	*	19:26	2-8	.250	1-4	.250	0-0	.000	0	2	2	3.8	2	2	6	0	0	5	12.3
at Florida St.	01/06/2024	*	33:42	9-17	.529	3-6	.500	5-8	.625	0	2	2	3.7	4	2	4	0	0	26	13.4
Clemson	01/10/2024	*	34:33	9-16	.563	6-10	.600	8-8	1.000	0	4	4	3.7	0	7	2	0	4	32	14.8
Miami (FL)	01/13/2024	*	38:30	13-23	.565	5-13	.385	2-2	1.000	3	7	10	4.1	3	4	6	0	1	33	16.1
at Virginia	01/17/2024	*	32:47	6-16	.375	4-9	.444	2-2	1.000	1	5	6	4.3	2	5	7	0	0	18	16.3
at NC State	01/20/2024	*	36:11	5-10	.500	1-3	.333	2-3	.667	0	2	2	4.1	3	9	7	0	0	13	16.1
Boston College	01/23/2024	*	36:48	5-13	.385	2-7	.286	4-4	1.000	0	6	6	4.2	5	4	6	1	1	16	16.1
Georgia Tech	01/27/2024	*	35:25	3-8	.375	3-6	.500	0-0	.000	0	2	2	4.1	1	5	1	0	0	9	15.7
Duke	01/29/2024	*	38:28	4-15	.267	0-6	.000	4-5	.800	0	3	3	4.1	2	6	1	0	1	12	15.5
at Miami (FL)	02/03/2024	*	35:41	8-18	.444	3-10	.300	2-6	.333	2	3	5	4.1	4	5	7	0	1	21	15.8
at Notre Dame	02/10/2024	*	33:47	4-12	.333	1-2	.500	4-5	.800	0	2	2	4.0	2	3	6	0	2	13	15.6
Florida St.	02/13/2024	*	29:30	2-9	.222	1-3	.333	14-16	.875	2	2	4	4.0	4	4	4	0	1	19	15.8
at North Carolina	02/17/2024	*	28:47	3-13	.231	0-4	.000	4-6	.667	2	4	6	4.1	1	5	1	0	2	10	15.5
Virginia	02/19/2024	*	28:21	2-8	.250	0-4	.000	4-4	1.000	0	5	5	4.1	0	1	0	0	1	8	15.2
at Pittsburgh	02/24/2024	*	33:53	7-14	.500	1-4	.250	11-13	.846	0	8	8	4.3	3	7	1	0	1	26	15.6
at Syracuse	02/27/2024	*	37:54	7-13	.538	2-4	.500	2-2	1.000	0	4	4	4.3	2	4	3	0	2	18	15.7
Wake Forest	03/02/2024	*	35:29	6-12	.500	3-5	.600	0-0	.000	2	2	4	4.3	2	6	1	0	3	15	15.7
Totals		27	849:16	137-335	.409	49-139	.353	101-126	.802	17	98	115	4.3	60	121	90	1	29	424	15.7

Player Averages

Games Played	Minutes/ game	Points/ game	FG Pct	3FG Pct	FT Pct	Rebounds/ game	Assists/ game	Turnovers/ game	Assist/Turnover ratio	Steals/ game	Blocks/ game
27	31.5	15.7	40.9	35.3	80.2	4.3	4.5	3.3	1.3	1.1	0.0

PRODUCTION TRACKER

	This Season	Career
Scored 10+ Points	20	56
Scored 20+ Points	6	13
Led Tech in Scoring	10	25
Made 3+ 3FGs	10	22
Led Tech in 3FGM	9	19
Shot over 40% from 3	10	43
Had a Double-Double	2	2
Had Multiple Assists	23	68
Had Multiple Steals	8	24



SEASON	TEAM	GP-GS	MIN/AVG	FG-FGA	FG%	3FG-3FGA	3FG%	FT-FTA	FT%	OFF	DEF	тот	AVG	PF-FO	Α	то	BLK	STL	PTS	AVG
2021-22	VT	36-0	464/12.9	62-145	.428	34-76	.447	36-40	.900	6	36	42	1.2	54-2	47	31	1	21	194	5.4
2022-23	VT	34-34	1212/35.6	179-430	.416	67-195	.344	85-99	.859	14	109	123	3.6	95-4	130	71	6	41	510	15.0
2023-24	VT	27-27	849/31.5	137-335	.409	49-139	.353	101-126	.802	17	98	115	4.3	60-1	121	90	1	29	424	15.7
TOT	AL	97-61	2525/26.0	378-910	.415	150-410	.366	222-265	.838	37	243	280	2.9	209-7	298	192	8	91	1128	11.6

4 MEKHI LONG

GRADUATE STUDENT Forward | 6-7 | 200 | Leadership

Bryans Road, Md. | Old Dominion



- · Versatile wing who has a knack for rebounding.
- Led the Sun Belt in double-doubles last season with 11.
- Averaged 10.7 points and 8.7 rebounds per game at ODU in 2022-23.
- Totaled 10 points and 11 rebounds against the Hokies in the Charleston Classic.
- Season-ending knee surgery on Feb. 16, 2024.

SEASON/CAREER BESTS

POINTS

Season 8 vs. Clemson (1/10/24) Career 25 vs. UMES (11/7/22)

REBOUNDS

Season 9 vs. FAU (11/26/23)

Career 19 at Coastal Carolina (1/28/23)

ASSISTS

Season 3 vs. Coppin State (11/6/23) Career 4 (3x), last vs. Va. Wesleyan (11/14/22)

BLOCKS

Season 2 (2x), last vs. Clemson (1/10/24) Career 4 vs. Longwood (11/26/21)

STEALS

Season 2 (3x), last vs. Louisville (12/3/23) Career 5 vs. UAB (2/13/22)

Career 5 vs. UAB (2/15/22)

MINUTES

Season 27 vs. Louisville (12/3/23) Career 42 at Georgia Southern (1/7/23)

FIELD GOALS MADE

Season 4 vs. Clemson (1/10/24) Career 7 (3x), last at Coastal Carolina (1/28/23)

FIELD GOALS ATTEMPTED

Season 9 vs. Clemson (1/10/24) Career 14 at App State (2/18/23)

3-PT. FIELD GOALS MADE

Season -

Career 3 (3x), last vs. Gardner-Webb (12/10/22)

3-PT. FIELD GOALS ATTEMPTED

Season 2 (2x), last vs. lowa State (11/24/23) Career 6 vs. James Madison (2/2/23)

FREE THROWS MADE

Season 3 at Auburn (11/29/23) Career 10 vs. UMES (11/7/22)

FREE THROWS ATTEMPTED

Season 5 at Auburn (11/29/23) Career 11 at Georgia Southern (1/7/23)

2023-24 GAME-BY-GAME STATS

				Tot	al	3-Point	ers	Free th	irows	ı	Rebo	unds	5							
Opponent	Date	GS	MIN	FG-FGA	PCT	3FG-3FGA	PCT	FT-FTA	PCT	OFF	DEF	тот	AVG	PF	Α	то	BLK :	STL	PTS	AVG
Coppin St.	11/06/2023		22:06	2-4	.500	0-1	.000	2-4	.500	1	3	4	4.0	3	3	0	0	2	6	6.0
vs South Carolina	11/10/2023		22:51	3-5	.600	0-0	.000	0-1	.000	1	0	1	2.5	3	2	0	0	2	6	6.0
Campbell	11/15/2023		13:05	0-2	.000	0-0	.000	1-2	.500	1	1	2	2.3	2	0	1	0	0	1	4.3
Wofford	11/19/2023		18:08	2-5	.400	0-2	.000	2-2	1.000	0	3	3	2.5	5	1	2	0	1	6	4.8
vs Boise St.	11/23/2023		11:55	2-2	1.000	0-0	.000	0-0	.000	1	4	5	3.0	3	1	1	0	0	4	4.6
vs Iowa St.	11/24/2023		23:59	1-4	.250	0-2	.000	2-2	1.000	1	7	8	3.8	2	1	2	0	0	4	4.5
vs Fla. Atlantic	11/26/2023		22:59	1-5	.200	0-0	.000	0-0	.000	2	7	9	4.6	2	1	2	0	0	2	4.1
at Auburn	11/29/2023		18:23	1-2	.500	0-0	.000	3-5	.600	3	4	7	4.9	5	0	2	0	0	5	4.3
Louisville	12/03/2023		27:20	1-3	.333	0-1	.000	2-4	.500	2	6	8	5.2	0	1	1	0	2	4	4.2
Valparaiso	12/09/2023	*	20:50	3-4	.750	0-0	.000	0-2	.000	4	2	6	5.3	1	2	2	0	1	6	4.4
Vermont	12/16/2023	*	15:45	1-5	.200	0-1	.000	0-0	.000	1	6	7	5.5	4	1	0	0	0	2	4.2
American	12/21/2023	*	19:23	1-1	1.000	0-0	.000	0-0	.000	0	4	4	5.3	1	2	1	0	0	2	4.0
at Wake Forest	12/30/2023	*	18:58	2-3	.667	0-1	.000	1-4	.250	2	3	5	5.3	2	0	2	1	0	5	4.1
at Florida St.	01/06/2024	*	18:58	1-3	.333	0-1	.000	2-4	.500	0	4	4	5.2	3	1	1	2	0	4	4.1
Clemson	01/10/2024		20:29	4-9	.444	0-1	.000	0-0	.000	3	4	7	5.3	1	0	2	2	0	8	4.3
Miami (FL)	01/13/2024		15:03	0-0	.000	0-0	.000	0-0	.000	0	3	3	5.2	1	1	1	1	0	0	4.1
at Virginia	01/17/2024		08:39	1-3	.333	0-1	.000	0-0	.000	0	2	2	5.0	0	0	0	0	0	2	3.9
at NC State	01/20/2024		13:42	0-2	.000	0-1	.000	0-0	.000	0	3	3	4.9	3	1	0	0	0	0	3.7
Totals		5	332:34	26-62	.419	0-12	.000	15-30	.500	22	66	88	4.9	41	18	20	6	8	67	3.7

Player Averages

Games Played	Minutes/ game	Points/ game	FG Pct	3FG Pct	FT Pct	Rebounds/ game	Assists/ game	Turnovers/ game	Assist/Turnover ratio	Steals/ game	Blocks/ game
18	18.5	3.7	41.9	0.0	50.0	4.9	1.0	1.1	0.9	0.4	0.3

PRODUCTION TRACKER

	This Season	Career
Scored 10+ Points	-	29
Led Tech in Scoring	-	-
Had 10+ Rebounds	-	19
Led Tech in Rebounding	5	5
Had a Double-Double	-	13
Had Multiple Blocks	2	14
Led Tech in Blocks	2	2
Shot over 50% from the floor	7	31
Shot 5+ Free Throws	1	13



SEASON	TEAM	GP-GS	MIN/AVG	FG-FGA	FG%	3FG-3FGA	3FG%	FT-FTA	FT%	OFF	DEF	TOT	AVG	PF-FO	Α	то	BLK	STL	PTS	AVG
2019-20	URI	30-1	395/13.2	31-93	.333	7-24	.292	23-42	.548	28	41	69	2.3	55-2	5	20	7	21	92	3.1
2020-21	ODU	19-3	329/17.3	31-79	.392	7-25	.280	20-31	.645	20	44	64	3.4	28-0	12	9	5	13	89	4.7
2021-22	ODU	32-31	1046/32.7	89-207	.430	9-36	.250	77-118	.653	78	141	219	6.8	83-3	46	46	25	52	264	8.3
2022-23	ODU	30-29	981/32.7	106-242	.438	28-78	.359	82-124	.661	73	188	261	8.7	78-1	38	50	16	46	322	10.7
2023-24	VT	18-5	333/18.5	26-62	.419	0-12	.000	15-30	.500	22	66	88	4.9	41-2	18	20	6	8	67	3.7
TOTAL F	OR VT	18-5	333/18.5	26-62	.419	0-12	.000	15-30	.500	22	66	88	4.9	41-2	18	20	6	8	67	3.7
тот	AL	129-69	3083/23.9	283-683	.414	51-175	.291	217-345	.629	221	480	701	5.4	285-8	119	145	59	140	834	6.5

5 PATRICK WESSLER

R-FRESHMAN Center | 7-0 | 245 | Marketing Management Matthews, North Carolina | Combine Academy



Last name pronounced: WES-lerr

Redshirted the 2022-23 season.

• Invited to the Allen Iverson 24K Showcase game in Memphis.

- Played his final two seasons at Combine Academy where he guided the program to a state championship in 2021-22.
- Averaged 18 points, 14 rebounds and 2.3 blocks as a senior, while Combine ended the season ranked No. 20 in the country with a 25-5 record.
- Named 2020-21 HoopState Network Sixth Man of the Year.
- Played his freshman and sophomore seasons at David W. Butler High School in Matthews, N.C.
- Southwestern 4A Conference Player of the Year.
- · Competed for CC Elite on the AAU circuit.
- Rated the 148th-best prospect in the 2022 class by 247Sports; Tabbed the third-best player in the state of North Carolina and the 24th-best center nationally, according to 247Sports.
- Chose the Hokies over Providence, Southern Cal, NC State and Ole Miss.

SEASON/CAREER BESTS

POINTS

Season 4 vs. American (12/21/23) Career 4 vs. American (12/21/23)

REBOUNDS

Season 2 (4x), last at UNC (2/17/24) Career 2 (4x), last at UNC (2/17/24)

ASSISTS

Season 1 vs. FAU (11/26/23) Career 1 vs. FAU (11/26/23)

BLOCKS

Season 1 (4x), last vs. Virginia (2/19/24) Career 1 (4x), last vs. Virginia (2/19/24)

STEALS

Season -Career -

MINUTES

Season 7 vs. American (12/21/23) Career 7 vs. American (12/21/23)

FIELD GOALS MADE

Season 2 vs. American (12/21/23) Career 2 vs. American (12/21/23)

FIELD GOALS ATTEMPTED

Season 3 vs. American (12/21/23) Career 3 vs. American (12/21/23)

3-PT. FIELD GOALS MADE

Season -Career -

3-PT. FIELD GOALS ATTEMPTED

Season 1 at Wake Forest (12/30/23) Career 1 at Wake Forest (12/30/23)

FREE THROWS MADE

Season 1 (2x), last vs. Vermont (12/16/23) Career 1 (2x), last vs. Vermont (12/16/23)

FREE THROWS ATTEMPTED

Season 2 (2x), last vs. Vermont (12/16/23) Career 2 (2x), last vs. Vermont (12/16/23)

2023-24 GAME-BY-GAME STATS

				Tota	al	3-Point	ers	Free th	rows		Rebo	unds	5							
Opponent	Date	GS	MIN	FG-FGA	PCT	3FG-3FGA	PCT	FT-FTA	PCT	OFF	DEF	тот	AVG	PF	Α	то	BLK	STL	PTS	AVG
vs Fla. Atlantic	11/26/2023		01:46	0-0	.000	0-0	.000	1-2	.500	0	1	1	1.0	0	1	0	0	0	1	1.0
at Auburn	11/29/2023		01:32	0-1	.000	0-0	.000	0-0	.000	0	1	1	1.0	0	0	0	0	0	0	0.5
Valparaiso	12/09/2023		01:51	0-1	.000	0-0	.000	0-0	.000	1	1	2	1.3	0	0	0	0	0	0	0.3
Vermont	12/16/2023		05:49	1-2	.500	0-0	.000	1-2	.500	0	2	2	1.5	0	0	0	1	0	3	1.0
American	12/21/2023		06:53	2-3	.667	0-0	.000	0-0	.000	1	1	2	1.6	1	0	0	1	0	4	1.6
at Wake Forest	12/30/2023		03:57	0-1	.000	0-1	.000	0-0	.000	0	0	0	1.3	1	0	0	1	0	0	1.3
Georgia Tech	01/27/2024		01:11	0-0	.000	0-0	.000	0-0	.000	0	0	0	1.1	0	0	0	0	0	0	1.1
at North Carolina	02/17/2024		03:13	0-1	.000	0-0	.000	0-0	.000	1	1	2	1.3	1	0	0	0	0	0	1.0
Virginia	02/19/2024		03:47	0-0	.000	0-0	.000	0-0	.000	0	0	0	1.1	1	0	0	1	0	0	0.9
Totals		0	29:59	3-9	.333	0-1	.000	2-4	.500	3	7	10	1.1	4	1	0	4	0	8	0.9

Player Averages

Games Played	Minutes/ game	Points/ game	FG Pct	3FG Pct	FT Pct	Rebounds/ game	Assists/ game	Turnovers/ game	Assist/Turnover ratio	Steals/ game	Blocks/ game
9	3.3	0.9	33.3	0.0	50.0	1.1	0.1	0.0	1.0	0.0	0.4

PRODUCTION TRACKER

	This Season
Scored 10+ Points	-
Had 5+ Rebounds	-
Had Multiple Blocks	-
Led Tech in Blocks	1
Had Multiple Steals	-
Shot over 50% from the floor	2
Played 10+ Minutes	-
Shot 5+ Free Throws	-
Had Multiple Dunks	-



SEASON TE	АМ	GP-GS	MIN/AVG	FG-FGA	FG%	3FG-3FGA	3FG%	FT-FTA	FT%	OFF D	EF	тот	AVG	PF-FO	Α	то	BLK	STL	PTS AVG
2023-24	√ T	9-0	30/3.3	3-9	.333	0-1	.000	2-4	.500	3	7	10	1.1	4-0	1	0	4	0	8 0.9
TOTAL		9-0	30/3.3	3-9	.333	0-1	.000	2-4	.500	3	7	10	1.1	4-0	1	0	4	0	8 0.9

10 Brandon rechsteiner

FRESHMAN Guard | 6-1 | 185 | Business Acworth, Georgia | Etowah



- Wakes up at 4:50 a.m. almost every day
- Last name pronounced: WRECK-stine-er
- Sharpshooter who should flourish on the offensive side in Coach Young's system.
- A four-year letterwinner at Etowah where he was coached by Jason Dasinger
- All-state and team captain as a junior and senior.
- Averaged 18 points, 5.3 rebounds, 5.1 assists and 2.8 steals per game as a senior, guiding Etowah to the GHSA Class 6A Final Four.
- GACA/GBCA 6A North Player of the Year.
- Reached 1.000 career points on Jan. 14, 2023.
- Consensus four-star recruit.
- Rated the 87th-best prospect in the 2023 class on 247Sports.
- Tabbed the second-best point guard in the state of Georgia and the 15th-best point guard nationally, according to 247Sports.
- Chose the Hokies over Gonzaga, Tennessee, Miami (Fla.), LSU, Xavier, Clemson and Notre Dame.
- Father, Scott, is a professional wrestler; goes by Scott Steiner and Big Poppa Pump.
- Brother, Brock, is a wide receiver for Jacksonville State.

SEASON/CAREER BESTS

POINTS

Season 12 vs. Coppin State (11/6/23) 12 vs. Coppin State (11/6/23) Career

REBOUNDS

Season 4 at Wake Forest (12/30/23) 4 at Wake Forest (12/30/23) Career

ASSTSTS

Season 11 vs. American (12/21/23) Career 11 vs. American (12/21/23)

BLOCKS

Season Career

STEALS

1 (4x), last at Florida State (1/6/24) Season 1 (4x), last at Florida State (1/6/24) Career

MINUTES

30 vs. American (12/21/23) Season 30 vs. American (12/21/23) Career

FIELD GOALS MADE

3 vs. Coppin State (11/6/23) Season Career 3 vs. Coppin State (11/6/23)

FIELD GOALS ATTEMPTED

6 vs. Valparaiso (12/9/23) Season 6 vs. Valparaiso (12/9/23) Career

3-PT. FIELD GOALS MADE

2 (2x), last vs. Wofford (11/19/23) Season 2 (2x), last vs. Wofford (11/19/23) Career

3-PT. FIELD GOALS ATTEMPTED

6 vs. Valparaiso (12/9/23) Season 6 vs. Valparaiso (12/9/23) Career

FREE THROWS MADE

4 vs. Coppin State (11/6/23) Season 4 vs. Coppin State (11/6/23) Career

FREE THROWS ATTEMPTED

Season 4 vs. Coppin State (11/6/23) 4 vs. Coppin State (11/6/23)

2023-24 GAME-BY-GAME STATS

				Tota	al	3-Point	ers	Free th	nrows		Rebo	unds	•							
Opponent	Date	GS	MIN	FG-FGA	PCT	3FG-3FGA	PCT	FT-FTA	PCT	OFF	DEF	TOT	AVG	PF	Α	то	BLK	STL	PTS	AVG
Coppin St.	11/06/2023		11:24	3-4	.750	2-3	.667	4-4	1.000	1	1	2	2.0	0	3	0	0	1	12	12.0
vs South Carolina	11/10/2023		01:31	0-1	.000	0-1	.000	0-0	.000	0	0	0	1.0	0	0	0	0	0	0	6.0
Campbell	11/15/2023		14:10	0-1	.000	0-0	.000	0-0	.000	0	0	0	0.7	1	2	0	0	0	0	4.0
Wofford	11/19/2023		15:32	2-4	.500	2-4	.500	0-0	.000	0	1	1	0.8	0	2	0	0	0	6	4.5
vs Boise St.	11/23/2023		03:52	0-0	.000	0-0	.000	0-0	.000	0	1	1	8.0	0	0	0	0	0	0	3.6
vs Iowa St.	11/24/2023		07:04	0-1	.000	0-1	.000	0-0	.000	0	0	0	0.7	1	1	0	0	0	0	3.0
vs Fla. Atlantic	11/26/2023		09:14	1-2	.500	1-1	1.000	0-1	.000	0	0	0	0.6	1	1	1	0	0	3	3.0
at Auburn	11/29/2023		12:18	1-2	.500	0-1	.000	0-0	.000	1	0	1	0.6	2	2	1	0	0	2	2.9
Louisville	12/03/2023		03:31	0-0	.000	0-0	.000	0-0	.000	0	0	0	0.6	0	1	0	0	0	0	2.6
Valparaiso	12/09/2023	*	27:57	1-6	.167	1-6	.167	2-2	1.000	0	1	1	0.6	1	3	3	0	1	5	2.8
Vermont	12/16/2023		23:39	2-4	.500	1-3	.333	0-0	.000	0	2	2	0.7	2	3	0	0	1	5	3.0
American	12/21/2023	*	30:22	1-4	.250	0-2	.000	0-1	.000	0	0	0	0.7	2	11	2	0	0	2	2.9
at Wake Forest	12/30/2023		20:34	2-3	.667	0-1	.000	0-0	.000	0	4	4	0.9	1	1	3	0	0	4	3.0
at Florida St.	01/06/2024		06:18	0-1	.000	0-1	.000	0-0	.000	0	0	0	0.9	1	0	1	0	1	0	2.8
Clemson	01/10/2024		05:27	1-2	.500	0-1	.000	0-0	.000	0	1	1	0.9	0	0	0	0	0	2	2.7
Miami (FL)	01/13/2024		03:56	0-0	.000	0-0	.000	0-0	.000	0	0	0	0.8	1	0	2	0	0	0	2.6
at Virginia	01/17/2024		07:13	0-1	.000	0-1	.000	0-0	.000	0	2	2	0.9	0	0	0	0	0	0	2.4
at NC State	01/20/2024		02:24	0-0	.000	0-0	.000	0-0	.000	0	1	1	0.9	0	0	4	0	0	0	2.3
Georgia Tech	01/27/2024		01:32	0-1	.000	0-1	.000	0-0	.000	0	0	0	0.8	0	0	0	0	0	0	2.2
at Notre Dame	02/10/2024		06:13	0-1	.000	0-1	.000	0-0	.000	0	0	0	0.8	0	0	0	0	0	0	2.1
Florida St.	02/13/2024		08:47	1-2	.500	1-2	.500	0-0	.000	0	0	0	8.0	3	2	1	0	0	3	2.1
at North Carolina	02/17/2024		02:00	0-1	.000	0-1	.000	0-0	.000	0	0	0	0.7	0	0	0	0	0	0	2.0
Virginia	02/19/2024		03:47	0-0	.000	0-0	.000	0-0	.000	0	1	1	0.7	0	1	0	0	0	0	1.9
Totals		2	228:46	15-41	.366	8-31	.258	6-8	.750	2	15	17	0.7	16	33	18	0	4	44	1.9

Player Averages

Games Played	Minutes/ game	Points/ game	FG Pct	3FG Pct	FT Pct	Rebounds/ game	Assists/ game	Turnovers/ game	Assist/Turnover ratio	Steals/ game	Blocks/ game
23	9.9	1.9	36.6	25.8	75.0	0.7	1.4	0.8	1.8	0.2	0.0

PRODUCTION TRACKER

	This Season
Scored 10+ Points	1
Made Multiple 3FGs	2
Made 3+ 3FGs	-
Led Tech in 3FGM	1
Shot over 40% from 3	4
Played 10+ Minutes	8
Had Multiple Assists	8
Led Tech in Assists	5
Had Multiple Steals	-



S	EASON	TEAM	GP-GS	MIN/AVG	FG-FGA	FG%	3FG-3FGA	3FG%	FT-FTA	FT%	OFF	DEF T	OT AVG	PF-FO	Α	то	BLK	STL	PTS A	/G
2	2023-24	VT	23-2	229/9.9	15-41	.366	8-31	.258	6-8	.750	2	15	17 0.7	16-0	33	18	0	4	44 1	9
	тот	AL	23-2	229/9.9	15-41	.366	8-31	.258	6-8	.750	2	15	17 0.7	16-0	33	18	0	4	44 1	.9

11 JOHN CAMDEN

R-SOPHOMORE Forward | 6-8 | 220 | Business Management Downingtown, Pennsylvania | Memphis

Will be a versatile wing for Coach Young, who can play the 3 and the 4.

- Transferred from Memphis; battled a right foot injury most of freshman season.
- Chose the Hokies over LSU during the transfer process.
- Played senior season at Brewster Academy in Wolfeboro, N.H.
- Was rated a four-star recruit and the 90th-ranked player in the nation by Rivals.
- Averaged 15.8 points per game as a junior at Archbishop Carroll (Pa.) in 2019-20.
- Father, Tex, graduated from Virginia Tech in 1993.
- Sisters, Meg and Heather, played lacrosse at Ohio State and Drexel, respectively.
- · Other older sister, Anna, plays basketball at Richmond.

SEASON/CAREER BESTS

POINTS

Season 9 at Auburn (11/29/23) 9 at Auburn (11/29/23) Career

REBOUNDS

Season 6 at Auburn (11/29/23)

6 (2x), last at Auburn (11/29/23) Career

ASSTSTS

Season 1(2x), last vs. Georgia Tech (1/27/24) Career 3 vs. Syracuse (1/28/23)

BLOCKS

Season

1 (2x), last at Virginia (1/18/23) Career

1 at Auburn (11/29/23) Season 1 at Auburn (11/29/23) Career

MINUTES

15 at Auburn (11/29/23) Season 27 vs. Syracuse (1/28/23) Career

FIELD GOALS MADE

2 at Auburn (11/29/23) Season 3 vs. Syracuse (1/28/23) Career

FIELD GOALS ATTEMPTED

Season 4 at Auburn (11/29/23) Career 8 vs. Syracuse (1/28/23)

3-PT. FIELD GOALS MADE

2 at Auburn (11/29/23) Season

2 (2x), last at Auburn (11/29/23) Career

3-PT. FIELD GOALS ATTEMPTED

3 (2x), last vs. Vermont (12/16/23) Season 5 vs. Syracuse (1/28/23)

FREE THROWS MADE

3 at Auburn (11/29/23) Season 3 (2x), last at Auburn (11/29/23) Career

FREE THROWS ATTEMPTED

5 at Auburn (11/29/23) Season 5 (2x), last at Auburn (11/29/23)

2023-24 GAME-BY-GAME STATS

				Tot	al	3-Point	ers	Free th	irows		Rebo	unds	5							
Opponent	Date	GS	MIN	FG-FGA	PCT	3FG-3FGA	PCT	FT-FTA	PCT	OFF	DEF	тот	AVG	PF	Α	то	BLK	STL	PTS	AVG
Coppin St.	11/06/2023		05:36	1-2	.500	1-1	1.000	0-0	.000	0	2	2	2.0	0	0	1	0	0	3	3.0
Wofford	11/19/2023		03:13	1-2	.500	1-2	.500	0-0	.000	0	1	1	1.5	0	0	0	0	0	3	3.0
vs Fla. Atlantic	11/26/2023		04:29	1-2	.500	1-1	1.000	0-0	.000	0	0	0	1.0	0	0	1	0	0	3	3.0
at Auburn	11/29/2023		15:01	2-4	.500	2-3	.667	3-5	.600	2	4	6	2.3	2	1	1	0	1	9	4.5
Valparaiso	12/09/2023		02:32	0-2	.000	0-1	.000	0-0	.000	2	0	2	2.2	1	0	0	0	0	0	3.6
Vermont	12/16/2023		13:51	1-3	.333	1-3	.333	0-0	.000	0	2	2	2.2	0	0	1	0	0	3	3.5
American	12/21/2023		05:34	0-1	.000	0-1	.000	0-0	.000	0	0	0	1.9	0	0	1	0	0	0	3.0
Georgia Tech	01/27/2024		01:11	1-1	1.000	1-1	1.000	0-0	.000	0	1	1	1.8	0	1	0	0	0	3	3.0
Florida St.	02/13/2024		03:56	0-1	.000	0-1	.000	2-2	1.000	0	0	0	1.6	2	0	1	0	0	2	2.9
Virginia	02/19/2024		03:47	0-1	.000	0-1	.000	0-0	.000	0	0	0	1.4	0	0	0	0	0	0	2.6
at Pittsburgh	02/24/2024		00:15	0-0	.000	0-0	.000	0-0	.000	0	0	0	1.3	0	0	0	0	0	0	2.4
Totals		0	59:24	7-19	.368	7-15	.467	5-7	.714	4	10	14	1.3	5	2	6	0	1	26	2.4

Player Averages

Games Played	Minutes/ game	Points/ game	FG Pct	3FG Pct	FT Pct	Rebounds/ game	Assists/ game	Turnovers/ game	Assist/Turnover ratio	Steals/ game	Blocks/ game
11	5.4	2.4	36.8	46.7	71.4	1.3	0.2	0.5	0.3	0.1	0.0

PRODUCTION TRACKER

	This Season	Career
Scored 5+ Points	1	4
Scored 10+ Points	-	-
Made Multiple 3FGs	1	2
Made 3+ 3FGs	-	-
Led Tech in 3FGM	1	1
Shot over 40% from 3	5	8
Played 5+ Minutes	4	16
Had Multiple Assists	-	1
Had Multiple Steals	-	-



SEASON	TEAM	GP-GS	MIN/AVG	FG-FGA	FG%	3FG-3FGA	3FG%	FT-FTA	FT%	OFF	DEF	тот	AVG	PF-FO	Α	то	BLK	STL	PTS	AVG
2021-22	Mem	1-0	2/1.7	0-0	.000	0-0	.000	0-0	.000	0	1	1	1.0	0-0	0	0	0	0	0	0.0
2022-23	VT	23-0	183/8.0	9-36	.250	6-26	.231	5-9	.556	6	16	22	1.0	17-0	4	2	2	0	29	1.3
2023-24	VT	11-0	59/5.4	7-19	.368	7-15	.467	5-7	.714	4	10	14	1.3	5-0	2	6	0	1	26	2.4
TOTAL F	OR VT	34-0	243/7.1	16-55	.291	13-41	.317	10-16	.625	10	26	36	1.1	22-0	6	8	2	1	55	1.6
TOTA	۸L	35-0	244/7.0	16-55	.291	13-41	.317	10-16	.625	10	27	37	1.1	22-0	6	8	2	1	55	1.6

13 Jaydon Young

FRESHMAN Guard | 6-4 | 205 | Sports Media and Analytics Goldsboro, North Carolina | Greensboro Day



- history, Freddy Johnson. Three-time all-state, four-time all-conference and three-time conference player of the year.
- Eclipsed 2,000 career points in November 2022.
- Guided Greensboro Day to its 12th NCISAA state title as a senior.
- Four-star recruit according to ESPN.
- Rated the eighth-best player in the state of North Carolina, according to 247Sports.
- Chose the Hokies over Clemson, Virginia, Pitt, NC State and North Carolina A&T.
- · Father, Victor, played college basketball at Mount Olive, advancing to the Elite 8 in 2005; played professionally overseas as well.

A four-year letterwinner at Greensboro Day under the winningest coach in North Carolina basketball

SEASON/CAREER BESTS

POINTS

Season 9 at Auburn (11/29/23) 9 at Auburn (11/29/23) Career

REBOUNDS

Season 3 vs. Valparaiso (12/9/23) 3 vs. Valparaiso (12/9/23) Career

ASSTSTS

Season 5 vs. Coppin State (11/6/23) Career 5 vs. Coppin State (11/6/23)

BLOCKS

Season Career

2 vs. Coppin State (11/6/23) Season 2 vs. Coppin State (11/6/23) Career

MINUTES

24 at Auburn (11/29/23) Season 24 at Auburn (11/29/23) Career

FIELD GOALS MADE

Season 3 at Auburn (11/29/23) 3 at Auburn (11/29/23) Career

FIELD GOALS ATTEMPTED

Season 6 at Auburn (11/29/23) Career 6 at Auburn (11/29/23)

3-PT. FIELD GOALS MADE

3 at Auburn (11/29/23) Season 3 at Auburn (11/29/23) Career

3-PT. FIELD GOALS ATTEMPTED

Season 4 at Auburn (11/29/23) Career 4 at Auburn (11/29/23)

FREE THROWS MADE

2 (2x), last at UNC (2/17/24) Season 2 (2x), last at UNC (2/17/24) Career

FREE THROWS ATTEMPTED

Season 2 (2x), last at UNC (2/17/24) 2 (2x), last at UNC (2/17/24)

2023-24 GAME-BY-GAME STATS

				Tot	al	3-Point	ers	Free ti	hrows	- 1	Rebo	unds	5						
Opponent	Date	GS	MIN	FG-FGA	PCT	3FG-3FGA	PCT	FT-FTA	PCT	OFF	DEF	тот	AVG	PF	Α	TO BI	K STI	PTS	AVG
Coppin St.	11/06/2023		13:39	2-4	.500	2-3	.667	2-2	1.000	0	2	2	2.0	0	5	1	0 2	8	8.0
Campbell	11/15/2023		12:15	0-4	.000	0-2	.000	0-0	.000	0	0	0	1.0	0	1	0	0 0	0	4.0
Wofford	11/19/2023		03:57	0-1	.000	0-1	.000	0-0	.000	0	1	1	1.0	1	1	0	0 0	0	2.7
vs Boise St.	11/23/2023		03:09	0-0	.000	0-0	.000	0-0	.000	0	0	0	0.8	0	0	0	0 0	0	2.0
vs Fla. Atlantic	11/26/2023		05:32	0-1	.000	0-1	.000	0-0	.000	0	0	0	0.6	1	1	1	0 0	0	1.6
at Auburn	11/29/2023		24:22	3-6	.500	3-4	.750	0-0	.000	0	1	1	0.7	1	1	1	0 1	. 9	2.8
Louisville	12/03/2023		03:06	0-0	.000	0-0	.000	0-0	.000	0	0	0	0.6	0	0	0	0 0	0	2.4
Valparaiso	12/09/2023		11:17	0-2	.000	0-1	.000	0-0	.000	0	3	3	0.9	1	0	1	0 1	. 0	2.1
Vermont	12/16/2023		18:44	2-4	.500	2-3	.667	0-0	.000	0	1	1	0.9	0	1	0	0 0	6	2.6
American	12/21/2023		05:08	0-1	.000	0-1	.000	0-0	.000	0	0	0	0.8	0	1	0	0 0	0	2.3
at Wake Forest	12/30/2023		03:40	0-0	.000	0-0	.000	0-0	.000	0	1	1	0.8	0	1	0	0 0	0	2.1
Clemson	01/10/2024		05:30	0-0	.000	0-0	.000	0-0	.000	0	1	1	0.8	0	0	0	0 0	0	1.9
Miami (FL)	01/13/2024		06:27	0-2	.000	0-2	.000	0-0	.000	0	0	0	0.8	0	0	1	0 0	0	1.8
Georgia Tech	01/27/2024		01:32	0-0	.000	0-0	.000	0-0	.000	0	1	1	0.8	1	1	0	0 0	0	1.6
at Miami (FL)	02/03/2024		01:58	0-0	.000	0-0	.000	0-0	.000	0	0	0	0.7	0	0	0	0 0	0	1.5
at Notre Dame	02/10/2024		02:08	0-0	.000	0-0	.000	0-0	.000	0	0	0	0.7	0	0	0	0 0	0	1.4
Florida St.	02/13/2024		11:43	1-2	.500	1-2	.500	0-0	.000	0	1	1	0.7	1	0	0	0 0	3	1.5
at North Carolina	02/17/2024		11:21	0-2	.000	0-2	.000	2-2	1.000	1	1	2	0.8	1	0	0	0 0	2	1.6
Virginia	02/19/2024		05:25	2-2	1.000	2-2	1.000	0-0	.000	0	0	0	0.7	0	1	0	0 0	6	1.8
at Pittsburgh	02/24/2024		08:55	0-1	.000	0-1	.000	0-0	.000	0	0	0	0.7	2	0	0	0 0	0	1.7
at Syracuse	02/27/2024		01:36	0-0	.000	0-0	.000	0-0	.000	0	0	0	0.7	0	0	0	0 0	0	1.6
Totals		0	161:23	10-32	.313	10-25	.400	4-4	1.000	1	13	14	0.7	9	14	5	0 4	34	1.6

Player Averages

Games Played	Minutes/ game	Points/ game	FG Pct	3FG Pct	FT Pct	Rebounds/ game	Assists/ game	Turnovers/ game	Assist/Turnover ratio	Steals/ game	Blocks/ game
21	7.7	1.6	31.3	40.0	100.0	0.7	0.7	0.2	2.8	0.2	0.0

PRODUCTION TRACKER

	This Season
Scored 10+ Points	-
Made Multiple 3FGs	4
Made 3+ 3FGs	1
Led Tech in 3FGM	3
Shot over 40% from 3	5
Played 10+ Minutes	7
Had Multiple Assists	1
Led Tech in Assists	1
Had Multiple Steals	1



SEASON TEAM	GP-GS MIN/AVG	FG-FGA FG%	3FG-3FGA 3FG	% FT-FTA	FT%	OFF DEF TO	T AVG	PF-FO A	тοι	BLK STI	PTS AVG
2023-24 VT	21-0 161/7.7	10-32 .313	10-25 .40	00 4-4	1.000	1 13 14	0.7	9-0 14	5	0 4	34 1.6
TOTAL	21-0 161/7.7	10-32 .313	10-25 .40	0 4-4	1.000	1 13 14	0.7	9-0 14	5	0 4	34 1.6

15 LYNN KIDD

SENIOR Center | 6-10 | 235 | Sociology Gainesville, Florida | Clemson



- Has had two terrific summers of offseason development.
- Rebounding continues to be a point of emphasis for him.
- · Played in seven games, totaling eight points in 33 minutes of action as a freshman at Clemson.
- Reclassified from the 2021 recruiting class to 2020.
- No. 77 overall prospect on ESPN's Top-100 list of high school juniors; four-star recruit.
- Chose Clemson over Virginia Tech, Miami, Wake Forest, Auburn and Florida during his initial recruitment.

SEASON/CAREER BESTS

POINTS

Season 31 vs. American (12/21/23) Career 31 vs. American (12/21/23)

REBOUNDS

Season 15 (2x), last vs. Florida St. (2/13/24) Career 15 (2x), last vs. Florida St. (2/13/24)

ASSISTS

Season 3 (5x), last vs. Wake Forest (3/2/24) Career 3 (6x), last vs. Wake Forest (3/2/24)

BLOCKS

Season 2 (2x), last vs. Clemson (1/10/24) Career 2 (6x), last vs. Clemson (1/10/24)

STEALS

Season 2(4x), last vs. Boston College (1/23/24) Career 2(5x), last vs. Boston College (1/23/24)

MINUTES

Season 29 (2x), last at Wake Forest (12/30/23) Career 29 (2x), last at Wake Forest (12/30/23)

FIELD GOALS MADE

Season 14 vs. American (12/21/23) Career 14 vs. American (12/21/23)

FIELD GOALS ATTEMPTED

Season 15 (2x), last at Wake Forest (12/30/23) Career 15 (2x), last at Wake Forest (12/30/23)

3-PT. FIELD GOALS MADE

Season -Career -

3-PT. FIELD GOALS ATTEMPTED

Season -Career -

FREE THROWS MADE

Season 9 vs. Vermont (12/16/23) Career 9 vs. Vermont (12/16/23)

FREE THROWS ATTEMPTED

Season 11 vs. Vermont (12/16/23) Career 11 vs. Vermont (12/16/23)

2023-24 GAME-BY-GAME STATS

				Tota	al	3-Pointe	ers	Free t	nrows		Rebo	ounds	;							
Opponent	Date	GS	MIN	FG-FGA	PCT	3FG-3FGA	PCT	FT-FTA	PCT	OFF	DEF	TOT	AVG	PF	Α	то	BLK 9	STL	PTS	AVG
Coppin St.	11/06/2023	*	22:53	6-6	1.000	0-0	.000	2-5	.400	3	8	11	11.0	1	0	3	1	0	14	14.0
vs South Carolina	11/10/2023	*	26:28	5-7	.714	0-0	.000	2-2	1.000	1	5	6	8.5	2	2	2	0	2	12	13.0
Campbell	11/15/2023	*	24:48	9-12	.750	0-0	.000	6-7	.857	5	10	15	10.7	2	1	2	0	0	24	16.7
Wofford	11/19/2023	*	20:55	6-8	.750	0-0	.000	8-8	1.000	2	5	7	9.8	1	3	0	1	0	20	17.5
vs Boise St.	11/23/2023	*	28:52	6-8	.750	0-0	.000	7-7	1.000	1	5	6	9.0	2	1	1	0	1	19	17.8
vs Iowa St.	11/24/2023	*	28:32	5-6	.833	0-0	.000	3-3	1.000	1	3	4	8.2	2	2	3	0	1	13	17.0
vs Fla. Atlantic	11/26/2023	*	23:02	4-8	.500	0-0	.000	1-2	.500	1	6	7	8.0	1	0	2	0	0	9	15.9
at Auburn	11/29/2023	*	29:17	2-6	.333	0-0	.000	2-2	1.000	2	5	7	7.9	1	1	2	1	2	6	14.6
Louisville	12/03/2023	*	24:39	8-13	.615	0-0	.000	3-4	.750	0	4	4	7.4	4	1	1	0	0	19	15.1
Valparaiso	12/09/2023	*	22:05	4-7	.571	0-0	.000	6-6	1.000	1	5	6	7.3	0	1	1	0	0	14	15.0
Vermont	12/16/2023	*	23:35	4-7	.571	0-0	.000	9-11	.818	4	7	11	7.6	1	1	3	0	1	17	15.2
American	12/21/2023	*	23:58	14-15	.933	0-0	.000	3-3	1.000	2	9	11	7.9	1	1	0	2	0	31	16.5
at Wake Forest	12/30/2023	*	29:20	7-15	.467	0-0	.000	0-0	.000	1	4	5	7.7	3	3	3	0	0	14	16.3
at Florida St.	01/06/2024	*	25:17	1-5	.200	0-0	.000	0-0	.000	3	5	8	7.7	4	3	3	1	0	2	15.3
Clemson	01/10/2024	*	23:23	3-6	.500	0-0	.000	0-0	.000	0	2	2	7.3	2	1	0	2	1	6	14.7
Miami (FL)	01/13/2024	*	24:30	8-8	1.000	0-0	.000	0-0	.000	1	3	4	7.1	4	2	0	0	1	16	14.8
at Virginia	01/17/2024	*	16:13	1-3	.333	0-0	.000	0-0	.000	0	2	2	6.8	0	2	1	0	0	2	14.0
at NC State	01/20/2024	*	23:57	6-8	.750	0-0	.000	2-2	1.000	0	6	6	6.8	1	3	1	0	2	14	14.0
Boston College	01/23/2024	*	24:59	4-9	.444	0-0	.000	2-2	1.000	0	5	5	6.7	2	0	1	1	2	10	13.8
Georgia Tech	01/27/2024	*	15:32	7-9	.778	0-0	.000	4-4	1.000	3	1	4	6.6	4	1	1	0	0	18	14.0
Duke	01/29/2024	*	22:50	5-9	.556	0-0	.000	2-2	1.000	0	4	4	6.4	2	1	0	1	0	12	13.9
at Miami (FL)	02/03/2024	*	23:36	3-5	.600	0-0	.000	0-0	.000	1	10	11	6.6	3	1	2	1	1	6	13.5
at Notre Dame	02/10/2024	*	15:32	1-3	.333	0-0	.000	0-0	.000	1	0	1	6.4	3	0	0	0	0	2	13.0
Florida St.	02/13/2024	*	28:40	4-9	.444	0-0	.000	4-6	.667	6	9	15	6.8	0	1	1	0	0	12	13.0
at North Carolina	02/17/2024	*	15:21	5-7	.714	0-0	.000	1-1	1.000	1	1	2	6.6	4	0	0	0	0	11	12.9
Virginia	02/19/2024	*	18:25	5-5	1.000	0-0	.000	4-4	1.000	1	6	7	6.6	1	0	0	1	1	14	13.0
at Pittsburgh	02/24/2024	*	15:35	4-8	.500	0-0	.000	0-0	.000	0	2	2	6.4	1	0	1	0	0	8	12.8
at Syracuse	02/27/2024	*	28:20	8-9	.889	0-0	.000	0-0	.000	3	5	8	6.5	1	1	2	0	0	16	12.9
Wake Forest	03/02/2024	*	25:57	9-11	.818	0-0	.000	3-4	.750	1	8	9	6.6	3	3	1	1	0	21	13.2
Totals		29	676:30	154-232	.664	0-0	.000	74-85	.871	45	145	190	6.6	56	36	37	13	15	382	13.2

Player Averages

	Games Played	Minutes/ game	Points/ game	FG Pct	3FG Pct	FT Pct	Rebounds/ game	Assists/ game	Turnovers/ game	Assist/Turnover ratio	Steals/ game	Blocks/ game
Г	29	23.3	13.2	66.4	0.0	87.1	6.6	1.2	1.3	1.0	0.5	0.4

PRODUCTION TRACKER

	This Season	Career
Scored 10+ Points	21	25
Scored 20+ Points	4	4
Had 10+ Rebounds	6	7
Had Multiple Blocks	2	6
Led Tech in Blocks	8	14
Had Multiple Steals	4	5
Shot over 50% from the floor	22	51
Shot 5+ Free Throws	7	9
Had Multiple Dunks	14	18



SEASON	TEAM	GP-GS	MIN/AVG	FG-FGA	FG%	3FG-3FGA	3FG%	FT-FTA	FT%	OFF	DEF	тот	AVG	PF-FO	Α	то	BLK	STL	PTS	AVG
2020-21	CU	7-0	32/4.6	2-6	.333	0-0	.000	4-4	1.000	4	3	7	1.0	6-0	1	2	2	0	8	1.1
2021-22	VT	10-0	25/2.5	3-8	.375	0-0	.000	1-1	1.000	6	5	11	1.1	0-0	0	3	2	0	7	0.7
2022-23	VT	34-5	429/12.6	77-116	.664	0-0	.000	17-29	.586	34	82	116	3.4	53-0	21	21	15	9	171	5.0
2023-24	VT	29-29	676/23.3	154-232	.664	0-0	.000	74-85	.871	45	145	190	6.6	56-0	36	37	13	15	382	13.2
TOTAL F	OR VT	73-34	1130/15.5	234-356	.657	0-0	.000	92-115	.800	85	232	317	4.3	109-0	57	61	30	24	560	7.7
тот	AL	80-34	1163/14.5	236-362	.652	0-0	.000	96-119	.807	89	235	324	4.1	115-0	58	63	32	24	568	7.1

23 TYLER NICKEL

SOPHOMORE Guard | 6-7 | 220 | Sociology Harrisonburg, Virginia | North Carolina



- Every time he shoots the ball, Coach Young believes it's going in.
- · Has a sneaky good pull-up jumper.
- Averaged 2.1 points in 25 games for North Carolina in 2022-23.
- Scored a season-high 16 points (all in the second half), the most off the bench by a Tar Heel on the season, vs. The Citadel; was 5 for 10 from the floor, including 3 for 8 3FGs vs. the Bulldogs.
- Virginia High School League's all-time leading scorer with 2,909 points in 102 games.
- Virginia Player of the Year in 2022.
- Is the first player from East Rockingham High School to play at a Division I school.
- Four-star prospect in the class of 2022 and ranked third in Virginia; picked UNC over Tech in his
 initial recruitment.
- Son of Eric and Jacki Nickel; both played basketball in college.

SEASON/CAREER BESTS

POINTS

Season 24 vs. Clemson (1/10/24) Career 24 vs. Clemson (1/10/24)

REBOUNDS

Season 7 vs. Coppin State (11/6/23) Career 3 vs. The Citadel (12/13/22)

ASSISTS

Season 6 vs. Virginia (2/19/24) Career 6 vs. Virginia (2/19/24)

BLOCKS

Season 3 at UNC (2/17/24) Career 3 at UNC (2/17/24)

STEALS

Season 2 (3x), last vs. Florida St. (2/13/24) Career 2 (4x), last vs. Florida St. (2/13/24)

MINUTES

Season 37 vs. Miami (1/13/24) Career 37 vs. Miami (1/13/24)

FIELD GOALS MADE

Season 8 vs. Clemson (1/10/24) Career 8 vs. Clemson (1/10/24)

FIELD GOALS ATTEMPTED

Season 11 vs. Clemson (1/10/24) Career 11 vs. Clemson (1/10/24)

3-PT. FIELD GOALS MADE

Season 5 vs. Clemson (1/10/24) Career 5 vs. Clemson (1/10/24)

3-PT. FIELD GOALS ATTEMPTED

Season 8 vs. Miami (1/13/24) Career 8 (2x), last vs. Miami (1/13/24)

FREE THROWS MADE

Season 6 at Wake Forest (12/30/23) Career 6 at Wake Forest (12/30/23)

FREE THROWS ATTEMPTED

Season 7 (2x), last at Wake Forest (12/30/23) Career 7 (2x), last at Wake Forest (12/30/23)

2023-24 GAME-BY-GAME STATS

				Tot	al	3-Point	ers	Free th	irows	1	Rebo	unds	5							
Opponent	Date	GS	MIN	FG-FGA	PCT	3FG-3FGA	PCT	FT-FTA	PCT	OFF	DEF	тот	AVG	PF	Α	то	BLK	STL	PTS	AVG
Coppin St.	11/06/2023		20:06	4-9	.444	2-6	.333	2-2	1.000	3	4	7	7.0	1	1	0	1	0	12	12.0
vs South Carolina	11/10/2023		22:09	0-3	.000	0-2	.000	2-2	1.000	0	0	0	3.5	0	1	0	0	0	2	7.0
Wofford	11/19/2023		22:19	3-3	1.000	3-3	1.000	5-7	.714	1	0	1	2.7	2	2	0	0	2	14	9.3
vs Boise St.	11/23/2023		31:41	5-10	.500	1-4	.250	3-5	.600	1	3	4	3.0	0	2	1	1	1	14	10.5
vs Iowa St.	11/24/2023		27:10	3-7	.429	3-6	.500	1-2	.500	2	1	3	3.0	1	1	2	0	0	10	10.4
vs Fla. Atlantic	11/26/2023		24:24	1-2	.500	0-1	.000	0-0	.000	0	1	1	2.7	1	1	0	0	0	2	9.0
at Auburn	11/29/2023	*	19:29	0-5	.000	0-3	.000	0-0	.000	1	0	1	2.4	3	0	3	0	0	0	7.7
Louisville	12/03/2023	*	24:48	1-6	.167	1-6	.167	0-0	.000	0	2	2	2.4	2	2	0	1	1	3	7.1
Valparaiso	12/09/2023	*	25:43	4-7	.571	4-7	.571	0-0	.000	0	2	2	2.3	1	3	0	0	1	12	7.7
Vermont	12/16/2023	*	29:41	4-9	.444	2-7	.286	3-3	1.000	0	2	2	2.3	2	2	1	0	0	13	8.2
American	12/21/2023	*	29:03	2-7	.286	1-4	.250	0-0	.000	0	0	0	2.1	2	0	1	0	0	5	7.9
at Wake Forest	12/30/2023		28:31	2-4	.500	1-2	.500	6-7	.857	0	2	2	2.1	1	1	0	0	1	11	8.2
at Florida St.	01/06/2024	*	20:14	2-4	.500	1-2	.500	4-5	.800	1	0	1	2.0	1	1	2	0	0	9	8.2
Clemson	01/10/2024		27:59	8-11	.727	5-7	.714	3-4	.750	0	4	4	2.1	1	1	1	1	1	24	9.4
Miami (FL)	01/13/2024	*	37:17	2-10	.200	2-8	.250	0-0	.000	0	1	1	2.1	2	4	2	0	1	6	9.1
at Virginia	01/17/2024		23:57	2-8	.250	2-7	.286	2-2	1.000	0	4	4	2.2	0	1	3	0	0	8	9.1
at NC State	01/20/2024		21:12	4-6	.667	3-5	.600	1-1	1.000	0	0	0	2.1	2	0	0	0	0	12	9.2
Boston College	01/23/2024		20:08	2-4	.500	1-2	.500	0-0	.000	0	0	0	1.9	1	3	0	0	0	5	9.0
Georgia Tech	01/27/2024		22:07	4-7	.571	3-6	.500	0-0	.000	1	2	3	2.0	2	3	0	1	0	11	9.1
Duke	01/29/2024		16:33	0-1	.000	0-1	.000	0-0	.000	0	2	2	2.0	0	1	0	0	1	0	8.7
at Miami (FL)	02/03/2024		23:16	4-8	.500	2-4	.500	0-0	.000	1	1	2	2.0	4	0	1	0	2	10	8.7
at Notre Dame	02/10/2024		20:46	3-5	.600	2-4	.500	1-1	1.000	0	1	1	2.0	2	1	0	0	0	9	8.7
Florida St.	02/13/2024		29:12	6-9	.667	3-4	.750	0-0	.000	1	2	3	2.0	2	0	1	0	2	15	9.0
at North Carolina	02/17/2024		27:40	5-8	.625	4-6	.667	0-0	.000	0	1	1	2.0	1	1	1	3	1	14	9.2
Virginia	02/19/2024		26:29	5-9	.556	2-5	.400	1-2	.500	0	4	4	2.0	1	6	1	0	0	13	9.4
at Pittsburgh	02/24/2024		31:14	0-6	.000	0-4	.000	0-0	.000	0	1	1	2.0	1	1	0	0	1	0	9.0
at Syracuse	02/27/2024		24:34	1-7	.143	1-4	.250	0-0	.000	0	3	3	2.0	1	1	0	0	0	3	8.8
Wake Forest	03/02/2024		15:15	0-4	.000	0-4	.000	0-0	.000	1	3	4	2.1	1	2	1	0	1	0	8.5
Totals		7	692:56	77-179	.430	49-124	.395	34-43	.791	13	46	59	2.1	38	42	21	8	16	237	8.5

Player Averages

Games Played	Minutes/ game	Points/ game	FG Pct	3FG Pct	FT Pct	Rebounds/ game	Assists/ game	Turnovers/ game	Assist/Turnover ratio	Steals/ game	Blocks/ game
28	24.7	8.5	43.0	39.5	79.1	2.1	1.5	0.8	2.0	0.6	0.3

PRODUCTION TRACKER

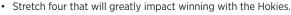
	This Season	Career
Scored 10+ Points	13	14
Led Tech in Scoring	-	-
Made Multiple 3FGs	15	16
Made 3+ 3FGs	8	9
Led Tech in 3FGM	6	6
Shot over 40% from 3	14	17
Had Multiple Assists	10	11
Had Multiple Blocks	1	1
Had Multiple Steals	3	4



SEASON	TEAM	GP-GS	MIN/AVG	FG-FGA	FG%	3FG-3FGA	3FG%	FT-FTA	FT%	OFF	DEF	тот	AVG	PF-FO	Α	то	BLK	STL	PTS	AVG
2022-23	UNC	25-0	150/6.0	15-40	.375	6-27	.222	16-19	.842	9	7	16	0.6	10-0	7	3	3	3	52	2.1
2023-24	VT	28-7	693/24.7	77-179	.430	49-124	.395	34-43	.791	13	46	59	2.1	38-0	42	21	8	16	237	8.5
TOTAL FO	OR VT	28-7	693/24.7	77-179	.430	49-124	.395	34-43	.791	13	46	59	2.1	38-0	42	21	8	16	237	8.5
TOTA	\L	53-7	843/15.9	92-219	.420	55-151	.364	50-62	.806	22	53	75	1.4	48-0	49	24	11	19	289	5.5

31 ROBBIE BERAN

GRADUATE STUDENT Forward | 6-9 | 215 | Agricultural and Life Sciences Richmond, Virginia | Northwestern



Last name pronounced: bear-IN

- Strong defender and vocal leader.
- Has learned over the course of his career how to win and close out games.
- Veteran player who has competed in over 100 career games.
- Led Northwestern to its second-ever NCAA tournament appearance in 2023.
- Owner of two dogs: Smokey (chihuahua) and Stella (Labrador retriever/mutt mix); girlfriend owns
 lvy (golden retriever), so three dogs total in their household.
- · Sister, Annemarie, attends VCOM in Blacksburg.
- Earned undergraduate degree in learning and organization change in 2022 from Northwestern.
- Close to finishing first master's degree in sports administration from Northwestern.
- Pursuing a master's degree in applied animal behavior and welfare.

SEASON/CAREER BESTS

DOTTED

POINTS

Season 14 vs. Georgia Tech (1/27/24) Career 20 (2x), last vs. Prairie View (12/11/22)

REBOUNDS

Season 13 at Notre Dame (2/10/24) Career 13 at Notre Dame (2/10/24)

ASSISTS

Season 3 (4x), last at Syracuse (2/27/24) Career 4 (3x), last vs. Illinois (1/7/21)

BLOCKS

Season 3 (2x), last vs. Virginia (2/19/24) Career 3 (5x), last vs. Virginia (2/19/24)

STEALS

Season 2 (5x), last at NC State (1/20/24) Career 5 vs. Eastern Illinois (11/9/21)

MINUTES

Season 38 vs. Wake Forest (3/2/24) Career 38 (2x), last vs. Wake Forest (3/2/24)

FIELD GOALS MADE

Season 4 (4x), last vs. Virginia (2/19/24) Career 6 (5x), last vs. Prairie View (12/11/22)

FIELD GOALS ATTEMPTED

Season 8 at Syracuse (2/27/24) Career 14 at Illinois (1/18/20)

3-PT. FIELD GOALS MADE

Season 2 (6x), last vs. Virginia (2/19/24) Career 4 vs. Prairie View (12/11/22)

3-PT. FIELD GOALS ATTEMPTED

Season 5 (2x), last vs. Duke (1/29/24) Career 11 vs. Indiana (2/15/23)

FREE THROWS MADE

Season 5 vs. Georgia Tech (1/27/24) Career 10 vs. Chicago State (11/7/22)

FREE THROWS ATTEMPTED

Season 6 vs. Georgia Tech (1/27/24) Career 11 vs. Chicago State (11/7/22)

2023-24 GAME-BY-GAME STATS

				Tot	al	3-Point	ers	Free ti	nrows		Rebo	ounds	5							
Opponent	Date	GS	MIN	FG-FGA	PCT	3FG-3FGA	PCT	FT-FTA	PCT	OFF	DEF	TOT	AVG	PF	Α	TO	BLK	STL	PTS	AVG
Coppin St.	11/06/2023	*	14:47	1-4	.250	0-2	.000	0-0	.000	1	1	2	2.0	4	0	3	1	0	2	2.0
vs South Carolina	11/10/2023	*	17:11	3-5	.600	1-3	.333	0-0	.000	1	0	1	1.5	0	1	0	1	0	7	4.5
Campbell	11/15/2023	*	27:49	2-5	.400	0-2	.000	2-2	1.000	0	3	3	2.0	1	1	0	2	2	6	5.0
Wofford	11/19/2023	*	23:25	1-3	.333	0-1	.000	1-2	.500	0	4	4	2.5	4	1	3	3	1	3	4.5
vs Boise St.	11/23/2023	*	28:22	1-3	.333	0-0	.000	2-2	1.000	0	3	3	2.6	4	1	1	2	1	4	4.4
vs Iowa St.	11/24/2023	*	15:54	1-4	.250	0-2	.000	2-2	1.000	1	1	2	2.5	4	0	0	0	0	4	4.3
vs Fla. Atlantic	11/26/2023	*	17:01	0-2	.000	0-0	.000	0-0	.000	1	1	2	2.4	0	1	0	0	2	0	3.7
at Auburn	11/29/2023	*	10:48	0-1	.000	0-1	.000	2-2	1.000	0	2	2	2.4	5	0	1	1	0	2	3.5
Louisville	12/03/2023	*	12:47	1-7	.143	0-4	.000	0-0	.000	0	1	1	2.2	0	0	0	1	0	2	3.3
Valparaiso	12/09/2023		21:13	3-6	.500	2-4	.500	1-2	.500	1	3	4	2.4	1	3	3	1	0	9	3.9
Vermont	12/16/2023		18:43	1-4	.250	1-3	.333	0-0	.000	1	6	7	2.8	2	2	1	1	2	3	3.8
American	12/21/2023		20:37	3-3	1.000	1-1	1.000	0-0	.000	1	3	4	2.9	2	2	0	1	2	7	4.1
at Wake Forest	12/30/2023		16:42	3-6	.500	2-4	.500	0-0	.000	0	2	2	2.8	4	2	2	2	0	8	4.4
at Florida St.	01/06/2024		25:14	1-3	.333	0-2	.000	0-0	.000	0	3	3	2.9	4	0	2	1	0	2	4.2
Clemson	01/10/2024	*	18:06	3-4	.750	2-3	.667	0-0	.000	2	6	8	3.2	2	0	2	0	0	8	4.5
Miami (FL)	01/13/2024	*	24:58	3-7	.429	2-5	.400	0-0	.000	2	3	5	3.3	5	0	1	0	1	8	4.7
at Virginia	01/17/2024	*	18:39	4-7	.571	2-4	.500	0-0	.000	0	6	6	3.5	4	0	2	1	0	10	5.0
at NC State	01/20/2024	*	24:44	3-4	.750	1-1	1.000	4-4	1.000	0	3	3	3.4	3	0	1	1	2	11	5.3
Boston College	01/23/2024	*	34:28	3-5	.600	1-2	.500	2-2	1.000	1	1	2	3.4	3	2	1	0	1	9	5.5
Georgia Tech	01/27/2024	*	26:27	4-7	.571	1-3	.333	5-6	.833	1	8	9	3.7	3	2	1	0	0	14	6.0
Duke	01/29/2024	*	31:34	3-7	.429	1-5	.200	0-0	.000	0	2	2	3.6	3	3	0	1	1	7	6.0
at Miami (FL)	02/03/2024	*	29:33	4-5	.800	1-2	.500	1-2	.500	2	1	3	3.5	2	3	0	1	0	10	6.2
at Notre Dame	02/10/2024	*	32:21	3-6	.500	1-2	.500	1-2	.500	1	12	13	4.0	4	1	1	0	0	8	6.3
Florida St.	02/13/2024	*	13:53	1-4	.250	0-2	.000	0-0	.000	1	3	4	4.0	4	0	0	1	0	2	6.1
at North Carolina	02/17/2024	*	17:04	0-2	.000	0-1	.000	0-0	.000	0	1	1	3.8	4	1	0	0	1	0	5.8
Virginia	02/19/2024	*	28:06	4-4	1.000	2-2	1.000	3-3	1.000	1	3	4	3.8	0	0	1	3	0	13	6.1
at Pittsburgh	02/24/2024	*	25:03	2-6	.333	0-2	.000	0-0	.000	1	3	4	3.9	4	0	1	0	0	4	6.0
at Syracuse	02/27/2024	*	18:46	3-8	.375	0-1	.000	0-0	.000	2	0	2	3.8	1	3	1	0	0	6	6.0
Wake Forest	03/02/2024	*	38:04	3-4	.750	0-1	.000	2-2	1.000	1	4	5	3.8	3	1	3	0	0	8	6.1
Totals		24	652:19	64-136	.471	21-65	.323	28-33	.848	22	89	111	3.8	80	30	31	25	16	177	6.1

Player Averages

Games Played	Minutes/ game	Points/ game	FG Pct	3FG Pct	FT Pct	Rebounds/ game	Assists/ game	Turnovers/ game	Assist/Turnover ratio	Steals/ game	Blocks/ game
29	22.5	6.1	47.1	32.3	84.8	3.8	1.0	1.1	1.0	0.6	0.9

PRODUCTION TRACKER

	This Season	Career
Scored 10+ Points	5	29
Scored 20+ Points	-	2
Led Tech in Scoring	-	-
Had 10+ Rebounds	1	4
Led Tech in Rebounding	4	4
Had a Double-Double	-	2
Shot over 50% from the floor	13	42
Made 3+ 3FGs	-	7
Shot 5+ Free Throws	1	3




SEASON	TEAM	GP-GS	MIN/AVG	FG-FGA	FG%	3FG-3FGA	3FG%	FT-FTA	FT%	OFF	DEF	тот	AVG	PF-FO	Α	то	BLK	STL	PTS	AVG
2019-20	NU	31-18	590/19.0	55-141	.390	20-50	.400	26-40	.650	26	78	104	3.4	73-3	19	26	17	5	156	5.0
2020-21	NU	24-18	485/20.2	48-108	.444	20-57	.351	20-30	.667	10	55	65	2.7	62-3	26	15	10	7	136	5.7
2021-22	NU	31-30	677/21.8	73-156	.468	30-82	.366	21-28	.750	29	103	132	4.3	75-5	20	21	23	21	197	6.4
2022-23	NU	34-34	875/25.7	80-217	.369	39-113	.345	56-66	.848	39	114	153	4.5	69-0	21	21	24	18	255	7.5
2023-24	VT	29-24	652/22.5	64-136	.471	21-65	.323	28-33	.848	22	89	111	3.8	80-2	30	31	25	16	177	6.1
TOTAL F	OR VT	29-24	652/22.5	64-136	.471	21-65	.323	28-33	.848	22	89	111	3.8	80-2	30	31	25	16	177	6.1
тот	AL	149-124	3279/22.0	320-758	.422	130-367	.354	151-197	.766	126	439	565	3.8	359-13	116	114	99	67	921	6.2

33 MICHAEL WARD

SOPHOMORE Guard | 6-2 | 175 | Business Bethesda, Maryland | Walt Whitman

- Recruited as a preferred walk-on.
- Appeared in six games, logging a total of six minutes in 2022-23.
- Averaged 15.1 points, 5.7 rebounds, 1.9 assists, and 1.4 steals per game for Whitman in 2021-22.
- Shot 38% from 3-point range (57-149) and helped lead the Vikings to a 13-9 overall record and a berth in the 4A West Regional semifinals.
- · Named First-Team 4A South Division and to the Montgomery County 4A South All-Division Team.



POINTS

- Season
- Career

REBOUNDS

Season

Career

ASSISTS

- Season
- Career

BLOCKS

Season

Career

Season

Career

MINUTES

1 (2x), last vs. Virginia (2/19/24) Season 2 vs. Dayton (12/7/22) Career

FIELD GOALS MADE

Season Career

FIELD GOALS ATTEMPTED

Season 1 vs. Virginia (2/19/24) 2 at Louisville (2/28/23) Career

3-PT. FIELD GOALS MADE

Season Career

3-PT. FIELD GOALS ATTEMPTED

Season 1 vs. Virginia (2/19/24) 1 (2x), last vs. Virginia (2/19/24)

FREE THROWS MADE

Season Career

FREE THROWS ATTEMPTED

Season Career

2023-24 GAME-BY-GAME STATS

				Tota	al	3-Pointe	ers	Free th	rows		Rebou	nds	;							
Opponent	Date	GS	MIN	FG-FGA	PCT	3FG-3FGA	PCT	FT-FTA	PCT	OFF	DEF T	ОΤ	AVG	PF	A	то	BLK	STL	PTS	AVG
Valparaiso	12/09/2023		00:52	0-0	.000	0-0	.000	0-0	.000	0	0	0	0.0	0	0	0	0	0	0	0.0
American	12/21/2023		00:13	0-0	.000	0-0	.000	0-0	.000	0	0	0	0.0	0	0	0	0	0	0	0.0
Virginia	02/19/2024		01:19	0-1	.000	0-1	.000	0-0	.000	0	0	0	0.0	0	0	0	0	0	0	0.0
Totals		0	02:24	0-1	.000	0-1	.000	0-0	.000	0	0	0	0.0	0	0	0	0	0	0	0.0

Player Averages

Games Played	Minutes/ game	Points/ game	ne Pct Pct P		FT Pct	Rebounds/ game	Assists/ game	Turnovers/ game	Assist/Turnover ratio	Steals/ game	Blocks/ game
3	0.8	0.0	0.0	0.0	0.0	0.0	0.0	0.0	0.0	0.0	0.0

PRODUCTION TRACKER

	This Season
Scored 5+ Points	-
Scored 10+ Points	-
Made Multiple 3FGs	-
Made 3+ 3FGs	-
Led Tech in 3FGM	-
Shot over 40% from 3	-
Played 5+ Minutes	-
Had Multiple Assists	-
Had Multiple Steals	-



SEASON	TEAM	GP-GS	MIN/AVG	FG-FGA	FG%	3FG-3FGA	3FG%	FT-FTA	FT%	OFF DE	F TO	AVG	PF-FO A T	O BLK	STL	PTS AVG
2022-23	VT	6-0	6/1.0	0-2	.000	0-1	.000	0-0	.000	0 0) 0	0.0	0-0 0	1 0	0	0.0
2023-24	VT	3-0	2/0.8	0-1	.000	0-1	.000	0-0	.000	0 0) 0	0.0	0-0 0	0 0	0	0.0
TOTA	۱L	9-0	9/1.0	0-3	.000	0-2	.000	0-0	.000	0 0	0	0.0	0-0 0	1 0	0	0.0

34 MYLYJAEL POTEAT

SENIOR Forward | 6-9 | 265 | Sociology Reidsville, North Carolina | Rice



Has drawn high praise from Coach Young since arriving in Blacksburg - credits his footwork and hands.

Name pronounced: muh-LIE-juhl POH-teet

- Going into his senior season in the best shape he's ever been.
- Dialed up a season-high 15 points in Tech's 79-72 win over Pitt in 2022-23.
- All-ACC Academic Team honoree in 2022-23.
- Finished with a 64.2% field-goal percentage in his first season in Blacksburg.
- Tallied 311 career points and 172 career rebounds at Rice.
- Averaged 6.8 points and 3.7 rebounds per game for his career as an Owl.
- Recorded a pair of double-doubles in 2021-22.
- Connected on 70.2% (87-124) of his attempts from the floor in two seasons at Rice.
- One of five players to play all 33 games for the Owls in 2021-22.
- His 62.0 field-goal percentage was the seventh-highest in a season in program history in 2021-22.
- Reached double-figure scoring 14 times in 2021-22, leading the Owls in scoring and rebounding five

POINTS

Season 18 vs. Georgia Tech (1/27/24) 18 (2x), last vs. Georgia Tech (1/27/24) Career

REBOUNDS

Season 8 at UNC (2/17/24) 11 vs. Ohio (3/19/22) Career

ASSTSTS

Season 2 (4x), last vs. Virginia (2/19/24) Career 3 vs. Jarvis Christian (2/8/22)

BLOCKS

Season 2 (2x), last vs. Georgia Tech (1/27/24) 2 (2x), last vs. Georgia Tech (1/27/24) Career

2 at Miami (2/3/24) Season 2 (2x), last at Miami (2/3/24) Career

MINUTES

24 at Pitt (2/24/24) Season 25 vs. Clemson (1/4/23) Career

FIELD GOALS MADE

6 (2x), last at Notre Dame (2/10/24) Season 7 at Western Kentucky (1/13/22) Career

FIELD GOALS ATTEMPTED

9 vs. Georgia Tech (1/27/24) Season Career 10 at Western Kentucky (1/13/22)

3-PT. FIELD GOALS MADE

Season Career

3-PT. FIELD GOALS ATTEMPTED

Season Career

1 at UAB (1/23/21)

FREE THROWS MADE

6 (2x), last vs. Georgia Tech (1/27/24) Season 9 at Louisiana Tech (1/27/22) Career

FREE THROWS ATTEMPTED

8 at NC State (1/20/24) Season 10 at Louisiana Tech (1/27/22)

2023-24 GAME-BY-GAME STATS

				Tot	al	3-Point	ers	Free ti	nrows		Rebo	unds	5							
Opponent	Date	GS	MIN	FG-FGA	PCT	3FG-3FGA	PCT	FT-FTA	PCT	OFF	DEF	тот	AVG	PF	Α	то	BLK S	STL	PTS	AVG
Coppin St.	11/06/2023		15:25	4-5	.800	0-0	.000	1-2	.500	1	2	3	3.0	1	1	0	0	0	9	9.0
vs South Carolina	11/10/2023		13:30	3-3	1.000	0-0	.000	3-4	.750	1	0	1	2.0	2	0	1	0	1	9	9.0
Campbell	11/15/2023		14:18	3-4	.750	0-0	.000	2-2	1.000	2	1	3	2.3	1	0	1	0	0	8	8.7
Wofford	11/19/2023		14:19	2-3	.667	0-0	.000	0-0	.000	3	2	5	3.0	2	2	2	0	1	4	7.5
vs Boise St.	11/23/2023		10:51	2-2	1.000	0-0	.000	0-0	.000	1	0	1	2.6	3	1	0	1	0	4	6.8
vs Iowa St.	11/24/2023		10:57	0-1	.000	0-0	.000	1-2	.500	2	0	2	2.5	0	1	0	1	0	1	5.8
vs Fla. Atlantic	11/26/2023		15:12	2-3	.667	0-0	.000	2-4	.500	0	2	2	2.4	0	1	1	0	1	6	5.9
at Auburn	11/29/2023		09:11	1-4	.250	0-0	.000	2-2	1.000	1	1	2	2.4	2	0	0	0	0	4	5.6
Louisville	12/03/2023		15:13	3-4	.750	0-0	.000	1-1	1.000	0	2	2	2.3	2	1	0	0	0	7	5.8
Valparaiso	12/09/2023		13:09	3-4	.750	0-0	.000	0-0	.000	2	4	6	2.7	2	2	0	0	0	6	5.8
Vermont	12/16/2023		10:36	2-3	.667	0-0	.000	0-0	.000	0	1	1	2.5	1	1	0	0	0	4	5.6
American	12/21/2023		09:09	1-1	1.000	0-0	.000	3-5	.600	0	2	2	2.5	2	2	0	0	0	5	5.6
at Wake Forest	12/30/2023		06:43	1-2	.500	0-0	.000	0-0	.000	0	1	1	2.4	1	0	0	0	0	2	5.3
at Florida St.	01/06/2024		10:31	1-2	.500	0-0	.000	0-0	.000	1	5	6	2.6	5	0	0	0	0	2	5.1
Clemson	01/10/2024		18:02	2-4	.500	0-0	.000	1-2	.500	1	2	3	2.7	2	0	1	0	0	5	5.1
Miami (FL)	01/13/2024		15:03	1-2	.500	0-0	.000	0-0	.000	1	2	3	2.7	1	0	0	2	0	2	4.9
at Virginia	01/17/2024		20:10	1-3	.333	0-0	.000	0-0	.000	3	2	5	2.8	2	1	1	0	0	2	4.7
at NC State	01/20/2024		15:04	1-2	.500	0-0	.000	6-8	.750	1	1	2	2.8	2	0	0	0	1	8	4.9
Boston College	01/23/2024		14:55	3-4	.750	0-0	.000	2-2	1.000	3	1	4	2.8	2	1	0	1	0	8	5.1
Georgia Tech	01/27/2024		23:17	6-9	.667	0-0	.000	6-6	1.000	1	5	6	3.0	2	1	1	2	0	18	5.7
Duke	01/29/2024		17:10	2-5	.400	0-0	.000	0-2	.000	3	3	6	3.1	2	1	2	0	0	4	5.6
at Miami (FL)	02/03/2024		15:09	3-4	.750	0-0	.000	2-3	.667	0	1	1	3.0	4	0	1	0	2	8	5.7
at Notre Dame	02/10/2024		18:32	6-8	.750	0-0	.000	2-3	.667	3	2	5	3.1	2	1	2	0	0	14	6.1
Florida St.	02/13/2024		10:27	0-1	.000	0-0	.000	0-0	.000	0	0	0	3.0	0	0	0	0	1	0	5.8
at North Carolina	02/17/2024		21:26	5-8	.625	0-0	.000	5-5	1.000	2	6	8	3.2	3	0	1	0	0	15	6.2
Virginia	02/19/2024		17:48	5-7	.714	0-0	.000	1-4	.250	1	1	2	3.2	1	2	0	0	1	11	6.4
at Pittsburgh	02/24/2024		23:52	5-8	.625	0-0	.000	0-2	.000	3	4	7	3.3	3	0	4	0	0	10	6.5
at Syracuse	02/27/2024		11:40	5-6	.833	0-0	.000	1-1	1.000	2	4	6	3.4	2	0	1	0	0	11	6.7
Wake Forest	03/02/2024		14:03	2-4	.500	0-0	.000	2-3	.667	0	0	0	3.3	3	1	2	0	0	6	6.7
Totals		0	425:44	75-116	.647	0-0	.000	43-63	.683	38	57	95	3.3	55	20	21	7	8	193	6.7

Player Averages

Games Played	Minutes/ game	Points/ game	FG Pct	3FG Pct	FT Pct	Rebounds/ game	Assists/ game	Turnovers/ game	Assist/Turnover ratio	Steals/ game	Blocks/ game
29	14.7	6.7	64.7	0.0	68.3	3.3	0.7	0.7	1.0	0.3	0.2

PRODUCTION TRACKER

	This Season	Career
Scored 10+ Points	6	23
Had 10+ Rebounds	-	2
Had Multiple Blocks	2	2
Led Tech in Blocks	4	5
Had Multiple Steals	1	2
Shot over 50% from the floor	24	67
Played 10+ Minutes	26	71
Shot 5+ Free Throws	4	15
Had Multiple Dunks	3	6



SEASON	TEAM	GP-GS	MIN/AVG	FG-FGA	FG%	3FG-3FGA	3FG%	FT-FTA	FT%	OFF	DEF	тот	AVG	PF-FO	Α	то	BLK	STL	PTS	AVG
2020-21	Rice	13-0	131/10.1	19-29	.655	0-1	.000	20-25	.800	11	24	35	2.7	25-0	6	15	4	3	58	4.5
2021-22	Rice	33-3	454/13.8	93-150	.620	0-0	.000	67-99	.677	58	79	137	4.2	67-1	12	40	8	4	253	7.7
2022-23	VT	34-0	297/8.7	34-53	.642	0-0	.000	49-66	.742	28	39	67	2.0	49-0	10	16	5	5	117	3.4
2023-24	VT	29-0	426/14.7	75-116	.647	0-0	.000	43-63	.683	38	57	95	3.3	55-1	20	21	7	8	193	6.7
TOTAL F	OR VT	63-0	722/11.5	109-169	.645	0-0	.000	92-129	.713	66	96	162	2.6	104-1	30	37	12	13	310	4.9
тот	AL	109-3	1307/12.0	221-348	.635	0-1	.000	179-253	.708	135	199	334	3.1	196-2	48	92	24	20	621	5.7

55 CONNER VENABLE

FRESHMAN Guard | 6-3 | 190 | Multimedia Journalism and Architecture Washington, D.C. | The Heights School



- Recruited as a preferred walk-on.
- Two-time WCAC All-Conference Honorable Mention in 2021-22 and 2022-2023 at The Heights School in Potomac, Md.
- As the Cavaliers' leading scorer, averaged 25.5 points, 7.2 rebounds, 6.5 assists, 4.1 steals per game across a three-year career at The Heights School.
- Led the Cavaliers to their first WCAC win in two years.
- Brother Ra'Mond Hines played at Georgetown (2014-18) and competed in the 2015 NCAA tournament.

SEASON/CAREER BESTS

POINTS

- Season
- Career

REBOUNDS

Season 1 vs. Valparaiso (12/9/23) 1 vs. Valparaiso (12/9/23) Career

ASSISTS

- Season
- Career

BLOCKS

Season

Career

Season Career

MINUTES

2 vs. Vermont (12/16/23) Season 2 vs. Vermont (12/16/23) Career

FIELD GOALS MADE

Season Career

FIELD GOALS ATTEMPTED

Season 1 (2x), last vs. Virginia (2/19/24) Career 1 (2x), last vs. Virginia (2/19/24)

3-PT. FIELD GOALS MADE

Season

Career

3-PT. FIELD GOALS ATTEMPTED

Season 1 vs. Virginia (2/19/24) 1 vs. Virginia (2/19/24)

FREE THROWS MADE

Season Career

FREE THROWS ATTEMPTED

Season 3 vs. Vermont (12/16/23) 3 vs. Vermont (12/16/23)

2023-24 GAME-BY-GAME STATS

				Tota	al	3-Pointe	ers	Free th	rows	- 1	Rebou	nds								
Opponent	Date	GS	MIN	FG-FGA	PCT	3FG-3FGA	PCT	FT-FTA	PCT	OFF	DEF T	OT A	١VG	PF	ΑT	O BL	.KS	TL P	TS /	AVG
Valparaiso	12/09/2023		00:52	0-1	.000	0-0	.000	0-0	.000	1	0	1	1.0	0	0	0	0	0	0	0.0
Vermont	12/16/2023		01:32	0-0	.000	0-0	.000	0-3	.000	0	0	0	0.5	0	0	0	0	0	0	0.0
American	12/21/2023		00:13	0-0	.000	0-0	.000	0-0	.000	0	0	0	0.3	0	0	0	0	0	0	0.0
Virginia	02/19/2024		01:19	0-1	.000	0-1	.000	0-0	.000	0	0	0	0.3	0	0	0	0	0	0	0.0
Totals		0	03:56	0-2	.000	0-1	.000	0-3	.000	1	0	1 (0.3	0	0	0	0	0	0	0.0

Player Averages

Games Played	Minutes/ game	Points/ game	FG Pct	3FG Pct	FT Pct	Rebounds/ game	Assists/ game	Turnovers/ game	Assist/Turnover ratio	Steals/ game	Blocks/ game
4	1.0	0.0	0.0	0.0	0.0	0.3	0.0	0.0	0.0	0.0	0.0

PRODUCTION TRACKER

	This Season
Scored 5+ Points	-
Scored 10+ Points	-
Made Multiple 3FGs	-
Made 3+ 3FGs	-
Led Tech in 3FGM	-
Shot over 40% from 3	-
Played 5+ Minutes	-
Had Multiple Assists	-
Had Multiple Steals	-



SEASON	TEAM	GP-GS	MIN/AVG	FG-FGA	FG%	3FG-3FGA	3FG%	FT-FTA	FT%	OFF [DEF	TOT AVG	PF-FO A	то ві	K ST	PTS AVG
2023-24	VT	4-0	4/1.0	0-2	.000	0-1	.000	0-3	.000	1	0	1 0.3	0-0 0	0	0 0	0.0
TOTA	۱L	4-0	4/1.0	0-2	.000	0-1	.000	0-3	.000	1	0	1 0.3	0-0 0	0	0 (0.0

COMBINED TEAM STATS

Game Records

Record	Overall	Home	Away	Neutral
ALL GAMES	16-13	13-2	1-9	2-2
CONFERENCE	8-10	7-2	1-8	0-0
NON-CONFERENCE	8-3	6-0	0-1	2-2

Score by Periods

7	ocoic by i cilious				
ļ	Team	1st	2nd	ОТ	тот
	Virginia Tech	1010	1152	0	2162
	Opponents	932	1116	0	2048

Team Box Score

					Tota	l	3-Poir	nt	F-Thr	ow		Rebo	unds									
No.	Player	GP-GS	MIN	AVG	FG-FGA	FG%	3FG-3FGA	3FG%	FT-FTA	FT%	OFF	DEF	тот	AVG	PF	DQ	Α	то	BLK	STL	PTS	AVG
3	PEDULLA, Sean	27-27	849:16	31.5	137-335	.409	49-139	.353	101-126	.802	17	98	115	4.3	60	1	121	90	1	29	424	15.7
0	CATTOOR, Hunter	28-28	917:01	32.8	120-251	.478	74-174	.425	81-91	.890	5	71	76	2.7	61	2	54	29	5	27	395	14.1
15	KIDD, Lynn	29-29	676:30	23.3	154-232	.664	0-0	.000	74-85	.871	45	145	190	6.6	56	0	36	37	13	15	382	13.2
23	NICKEL, Tyler	28-7	692:56	24.7	77-179	.430	49-124	.395	34-43	.791	13	46	59	2.1	38	0	42	21	8	16	237	8.5
34	POTEAT, Mylyjael	29-0	425:44	14.7	75-116	.647	0-0	.000	43-63	.683	38	57	95	3.3	55	1	20	21	7	8	193	6.7
2	COLLINS, MJ	27-23	767:48	28.4	65-200	.325	20-83	.241	25-28	.893	11	55	66	2.4	32	0	71	33	4	22	175	6.5
31	BERAN, Robbie	29-24	652:19	22.5	64-136	.471	21-65	.323	28-33	.848	22	89	111	3.8	80	2	30	31	25	16	177	6.1
4	LONG, Mekhi	18-5	332:34	18.5	26-62	.419	0-12	.000	15-30	.500	22	66	88	4.9	41	2	18	20	6	8	67	3.7
11	CAMDEN, John	11-0	59:24	5.4	7-19	.368	7-15	.467	5-7	.714	4	10	14	1.3	5	0	2	6	0	1	26	2.4
10	RECHSTEINER, Brandon	23-2	228:46	9.9	15-41	.366	8-31	.258	6-8	.750	2	15	17	0.7	16	0	33	18	0	4	44	1.9
13	YOUNG, Jaydon	21-0	161:23	7.7	10-32	.313	10-25	.400	4-4	1.000	1	13	14	0.7	9	0	14	5	0	4	34	1.6
5	WESSLER, Patrick	9-0	29:59	3.3	3-9	.333	0-1	.000	2-4	.500	3	7	10	1.1	4	0	1	0	4	0	8	0.9
33	WARD, Michael	3-0	02:24	0.8	0-1	.000	0-1	.000	0-0	.000	0	0	0	0.0	0	0	0	0	0	0	0	0.0
55	VENABLE, Conner	4-0	03:56	1.0	0-2	.000	0-1	.000	0-3	.000	1	0	1	0.3	0	0	0	0	0	0	0	0.0
Tea	ım										37	35	72					13				
Tot	tal	29	5800		753-1615	.466	238-671	.355	418-525	.796	221	707	928	32.0	457	8	442	324	73	150	2162	74.6
Op	ponents	29	5800		750-1658	.452	194-566	.343	354-486	.728	259	664	923	31.8	485	7	372	337	91	186	2048	70.6

Team Statistics

	VT	OP
Scoring	2162	2048
Points per game	74.6	70.6
Scoring margin	+3.9	
Field goals-att	753-1615	750-1658
Field goal pct	.466	.452
3 point fg-att	238-671	194-566
3-point FG pct	.355	.343
3-pt FG made per game	8.2	6.7
Free throws-att	418-525	354-486
Free throw pct	.796	.728
F-Throws made per game	14.4	12.2
Rebounds	928	923
Rebounds per game	32.0	31.8
Rebounding margin	+0.2	
Assists	442	372
Assists per game	15.2	12.8
Turnovers	324	337
Turnovers per game	11.2	11.6
Turnover margin	+0.4	
Assist/turnover ratio	1.4	1.1
Steals	150	186
Steals per game	5.2	6.4
Blocks	73	91
Blocks per game	2.5	3.1
Winning streak	1	
Home win streak	3	
Attendance	115642	123314
Home games-Avg/Game	15-7709	10-1233
Neutral site-Avg/Game	-	4-3587

Team Results

Date	Opponent	Score					
11/06/2023	Coppin St.	W	100-55	8925			
11/10/2023	vs South Carolina	L	77-79	6783			
11/15/2023	Campbell	W	60-44	5899			
11/19/2023	Wofford	W	98-76	4582			
11/23/2023	vs Boise St.	W	82-75	2458			
11/24/2023	vs Iowa St.	w	71-62	2579			
11/26/2023	vs Fla. Atlantic	L	50-84	2528			
11/29/2023	at Auburn	L	57-74	9121			
12/03/2023	Louisville	w	75-68	8925			
12/09/2023	Valparaiso	w	71-50	6107			
12/16/2023	Vermont	w	73-51	4918			
12/21/2023	American	w	77-55	4886			
12/30/2023	at Wake Forest	L	63-86	10055			
01/06/2024	at Florida St.	L	74-77	5025			
01/10/2024	Clemson	W	87-72	8925			
01/13/2024	Miami (FL)	L	71-75	8925			
01/17/2024	at Virginia	L	57-65	14547			
01/20/2024	at NC State	w	84-78	15850			
01/23/2024	Boston College	w	76-71	8925			
01/27/2024	Georgia Tech	w	91-67	8925			
01/29/2024	Duke	L	67-77	8925			
02/03/2024	at Miami (FL)	L	74-82	7234			
02/10/2024	at Notre Dame	L	66-74	7394			
02/13/2024	Florida St.	w	83-75	8925			
02/17/2024	at North Carolina	L	81-96	21750			
02/19/2024	Virginia	W	75-41	8925			
02/24/2024	at Pittsburgh	L	64-79	12094			
02/27/2024	at Syracuse	L	71-84	20244			
03/02/2024	Wake Forest	W	87-76	8925			

COMBINED TEAM STATS (ACC ONLY)

Game Records

ounic necoras				
Record	Overall	Home	Away	Neutral
ALL GAMES	8-10	7-2	1-8	0-0
CONFERENCE	8-10	7-2	1-8	0-0
NON-CONFERENCE	0-0	0-0	0-0	0-0

Score by Periods

Team	1st	2nd	ОТ	тот
Virginia Tech	623	723	0	1346
Opponents	621	722	0	1343

Team Box Score

	III BOX SCOLE																					
No	Player				Total		3-Poir	nt	F-Thr	ow		Rebo	ounds									
NO.	Player	GP-GS	MIN	AVG	FG-FGA	FG%	3FG-3FGA	3FG%	FT-FTA	FT%	OFF	DEF	TOT	AVG	PF	DQ	Α	то	BLK	STL	PTS	AVG
3	PEDULLA, Sean	18-18	595:31	33.1	97-231	.420	36-103	.350	72-90	.800	13	67	80	4.4	44	1	83	67	1	20	302	16.8
0	CATTOOR, Hunter	17-17	578:53	34.1	76-148	.514	44-96	.458	42-47	.894	4	43	47	2.8	35	1	38	15	2	18	238	14.0
15	KIDD, Lynn	18-18	402:06	22.3	89-142	.627	0-0	.000	25-29	.862	22	77	99	5.5	42	0	23	18	8	8	203	11.3
23	NICKEL, Tyler	18-3	441:13	24.5	51-117	.436	33-81	.407	18-22	.818	5	33	38	2.1	25	0	29	13	6	12	153	8.5
2	COLLINS, MJ	18-16	574:34	31.9	52-145	.359	19-67	.284	16-19	.842	8	41	49	2.7	23	0	54	25	3	10	139	7.7
34	POTEAT, Mylyjael	18-0	289:06	16.1	52-83	.627	0-0	.000	29-42	.690	25	42	67	3.7	39	1	9	16	5	5	133	7.4
31	BERAN, Robbie	18-16	436:29	24.2	48-96	.500	16-46	.348	18-21	.857	15	62	77	4.3	53	1	18	19	12	6	130	7.2
4	LONG, Mekhi	7-2	123:09	17.6	9-23	.391	0-6	.000	5-12	.417	7	25	32	4.6	10	0	4	7	6	2	23	3.3
11	CAMDEN, John	4-0	09:08	2.3	1-3	.333	1-3	.333	2-2	1.000	0	1	1	0.3	2	0	1	1	0	0	5	1.3
13	YOUNG, Jaydon	12-0	63:20	5.3	3-9	.333	3-9	.333	2-2	1.000	1	5	6	0.5	5	0	3	1	0	0	11	0.9
10	RECHSTEINER, Brandon	12-0	71:42	6.0	4-12	.333	1-9	.111	0-0	.000	0	9	9	0.8	6	0	5	11	0	1	9	0.8
33	WARD, Michael	1-0	01:19	1.3	0-1	.000	0-1	.000	0-0	.000	0	0	0	0.0	0	0	0	0	0	0	0	0.0
55	VENABLE, Conner	1-0	01:19	1.3	0-1	.000	0-1	.000	0-0	.000	0	0	0	0.0	0	0	0	0	0	0	0	0.0
5	WESSLER, Patrick	4-0	12:08	3.0	0-2	.000	0-1	.000	0-0	.000	1	1	2	0.5	3	0	0	0	2	0	0	0.0
Tea	im										19	17	36					9				
Tot	al	18	3600		482-1013	.476	153-423	.362	229-286	.801	120	423	543	30.2	287	4	267	202	45	82	1346	74.8
Op	ponents	18	3600		492-1050	.469	122-339	.360	237-311	.762	166	423	589	32.7	292	5	248	193	58	121	1343	74.6

Team Statistics

	VT	OPF
Scoring	1346	1343
Points per game	74.8	74.6
Scoring margin	+0.2	-
Field goals-att	482-1013	492-1050
Field goal pct	.476	.469
3 point fg-att	153-423	122-339
3-point FG pct	.362	.360
3-pt FG made per game	8.5	6.8
Free throws-att	229-286	237-311
Free throw pct	.801	.762
F-Throws made per game	12.7	13.2
Rebounds	543	589
Rebounds per game	30.2	32.7
Rebounding margin	-2.6	-
Assists	267	248
Assists per game	14.8	13.8
Turnovers	202	193
Turnovers per game	11.2	10.7
Turnover margin	-0.5	-
Assist/turnover ratio	1.3	1.3
Steals	82	121
Steals per game	4.6	6.7
Blocks	45	58
Blocks per game	2.5	3.2
Winning streak	1	
Home win streak	3	-
Attendance	80325	114193
Home games-Avg/Game	9-8925	9-12688
Neutral site-Avg/Game	-	0-0

Team Results

realli Nesults				
Date	Opponent		Score	Att.
12/03/2023	Louisville	W	75-68	8925
12/30/2023	at Wake Forest	L	63-86	10055
01/06/2024	at Florida St.	L	74-77	5025
01/10/2024	Clemson	W	87-72	8925
01/13/2024	Miami (FL)	L	71-75	8925
01/17/2024	at Virginia	L	57-65	14547
01/20/2024	at NC State	W	84-78	15850
01/23/2024	Boston College	W	76-71	8925
01/27/2024	Georgia Tech	W	91-67	8925
01/29/2024	Duke	L	67-77	8925
02/03/2024	at Miami (FL)	L	74-82	7234
02/10/2024	at Notre Dame	L	66-74	7394
02/13/2024	Florida St.	W	83-75	8925
02/17/2024	at North Carolina	L	81-96	21750
02/19/2024	Virginia	W	75-41	8925
02/24/2024	at Pittsburgh	L	64-79	12094
02/27/2024	at Syracuse	L	71-84	20244
03/02/2024	Wake Forest	W	87-76	8925

TEAM GAME-BY-GAME

				Total		3-Pointe	ers	Free th	rows		Rebo	unds	;							
Opponent	Date	Score		FG-FGA	PCT	3FG-3FGA	PCT	FT-FTA	PCT	OFF	DEF	TOT	AVG	PF	Α	то	BLK	STL	PTS	AVG
Coppin St.	11/06/2023	100-55	W	32-62	.516	13-31	.419	23-29	.793	14	29	43	43.0	16	29	11	4	9	100	100.0
vs South Carolina	11/10/2023	77-79	L	26-52	.500	7-22	.318	18-22	.818	6	17	23	33.0	12	13	5	1	8	77	88.5
Campbell	11/15/2023	60-44	W	22-58	.379	4-19	.211	12-15	.800	9	25	34	33.3	11	14	7	3	6	60	79.0
Wofford	11/19/2023	98-76	W	33-58	.569	10-20	.500	22-26	.846	9	27	36	34.0	20	20	11	4	6	98	83.8
vs Boise St.	11/23/2023	82-75	W	26-55	.473	7-18	.389	23-27	.852	4	24	28	32.8	19	14	9	4	6	82	83.4
vs Iowa St.	11/24/2023	71-62	W	20-49	.408	11-28	.393	20-23	.870	8	27	35	33.2	18	16	15	1	7	71	81.3
vs Fla. Atlantic	11/26/2023	50-84	L	20-60	.333	2-17	.118	8-13	.615	9	20	29	32.6	10	8	14	0	6	50	76.9
at Auburn	11/29/2023	57-74	L	14-51	.275	6-20	.300	23-31	.742	17	27	44	34.0	25	7	21	2	5	57	74.4
Louisville	12/03/2023	75-68	W	24-55	.436	5-20	.250	22-27	.815	8	24	32	33.8	17	16	10	2	6	75	74.4
Valparaiso	12/09/2023	71-50	W	23-53	.434	10-27	.370	15-18	.833	13	28	41	34.5	10	18	15	1	5	71	74.1
Vermont	12/16/2023	73-51	W	23-54	.426	10-29	.345	17-23	.739	7	35	42	35.2	15	13	7	3	6	73	74.0
American	12/21/2023	77-55	W	32-50	.640	5-17	.294	8-12	.667	5	25	30	34.8	14	23	7	5	4	77	74.3
at Wake Forest	12/30/2023	63-86	L	24-52	.462	5-16	.313	10-14	.714	4	28	32	34.5	18	12	19	4	1	63	73.4
at Florida St.	01/06/2024	74-77	L	25-51	.490	11-23	.478	13-20	.650	7	28	35	34.6	24	9	16	4	2	74	73.4
Clemson	01/10/2024	87-72	W	31-57	.544	13-24	.542	12-14	.857	9	26	35	34.6	10	17	11	5	7	87	74.3
Miami (FL)	01/13/2024	71-75	L	28-58	.483	10-33	.303	5-6	.833	8	26	34	34.6	18	12	15	3	4	71	74.1
at Virginia	01/17/2024	57-65	L	21-54	.389	11-30	.367	4-4	1.000	4	28	32	34.4	14	14	15	1	3	57	73.1
at NC State	01/20/2024	84-78	W	26-49	.531	9-19	.474	23-28	.821	5	23	28	34.1	16	16	20	1	7	84	73.7
Boston College	01/23/2024	76-71	W	26-53	.491	8-22	.364	16-16	1.000	5	17	22	33.4	14	16	11	4	8	76	73.8
Georgia Tech	01/27/2024	91-67	W	32-58	.552	12-27	.444	15-17	.882	8	29	37	33.6	17	23	7	3	2	91	74.7
Duke	01/29/2024	67-77	L	26-58	.448	6-22	.273	9-12	.750	4	16	20	33.0	10	15	4	3	4	67	74.3
at Miami (FL)	02/03/2024	74-82	L	28-58	.483	11-30	.367	7-14	.500	7	21	28	32.7	22	15	11	2	7	74	74.3
at Notre Dame	02/10/2024	66-74	L	25-57	.439	8-24	.333	8-11	.727	7	21	28	32.5	16	13	11	0	3	66	74.0
Florida St.	02/13/2024	83-75	W	22-54	.407	11-23	.478	28-32	.875	13	22	35	32.6	21	12	11	1	6	83	74.3
at North Carolina	02/17/2024	81-96	L	28-67	.418	7-26	.269	18-20	.900	8	23	31	32.6	19	13	6	3	5	81	74.6
Virginia	02/19/2024	75-41	W	27-53	.509	8-23	.348	13-17	.765	5	27	32	32.5	6	17	7	5	4	75	74.6
at Pittsburgh	02/24/2024	64-79	L	24-59	.407	3-20	.150	13-17	.765	6	22	28	32.4	20	13	8	2	3	64	74.2
at Syracuse	02/27/2024	71-84	L	31-63	.492	6-20	.300	3-3	1.000	7	20	27	32.2	11	14	10	1	4	71	74.1
Wake Forest	03/02/2024	87-76	W	34-57	.596	9-21	.429	10-14	.714	5	22	27	32.0	14	20	10	1	6	87	74.6
Total		2162		753-1615	.466	238-671	.355	418-525	.796	221	707	928	32.0	457	442	324	73	150	2162	74.6
Opponents		2048		750-1658	.452	194-566	.343	354-486	.728	259	664	923	31.8	485	372	337	91	186	2048	70.6

Virginia Tech Averages

Games Played	Points/ game	FG Pct	3FG Pct	FT Pct	Rebounds/ game	Assists/ game	Turnovers/ game	Assist/Turnover ratio	Steals/ game	Blocks/ game
29	74.6	46.6	35.5	79.6	32.0	15.2	11.2	1.4	5.2	2.5

OPPONENTS GAME-BY-GAME

				Total		3-Point	ers	Free th	rows		Rebo	ounds	1							
Opponent	Date	Score		FG-FGA	PCT	3FG-3FGA	PCT	FT-FTA	PCT	OFF	DEF	TOT	AVG	PF	Α	то	BLK	STL	PTS	AVG
Coppin St.	11/06/2023	100-55	W	19-51	.373	5-17	.294	12-18	.667	4	18	22	22.0	21	5	19	4	6	55	55.0
vs South Carolina	11/10/2023	77-79	L	31-55	.564	10-21	.476	7-8	.875	8	22	30	26.0	16	16	10	2	2	79	67.0
Campbell	11/15/2023	60-44	W	14-51	.275	5-19	.263	11-16	.688	14	24	38	30.0	13	10	16	3	4	44	59.3
Wofford	11/19/2023	98-76	W	26-61	.426	13-31	.419	11-16	.688	10	18	28	29.5	20	13	15	4	3	76	63.5
vs Boise St.	11/23/2023	82-75	W	27-57	.474	8-21	.381	13-16	.813	8	27	35	30.6	20	10	16	3	3	75	65.8
vs Iowa St.	11/24/2023	71-62	W	21-50	.420	5-21	.238	15-26	.577	9	21	30	30.5	19	12	13	1	9	62	65.2
vs Fla. Atlantic	11/26/2023	50-84	L	33-58	.569	9-22	.409	9-11	.818	6	34	40	31.9	15	16	15	5	10	84	67.9
at Auburn	11/29/2023	57-74	L	24-62	.387	2-16	.125	24-36	.667	17	23	40	32.9	22	12	8	7	11	74	68.6
Louisville	12/03/2023	75-68	W	23-57	.404	6-19	.316	16-18	.889	9	24	33	32.9	21	11	14	4	6	68	68.6
Valparaiso	12/09/2023	71-50	W	21-52	.404	3-24	.125	5-8	.625	5	17	22	31.8	15	10	14	2	9	50	66.7
Vermont	12/16/2023	73-51	W	21-57	.368	4-20	.200	5-9	.556	4	22	26	31.3	19	7	9	2	2	51	65.3
American	12/21/2023	77-55	W	21-54	.389	8-15	.533	5-11	.455	8	15	23	30.6	13	13	9	0	6	55	64.4
at Wake Forest	12/30/2023	63-86	L	30-68	.441	7-19	.368	19-21	.905	11	26	37	31.1	15	9	7	3	9	86	66.1
at Florida St.	01/06/2024	74-77	L	28-61	.459	3-15	.200	18-29	.621	11	21	32	31.1	19	15	10	1	8	77	66.9
Clemson	01/10/2024	87-72	W	28-63	.444	9-26	.346	7-8	.875	10	18	28	30.9	14	13	11	3	4	72	67.2
Miami (FL)	01/13/2024	71-75	L	27-57	.474	9-25	.360	12-16	.750	4	20	24	30.5	12	13	11	2	9	75	67.7
at Virginia	01/17/2024	57-65	L	25-54	.463	4-14	.286	11-16	.688	5	28	33	30.6	11	18	7	2	10	65	67.5
at NC State	01/20/2024	84-78	W	26-60	.433	6-18	.333	20-24	.833	13	19	32	30.7	22	15	18	4	14	78	68.1
Boston College	01/23/2024	76-71	W	30-60	.500	6-18	.333	5-9	.556	13	22	35	30.9	13	14	15	2	7	71	68.3
Georgia Tech	01/27/2024	91-67	W	25-66	.379	8-22	.364	9-14	.643	13	18	31	31.0	16	14	5	5	2	67	68.2
Duke	01/29/2024	67-77	L	31-56	.554	9-17	.529	6-10	.600	10	28	38	31.3	18	19	14	3	1	77	68.6
at Miami (FL)	02/03/2024	74-82	L	24-53	.453	7-16	.438	27-29	.931	10	26	36	31.5	14	8	11	3	7	82	69.2
at Notre Dame	02/10/2024	66-74	L	27-55	.491	7-20	.350	13-17	.765	8	26	34	31.6	14	14	8	0	8	74	69.4
Florida St.	02/13/2024	83-75	W	24-45	.533	8-18	.444	19-29	.655	6	17	23	31.3	26	13	13	4	10	75	69.7
at North Carolina	02/17/2024	81-96	L	35-68	.515	7-21	.333	19-23	.826	14	29	43	31.7	18	18	9	5	4	96	70.7
Virginia	02/19/2024	75-41	W	17-52	.327	2-12	.167	5-7	.714	7	21	28	31.6	16	7	12	3	4	41	69.6
at Pittsburgh	02/24/2024	64-79	L	29-57	.509	9-21	.429	12-18	.667	9	33	42	32.0	21	13	10	7	4	79	69.9
at Syracuse	02/27/2024	71-84	L	34-60	.567	4-13	.308	12-12	1.000	6	25	31	31.9	8	18	7	3	8	84	70.4
Wake Forest	03/02/2024	87-76	W	29-58	.500	11-25	.440	7-11	.636	7	22	29	31.8	14	16	11	4	6	76	70.6
Total		2048		750-1658	.452	194-566	.343	354-486	.728	259	664	923	31.8	485	372	337	91	186	2048	70.6
Virginia Tech		2162		753-1615	.466	238-671	.355	418-525	.796	221	707	928	32.0	457	442	324	73	150	2162	74.6

Opponents Averages

Games Played	Points/ game	FG Pct	3FG Pct	FT Pct	Rebounds/ game	Assists/ game	Turnovers/ game	Assist/Turnover ratio	Steals/ game	Blocks/ game
29	70.6	45.2	34.3	72.8	31.8	12.8	11.6	1.1	6.4	3.1

TEAM CATEGORY LEADERS

Points

##	Player	G	Pts	Pts/G
3	Pedulla, Sean	27	424	15.7
0	Cattoor, Hunter	28	395	14.1
15	Kidd, Lynn	29	382	13.2
23	Nickel, Tyler	28	237	8.5
34	Poteat, Mylyjael	29	193	6.7
31	Beran, Robbie	29	177	6.1
2	Collins, MJ	27	175	6.5
4	Long, Mekhi	18	67	3.7
10	Rechsteiner, Brandon	23	44	1.9
13	Young, Jaydon	21	34	1.6
11	Camden, John	11	26	2.4
5	Wessler, Patrick	9	8	0.9

Field Goal Percentage

##	Player	FG	Att	Pct
15	Kidd, Lynn	154	232	.664
34	Poteat, Mylyjael	75	116	.647
0	Cattoor, Hunter	120	251	.478
31	Beran, Robbie	64	136	.471
23	Nickel, Tyler	77	179	.430
4	Long, Mekhi	26	62	.419
3	Pedulla, Sean	137	335	.409
11	Camden, John	7	19	.368
10	Rechsteiner, Brandon	15	41	.366
5	Wessler, Patrick	3	9	.333
2	Collins, MJ	65	200	.325
13	Young, Jaydon	10	32	.313

3-Point FG Percentage

##	Player	3FG	Att	Pct
11	Camden, John	7	15	.467
0	Cattoor, Hunter	74	174	.425
13	Young, Jaydon	10	25	.400
23	Nickel, Tyler	49	124	.395
3	Pedulla, Sean	49	139	.353
31	Beran, Robbie	21	65	.323
10	Rechsteiner, Brandon	8	31	.258
2	Collins, MJ	20	83	.241

Scoring Average

##	Player	G	Pts	Pts/G
3	Pedulla, Sean	27	424	15.7
0	Cattoor, Hunter	28	395	14.1
15	Kidd, Lynn	29	382	13.2
23	Nickel, Tyler	28	237	8.5
34	Poteat, Mylyjael	29	193	6.7
2	Collins, MJ	27	175	6.5
31	Beran, Robbie	29	177	6.1
4	Long, Mekhi	18	67	3.7
11	Camden, John	11	26	2.4
10	Rechsteiner, Brandon	23	44	1.9
13	Young, Jaydon	21	34	1.6
5	Wessler, Patrick	9	8	0.9

Field Goal Attempts

##	Player	G	Att	Att/G
3	Pedulla, Sean	27	335	12.4
0	Cattoor, Hunter	28	251	9.0
15	Kidd, Lynn	29	232	8.0
2	Collins, MJ	27	200	7.4
23	Nickel, Tyler	28	179	6.4

Field Goals Made

##	Player	G	Made	Made/G
15	Kidd, Lynn	29	154	5.3
3	Pedulla, Sean	27	137	5.1
0	Cattoor, Hunter	28	120	4.3
23	Nickel, Tyler	28	77	2.8
34	Poteat, Mylyjael	29	75	2.6

3-Point FG Attempts

##	Player	G	Att	Att/G
0	Cattoor, Hunter	28	174	6.2
3	Pedulla, Sean	27	139	5.1
23	Nickel, Tyler	28	124	4.4
2	Collins, MJ	27	83	3.1
31	Beran, Robbie	29	65	2.2

3-Point FG Made

##	Player	G	Made	Made/G
0	Cattoor, Hunter	28	74	2.6
3	Pedulla, Sean	27	49	1.8
23	Nickel, Tyler	28	49	1.8
31	Beran, Robbie	29	21	0.7
2	Collins, MJ	27	20	0.7

TEAM CATEGORY LEADERS

Free Throw Percentage

##	Player	Made	Att	Pct
13	Young, Jaydon	4	4	1.000
2	Collins, MJ	25	28	.893
0	Cattoor, Hunter	81	91	.890
15	Kidd, Lynn	74	85	.871
31	Beran, Robbie	28	33	.848
3	Pedulla, Sean	101	126	.802
23	Nickel, Tyler	34	43	.791
10	Rechsteiner, Brandon	6	8	.750
11	Camden, John	5	7	.714
34	Poteat, Mylyjael	43	63	.683
4	Long, Mekhi	15	30	.500
5	Wessler, Patrick	2	4	.500

Rebounds

##	Player	G	Reb	Reb/G
15	Kidd, Lynn	29	190	6.6
3	Pedulla, Sean	27	115	4.3
31	Beran, Robbie	29	111	3.8
34	Poteat, Mylyjael	29	95	3.3
4	Long, Mekhi	18	88	4.9

Rebounds Average

##	Player	G	Reb	Reb/G
15	Kidd, Lynn	29	190	6.6
4	Long, Mekhi	18	88	4.9
3	Pedulla, Sean	27	115	4.3
31	Beran, Robbie	29	111	3.8
34	Poteat, Mylyjael	29	95	3.3

Offensive Rebounds

##	Player	G	OReb	OReb/G
15	Kidd, Lynn	29	45	1.6
34	Poteat, Mylyjael	29	38	1.3
31	Beran, Robbie	29	22	8.0
4	Long, Mekhi	18	22	1.2
3	Pedulla, Sean	27	17	0.6

Defensive Rebounds

##	Player	G	DReb	DReb/G
15	Kidd, Lynn	29	145	5.0
3	Pedulla, Sean	27	98	3.6
31	Beran, Robbie	29	89	3.1
0	Cattoor, Hunter	28	71	2.5
4	Long, Mekhi	18	66	3.7

Free Throw Attempts

##	Player	G	Att	Att/G
3	Pedulla, Sean	27	126	4.7
0	Cattoor, Hunter	28	91	3.3
15	Kidd, Lynn	29	85	2.9
34	Poteat, Mylyjael	29	63	2.2
23	Nickel, Tyler	28	43	1.5

Free Throws Made

##	Player	G	Made	Made/G
3	Pedulla, Sean	27	101	3.7
0	Cattoor, Hunter	28	81	2.9
15	Kidd, Lynn	29	74	2.6
34	Poteat, Mylyjael	29	43	1.5
23	Nickel, Tyler	28	34	1.2

Assists

##	Player	G	Ast	Ast/G
3	Pedulla, Sean	27	121	4.5
2	Collins, MJ	27	71	2.6
0	Cattoor, Hunter	28	54	1.9
23	Nickel, Tyler	28	42	1.5
15	Kidd, Lynn	29	36	1.2

Steals

##	Player	G	Stl	StI/G
3	Pedulla, Sean	27	29	1.1
0	Cattoor, Hunter	28	27	1.0
2	Collins, MJ	27	22	0.8
23	Nickel, Tyler	28	16	0.6
31	Beran, Robbie	29	16	0.6

Blocked Shots

##	Player	G	Blk	Blk/G
31	Beran, Robbie	29	25	0.9
15	Kidd, Lynn	29	13	0.4
23	Nickel, Tyler	28	8	0.3
34	Poteat, Mylyjael	29	7	0.2
4	Long, Mekhi	18	6	0.3

Minutes

##	Player	G	Min	Min/G
0	Cattoor, Hunter	28	917	32:45
3	Pedulla, Sean	27	849	31:27
2	Collins, MJ	27	768	28:26
23	Nickel, Tyler	28	693	24:45
15	Kidd, Lynn	29	676	23:20

TEAM CATEGORY LEADERS

Fouls

· ou	13			
##	Player	G	PF	PF/G
31	Beran, Robbie	29	80	2.8
0	Cattoor, Hunter	28	61	2.2
3	Pedulla, Sean	27	60	2.2
15	Kidd, Lynn	29	56	1.9
34	Poteat, Mylyjael	29	55	1.9

Turnovers

##	Player	G	то	TO/G
3	Pedulla, Sean	27	90	3.3
15	Kidd, Lynn	29	37	1.3
2	Collins, MJ	27	33	1.2
31	Beran, Robbie	29	31	1.1
0	Cattoor, Hunter	28	29	1.0

Foul Outs

##	Player	G	FO
0	Cattoor, Hunter	28	2
31	Beran, Robbie	29	2
4	Long, Mekhi	18	2
3	Pedulla, Sean	27	1
34	Poteat, Mylyjael	29	1

TEAM GAME HIGHS

Virginia Tech - Game Highs

virginia Tech - Game Highs			
POINTS	100		Coppin St. (11/06/2023)
	98		Wofford (11/19/2023)
	91		Georgia Tech (01/27/2024)
	87		Wake Forest (03/02/2024)
	87		Clemson (01/10/2024)
FIELD GOALS MADE	34		Wake Forest (03/02/2024)
	33		Wofford (11/19/2023)
FIELD GOAL ATTEMPTS	67		at North Carolina (02/17/2024)
	63		at Syracuse (02/27/2024)
FIELD GOAL PERCENTAGE	.640	(32-50)	American (12/21/2023)
	.596	(34-57)	Wake Forest (03/02/2024)
3 PT FG MADE	13		Clemson (01/10/2024)
	13		Coppin St. (11/06/2023)
3 PT FG ATTEMPTS	33		Miami (FL) (01/13/2024)
	31		Coppin St. (11/06/2023)
3 PT FG PERCENTAGE	.542	(13-24)	Clemson (01/10/2024)
	.500	(10-20)	Wofford (11/19/2023)
FREE THROWS MADE	28		Florida St. (02/13/2024)
	23		at NC State (01/20/2024)
	23		at Auburn (11/29/2023)
	23		vs Boise St. (N) (11/23/2023)
	23		Coppin St. (11/06/2023)
FREE THROW ATTEMPTS	32		Florida St. (02/13/2024)
	31		at Auburn (11/29/2023)
FREE THROW PERCENTAGE	1.000	(16-16)	3 , , , , ,
	1.000	(4-4)	at Virginia (01/17/2024)
	1.000	(3-3)	at Syracuse (02/27/2024)
REBOUNDS	44		at Auburn (11/29/2023)
	43		Coppin St. (11/06/2023)
ASSISTS	29		Coppin St. (11/06/2023)
	23		Georgia Tech (01/27/2024)
	23		American (12/21/2023)
STEALS	9		Coppin St. (11/06/2023)
	8		Boston College (01/23/2024)
	8		vs South Carolina (N) (11/10/2023)
BLOCKED SHOTS	5		Virginia (02/19/2024)
	5		Clemson (01/10/2024)
	5		American (12/21/2023)
TURNOVERS	21		at Auburn (11/29/2023)
	20		at NC State (01/20/2024)
FOULS	25		at Auburn (11/29/2023)
	24		at Florida St. (01/06/2024)

OPPONENT GAME HIGHS

Opponent - Game Highs

Opponent - Game Highs			
POINTS	96		at North Carolina (02/17/2024)
	86		at Wake Forest (12/30/2023)
	84		at Syracuse (02/27/2024)
	84		vs Fla. Atlantic (N) (11/26/2023)
	82		at Miami (FL) (02/03/2024)
FIELD GOALS MADE	35		at North Carolina (02/17/2024)
	34		at Syracuse (02/27/2024)
FIELD GOAL ATTEMPTS	68		at North Carolina (02/17/2024)
	68		at Wake Forest (12/30/2023)
FIELD GOAL PERCENTAGE	.569	(33-58)	vs Fla. Atlantic (N) (11/26/2023)
	.567	(34-60)	at Syracuse (02/27/2024)
3 PT FG MADE	13		Wofford (11/19/2023)
	11		Wake Forest (03/02/2024)
3 PT FG ATTEMPTS	31		Wofford (11/19/2023)
	26		Clemson (01/10/2024)
3 PT FG PERCENTAGE	.533	(8-15)	American (12/21/2023)
	.529	(9-17)	Duke (01/29/2024)
FREE THROWS MADE	27		at Miami (FL) (02/03/2024)
	24		at Auburn (11/29/2023)
FREE THROW ATTEMPTS	36		at Auburn (11/29/2023)
	29		Florida St. (02/13/2024)
	29		at Miami (FL) (02/03/2024)
	29		at Florida St. (01/06/2024)
FREE THROW PERCENTAGE	1.000	(12-12)	at Syracuse (02/27/2024)
	.931	(27-29)	at Miami (FL) (02/03/2024)
REBOUNDS	43		at North Carolina (02/17/2024)
	42		at Pittsburgh (02/24/2024)
ASSISTS	19		Duke (01/29/2024)
	18		at Syracuse (02/27/2024)
	18		at North Carolina (02/17/2024)
	18		at Virginia (01/17/2024)
STEALS	14		at NC State (01/20/2024)
	11		at Auburn (11/29/2023)
BLOCKED SHOTS	7		at Pittsburgh (02/24/2024)
	7		at Auburn (11/29/2023)
TURNOVERS	19		Coppin St. (11/06/2023)
	18		at NC State (01/20/2024)
FOULS	26		Florida St. (02/13/2024)
	22		at NC State (01/20/2024)
	22		at Auburn (11/29/2023)

TEAM GAME LOWS

Virginia Tech - Game Lows

virginia Tech - Game Lows			
POINTS	50		vs Fla. Atlantic (N) (11/26/2023)
	57		at Virginia (01/17/2024)
	57		at Auburn (11/29/2023)
	60		Campbell (11/15/2023)
	63		at Wake Forest (12/30/2023)
FIELD GOALS MADE	14		at Auburn (11/29/2023)
	20		vs Fla. Atlantic (N) (11/26/2023)
	20		vs lowa St. (N) (11/24/2023)
FIELD GOAL ATTEMPTS	49		at NC State (01/20/2024)
	49		vs Iowa St. (N) (11/24/2023)
FIELD GOAL PERCENTAGE	.275	(14-51)	at Auburn (11/29/2023)
	.333	(20-60)	vs Fla. Atlantic (N) (11/26/2023)
3 PT FG MADE	2		vs Fla. Atlantic (N) (11/26/2023)
	3		at Pittsburgh (02/24/2024)
3 PT FG ATTEMPTS	16		at Wake Forest (12/30/2023)
	17		American (12/21/2023)
	17		vs Fla. Atlantic (N) (11/26/2023)
3 PT FG PERCENTAGE	.118	(2-17)	vs Fla. Atlantic (N) (11/26/2023)
	.150	(3-20)	at Pittsburgh (02/24/2024)
FREE THROWS MADE	3		at Syracuse (02/27/2024)
	4		at Virginia (01/17/2024)
FREE THROW ATTEMPTS	3		at Syracuse (02/27/2024)
	4		at Virginia (01/17/2024)
FREE THROW PERCENTAGE	.500	(7-14)	at Miami (FL) (02/03/2024)
	.615	(8-13)	vs Fla. Atlantic (N) (11/26/2023)
REBOUNDS	20		Duke (01/29/2024)
	22		Boston College (01/23/2024)
ASSISTS	7		at Auburn (11/29/2023)
	8		vs Fla. Atlantic (N) (11/26/2023)
STEALS	1		at Wake Forest (12/30/2023)
	2		Georgia Tech (01/27/2024)
	2		at Florida St. (01/06/2024)
BLOCKED SHOTS	0		at Notre Dame (02/10/2024)
	0		vs Fla. Atlantic (N) (11/26/2023)
TURNOVERS	4		Duke (01/29/2024)
	5		vs South Carolina (N) (11/10/2023)
FOULS	6		Virginia (02/19/2024)
	10		Duke (01/29/2024)
	10		Clemson (01/10/2024)
	10		Valparaiso (12/09/2023)
	10		vs Fla. Atlantic (N) (11/26/2023)

OPPONENT GAME LOWS

Opponent - Game Lows

Opponent - dame Lows			
POINTS	41		Virginia (02/19/2024)
	44		Campbell (11/15/2023)
	50		Valparaiso (12/09/2023)
	51		Vermont (12/16/2023)
	55		American (12/21/2023)
	55		Coppin St. (11/06/2023)
FIELD GOALS MADE	14		Campbell (11/15/2023)
	17		Virginia (02/19/2024)
FIELD GOAL ATTEMPTS	45		Florida St. (02/13/2024)
1 1 1 2 2 2 2 2 2 2 2 2 2 2 2 2 2 2 2 2	50		vs Iowa St. (N) (11/24/2023)
FIELD GOAL PERCENTAGE	.275	(14-51)	
TIELD GOAL FERGERIAGE	.327		Virginia (02/19/2024)
3 PT FG MADE	2	(17 32)	Virginia (02/19/2024)
3 FT FG MADE	2		at Auburn (11/29/2023)
2 DT CC ATTEMPTS			
3 PT FG ATTEMPTS	12		Virginia (02/19/2024)
2 PT FC DEDCENTAGE	13	(2.24)	at Syracuse (02/27/2024)
3 PT FG PERCENTAGE	.125	(3-24)	Valparaiso (12/09/2023)
	.125	(2-16)	at Auburn (11/29/2023)
FREE THROWS MADE	5		Virginia (02/19/2024)
	5		Boston College (01/23/2024)
	5		American (12/21/2023)
	5		Vermont (12/16/2023)
	5		Valparaiso (12/09/2023)
FREE THROW ATTEMPTS	7		Virginia (02/19/2024)
	8		Clemson (01/10/2024)
	8		Valparaiso (12/09/2023)
	8		vs South Carolina (N) (11/10/2023)
FREE THROW PERCENTAGE	.455	(5-11)	American (12/21/2023)
	.556	(5-9)	Boston College (01/23/2024)
	.556	(5-9)	Vermont (12/16/2023)
REBOUNDS	22		Valparaiso (12/09/2023)
	22		Coppin St. (11/06/2023)
ASSISTS	5		Coppin St. (11/06/2023)
	7		Virginia (02/19/2024)
	7		Vermont (12/16/2023)
STEALS	1		Duke (01/29/2024)
	2		Georgia Tech (01/27/2024)
	2		Vermont (12/16/2023)
	2		vs South Carolina (N) (11/10/2023)
BLOCKED SHOTS	0		at Notre Dame (02/10/2024)
	0		American (12/21/2023)
TURNOVERS	5		Georgia Tech (01/27/2024)
IONITO FERIO	7		at Syracuse (02/27/2024)
	7		at Virginia (01/17/2024)
	1 :		•
EQUI C	7		at Wake Forest (12/30/2023)
FOULS	8		at Syracuse (02/27/2024)
	11		at Virginia (01/17/2024)

GAME 1: COPPIN STATE



Official Basketball Box Score - Final Coppin St. at Virginia Tech 11/06/23 Cassell Colseum, Blacksburg, Va. 2023-24 Men's Basketball

Game Time: 8:01 PM Game Duration: 1:53 Attendance: 8,925

Officials: Mark	Schnur, Isaac	Barnett,	Paul Tuomey

·	- 04 55		п-																in ocimia, istata		
opp	in St 55		He	FG	3P	FT	Re	ebou	nds	Fo	uls	ТР	AS	то	ет	Blo	cks	+/-	Shootii	ng By Pe	eriod
NO.	Name		Min	M-A	M-A	M-A	OR	DR	TOT	PF	FD	11-	AS	10	31	BS	BA	+/-	1st FG%	7-27	25.9%
4	Khali Horton	F	21:45	0-2	0-1	0-1	0	2	2	2	1	0	1	3	0	0	0	-19	3PT%	2-9	22.2%
35	Justin Winston	F	18:55	2-9	2-5	6-6	0	2	2	3	4	12	1	2	0	1	1	-19	FT%	3-6	50%
2	Zahree Harrison	G	25:15	1-4	0-2	0-0	0	2	2	3	1	2	1	3	1	0	0	-30	2 nd FG%	12-24	50.0%
13	Preist Ryan	G	23:11	5-12	1-2	1-1	0	2	2	0	1	12	0	0	0	0	2	-24	3PT%	3-8	37.5%
23	Camaren Sparrow	G	25:32	2-3	1-1	2-2	0	0	0	1	2	7	1	0	1	0	0	-20	FT%	9-12	75%
0	Malik Battle		16:46	1-4	1-3	0-2	0	1	1	3	2	3	1	2	0	0	1	-26	GM FG%	19-51	37.3%
5	Greg Spurlock		07:01	0-0	0-0	0-0	0	1	1	3	1	0	0	2	0	1	0	-10	3PT%	5-17	29.4%
20	Toto Fagbenle		21:20	4-6	0-0	2-2	1	4	5	2	1	10	0	2	3	1	0	-31	FT%	12-18	66.7%
10	Ryan Archey		19:13	4-10	0-2	0-2	1	0	1	3	1	8	0	0	0	0	0	-26	Dead	Ball Rebo	ounds: 4,
33	Luka Tekavcic		10:05	0-0	0-0	1-2	0	1	1	1	2	1	0	2	1	0	0	-8			
1	Daiquan Copeland		05:14	0-1	0-1	0-0	0	1	1	0	0	0	0	1	0	0	0	-9			
24	Ronnie Williams		01:17	0-0	0-0	0-0	0	0	0	0	0	0	0	0	0	0	0	-3			
11	Donald Ferguson		04:26	0-0	0-0	0-0	0	0	0	0	0	0	0	0	0	1	0	0			
Tea	n						2	2	4			0		2							
Tota	ls			19-51	5-17	12-18	4	18	22	21	16	55	5	19	6	4	4	-45			

		-NONE

/irgi	nia Tech - 100		Re	cord: 1	-0																
				FG	3P	FT	Re	bou	nds	Fo	uls	TP	AS	то	ст	Blo	cks	+/-	Shooti	ng By Pe	riod
NO.	Name		Min	M-A	M-A	M-A	OR	DR	тот	PF	FD	11-	AS	10	31	BS	BA	+/-	1 st FG%	13-30	43.3%
31	Robbie Beran	F	14:47	1-4	0-2	0-0	1	1	2	4	0	2	0	3	0	1	0	8	3PT%	4-13	30.8%
15	Lynn Kidd	С	22:53	6-6	0-0	2-5	3	8	11	1	4	14	0	3	0	1	0	25	FT%	15-19	78.9%
0	Hunter Cattoor	G	26:17	3-5	3-5	4-4	0	2	2	2	2	13	4	1	1	1	0	25	2 nd FG%	19-32	59.4%
2	MJ Collins	G	21:31	1-8	0-3	4-4	1	1	2	2	3	6	2	0	1	0	1	16	3PT%	9-18	50.0%
3	Sean Pedulla	G	26:16	5-11	3-7	2-2	1	3	4	2	4	15	10	2	2	0	0	24	FT%	8-10	80%
4	Mekhi Long		22:06	2-4	0-1	2-4	1	3	4	3	2	6	3	0	2	0	1	32	GM FG%	32-62	51.6%
23	Tyler Nickel		20:06	4-9	2-6	2-2	3	4	7	1	1	12	1	0	0	1	0	28	3PT%	13-31	41.9%
34	Mylyjael Poteat		15:25	4-5	0-0	1-2	1	2	3	1	1	9	1	0	0	0	1	21	FT%	23-29	79.3%
13	Jaydon Young		13:39	2-4	2-3	2-2	0	2	2	0	1	8	5	1	2	0	1	19	Dead	Ball Rebo	unds: 4,
10	Brandon Rechsteiner		11:24	3-4	2-3	4-4	1	1	2	0	3	12	3	0	1	0	0	18			
11	John Camden		05:36	1-2	1-1	0-0	0	2	2	0	0	3	0	1	0	0	0	9			
Tear	n						2	0	2			0		0							
Tota	nls			32-62	13-31	23-29	14	29	43	16	21	100	29	11	9	4	4	45			
	Technical Faulan NONE																				

	FT%	23-29	79.3%
	3PT%	13-31	41.9%
	GM FG%	32-62	51.6%
	FT%	8-10	80%
	3PT%	9-18	50.0%
	2 nd FG%	19-32	59.4%
Ш	F1%	15-19	78.9%

	Eagles	Hokies	Points f
Biggest lead	1 (1 st 17:03)	47 (2 nd 1:21)	Turnove
Best Scoring Run	5(2 nd 6:26)	14(1 st 7:41)	Paint
Lead Changes		2	Second
Times Tied		0	Fast Bro
Time with Lead	00:27	38:43	Bench

Points from	Eagles	Hokies	Period by	Per	iod S	coring
Turnovers	4	30				TOT
Paint	18	36		19		55
Second Chance	2	8	Eagles	19	36	55
Fast Breaks	2	10	Hokies	ΔE	cc	100
Bench	22	50	nokies	40	55	100

GAME 2: SOUTH CAROLINA



Official Basketball Box Score - Final
Virginia Tech at South Carolina
11/10/23 Spectrum Center, Charlotte, N.C.
2023-24 Men's Basketbell

Officials: Tony Greene, Ted Valentine, KB Burdett

/irgi	nia Tech - 77		Re	cord: 1-	1																
				FG	3P	FT	Re	bou	nds	Fo	uls	TP	AS	Τ0	СТ	Blo	cks	+/-	Shooti	ing By Pe	riod
NO.	Name		Min	M-A	M-A	M-A	OR	DR	тот	PF	FD	IP	AS	10	31	BS	BA	+/-	1st FG%	11-30	36.7%
31	Robbie Beran	F	17:11	3-5	1-3	0-0	1	0	1	0	0	7	1	0	0	1	0	3	3PT%	2-14	14.3%
15	Lynn Kidd	С	26:28	5-7	0-0	2-2	1	5	6	2	2	12	2	2	2	0	0	4	FT%	7-8	87.5%
0	Hunter Cattoor	G	40:00	4-12	3-10	2-2	0	4	4	3	4	13	0	0	0	0	0	-2	2 nd FG%	15-22	68.2%
2	MJ Collins	G	17:51	1-3	0-0	0-0	0	0	0	1	0	2	2	0	2	0	1	2	3PT%	5-8	62.59
3	Sean Pedulla	G	38:29	7-13	3-6	9-11	1	8	9	1	5	26	5	2	1	0	1	-2	FT%	11-14	78.69
23	Tyler Nickel		22:09	0-3	0-2	2-2	0	0	0	0	1	2	1	0	0	0	0	-4	GM FG%	26-52	50.09
34	Mylyjael Poteat		13:30	3-3	0-0	3-4	1	0	1	2	3	9	0	1	1	0	0	-6	3PT%	7-22	31.89
4	Mekhi Long		22:51	3-5	0-0	0-1	1	0	1	3	1	6	2	0	2	0	0	-5	FT%	18-22	81.89
10	Brandon Rechsteiner		01:31	0-1	0-1	0-0	0	0	0	0	0	0	0	0	0	0	0	0	Dead	Ball Rebo	unds: 2,
Tear	n			-			1	0	1			0		0							
Tota	ıls			26-52	7-22	18-22	6	17	23	12	16	77	13	5	8	1	2	-2			
					•								Te	chn	ical	Foul	s::N	ONE			

1st FG%	11-30	36.7%
3PT%	2-14	14.3%
FT%	7-8	87.5%
2 nd FG%	15-22	68.2%
3PT%	5-8	62.5%
FT%	11-14	78.6%
GM FG%	26-52	50.0%
3PT%	7-22	31.8%
FT%	18-22	81.8%
Dead	Ball Rebo	ounds: 2, 0

South	Carolina - 79		Re	cord: 2-0)													
				FG	3P	FT	Re	bou	nds	Fo	uls	TP	• 6	то	ОТ.	Blo	cks	+/-
NO.	Name		Min	M-A	M-A	M-A	OR	DR	TOT	PF	FD	IP	AS	10	31	BS	ВА	+/-
2	B.J. Mack	F	25:46	9-16	1-4	0-1	1	5	6	3	3	19	1	1	0	0	0	-3
4	Stephen Clark	F	12:10	1-3	0-0	0-0	1	1	2	1	0	2	1	0	0	0	1	-5
10	Myles Stute	F	34:36	7-11	5-6	2-2	3	2	5	3	2	21	0	1	0	0	0	5
5	Meechie Johnson	G	28:40	4-8	1-4	2-2	0	4	4	1	1	11	5	4	0	0	0	-7
55	Ta'lon Cooper	G	31:16	5-8	2-4	0-0	0	2	2	2	1	12	7	0	0	0	0	0
1	Jacobi Wright		22:13	4-7	1-2	3-3	0	1	1	2	2	12	0	2	1	0	0	8
12	Zachary Davis		17:31	0-1	0-1	0-0	0	0	0	1	1	0	0	0	1	1	0	4
15	Morris Ugusuk		12:24	0-0	0-0	0-0	0	1	1	1	0	0	2	1	0	1	0	3
31	Benjamin Bosmans- Verdonk		15:24	1-1	0-0	0-0	3	4	7	2	2	2	0	1	0	0	0	5
Tear	n						0	2	2			0		0				
Tota	ls			31-55	10-21	7-8	8	22	30	16	12	79	16	10	2	2	1	2
													To	echn	ical	Foul	s::N	ONE

	Shooti	ng By Pe	riod
1 st	FG%	15-26	57.7%
	3PT%	6-11	54.5%
	FT%	2-2	100%
2 nd	FG%	16-29	55.2%
	3PT%	4-10	40.0%
	FT%	5-6	83.3%
GM	FG%	31-55	56.4%
	3PT%	10-21	47.6%
	FT%	7-8	87.5%

	VT	USC	
Biggest lead	5 (1 st 16:13)	10 (1 st 5:24)	Points from Turnovers
Best Scoring Run	5(1st 16:13)	12(1st 8:20)	Paint
Lead Changes		3	Second Chan
Times Tied	- 6	3	Fast Breaks
Time with Lead	06:16	30:33	Bench

Г	USC	Period	by Pe	eriod S	coring
ı	7			2nd	TOT
3	36	VT	31	46	7
	12	VI	31	46	77
	0	USC	20	41	79
7	14	030	30	41	19

GAME 3: CAMPBELL



Official Basketball Box Score - Final Campbell at Virginia Tech /15/23 Cassell Coliseum, Blackst 2023-24 Men's Basketball

	700II 111			00.0																	
				FG	3P	FT	Re	bou	nds	Fo	uls	ΤP	**	то	СТ	Blo	cks		Shooti	ng By Pe	riod
NO.	Name		Min	M-A	M-A	M-A	OR	DR	TOT	PF	FD	IP	AS	10	31	BS	BA	+/-	1st FG%	4-21	19.0%
22	Laurynas Vaistaras	F	16:07	0-6	0-3	3-4	1	4	5	3	2	3	1	1	0	0	1	-13	3PT%	1-8	12.5%
0	Gediminas Mokseckas	G	25:38	2-5	1-3	0-0	1	1	2	1	0	5	2	2	0	0	0	-20	FT%	7-8	87.5%
1	Tasos Cook	G	13:41	1-2	1-1	0-0	0	1	1	0	0	3	0	2	0	0	1	-12	2 nd FG%	10-30	33.3%
10	Mason Grant	G	18:54	0-4	0-0	0-0	1	2	3	3	0	0	0	1	0	2	0	-17	3PT%	4-11	36.4%
30	Anthony Dell'Orso	G	38:33	2-13	1-3	1-3	2	6	8	0	3	6	4	5	0	0	1	-14	FT%	4-8	50%
2	Colby Duggan		16:11	1-2	1-2	0-0	0	1	1	2	0	3	1	0	0	0	0	1	GM FG%	14-51	27.5%
13	Jasin Sinani		26:30	2-5	1-3	0-0	2	3	5	1	0	5	0	0	0	1	0	-6	3PT%	5-19	26.3%
35	Alex Kotov		23:53	2-6	0-1	5-6	1	3	4	1	3	9	2	2	3	0	0	-3	FT%	11-16	68.8%
5	Elijah Walsh		20:33	4-8	0-3	2-3	3	3	6	2	3	10	0	1	1	0	0	4	Dead	Ball Rebo	unds: 3, I
Tear	n						3	0	3			0		2							
Tota	ıls			14-51	5-19	11-16	14	24	38	13	11	44	10	16	4	3	3	-16			

0	18:54	0-4	0-0	0-0	1	2	3	3	0	0	0	1	0	2	0	-17	3PT%	4-11	36.49
0 0	38:33	2-13	1-3	1-3	2	6	8	0	3	6	4	5	0	0	1	-14	FT%	4-8	509
	16:11	1-2	1-2	0-0	0	1	1	2	0	3	1	0	0	0	0	1	GM FG%	14-51	27.59
	26:30	2-5	1-3	0-0	2	3	5	1	0	5	0	0	0	1	0	-6	3PT%	5-19	26.39
	23:53	2-6	0-1	5-6	1	3	4	1	3	9	2	2	3	0	0	-3	FT%	11-16	68.89
	20:33	4-8	0-3	2-3	3	3	6	2	3	10	0	1	1	0	0	4	Dead	Ball Rebo	unds: 3
					3	0	3			0		2							
		14-51	5-19	11-16	14	24	38	13	11	44	10	16	4	3	3	-16			
											Te	echn	ical	Fou	ls::N	ONE			
	-																		

Virgii	nia Tech - 60		Re	cord: 2-	1													
				FG	3P	FT	Re	bou	ınds	Fo	uls	ΤP	40	то	ст	Blo	cks	+/-
NO.	Name		Min	M-A	M-A	M-A	OR	DR	TOT	PF	FD	11-	AS	10	31	BS	BA	+/-
31	Robbie Beran	F	27:49	2-5	0-2	2-2	0	3	3	1	1	6	1	0	2	2	1	15
15	Lynn Kidd	С	24:48	9-12	0-0	6-7	5	10	15	2	4	24	1	2	0	0	0	11
0	Hunter Cattoor	G	35:01	4-11	4-9	0-0	0	4	4	0	2	12	0	0	0	0	0	15
2	MJ Collins	G	32:44	2-10	0-3	0-0	0	3	3	0	0	4	4	1	2	1	0	17
3	Sean Pedulla	G	25:50	2-9	0-3	1-2	0	2	2	4	3	5	5	1	2	0	1	17
4	Mekhi Long		13:05	0-2	0-0	1-2	1	1	2	2	2	1	0	1	0	0	0	1
34	Mylyjael Poteat		14:18	3-4	0-0	2-2	2	1	3	1	1	8	0	1	0	0	1	5
13	Jaydon Young		12:15	0-4	0-2	0-0	0	0	0	0	0	0	1	0	0	0	0	0
10	Brandon Rechsteiner		14:10	0-1	0-0	0-0	0	0	0	1	0	0	2	0	0	0	0	-1
Tear	n						1	1	2			0		1				
Tota	le			22-58	4-19	12-15	q	25	34	11	13	60	14	7	6	3	3	16

;	.,		Shooti	ng By Pe	eriod
	+/-	1 st	FG%	10-28	35.7%
	15		3PT%	1-11	9.1%
	11		FT%	5-6	83.3%
	15	2 nd	FG%	12-30	40.0%
	17		3PT%	3-8	37.5%
	17		FT%	7-9	77.8%
	1	GM	FG%	22-58	37.9%
	5		3PT%	4-19	21.1%
	0	П	FT%	12-15	80.0%
	-1		Dead	Ball Rebo	unds: 6, 0

0	0	0	-1	Dead Ball Rebounds

CU	Hokies	Dainta frans	011					
et	nd		CU	nokies	Period by	y Per	iod S	coring
,	,	Turnovers	9	12		1st	2nd	TOT
7(2 nd 13:10)	10(1 st 13:45)	Paint	18	30				
	0	Second Chance	14	-11	CU	16	28	44
	1	Fast Breaks	4	6	Hakiaa	26	24	60
00:00	37:52	Bench	27	9	nokies	26	- 54	60
	0 (1 st 20:00) 7(2 nd 13:10)	0 (1 st 20:00) 19 (2 nd 15:05) 7(2 nd 13:10) 10(1 st 13:45) 0	0 (1 st 20:00) 19 (2 nd 15:05) Turnovers 7(2 nd 13:10) 10(1 st 13:45) Paint 0 Paint Second Chance 1 Fast Breaks	0 (1 st 20:00) 19 (2 nd 15:05) Turnovers 9 Paint 18 Second Chance 14 Fast Breaks 4	O (1st 20:00) 19 (2nd 15:05) Turnovers 9 12 7(2nd 13:10) 10(1st 13:45) Paint 18 30 0 1 1 Fast Breaks 4 6	0 (1 st 20:00) 19 (2 nd 15:05) Points from CU Hokkes) Prize of 15:05 Points from CU Hokkes Prize of 15:05 Points from CU	0 (1 ⁸¹ 20:00) 19 (2 nd 15:05) Points from CU Hokies Period by Per 7(2 nd 13:10) 10(1 ⁸¹ 13:45) Paint 18 30 Second Chance 14 11 1 Fast Breaks 4 6 Hokies 26	O (1 st 20:00) 19 (2 rd 15:05) Points from CU Hokkes Points from CU Foints from CU Foint

GAME 4: WOFFORD



Official Basketball Box Score - Final Wofford at Virginia Tech 11/19/23 Cassel Colseum, Blacksburg, Vi 2023-24 Men's Basketball

Officials: Raymie Styons, Justin Porterfield, Chase Shav

offe	ord - 76	Re	cord: 2	-2																	
			FG	3P	FT	Re	bou	nds	Fo	uls	70	AS	τ0	СТ	Blo	cks			Shootii	ng By Pe	riod
10.	Name	Min	M-A	M-A	M-A	OR	DR	TOT	PF	FD	IP	AS	10	31	BS	BA	+/-	1 st	FG%	13-26	50.0%
14	Kyler Filewich C	22:48	2-5	0-0	4-7	6	4	10	2	5	8	1	3	0	0	0	-15		3PT%	6-14	42.9%
0	Jackson Sivills G	28:34	5-11	3-8	0-0	0	2	2	3	1	13	3	2	0	2	1	-22		FT%	1-1	100%
2	Dillon Bailey G	23:43	4-7	2-4	2-2	0	1	1	2	4	12	0	2	0	0	1	-15	2 ^{nc}	FG%	13-35	37.1%
5	Chase Martin G	18:27	0-3	0-1	0-0	0	3	3	2	1	0	1	2	0	0	0	-16		3PT%	7-17	41.2%
10	Corey Tripp G	27:44	5-12	3-8	1-2	1	4	5	3	3	14	2	3	0	0	0	-20		FT%	10-15	66.7%
11	Quentin Meza	21:21	2-5	2-4	2-2	0	0	0	0	3	8	1	1	0	0	0	-8	GN	IFG%	26-61	42.6%
32	Jeremy Lorenz	23:55	2-5	0-1	2-3	1	2	3	2	3	6	1	2	1	2	1	-10		3PT%	13-31	41.9%
1	Chase Cormier	18:18	4-7	3-4	0-0	0	1	1	1	0	11	2	0	2	0	0	-4		FT%	11-16	68.8%
24	Belal El Shakery	15:10	2-6	0-1	0-0	1	0	1	5	0	4	2	0	0	0	1	0	_	Dead	Ball Rebo	unds: 2, 0
ea	m	•		•	•	1	1	2			0		0		•						
ota	nls		26-61	13-31	11-16	10	18	28	20	20	76	13	15	3	4	4	-22				
												T	ochn	leai	Fou	le…N	ONE				

				FG	3P	FT	Re	bou	nds	Fo	uls	TD	AS	то	ст	Blo	cks	+/-
NO.	Name		Min	M-A	M-A	M-A	OR	DR	TOT	PF	FD	IP	AS	10	31	BS	BA	+/-
31	Robbie Beran	F	23:25	1-3	0-1	1-2	0	4	4	4	1	3	1	3	1	3	0	19
15	Lynn Kidd	С	20:55	6-8	0-0	8-8	2	5	7	1	5	20	3	0	0	1	0	16
0	Hunter Cattoor	G	28:48	5-8	4-7	3-3	0	2	2	2	3	17	3	2	1	0	0	25
2	MJ Collins	G	26:23	2-5	0-0	2-2	0	3	3	1	3	6	3	0	0	0	1	13
3	Sean Pedulla	G	23:01	9-16	0-0	1-2	1	4	5	2	2	19	2	1	0	0	3	16
4	Mekhi Long		18:08	2-5	0-2	2-2	0	3	3	5	1	6	1	2	1	0	0	8
34	Mylyjael Poteat		14:19	2-3	0-0	0-0	3	2	5	2	1	4	2	2	1	0	0	9
23	Tyler Nickel		22:19	3-3	3-3	5-7	1	0	1	2	4	14	2	0	2	0	0	4
10	Brandon Rechsteiner		15:32	2-4	2-4	0-0	0	1	1	0	0	6	2	0	0	0	0	14
13	Jaydon Young		03:57	0-1	0-1	0-0	0	1	1	1	0	0	1	0	0	0	0	-6
11	John Camden		03:13	1-2	1-2	0-0	0	1	1	0	0	3	0	0	0	0	0	-8
Tear	n						2	1	3			0		1				
Tota	1-			20 50	10.00	00.00	^	07	00	20	00	20	00	4.4	^	4	- 4	00

П		Shooti	ng By Pe	eriod
Ш	1 st	FG%	14-31	45.2%
Н		зрт%	6-11	54.5%
П		FT%	9-9	100%
Н	2 nd	FG%	19-27	70.4%
Ш		3PT%	4-9	44.4%
П		FT%	13-17	76.5%
Н	GM	FG%	33-58	56.9%
Н		зрт%	10-20	50.0%
Ш		FT%	22-26	84.6%
Ι.		Dead	Ball Rebo	unds: 2, 1

Totals			33-58	10-20	22-26	9	27	36	20	20	98	20	11	6	4 4	22	l
												Te	chn	ical F	ouls::N	IONE	
	WOF	Hokie	es	Points	from	ı	WOF	Hok	eeir	ь.			D		coring	1	
Biggest lead	0 (1 st 20:00)	31 (2 nd 3		Turnov		+	7	2		P	erio			2nd	TOT		
Best Scoring Run	9(2 nd 0:29)	12(2 nd 3	3:37)	Paint		+	24	4	4	H		$^{-}$		_			
Lead Changes	,	0		Second	d Chanc	e	14	- 18	8		WO	F	33	43	76		
Times Tied		0		Fast B	reaks	T	1	- 15	9	Τ.	łokie		43	55	98		
Time with Lead	00:00	39:0	n .	Rench		Т	29	3	3		IOKI	98	43	22	96		

GAME 5: BOISE STATE



Official Basketball Box Score - Final Boise St. at Virginia Tech 3 State Farm Field House, Lake Buena V 2023-24 Men's Basketball

Game Time: 8:00 PM Game Duration: 2:00 Attendance: 2,458

Boise	St 75		Re	cord: 2-	2																
				FG	3P	FT	Re	eboι	ınds	Fo	uls	тп	40	то	ет	Blo	ocks	+/-	Shoo	ting By Pe	eriod
NO.	Name		Min	M-A	M-A	M-A	OR	DR	TOT	PF	FD	11-	AS	10	31	BS	BA	+/-	1st FG%	17-35	48.6%
2	Tyson Degenhart	F	36:26	5-7	0-1	8-9	3	5	8	2	10	18	2	0	0	2	0	-1	3PT%	5-12	41.7%
31	Cam Martin	F	27:13	2-6	0-1	4-4	1	3	4	2	4	8	1	3	1	0	1	-7	FT%	2-4	50%
11	Chibuzo Agbo	G	36:07	6-12	3-8	0-0	1	8	9	4	1	15	1	2	0	0	0	-2	2 nd FG%	10-22	45.5%
12	Max Rice	G	33:39	5-12	2-7	0-0	0	5	5	3	1	12	2	6	0	0	0	-3	3PT%	3-9	33.3%
15	Jace Whiting	G	19:16	2-4	0-0	0-0	0	1	1	1	0	4	0	1	2	0	1	-1	FT%	11-12	91.7%
0	Roddie Anderson III		13:08	1-5	1-2	0-0	0	1	1	3	0	3	2	1	0	0	1	-5	GM FG%	27-57	47.4%
1	O'Mar Stanley		25:34	5-9	2-2	1-3	1	2	3	2	3	13	2	1	0	0	1	-8	3PT%	8-21	38.1%
5	RJ Keene		06:08	1-2	0-0	0-0	1	1	2	2	0	2	0	0	0	1	0	-5	FT%	13-16	81.3%
3	Kobe Young		01:32	0-0	0-0	0-0	0	0	0	1	0	0	0	0	0	0	0	-1	Dea	d Ball Rebo	ounds: 1, 0
13	Andrew Meadow		00:57	0-0	0-0	0-0	0	1	1	0	0	0	0	0	0	0	0	-2			
Tear	n						1	0	1			0		2							
Tota	ls			27-57	8-21	13-16	8	27	35	21	19	75	10	16	3	3	4	-7			
																	-				

,,,	2	2))	-	•	L
T1				o	sh 181	4.40	

Virgi	nia Tech - 82		Re	cord: 4-	1													
				FG	3P	FT	Re	bou	ınds	Fo	uls	ΤP	40	то	ет	Blo	cks	+/-
NO.	Name		Min	M-A	M-A	M-A	OR	DR	TOT	PF	FD	11-	АЗ	10	31	BS	BA	+/-
31	Robbie Beran	F	28:22	1-3	0-0	2-2	0	3	3	4	1	4	1	1	1	2	1	-5
15	Lynn Kidd	С	28:52	6-8	0-0	7-7	1	5	6	2	6	19	1	1	1	0	0	11
0	Hunter Cattoor	G	36:51	5-11	5-10	4-5	0	1	1	3	4	19	1	1	1	0	0	13
2	MJ Collins	G	08:19	0-3	0-1	0-0	0	0	0	3	0	0	0	0	0	0	0	-4
3	Sean Pedulla	G	36:08	5-16	1-3	7-8	0	6	6	1	6	18	7	3	2	0	2	8
4	Mekhi Long		11:55	2-2	0-0	0-0	1	4	5	3	0	4	1	1	0	0	0	12
23	Tyler Nickel		31:41	5-10	1-4	3-5	1	3	4	0	3	14	2	1	1	1	0	11
34	Mylyjael Poteat		10:51	2-2	0-0	0-0	1	0	1	3	0	4	1	0	0	1	0	-4
10	Brandon Rechsteiner		03:52	0-0	0-0	0-0	0	1	1	0	0	0	0	0	0	0	0	-1
13	Jaydon Young		03:09	0-0	0-0	0-0	0	0	0	0	0	0	0	0	0	0	0	-6
Tear	n						0	1	1			0		1				
Tota	ls			26-55	7-18	23-27	4	24	28	19	20	82	14	9	6	4	3	7

4	9	6	4	3	7	l
_			_		21.5	

							Te	chnica	Fouls	::1
	BSU	VAT	Points from	RSII	VAT	n · ·				1
Biggest lead	12 (1st 16:29)	9 (2 nd 0:19)	Turnovers	11	27	Period	1st	2nd	TOT	1
Best Scoring Run	9(1 st 16:29)	14(1 st 2:26)		36	32		ist	zna	101	ł
Lead Changes	3	11(1 2:20)	Second Chance		2	BSU	41	34	75	
Times Tied	4		Fast Breaks	12	19	VAT				
Time with Lead	21:12	16:55	Bench	18	22	VAI	44	38	82	

GAME 6: IOWA STATE



Official Basketball Box Score - Final lowa St. at Virginia Tech 3 State Farm Field House, Lake Buena Vista, Fla. 2023-24 Men's Basketball

Game Time: 5:30 PM Game Duration: 2:01

owa:	St 62		Re	cord: 5-	1																
				FG	3P	FT	Re	bou	nds	Fo	uls	ΤP	40	то	ст	Blo	cks	+/-	Shootii	ng By Pe	eriod
NO.	Name		Min	M-A	M-A	M-A	OR	DR	TOT	PF	FD	11-	AS	10	31	BS	BA	+/-	1st FG%	11-27	40.7
0	Tre King	F	24:32	3-6	0-1	4-4	1	6	7	4	3	10	1	2	1	0	1	-9	3PT%	2-9	22.2
12	Robert Jones	F	23:14	2-3	0-0	1-2	3	4	7	1	1	5	0	1	0	1	0	1	FT%	6-9	66.7
22	Milan Momcilovic	F	35:19	7-10	3-5	4-5	1	1	2	4	4	21	0	2	2	0	0	-4	2 nd FG%	10-23	43.5
3	Tamin Lipsey	G	35:37	6-13	1-3	5-8	3	2	5	2	6	18	4	5	3	0	0	-12	3PT%	3-12	25.0
10	Keshon Gilbert	G	30:21	1-6	0-4	1-6	0	3	3	4	3	3	4	2	2	0	0	-4	FT%	9-17	52.9
5	Curtis Jones		25:49	1-8	1-7	0-0	0	2	2	2	0	3	2	0	1	0	0	-11	GM FG%	21-50	42.0
33	Omaha Biliew		04:22	0-0	0-0	0-0	0	1	1	0	0	0	0	1	0	0	0	-4	3PT%	5-21	23.8
4	Demarion Watson		07:29	0-0	0-0	0-0	0	1	1	1	0	0	0	0	0	0	0	-5	FT%	15-26	57.7
1	Jackson Paveletzke		13:18	1-4	0-1	0-1	0	1	1	1	1	2	1	0	0	0	0	3	Dead	Ball Rebo	unds: 4
Tear	n						1	0	-1			0		0							
Tota	ls			21-50	5-21	15-26	9	21	30	19	18	62	12	13	9	1	1	-9			
							_			_			Т	echr	ical	Fou	le::N	ONE			

/irgir	nia Tech - 71		Re	cord: 5-	1													
				FG	3P	FT	Re	bou	nds	Fo	uls	TP	AS	то	ęт	Blo	cks	+/-
NO.	Name		Min	M-A	M-A	M-A	OR	DR	TOT	PF	FD		73		٥.	BS	BA	Ψ/
31	Robbie Beran	F	15:54	1-4	0-2	2-2	1	1	2	4	2	4	0	0	0	0	0	0
15	Lynn Kidd	С	28:32	5-6	0-0	3-3	1	3	4	2	4	13	2	3	1	0	0	3
0	Hunter Cattoor	G	25:42	4-9	3-7	7-8	0	3	3	5	3	18	1	1	1	0	0	5
2	MJ Collins	G	27:46	1-8	0-3	2-2	1	4	5	1	1	4	3	2	4	0	0	9
3	Sean Pedulla	G	32:56	5-9	5-7	2-2	0	4	4	2	5	17	6	5	1	0	1	14
4	Mekhi Long		23:59	1-4	0-2	2-2	1	7	8	2	1	4	1	2	0	0	0	9
34	Mylyjael Poteat		10:57	0-1	0-0	1-2	2	0	2	0	1	1	1	0	0	1	0	6
23	Tyler Nickel		27:10	3-7	3-6	1-2	2	1	3	1	2	10	1	2	0	0	0	4
10	Brandon Rechsteiner		07:04	0-1	0-1	0-0	0	0	0	1	0	0	1	0	0	0	0	-5
Tear	n						0	4	4			0		0				
Tota	ls			20-49	11-28	20-23	8	27	35	18	19	71	16	15	7	1	1	9

Shooti	ng By Pe	riod									
1 st FG%	13-28	46.4%									
3PT%	8-18	44.4%									
FT%	6-7	85.7%									
2 nd FG%	7-21	33.3%									
3PT%	3-10	30.0%									
FT%	14-16	87.5%									
GM FG%	20-49	40.8%									
3PT%	11-28	39.3%									
FT%	20-23	87.0%									
Dead Ball Rebounds: 3, 0											

Technical Fouls::NONE

	ISU	VAT							
			Points from	ISU	VAT	Period	by P	eriod S	Scoring
Biggest lead	3 (1 st 18:05)	12 (1st 0:10)	Turnovers	12	7		1st	2nd	TOT
Best Scoring Run	9(2 nd 8:44)	9(1st 2:27)	Paint	26	16				
Lead Changes	8	3	Second Chance	8	10	ISU	30	32	62
Times Tied		7	Fast Breaks	8	5	VAT	40	31	71
Time with Lead	05:19	29:08	8 Bench 5		15	VAI	40	31	71

GAME 7: FLORIDA ATLANTIC



Official Basketball Box Score - Final Fla. Atlantic at Virginia Tech

Shooting By P

st FG% 10-28
3PT% 0-8
FT% 4-5
and FG% 10-32
3PT% 2-9
FT% 4-8
iM FG% 20-60
3PT% 2-17
FT% 8-13

35.7% 0.0% 80% 31.3% 22.2% 50% 33.3% 11.8% 61.5%

				FG	3P	FT	Re	bou	nds	Fo	uls					Blo	cks		Shootii	ng By Pe	riod
NO.	Name		Min	M-A	M-A	M-A	OR	DR	тот	PF	FD	TP	AS	то	ST	BS	ВА	+/-	1 st FG%	13-27	48.1%
50	Vladislav Goldin	F	21:52	7-7	0-0	0-0	1	3	4	3	0	14	0	1	0	3	0	19	3PT%	3-10	30.09
1	Johnell Davis	G	20:41	5-8	2-3	0-0	0	7	7	3	0	12	1	5	2	1	0	21	FT%	3-4	759
12	Jalen Gaffney	G	34:11	4-7	1-2	0-0	2	4	6	0	1	9	6	0	1	0	0	37	2 nd FG%	20-31	64.59
15	Alijah Martin	G	28:17	5-9	3-4	4-4	1	7	8	0	4	17	4	2	1	0	0	30	3PT%	6-12	50.09
23	Brandon Weatherspoon	G	29:18	2-8	2-8	0-0	0	2	2	1	0	6	0	2	1	0	0	28	FT%	6-7	85.79
4	Bryan Greenlee		23:43	4-6	1-2	1-1	0	5	5	3	1	10	4	2	3	0	0	16	GM FG%	33-58	56.99
0	Brenen Lorient		13:16	1-6	0-2	0-0	0	1	1	2	0	2	0	2	1	0	0	1	3PT%	9-22	40.99
3	Giancarlo Rosado		12:36	2-3	0-0	1-2	1	1	2	1	1	5	1	0	0	1	0	12	FT%	9-11	81.89
25	Tre Carroll		07:38	2-3	0-1	3-3	0	1	1	0	2	7	0	1	0	0	0	7	Dead	Ball Rebo	unds: 1,
5	Isaiah Gaines		04:29	1-1	0-0	0-1	0	2	2	2	1	2	0	0	1	0	0	0			
30	Leo Beath		02:36	0-0	0-0	0-0	0	1	1	0	0	0	0	0	0	0	0	0			
13	Jack Johnson		01:23	0-0	0-0	0-0	0	0	0	0	0	0	0	0	0	0	0	-1			
Tear	n						1	0	1			0		0							
Γota	ls			33-58	9-22	9-11	6	34	40	15	10	84	16	15	10	5	0	34			

				FG	3P	FT	Re	bou	ınds	Fo	uls	TP		то	~=	Blo	ocks	Ε,
NO.	Name		Min	M-A	M-A	M-A	OR	DR	TOT	PF	FD	IP	AS	10	SI	BS	BA	+/-
31	Robbie Beran	F	17:01	0-2	0-0	0-0	1	1	2	0	1	0	1	0	2	0	0	-22
15	Lynn Kidd	С	23:02	4-8	0-0	1-2	1	6	7	1	1	9	0	2	0	0	0	-36
0	Hunter Cattoor	G	30:55	4-13	0-8	3-3	0	0	0	2	2	11	0	2	0	0	1	-23
2	MJ Collins	G	18:24	1-6	0-1	0-0	0	0	0	0	2	2	0	2	3	0	1	-21
3	Sean Pedulla	G	27:02	5-16	0-4	1-1	0	1	1	2	1	11	1	2	0	0	2	-18
4	Mekhi Long		22:59	1-5	0-0	0-0	2	7	9	2	1	2	1	2	0	0	0	-12
23	Tyler Nickel		24:24	1-2	0-1	0-0	0	1	1	1	1	2	1	0	0	0	0	-31
34	Mylyjael Poteat		15:12	2-3	0-0	2-4	0	2	2	0	4	6	1	1	1	0	0	2
10	Brandon Rechsteiner		09:14	1-2	1-1	0-1	0	0	0	1	1	3	1	1	0	0	0	-6
13	Jaydon Young		05:32	0-1	0-1	0-0	0	0	0	1	0	0	1	1	0	0	1	-3
11	John Camden		04:29	1-2	1-1	0-0	0	0	0	0	0	3	0	1	0	0	0	0
5	Patrick Wessler		01:46	0-0	0-0	1-2	0	1	1	0	1	1	1	0	0	0	0	0

н)		,	,	_)
	Т	echr	nical	Fou	ıls::N	ΟN

	FAU	VAT							
Biggest lead			Points from	FAU	VAT	Period	by Po	eriod S	coring
	38 (2 nd 0:51)	- (/	IUIIIOVEIS	23	11		1st	2nd	TOT
Best Scoring Run 1	19(2 nd 16:31)	7(2 nd 14:44)	Paint	48	32				-
Lead Changes	0		Second Chance	12	6	FAU	32	52	84
Times Tied	2		Fast Breaks	16	2	VAT	24	26	50
Time with Lead	37:51	00:00	Bench	26	17	VAI	24	20	50

GAME 8: AUBURN



Official Basketball Box Score - Final Virginia Tech at Auburn

/irgii	nia Tech - 57		Re	cord: 5-	3																
				FG	3P	FT	Re	bou	nds	Fo	uls	Ŧ	• 6	то	СТ	Blo	cks	+/-	Shooti	ing By Pe	eriod
NO.	Name		Min	M-A	M-A	M-A	OR	DR	TOT	PF	FD	IP	AS	10	31	BS	BA	+/-	1st FG%	7-21	33.39
23	Tyler Nickel	F	19:29	0-5	0-3	0-0	1	0	1	3	1	0	0	3	0	0	0	-24	3PT%	1-7	14.39
31	Robbie Beran	F	10:48	0-1	0-1	2-2	0	2	2	5	1	2	0	1	0	1	0	-5	FT%	9-14	64.39
15	Lynn Kidd	С	29:17	2-6	0-0	2-2	2	5	7	1	1	6	1	2	2	1	1	-7	2 nd FG%	7-30	23.39
0	Hunter Cattoor	G	31:57	4-11	1-6	7-9	1	5	6	3	5	16	1	3	0	0	2	-16	3PT%	5-13	38.59
3	Sean Pedulla	G	27:42	0-9	0-2	4-6	1	1	2	1	5	4	1	7	1	0	2	-20	FT%	14-17	82.4
4	Mekhi Long		18:23	1-2	0-0	3-5	3	4	7	5	4	5	0	2	0	0	0	-4	GM FG%	14-51	27.59
34	Mylyjael Poteat		09:11	1-4	0-0	2-2	1	1	2	2	2	4	0	0	0	0	2	-9	3PT%	6-20	30.09
13	Jaydon Young		24:22	3-6	3-4	0-0	0	1	1	1	0	9	1	1	1	0	0	-4	FT%	23-31	74.29
10	Brandon Rechsteiner		12:18	1-2	0-1	0-0	1	0	1	2	0	2	2	1	0	0	0	3	Dead	Ball Rebo	unds: 4
11	John Camden		15:01	2-4	2-3	3-5	2	4	6	2	2	9	1	1	1	0	0	2			
5	Patrick Wessler		01:32	0-1	0-0	0-0	0	1	1	0	0	0	0	0	0	0	0	-1			
Tear	n						5	3	8			0		0							
Tota	ls			14-51	6-20	23-31	17	27	44	25	21	57	7	21	5	2	7	-17			

													Te	echn	ical	Foul	s::N	ONE	
Aubu	rn - 74		Re	cord: 5-	1														
				FG	3P	FT	Re	bou	ınds	Fo	uls	TP	AS	τ0	ОТ.	Blo	cks	+/-	Sh
NO.	Name		Min	M-A	M-A	M-A	OR	DR	TOT	PF	FD	IP	AS	10	31	BS	BA	+/-	1 st FG
2	Jaylin Williams	F	12:41	1-4	0-1	1-1	2	3	5	4	2	3	2	1	2	0	0	14	3P
4	Johni Broome	F	26:24	11-19	0-2	8-13	7	6	13	1	7	30	0	2	1	3	1	12	FT
5	Chris Moore	F	19:50	0-2	0-1	0-2	1	0	- 1	2	2	0	0	1	0	1	1	-2	2 nd FG
1	Aden Holloway	G	21:57	0-7	0-2	0-0	0	1	1	2	0	0	2	1	3	0	0	12	3P
12	Denver Jones	G	24:05	1-4	0-2	6-6	1	4	5	0	5	8	1	0	1	0	0	14	FT
10	Chad Baker-Mazara		23:16	5-10	0-3	5-5	2	2	4	3	3	15	3	0	2	1	0	17	GM FG
31	Chaney Johnson		17:54	1-4	1-1	0-0	1	2	3	3	1	3	1	2	0	2	0	4	3P
0	K.D. Johnson		12:19	1-6	0-3	0-0	0	2	2	6	0	2	0	1	1	0	0	10	FT
3	Tre Donaldson		18:23	4-6	1-1	0-0	2	0	2	0	0	9	3	0	1	0	0	0	
44	Dylan Cardwell		12:04	0-0	0-0	2-5	0	0	0	1	3	2	0	0	0	0	0	4	
24	Lior Berman		04:47	0-0	0-0	0-0	0	1	- 1	0	0	0	0	0	0	0	0	0	
20	Carter Sobera		01:38	0-0	0-0	0-0	0	0	0	0	0	0	0	0	0	0	0	-1	
21	Blake Muschalek		01:38	0-0	0-0	2-4	0	0	0	0	2	2	0	0	0	0	0	-1	
23	Addarin Scott		01:32	0-0	0-0	0-0	0	0	0	0	0	0	0	0	0	0	0	1	
55	Jalen Harper		01:32	0-0	0-0	0-0	0	0	0	0	0	0	0	0	0	0	0	1	
Tear	n						1	2	3			0		0					1
Tota	ls			24-62	2-16	24-36	17	23	40	22	25	74	12	8	11	7	2	17	

31100	ung by F	eriou
1st FG%	11-30	36.7%
3PT%	1-11	9.1%
FT%	10-15	66.7%
2 nd FG%	13-32	40.6%
3PT%	1-5	20.0%
FT%	14-21	66.7%
GM FG%	24-62	38.7%
3PT%	2-16	12.5%
FT%	24-36	66.7%
Dead	d Ball Rebo	ounds: 6, 1

poeting By Poriod

	VAT	AUB	Points from	VAT	AUB				Scorina
Biggest lead	0 (1 st 20:00)	21 (2 nd 5:42)			_	Perio	,,,		
	. (,	,	Turriovers	5	30		1st	2nd	TOT
Best Scoring Run	9(1st 4:23)	7(1 st 16:15)	Paint	14	42				
Lead Changes		0	Second Chance	14	26	VAT	24	33	57
Times Tied		0	Fast Breaks	3	13	AUB	33	41	74
Time with Lead	00.00	30-07	Rench	20	33	AUB	33	41	74

GAME 9: LOUISVILLE



Official Basketball Box Score - Final Louisville at Virginia Tech 12/03/23 Cassell Coliseum, Blacksb 2023-24 Men's Basketball

Shooting By Period

	*IIIC 00																	
				FG	3P	FT	Re	bou	ınds	Fo	uls	тр	AS	то	ет	Blo	cks	+/-
NO.	Name		Min	M-A	M-A	M-A	OR	DR	TOT	PF	FD		~5		٥.	BS	BA	T/-
0	Mike James	F	33:26	4-12	2-5	0-0	2	7	9	4	2	10	4	1	1	0	0	-8
5	Brandon Huntley-Hatfield	F	38:01	4-6	0-1	6-6	2	7	9	3	5	14	0	1	0	1	0	-1
12	JJ Traynor	F	27:36	3-7	1-2	1-2	2	3	5	2	1	8	0	0	0	2	0	3
22	Tre White	G	34:18	4-10	1-4	1-1	0	3	3	1	2	10	4	3	3	1	0	1
55	Skyy Clark	G	36:10	4-12	1-4	7-8	0	2	2	4	5	16	3	3	0	0	2	1
4	Ty-Laur Johnson		19:03	4-8	1-3	1-1	1	1	2	3	2	10	0	2	2	0	0	-10
1	Curtis Williams		05:35	0-2	0-0	0-0	0	0	0	0	0	0	0	0	0	0	0	-10
34	Emmanuel Okorafor		01:59	0-0	0-0	0-0	0	0	0	0	0	0	0	0	0	0	0	-6
10	Kaleb Glenn		03:52	0-0	0-0	0-0	0	0	0	4	0	0	0	1	0	0	0	-5
Tear	n				•		2	1	3			0		3				
Tota	ls			23-57	6-19	16-18	9	24	33	21	17	68	11	14	6	4	2	-7

11	14	6	4	2	-7
+			1		01:5

Virgi	nia Tech - 75		Re	cord: 6-	3 (1-0)													
				FG	3P	FT	Re	bοι	ınds	Fo	uls	тп	AS	то	ет	Blo	cks	+/-
NO.	Name		Min	M-A	M-A	M-A	OR	DR	TOT	PF	FD	11-	AS	10	31	BS	BA	+/-
23	Tyler Nickel	F	24:48	1-6	1-6	0-0	0	2	2	2	0	3	2	0	1	1	0	5
31	Robbie Beran	F	12:47	1-7	0-4	0-0	0	1	1	0	1	2	0	0	0	1	1	-12
15	Lynn Kidd	С	24:40	8-13	0-0	3-4	0	4	4	4	2	19	1	1	0	0	0	4
0	Hunter Cattoor	G	38:27	3-6	1-3	5-5	1	2	3	2	6	12	2	2	3	0	0	6
3	Sean Pedulla	G	26:19	2-6	0-3	4-6	1	4	5	4	4	8	4	4	0	0	0	-7
2	MJ Collins		23:49	5-10	3-3	7-7	2	2	4	3	5	20	4	1	0	0	2	9
4	Mekhi Long		27:20	1-3	0-1	2-4	2	6	8	0	2	4	1	1	2	0	0	19
34	Mylyjael Poteat		15:13	3-4	0-0	1-1	0	2	2	2	1	7	1	0	0	0	1	3
10	Brandon Rechsteiner		03:31	0-0	0-0	0-0	0	0	0	0	0	0	1	0	0	0	0	11
13	Jaydon Young		03:06	0-0	0-0	0-0	0	0	0	0	0	0	0	0	0	0	0	-3
Tear	n						2	1	3			0		1		•		
Tota	ls			24-55	5-20	22-27	8	24	32	17	21	75	16	10	6	2	4	7
													т.	aaba	iool	Ear	la :: N	ONE

•	10	٥	2	4	/	
г	ochn	ical	E0	le··N	ONE	

	Cards	Hokies							
			Points from	Cards	Hokies	Period by	/ Per	iod S	corina
Biggest lead	8 (1 st 16:32)	8 (2 nd 0:12)	Turnovers	17	17		1st	2nd	TOT
Best Scoring Run	7(1st 16:32)	11(2 nd 17:44)	Paint	26	36	t			
Lead Changes		9	Second Chance	5	10	Cards	31	37	68
Times Tied		2	Fast Breaks	12	5	Hokies	30	45	75
Time with Lead	19:45	18:32	Bench	10	31	nokies	30	45	/5

GAME 10: VALPARAISO



Official Basketball Box Score - Final Valparaiso at Virginia Tech 12/09/23 Cassell Colseum, Blacksburg, Va. 2023-24 Men's Basketball

Officials: Bert Smith, Tommy Morrissey, JW Lucas

				FG	3P	FT	Re	bou	nds	Fo	uls					Blo	cks		Shooti	ng By Pe	riod
NO.	Name		Min	M-A	M-A	M-A	OR	DR	тот	PF	FD	TP	AS	то	ST	BS	ВА	+/-	1 st FG%	9-27	33.39
1	Jerome Palm	F	13:16	0-3	0-0	0-0	0	0	0	2	0	0	0	1	0	0	0	-1	3PT%	2-14	14.39
13	Cooper Schwieger	F	26:00	1-4	0-3	0-0	0	2	2	3	1	2	0	2	1	0	0	-30	FT%	3-4	759
0	Jaxon Edwards	G	30:26	6-10	1-4	0-1	1	4	5	3	2	13	0	1	1	0	0	-24	2 nd FG%	12-25	48.09
6	Darius DeAveiro	G	38:24	2-6	1-4	2-2	1	3	4	3	3	7	6	4	0	0	0	-17	3PT%	1-10	10.0
19	Isaiah Stafford	G	32:01	5-15	1-8	3-5	0	3	3	0	3	14	4	4	4	2	1	-11	FT%	2-4	509
4	Sherman Weatherspoon		22:15	2-6	0-4	0-0	1	0	-1	2	1	4	0	1	1	0	0	-9	GM FG%	21-52	40.4
5	Ola Ajiboye		06:54	0-1	0-0	0-0	0	0	0	1	0	0	0	0	1	0	0	2	3PT%	3-24	12.5
21	Kaspar Sepp		29:08	5-7	0-1	0-0	1	4	5	1	0	10	0	1	1	0	0	-11	FT%	5-8	62.5
3	Anthony Sciarroni		01:36	0-0	0-0	0-0	0	0	0	0	0	0	0	0	0	0	0	-4	Dead	Ball Rebo	unds: 1
Tear	n						1	1	2			0		0							
Tota	ls			21-52	3-24	5-8	5	17	22	15	10	50	10	14	9	2	1	-21			

Virgi	nia Tech - 71		Re	cord: 7-	3																
				FG	3P	FT	Re	bou	nds	Fo	uls	TD	AS	т0	СТ	Blo	cks		Shooti	ng By Pe	eriod
NO.	Name		Min	M-A	M-A	M-A	OR	DR	тот	PF	FD	IP	AS	10	SI	BS	BA	+/-	1st FG%	12-21	57.1%
23	Tyler Nickel	F	25:43	4-7	4-7	0-0	0	2	2	1	0	12	3	0	1	0	0	18	3PT%	6-12	50.0%
15	Lynn Kidd	С	22:05	4-7	0-0	6-6	1	5	6	0	4	14	1	1	0	0	0	10	FT%	7-8	87.5%
0	Hunter Cattoor	G	33:26	5-9	3-6	6-6	0	3	3	1	4	19	3	2	1	0	0	26	2 nd FG%	11-32	34.4%
4	Mekhi Long	G	20:50	3-4	0-0	0-2	4	2	6	1	2	6	2	2	1	0	0	19	3PT%	4-15	26.7%
10	Brandon Rechsteiner	G	27:57	1-6	1-6	2-2	0	1	1	1	1	5	3	3	1	0	0	18	FT%	8-10	80%
31	Robbie Beran		21:13	3-6	2-4	1-2	1	3	4	1	2	9	3	3	0	1	1	7	GM FG%	23-53	43.4%
2	MJ Collins		18:13	0-4	0-2	0-0	0	1	1	1	0	0	1	2	0	0	1	0	3PT%	10-27	37.0%
34	Mylyjael Poteat		13:09	3-4	0-0	0-0	2	4	6	2	2	6	2	0	0	0	0	6	FT%	15-18	83.3%
13	Jaydon Young		11:17	0-2	0-1	0-0	0	3	3	1	0	0	0	1	1	0	0	-1	Dead	Ball Rebo	ounds: 2, 0
11	John Camden		02:32	0-2	0-1	0-0	2	0	2	1	0	0	0	0	0	0	0	4			
5	Patrick Wessler		01:51	0-1	0-0	0-0	1	1	2	0	0	0	0	0	0	0	0	2			
33	Michael Ward		00:52	0-0	0-0	0-0	0	0	0	0	0	0	0	0	0	0	0	-2			
55	Conner Venable		00:52	0-1	0-0	0-0	1	0	1	0	0	0	0	0	0	0	0	-2			

ŀ	st FG%	12-21	57.1%
ı	3PT%	6-12	50.0%
ı	FT%	7-8	87.5%
ŀ	2 nd FG%	11-32	34.4%
ı	3PT%	4-15	26.7%
ı	FT%	8-10	80%
k	GM FG%	23-53	43.4%
ı	3PT%	10-27	37.0%
	FT%	15-18	83.3%
	Dead	Ball Rebo	unds: 2, 0

							,,,,,,		
	Valpo	Hokies	Points from	Volno	Hokies		_		
Biggest lead	4 (48) 40 000	25 (2 nd 10:05)			HORIES	Period b	y Per	lod S	coring
Diggest leau	1 (15.19:28)	25 (2" 10:05)	Turnovers	14	17		1st	2nd	TOT
Best Scoring Run	7(2 nd 7:30)	9(2 nd 10:05)	Paint	24	22				
Lead Changes		2	Second Chance	3	11	Valpo	23	27	50
Times Tied		1	Fast Breaks	4	4	Hokies	0.7	34	74
Time with Lead	00:53	38:32	Bench	14	15	nokies	3/	34	/1

GAME 11: VERMONT



Official Basketball Box Score - Final Vermont at Virginia Tech 12/16/23 Cassell Coliseum Blacket '16/23 Cassell Coliseum, Blacksb 2023-24 Men's Basketball

Shooting By Period

1st FG% 13-28 46.4%
3PT% 8-17 47.1%
FT% 2-2 100%
pnd FG% 10-26 38.5%
3PT% 2-12 16.7%
FT% 15-21 71.4%
SM FG% 23-54 42.6%
MFG% 23-54 42.6%
FF% 17-23 73.9%
Dead Ball Rebounds: 6,0

																Offic	ials: E	ill Covin	gton Jr., Justin I	'orterheid,	Trey Styon
Verm	ont - 51		Red	ord: 8-4	ļ.																
				FG	3P	FT	Re	bou	ınds	Fo	uls	TP	• 6	то	СТ	Blo	cks		Shooti	ng By Pe	riod
NO.	Name		Min	M-A	M-A	M-A	OR	DR	TOT	PF	FD	IP	AS	10	31	BS	BA	+/-	1st FG%	7-27	25.9%
0	lleri Ayo-Faleye	F	17:32	1-4	0-0	0-0	1	1	2	3	0	2	0	1	0	2	0	-18	3PT%	2-12	16.7%
24	Matt Veretto	F	15:33	0-4	0-2	0-0	0	2	2	3	0	0	0	0	1	0	0	-1	FT%	1-3	33.3%
3	TJ Hurley	G	17:33	4-7	0-2	1-1	0	1	1	1	3	9	0	1	0	0	0	-24	2 nd FG%	14-30	46.7%
12	Shamir Bogues	G	12:08	0-1	0-0	1-2	0	3	3	0	1	1	0	2	1	0	1	-5	3PT%	2-8	25.0%
20	TJ Long	G	21:25	2-7	1-4	0-0	0	3	3	1	0	5	0	0	0	0	0	-6	FT%	4-6	66.7%
1	Aaron Deloney		18:30	1-3	0-2	0-0	0	1	1	1	0	2	4	1	0	0	0	-14	GM FG%	21-57	36.8%
32	Nick Fiorillo		23:26	5-10	1-4	2-3	0	2	2	2	5	13	0	1	0	0	1	-4	3PT%	4-20	20.0%
2	Sam Alamutu		14:50	2-3	0-1	0-0	1	2	3	1	0	4	2	0	0	0	0	-3	FT%	5-9	55.6%
5	Brenton Mills		23:05	2-7	0-1	1-3	0	2	2	1	3	5	1	0	0	0	0	-21	Dead	Ball Rebo	unds: 1, 2
21	Seth Joba		13:08	2-5	1-1	0-0	0	2	2	3	0	5	0	0	0	0	1	-14			
4	Jackson Skipper		15:47	2-5	1-3	0-0	1	2	3	3	2	5	0	2	0	0	0	-2			
13	Jace Roquemore		05:49	0-1	0-0	0-0	1	0	1	0	1	0	0	0	0	0	0	2			
25	Michel Ndayishimiye		01:15	0-0	0-0	0-0	0	0	0	0	0	0	0	1	0	0	0	0			
Tear	n						0	1	1			0		0							
Tota	ls			21-57	4-20	5-9	4	22	26	19	15	51	7	9	2	2	3	-22			
													1	echi	nical	Fou	ls::N	ONE			

9	nia Tech - 73			cord: 8-														
				FG	3P	FT	Re	bou	ınds	Fo	uls	тп	AS	то	ст	Blo	cks	+/
NO.	Name		Min	M-A	M-A	M-A	OR	DR	TOT	PF	FD	11-	АЗ	10	31	BS	BA	+/
23	Tyler Nickel	F	29:41	4-9	2-7	3-3	0	2	2	2	2	13	2	1	0	0	1	1:
15	Lynn Kidd	С	23:35	4-7	0-0	9-11	4	7	11	1	11	17	1	3	1	0	0	1
0	Hunter Cattoor	G	21:44	3-8	2-5	2-2	0	2	2	2	2	10	1	1	2	1	0	5
3	Sean Pedulla	G	16:21	2-5	1-4	2-2	0	2	2	1	1	7	1	0	0	0	0	1
4	Mekhi Long	G	15:45	1-5	0-1	0-0	1	6	7	4	0	2	1	0	0	0	1	5
10	Brandon Rechsteiner		23:39	2-4	1-3	0-0	0	2	2	2	0	5	3	0	1	0	0	
31	Robbie Beran		18:43	1-4	1-3	0-0	1	6	7	2	0	3	2	1	2	1	0	1
13	Jaydon Young		18:44	2-4	2-3	0-0	0	1	1	0	0	6	1	0	0	0	0	2
34	Mylyjael Poteat		10:37	2-3	0-0	0-0	0	1	1	1	1	4	1	0	0	0	0	1
11	John Camden		13:51	1-3	1-3	0-0	0	2	2	0	0	3	0	1	0	0	0	-3
5	Patrick Wessler		05:49	1-2	0-0	1-2	0	2	2	0	1	3	0	0	0	1	0	-3
55	Conner Venable		01:32	0-0	0-0	0-3	0	0	0	0	1	0	0	0	0	0	0	-
Tear	n						1	2	3			0		0				_
Γota	is			23-54	10-29	17-23	7	35	42	15	19	73	13	7	6	3	2	2

	UVM	Hokies	Points from	U
Biggest lead	0 (1st 20:00)	27 (2 nd 7:12)	Turnovers	_
Best Scoring Run	5(1st 2:25)	18(1st 7:25)	Paint	2
Lead Changes		0	Second Chance	
Times Tied		0	Fast Breaks	
Time with Lead	00:00	37:47	Bench	*

UVM	Hokies	Period by	/ Per	iod S	coring
3	17		1st	2nd	TOT
26	24		4-		51
4	8	UVM	17	34	51
1	7	Hakiaa	20	27	73
34	24	nokies	30	3/	/3
	3 26 4 1	4 8	3 17 26 24 4 8 1 7 Hokies	3 17 1st 26 24 4 8 1 7 Hokies 36	3 17 26 24 4 8 1 7 Hoking 36 37

GAME 12: AMERICAN



Official Basketball Box Score - Final **American at Virginia Tech** 12/21/23 Cassell Colseum, Blacksburg, Vs 2023-24 Men's Basketbal

lmer	ican - 55	Re	cord: 5-	7																
			FG	3P	FT	Re	bou	nds	Fo	uls	ΤP	AS	τ0	ОТ.	Blo	cks		Shootii	ng By Pe	riod
NO.	Name	Min	M-A	M-A	M-A	OR	DR	TOT	PF	FD	IP	AS	10	31	BS	BA	+/-	1st FG%	12-24	50.0
33	Matt Mayock	22:11	3-3	3-3	0-0	0	4	4	1	1	9	1	0	1	0	0	-8	3PT%	5-7	71.4
22	Jermaine Ballisager Webb0	25:35	7-12	0-0	1-2	2	4	6	4	3	15	1	1	1	0	2	-5	FT%	0-2	0
1	Elijah Stephens 0	27:08	3-13	1-4	1-1	0	0	0	2	2	8	3	1	0	0	0	-22	2 nd FG%	9-30	30.0
4	Lincoln Ball (25:29	0-8	0-0	0-0	2	4	6	1	0	0	1	0	0	0	0	-20	3PT%	3-8	37.5
8	Lorenzo Donadio C	27:26	3-7	1-3	1-4	1	0	1	0	5	8	1	2	2	0	0	-17	FT%	5-9	55.6
3	Colin Smalls	20:50	2-2	1-1	1-2	0	0	0	1	1	6	3	0	1	0	0	-9	GM FG%	21-54	38.9
21	Noah Jones	13:08	0-2	0-0	0-0	2	0	2	4	1	0	1	0	0	0	1	-17	3PT%	8-15	53.3
12	Geoff Sprouse	25:03	2-5	2-4	1-2	0	1	1	0	1	7	2	2	0	0	1	-12	FT%	5-11	45.5
23	Greg Jones	11:53	1-1	0-0	0-0	0	0	0	0	0	2	0	1	1	0	0	0	Dead	Ball Rebo	unds: 6
14	Gibraltar Coleman	01:17	0-1	0-0	0-0	0	0	0	0	0	0	0	0	0	0	1	0			
Tear	n					1	2	3			0		2							
Tota	ls		21-54	8-15	5-11	8	15	23	13	14	55	13	9	6	0	5	-22			

														Cilli	ICai	· ou	3v	OIVL			
Virgir	nia Tech - 77		Re	ord: 9-3	3																
				FG	3P	FT	Re	bou	nds	Fo	uls	ΤP	•	то	СТ	Blo	cks	+/-	Shooti	ng By Pe	riod
NO.	Name		Min	M-A	M-A	M-A	OR	DR	TOT	PF	FD	IP	AS	10	31	BS	BA	+/-	1st FG%	16-26	61.5%
23	Tyler Nickel	F	29:03	2-7	1-4	0-0	0	0	0	2	0	5	0	1	0	0	0	20	3PT%	3-10	30.0%
15	Lynn Kidd	С	23:58	14-15	0-0	3-3	2	9	11	1	2	31	1	0	0	2	0	16	FT%	2-2	100%
0	Hunter Cattoor	G	27:26	3-6	2-5	1-2	0	2	2	3	2	9	2	1	2	1	0	14	2 nd FG%	16-24	66.7%
4	Mekhi Long	G	19:23	1-1	0-0	0-0	0	4	4	1	0	2	2	1	0	0	0	15	3PT%	2-7	28.6%
10	Brandon Rechsteiner	G	30:22	1-4	0-2	0-1	0	0	0	2	2	2	11	2	0	0	0	21	FT%	6-10	60%
34	Mylyjael Poteat		09:09	1-1	0-0	3-5	0	2	2	2	4	5	2	0	0	0	0	4	GM FG%	32-50	64.0%
11	John Camden		05:34	0-1	0-1	0-0	0	0	0	0	0	0	0	1	0	0	0	1	3PT%	5-17	29.4%
13	Jaydon Young		05:08	0-1	0-1	0-0	0	0	0	0	0	0	1	0	0	0	0	2	FT%	8-12	66.7%
31	Robbie Beran		20:37	3-3	1-1	0-0	1	3	4	2	0	7	2	0	2	1	0	7	Dead	Ball Rebo	unds: 2, 0
2	MJ Collins		22:02	5-8	1-3	1-1	1	2	3	0	1	12	2	1	0	0	0	8			
5	Patrick Wessler		06:53	2-3	0-0	0-0	1	1	2	1	2	4	0	0	0	1	0	2			
33	Michael Ward		00:13	0-0	0-0	0-0	0	0	0	0	0	0	0	0	0	0	0	0			
55	Conner Venable		00:13	0-0	0-0	0-0	0	0	0	0	0	0	0	0	0	0	0	0			
Tear	n						0	2	2			0		0							
Tota	ls			32-50	5-17	8-12	5	25	30	14	13	77	23	7	4	5	0	22			
													Te	echn	ical	Foul	s::N	ONE			

L	1 st FG%	16-26	61.5%
1	3PT%	3-10	30.0%
ı	FT%	2-2	100%
ı	2 nd FG%	16-24	66.7%
ı	3PT%	2-7	28.6%
ı	FT%	6-10	60%
ı	GM FG%	32-50	64.0%
ı	3PT%	5-17	29.4%
ı	FT%	8-12	66.7%
ı	Dead	Ball Rebo	ounds: 2, 0
ı			

	Eagles	Hokies	Points from	Englas	Hokies		_		
Biggest lead	0 (481 40.47)	25 (2 nd 2:38)				Period by	Per	lod S	
Diggest lead	2 (1119:17)	25 (2 2:36)	Turnovers	2	15		1st	2nd	TOT
Best Scoring Run	7(1st 12:25)	9(1st 13:54)	Paint	24	48				
Lead Changes		1	Second Chance	9	6	Eagles	29	26	55
Times Tied		0	Fast Breaks	0	4	Hokies	37	40	77
Time with Lead	00:24	38:53	Bench	15	28	nokies	3/	40	11
Time with Lead	00:24	38:53	Bench	15	28	Hokies	31	40	11

GAME 13: WAKE FOREST



Official Basketball Box Score - Final
Virginia Tech at Wake Forest
12/30/23 LJVM Coliseum, Winston-Salem

Shooting By Period
1st FG% 17-33 51.5%,
3PT% 2-4 50.0%,
FT% 8-9 88.9%,
apt GG 13-35 37.1%,
3PT% 5-15 33.3%,
FT% 11-12 91.7%,
GM FG% 30-68 44.1%,
3PT% 719 36.8%,
FT% 19-21 90.5%,

Virgi	nia Tech - 63		Re	cord: 9-	4 (1-1)																	
				FG	3P	FT	Re	bοι	ınds	Fo	uls	тр	AS	то	ет	Blo	cks	+/-		Shootii	ng By Pe	riod
NO.	Name		Min	M-A	M-A	M-A	OR	DR	TOT	PF	FD	"	AS	10	31	BS	BA	+/-	1 st	FG%	9-24	37.5%
15	Lynn Kidd	С	29:20	7-15	0-0	0-0	1	4	5	3	4	14	3	3	0	0	0	-11		3PT%	0-5	0.0%
0	Hunter Cattoor	G	32:36	5-7	1-3	3-3	0	6	6	3	2	14	2	1	0	0	0	-19		FT%	6-7	85.7%
2	MJ Collins	G	19:33	0-3	0-0	0-0	0	2	2	0	0	0	0	1	0	0	0	-13	2 nd	FG%	15-28	53.6%
3	Sean Pedulla	G	19:26	2-8	1-4	0-0	0	2	2	2	1	5	2	6	0	0	2	-13		3PT%	5-11	45.5%
4	Mekhi Long	G	18:58	2-3	0-1	1-4	2	3	5	2	2	5	0	2	0	1	0	-23		FT%	4-7	57.1%
10	Brandon Rechsteiner		20:34	2-3	0-1	0-0	0	4	4	1	0	4	1	3	0	0	0	-10	GM	FG%	24-52	46.2%
31	Robbie Beran		16:42	3-6	2-4	0-0	0	2	2	4	1	8	2	2	0	2	0	0		3PT%	5-16	31.3%
34	Mylyjael Poteat		06:43	1-2	0-0	0-0	0	1	-1	1	0	2	0	0	0	0	-1	-11		FT%	10-14	71.4%
23	Tyler Nickel		28:31	2-4	1-2	6-7	0	2	2	1	5	11	1	0	1	0	0	-14	_	Dead	Ball Rebo	ounds: 2, 0
5	Patrick Wessler		03:57	0-1	0-1	0-0	0	0	0	1	0	0	0	0	0	1	0	-1				
13	Jaydon Young		03:40	0-0	0-0	0-0	0	1	1	0	0	0	1	0	0	0	0	0				
Tear	n						1	1	2			0		1								
Tota	ils			24-52	5-16	10-14	4	28	32	18	15	63	12	19	1	4	3	-23				
													-			-		ONE				

Technic	al Fouls	::NONE

Vake	Forest - 86		Re	cord: 9-	3 (1-0)													
				FG	3P	FT	Re	bou	nds	Fo	uls	ΤP	40	то	ет	Blo	cks	+/
NO.	Name		Min	M-A	M-A	M-A	OR	DR	TOT	PF	FD	11-	AS	10	31	BS	BA	+/
11	Andrew Carr	F	28:48	4-9	0-3	7-7	2	6	8	0	5	15	0	2	2	1	0	2
4	Efton Reid	С	19:49	5-9	1-1	2-2	2	6	8	4	1	13	2	1	2	0	1	10
0	Kevin Miller	G	31:16	4-14	0-1	6-6	0	2	2	2	5	14	2	3	1	0	1	18
2	Cameron Hildreth	G	30:06	5-12	2-2	2-2	0	2	2	4	2	14	1	0	1	0	0	18
23	Hunter Sallis	G	33:57	8-14	2-6	2-4	4	5	9	1	4	20	1	0	1	2	1	20
25	Zach Keller		20:11	1-3	0-1	0-0	0	1	1	1	1	2	2	0	2	0	1	13
20	Parker Friedrichsen		20:29	1-3	1-3	0-0	0	0	0	2	0	3	0	0	0	0	0	11
1	Marqus Marion		11:12	1-2	0-0	0-0	3	1	4	1	0	2	0	0	0	0	0	2
10	Abramo Canka		01:28	0-0	0-0	0-0	0	1	1	0	0	0	1	0	0	0	0	2
45	Vincent Ricchiuti		01:22	1-2	1-2	0-0	0	0	0	0	0	3	0	0	0	0	0	0
52	Will Underwood		01:22	0-0	0-0	0-0	0	0	0	0	0	0	0	0	0	0	0	0
Tean	n		0	2	2			0		1								
Tota	ls			30-68	7-19	19-21	11	26	37	15	18	86	9	7	9	3	4	23
													Τ.				A I/	~A

_	 		0.15

	VTECH	WAKE
Biggest lead	0 (1st 20:00)	28 (2 nd 15:01)
Best Scoring Run	5(2 nd 5:53)	11(2 nd 19:46)
Lead Changes		0
Times Tied		0
Time with Lead	00:00	38:21

oints from	VTECH	WAKE	I
urnovers	7	23	r
aint	30	36	r
econd Chance	0	18	
ast Breaks	5	0	
oneh	25	10	

Period by	Per	iod S	coring
	1st	2nd	TOT
VTECH	24	39	63
WAKE	44	42	86

GAME 14: FLORIDA STATE



Official Basketball Box Score - Final Virginia Tech at Florida State 01/06/24 Donald L. Tucker Center, Tallahasse 2023-24 Men's Basketball

Officials: Jamie Luckie, AJ Desai, Michael Roberts

/irgi	nia Tech - 74		Re	cord: 9	-5 (1-2)																
				FG	3P	FT	Re	bou	nds	Fo	uls	Ŧ	2	то	ОТ.	Blo	cks	+/-	Shooti	ng By Pe	riod
NO.	Name		Min	M-A	M-A	M-A	OR	DR	тот	PF	FD	IP	AS	10	31	BS	BA	+/-	1 st FG%	12-28	42.9%
23	Tyler Nickel	F	20:14	2-4	1-2	4-5	1	0	1	1	3	9	1	2	0	0	0	6	3PT%	5-14	35.7%
15	Lynn Kidd	С	25:17	1-5	0-0	0-0	3	5	8	4	1	2	3	3	0	1	1	-6	FT%	1-3	33.3%
0	Hunter Cattoor	G	37:42	6-8	5-6	2-2	1	4	5	1	3	19	1	2	1	0	0	-1	2 nd FG%	13-23	56.5%
3	Sean Pedulla	G	33:42	9-17	3-6	5-8	0	2	2	4	7	26	2	4	0	0	0	6	3PT%	6-9	66.7%
4	Mekhi Long	G	18:58	1-3	0-1	2-4	0	4	4	3	2	4	1	1	0	2	0	9	FT%	12-17	70.6%
31	Robbie Beran		25:14	1-3	0-2	0-0	0	3	3	4	2	2	0	2	0	1	0	-11	GM FG%	25-51	49.0%
2	MJ Collins		22:04	4-8	2-5	0-1	1	3	4	1	1	10	1	1	0	0	0	-11	3PT%	11-23	47.8%
10	Brandon Rechsteiner		06:18	0-1	0-1	0-0	0	0	0	1	0	0	0	1	1	0	0	-9	FT%	13-20	65.0%
34	Mylyjael Poteat		10:31	1-2	0-0	0-0	1	5	6	5	0	2	0	0	0	0	0	2	Dead	Ball Rebo	unds: 4, 0
Tear	n				•		0	2	2			0		0							
Tota	ls			25-51	11-23	13-20	7	28	35	24	19	74	9	16	2	4	1	-3			
													Te	echn	ical	Fou	ls::N	ONE			

.0110	la State - 77	_	ne	cord: 8-				_		_	_			_	_	_	_	_
				FG	3P	FT	Re	bou	ınds	Fo	uls	тр	AS	т∩	ςт	Blo	cks	+/
NO.	Name		Min	M-A	M-A	M-A	OR	DR	TOT	PF	FD		73		٠.	BS	BA	Τ,
2	Jamir Watkins	F	27:43	3-14	0-4	4-5	2	6	8	1	3	10	4	1	0	0	3	4
5	De'Ante Green	F	10:11	1-2	0-0	3-3	0	0	0	0	2	5	0	0	0	0	0	-5
11	Baba Miller	F	26:21	3-5	1-2	1-3	3	7	10	5	5	8	5	1	3	0	0	5
1	Jalen Warley	G	16:41	2-5	0-0	1-3	3	0	3	4	2	5	1	1	0	0	0	-4
22	Darin Green Jr.	G	31:28	4-7	2-4	0-0	0	1	1	2	0	10	2	1	3	0	0	6
3	Cameron Corhen		16:43	4-4	0-0	1-1	1	2	3	1	2	9	0	0	0	1	0	6
10	Taylor Bol Bowen		13:31	2-4	0-1	2-4	0	0	0	2	2	6	0	1	0	0	0	-1
23	Primo Spears		24:43	4-9	0-1	3-5	0	1	-1	2	5	11	2	3	1	0	0	0
0	Chandler Jackson		09:11	0-2	0-1	0-0	1	0	1	1	0	0	1	1	1	0	0	-4
20	Josh Nickelberry		09:31	0-2	0-2	2-2	0	0	0	0	1	2	0	0	0	0	0	-1
33	Jaylan Gainey		11:45	5-7	0-0	1-3	1	2	3	1	2	11	0	1	0	0	1	7
12	Tom House		02:12	0-0	0-0	0-0	0	0	0	0	0	0	0	0	0	0	0	2
Tear	n						0	2	2			0		0				
Tota	ls			28-61	3-15	18-29	11	21	32	19	24	77	15	10	8	1	4	3

Shooti	ng By Pe	eriod
1 st FG%	10-26	38.5%
3PT%	1-8	12.5%
FT%	6-7	85.7%
2 nd FG%	18-35	51.4%
3PT%	2-7	28.6%
FT%	12-22	54.5%
GM FG%	28-61	45.9%
3PT%	3-15	20.0%
FT%	18-29	62.1%
Dead	Ball Rebo	unds: 5, 1

Technical	Fouls::N	ONE

	VT	FSU							
n:			Points from	VT	FSU	Period	by P	eriod S	Scoring
Biggest lead	9 (2 ^{rid} 15:53)	10 (2 nd 2:19)	Turnovers	8	17		1st	2nd	TOT
Best Scoring Run	10(1st 5:55)	14(2 nd 8:33)	Paint	22	42				
Lead Changes		4	Second Chance	11	9	VT	30	44	74
Times Tied		6	Fast Breaks	2	4	FSU	27	50	77
Time with Lead	18:44	17:49	Bench	14	39	FSU	2/	50	//

GAME 15: CLEMSON



Official Basketball Box Score - Final Clemson at Virginia Tech 10/24 Cassell Coliseum, Blacksb 2023-24 Men's Basketball

Shooting By Pe st FG% 20-31 3PT% 9-14 FT% 4-5 nd FG% 11-26 3PT% 4-10 FT% 8-9 MFG% 31-57 3PT% 13-24 FT% 12-14

64.5% 64.3% 80% 42.3% 40.0% 88.9% 54.4% 54.2%

			FG	3P	FT	Re	bou	nds	Fo	uls		AS			Blo	cks	+/-	Shooti	ng By Pe	eriod
NO.	Name	Min	M-A	M-A	M-A	OR	DR	TOT	PF	FD	IP	AS	10	31	BS	BA	+/-	1st FG%	16-29	55.2%
4	Ian Schieffelin F	24:12	7-10	1-1	0-1	5	3	8	3	2	15	2	0	0	0	1	-11	3PT%	7-13	53.8%
21	Chauncey Wiggins F	22:02	5-7	2-4	0-0	1	2	3	0	0	12	0	0	0	1	0	-9	FT%	5-5	100%
24	PJ Hall F	30:00	4-13	3-8	0-0	1	3	4	3	3	11	0	1	0	1	1	-11	2 nd FG%	12-34	35.3%
1	Chase Hunter G	36:54	3-13	1-5	2-2	3	1	4	2	1	9	2	1	0	0	1	-10	3PT%	2-13	15.4%
11	Joseph Girard III	33:29	3-10	1-5	5-5	0	2	2	1	3	12	4	6	2	0	0	-14	FT%	2-3	66.7%
2	Dillon Hunter	20:40	2-4	1-3	0-0	0	0	0	0	0	5	2	0	1	0	1	-10	GM FG%	28-63	44.4%
10	RJ Godfrey	13:45	3-3	0-0	0-0	0	1	1	2	1	6	1	2	1	0	0	-5	3PT%	9-26	34.6%
33	Bas Leyte	03:45	0-0	0-0	0-0	0	0	0	3	0	0	0	0	0	1	0	-1	FT%	7-8	87.5%
0	Josh Beadle	15:13	1-3	0-0	0-0	0	3	3	0	0	2	2	1	0	0	1	-4	Dead	Ball Rebo	ounds: 0,
Tear	n			•	•	0	3	3			0		0							
Tota	ls	7-8	10	18	28	14	10	72	13	11	4	3	5	-15						
									_			Т	echr	nical	For	ls::N	ONE			

Virgi	nia Tech - 87		Re	cord: 10	1-5 (2-2)													
				FG	3P	FT	Re	bou	ınds	Fo	uls	TD	AS	то	ςт	Blo	cks	+/-
NO.	Name		Min	M-A	M-A	M-A	OR	DR	TOT	PF	FD				٥.	BS	BA	T /-
31	Robbie Beran	F	18:06	3-4	2-3	0-0	2	6	8	2	1	8	0	2	0	0	0	14
15	Lynn Kidd	С	23:23	3-6	0-0	0-0	0	2	2	2	0	6	1	0	1	2	0	1
0	Hunter Cattoor	G	13:52	0-0	0-0	0-0	0	0	0	1	0	0	1	1	1	0	0	8
2	MJ Collins	G	32:39	1-5	0-2	0-0	1	1	2	1	1	2	7	2	0	0	1	12
3	Sean Pedulla	34:33	9-16	6-10	8-8	0	4	4	0	6	32	7	2	4	0	1	12	
4	Mekhi Long		20:29	4-9	0-1	0-0	3	4	7	1	0	8	0	2	0	2	1	5
34	Mylyjael Poteat		18:02	2-4	0-0	1-2	1	2	3	2	3	5	0	1	0	0	0	10
23	Tyler Nickel		27:59	8-11	5-7	3-4	0	4	4	1	3	24	1	1	1	1	0	12
10	Brandon Rechsteiner		05:27	1-2	0-1	0-0	0	1	1	0	0	2	0	0	0	0	0	3
13	Jaydon Young		05:30	0-0	0-0	0-0	0	1	-1	0	0	0	0	0	0	0	0	-2
Tear	n						2	1	3			0		0				
Tota	ls		31-57	13-24	12-14	9	26	35	10	14	87	17	11	7	5	3	15	

Record: 11-4 (1-3)

						160	annic	ai Fu	uisivc
	Tigers	Hokies	Points from	Tiners	Hokies	Period by	. D		
Biggest lead	4 (1st 19:00)	15 (2 nd 0:42)	Turnovers	13	19	Period b		2nd	TOT
Best Scoring Run	7(2 nd 17:39)	8(1 st 14:48)	Paint	28	34	_			
Lead Changes		1	Second Chance	12	8	Tigers	44	28	72
Times Tied		1	Fast Breaks	2	6	Hokies	53	34	87
Time with I ead	05-06	36:57	Rench	13	39	HUKIES	33	34	07

GAME 16: MIAMI



Official Basketball Box Score - Final **Miami at Virginia Tech** 01/13/24 Cassell Colseum, Blacksburg, Vi 2023-24 Men's Basketball

Miam	i - 75	R	ecord: 12	2-4 (3-2)																
			FG	3P	FT	Re	ebou	ınds	Fo	uls	ΤP	40	то	ОТ.	Blo	cks	+/-		Shootir	ng By Pe	riod
NO.	Name	Min	M-A	M-A	M-A	OR	DR	TOT	PF	FD	IP	AS	10	31	BS	BA	+/-	1 st	FG%	12-34	35.3%
15	Norchad Omier	31:31	7-12	0-1	0-2	1	4	5	3	3	14	0	4	2	0	0	4		3PT%	3-15	20.0%
0	Matthew Cleveland (39:01	7-11	1-3	6-7	1	3	4	0	5	21	1	2	2	0	1	4		FT%	2-2	100%
4	Bensley Joseph (22:16	0-5	0-3	4-4	0	3	3	1	3	4	1	2	1	0	0	-9	2 nd	FG%	15-23	65.2%
5	Wooga Poplar (36:02	4-12	3-8	0-0	0	1	1	2	2	11	4	0	1	0	1	4		3PT%	6-10	60.0%
24	Nijel Pack (34:46	7-12	3-5	2-3	2	6	8	1	3	19	5	0	1	1	1	5		FT%	10-14	71.4%
23	AJ Casey	09:28	0-1	0-1	0-0	0	0	0	1	0	0	0	0	0	0	0	0	GM	FG%	27-57	47.4%
7	Kyshawn George	26:52	2-4	2-4	0-0	0	2	2	4	2	6	2	3	2	1	0	12		3PT%	9-25	36.0%
3	Christian Watson	00:02	0-0	0-0	0-0	0	0	0	0	0	0	0	0	0	0	0	0		FT%	12-16	75.0%
13	Jakai Robinson	00:02	0-0	0-0	0-0	0	0	0	0	0	0	0	0	0	0	0	0	_	Dead I	Ball Rebo	unds: 3, 1
Tear	n					0	1	-1			0		0		•						
Tota	ls		27-57	9-25	12-16	4	20	24	12	18	75	13	11	9	2	3	4				
												Te	echni	ical	Foul	s::N	ONE				

Virgir	nia Tech - 71		Red	cord: 10	-6 (2-3)														
				FG	3P	FT	Re	bou	nds	Fo	uls	TD	AS	то	ст	Blo	cks	+/-	lΓ
NO.	Name		Min	M-A	M-A	M-A	OR	DR	TOT	PF	FD	11-	AS	10	31	BS	BA	+/-	1
23	Tyler Nickel	F	37:17	2-10	2-8	0-0	0	1	1	2	1	6	4	2	1	0	0	-2	Н
31	Robbie Beran	F	24:58	3-7	2-5	0-0	2	3	5	5	1	8	0	1	1	0	1	2	Н
15	Lynn Kidd	С	24:30	8-8	0-0	0-0	1	3	4	4	1	16	2	0	1	0	0	-5	2
2	MJ Collins	G	34:17	1-6	1-5	3-4	1	6	7	1	2	6	1	1	0	0	0	1	Н
3	Sean Pedulla	G	38:30	13-23	5-13	2-2	3	7	10	3	6	33	4	6	1	0	1	-1	Ш
34	Mylyjael Poteat		15:03	1-2	0-0	0-0	1	2	3	1	0	2	0	0	0	2	0	-1	Ho
4	Mekhi Long		15:03	0-0	0-0	0-0	0	3	3	1	1	0	1	1	0	1	0	-6	Ш
10	Brandon Rechsteiner		03:56	0-0	0-0	0-0	0	0	0	1	0	0	0	2	0	0	0	-1	Ш
13	Jaydon Young		06:27	0-2	0-2	0-0	0	0	0	0	0	0	0	1	0	0	0	-7	١-
Tear	n						0	1	1			0		1					
Tota	ls			28-58	10-33	5-6	8	26	34	18	12	71	12	15	4	3	2	-4	l

Shooti	ng By Pe	eriod
1 st FG%	12-30	40.0%
3PT%	6-20	30.0%
FT%	0-0	0%
2 nd FG%	16-28	57.1%
3PT%	4-13	30.8%
FT%	5-6	83.3%
GM FG%	28-58	48.3%
3PT%	10-33	30.3%
FT%	5-6	83.3%
Dead	Ball Rebo	unds: 2, 1

	Canes	Hokies	Points from	^	Hokies				
Biggest lead	nd	et		Canes	nokies	Period by	y Per	iod S	coring
	7 (2 nd 16:26)	,	Turnovers	15	12		1st	2nd	TOT
Best Scoring Run	10(2 nd 19:37)	8(1 st 15:59)	Paint	36	32	-			
Lead Changes	10)	Second Chance	10	11	Canes	29	46	75
Times Tied	8		Fast Breaks	9	8	Hokies	30	41	71
Time with Lead	15:37	19:45	Bench	6	2	nokies	30	*1	/1

GAME 17: VIRGINIA



Virginia Tech at Virginia
7/24 John Paul Jones Arena Charlotter

Shooting By Period # FG% 10-30 33.3

FG% 10-30 33.3% 3PT% 4-10 40.0% FT% 1-2 50% 3PT% 0-4 0.0% FT% 10-14 71.4% 3M FG% 25-54 46.3% 3PT% 4-14 28.6% FT% 11-16 68.8%

27.3% 33.3% 100% 46.9% 38.9% 100% 21-54 11-30 38.9% 36.7%

33.39

	Virgini	a vs Vi	rgna	Lech	Men's	Bask	etbal	Comr	nonwe	ath Ci								
											Off	icials:	Bill Co	vingto	n, Jr., I	Brian O'Co	onnell, Ton	y Hender
10	7 (2-4)																	
	3P	FT	Re	bou	nds	Fo	uls	TP	•	то	СТ	Blo	cks	+/-		Shooti	ng By P	eriod
	M-A	M-A	OR	DR	TOT	PF	FD	IP	AS	10	31	BS	BA	+/-	1 st	FG%	6-22	27.39
	2-4	0-0	0	6	6	4	1	10	0	2	0	1	0	-3		3PT%	4-12	33.39
	0-0	0-0	0	2	2	0	0	2	2	1	0	0	0	-8		FT%	2-2	1009
)	2-5	0-0	0	4	4	4	3	12	3	1	2	0	0	-6	2 ^{ne}	FG%	15-32	46.99
	1-3	0-0	0	1	1	2	0	3	2	0	1	0	0	-3		3PT%	7-18	38.99
ò	4-9	2-2	1	5	6	2	2	18	5	7	0	0	2	-4		FT%	2-2	1009
	0-1	0-0	0	2	2	0	0	2	0	0	0	0	0	-3	GN	IFG%	21-54	38.99
	2-7	2-2	0	4	4	0	2	8	1	3	0	0	0	-6		3PT%	11-30	36.79
	0.0	0.0	3	2	5	2	3	2	1	1	Λ	0	0	-3		ETW.	4.4	100.00

				FG	3P	FT	Re	bou	nds	Fo	uls	TP	40	то	СТ	Blo	cks	+/-	
NO.	Name		Min	M-A	M-A	M-A	OR	DR	TOT	PF	FD	11-	АЗ	10	31	BS	BA	+/-	1
31	Robbie Beran	F	18:39	4-7	2-4	0-0	0	6	6	4	1	10	0	2	0	1	0	-3	
15	Lynn Kidd	С	16:13	1-3	0-0	0-0	0	2	2	0	0	2	2	1	0	0	0	-8	ı
0	Hunter Cattoor	G	38:23	5-10	2-5	0-0	0	4	4	4	3	12	3	1	2	0	0	-6	2
2	MJ Collins	G	33:59	1-3	1-3	0-0	0	1	1	2	0	3	2	0	1	0	0	-3	ı
3	Sean Pedulla	G	32:47	6-16	4-9	2-2	1	5	6	2	2	18	5	7	0	0	2	-4	ı
4	Mekhi Long		08:39	1-3	0-1	0-0	0	2	2	0	0	2	0	0	0	0	0	-3	d
23	Tyler Nickel		23:57	2-8	2-7	2-2	0	4	4	0	2	8	1	3	0	0	0	-6	ı
34	Mylyjael Poteat		20:10	1-3	0-0	0-0	3	2	5	2	3	2	1	1	0	0	0	-3	П
10	Brandon Rechsteiner		07:13	0-1	0-1	0-0	0	2	2	0	0	0	0	0	0	0	0	-4	-
Tean	n						0	0	0			0		0					
Tota	ls			21-54	11-30	4-4	4	28	32	14	11	57	14	15	3	1	2	-8	
													Te	echn	ical	Foul	s::N	ONE	
/irgin	ia - 65		Re	ord: 12	-5 (3-3)														

FG

Virgi	nia - 65		Re	cord: 12	-5 (3-3)												
				FG	3P	FT	Re	bou	ınds	Fo	uls	ΤP	AS	τ0	СТ	Blo	cks	. 1
NO.	Name		Min	M-A	M-A	M-A	OR	DR	TOT	PF	FD	IP	AS	10	31	BS	BA	+/-
22	Jordan Minor	F	26:29	5-8	0-0	6-8	2	3	5	3	4	16	2	1	2	0	1	4
2	Reece Beekman	G	37:48	6-13	2-3	2-3	0	4	4	0	3	16	4	4	4	0	0	3
4	Andrew Rohde	G	24:59	0-4	0-3	0-0	0	2	2	1	1	0	3	0	1	0	0	6
11	Isaac McKneely	G	34:21	3-8	0-2	2-2	0	2	2	1	1	8	3	1	1	0	0	7
13	Ryan Dunn	G	25:46	3-4	0-0	0-0	1	6	7	2	2	6	0	1	1	1	0	3
1	Dante Harris		16:57	2-5	0-2	1-3	0	2	2	3	2	5	5	0	1	1	0	5
0	Blake Buchanan		11:22	4-5	0-0	0-0	1	2	3	0	1	8	1	0	0	0	0	7
34	Jacob Groves		14:49	2-5	2-4	0-0	1	2	3	1	0	6	0	0	0	0	0	2
35	Leon Bond III		04:54	0-1	0-0	0-0	0	1	1	0	0	0	0	0	0	0	0	6
10	Taine Murray		02:34	0-1	0-0	0-0	0	0	0	0	0	0	0	0	0	0	0	-3
Tear	n						0	4	4			0		0				
Tota	ls			25-54	4-14	11-16	5	28	33	11	14	65	18	7	10	2	1	8
										•			Te	chn	ical	Foul	s::N	ONE

					Tecl	nnical	Fouls::	۷C
Points from	VAT	UVA	ĺ	Period	by P	eriod S	coring	ĺ
urnovers	6	6			1st	2nd	TOT	
Paint	20	36			40			
Second Chance	6	8		VAT	18	39	57	
ast Breaks	17	4		UVA	25	40	65	
Ponoh	12	10		UVA	25	40	65	

GAME 18: NC STATE



Official Basketball Box Score - Final
Virginia Tech at NC State 11/20/24 PNC Arena, I 2023-24 Men's Bask

Officials: Roger Ayers, Tommy Morrissey, Sean Hull

Shooting By Per 1st FG% 15-31 3PT% 2-7 FT% 0-0 2nd FG% 11-29 3PT% 4-11 FT% 20-24 GM FG% 26-60 3PT% 6-18 FT% 20-24

28.6% 0% 37.9% 36.4% 83.3% 43.3% 33.3% 83.3%

				FG	3P	FT	Re	bou	nds	Fo	uls					Blo	cks		Shooti	ng By Pe	riod
NO.	Name		Min	M-A	M-A	M-A					FD	TP	AS	то	ST	BS	BA	+/-	1st FG%	11-25	44.0%
31	Robbie Beran	F	24:44	3-4	1-1	4-4	0	3	3	3	2	11	0	1	2	1	0	7	3PT%	3-7	42.9%
15	Lynn Kidd	С	23:57	6-8	0-0	2-2	0	6	6	1	2	14	3	1	2	0	1	-2	FT%	8-9	88.9%
0	Hunter Cattoor	G	33:22	4-8	3-6	8-10	0	4	4	1	6	19	2	1	1	0	1	5	2 nd FG%	15-24	62.5%
2	MJ Collins	G	29:24	3-9	1-3	0-0	1	2	3	1	1	7	1	3	1	0	0	8	3PT%	6-12	50.0%
3	Sean Pedulla	G	36:11	5-10	1-3	2-3	0	2	2	3	5	13	9	7	0	0	1	8	FT%	15-19	78.9%
4	Mekhi Long		13:42	0-2	0-1	0-0	0	3	3	3	0	0	1	0	0	0	1	-2	GM FG%	26-49	53.1%
34	Mylyjael Poteat		15:04	1-2	0-0	6-8	1	1	2	2	4	8	0	0	1	0	0	8	3PT%	9-19	47.4%
10	Brandon Rechsteiner		02:24	0-0	0-0	0-0	0	1	1	0	0	0	0	4	0	0	0	-1	FT%	23-28	82.1%
23	Tyler Nickel		21:12	4-6	3-5	1-1	0	0	0	2	2	12	0	0	0	0	0	-1	Dead	Ball Rebo	unds: 4,
Tear	n		-	-		-	3	1	4			0		3							
Tota	ls			26-49	9-19	23-28	5	23	28	16	22	84	16	20	7	1	4	6			

			_			_											_	$\overline{}$
				FG	3P	FT	Re	bou	ınds	Fo	uls	тр	۸s	то	ςт	Blo	cks	+/-
NO.	Name		Min	M-A	M-A	M-A	OR	DR	TOT	PF	FD		73	.0	٥.	BS	BA	T/-
30	D.J. Burns Jr.	Ŧ	17:24	3-8	0-0	2-2	1	3	4	4	1	8	3	3	2	1	0	-8
0	DJ Horne	G	34:16	6-13	3-6	1-2	0	0	0	1	1	16	3	4	3	0	1	0
1	Jayden Taylor	G	29:49	4-12	0-4	7-8	0	5	5	5	4	15	1	2	3	0	0	-10
11	Dennis Parker, Jr.	G	17:21	1-3	0-1	1-2	2	0	2	1	1	3	1	0	0	0	0	-5
14	Casey Morsell	G	38:15	4-7	2-3	9-10	3	0	3	3	6	19	2	2	3	1	0	-3
23	Mohamed Diarra		21:19	3-6	0-1	0-0	3	5	8	5	3	6	0	2	1	0	0	1
34	Ben Middlebrooks		10:39	1-5	0-0	0-0	2	1	3	3	0	2	0	3	1	2	0	-4
12	Michael O'Connell		25:35	3-5	0-2	0-0	2	1	3	0	0	6	5	1	1	0	0	1
2	Kam Woods		03:33	0-0	0-0	0-0	0	0	0	0	0	0	0	0	0	0	0	-3
10	Breon Pass		01:50	1-1	1-1	0-0	0	0	0	0	0	3	0	0	0	0	0	1
Tear	n					•	0	4	4			0		1				
Tota	ls			26-60	6-18	20-24	13	19	32	22	16	78	15	18	14	4	1	-6

6-18	20-24	13	19	32	22	16	78	15	18	14	4	1	-6
								Т	echn	ical	Foul	s::N	IONE
Points	from		VT	S	Т	Pe	rio	d by I	Perio	d S	corin	q	
Turno	vers		22	2	5		П	1st	2nd	t	TOT	٦	
Paint			32	3	2	v	_	33	51		84	1	
Secon	d Char	nce	5	1	8	ľ	'	33	51		84		
Fast E	reaks		18	2	0	S		32	46	Т	78	7	
Rench	_		20	1	7	9	١	32	46		78		

GAME 19: BOSTON COLLEGE

VAT UVA

4 (1st 18:34) 13 (2nd 16:25)

Best Scoring Run 8(2nd 13:34) 9(2nd 16:25)



Biggest lead

Lead Changes Times Tied

Official Basketball Box Score - Final
Boston College at Virginia Tech

Shooting By Pe st FG% 17-28 3PT% 6-12 FT% 4-4 and FG% 9-25 3PT% 2-10 FT% 12-12 iM FG% 26-53 3PT% 8-22 FT% 16-16

60.7% 50.0% 100% 36.0% 20.0% 100% 49.1% 36.4% 100.0%

	ii oonege 71			ora. II																	
				FG	3P	FT	Re	bou	nds	Fo	uls	TP	AS	то.	от	Blo	cks	+/-	Shoot	ing By Pe	riod
NO.	Name	- 10	Min	M-A	M-A	M-A	OR	DR	TOT	PF	FD	11-	AS	10	31	BS	BA	+/-	1st FG%	14-31	45.2%
10	Prince Aligbe	F 2	22:40	4-4	1-1	0-0	0	2	2	0	0	9	2	0	0	0	0	-7	3PT%	3-9	33.3%
12	Quinten Post	F 2	27:19	7-10	1-2	0-1	1	6	7	3	2	15	0	4	3	2	1	3	FT%	2-3	66.7%
21	Devin McGlockton	F 3	34:56	9-13	1-1	0-1	5	5	10	3	3	19	0	2	1	0	0	0	2 nd FG%	16-29	55.2%
00	Chas Kelley III	G 2	22:19	0-1	0-1	2-2	0	1	1	0	1	2	2	3	0	0	0	-4	3PT%	3-9	33.3%
3	Jaeden Zackery	G 3	36:01	3-8	0-1	0-0	2	2	4	3	3	6	7	3	1	0	1	-1	FT%	3-6	50%
15	Claudell Harris Jr.	2	25:29	5-16	3-9	1-2	0	4	4	1	2	14	2	2	1	0	2	-5	GM FG%	30-60	50.0%
45	Mason Madsen	1	3:05	0-2	0-1	0-0	0	1	1	0	0	0	0	0	0	0	0	-6	3PT%	6-18	33.3%
2	Armani Mighty	1	0:21	2-3	0-0	2-3	2	0	2	2	2	6	1	1	1	0	0	-3	FT%	5-9	55.6%
13	Donald Hand Jr.	0	7:50	0-3	0-2	0-0	0	1	1	1	1	0	0	0	0	0	0	-2	Dead	Ball Rebo	unds: 3,
Tear	n					•	3	0	3			0		0							
Tota	ls			30-60	6-18	5-9	13	22	35	13	14	71	14	15	7	2	4	-5			
													Т	echr	nical	Fou	ls::N	ONE			

				FG	3P	FT	Re	hou	nds	Fο	uls					Blo	rke	
NO.	Name		Min	M-A	M-A	M-A		DR	TOT			TP	AS	то	ST	BS	BA	+/
31	Robbie Beran	F	34:28	3-5	1-2	2-2	1	1	2	3	1	9	2	1	1	0	0	3
15	Lynn Kidd	С	24:59	4-9	0-0	2-2	0	5	5	2	2	10	0	1	2	1	0	1
0	Hunter Cattoor	G	35:32	4-6	3-5	6-6	0	3	3	1	5	17	3	2	3	1	0	1
2	MJ Collins	G	33:10	5-12	1-6	0-0	0	1	1	0	1	11	3	1	1	0	0	6
3	Sean Pedulla	G	36:48	5-13	2-7	4-4	0	6	6	5	3	16	4	6	1	1	1	4
34	Mylyjael Poteat		14:55	3-4	0-0	2-2	3	1	4	2	1	8	1	0	0	1	0	4
23	Tyler Nickel		20:08	2-4	1-2	0-0	0	0	0	1	0	5	3	0	0	0	1	6
Tean	n						1	0	1			0		0				
Tota	ls			26-53	8-22	16-16	5	17	22	14	13	76	16	11	8	4	2	5
													Te	chn	ical	Foul	s::N	n

	Eagles	Hokies	P
Biggest lead	3 (1 st 17:30)	13 (1st 3:25)	T
Best Scoring Run	5(1st 17:30)	8(1st 3:25)	Р
Lead Changes	- 2	2	S
Times Tied		3	Fa
Time with Lead	01:53	35:37	В

Points from	Eagles	Hokies	Period by	/ Per	iod S	coring
urnovers	10	19		1st	2nd	TOT
Paint	44	28		33	38	74
Second Chance	11	4	Eagles	33	38	71
ast Breaks	4	6	Hokies	44	32	76
Bench	20	13	nokies	44	32	10

GAME 20: GEORGIA TECH

14 (2nd 2:21) 6 (1st 17:23)

Best Scoring Run 8(1st 15:04) 8(2nd 1:37)

19:46



Biggest lead

Lead Changes

Biggest lead

Lead Changes Times Tied
Time with Lead

Official Basketball Box Score - Final Georgia Tech at Virginia Tech

Shooting By Period

1st FG% 17-33 51.5%
3PT% 5-14 35.7%
FT% 5-5 100%
2nd FG% 15-25 60.0%
3PT% 7-13 53.8%
FT% 10-12 83.3%
GM FG% 32-58 55.2%
3PT% 12-7 44.4%
FF% 15-17 88.2%
Deat Blackbourter 1

seorg	gia Tech - 67		He	cord: 9-			-			-		_	_			ъ.	_	_			
				FG	3P	FT			nds			TP	AS	то	ST		cks	+/-		ng By Pe	
NO.	Name		Min	M-A	M-A	M-A	OR	DR	TOT	PF	FD		~5	.0	٥.	BS	BA	T/-	1st FG%	10-34	29.4%
11	Baye Ndongo	F	28:39	7-13	0-0	2-5	5	4	9	2	4	16	0	1	0	2	0	-13	3PT%	5-13	38.5%
23	Ibrahima Sacko	F	06:38	0-0	0-0	0-0	0	0	0	0	0	0	0	0	0	0	0	-10	FT%	3-5	60%
2	Naithan George	G	32:13	3-10	1-2	0-0	2	0	2	1	1	7	8	1	0	0	0	-10	2 nd FG%	15-32	46.9%
13	Miles Kelly	G	26:10	4-9	1-3	2-2	0	3	3	2	4	11	1	0	1	1	0	-13	3PT%	3-9	33.3%
14	Kowacie Reeves Jr.	G	25:13	2-10	2-6	0-0	0	0	0	0	1	6	1	1	0	0	1	-25	FT%	6-9	66.7%
1	Kyle Sturdivant		17:48	3-10	1-4	2-2	1	2	3	2	1	9	3	1	1	0	0	-13	GM FG%	25-66	37.9%
3	Dallan "Deebo" Coleman		10:52	1-4	1-3	0-0	0	4	4	2	1	3	0	0	0	0	1	-3	3PT%	8-22	36.4%
5	Tafara Gapare		11:05	0-2	0-1	0-0	0	0	0	0	1	0	0	0	0	0	0	-14	FT%	9-14	64.3%
12	Tyzhaun Claude		23:33	3-3	0-0	2-3	3	0	3	4	3	8	0	1	0	2	0	-7	Dead	Ball Rebo	unds: 3,
24	Amaree Abram		06:46	0-1	0-0	1-2	0	0	0	0	1	1	0	0	0	0	0	-14			
4	Carter Murphy		11:03	2-4	2-3	0-0	0	1	1	3	0	6	1	0	0	0	1	2			
Tear	n						2	4	6			0		0							
Tota	ls			25-66	8-22	9-14	13	18	31	16	17	67	14	5	2	5	3	-24			
												Tech	nica	l Fo	uls:(Claud	de 2 ⁿ	d1:32			

												CIII	iicai	· ou	13.0	iauu		1.02
Virgi	nia Tech - 91		Re	cord: 13	3-7 (5-4)													
				FG	3P	FT	Re	bοι	ınds	Fo	uls	70	AS	τ0	СТ	Blo	cks	+/-
NO.	Name		Min	M-A	M-A	M-A	OR	DR	TOT	PF	FD	IP	AS	10	31	BS	BA	+/-
31	Robbie Beran	F	26:27	4-7	1-3	5-6	1	8	9	3	3	14	2	1	0	0	0	20
15	Lynn Kidd	С	15:32	7-9	0-0	4-4	3	1	4	4	3	18	1	1	0	0	1	4
0	Hunter Cattoor	G	38:07	4-7	3-6	0-1	0	4	4	3	3	11	5	1	1	0	0	21
2	MJ Collins	G	33:39	3-9	1-4	0-0	0	3	3	1	0	7	4	2	1	0	1	20
3	Sean Pedulla	G	35:25	3-8	3-6	0-0	0	2	2	1	3	9	5	1	0	0	0	18
34	Mylyjael Poteat		23:17	6-9	0-0	6-6	1	5	6	2	3	18	1	1	0	2	3	15
23	Tyler Nickel		22:07	4-7	3-6	0-0	1	2	3	2	0	11	3	0	0	1	0	6
10	Brandon Rechsteiner		01:32	0-1	0-1	0-0	0	0	0	0	0	0	0	0	0	0	0	3
13	Jaydon Young		01:32	0-0	0-0	0-0	0	1	1	1	0	0	1	0	0	0	0	3
5	Patrick Wessler		01:11	0-0	0-0	0-0	0	0	0	0	0	0	0	0	0	0	0	5
11	John Camden		01:11	1-1	1-1	0-0	0	1	1	0	0	3	1	0	0	0	0	5
Tear	n		•	•	•	•	2	2	4			0		0				
Tota	ls			32-58	12-27	15-17	8	29	37	17	15	91	23	7	2	3	5	24

GT Hokies 3 (1st 17:36) 24 (2nd 0:27)

36:42 Bench

Best Scoring Run 7(2nd 10:58) 11(2nd 4:34)

Time with Lead 00:44

	1-1	0-0	0	1	1	0	0	3	1	0	0	0	0	5
			2	2	4			0		0				
	12-27	15-17	8	29	37	17	15	91	23	7	2	3	5	24
									Τe	chn	ical F	oul	s::N	ONE
ı			_		1									
l	Points	from		GT	Hol	cles	P	erio	d by	Per	iod S	1006	ing	
l	Turnov	/ers		10	4	1	ΙF			1st	2nd	T	TC	
I	Paint		П	30	3	6	۱ħ					١,		
I	Secon	d Chanc	ce	14	9	9		GT	1	28	39	1 6	37	
I	Fast B	reaks		4	()	Г	Hoki		44	47		91	
	Bench			27	3	2	Ľ	HUKI	ยร	44	+	Ľ	71	

42

GAME 21: DUKE



Official Basketball Box Score - Final **Duke at Virginia Tech** 01/29/24 Cassel Colseum, Blacksburg, Va. 2023-24 Men's Basketball

51.7% 55.6% 0% 59.3% 50.0% 60% 55.4% 60.0%

Shooting By Period

Shooting By Pe st FG% 15-29 3PT% 5-9 FT% 0-0 nd FG% 16-27 3PT% 4-8 FT% 6-10 M FG% 31-56 3PT% 9-17 FT% 6-10

Duke	- 77		Red	cord: 16	-4 (7-2))												
				FG	3P	FT	Re	bou	ınds	Fo	uls	TP	40	то	ст	Blo	cks	+/-
NO.	Name		Min	M-A	M-A	M-A	OR	DR	TOT	PF	FD	11	АЗ	10	31	BS	BA	+/-
25	Mark Mitchell	F	31:07	4-6	0-0	0-0	2	6	8	2	1	8	1	6	0	2	1	7
30	Kyle Filipowski	С	30:38	6-9	0-1	2-5	1	7	8	4	4	14	2	3	1	0	0	3
0	Jared McCain	G	38:28	3-10	1-6	2-2	1	9	10	2	1	9	3	0	0	0	1	7
1	Caleb Foster	G	14:50	3-6	2-2	0-0	0	0	0	2	1	8	2	1	0	0	0	3
5	Tyrese Proctor	G	37:37	5-8	2-3	0-0	0	3	3	1	0	12	5	2	0	0	0	8
3	Jeremy Roach		29:05	5-11	4-5	2-2	0	0	0	3	1	16	4	2	0	0	1	12
15	Ryan Young		14:30	5-6	0-0	0-1	3	2	5	4	2	10	2	0	0	1	0	9
13	Sean Stewart		03:45	0-0	0-0	0-0	1	0	1	0	0	0	0	0	0	0	0	1
Tear	n						2	1	3			0		0				
Tota	ls			31-56	9-17	6-10	10	28	38	18	10	77	19	14	1	3	3	10
													Te	echn	ical	Foul	s::N	ONE

Virgi	nia Tech - 67	Re	cord: 13	8-8 (5-5)																
			FG	3P	FT	Re	bou	ınds	Fo	uls	TD	AS	то.	от.	Blo	cks	.,		Shootii	ng By Pe	riod
NO.	Name	Min	M-A	M-A	M-A	OR	DR	TOT	PF	FD	IP	AS	10	31	BS	BA	+/-	15	t FG%	11-26	42.3
31	Robbie Beran F	31:34	3-7	1-5	0-0	0	2	2	3	1	7	3	0	1	1	1	-8		3PT%	3-11	27.3
15	Lynn Kidd C	22:50	5-9	0-0	2-2	0	4	4	2	2	12	1	0	0	1	0	1		FT%	4-4	100
0	Hunter Cattoor G	39:28	5-8	2-4	3-3	0	0	0	1	4	15	0	0	1	0	0	-11	21	nd FG%	15-32	46.9
2	MJ Collins G	33:57	7-13	3-6	0-0	0	2	2	0	1	17	3	1	0	1	0	-3		3PT%	3-11	27.3
3	Sean Pedulla G	38:28	4-15	0-6	4-5	0	3	3	2	7	12	6	1	1	0	0	-10		FT%	5-8	62.5
23	Tyler Nickel	16:33	0-1	0-1	0-0	0	2	2	0	0	0	1	0	1	0	0	-8	G	M FG%	26-58	44.8
34	Mylyjael Poteat	17:10	2-5	0-0	0-2	3	3	6	2	3	4	1	2	0	0	2	-11		3PT%	6-22	27.3
Tea	n		-			1	0	-1			0		0		•				FT%	9-12	75.0

Totals		2	26-58	6-22	9-12	4	16	20	10	18	67	15	4	4 3	3	-10
												To	echni	cal Fo	uls::N	ONE
	Devils	Hokies	s	Points	from		De	vile l	Hokie		D		D-	-:	coring	ſ
Biggest lead	14 (2 nd 1:21)	5 (1 st 15:	4-ml H	Turno			-	7	11	Ĭ	Per	10a t	1st	2nd	TOT	ŀ
Best Scoring Run	12(1st 9:42)	8(1st 0:5	i8)	Paint			4	2	36	1	H	_				
Lead Changes	1	I		Secon	d Cha	nce	- 1	5	8	٦	De	evils	35	42	77	
Times Tied	()		Fast B	reaks		,	5	2		ш,	kies	29	38	67	
Time with Lead	32:58	06:05		Bench			2	6	4	╝	no	ries	29	36	5	

GAME 22: MIAMI



Official Basketball Box Score - Final Virginia Tech at Miami (FL) 2203/24 Watsco Center, Coral Gables, Fla. 2023-24 Men's Basketball

Game Time: 12:00 PM Game Duration: 2:04 Attendance: 7,234

Officials: Raymie Styons, A.J. Desai, Sean Hull

/irgir	nia Tech - 74		Re	cord: 13	-9 (5-6)													
				FG	3P	FT	Re	bou	nds	Fo	uls	ΤP	40	то	ет	Blo	cks	
NO.	Name		Min	M-A	M-A	M-A	OR	DR	TOT	PF	FD	11-	AS	10	31	BS	BA	+/
31	Robbie Beran	F	29:33	4-5	1-2	1-2	2	1	3	2	2	10	3	0	0	1	0	4
15	Lynn Kidd	С	23:36	3-5	0-0	0-0	1	10	11	3	0	6	1	2	1	1	1	1
0	Hunter Cattoor	G	37:21	6-13	5-11	2-3	1	0	1	4	5	19	3	0	0	0	0	-7
2	MJ Collins	G	33:24	0-5	0-3	0-0	0	3	3	1	0	0	3	0	1	0	0	
3	Sean Pedulla	G	35:41	8-18	3-10	2-6	2	3	5	4	4	21	5	7	1	0	0	-1
34	Mylyjael Poteat		15:09	3-4	0-0	2-3	0	1	1	4	2	8	0	1	2	0	1	-
23	Tyler Nickel		23:16	4-8	2-4	0-0	1	1	2	4	1	10	0	1	2	0	1	-1
13	Jaydon Young		01:58	0-0	0-0	0-0	0	0	0	0	0	0	0	0	0	0	0	-
Tean	n				•		0	2	2			0		0				
Tota	ls			28-58	11-30	7-14	7	21	28	22	14	74	15	11	7	2	3	-5
							•			•			Te	chn	ical	Foul	s::N	AC

3	+/-		Shooti	24 50.% 14-28 50.0% 5-16 37.5% 5-10 50% 28-58 48.3% 11-30 36.7% 11-30 36.7% 11-30 36.7% 11-30 36.7%	
ı	+/-	1 st	FG%	14-30	46.7%
	-8		3PT%	5-14	35.7%
	1		FT%	2-4	50%
	-7	2 nd	FG%	14-28	50.0%
	-4		3PT%	6-16	37.5%
	-6		FT%	5-10	50%
	-7	GM	FG%	28-58	48.3%
	-6		3PT%	11-30	36.7%
	-3		FT%	7-14	E0 09/
-	-8				
V			Dead	Ball Rebo	ounds: 3, (
V(-8 ONE		Dead Shooti	Ball Rebo	ounds: 3, (
V(-8 ONE +/-		Dead	Ball Rebo	eriod 34.6%
V(-8 ONE +/-		Shooti FG% 3PT%	ng By Pe 9-26 3-7	eriod 34.6% 42.9%
V(-8 ONE +/- 17 3	1 st	Shooti FG% 3PT% FT%	ng By Pe 9-26 3-7 5-6	eriod 34.6% 42.9% 83.3%
V(+/- 17 3 13	1 st	Shooti FG% 3PT% FT%	ng By Pe 9-26 3-7 5-6	eriod 34.6% 42.9% 83.3%
V(+/- 17 3 13	1 st	Shooti FG% 3PT% FT%	ng By Pe 9-26 3-7 5-6 15-27	eriod 34.6% 42.9% 83.3% 55.6%
V(+/- 17 3 13 10 -2	1 st	Shooti FG% 3PT% FT% FG% 3PT%	ng By Pe 9-26 3-7 5-6 15-27 4-9	ariod 34.6% 42.9% 83.3% 55.6%
V(+/- 17 3 13 10 -2 8	1 st 2 nd	Shooti FG% 3PT% FT% FG% 3PT% FT%	ng By Pe 9-26 3-7 5-6 15-27 4-9 22-23	ariod 34.6% 42.9% 83.3% 55.6% 44.4% 95.7%
V(+/- 17 3 13 10 -2 8 2	1 st 2 nd	Shooti FG% 3PT% FT% FG% 3PT% FT%	9-26 3-7 5-6 15-27 4-9 22-23 24-53	eriod 34.6% 42.9% 83.3% 55.6% 44.4% 95.7% 45.3%
V(+/- 17 3 13 10 -2 8	1 st 2 nd	Shooti FG% 3PT% FT% 3PT% FT% FG% 3PT%	9-26 3-7 5-6 15-27 4-9 22-23 24-53 7-16	eriod 34.6% 42.9% 83.3% 55.6% 44.4% 95.7% 45.3% 43.8%

Miam	i (FL) - 82		Re	cord: 15	-7 (6-5)												
				FG	3P	FT	Re	bou	nds	Fo	uls	ΤP	40	то	ет	Blo	cks	+/-
NO.	Name		Min	M-A	M-A	M-A	OR	DR	TOT	PF	FD		73		٥.	BS	BA	T/-
15	Norchad Omier	F	26:17	5-7	0-0	6-6	0	7	7	5	4	16	1	3	1	1	0	17
0	Matthew Cleveland	G	32:44	4-9	1-2	6-6	5	8	13	3	4	15	0	3	0	0	0	3
5	Wooga Poplar	G	34:05	1-5	1-2	4-4	1	3	4	1	2	7	2	0	1	0	0	13
7	Kyshawn George	G	34:03	5-8	2-2	4-5	2	3	5	1	3	16	2	2	4	1	1	10
24	Nijel Pack	G	35:08	4-15	1-5	5-6	0	1	1	1	5	14	2	2	1	0	1	-2
4	Bensley Joseph		21:31	5-7	2-4	2-2	1	1	2	2	2	14	1	0	0	1	0	8
10	Paul Djobet		03:44	0-2	0-1	0-0	0	0	0	0	1	0	0	0	0	0	0	2
1	Michael Nwoko		05:10	0-0	0-0	0-0	0	0	0	1	1	0	0	0	0	0	0	-2
23	AJ Casey		07:18	0-0	0-0	0-0	0	1	1	0	0	0	0	1	0	0	0	-9
Tear	n			•			1	2	3			0		0				
Tota	ils			24-53	7-16	27-29	10	26	36	14	22	82	8	11	7	3	2	8
													Te	chn	ical	Foul	s::N	ONE

								ecnni	cai rouis
	VaT	MIA	Points from	VaT	MIA				
Biggest lead	10 (1st 0:37)	9 (2 nd 0:49)	Turnovers	13	14	Period	1st	2nd	Scoring TOT
Best Scoring Run	11(1st 0:37)	9(2 nd 6:47)		32	26	-			
Lead Changes	8	3	Second Chance	10	16	VaT	35	39	74
Times Tied		5	Fast Breaks	3	9	MIA	26	56	82
Time with Lead	21:09	16:17	Bench	18	14	IVIIA	20	30	02

GAME 23: NOTRE DAME



Official Basketball Box Score - Final Virginia Tech at Notre Dame

Shooting By Pe st FG% 14-31 3PT% 3-12 FT% 4-4 and FG% 13-24 3PT% 4-8 FT% 9-13 iM FG% 27-55 3PT% 7-20 FT% 13-17 Dead Ball Rebo

45.2% 25.0% 100% 54.2% 50.0% 69.2% 49.1% 35.0% 76.5%

riigi	nia Tech - 66		ne	cord: 13			_			-						ъ.				01	n . n .	
				FG	3P	FT	He	pou	nds	Fo	uls	TP	AS	TΩ	ST	BIC	cks	+/-		Snooti	ng By Pe	erioa
NO.	Name		Min	M-A	M-A	M-A	OR	DR	TOT	PF	FD		~~		٠.	BS	BA	•,	1 st	FG%	15-26	57.7%
31	Robbie Beran	F	32:21	3-6	1-2	1-2	1	12	13	4	3	8	1	1	0	0	0	7		3PT%	6-11	54.5%
15	Lynn Kidd	C	15:32	1-3	0-0	0-0	1	0	-1	3	1	2	0	0	0	0	0	-6		FT%	3-5	60%
0	Hunter Cattoor	G	35:07	7-16	4-11	0-0	0	2	2	1	2	18	2	1	1	0	0	-7	2 ^{no}	FG%	10-31	32.3%
2	MJ Collins	G	35:34	1-6	0-4	0-0	1	2	3	2	1	2	5	1	0	0	0	-13		3PT%	2-13	15.4%
3	Sean Pedulla	G	33:47	4-12	1-2	4-5	0	2	2	2	4	13	3	6	2	0	0	-3		FT%	5-6	83.3%
34	Mylyjael Poteat		18:32	6-8	0-0	2-3	3	2	5	2	2	14	1	2	0	0	0	-8	GN	IFG%	25-57	43.9%
23	Tyler Nickel		20:46	3-5	2-4	1-1	0	1	1	2	1	9	1	0	0	0	0	-4		3PT%	8-24	33.3%
13	Jaydon Young		02:08	0-0	0-0	0-0	0	0	0	0	0	0	0	0	0	0	0	-1		FT%	8-11	72.7%
10	Brandon Rechsteiner		06:13	0-1	0-1	0-0	0	0	0	0	0	0	0	0	0	0	0	-5		Dead	Ball Rebo	unds: 2, 0
Tear	n						1	0	1			0		0								
Tota	ls			25-57	8-24	8-11	7	21	28	16	14	66	13	11	3	0	0	-8				
													Т	echr	ical	Fou	ls::N	ONE				

				FG	3P	FT	Re	hou	nds	Fο	uls					Blo	rke	
NO.	Name		Min	M-A	M-A	M-A	OR		тот		FD	TP	AS	то	ST	BS	BA	+/
0	Carey Booth	F	24:26	3-5	0-2	2-2	0	2	2	0	1	8	1	0	0	0	0	14
13	Tae Davis	F	25:04	1-4	0-0	1-2	1	2	3	3	1	3	1	1	1	0	0	-6
14	Kebba Njie	F	25:19	4-7	0-0	3-3	3	3	6	3	5	11	1	2	0	0	0	9
3	Markus Burton	G	35:17	6-18	0-5	4-4	0	4	4	3	5	16	8	1	6	0	0	3
11	Braeden Shrewsberry	G	32:33	4-7	4-6	0-0	0	5	5	0	0	12	0	1	1	0	0	2
1	Julian Roper II		18:37	3-4	1-2	0-2	1	4	5	1	2	7	1	1	0	0	0	3
25	Matt Zona		10:11	2-3	1-2	0-0	2	0	2	2	0	5	0	0	0	0	0	7
20	J.R. Konieczny		11:15	2-5	0-2	0-0	0	1	1	0	0	4	0	0	0	0	0	-
2	Logan Imes		17:18	2-2	1-1	3-4	0	3	3	2	2	8	2	1	0	0	0	9
Tear	n						1	2	3			0		1				
Tota	ls			27-55	7-20	13-17	8	26	34	14	16	74	14	8	8	0	0	٤

							To	echnic	al Fouls:	::NC
	VT	ND	Points from	VT	ND	Perio	nd by F	Period	Scoring	1
Biggest lead	9 (1 st 1:58)	11 (2 nd 2:16)	Turnovers	5	12		1st	2nd	TOT	i
Best Scoring Run	11(1 st 1:58)	14(2 nd 17:33)	Paint	32	32	T	_			ł
Lead Changes		5	Second Chance	10	7	VT	39	27	66	
Times Tied		6	Fast Breaks	8	11	ND	35	39	74	1
Time with Lead	13:34	20:54	Bench	23	24	ND	35	39	/4	

GAME 24: FLORIDA STATE



Official Basketball Box Score - Final Florida State at Virginia Tech

lorio	da State - 75		Re	cord: 13	-11 (7-	6)															
				FG	3P	FT	Re	bou	nds	Fo	uls	7	AS	τ0	СТ	Blo	cks	+/-	Shooti	ng By Pe	riod
NO.	Name		Min	M-A	M-A	M-A	OR	DR	тот	PF	FD	IP	AS	10	51	BS	BA	+/-	1st FG%	14-23	60.99
2	Jamir Watkins	F	30:02	7-9	3-3	9-11	2	4	6	4	7	26	4	3	2	3	0	-3	3PT%	4-8	50.09
5	De'Ante Green	F	08:15	1-2	0-0	0-0	0	2	2	1	0	2	0	1	0	1	0	1	FT%	7-11	63.69
11	Baba Miller	F	30:09	3-6	1-3	2-5	2	1	3	4	3	9	1	1	0	0	0	-6	2 nd FG%	10-22	45.59
1	Jalen Warley	G	21:39	0-3	0-0	2-4	0	1	1	4	3	2	2	0	3	0	1	-4	3PT%	4-10	40.09
22	Darin Green Jr.	G	26:26	4-8	3-6	3-3	0	2	2	4	2	14	1	1	1	0	0	-1	FT%	12-18	66.7
3	Cameron Corhen		23:12	4-5	0-0	0-1	1	1	2	2	2	8	1	2	1	0	0	-8	GM FG%	24-45	53.39
10	Taylor Bol Bowen		09:51	1-2	0-1	0-0	1	1	2	0	0	2	0	0	0	0	0	-2	3PT%	8-18	44.49
23	Primo Spears		19:49	2-6	1-4	1-2	0	2	2	5	2	6	2	3	2	0	0	-5	FT%	19-29	65.59
20	Josh Nickelberry		06:50	0-1	0-1	2-2	0	0	0	0	1	2	0	0	1	0	0	-5	Dead	Ball Rebo	unds: 3.
0	Chandler Jackson		15:14	1-2	0-0	0-0	0	1	1	1	0	2	2	0	0	0	0	-6			
33	Jaylan Gainey		08:33	1-1	0-0	0-1	0	1	1	1	1	2	0	1	0	0	0	-1			
Tear	m						0	1	1			0		1							
Tota	ıls			24-45	8-18	19-29	6	17	23	26	21	75	13	13	10	4	1	-8			

				FG	3P	FT	Re	bou	nds	Fo	uls		AS		~=	Blo	cks	Ε.
NO.	Name		Min	M-A	M-A	M-A	OR	DR	тот	PF	FD	TP	AS	10	SI	BS	BA	+/
31	Robbie Beran	F	13:53	1-4	0-2	0-0	1	3	4	4	1	2	0	0	0	1	1	1
15	Lynn Kidd	С	28:40	4-9	0-0	4-6	6	9	15	0	6	12	1	1	0	0	1	4
0	Hunter Cattoor	G	38:36	6-12	4-6	4-4	1	3	4	1	5	20	3	0	0	0	2	2
2	MJ Collins	G	25:16	1-5	1-3	4-4	0	2	2	4	2	7	2	3	2	0	0	1
3	Sean Pedulla	G	29:30	2-9	1-3	14-16	2	2	4	4	11	19	4	4	1	0	0	1
34	Mylyjael Poteat		10:27	0-1	0-0	0-0	0	0	0	0	0	0	0	0	1	0	0	5
23	Tyler Nickel		29:12	6-9	3-4	0-0	1	2	3	2	0	15	0	1	2	0	0	8
13	Jaydon Young		11:43	1-2	1-2	0-0	0	1	1	1	0	3	0	0	0	0	0	2
10	Brandon Rechsteiner		08:47	1-2	1-2	0-0	0	0	0	3	0	3	2	1	0	0	0	
11	John Camden		03:56	0-1	0-1	2-2	0	0	0	2	1	2	0	1	0	0	0	-3
Tear	n						2	0	2			0		0				
Tota	ls			22-54	11-23	28-32	13	22	35	21	26	83	12	11	6	1	4	8

	Noles	Hokies	I=								
Biggest lead	4 (401 47 04)	44 (ond 4 44)	Points from Noles Hokies Period by Per						eriod Scoring		
	,	11 (2 nd 1:11)	Turnovers	7	23		1st	2nd	TOT		
Best Scoring Run	6(1st 17:24)	8(2 nd 16:29)	Paint	30	16						
Lead Changes		6	Second Chance	6	10	Noles	39	36	75		
Times Tied		7	Fast Breaks	3	7	Hokies	39	44	83		
Time with Lead	06:26	29:35	Bench	22	23	nokies	39	44	83		
	•										

GAME 25: NORTH CAROLINA



Official Basketball Box Score - Final
Virginia Tech at North Carolina
02/17/24 Dean Smith Center, Chapel Hill

41.2% 42.9% 71.4% 42.4% 8.3% 100%

47.4% 25.0% 84.6%

84.6% 56.7% 44.4% 80% 51.5% 33.3% 82.6%

Shooting By Period

Shooting By Period

Virgir	iia Tech - 81		Re	cord: 14	-11 (6-	8)												
				FG 3P FT R			Re	Rebounds		Fouls		тп	AS	то	ст	Blo	cks	+/-
NO.	Name		Min	M-A	M-A	M-A	OR	DR	TOT	PF	FD	11-	AS	10	31	BS	BA	+/-
31	Robbie Beran	F	17:04	0-2	0-1	0-0	0	1	1	4	2	0	1	0	1	0	0	-10
15	Lynn Kidd	С	15:21	5-7	0-0	1-1	1	1	2	4	2	11	0	0	0	0	0	2
0	Hunter Cattoor	G	34:07	3-10	1-6	4-4	0	4	4	2	4	11	3	2	0	0	0	-6
2	MJ Collins	G	39:01	7-15	2-6	2-2	0	3	3	2	1	18	3	1	1	0	1	-13
3	Sean Pedulla	G	28:47	3-13	0-4	4-6	2	4	6	1	4	10	5	1	2	0	2	-5
34	Mylyjael Poteat		21:26	5-8	0-0	5-5	2	6	8	3	3	15	0	1	0	0	1	-6
23	Tyler Nickel		27:40	5-8	4-6	0-0	0	1	1	1	0	14	1	1	1	3	0	-12
13	Jaydon Young		11:21	0-2	0-2	2-2	1	1	2	1	2	2	0	0	0	0	0	-8
5	Patrick Wessler		03:13	0-1	0-0	0-0	1	1	2	1	0	0	0	0	0	0	1	-11
10	Brandon Rechsteiner		02:00	0-1	0-1	0-0	0	0	0	0	0	0	0	0	0	0	0	-6
Tean	n						1	1	2			0		0				
Tota	ls			28-67	7-26	18-20	8	23	31	19	18	81	13	6	5	3	5	-15

0	•)	0		
Techn		F	Laure N. L.	ONE	

North Carolina - 96 Record: 20-6 (12-3)																				
				FG	3P	FT	Re	ebou	ınds	Fo	uls	ΤP	40	то	ст	Blo	cks	+/-	Shoo	oting By Per
NO.	. Name		Min	M-A	M-A	M-A	OR	DR	TOT	PF	FD	11	АЗ	10	31	BS	BA	+/-	1st FG%	18-38
5	Armando Bacot	F	30:24	11-16	0-0	3-3	4	8	12	3	4	25	1	1	1	1	0	13	3PT ⁹	6 3-12
55	Harrison Ingram	F	36:07	4-11	0-4	4-5	5	12	17	1	3	12	2	1	0	0	1	14	FT%	11-13
2	Elliot Cadeau	G	23:04	4-7	0-2	0-0	0	2	2	3	1	8	4	5	0	0	0	19	2 nd FG%	17-30
3	Cormac Ryan	G	31:50	4-11	4-7	4-4	1	1	2	3	2	16	2	0	1	1	0	15	3PT ^e	6 4-9
4	RJ Davis	G	35:35	6-13	3-8	5-6	1	1	2	3	6	20	5	2	0	1	1	5	FT%	8-10
7	Seth Trimble		21:16	1-2	0-0	2-2	0	1	1	2	1	4	4	0	0	0	1	12	GM FG%	35-68
24	Jae'Lyn Withers		08:44	2-4	0-0	0-1	1	1	2	1	1	4	0	0	2	1	0	-1	3PT	6 7-21
13	Jalen Washington		09:36	3-4	0-0	1-2	1	1	2	2	1	7	0	0	0	1	0	2	FT%	19-23
8	Paxson Wojcik		03:24	0-0	0-0	0-0	0	0	0	0	0	0	0	0	0	0	0	-4	Dea	ad Ball Rebou
Tear	m						1	2	3			0		0						
Tota	als			35-68	7-21	19-23	14	29	43	18	19	96	18	9	4	5	3	15		
										•			Te	chn	ical	Foul	s::N	ONE		

	VT	UNC	Points f
Biggest lead	5 (1st 18:25)	16 (2 nd 18:26)	Turnov
Best Scoring Run	6(1 st 6:17)	11(2 nd 18:26)	Paint
Lead Changes		1	Second
Times Tied		1	Fast Br
Time with Lead	02:07	36:25	Bench

ints from	VT	UNC	Period by Period Scoring									
rnovers	20	13			1st	2nd	TOT					
int	36	54	VT		39	42	81					
cond Chance	9	17	V 1		39	42	61					
st Breaks	2	8		_	50	46	96					
nch	31	15	UN	UNC	50	46	96					

GAME 26: VIRGINIA



Official Basketball Box Score - Final Virginia at Virginia Tech 2/19/24 Cassell Coliseum, Blacksburg, Va. 2023-24 Men's Basketball

\$\text{Shooting By Pe}\$

\$\frac{1}{2} \text{FG\%} 8-25

\$\text{3PT\%} 0-5

\$\text{FT\%} 0-1

\$\text{pnd FG\%} 9-27

\$\text{3PT\%} 2-7

\$\text{3PT\%} 5-6

\$\text{GM FG\%} 17-52

\$\text{3PT\%} 2-12

\$\text{FT\%} 5-7

/irgir	nia - 41		Rec	ord: 20-	7 (11-8	5)												
				FG	3P	FT	Re	bou	nds	Fo	uls	ΤP	40	то	от.	Blo	cks	+/
NO.	Name		Min	M-A	M-A	M-A	OR	DR	TOT	PF	FD	IP	AS	10	31	BS	BA	+/-
22	Jordan Minor	F	13:47	1-4	0-0	3-5	1	0	1	2	3	5	0	1	0	0	2	-8
2	Reece Beekman	G	30:15	3-10	1-3	0-0	0	3	3	2	1	7	2	3	0	0	1	-30
4	Andrew Rohde	G	15:56	0-2	0-2	0-0	0	1	1	1	0	0	1	2	0	0	0	-18
11	Isaac McKneely	G	29:08	4-8	1-4	2-2	0	2	2	2	1	11	1	0	0	0	0	-25
13	Ryan Dunn	G	21:54	1-2	0-0	0-0	1	4	5	3	0	2	0	1	0	1	0	-18
0	Blake Buchanan		17:19	0-5	0-0	0-0	1	4	5	3	0	0	0	0	0	2	0	-19
1	Dante Harris		24:04	3-8	0-2	0-0	0	3	3	0	1	6	2	1	2	0	0	-16
10	Taine Murray		13:05	1-3	0-0	0-0	1	0	1	0	0	2	0	0	0	0	1	-9
34	Jacob Groves		17:14	1-1	0-0	0-0	1	3	4	1	0	2	0	1	1	0	0	-16
35	Leon Bond III		09:46	1-4	0-0	0-0	1	1	2	2	0	2	0	1	0	0	0	-7
12	Elijah Gertrude		07:32	2-5	0-1	0-0	0	0	0	0	0	4	1	0	1	0	1	-4
Tean	n						1	0	1			0		2				
Tota	ls			17-52	2-12	5-7	7	21	28	16	6	41	7	12	4	3	5	-34

l	12	4	3	5	Ŷ
	-				_

Virginia Tech - 75 Record: 15-11 (7-8)																	
			FG	3P	FT	Re	ebou	nds	Fo	uls	ΤP	AS	то	ет	Blo	cks	+/-
NO.	Name	Min	M-A	M-A	M-A	OR	DR	TOT	PF	FD	115	АЗ	10	31	BS	BA	+/-
31	Robbie Beran F	28:06	4-4	2-2	3-3	1	3	4	0	1	13	0	1	0	3	0	33
15	Lynn Kidd C	18:25	5-5	0-0	4-4	1	6	7	1	6	14	0	0	1	1	0	24
0	Hunter Cattoor G	24:59	2-6	2-4	0-0	0	2	2	1	0	6	1	0	1	0	0	18
2	MJ Collins G	36:28	2-9	0-3	0-0	1	4	5	1	0	4	5	3	0	0	0	36
3	Sean Pedulla G	28:21	2-8	0-4	4-4	0	5	5	0	5	8	1	0	1	0	2	22
23	Tyler Nickel	26:29	5-9	2-5	1-2	0	4	4	1	1	13	6	1	0	0	0	31
34	Mylyjael Poteat	17:48	5-7	0-0	1-4	1	1	2	1	3	11	2	0	1	0	1	12
13	Jaydon Young	05:25	2-2	2-2	0-0	0	0	0	0	0	6	1	0	0	0	0	4
5	Patrick Wessler	03:47	0-0	0-0	0-0	0	0	0	1	0	0	0	0	0	1	0	-2
10	Brandon Rechsteiner	03:47	0-0	0-0	0-0	0	1	1	0	0	0	1	0	0	0	0	-2
11	John Camden	03:47	0-1	0-1	0-0	0	0	0	0	0	0	0	0	0	0	0	-2
33	Michael Ward	01:19	0-1	0-1	0-0	0	0	0	0	0	0	0	0	0	0	0	-2
55	Conner Venable	01:19	0-1	0-1	0-0	0	0	0	0	0	0	0	0	0	0	0	-2
Tear	n					1	1	2			0		2				
Tota	ls		27-53	8-23	13-17	5	27	32	6	16	75	17	7	4	5	3	34

Shooting by Ferrou										
1st FG%	13-26	50.0%								
3PT%	4-11	36.4%								
FT%	6-9	66.7%								
2 nd FG%	14-27	51.9%								
3PT%	4-12	33.3%								
FT%	7-8	87.5%								
GM FG%	27-53	50.9%								
3PT%	8-23	34.8%								
FT%	13-17	76.5%								
Dood	Pall Paha	undo: 4 C								

Technical Fouls::NONE

41

75

	Cavs	Hokies									
				Cavs	Hokies	Period by Period Scr					
Biggest lead	1 (1 st 12:40)	36 (2 nd 4:02)	Turnovers	4	24		1st	2nd	Ē		
Best Scoring Run	5(2 nd 16:57)	20(1st 1:02)	Paint	26	36	_			H		
Lead Changes		2	Second Chance	3	6	Cavs	16	25			
Times Tied		3	Fast Breaks	4	4	Hokies	36	39	Г		
Time with Lead	00:16	37:42	Bench	16	30	nokies	30	39			

GAME 27: PITT



Official Basketball Box Score - Final Virginia Tech at Pitt

Shooting By Pe
st FG% 12-25
3PT% 5-12
FT% 7-11
nd FG% 17-32
3PT% 4-9
FT% 5-7
MFG% 29-57
3PT% 9-21
FT% 12-18
Dead Ball Rebo

48.0% 41.7% 63.6% 53.1% 44.4% 71.4% 50.9% 42.9% 66.7%

Virgi	nia Tech - 64		Re	cord: 15	-12 (7-	9)															
				FG	3P	FT	Re	bou	nds	Fo	uls	тп	AS	то	ст	Blo	cks	+/-	Shooti	ng By Pe	riod
NO.	Name		Min	M-A	M-A	M-A	OR	DR	TOT	PF	FD	11-	AS	10	31	BS	ВА	+/-	1st FG%	15-30	50.0%
31	Robbie Beran	Т	25:03	2-6	0-2	0-0	1	3	4	4	0	4	0	1	0	0	1	-14	3PT%	1-6	16.7%
15	Lynn Kidd	C	15:35	4-8	0-0	0-0	0	2	2	1	1	8	0	1	0	0	2	-7	FT%	5-7	71.4%
0	Hunter Cattoor	G	25:22	2-6	1-4	2-2	0	1	1	5	5	7	1	1	0	0	0	-5	2 nd FG%	9-29	31.0%
2	MJ Collins	G	35:51	4-10	1-5	0-0	0	2	2	1	1	9	4	0	1	2	0	-11	3PT%	2-14	14.3%
3	Sean Pedulla	G	33:53	7-14	1-4	11-13	0	8	8	3	11	26	7	1	1	0	2	-7	FT%	8-10	80%
34	Mylyjael Poteat		23:52	5-8	0-0	0-2	3	4	7	3	3	10	0	4	0	0	0	-7	GM FG%	24-59	40.7%
23	Tyler Nickel		31:14	0-6	0-4	0-0	0	1	1	1	0	0	1	0	1	0	2	-12	3PT%	3-20	15.0%
13	Jaydon Young		08:55	0-1	0-1	0-0	0	0	0	2	0	0	0	0	0	0	0	-12	FT%	13-17	76.5%
11	John Camden		00:15	0-0	0-0	0-0	0	0	0	0	0	0	0	0	0	0	0	0	Dead	Ball Rebo	unds: 0, 0
Tear	n						2	1	3			0		0							
Tota	ls			24-59	3-20	13-17	6	22	28	20	21	64	13	8	3	2	7	-15			

64	13	8	3	2	7	-15
	T	chn	ical	Foul	e··N	ONE

FG 3P FT Rebounds Fouls Blocks																		
				FG	3P	FT	Re	bou	nds	Fo	uls	ΤP	40	то	ет	Blo	cks	+/-
NO.	Name		Min	M-A	M-A	M-A	OR	DR	TOT	PF	FD	11-	AS	10	31	BS	BA	+/*
2	Blake Hinson	F	40:00	6-15	3-8	7-10	0	3	3	3	6	22	2	2	0	0	1	15
55	Zack Austin	F	29:59	4-8	1-2	0-2	4	10	14	0	2	9	0	1	1	5	0	0
33	Federiko Federiko	С	20:34	1-1	0-0	0-0	3	3	6	3	0	2	2	2	0	0	0	7
7	Carlton Carrington	G	20:12	3-4	1-2	0-0	0	4	4	4	0	7	1	2	0	0	0	20
15	Jaland Lowe	G	36:45	6-13	1-3	5-6	0	4	4	4	6	18	6	2	2	1	1	15
5	Ishmael Leggett		32:10	6-12	1-3	0-0	2	4	6	3	4	13	2	1	1	0	0	11
25	Guillermo Diaz Graham		19:26	3-4	2-3	0-0	0	3	3	4	2	8	0	0	0	1	0	8
24	William Jeffress		00:54	0-0	0-0	0-0	0	0	0	0	0	0	0	0	0	0	0	-1
Tear	n		0	2	2			0		0								
Tota	ls	9-21	12-18	9	33	42	21	20	79	13	10	4	7	2	15			

•									Te	chn	leni	Foul	e N
29-57	9-21	12-18	9	33	42	21	20	79	13	10	4	/	2

							16	Cillica	rouis.
	VT	Pitt	Points from	VT	Pitt	Danie	J L P	:	^i
Biggest lead	2 (1 st 10:36)	20 (2 nd 3:30)		11	10	Perio	1st	2nd	TOT
Best Scoring Run	8(1st 13:33)	18(2 nd 11:51)	Paint	32	32				
Lead Changes		10	Second Chance	6	4	VT	36	28	64
Times Tied		6	Fast Breaks	11	6	Pitt	36	43	79
Time with Lead	02:10	33:20	Bench	10	21	PILL	30	42	79

GAME 28: SYRACUSE



Official Basketball Box Score - Final Virginia Tech at Syracuse 02/27/24 JMA Wireless Dome, Syracuse 2023-24 Men's Basketball

Officials: Teddy Valentine, Tommy Morrissey,

/irgir	nia Tech - 71	Red	ord: 15	-13 (7-1	0)													
			FG	3P	FT	Re	bou	nds	Fo	uls	ΤP	AS	то	ет	Blo	cks	+/-	Shor
NO.	Name	Min	M-A	M-A	M-A	OR	DR	TOT	PF	FD	11	АЗ	10	31	BS	BA	+/-	1 st FG%
31	Robbie Beran F	18:46	3-8	0-1	0-0	2	0	2	1	0	6	3	1	0	0	1	-13	3PT ^c
15	Lynn Kidd C	28:20	8-9	0-0	0-0	3	5	8	1	0	16	1	2	0	0	0	-12	FT%
0	Hunter Cattoor G	38:24	5-10	2-6	0-0	0	1	1	4	3	12	4	0	2	1	1	-9	2 nd FG%
2	MJ Collins G	38:46	2-10	1-5	0-0	0	1	1	0	0	5	1	2	0	0	0	-9	3PT ^c
3	Sean Pedulla G	37:54	7-13	2-4	2-2	0	4	4	2	2	18	4	3	2	0	0	-10	FT%
34	Mylyjael Poteat	11:40	5-6	0-0	1-1	2	4	6	2	2	11	0	1	0	0	1	-1	GM FG%
23	Tyler Nickel	24:34	1-7	1-4	0-0	0	3	3	1	1	3	1	0	0	0	0	-7	3PT ^c
13	Jaydon Young	01:36	0-0	0-0	0-0	0	0	0	0	0	0	0	0	0	0	0	-4	FT%
Tear	n					0	2	2			0		1					Dea
Tota	ls		31-63	6-20	3-3	7	20	27	11	8	71	14	10	4	1	3	-13	

-12	FT%	3-3	100%
-9	2 nd FG%	20-35	57.1%
-9	3PT%	4-12	33.3%
-10	FT%	0-0	0%
-1	GM FG%	31-63	49.2%
-7	3PT%	6-20	30.0%
-4	FT%	3-3	100.0%
	Dead	Ball Reb	ounds: 0, 0
-13			

Technical Fouls::NONE

yrac	use - 84	Re	cord: 19	-10 (10)-8)												
			FG	3P	FT	Re	bou	nds	Fo	uls	ΤP	AS	τ0	ОТ.	Blo	cks	+/-
NO.	Name	Min	M-A	M-A	M-A	OR	DR	TOT	PF	FD	IP	AS	10	31	BS	BA	+/-
1	Maliq Brown F	35:38	6-7	0-0	0-0	2	6	8	2	0	12	2	2	2	0	0	4
4	Chris Bell F	28:24	3-10	1-8	0-0	0	1	1	0	1	7	1	0	0	2	0	-6
2	JJ Starling G	27:52	6-11	1-1	0-0	0	6	6	0	0	13	5	1	1	1	0	8
3	Judah Mintz G	39:33	10-17	1-3	8-8	0	3	3	1	5	29	6	2	3	0	0	15
5	Justin Taylor G	25:08	2-2	0-0	2-2	1	5	6	0	1	6	0	0	0	0	0	14
0	Kyle Cuffe, Jr.	15:54	2-3	1-1	0-0	1	1	2	3	0	5	0	1	1	0	1	8
23	Peter Carey	04:22	0-1	0-0	0-0	0	0	0	1	0	0	0	0	0	0	0	9
24	Quadir Copeland	23:09	5-9	0-0	2-2	1	1	2	1	4	12	4	1	1	0	0	13
Tear	n				1	2	3			0		0					
Γota	ls		34-60	4-13	12-12	6	25	31	8	11	84	18	7	8	3	1	13

1 st	FG%	19-31	61.3%
	3PT%	2-6	33.3%
	FT%	5-5	100%
2 nd	FG%	15-29	51.7%
	3PT%	2-7	28.6%
	FT%	7-7	100%
GM	FG%	34-60	56.7%
	3PT%	4-13	30.8%
L	FT%	12-12	100.0%
	Dead	Ball Reb	ounds: 0, 0

Technical Fouls::NONE

	VAT	SYR	Points from
		21 (2 nd 19:20)	Turnovers
Best Scoring Run	7(1st 13:36)	8(1 st 6:52)	Paint
Lead Changes		3	Second Chance
Times Tied		4	Fast Breaks
Time with Lead	03:17	34:09	Bench

ш								
ł	Points from	VAT	SYR		Period	by Pe	eriod S	coring
ļ	Turnovers	9	18			1st	2nd	TOT
ı	Paint	50	54		VAT	27		71
Ī	Second Chance	9	7	1	VAI	2/	44	/1
Ī	Fast Breaks	4	11	1	SYR	45	39	84
l	Bench	14	17		off	ç	3	04

BOX SCORES

GAME 29: WAKE FOREST

GAME 30: LOUISVILLE



Official Basketball Box Score - Final Wake Forest at Virginia Tech 03/02/24 Cassell Colseum, Blacksburg, Va. 2023-24 Men's Basketball

Wake	Forest - 76		Re	cord: 18	-11 (10-	8)													
				FG	3P	FT	Re	bou	nds	Fo	uls	TP	AS	то	ет	Blo	cks	+/-	ı
NO.	Name		Min	M-A	M-A	M-A	OR	DR	TOT	PF	FD	11-	AS	10	31	BS	BA	+/-	ı
11	Andrew Carr	F	28:44	2-7	1-3	2-2	0	3	3	4	3	7	1	3	0	2	0	-2	ı
4	Efton Reid	С	37:28	6-9	1-1	0-0	2	7	9	1	1	13	2	2	2	2	0	-13	ı
0	Kevin Miller	G	35:03	8-15	2-5	3-4	0	5	5	2	3	21	6	2	1	0	1	-5	ı
2	Cameron Hildreth	G	31:18	4-7	2-5	2-3	0	3	3	1	5	12	4	2	0	0	0	-6	ı
23	Hunter Sallis	G	29:58	5-12	1-4	0-0	2	3	5	3	1	11	2	1	2	0	0	-19	ı
20	Parker Friedrichsen		26:18	4-8	4-7	0-0	1	0	1	1	0	12	1	0	1	0	0	-7	ı
33	Matthew Marsh		02:32	0-0	0-0	0-0	0	0	0	1	0	0	0	1	0	0	0	2	ı
1	Marqus Marion		08:39	0-0	0-0	0-2	0	1	1	1	1	0	0	0	0	0	0	-5	ı
Tear	n					2	0	2			0		0					l	
Tota	ls		29-58	11-25	7-11	7	22	29	14	14	76	16	11	6	4	1	-11	ı	

Shooting By Period | Shooting By Period |
FG%	16-28	57.1%
3PT%	9-14	64.3%
FT%	5-7	71.4%
part Ge%	3-30	43.3%
3PT%	2-11	18.2%
FT%	2-4	50%
3PT%	11-25	44.0%
TF%	7-11	83.6%
Dead Ball Rebounds 2.0		

				FG 3P		FT	Re	Rebounds		Fouls					~=	Blocks		
NO.	Name		Min	M-A	M-A	M-A	OR	DR	TOT	PF	FD	TP	AS	10	SI	BS	ВА	+/-
31	Robbie Beran	F	38:04	3-4	0-1	2-2	1	4	5	3	2	8	1	3	0	0	0	5
15	Lynn Kidd	С	25:57	9-11	0-0	3-4	1	8	9	3	4	21	3	1	0	1	0	17
0	Hunter Cattoor	G	37:28	9-15	5-10	3-4	0	3	3	0	1	26	2	0	1	0	0	13
2	MJ Collins	G	33:44	5-7	1-1	0-1	0	1	1	2	2	11	5	2	1	0	0	8
3	Sean Pedulla	G	35:29	6-12	3-5	0-0	2	2	4	2	2	15	6	1	3	0	2	13
34	Mylyjael Poteat		14:03	2-4	0-0	2-3	0	0	0	3	2	6	1	2	0	0	2	-6
23	Tyler Nickel		15:15	0-4	0-4	0-0	1	3	4	1	0	0	2	1	1	0	0	5
Tean	n				•		0	1	1			0		0				
Tota	ls			34-57	9-21	10-14	5	22	27	14	13	87	20	10	6	1	4	11
					•								Te	chn	leni	Foul	s::N	ONE

Shooting By Period

1st FG% 15-27 55.6%
3PT% 4-10 40.0%
FT% 3-5 60%
607 GG% 19-30 63.3%
3PT% 5-11 45.5%
FT% 7-9 77.8%
GM FG% 34-57 59.6%
M FG% 34-57 59.6%
FT% 10-14 71.4%
Dead Ball Rebounds: 0.2

	Technical	Fouls

	Wake	Hokies	l۱	
Biggest lead	15 (1st 6:22)	16 (2 nd 4:30)	ŀ	
Best Scoring Run	8(1 st 15:45)	8(1 st 1:52)	l	
Lead Changes	7			
Times Tied	1			
Time with Lead	23:50	15:18	П	

		-								
oints from	Wake	Hokies	Period by Period Scoring							
urnovers	13	16		1st	2nd	TOT				
aint	34	42	Wake	46	30	76				
econd Chance	5	7	wake	46	30					
ast Breaks	2	4	Hokies	07	50	87				
ench	12	6	nokies	3/	50	6/				

GAME 31: NOTRE DAME

GAME 32: ACC TOURNAMENT



HUNTER CATTOOR
GR. • G • 6-3 • 200
ORLANDO, FLA.
BISHOP MOORE



MJ COLLINS SO. • G • 6-4 • 195 CLOVER, S.C. COMBINE ACADEMY



SEAN PEDULLA JR. • G • 6-1 • 195 EDMOND, OKLA. EDMOND MEMORIAL



MEKHI LONG GR. • F • 6-7 • 200 BRYANS ROAD, MD. OLD DOMINION



PATRICK WESSLER
R-FR. • C • 7-0 • 255
MATTHEWS, N.C.
COMBINE ACADEMY



BRANDON RECHSTEINER
FR. • G • 6-1 • 185
ACWORTH, GA.
ETOWAH



JOHN CAMDEN
R-SO. • F • 6-8 • 220
DOWNINGTOWN, PA.
BREWSTER ACADEMY



JAYDON YOUNG
FR. • G • 6-4 • 205
GOLDSBORO, N.C.
GREENSBORO DAY SCHOOL



LYNN KIDD SR. • C • 6-10 • 235 GAINESVILLE, FLA. CLEMSON



TYLER NICKEL \$0. • G/F • 6-7 • 220 HARRISONBURG, VA. NORTH CAROLINA



ROBBIE BERAN GR. • F • 6-9 • 215 RICHMOND, VA. NORTHWESTERN



MICHAEL WARD SO. • G • 6-2 • 175 BETHESDA, MD. WALT WHITMAN



MYLYJAEL POTEAT SR. • F • 6-9 • 265 REIDSVILLE, N.C. RICE



CONNER VENABLI FR. • G • 6-3 • 190 WASHINGTON, D.C. THE HEIGHTS SCHOOL



MIKE YOUNG
HEAD COACH
5TH SEASON



J.D. BYERS
ASSISTANT COACH
1ST SEASON



KEVIN GILTNER
ASSISTANT COACH
5TH SEASON



CHRISTIAN WEBSTER
ASSISTANT COACH
8TH SEASON