

# /IRGINIA TECH

2023-24 MEN'S BASKETBALI

13 NCAA APPEARANCES / 14 NIT APPEARANCES (2 CHAMPIONSHIPS) / 19 ALL-ACC SELECTIONS / 10 ALL-AMERICANS / 20 NBA DRAFT PICKS

**FLORIDA STATE SEMINOLES** 

GAME

### THE MATCHUP

### **VIRGINIA TECH HOKIES**

13-10. 5-7 ACC

13-10. 7-5 ACC

Head Coach: Mike Young (Emory & Henry, 1986) Record at Virginia Tech: 86-61 (5th Season) Career Record: 385-305 (22nd Season) vs. Florida State: 2-2

Head Coach: Leonard Hamilton (UT-Martin, 1971) Record at Florida State: 417-275 (22nd Season) Career Record: 617-485 (36th Season) vs. Virginia Tech: 19-9

GAME 24 | VIRGINIA TECH vs. FLORIDA STATE - FEB. 13, 2024 | 9PM | ESPNU | BLACKSBURG, VA. | CASSELL COLISEUM (8,925)



### **BROADCAST INFORMATION**

TV | ESPNU Bob Wischusen, PxP Jon Crispin, Analyst

RADIO | VT Sports Network Zach Mackey, PxP Mike Burnop, Analyst



**VIDEO STREAM** 

ESPN.com and ESPN app

**LIVE STATS** stats.hokiesports.com

@FSUHoops

### @HokiesMBB

### PROJECTED STARTERS

Virginia Tech			Ht.	Wt.	Yr.	Hometown	PPG	RPG	Other
G	3	Sean Pedulla	6-1	195	Jr.	Edmond, Okla.	15.6	4.0	4th in ACC with 4.5 apg
G	0	Hunter Cattoor	6-3	200	Gr.	Orlando, Fla.	14.2	2.8	310 career 3FG (VT record)
G	2	MJ Collins	6-4	195	So.	Clover, S.C.	5.8	2.5	51 assists (2nd-most on team)
F	31	Robbie Beran	6-9	215	Gr.	Richmond, Va.	6.3	4.0	43.9 3FG% in last 14 games (18-41)
F	15	Lynn Kidd	6-10	235	Sr.	Gainesville, Fla.	13.0	6.4	4 dbl-dbls on the season











### **KEY STORYLINES**

### THE SERIES

- Tech defeated Florida State, 82-60, last season for its first win against FSU in Blacksburg since Feb. 20, 2016 (83-73).
- The Seminoles lead the all-time series, 37-24, after snapping the Hokies' two-game-winning streak in the series on Jan. 6 in Tallahassee (77-74). Tech had won back-to-back games in the series for the first time since the 2015-16 season.
- The first game of the series was played on Dec. 14, 1968 in Blacksburg - a 77-74 win for the Hokies.
- VT has not had back-toback wins against FSU in Blacksburg since 2006-08.

- The Hokies are 15-11 all-time against the Seminoles in Blacksburg.
- Mike Young is 2-2 vs. FSU. The two sides did not meet during the 2020-21 season.

### **EFFECTIVE HUNT**

- Hunter Cattoor is one of the more underrated players in the ACC, perhaps because he does all the little things very well (screening, cutting, etc.).
- In ACC games alone, Cattoor leads the league in offensive rating (137.5) and effective field-goal percentage (71.3%) per KenPom. He led the ACC in eFG% last season at 63.4% in league play.

- In ACC games alone, Cattoor is shooting 48.3% from three (29-60), which ranks second behind Virginia's Isaac McKneely (50.7%).
- "He's done a remarkable job at picking his spots," Mike Young said. "I couldn't tell you the last time I thought he took a bad shot. He is completely unselfish in that regard. I've had conversations with him throughout the year, and still feel this way today - we've got to find a way to get him five to six more shots a game."
- At Notre Dame on Saturday, Cattoor attempted 16 shots, which tied his career high previously set against Duke in the 2022 ACC title game.

### **2023-24 SCHEDULE**

RECORD	13-10
ACC	5-7
NON-CONFERENCE	8-3
HOME	10-2
AWAY	1-6
NEUTRAL	5-5

NUN-CL	INFERENCE		8-3
HOME			10-2
AWAY			1-6
NEUTR/	<u> </u>		2-2
NLUTIV	11.		
Date	Opponent	TV	Time/Result
11/6	Coppin State	ACCNX	W, 100-55
11/10	South Carolina <sup>1</sup>	ACCN	L, 77-79
11/15	Campbell	ACCNX	W, 60-44
11/19	Wofford	ACCNX	W, 98-76
11/23	Boise State <sup>2</sup>	ESPNU	W, 82-75
11/24	Iowa State <sup>2</sup>	ESPN2	W. 71-62
11/26	#19 Florida Atlantic <sup>2</sup>	ESPN	L, 50-84
11/29	at Auburn <sup>3</sup>	ESPN2	L, 57-74
12/3	Louisville *	ACCN	W, 75-68
12/9	Valparaiso	CW	W, 71-50
12/16	Vermont	ACCN	W, 73-51
12/21	American	ACCNX	W, 77-5
12/30	at Wake Forest *	ESPN2	L, 63-80
1/6	at Florida State *	ACCN	L, 74-77
1/10	#21 Clemson *	ESPN2	W, 87-72
1/13	Miami *	ACCN	L, 71-75
1/17	at Virginia *	ESPNU	L, 57-6
1/20	at NC State *	CW	W, 84-78
1/23	Boston College *	ACCN	W, 76-71
1/27	Georgia Tech *	ACCN	W, 91-67
1/29	#7 Duke *	ESPN	L, 67-77
2/3	at Miami *	ESPN	L, 74-82
2/10	at Notre Dame *	CW	L, 66-74
2/13	Florida State *	ESPNU	9 PN
2/17	at North Carolina *	ACCN	2 PN
2/19	Virginia *	ESPN	7 PN
2/24	at Pitt *	CW	5:30 PN
2/27	at Syracuse *	-	7 PN
0.10	W. I. E	0111	F 00 ==
3/2	Wake Forest *	CW	5:30 PN
3/5	at Louisville *	-	7 PN
3/9	Notre Dame *	ESPNEWS	2 PN
3/12-16	ACC Tournament <sup>4</sup>	ESPN	

### All Times Eastern

- ACC Game
- 1 Hall of Fame Series Charlotte (Charlotte, N.C.)
- 2 ESPN Events Invitational (Orlando, Fla.)
- 3 ACC/SEC Challenge (Auburn, Ala.)
- 4 New York Life ACC Tournament (Washington, D.C.)



### **CONTACT INFO**

Brian Cox | Phone: (540) 250-0624 Fmail: bcox90@vt edu Associate AD, Creative Communications

Will Copeland | Phone: (757) 814-0930 Fmail: cwill99@vt edu Associate Director, Creative Communications

### **QUICK FACTS**

### THE BASICS

University Name: Virginia Tech Location: Blacksburg, Va. Founded: 1872 Enrollment: 37,000 President: Dr. Tim Sands Director of Athletics: Whit Babcock Nickname: Hokies Mascot: HokieBird

Colors: Chicago Maroon and Burnt Orange Affiliation: NCAA Division I Conference: Atlantic Coast (18th Season)

### **FACILITY FACTS**

CASSELL COLISEUM Capacity: 8,925 Record in Arena: 658-214 (.755) First Game: VT vs. Alabama (Jan. 3, 1962) Largest Crowd: 11,500 (vs. Purdue; Dec. 3, 1966)

### TEAM INFORMATION

2022-23 Record: 19-15
Home/Away/Neutral: 13-4/2-10/4-1
Conference Record: 8-12
Home/Away: 6-4/2-8
Conference Finish: 11th
Conference Tournament: Second Round
Starters Returning/Lost: 2/3
Letterwinners Returning/Lost: 5/3
Newcomers: 7

Total seasons: 116
First season: 1908-09
All-Time Record: 1,550-1,282
All-Time ACC Record: 151-188
All-Time ACC Tournament Record: 15-18
ACAT Tournament Appearances (Titles): 1 (1 - 2022)
NCAA Tournament Appearances (Last): 13 (2022)
All-Time NCAA Record: 8-13



### **MEDIA INFORMATION**

### CREDENTIALS

Outlets interested in obtaining credentials to cover Virginia Tech basketball home games must apply for credentials via: media.hokiesports.com/credentials.

You may also email: bcox90@vt.edu.

All credentials for Virginia Tech home games this season will be issued on a single-game basis, and media seating is extremely limited.

### **INTERVIEW POLICY**

During ACC play, Mike Young conducts weekly media press conferences, via Zoom. To request the Zoom link for a particular week, please email Brian Cox (bcox90@vt.edu).

Gamedays: Coach Mike Young and select players will be available to the media following a 10-minute cooling off period after the game. For home games, interviews of Coach Young and players will be conducted in-person in the Cassell Coliseum media center.

Non-Gamedays: All coach and player interview requests need to be arranged through the Virginia Tech Creative Communications Office - contact Brian Cox (c: 540-250-0624; e: bcox90@vt.edu). Players and coaches should not be contacted directly under any circumstances.



### **2023-24 VIRGINIA TECH NUMERICAL ROSTER**

No.	Name	CI.	Pos.	Ht.	Wt.	Hometown	Previous School
0	Hunter Cattoor	Gr.	G	6-3	200	Orlando, Fla.	Bishop Moore
2	MJ Collins	So.	G	6-4	195	Clover, S.C.	Combine Academy
3	Sean Pedulla	Jr.	G	6-1	195	Edmond, Okla.	Edmond Memorial
4	Mekhi Long	Gr.	F	6-7	200	Bryans Road, Md.	Old Dominion
5	Patrick Wessler	r-Fr.	С	7-0	255	Matthews, N.C.	Combine Academy
10	Brandon Rechsteiner	Fr.	G	6-1	185	Acworth, Ga.	Etowah
11	John Camden	r-So.	F	6-8	220	Downingtown, Pa.	Memphis
13	Jaydon Young	Fr.	G	6-4	205	Goldsboro, N.C.	Greensboro Day School
15	Lynn Kidd	Sr.	С	6-10	235	Gainesville, Fla.	Clemson
23	Tyler Nickel	So.	G/F	6-7	220	Harrisonburg, Va.	North Carolina
31	Robbie Beran	Gr.	F	6-9	215	Richmond, Va.	Northwestern
33	Michael Ward	So.	G	6-2	175	Bethesda, Md.	Walt Whitman
34	Mylyjael Poteat	Sr.	F	6-9	265	Reidsville, N.C.	Rice
55	Conner Venable	Fr.	G	6-3	190	Washington, D.C.	The Heights School

### COACHING & SUPPORT STAFF

**Head Coach:** Mike Young (Emory & Henry, 1986) **Record at VT:** 86-61 (5th Year)

Overall Record: 385-305 (22nd Year)
Assistant Coach: J.D. Byers (1st Year)
Assistant Coach: Kevin Giltner (5th Year)
Assistant Coach: Christian Webster (8th Year)
Chief of Staff: Stephanie Ballein (5th Year)

Special Assistant for Recruiting: Matt Olinger (5th Year)
Director of Player Personnel: Ryan Nadeau (6th Year)
Special Assistant to the Head Coach: Ace Custis (5th Year)
Strength & Conditioning: David Jackson (16th Year)

Athletic Trainer: Hisham Ziyout (5th Year)

### PRONUNCIATION GUIDE

<b>Hunter Cattoor</b>	cuh-TOUR
Sean Pedulla	puh-DOOL-uh
Patrick Wessler	WES-lerr
<b>Brandon Rechsteiner</b>	WRECK-stein-er
Robbie Beran	BARE-in
Mylyjael Poteat	Muh-LIE-juhl POH-teet

ROSTER BY CLASS				
Freshmen (4)	Sophomores (4)	Juniors (1)	Seniors (5)	
Brandon Rechsteiner	John Camden*	Sean Pedulla	Robbie Beran^	
Jaydon Young	MJ Collins		Hunter Cattoor^	
Conner Venable	Tyler Nickel		Lynn Kidd	
Patrick Wessler*	Michael Ward		Mekhi Long^	
			Mylyjael Poteat	

\* = Redshirt

^ = Graduate Student

### SOCIAL



### **BY THE NUMBERS**

13

Robbie Beran pulled down a career-high 13 boards at Notre Dame on Saturday, besting his previous high mark of 12 vs. Prairie View on Dec. 11, 2022 while at Northwestern.



Through 12 ACC games, Virginia Tech has the best FG% in the league at 47.9% (316-660).

310

Hunter Cattoor now has 310 career threes made. Against Duke, he became the 13th ACC player to eclipse the mark, and only the second active player, joining Clemson's Joe Girard III.

### **NOTEWORTHY**

### **HONORING A TRAILBLAZER**

- Virginia Tech's first Black scholarship men's basketball player, Charles Lipscomb Jr., has passed away. He was 73.
- Lipscomb played for the Hokies from 1968-72, earning a bachelor's degree in business management.

### PEDULLA VS. FLORIDA STATE

- Junior point guard Sean Pedulla will be recognized pregame against Florida State for becoming the 52nd Hokie to score 1,000 career points. He did so at Miami on Feb. 3.
- It's fitting for Pedulla to be recognized against the Seminoles given the success he's had in his three career games against them.

Pedulla vs. FSU	#
PPG	23.7
FG	24-40 (.600)
3FG	15-21 (.714)
FT	8-11 (.727)

### **RESUME BUILDING**

 Tech, ranked No. 62 in the NET, has plenty of work to do to improve its NCAA tournament chances (resume below).

Quad	Record
1	3-7
2	1-2
3	3-1
4	6-0

### **GRANDPA HUNT**

- Hunter Cattoor played in his 137th career game last Tuesday vs. Boston College, setting a new program record. He passed Malcolm Delaney at 136 games played.
- "It's pretty cool, especially the whole kind of journey that I've had," Cattoor said. "And I wasn't supposed to be here. Early in my senior year, I thought I was going to be playing in the SoCon (originally committed to Wofford), so to have the most games at an ACC school is pretty cool and I feel super blessed."

### **ALL GAS. NO BRAKES FOR PEDULLA**

- Sean Pedulla ranks sixth among ACC players in conference-only scoring.
- He averages 17.2 points per game in ACC play.

Player	School	PPG
RJ Davis	North Carolina	21.8
PJ Hall	Clemson	19.4
Hunter Sallis	Wake Forest	19.0

Sean Pedulla	Virginia Tech	17.2
Norchad Omier	Miami	17.5
DJ Horne	NC State	18.7

- Mike Young joked that Pedulla is "all gas, there's not a brake on that boy."
- Sean Pedulla dialed up back-to-back 30-balls three weeks ago vs. then-No. 21 Clemson and Miami, earning him ACC player of the week honors.
- He joined former teammate Grant Basile as the only two Tech men's basketball players since 2004 to have back-to-back games of at least 30 points.
- Pedulla's 13 made field goals against the Hurricanes tied Basile for the Virginia Tech single-game record for a player in an ACC game.

### PERFECT FROM THE LINE

- The Hokies went 16 for 16 from the freethrow line against Boston College. It was the first time since Nov. 13, 2022 Tech did not miss a free throw with double-digit attemnts
- The last time Tech hit at least 16 free throws without a miss was March 4, 2009 against No. 1 North Carolina in the ACC tournament in Atlanta, Ga. (17-17).
- VT ranks second in the ACC and eighth nationally in free-throw percentage at 78.9.

### DIALING IT UP FROM DEEP

- Tech hit 11 3-pointers at Miami on Feb. 3, marking the 11th time this season it has reached double-digit threes.
- The Hokies are 7-4 this season when knocking down at least 10 triples in a game.
- Under Mike Young, Tech is 42-12 when hitting double-digit threes in a game. Five of those losses came in Young's first season at VT.

### WE DON'T TURN THE BALL OVER HERE

- If one attends a VT men's basketball practice, you are almost guaranteed to hear head coach Mike Young say at some point: "We don't turn the ball over here."
- Over the last six seasons, only one Mike Young team has ranked outside the top 65 in the nation for turnovers per game – this one.

Season	<b>Turnovers Per Game</b>	Rank
2023-24	11.8	164
2022-23	9.9	12

2021-22	10.9	37
2020-21	11.6	63
2019-20	9.9	4
2018-19	10.9	30

### NOT KIDDING AROUND

 Lynn Kidd is one of the breakout stories in the ACC early on. From a player who only saw action in seven games his freshman season at Clemson\*, to averaging 13.0 points and 6.4 rebounds per game as a senior at Virginia Tech, Mike Young and his staff have developed a force to be reckoned with down low

Season	PPG	RPG	MPG	FG%
2020-21*	1.1	1.0	4.7	.333
2021-22	0.7	1.1	2.5	.375
2022-23	5.0	3.4	12.7	.664
2023-24	13.0	6.4	23.5	.650

 Entering this week, here's where Kidd ranks among ACC players in a few statistical categories.

Stat	#	Rank
Rebounding	6.4	14th
FG%	.650	1st
FT%	.886	3rd
Double-Doubles	4	11th

### **HISTORY MADE IN HIS HOMETOWN**

 Hunter Cattoor surpassed A.D. Vassallo for the most 3-pointers made in a career in program history against Boise State on Nov. 23. The record came in Cattoor's hometown of Orlando and was achieved in nine fewer games than Vassallo.

Seasons	Name	GP	3FG
2019-pr.	<b>Hunter Cattoor</b>	141	310
2005-09	A.D. Vassallo	133	267
2007-11	Malcolm Delaney	136	264
1986-89	Wally Lancaster	82	257
2014-18	Justin Bibbs	128	254

### **HUNT IN HIS BAG OFF THE COURT, TOO**

- This past June, Hunter Cattoor and longtime girlfriend Chloe Brooks got engaged.
- His IG caption read: "Added another ring to our collection." Cattoor won the 2022 ACC title, while Brooks, a guard for VT women's basketball, won the 2023 ACC championship en route to the program's first-ever Final Four.
- Chloe Brooks is the second of Tech women's basketball head coach Kenny Brooks' three daughters.

### **YOUNG MOVING UP THE RANKS**

• Mike Young is in his fifth season in Blacksburg and ranks eighth in all-time wins at VT.

Name	Seasons	Record
Charles Moir	11 (1976-87)	213-119 (.642)
Seth Greenberg	9 (2003-12)	170-123 (.580)
Chuck Noe	7 (1955-62)	109-51 (.681)
Howie Shannon	7 (1964-71)	104-68 (.605)
Bill Foster	6 (1991-97)	101-78 (.564)
Buzz Williams	5 (2014-19)	100-69 (.592)
Don DeVoe	5 (1971-76)	88-45 (.662)
Mike Young	5 (2019-pr.)	86-61 (.585)

### **NON-CON NO JOKE**

 According to the KenPom rankings, Tech played the second-toughest nonconference schedule since the service began keeping the metric.

Season	Nonconference Schedule Ranking
2006-07	135
2023-24	141
2007-08	150
2011-12	152
2010-11	158
2021-22	174

### **FUN TO PLAY WITH**

- Tech freshman point guard Brandon Rechsteiner dished out 11 assists against American, becoming the first Hokie with an 11-assist game since Justyn Mutts on Feb. 12, 2022 vs. Syracuse.
- He's Tech's first true freshman to rack up that many assists in a single game since Devin Wilson on Nov. 26, 2013.
- Rechsteiner is one of seven freshmen in the country to post at least 11 assists in a single game
  this season.

Player	School	Assists
Brock Harding	lowa	12
<b>Brandon Rechsteiner</b>	Virginia Tech	11
Nait George	Georgia Tech	11
Bailey Nunn	Sacramento State	11
Alex Odam	Jacksonville State	11
K'Jei Parker	Florida A&M	11
Reed Sheppard	Kentucky	11

### **SEVEN STRAIGHT TRIPS TO THE POSTSEASON**

• With the Hokies' selection into the 2023 NIT, they have now been selected for a postseason tournament in seven consecutive seasons.

Year	Postseason Tournament	Head Coach
2023	NIT	Mike Young
2022	NCAA	Mike Young
2021	NCAA	Mike Young
2019	NCAA	Buzz Williams
2018	NCAA	Buzz Williams
2017	NCAA	Buzz Williams
2016	NIT	Buzz Williams

• A pretty remarkable turnaround for a program that prior to 2017 had only gone to the NCAA Tournament once (2007) in 20 years. Tech has been to the Big Dance a total of 13 times in program history and 14 times to the NIT.

### SHENANDOAH VALLEY STAND UP!

- Tyler Nickel hails from Harrisonburg, Va., in the Shenandoah Valley, the home region of two other Commonwealth basketball greats in Dell Curry and Ralph Sampson. Curry went on to play at Virginia Tech, finishing as the program's No. 2 all-time leading scorer with 2,385 career points and was drafted by the Utah Jazz in 1986. Sampson was a three-time national player of the year at Virginia, before being drafted as the No. 1 overall pick in the 1983 NBA Draft.
- However, it is Nickel who is the Virginia High School League's all-time leading scorer with 2,909 career points, passing the likes of Mac McClung, J.J. Redick, Moses Malone, Alonzo Mourning, Grant Hill and Allen Iverson on the way to the top.



### **ACC ACTIVE CAREER 3FG LEADERS**

	NAME (COHOOL)	000	OB
	NAME (SCHOOL)	3FG	GP
1.	Joe Girard III (Clemson)	366	148
2.	Darin Green, Jr. (Florida State)	353	137
3.	DJ Horne (NC State)	323	144
4.	Hunter Cattoor (Virginia Tech)	310	141
5.	Nijel Pack (Miami)	288	110
6.	Blake Hinson (Pitt)	265	119
7.	Cormac Ryan (North Carolina)	249	139
8.	RJ Davis (North Carolina)	236	125
9.	Damari Monsanto (Wake Forest)	185	75
10.	Casey Morsell (NC State)	165	141

### **ACC ACTIVE CAREER 3FG% LEADERS**

	NAME (SCHOOL)	3FG-3FGA	3FG%
1.	Isaac McKneely (Virginia)	110-253	43.5
2.	Alex Hemenway (Clemson)	124-289	42.9
3.	Hunter Cattoor (Virginia Tech)	310-738	42.0
4.	Nijel Pack (Miami)	288-704	40.9
5.	Jake Heidbreder (Clemson)	119-304	39.1
6.	DJ Horne (NC State)	323-829	39.0
7.	Damari Monsanto (Wake Forest)	185-476	38.9
8.	Jaeden Zackery (Boston College)	98-254	38.6
9.	Wooga Poplar (Miami)	95-250	38.0
	Darin Green (Florida State)	353-930	38.0

### **VT CAREER GAMES PLAYED**

	NAME (YEARS)	GP
1.	Hunter Cattoor (2019-pr.)	141
2.	Malcolm Delaney (2007-11)	136
3.	Dorenzo Hudson (2007-12)	135
4.	Ahmed Hill (2014-19)	134
	Jeff Allen (2007-11)	134
6.	Terrell Bell (2007-11)	133
	A.D. Vassallo (2005-09)	133
8.	Devin Wilson (2013-18)	129
	Erick Green (2009-13)	129
10.	Justin Bibbs (2014-18)	128
	Bobby Beecher (1982-86)	128

### **VT CAREER 3FG%**

	NAME (YEARS)	3FG-3FGA	3FG%
1.	Ty Outlaw (2015-19)	136-291	46.7
2.	Justin Bibbs (2014-18)	254-599	42.4
3.	Hunter Cattoor (2019-pr.)	310-738	42.0
4.	Eddie Lucas (1997-99)	121-294	41.2
5.	Jalen Cone (2019-21)	101-246	41.1

### **TEAM COMPARISON**

VT	Stat	FSU
74.0	Points Per Game	76.6
69.4	Opponents Points Per Game	74.3
+4.6	Scoring Margin	+2.3
32.5	Rebounds Per Game	34.7
+0.9	Rebounding Margin	-2.0
.465	FG Percentage	.447
.442	FG Percentage Defense	.443
.361	3FG Percentage	.315
.336	3FG Percentage Defense	.337
8.4	3FG Made Per Game	6.1
.789	FT Percentage	.692
15.3	Assists Per Game	12.4
11.8 Turnovers Per Game		12.1

### **DANCIN' IN BACK-TO-BACK SEASONS**

- In previous seasons in Virginia Tech history, the fastest head coach to make the NCAA Tournament was in Year Three. Those Hokies were Howie Shannon. Charlie Moir and Buzz Williams.
- Therefore, with Mike Young doing so in Year Two, he became the fastest Tech coach to make The Dance.
- The Hokies have also never had a head coach lead them to the NCAA Tournament in two of their first three seasons.
- Mike Young becomes just the third head coach in program history to register multiple trips to the NCAA Tournament, joining Charlie Moir and Buzz Williams.
- Here's a rundown of the head coaches who have guided Tech to the NCAA Tournament. # of App.

NCAAT Years

Charlie Moir	1979, 1980, 1985,	4
	1986	
Buzz Williams	2017, 2018, 2019	3
Mike Young	2021, 2022	2
Don DeVoe	1976	1
Bill Foster	1996	1
Seth Greenberg	2007	1
Howie Shannon	1967	1

### ONE BIG FAMILY

**Head Coach** 

- The camaraderie between the VT men's and women's basketball teams as described by **Hunter Cattoor:**
- "I'd say it's like a whole big family there. We play and practice in the same facility, so we see them every day, whether that's working out on our own time or during lift and practice. We see them all around. We're saying hey to them. I know Coach Brooks is doing a great job over there with that team. But I look at them as family. ... I think it's great for both programs to be together and support each other and want each other to do well."

### **50 SPOT**

- Tech shot over 50% in a game five times during the 2020-21 season - going 5-0.
- Since Young got to Blacksburg, the Hokies are 40-5 in contests shooting 50% or greater - only losses: vs. BYU (11/27/19), vs.

- Miami (1/26/22), at College of Charleston (11/20/22), at Miami (1/31/23), vs. South Carolina (11/10/23).
- Since the 2010-11 season, Tech is 111-16 when shooting 50% or better.

### **COACH HUNT**


- Mike Young had never let a player install a play before in his 38 years of coaching. He'd never had a player like Hunter Cattoor before, though.
- "He wants to be a coach," Young said on Oct. 3. "I had him install [a play] yesterday. I don't think I've ever done that in 38 years as a coach.
- "He commands a great deal of admiration and respect for what he's done here. [It] permeates throughout the program. I think he has embraced that and has done quite a good job thus far, and it'll be very important for this bunch."
- With defense being a point of emphasis for the entire Tech team heading into the season, Cattoor's tutelage will be crucial — and the teaching role is one he hopes to continue into the future. H/T Jack Brizendine

### **FOCUSED ON TEAM SUCCESS**

- As Cattoor wraps up his career in Blacksburg this season, his focus will be on getting the team back to the top of the ACC — and he knows everyone's personal goals will come to fruition in the process.
- "At the end of the day, you want to go out on a high note. You want to compete for another ACC championship. You want to make it to the big dance and make a run,"
- "I think that's just the main thing to worry about — team success — and the individual success will come along." H/T Jack Brizendine

### **BYERS BOUGHT IN ON DEFENSIVE END**

- J.D. Byers was hired as an assistant coach in April, bringing 13 years of experience at the Division I level with him to Blacksburg. He worked three stints with current Penn State head coach Mike Rhoades, most recently at VCU from 2017 to 2023.
- According to KenPom, VCU ranked 15th in adjusted defensive efficiency last season. Its three rankings the previous four seasons: seventh, 14th, 45th and seventh. Tech has only posted a top-40 defense five times since joining the ACC in 2004, the last time being 2019-20 under Buzz Williams (No. 20). H/T David Cunningham
- Though he wasn't necessarily the main reason why the Rams were so stingy on defense, Byers brought those lessons to Blacksburg. He watched Tech's games from last season through a unique lens since he wasn't involved, and the players said his feedback in specific areas has really helped.



Opponent	Off TOs	Paint	2nd Chance	FB	Bench
Coppin State	30	36	8	10	50
South Carolina	11	36	7	6	17
Campbell	12	30	11	6	9
Wofford	23	44	18	19	33
Boise State	27	32	5	19	22
Iowa State	7	16	10	5	15
Florida Atlantic	11	32	6	2	17
at Auburn	5	14	14	3	20
Louisville	17	36	10	5	3]
Valparaiso	17	55	11	4	15
Vermont	17	24	8	7	57
American	15	48	6	4	28
at Wake Forest	7	30	0	5	56
at Florida State	8	55	11	2	14
Clemson	19	34	8	6	39
Miami	12	32	11	8	í
at Virginia	6	20	6	17	18
at NC State	22	32	5	14	50
Boston College	19	28	4	6	13
Georgia Tech	4	36	9	0	38
Duke	11	36	8	2	L
at Miami	13	32	10	3	18
at Notre Dame	5	32	10	8	23
Florida State					
at North Carolina					
Virginia					
at Pitt					
at Syracuse					
Wake Forest					
at Louisville					
Notre Dame					
Total +/-	+27	-28	-64	+14	+44
Season Highs	30	48	18	19	50

## **FAST BREAK**

Tech has registered **two** wins over **top five** programs under head coach Mike Young - most recently an 81-73 win over No. 3 Villanova on Nov. 28, 2020.

### **SCHOOL RECORDS**

### INDIVIDUAL

INDIVIDUAL	
Games Played (Season)	36, by 5 players
Games Started (Season)	36, by 5 players
Games Played (Career)	141, Hunter Cattoor (2019-pr.)
Games Started (Career)	126, Dell Curry (1982-86);
	Bobby Beecher (1982-86)
Consecutive Starts	123, Ace Custis (1993-97)
Minutes Played (Game)	55, by 3 players
Minutes Played (Season)	1,300, Malcolm Delaney (2010-11), 34 games
Minutes Played (Highest Season Average)	38.6, Jay Purcell (1991-92), 28 games
Minutes Played (Career)	4,688, Malcolm Delaney (2007-11)
Minutes Played (Highest Career Average)	35.1, Dale Solomon, 1978-82
Points (Overall Game)	52, Allan Bristow vs. George Washington (2-21-73)
Points (ACC Game)	37, Malcolm Delaney vs. Clemson (1-29-09)
Points (ACC Tournament Game)	32, Jalen Hudson vs. Wake Forest (3-10-15)
Points (NCAA Tournament)	29, Glen Combs vs. Indiana (3-17-67)
Points (NIT)	33, A.D. Vasallo vs. Duquesne (3-18-09)
Points (Season)	801, Erick Green (2012-13), 32 games
Points (ACC Season)	469, Erick Green (2012-13), 18 games
Points (Season Average)	26.6, Bimbo Coles (1988-89), 27 games
Points (Double-Figure Games, Season)	34, Dell Curry (1983-84), 35 games
Points (Career)	2,484, Bimbo Coles (1986-90)
Points (Career Average)	23.1, Allan Bristow (1970-73)
Points (Double-Figure Games, Career)	115, Dell Curry (1982-86)
Field Goals Made (Game)	22, Allan Bristow vs. George Washington (2-21-73)
3-Pointers Made (Game)	9, Hunter Cattoor at Florida State (1-29-22);
Field Goals Made (Season)	Justin Robinson vs. Syracuse (1-26-19)
	305, Dell Curry (1985-86), 30 games 106, Wally Lancaster (1987-88), 29 games
3-Pointers Made (Season)	
Field Goals Made (Career)	1,021, Dell Curry (1982-86)
3-Pointers Made (Career) Free Throws Made (Game)	310, Hunter Cattoor (2019-pr.)
Free Throws Made (Game) Free Throws Made (Season)	20, by 3 players
Free Throws Made (Season) Free Throws Made (Career)	230, Malcolm Delaney (2009-10), 33 games 721, Malcolm Delaney (2007-11)
Rebounds (Game)	36, Chris Smith vs. Washington & Lee (1-9-59)
Rebounds (Season)	
Rebounds (Season) Rebounds (Career)	495, Chris Smith (1959-60), 26 games 1,508, Chris Smith (1957-61)
Assists (Game)	
• • •	12, by 3 players
Assists (Season)	192, Dave Sensibaugh (1975-76), 28 games
Assists (Career)	547, Bimbo Coles (1986-90)
Steals (Game)	8, by 3 players
Steals (Season)	94, Jamon Gordon (2006-07), 34 games
Steals (Career)	295, Dell Curry (1982-86)
Blocks (Game)	9, Roy Brow vs. James Madison (12-6-86); vs Baptist College (12-12-87)
Blocks (Season)	100, Roy Brow (1987-88), 28 games
Blocks (Career)	251, Roy Brow (1984-88)
TEAM	231, ROY BIOW (1304-00)
	141 C II M. (2.6.00)
Points (Game)	141, vs. Southern Miss (2-6-88)
Points (Season)	2,646, 1987-88, 29 games
Field Goals Made (Game)	52, vs. VMI (2-20-59)
Field Goals Made (Season)	1,058, 1983-84, 35 games
FG Percentage (Game)	.722 (39-54), vs. Syracuse (1-28-76)
FG Percentage (Season)	.517 (1,030-1,993), 1981-82
3-Pointers Made (Game)	21, vs. Delaware State (11-20-19)
3-Pointers Made (Season)	327, 2018-19, 35 games
3FG Percentage (Game)	.720 (18-25), at Florida State (1-29-22)
3FG Percentage (Season)	.403 (290-720), 2016-17
Rebounds (Game)	83, vs. VMI (2-19-61)
Assists (Game)	36, vs. The Citadel (11-12-17)
Steals (Game)	21, at Clemson (2-8-06)
Blocks (Game)	15 (2x), last vs. VMI (12-9-09)

### 2023-24 HONORS WATCH



### Sean Pedulla

The Almanac Top 100

• Ranked No. 96

ACC Player of the Week

• Jan. 15, 2024

### **Hunter Cattoor**


ESPN Events Invitational

• All-Tournament team

### Lynn Kidd

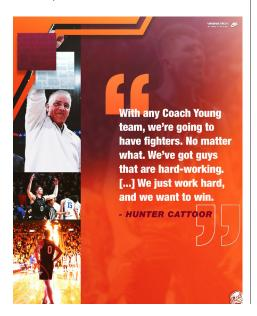
ACC Co-Player of the Week

• Dec. 26, 2023



### **BLUE COLLAR MENTALITY**

 Fifth-year guard Hunter Cattoor talks about the work ethic and mentality a Coach Young team possesses.



### **EMBRACING ALL ASPECTS OF LIFE**

- Robbie Beran has a deep connection with animals. He's pursuing a master's degree in applied animal behavior and welfare at Virginia Tech. Under his roof, Beran has his two dogs – Smokey (chihuahua) and Stella (a Labrador retriever/mutt mix) – then his girlfriend's dog, Ivy (golden retriever).
- The COVID-19 pandemic allowed Beran to embrace his connection with them and the emotional support they have to offer.
- Beran is also thrilled to be playing his final season of college basketball in the Commonwealth. The Richmond, Va., native is reunited with his sister, Annemarie, who attends the Edward Via College of Osteopathic Medicine (VCOM) in Blacksburg.

### **LEADING AT THE BREAK**

Updated: Feb. 12

- Over the last four seasons, Tech is 63-14 when leading at halftime.
- The Hokies are 75-19 in the Mike Young era when up at half.





### **NATIONAL POLLS**

### **ASSOCIATED PRESS POLL**

Updat	ed: Feb. 12		
Rank	School	Record	Points
1	UConn (45)	22-2	1509
2	Purdue (16)	22-2	1480
3	Houston	21-3	1386
4	Marquette	18-5	1273
5	Arizona	19-5	1241
6	Kansas	19-5	1227
7	North Carolina	19-5	1216
8	Tennessee	17-6	1033
9	Duke	18-5	1025
10	Iowa State	18-5	969
11	South Carolina	21-3	921
12	Baylor	17-6	811
13	Auburn	19-5	799
14	Illinois	17-6	728
15	Alabama	17-7	618
16	Dayton	19-4	425
17	Creighton	17-7	410
18	Saint Mary's	20-6	296
19	BYU	17-6	294
20	Wisconsin	16-8	249
21	Virginia	19-5	218
22	Kentucky	16-7	217
23	Indiana State	22-3	209
24	Florida Atlantic	19-5	206
25	Oklahoma	18-6	178

Receiving Votes: Utah State 160, Colorado State 145, Texas Tech 111, San Diego State 84, Washington State 82, Nevada 57, Clemson 57, Gonzaga 50, New Mexico 27, Florida 19, Michigan State 17, Texas A&M 16, Grand Canyon 13, Ole Miss 12, TCU 10, Texas 9, Memphis 8, South Florida 7, Northwestern 2, UNC Wilmington 1

**Dropped from Rankings:** Utah State 22, Texas Tech 23, San Diego State 24, New Mexico 25

### **USA TODAY COACHES' POLL**

Opuai	eu. reb. 12		
Rank	School	Record	Points
1	UConn (24)	22-2	792
2	Purdue (8)	22-2	776
3	Houston	21-3	722
4	Marquette	18-5	647
5	North Carolina	19-5	643
6	Arizona	19-5	642
7	Kansas	19-5	635
8	Duke	18-5	529
9	Tennessee	17-6	524
10	Iowa State	18-5	510
11	South Carolina	21-3	475
12	Auburn	19-5	421
13	Baylor	17-6	402
14	Illinois	17-6	356
15	Alabama	17-7	337
16	Creighton	17-7	242
17	BYU	17-6	202
18	Dayton	19-4	195
<u>19</u>	Saint Mary's	20-6	185
20	Kentucky	16-7	136
21	Wisconsin	16-8	117
	Oklahoma	18-6	117
23	Virginia	19-5	109
24	Indiana State	22-3	106
25	Colorado State	19-5	96

**Receiving Votes:** Utah State 94, Texas Tech 89, Florida Atlantic 63, Clemson 38, Gonzaga 35, San Diego State 34, Nevada 27, TCU 20, Washington St. 18, GCU 13, Texas A&M 9, New Mexico 8, Florida 8, Northwestern 6, USF 5, VCU 4, Wake Forest 4, Michigan State 4, JMU 3

**Dropped from Rankings:** Utah State 21, FAU 22, Texas Tech 23, San Diego State 24, New Mexico 25

### TRACKING TECH

	AP C	Coaches
Preseason	-	-
11/13	-	-
11/20	-	-
11/27	-	-
12/4	-	-
12/11	-	-
12/18	-	-
12/25	-	-
1/1	-	-
1/8	-	-
1/15	-	-
1/22	-	-
1/29	-	-
2/5	-	-
2/12	-	-
2/19	-	-
2/26	-	-
3/4	-	-
3/11	-	-
3/18 Final	-	-
FIIIdi	-	-
Ratings Tracker	(through Feb	o. 11)
FSPN com RPI	( 2 2 3	45

ESPN.com BPI 45
KenPom.com 63
Massey 69
NCAA NET Rankings 62
Bart Torvik 59

### Virginia Tech's "Best" NET Wins:

Iowa State	9
Clemson	29
Boise State	49
NC State	80
Vermont	113

### **2023-24 RANKING SUMMARY**

Otalialia	National Conference V		Valera	Notice all codes	Value Conference Va Leader		W-l
Statistic	Rank	Rank	value	National Leader	value	Leader	value
Assist/Turnover Ratio (351 ranked)	95	8	1.30	Virginia	1.90	Virginia	1.90
Assists Per Game (351 ranked)	59	3	15.3	Kansas	20.3	Virginia	15.9
Bench Points per game (351 ranked)	135	4	21.39	Cornell	37.33	Florida St.	29.57
Blocks Per Game (351 ranked)	289	14	2.6	App State	7.3	Pittsburgh	5.0
Effective FG pct (351 ranked)	56	4	0.542	Indiana St.	0.607	Wake Forest	0.550
Fastbreak Points (351 ranked)	294	. 11	7.17	TCU	20.17	NC State	14.38
Field Goal Percentage (351 ranked)	83	5	46.5	Wright St.	52.9	Duke	48.1
Field Goal Percentage Defense (351 ranked)	207	11	44.2	Houston	37.1	Virginia	39.4
Fouls Per Game (351 ranked)	98	9	15.9	Creighton	11.3	Miami (FL)	12.9
Free Throw Attempts Per Game (351 ranked)	222	10	18.3	High Point Winthrop	27.3 27.3	North Carolina	24.5
Free Throw Percentage (351 ranked)	8	2	78.9	Villanova	81.7	Wake Forest	80.2
Free Throws Made Per Game (351 ranked)	130	6	14.5	High Point	21.3	North Carolina	18.3
Rebound Margin (351 ranked)	180	10	0.9	Saint Mary's (CA)	11.7	North Carolina	6.8
Rebounds (Defensive) Per Game (351 ranked)	221	13	24.83	UT Martin	30.88	North Carolina	29.17
Rebounds (Offensive) Per Game (351 ranked)	333	15	7.70	Texas A&M	18.09	North Carolina	12.25
Rebounds Per Game (351 ranked)	319	15	32.52	Florida	44.43	North Carolina	41.42
Scoring Defense (351 ranked)	110	5	69.4	Houston	54.7	Virginia	57.6
Scoring Margin (351 ranked)	132	9	4.5	Houston	18.9	Duke	13.0
Scoring Offense (351 ranked)	184	- 11	74.0	Alabama	90.3	North Carolina	82.5
Steals Per Game (351 ranked)	309	13	5.3	UTEP	11.8	Syracuse	9.4
Three Point Attempts Per Game (351 ranked)	115	5	23.4	North Florida	33.3	Pittsburgh	26.9
Three Point Percentage (351 ranked)	74	5	36.1	Kentucky	41.0	Virginia	38.1
Three Point Percentage Defense (351 ranked)	191	9	33.6	N.C. Central	25.8	North Carolina	29.9
Three Pointers Per Game (351 ranked)	86	4	8.4	North Florida	12.0	Pittsburgh	9.1
Turnover Margin (351 ranked)	189	10	0.1	Houston	7.4	Virginia	4.8
Turnovers Forced Per Game (351 ranked)	192	6	11.96	UTEP	19.17	Florida St.	15.22
Turnovers Per Game (351 ranked)	164	9	11.8	Virginia Virginia	8.4	Virginia	8.4
Winning Percentage (350 ranked)	156	10	56.5	Grand Canyon Purdue UConn		North Carolina Virginia	79.2 79.2

# **GAMES STARTED**


	Streak	23-24	Career	ACC
Hunter Cattoor	7	22	93	50
MJ Collins	9	17	33	23
Sean Pedulla	11	21	55	32
Mekhi Long	-	5	69	2
Patrick Wessler	-	-	-	
Brandon Rechsteir	ner -	2	2	
John Camden	-	-	-	
Jaydon Young	-	-	-	
Lynn Kidd	23	23	28	15
Tyler Nickel	-	7	7	3
Robbie Beran	9	18	118	10
Michael Ward	-	-	-	
Mylyjael Poteat	-	-	3	
Conner Venable	-	-	-	_



# **NON-CONFERENCE BREAKDOWN**

NET	Result
360	W, 100-55
43	L, 77-79
294	W, 60-44
162	W, 98-76
75	W, 82-75
5	W, 71-62
6	L, 50-84
21	L, 57-74
317	W, 71-50
116	W, 73-51
301	W, 77-55
	360 43 294 162 75 5 6 21 317





### **SEASON BREAKDOWN**

## **TECH'S RECORD WHEN...**

0	2023-24
Overall	13-10
ACC At home	5-7
At home On the road	10-2 1-6
At neutral sites	2-2
After a win	8-5
After a loss	4-5
In overtime	0-0
vs. ranked opponents	1-2
Winning the opening tip	7-4
Losing the opening tip	6-6
Decided by 1-4 points or OT	0-3
Decided by 5-10 points	5-4
Decided by 11-20 points	3-
Decided by 21+ points	5-2
Leading at half	13-4
Tied at half	0-0
Trailing at half	0-6
VT shoots 50% or better	6-
VT shoots 40-49.9%	6-6
VT shoots less than 40%	1-3
VT out-shoots opponent Opp. out-shoots VT	10-4
Opp. out-shoots vi	3-6 8-9
Opp. shoots less than 40%	5-
VT out-rebounds opponent	<u></u>
Opp. out-rebounds VT	5-7
Rebounds are tied	0-0
VT has more FT attempts	11-3
Opp. has more FT attempts	2-7
VT makes more 3-pointers	8-6
Opp. makes more 3-pointers	5-4
VT wins turnover battle	8-3
Opp. wins turnover battle	4-6
Turnovers are tied	1-1
VT scores 100+	1-0
VT scores 90-99 points VT scores 80-89 points	2-0 3-0
VT scores 70-79 points	6-4
VT scores 60-69 points	1-3
VT scores 50-59 points	0-3
VT scores < 50 points	0-0
Opp. scores > 99 points	0-0
Opp. scores 90-99 points	0-0
Opp. scores 80-89 points	0-3
Opp. scores 70-79 points	
Opp. scores 60-69 points	3-
Opp. scores 50-59 points	4-0
Opp. scores < 50 points	1-0
Playing on Monday Playing on Tuesday	1-
Playing on Tuesday	1-0
Playing on Wednesday	2-2
Playing on Thursday	2-0
Playing on Friday Playing on Saturday	1- 4-5
Playing on Saturday Playing on Sunday	4-5 2-
In November	<u>2-</u> 5-3
In December	
In January In February	0-2
In March	0-0
Playing during the day	3-4
Playing at night	10-6
Wearing White	9-3
Wearing White Wearing Maroon	0-3
Wearing Orange	2-3
Wearing Black	2-

### **STARTING LINEUPS**

W/L	
9-6 Sean Pedulla, Hunter Cattoor, MJ Collins, Robbie Beran,	Lynn Kidd
0-1 Sean Pedulla, Hunter Cattoor, MJ Collins, Mekhi Long, Ly	nn Kidd
1-1 Sean Pedulla, Hunter Cattoor, Tyler Nickel, Robbie Beran	, Lynn Kidd
1-1 Sean Pedulla, Hunter Cattoor, Tyler Nickel, Mekhi Long, L	ynn Kidd
0-1 Sean Pedulla, MJ Collins, Tyler Nickel, Robbie Beran, Lyn	n Kidd
2-0 Brandon Rechsteiner, Hunter Cattoor, Tyler Nickel, Mekhi	Long, Lynn Kidd

### Margin of Victory/Defeat

	- 1	2	3	4	5	6	/	8	9	10	11-19	20+
Wins	-	-	-	-	1	1	2	-	1	-	3	5
Losses	-	1	1	1	-	-	-	3	-	1	1	2

### Most First Half Points Most Second Half Points

 Virginia Tech
 53 vs. Clemson (1/10/24)
 Virginia Tech
 55 (2x), last vs. Wofford (11/19/23)

 Opponents
 44 (2x), last by Clemson (1/10/24)
 Opponents
 56 by Miami (2/3/24)

**Fewest Second Half Points** 

**Largest Margin of Victory** 

### **Fewest First Half Points**

 Virginia Tech
 18 at Virginia (1/17/24)
 Virginia Tech
 26 vs. FAU (11/26/23)

 Opponents
 16 by Campbell (11/15/23)
 Opponents
 26 by American (12/21/23)

### Largest Halftime Lead

Virginia Tech 26 vs. Coppin State (11/6/23) Virginia Tech 45 vs. Coppin State (11/6/23) Opponents 20 by Wake Forest (12/30/23) Opponents 34 by FAU (11/26/23)

### **MISCELLANEOUS**

How 1st Points Were Sc	ored	Rebounds Leader		Blocks Leader		15+ Rebounds	
Layup	5	Robbie Beran	4	Robbie Beran	14	Lynn Kidd	1
3FG	8	<b>Hunter Cattoor</b>	1	<b>Hunter Cattoor</b>	3		
Jumper	4	Lynn Kidd	11	MJ Collins	1	20+ Rebounds	
Dunk	2	Mekhi Long	5	Lynn Kidd	7	-	-
Free Throw	4	Sean Pedulla	5	Mekhi Long	2		
Tip-in	-	Mylyjael Poteat	2	Tyler Nickel	2	5+ Assists	
				Sean Pedulla	1	Hunter Cattoor	1
Scored VT's 1st Poi		Assists Leader		Mylyjael Poteat	4	MJ Collins	2
Robbie Beran	3	Robbie Beran	2	Patrick Wessler	1	Sean Pedulla	11
Hunter Cattoor	6	Hunter Cattoor	3			Brandon Rechsteiner	· 1
MJ Collins	2	MJ Collins	4	10+ Points		Jaydon Young	1
Lynn Kidd	5	Lynn Kidd	3	Robbie Beran	4		
Tyler Nickel	1	Mekhi Long	1	Hunter Cattoor	20	10+ Assists	
Sean Pedulla	6	Tyler Nickel	3	MJ Collins	5	Sean Pedulla	1
		Sean Pedulla	15	Lynn Kidd	16	Brandon Rechsteiner	· 1
First Off VT Bench		Mylyjael Poteat	1	Tyler Nickel	11		
Robbie Beran	2	Brandon Rechstein	er 5	Brandon Rechstei	ner 1	5+ Steals	
MJ Collins	1	Patrick Wessler	1	Sean Pedulla	15	-	-
Mekhi Long	11	Jaydon Young	1	Mylyjael Poteat	2		
Tyler Nickel	5					5+ Blocks	
Mylyjael Poteat	16	Steals Leader		20+ Points		-	-
Brandon Rechstein	er 2	Robbie Beran	6	MJ Collins	1		
		Hunter Cattoor	9	Lynn Kidd	3	<b>Double-Doubles</b>	
Points Leader		MJ Collins	5	Tyler Nickel	1	Lynn Kidd	4
Hunter Cattoor	9	Lynn Kidd	4	Sean Pedulla	5	Sean Pedulla	2
MJ Collins	2	Mekhi Long	3				
Lynn Kidd	7	Tyler Nickel	6	30+ Points		Triple-Doubles	
Sean Pedulla	8	Sean Pedulla	7	Lynn Kidd	1	-	-
Mylyjael Poteat	1	Mylyjael Poteat	1	Sean Pedulla	2		
		Brandon Rechstein					
		Jaydon Young	2	10+ Rebounds			
				Robbie Beran	1		
				Lynn Kidd	5		

Sean Pedulla

### **THE LAST TIME**

### **LAST TIME VIRGINIA TECH...**

FROM THE STREET THE ST	
Scored 100+ points and won	100-55, vs. Coppin State, 11/6/23
Scored 100+ points and lost	100-104 (20T), vs. Maryland, 2/27/10
Played in OT	65-70 (OT), at Boston College, 12/21/22
Played in consecutive OTs	82-77 (OT), vs. UAB, 11/28/15;
Discord in 201	79-81 (OT), vs. Northwestern, 12/1/15
Played in 20T	79-77 (20T), vs. North Carolina, 1/22/20
Played in 3OT	95-102 (30T), vs. Miami (Fla.), 2/19/20
Scored 100+ points Scored 90-99 points	100-55, vs. Coppin State, 11/6/23 91-67, vs. Georgia Tech, 1/27/24
Scored 80-89 points	84-78, at NC State, 1/20/24
Scored 70-79 points	74-82, at Miami, 2/3/24
Scored 60-69 points	66-74, at Notre Dame, 2/10/24
Scored 50-59 points	57-65, at Virginia, 1/17/24
Scored 40-49 points	47-24, at #23 NC State, 2/2/19
Scored 30-39 points	39-65, at #19 Virginia, 1/4/20
Scored 20-29 points	27-40, at McGuire Hospital, 2/2/46
Scored 10-19 points	16-45, at Virginia, 1/30/39
Scored less than 10 points	9-29, vs. North Carolina, 1/12/35
Allowed 100+ points	95-102 (3OT), vs. Miami (Fla.), 1/19/20
Allowed 90-99 points	77-97, vs. NC State, 3/8/23
Allowed 80-89 points	74-82, at Miami, 2/3/24
Allowed 70-79 points	66-74, at Notre Dame, 2/10/24
Allowed 60-69 points	91-67, vs. Georgia Tech, 1/27/24
Allowed 50-59 points	77-55, vs. American, 12/21/23
Allowed 40-49 points	60-44, vs. Campbell, 11/15/23
Allowed 30-39 points	65-39, vs. Radford, 11/15/21
Allowed 20-29 points	47-24, at #23 NC State, 2/2/19
Allowed 10-19 points Allowed less than 10 points	60-19, vs. Lynchburg, 1/9/46 28-9, vs. Hampden-Sydney, 1/17/1923
Scored at least 60 points in a half	66, 2nd Half, vs. The Citadel, 11/12/17
Largest margin of victory	83, vs. Randolph-Macon (87-4), 1/10/1911
Largest margin of victory in ACC	38, vs. Wake Forest (84-46), 2/27/21
Defeated a ranked opponent on the road	47-24, at #23 NC State, 2/2/19
Defeated a ranked opponent at home	87-72, vs. #21 Clemson, 1/10/24
Defeated a ranked opponent on a neutral court	82-67, vs. #7 Duke, 3/12/22
Defeated a defending national champion	65-51, vs. #8 Virginia, 1/30/21
Held opponent without a double-figure scorer	65-39, vs. Radford, 11/15/21
Failed to have a double-figure scorer	41-57, vs. Temple, 2/25/96
Had 5 or more players score in double figures	5, vs. Georgia Tech, 1/27/24
Had 6 or more players score in double figures	vs. Cornell, 12/8/21
Had 7 or more players score in double figures	vs. Cornell, 12/8/21
Did not make a 3FG	at Providence, 2/1/03
Opponent did not make a 3FG	vs. Virginia, 2/14/22
Did not shoot a FT in the first half	vs. Miami, 1/13/24
Did not shoot a FT in the second half	at #10 Virginia, 1/18/23
Opponent did not shoot a FT	vs. Merrimack, 11/21/21
Opponent did not make a FT	vs. Florida State, 3/4/23
Held an opponent under 10 points in a half	9, vs. Eastern Michigan (1H), 12/22/11
Held an opponent under 20 points in a half	17, vs. Pitt (1H), 2/7/22 10, vs. Wake Forest, 2/27/21
Had double-figure blocked shots  Came back from a double-figure deficit to win	12, vs. Boise State, 11/23/23
Lost a double-digit lead	10, at Miami, 2/3/24
Led by 20 or more points at halftime	26, vs. Coppin State, 11/6/23
Had 20-29 assists in a game	23, vs. Georgia Tech, 1/27/24
Had 30 or more assists	36, vs. The Citadel, 11/12/17
Held a team under 20 percent from the floor	16.7%, at No. 23/22 NC State, 2/2/19
Held a team under three made FGs in a half	2, vs. Notre Dame, 1/10/21
Won an ACC Tournament Championship	82-67, vs. #7 Duke, 3/12/22
Won an NCAA Tournament game	67-58, vs. Liberty, 3/24/19

# WHAT'S A HOKIE?

The answer leads all the way back to 1896 when Virginia Agricultural and Mechanical College changed its name to Virginia Polytechnic Institute. With the change came the necessity for writing a new cheer and a contest for such a purpose was held by the student body.

Senior O.M. Stull won first prize for his "Hokie" yell which is still used today. Later, when asked if "Hokie" had any special meaning, Stull explained the word was solely the product of

his imagination and was used only as an attention-getter for his yell. It soon became a nickname for all Tech teams and for those people loyal to Tech athletics.

The official university school colors - Chicago Maroon and Burnt Orange - also were introduced in 1896. The colors were chosen by a committee because they made a 'unique combination' not worn elsewhere at the time. The official definition of "Hokie" is "a loyal Virginia Tech Fan."



# **OUR NAME**

When referring to our name, we ask that you use Virginia Tech, Hokies or Tech - and not 'Vah Tech.' Thank you!

### THE LAST TIME

### LAST TIME A VIRGINIA TECH PLAYER...

Recorded a double-double	Sean Pedulla (33 pts./10 rebs.), vs. Miami, 1/13/24
Recorded a triple-double	Justyn Mutts (12 pts./14 rebs./11 ast.), vs. Syracuse, 2/12/22
Two Tech players recorded double-doubles in same game	Sean Pedulla (15 pts./10 asts.) & Lynn Kidd (14 pts./11 rebs.), vs. Coppin State,
	11/6/23
Two Tech players recorded double-doubles in consecutive games	vs. North Carolina (ACC Tournament), 3/13/09;
	vs. Duquesne (NIT), 3/18/09
Had five or more steals	Sean Pedulla (5), at Georgia Tech, 2/15/23
Had 10 or more assists in a game	Brandon Rechsteiner (11), vs. American, 12/21/23
Had 20 or more rebounds in a game	Jeff Allen (21), vs. Longwood, 12/14/08
Two Tech players with double-figure rebounds	Grant Basile (10) and Lynn Kidd (10), vs. Delaware State, 11/7/22
Two Tech players had five or more assists	Sean Pedulla (5) & Hunter Cattoor (5), vs. Georgia Tech, 1/27/24
Three Tech players had five or more assists	Justyn Mutts (8), Hunter Cattoor (8) & Grant Basile (5),
	vs. Syracuse, 1/28/23
Four Tech players had five or more assists	Kerry Blackshear Jr. (8), Devin Wilson (7), Justin Robinson (7) &
	Chris Clarke (5), vs. The Citadel, 11/12/17
Three Tech players made five or more 3FG	Nahiem Alleyne (5), Jalen Cone (5) & Isaiah Wilkins (5),
	vs. Delaware State, 11/20/19
Eight or more Tech players made a 3FG	8 players, at Pitt, 2/5/22
Two Tech players scored 20 or more points	Sean Pedulla (32) & Tyler Nickel (24), vs. #21 Clemson, 1/10/24
Three Tech players scored 20 or more points	Nickeil Alexander-Walker (25), Ahmed Hill (23) & Justin Robinson (23),
T T	vs. #23 Purdue, 11/18/18
Two Tech players scored 20 or more points in consecutive games	Nickeil Alexander-Walker & Kerry Blackshear Jr., 11/10/17 & 11/12/17
Tech player scored 30 or more points in consecutive games	Sean Pedulla, 1/10/24 & 1/13/24
Tech freshman scored 20 or more points in a game	Sean Pedulla (20), at Florida State, 1/29/22
Three Tech freshmen scored in double figures in a game	Hunter Cattoor (14), Jalen Cone (11) & Lander Nolley II (10),
Table for all and a second in the second in	vs. North Carolina, 3/10/20
Four Tech freshmen scored in double figures in a game	Landers Nolley II (21), Tyrece Radford (21), Jalen Cone (15) &
Task player seemed 70, 70 paints in a game	Nahiem Alleyne (10), at Wake Forest, 1/14/20
Tech player scored 30-39 points in a game	Sean Pedulla (33), vs. Miami, 1/13/24
Tech player scored 40-49 points in a game	Dorenzo Hudson (41), vs. Seton Hall, 1/2/10
Tech player scored 50+ points in a game	Bimbo Coles (51), vs. Southern Miss, 2/6/88
Tech player had consecutive double-doubles	Justyn Mutts, 11/17/22, 11/18/22
Tech player had three consecutive double-doubles	Keve Aluma, 1/27/21, 1/30/21, 2/3/21
Tech freshman had consecutive double-doubles	Kerry Blackshear Jr., 12/13/15, 12/19/15
Tech allowed a triple-double	Dennis Smith Jr. (27 pts./11 rebs./11 ast.), at NC State, 1/4/17
Tech had a walk-on score double figures	Christian Beyer (13), vs. Alabama A&M, 12/14/14





### **CAREER RECORDS**

Overall Record	385-305
Conference Games	215-169
Non-Conference Games	165-133
Conference Tournament	25-15
NCAA Tournament	1-7
Overtime Games	20-17
One-Point Games	12-15
vs. AP Top 25	10-31

### **VS. CURRENT ACC HEAD COACHES**

Canah	AII	VT	Maffaud
Coach	AII	VT	Wofford
Earl Grant	1-3	1-3	
Brad Brownell	5-5	5-3	0-2
Jon Scheyer	1-2	1-2	
Leonard Hamilton	2-2	2-2	
<b>Damon Stoudamire</b>	1-0	1-0	-
Kenny Payne	2-0	2-0	-
Jim Larrañaga	4-8	3-7	1-1
Kevin Keatts	3-3	3-3	-
Hubert Davis	2-2	2-2	-
Micah Shrewsberry	1-1	1-1	-
Jeff Capel III	4-1	4-1	-
Adrian Autry	0-0	-	-
Tony Bennett	3-6	3-5	0-1
Steve Forbes	8-6	2-3	6-3
Total	37-39	30-32	7-7

### vs. Coach Young

vs. couch roung	
Earl Grant	3-1 at BC
Brad Brownell	5-5 at Clemson
Jon Scheyer	2-1 at Duke
Leonard Hamilton	2-2 at Florida State
Damon Stoudamire	0-1 at Georgia Tech
Kenny Payne	0-2 at Louisville
Jim Larrañaga	0-1 at GMU; 8-3 at Miami
Kevin Keatts	3-3 at NC State
Hubert Davis	2-2 at UNC
Micah Shrewsberry	1-0 at ND; 0-1 at Penn St.
Jeff Capel III	1-4 at Pitt
Adrian Autry	0-0 at Syracuse
Tony Bennett	6-3 at UVA
Steve Forbes	3-6 at ETSU; 3-2 at Wake

# ► COACH YOUNG: CAREER BREAKDOWN

Season	School	Ove	erall	Confe	rence	Finish	Postseason	Ranking	RPI/NET
2002-03	Wofford	14-15	.483	8-8	.500	T6th	-	-/-	219
2003-04	Wofford	9-20	.310	4-12	.250	T10th	-	-/-	273
2004-05	Wofford	14-14	.500	7-9	.438	8th	-	-/-	225
2005-06	Wofford	11-18	.379	6-9	.400	9th	-	-/-	287
2006-07	Wofford	10-20	.333	5-13	.278	T9th	-	-/-	295
2007-08	Wofford	16-16	.500	8-12	.400	8th	-	-/-	191
2008-09	Wofford	16-14	.533	12-8	.600	4th	-	-/-	177
2009-10	Wofford	26-9	.743	15-3	.833	1st	NCAA First Round	-/-	73
2010-11	Wofford	21-13	.618	14-4	.778	T1st	NCAA First Round	-/-	105
2011-12	Wofford	19-14	.576	12-6	.667	T2nd	CBI	-/-	178
2012-13	Wofford	13-19	.406	7-11	.389	T8th	-	-/-	253
2013-14	Wofford	20-13	.606	11-5	.688	T3rd	NCAA First Round	-/-	152
2014-15	Wofford	28-7	.800	16-2	.889	1st	NCAA First Round	RV/-	49
2015-16	Wofford	15-17	.469	11-7	.611	T3rd	-	-/-	202
2016-17	Wofford	16-17	.485	10-8	.556	T4th	-	-/-	189
2017-18	Wofford	21-13	.618	11-7	.611	T4th	CIT	-/-	141
2018-19	Wofford	30-5	.857	18-0	1.000	1st	NCAA Second Round	19/18	14
Totals	17 Seasons 2	99-244	.551	175-124	.585				
2019-20	Virginia Tech	16-16	.500	7-13	.350	T10th	-	-/-	92
2020-21	Virginia Tech	15-7	.682	9-4	.692	3rd	NCAA First Round	25/RV	51
2021-22	Virginia Tech	23-13	.639	11-9	.550	7th	NCAA First Round	RV/RV	27
2022-23	Virginia Tech	19-15	.559	8-12	.400	11th	NIT First Round	-/-	75
2023-24	Virginia Tech	13-10	.565	5-7	.417	-	-	-/-	62
Totals	5 Seasons	86-61	.585	40-45	.471				
Overall	22 Seasons 3	85-305	.558	215-169	.560				

# ► THE YOUNG FILE

Born	5/1/1963
Hometown	Radford, Virginia
Wife	Margaret
Children	Cooper, Davis
Education	Emory & Henry, 1986
Joined Tech Staff	4/7/2019
Years as College Head Co	oach 22
Years as College Coach	38

### **Coaching Career**

<u>1986-88</u>	Assistant Coach, Emory & Henry
1988-89	Graduate Assistant, Radford
1989-98	Assistant Coach, Wofford
1998-02	Associate Head Coach, Wofford
2002-19	Head Coach, Wofford
2019-pr.	Head Coach, Virginia Tech

## **►** ACCOMPLISHMENTS

Seven NCAA Tournaments

2022, 2021, 2019, 2015, 2014, 2011, 2010

One ACC Tournament Championship 2022

**Five SoCon Tournament Championships** 2019, 2015, 2014, 2011, 2010

Four SoCon Regular-Season Titles 2019, 2015, 2011, 2010

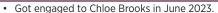
**Two-time National Coach of the Year** 2019 (Sporting News), 2010 (Hugh Durham)

**Three AP All-America Selections** 

Fletcher Magee (2018-19), Karl Cochran (2014-15), Noah Dahlman (2009-10)

# O HUNTER CATTOOR

GRADUATE STUDENT Guard | 6-3 | 200 | M.A. in Education, Liberal Arts and Human Sciences Orlando, Florida | Bishop Moore



Last name pronounced: cuh-TOUR

- 2022 ACC Tournament MVP; 31 points vs. Duke in title game.
- MVP of Basketball Hall of Fame Shootout vs. St. Bonaventure.
- One of Tech's top threats from three.
- Had 12 games of hitting three or more 3FGs in back-to-back seasons (2020-22).
- Reached double-figure scoring 17 times as a junior.
- Erupted for nine 3-pointers (tied single-game program record) at Florida State, which was the turning point in the Hokies' 2021-22 season.
- Originally committed to Wofford, but signed with the Hokies after Virginia Tech's hiring of Mike Young.
- Four-year letterwinner at Bishop Moore High School.
- Scored 1,420 points in high school. Was a 3-star recruit (247 Sports).
- Also played quarterback on Bishop Moore's football team.
- Wants to coach basketball when playing career is over.

# **SEASON/CAREER BESTS**

### **POINTS**

Season 19 (5x), last at Miami (2/3/24) Career 31 vs. Duke (3/12/22)

### REBOUNDS

Season 6 (2x), last at Wake Forest (12/30/23) 9 vs. Radford (11/15/21) Career

### **ASSTSTS**

Season 5 vs. Georgia Tech (1/27/24) Career 8 vs. Syracuse (1/28/23)

### **BLOCKS**

Season 1(4x), last vs. Boston College (1/23/24) Career 3 vs. Wake Forest (2/27/21)

3 (2x), last vs. Boston College (1/23/24) Season 4 (2x), last vs. Miami (2/21/23) Career

### MINUTES

40 vs. South Carolina (11/10/23) Season 40 (4x), last vs. South Car. (11/10/23) Career

### FIELD GOALS MADE

7 at Notre Dame (2/10/24) Season Career 11 vs. Duke (3/12/22)

### **FIELD GOALS ATTEMPTED**

16 at Notre Dame (2/10/24) Season Career 16 (2x), last at Notre Dame (2/10/24)

### **3-PT. FIELD GOALS MADE**

5 (3x), last at Miami (2/3/24) Season 9 at Florida State (1/29/22) Career

### **3-PT. FIELD GOALS ATTEMPTED**

11 (2x), last at Notre Dame (2/10/24) Season 11 (3x), last at Notre Dame (2/10/24)

### **FREE THROWS MADE**

8 at NC State (1/20/24) Season Career 8 at NC State (1/20/24)

### FREE THROWS ATTEMPTED

Season 10 at NC State (1/20/24) 10 at NC State (1/20/24)

### 2023-24 GAME-BY-GAME STATS

	Total 3-Pointers I		Free throws		Rebounds															
Opponent	Date	GS	MIN	FG-FGA	PCT	3FG-3FGA	PCT	FT-FTA	PCT	OFF	DEF	тот	AVG	PF	Α	то	BLK	STL	PTS	AVG
Coppin St.	11/06/2023	*	26:17	3-5	.600	3-5	.600	4-4	1.000	0	2	2	2.0	2	4	1	1	1	13	13.0
vs South Carolina	11/10/2023	*	40:00	4-12	.333	3-10	.300	2-2	1.000	0	4	4	3.0	3	0	0	0	0	13	13.0
Campbell	11/15/2023	*	35:01	4-11	.364	4-9	.444	0-0	.000	0	4	4	3.3	0	0	0	0	0	12	12.7
Wofford	11/19/2023	*	28:48	5-8	.625	4-7	.571	3-3	1.000	0	2	2	3.0	2	3	2	0	1	17	13.8
vs Boise St.	11/23/2023	*	36:51	5-11	.455	5-10	.500	4-5	.800	0	1	1	2.6	3	1	1	0	1	19	14.8
vs Iowa St.	11/24/2023	*	25:42	4-9	.444	3-7	.429	7-8	.875	0	3	3	2.7	5	1	1	0	1	18	15.3
vs Fla. Atlantic	11/26/2023	*	30:55	4-13	.308	0-8	.000	3-3	1.000	0	0	0	2.3	2	0	2	0	0	11	14.7
at Auburn	11/29/2023	*	31:57	4-11	.364	1-6	.167	7-9	.778	1	5	6	2.8	3	1	3	0	0	16	14.9
Louisville	12/03/2023	*	38:27	3-6	.500	1-3	.333	5-5	1.000	1	2	3	2.8	2	2	2	0	3	12	14.6
Valparaiso	12/09/2023	*	33:26	5-9	.556	3-6	.500	6-6	1.000	0	3	3	2.8	1	3	2	0	1	19	15.0
Vermont	12/16/2023	*	21:44	3-8	.375	2-5	.400	2-2	1.000	0	2	2	2.7	2	1	1	1	2	10	14.5
American	12/21/2023	*	27:26	3-6	.500	2-5	.400	1-2	.500	0	2	2	2.7	3	2	1	1	2	9	14.1
at Wake Forest	12/30/2023	*	32:36	5-7	.714	1-3	.333	3-3	1.000	0	6	6	2.9	3	2	1	0	0	14	14.1
at Florida St.	01/06/2024	*	37:42	6-8	.750	5-6	.833	2-2	1.000	1	4	5	3.1	1	1	2	0	1	19	14.4
Clemson	01/10/2024	*	13:52	0-0	.000	0-0	.000	0-0	.000	0	0	0	2.9	1	1	1	0	1	0	13.5
at Virginia	01/17/2024	*	38:23	5-10	.500	2-5	.400	0-0	.000	0	4	4	2.9	4	3	1	0	2	12	13.4
at NC State	01/20/2024	*	33:22	4-8	.500	3-6	.500	8-10	.800	0	4	4	3.0	1	2	1	0	1	19	13.7
Boston College	01/23/2024	*	35:32	4-6	.667	3-5	.600	6-6	1.000	0	3	3	3.0	1	3	2	1	3	17	13.9
Georgia Tech	01/27/2024	*	38:07	4-7	.571	3-6	.500	0-1	.000	0	4	4	3.1	3	5	1	0	1	11	13.7
Duke	01/29/2024	*	39:28	5-8	.625	2-4	.500	3-3	1.000	0	0	0	2.9	1	0	0	0	1	15	13.8
at Miami (FL)	02/03/2024	*	37:21	6-13	.462	5-11	.455	2-3	.667	1	0	1	2.8	4	3	0	0	0	19	14.0
at Notre Dame	02/10/2024	*	35:07	7-16	.438	4-11	.364	0-0	.000	0	2	2	2.8	1	2	1	0	1	18	14.2
Totals		22	718:05	93-192	.484	59-138	.428	68-77	.883	4	57	61	2.8	48	40	26	4	23	313	14.2

### **Player Averages**

Games Played	Minutes/ game	Points/ game	FG Pct	3FG Pct	FT Pct	Rebounds/ game	Assists/ game	Turnovers/ game	Assist/Turnover ratio	Steals/ game	Blocks/ game
22	32.6	14.2	48.4	42.8	88.3	2.8	1.8	1.2	1.5	1.0	0.2

### PRODUCTION TRACKER

	This Season	Career
Scored 10+ Points	20	75
Scored 20+ Points	-	6
Led Tech in Scoring	9	20
Made 3+ 3FGs	13	53
Led Tech in 3FGM	13	59
Shot over 40% from 3	15	80
Had a Double-Double	-	-
Had Multiple Assists	12	69
Had Multiple Steals	5	38



SEASON	TEAM	GP-GS	MIN/AVG	FG-FGA	FG%	3FG-3FGA	3FG%	FT-FTA	FT%	OFF	DEF	тот	AVG	PF-FO	Α	то	BLK	STL	PTS	AVG
2019-20	VT	31-3	628/20.3	69-165	.418	51-127	.402	14-22	.636	4	73	77	2.5	44-0	35	16	4	31	203	6.5
2020-21	VT	22-2	492/22.3	57-125	.456	39-90	.433	34-43	.791	2	39	41	1.9	34-1	30	26	11	20	187	8.5
2021-22	VT	36-36	1183/32.9	121-278	.435	83-199	.417	36-50	.720	12	131	143	4.0	80-0	73	36	6	39	361	10.0
2022-23	VT	30-30	1024/34.1	104-242	.430	78-184	.424	39-51	.765	8	104	112	3.7	56-0	71	28	4	30	325	10.8
2023-24	VT	22-22	718/32.6	93-192	.484	59-138	.428	68-77	.883	4	57	61	2.8	48-1	40	26	4	23	313	14.2
TOTA	AL	141-93	4045/28.7	444-1002	.443	310-738	.420	191-243	.786	30	404	434	3.1	262-2	249	132	29	143	1389	9.9

# 2 MJ COLLINS

### **SOPHOMORE** Guard | 6-4 | 195 | Communication

Clover, South Carolina | Combine Academy



- Should see a jump in production as a sophomore; has focused a great deal of time on his 3-point shot in the offseason.
  - Coach Young would like to see MJ defend the opponent's best guard, taking that load off Cattoor.
  - Hit the game-winning shot against Duke on Jan. 23, 2023.
  - A two-year letterwinner at Westminster Catawba before transferring to Combine Academy for his
  - Combine ended the season ranked No. 20 in the country with a 25-5 record and a state championship in 2021-22.
- All-state, all-conference and the Male Athlete of the Year after averaging 23 points per game as a
- Tabbed the second-best player in the state of South Carolina and the 27th-best combo guard nationally, according to 247Sports.
- Four-star recruit and ranked 22nd at his position by ESPN.
- · Chose the Hokies over Clemson, Oklahoma, Providence, South Florida and East Tennessee State.
- · His sister, Reneazia, won three state championships in track.

### **SEASON/CAREER BESTS**

### **POINTS**

Season 20 vs. Louisville (12/3/23) 20 vs. Louisville (12/3/23) Career

### REBOUNDS

Season 7 vs. Miami (1/13/24) 8 vs. UNC (12/4/22) Career

### ASSTSTS

Season 7 vs. Clemson (1/10/24) Career 7 vs. Clemson (1/10/24)

### **BLOCKS**

Season 1 (2x), last vs. Duke (1/29/24) Career 1 (2x), last vs. Duke (1/29/24)

4 vs. Iowa State (11/24/23) Season 4 vs. Iowa State (11/24/23) Career

### MINUTES

35 (2x), last at Notre Dame (2/10/24) Season 36 vs. Pitt (2/18/23) Career

### FIELD GOALS MADE

7 vs. Duke (1/29/24) Season Career 7 vs. Duke (1/29/24)

### FIELD GOALS ATTEMPTED

Season 13 vs. Duke (1/29/24) 13 vs. Duke (1/29/24) Career

### **3-PT. FIELD GOALS MADE**

Season 3 (2x), last vs. Duke (1/29/24) 3 (3x), last vs. Duke (1/29/24) Career

### **3-PT. FIELD GOALS ATTEMPTED**

6 (2x), last vs. Duke (1/29/24) Season 6 (2x), last vs. Duke (1/29/24)

### **FREE THROWS MADE**

7 vs. Louisville (12/3/23) Season 7 vs. Louisville (12/3/23) Career

### FREE THROWS ATTEMPTED

7 vs. Louisville (12/3/23) Season 7 vs. Louisville (12/3/23)

### 2023-24 GAME-BY-GAME STATS

				Tota	ı	3-Point	ers	Free ti	irows	F	Rebo	unds	•							
Opponent	Date	GS	MIN	FG-FGA	PCT	3FG-3FGA	PCT	FT-FTA	PCT	OFF	DEF	тот	AVG	PF	Α	то і	BLK	STL	PTS	AVG
Coppin St.	11/06/2023	*	21:31	1-8	.125	0-3	.000	4-4	1.000	1	1	2	2.0	2	2	0	0	1	6	6.0
vs South Carolina	11/10/2023	*	17:51	1-3	.333	0-0	.000	0-0	.000	0	0	0	1.0	1	2	0	0	2	2	4.0
Campbell	11/15/2023	*	32:44	2-10	.200	0-3	.000	0-0	.000	0	3	3	1.7	0	4	1	1	2	4	4.0
Wofford	11/19/2023	*	26:23	2-5	.400	0-0	.000	2-2	1.000	0	3	3	2.0	1	3	0	0	0	6	4.5
vs Boise St.	11/23/2023	*	08:19	0-3	.000	0-1	.000	0-0	.000	0	0	0	1.6	3	0	0	0	0	0	3.6
vs Iowa St.	11/24/2023	*	27:46	1-8	.125	0-3	.000	2-2	1.000	1	4	5	2.2	1	3	2	0	4	4	3.7
vs Fla. Atlantic	11/26/2023	*	18:24	1-6	.167	0-1	.000	0-0	.000	0	0	0	1.9	0	0	2	0	3	2	3.4
Louisville	12/03/2023		23:49	5-10	.500	3-3	1.000	7-7	1.000	2	2	4	2.1	3	4	1	0	0	20	5.5
Valparaiso	12/09/2023		18:13	0-4	.000	0-2	.000	0-0	.000	0	1	1	2.0	1	1	2	0	0	0	4.9
American	12/21/2023		22:02	5-8	.625	1-3	.333	1-1	1.000	1	2	3	2.1	0	2	1	0	0	12	5.6
at Wake Forest	12/30/2023	*	19:33	0-3	.000	0-0	.000	0-0	.000	0	2	2	2.1	0	0	1	0	0	0	5.1
at Florida St.	01/06/2024		22:04	4-8	.500	2-5	.400	0-1	.000	1	3	4	2.3	1	1	1	0	0	10	5.5
Clemson	01/10/2024	*	32:39	1-5	.200	0-2	.000	0-0	.000	1	1	2	2.2	1	7	2	0	0	2	5.2
Miami (FL)	01/13/2024	*	34:17	1-6	.167	1-5	.200	3-4	.750	1	6	7	2.6	1	1	1	0	0	6	5.3
at Virginia	01/17/2024	*	33:59	1-3	.333	1-3	.333	0-0	.000	0	1	1	2.5	2	2	0	0	1	3	5.1
at NC State	01/20/2024	*	29:24	3-9	.333	1-3	.333	0-0	.000	1	2	3	2.5	1	1	3	0	1	7	5.3
Boston College	01/23/2024	*	33:10	5-12	.417	1-6	.167	0-0	.000	0	1	1	2.4	0	3	1	0	1	11	5.6
Georgia Tech	01/27/2024	*	33:39	3-9	.333	1-4	.250	0-0	.000	0	3	3	2.4	1	4	2	0	1	7	5.7
Duke	01/29/2024	*	33:57	7-13	.538	3-6	.500	0-0	.000	0	2	2	2.4	0	3	1	1	0	17	6.3
at Miami (FL)	02/03/2024	*	33:24	0-5	.000	0-3	.000	0-0	.000	0	3	3	2.5	1	3	0	0	1	0	6.0
at Notre Dame	02/10/2024	*	35:34	1-6	.167	0-4	.000	0-0	.000	1	2	3	2.5	2	5	1	0	0	2	5.8
Totals		17	558:42	44-144	.306	14-60	.233	19-21	.905	10	42	52	2.5	22	51	22	2	17	121	5.8

### **Player Averages**

Games Played	Minutes/ game	Points/ game	FG Pct	3FG Pct	FT Pct	Rebounds/ game	Assists/ game	Turnovers/ game	Assist/Turnover ratio	Steals/ game	Blocks/ game
21	26.6	5.8	30.6	23.3	90.5	2.5	2.4	1.0	2.3	0.8	0.1

### PRODUCTION TRACKER

	This Season	Career
Scored 10+ Points	5	8
Scored 20+ Points	1	1
Led Tech in Scoring	2	2
Made multiple 3FGs	3	7
Led Tech in 3FGM	2	4
Shot over 40% from 3	3	12
Had a Double-Double	-	-
Had Multiple Assists	13	29
Had Multiple Steals	4	6



SEASON	TEAM	GP-GS	MIN/AVG	FG-FGA	FG%	3FG-3FGA	3FG%	FT-FTA	FT%	OFF	DEF	TOT	AVG	PF-FO	Α	то	BLK S	STL	PTS	AVG
2022-23	VT	34-16	840/24.7	49-141	.348	18-68	.265	24-30	.800	16	64	80	2.4	46-0	49	18	0	12	140	4.1
2023-24	VT	21-17	559/26.6	44-144	.306	14-60	.233	19-21	.905	10	42	52	2.5	22-0	51	22	2	17	121	5.8
TOTA	AL.	55-33	1399/25.4	93-285	.326	32-128	.250	43-51	.843	26	106	132	2.4	68-0	100	40	2	29	261	4.7

# **3 SEAN PEDULLA**

JUNIOR Guard | 6-1 | 195 | Sports Media and Analytics Edmond, Oklahoma | Edmond Memorial



Enters Year 2 of starting at point guard for the Hokies.

Last name pronounced: puh-DOOL-uh

- Should emerge as a key leader on and off the court for Tech.
- Averaged 35.6 minutes per game as a sophomore a lot of responsibility and experience gained.
- Solid sharpshooter from downtown shot over 40% from three 18 times as a freshman.
- Posted a career-high 25 points vs. Florida State on March 4, 2023.
- Guided Edmond Memorial to three state tournaments.
- Two-time all-state selection and COAC Offensive Player of the Year that averaged 17.6 points a game
- Rated the 165th-best prospect in the 2021 class on 247Sports.
- Tabbed the second-best player in the state of Oklahoma and the 25th-best point guard nationally, according to 247Sports.
- Chose the Hokies over Minnesota and Oklahoma State.
- One of Dominic and Bernadette Pedulla's nine children. His siblings JJ, Edmund and Claire won state championships in high school basketball, while Brendan won a state championship in rugby.

### **SEASON/CAREER BESTS**

### **POINTS**

Season 33 vs. Miami (1/13/24) Career 33 vs. Miami (1/13/24)

### REBOUNDS

Season 10 vs. Miami (1/13/24) 10 vs. Miami (1/13/24) Career

### ASSTSTS

Season 10 vs. Coppin State (11/6/23) Career 8 vs. Delaware State (11/7/22)

### **BLOCKS**

Season 1 vs. Boston College (1/23/24) 1(8x), last vs. Boston College (1/23/24) Career

4 vs. Clemson (1/10/24) Season 5 at Georgia Tech (2/15/23) Career

### MINUTES

39 vs. Duke (1/29/24) Season 44 at Boston College (12/21/22) Career

### FIELD GOALS MADE

13 vs. Miami (1/13/24) Season 13 vs. Miami (1/13/24) Career

### FIELD GOALS ATTEMPTED

Season 23 vs. Miami (1/13/24) Career 23 vs. Miami (1/13/24)

### **3-PT. FIELD GOALS MADE**

6 vs. Clemson (1/10/24) Season 6 (3x), last vs. Clemson (1/10/24) Career

### **3-PT. FIELD GOALS ATTEMPTED**

13 vs. Miami (1/13/24) Season 13 vs. Miami (1/13/24) Career

### **FREE THROWS MADE**

9 vs. South Carolina (11/10/23) Season 10 vs. Texas (3/18/22) Career

### FREE THROWS ATTEMPTED

Season 11 vs. South Carolina (11/10/23) 11 vs. South Carolina (11/10/23)

### 2023-24 GAME-BY-GAME STATS

				Tota	ı	3-Pointe	ers	Free th	nrows	ı	Rebo	unds	;							
Opponent	Date	GS	MIN	FG-FGA	PCT	3FG-3FGA	PCT	FT-FTA	PCT	OFF	DEF	тот	AVG	PF	Α	то	BLK	STL	PTS	AVG
Coppin St.	11/06/2023	*	26:16	5-11	.455	3-7	.429	2-2	1.000	1	3	4	4.0	2	10	2	0	2	15	15.0
vs South Carolina	11/10/2023	*	38:29	7-13	.538	3-6	.500	9-11	.818	1	8	9	6.5	1	5	2	0	1	26	20.5
Campbell	11/15/2023	*	25:50	2-9	.222	0-3	.000	1-2	.500	0	2	2	5.0	4	5	1	0	2	5	15.3
Wofford	11/19/2023	*	23:01	9-16	.563	0-0	.000	1-2	.500	1	4	5	5.0	2	2	1	0	0	19	16.3
vs Boise St.	11/23/2023	*	36:08	5-16	.313	1-3	.333	7-8	.875	0	6	6	5.2	1	7	3	0	2	18	16.6
vs Iowa St.	11/24/2023	*	32:56	5-9	.556	5-7	.714	2-2	1.000	0	4	4	5.0	2	6	5	0	1	17	16.7
vs Fla. Atlantic	11/26/2023	*	27:02	5-16	.313	0-4	.000	1-1	1.000	0	1	1	4.4	2	1	2	0	0	11	15.9
at Auburn	11/29/2023	*	27:42	0-9	.000	0-2	.000	4-6	.667	1	1	2	4.1	1	1	7	0	1	4	14.4
Louisville	12/03/2023	*	26:19	2-6	.333	0-3	.000	4-6	.667	1	4	5	4.2	4	4	4	0	0	8	13.7
Vermont	12/16/2023	*	16:21	2-5	.400	1-4	.250	2-2	1.000	0	2	2	4.0	1	1	0	0	0	7	13.0
at Wake Forest	12/30/2023	*	19:26	2-8	.250	1-4	.250	0-0	.000	0	2	2	3.8	2	2	6	0	0	5	12.3
at Florida St.	01/06/2024	*	33:42	9-17	.529	3-6	.500	5-8	.625	0	2	2	3.7	4	2	4	0	0	26	13.4
Clemson	01/10/2024	*	34:33	9-16	.563	6-10	.600	8-8	1.000	0	4	4	3.7	0	7	2	0	4	32	14.8
Miami (FL)	01/13/2024	*	38:30	13-23	.565	5-13	.385	2-2	1.000	3	7	10	4.1	3	4	6	0	1	33	16.1
at Virginia	01/17/2024	*	32:47	6-16	.375	4-9	.444	2-2	1.000	1	5	6	4.3	2	5	7	0	0	18	16.3
at NC State	01/20/2024	*	36:11	5-10	.500	1-3	.333	2-3	.667	0	2	2	4.1	3	9	7	0	0	13	16.1
Boston College	01/23/2024	*	36:48	5-13	.385	2-7	.286	4-4	1.000	0	6	6	4.2	5	4	6	1	1	16	16.1
Georgia Tech	01/27/2024	*	35:25	3-8	.375	3-6	.500	0-0	.000	0	2	2	4.1	1	5	1	0	0	9	15.7
Duke	01/29/2024	*	38:28	4-15	.267	0-6	.000	4-5	.800	0	3	3	4.1	2	6	1	0	1	12	15.5
at Miami (FL)	02/03/2024	*	35:41	8-18	.444	3-10	.300	2-6	.333	2	3	5	4.1	4	5	7	0	1	21	15.8
at Notre Dame	02/10/2024	*	33:47	4-12	.333	1-2	.500	4-5	.800	0	2	2	4.0	2	3	6	0	2	13	15.6
Totals		21	655:22	110-266	.414	42-115	.365	66-85	.776	11	73	84	4.0	48	94	80	1	19	328	15.6

### **Player Averages**

Games Played	Minutes/ game	Points/ game	FG Pct	3FG Pct	FT Pct	Rebounds/ game	Assists/ game	Turnovers/ game	Assist/Turnover ratio	Steals/ game	Blocks/ game
21	31.2	15.6	41.4	36.5	77.6	4.0	4.5	3.8	1.2	0.9	0.0

### PRODUCTION TRACKER

	This Season	Career
Scored 10+ Points	15	51
Scored 20+ Points	5	12
Led Tech in Scoring	8	23
Made 3+ 3FGs	9	21
Led Tech in 3FGM	7	17
Shot over 40% from 3	8	41
Had a Double-Double	2	2
Had Multiple Assists	18	63
Had Multiple Steals	5	21



SEASON	TEAM	GP-GS	MIN/AVG	FG-FGA	FG%	3FG-3FGA	3FG%	FT-FTA	FT%	OFF	DEF	TOT	AVG	PF-FO	Α	то	BLK	STL	PTS	AVG
2021-22	VT	36-0	464/12.9	62-145	.428	34-76	.447	36-40	.900	6	36	42	1.2	54-2	47	31	1	21	194	5.4
2022-23	VT	34-34	1212/35.6	179-430	.416	67-195	.344	85-99	.859	14	109	123	3.6	95-4	130	71	6	41	510	15.0
2023-24	VT	21-21	655/31.2	110-266	.414	42-115	.365	66-85	.776	11	73	84	4.0	48-1	94	80	1	19	328	15.6
TOTA	\L	91-55	2331/25.6	351-841	.417	143-386	.370	187-224	.835	31	218	249	2.7	197-7	271	182	8	81	1032	11.3

# 4 MEKHI LONG

### **GRADUATE STUDENT** Forward | 6-7 | 200 | Leadership

Bryans Road, Md. | Old Dominion



- Versatile wing who has a knack for rebounding.
- Led the Sun Belt in double-doubles last season with 11.
- Averaged 10.7 points and 8.7 rebounds per game at ODU in 2022-23.
- Totaled 10 points and 11 rebounds against the Hokies in the Charleston Classic.

### **SEASON/CAREER BESTS**

### **POINTS**

Season 8 vs. Clemson (1/10/24) Career 25 vs. UMES (11/7/22)

### REBOUNDS

Season 9 vs. FAU (11/26/23)

Career 19 at Coastal Carolina (1/28/23)

### **ASSISTS**

Season 3 vs. Coppin State (11/6/23) Career 4 (3x), last vs. Va. Wesleyan (11/14/22)

### **BLOCKS**

Season 2 (2x), last vs. Clemson (1/10/24) Career 4 vs. Longwood (11/26/21)

### STEALS

Season 2 (3x), last vs. Louisville (12/3/23)

Career 5 vs. UAB (2/13/22)

### MINUTES

Season 27 vs. Louisville (12/3/23) Career 42 at Georgia Southern (1/7/23)

### **FIELD GOALS MADE**

Season 4 vs. Clemson (1/10/24) Career 7 (3x), last at Coastal Carolina (1/28/23)

### FIELD GOALS ATTEMPTED

Season 9 vs. Clemson (1/10/24) Career 14 at App State (2/18/23)

### **3-PT. FIELD GOALS MADE**

Season -

Career 3 (3x), last vs. Gardner-Webb (12/10/22)

### **3-PT. FIELD GOALS ATTEMPTED**

Season 2 (2x), last vs. lowa State (11/24/23) Career 6 vs. James Madison (2/2/23)

### FREE THROWS MADE

Season 3 at Auburn (11/29/23) Career 10 vs. UMES (11/7/22)

### FREE THROWS ATTEMPTED

Season 5 at Auburn (11/29/23) Career 11 at Georgia Southern (1/7/23)

### 2023-24 GAME-BY-GAME STATS

				Tot	al	3-Point	ers	Free th	irows	ı	Rebo	unds	5							
Opponent	Date	GS	MIN	FG-FGA	PCT	3FG-3FGA	PCT	FT-FTA	PCT	OFF	DEF	тот	AVG	PF	Α	то	BLK :	STL	PTS	AVG
Coppin St.	11/06/2023		22:06	2-4	.500	0-1	.000	2-4	.500	1	3	4	4.0	3	3	0	0	2	6	6.0
vs South Carolina	11/10/2023		22:51	3-5	.600	0-0	.000	0-1	.000	1	0	1	2.5	3	2	0	0	2	6	6.0
Campbell	11/15/2023		13:05	0-2	.000	0-0	.000	1-2	.500	1	1	2	2.3	2	0	1	0	0	1	4.3
Wofford	11/19/2023		18:08	2-5	.400	0-2	.000	2-2	1.000	0	3	3	2.5	5	1	2	0	1	6	4.8
vs Boise St.	11/23/2023		11:55	2-2	1.000	0-0	.000	0-0	.000	1	4	5	3.0	3	1	1	0	0	4	4.6
vs Iowa St.	11/24/2023		23:59	1-4	.250	0-2	.000	2-2	1.000	1	7	8	3.8	2	1	2	0	0	4	4.5
vs Fla. Atlantic	11/26/2023		22:59	1-5	.200	0-0	.000	0-0	.000	2	7	9	4.6	2	1	2	0	0	2	4.1
at Auburn	11/29/2023		18:23	1-2	.500	0-0	.000	3-5	.600	3	4	7	4.9	5	0	2	0	0	5	4.3
Louisville	12/03/2023		27:20	1-3	.333	0-1	.000	2-4	.500	2	6	8	5.2	0	1	1	0	2	4	4.2
Valparaiso	12/09/2023	*	20:50	3-4	.750	0-0	.000	0-2	.000	4	2	6	5.3	1	2	2	0	1	6	4.4
Vermont	12/16/2023	*	15:45	1-5	.200	0-1	.000	0-0	.000	1	6	7	5.5	4	1	0	0	0	2	4.2
American	12/21/2023	*	19:23	1-1	1.000	0-0	.000	0-0	.000	0	4	4	5.3	1	2	1	0	0	2	4.0
at Wake Forest	12/30/2023	*	18:58	2-3	.667	0-1	.000	1-4	.250	2	3	5	5.3	2	0	2	1	0	5	4.1
at Florida St.	01/06/2024	*	18:58	1-3	.333	0-1	.000	2-4	.500	0	4	4	5.2	3	1	1	2	0	4	4.1
Clemson	01/10/2024		20:29	4-9	.444	0-1	.000	0-0	.000	3	4	7	5.3	1	0	2	2	0	8	4.3
Miami (FL)	01/13/2024		15:03	0-0	.000	0-0	.000	0-0	.000	0	3	3	5.2	1	1	1	1	0	0	4.1
at Virginia	01/17/2024		08:39	1-3	.333	0-1	.000	0-0	.000	0	2	2	5.0	0	0	0	0	0	2	3.9
at NC State	01/20/2024		13:42	0-2	.000	0-1	.000	0-0	.000	0	3	3	4.9	3	1	0	0	0	0	3.7
Totals		5	332:34	26-62	.419	0-12	.000	15-30	.500	22	66	88	4.9	41	18	20	6	8	67	3.7

### **Player Averages**

Games Played	Minutes/ game	Points/ game	FG Pct	3FG Pct	FT Pct	Rebounds/ game	Assists/ game	Turnovers/ game	Assist/Turnover ratio	Steals/ game	Blocks/ game
18	18.5	3.7	41.9	0.0	50.0	4.9	1.0	1.1	0.9	0.4	0.3

### PRODUCTION TRACKER

	This Season	Career
Scored 10+ Points	-	29
Led Tech in Scoring	-	-
Had 10+ Rebounds	-	19
Led Tech in Rebounding	5	5
Had a Double-Double	-	13
Had Multiple Blocks	2	14
Led Tech in Blocks	2	2
Shot over 50% from the floor	7	31
Shot 5+ Free Throws	1	13



SEASON	TEAM	GP-GS	MIN/AVG	FG-FGA	FG%	3FG-3FGA	3FG%	FT-FTA	FT%	OFF	DEF	TOT	AVG	PF-FO	Α	TO	BLK	STL	PTS	AVG
2019-20	URI	30-1	395/13.2	31-93	.333	7-24	.292	23-42	.548	28	41	69	2.3	55-2	5	20	7	21	92	3.1
2020-21	ODU	19-3	329/17.3	31-79	.392	7-25	.280	20-31	.645	20	44	64	3.4	28-0	12	9	5	13	89	4.7
2021-22	ODU	32-31	1046/32.7	89-207	.430	9-36	.250	77-118	.653	78	141	219	6.8	83-3	46	46	25	52	264	8.3
2022-23	ODU	30-29	981/32.7	106-242	.438	28-78	.359	82-124	.661	73	188	261	8.7	78-1	38	50	16	46	322	10.7
2023-24	VT	18-5	333/18.5	26-62	.419	0-12	.000	15-30	.500	22	66	88	4.9	41-2	18	20	6	8	67	3.7
TOTAL F	OR VT	18-5	333/18.5	26-62	.419	0-12	.000	15-30	.500	22	66	88	4.9	41-2	18	20	6	8	67	3.7
тот	AL	129-69	3083/23.9	283-683	.414	51-175	.291	217-345	.629	221	480	701	5.4	285-8	119	145	59	140	834	6.5

# **5 PATRICK WESSLER**

R-FRESHMAN Center | 7-0 | 245 | Marketing Management Matthews, North Carolina | Combine Academy



· Has made great strides in his conditioning.

Last name pronounced: WES-lerr

- Redshirted the 2022-23 season.
- Invited to the Allen Iverson 24K Showcase game in Memphis.
- Played his final two seasons at Combine Academy where he guided the program to a state championship in 2021-22.
- Averaged 18 points, 14 rebounds and 2.3 blocks as a senior, while Combine ended the season ranked No. 20 in the country with a 25-5 record.
- Named 2020-21 HoopState Network Sixth Man of the Year.
- · Played his freshman and sophomore seasons at David W. Butler High School in Matthews, N.C.
- Southwestern 4A Conference Player of the Year.
- · Competed for CC Elite on the AAU circuit.
- Rated the 148th-best prospect in the 2022 class by 247Sports; Tabbed the third-best player in the state of North Carolina and the 24th-best center nationally, according to 247Sports.
- Chose the Hokies over Providence, Southern Cal, NC State and Ole Miss.

### SEASON/CAREER BESTS

### **POINTS**

Season 4 vs. American (12/21/23) Career 4 vs. American (12/21/23)

### REBOUNDS

Season 2 (3x), last vs. American (12/21/23) Career 2 (3x), last vs. American (12/21/23)

### **ASSISTS**

Season 1 vs. FAU (11/26/23) Career 1 vs. FAU (11/26/23)

### **BLOCKS**

Season 1 (3x), last at Wake Forest (12/30/23) Career 1 (3x), last at Wake Forest (12/30/23)

### STEALS

Season -Career -

### **MINUTES**

Season 7 vs. American (12/21/23) Career 7 vs. American (12/21/23)

### **FIELD GOALS MADE**

Season 2 vs. American (12/21/23) Career 2 vs. American (12/21/23)

### FIELD GOALS ATTEMPTED

Season 3 vs. American (12/21/23) Career 3 vs. American (12/21/23)

### **3-PT. FIELD GOALS MADE**

Season -Career -

### **3-PT. FIELD GOALS ATTEMPTED**

Season 1 at Wake Forest (12/30/23) Career 1 at Wake Forest (12/30/23)

### **FREE THROWS MADE**

Season 1 (2x), last vs. Vermont (12/16/23) Career 1 (2x), last vs. Vermont (12/16/23)

### FREE THROWS ATTEMPTED

Season 2 (2x), last vs. Vermont (12/16/23) Career 2 (2x), last vs. Vermont (12/16/23)

### 2023-24 GAME-BY-GAME STATS

				Tota	al	3-Pointe	ers	Free th	rows	I	Rebo	und	5							
Opponent	Date	GS	MIN	FG-FGA	PCT	3FG-3FGA	PCT	FT-FTA	PCT	OFF	DEF	тот	AVG	PF	Α	то	BLK	STL	rTS	AVG
vs Fla. Atlantic	11/26/2023		01:46	0-0	.000	0-0	.000	1-2	.500	0	1	1	1.0	0	1	0	0	0	1	1.0
at Auburn	11/29/2023		01:32	0-1	.000	0-0	.000	0-0	.000	0	1	1	1.0	0	0	0	0	0	0	0.5
Valparaiso	12/09/2023		01:51	0-1	.000	0-0	.000	0-0	.000	1	1	2	1.3	0	0	0	0	0	0	0.3
Vermont	12/16/2023		05:49	1-2	.500	0-0	.000	1-2	.500	0	2	2	1.5	0	0	0	1	0	3	1.0
American	12/21/2023		06:53	2-3	.667	0-0	.000	0-0	.000	1	1	2	1.6	1	0	0	1	0	4	1.6
at Wake Forest	12/30/2023		03:57	0-1	.000	0-1	.000	0-0	.000	0	0	0	1.3	1	0	0	1	0	0	1.3
Georgia Tech	01/27/2024		01:11	0-0	.000	0-0	.000	0-0	.000	0	0	0	1.1	0	0	0	0	0	0	1.1
Totals		0	22:59	3-8	.375	0-1	.000	2-4	.500	2	6	8	1.1	2	1	0	3	0	8	1.1

### **Player Averages**

Games Played	Minutes/ game	Points/ game	FG Pct	3FG Pct	FT Pct	Rebounds/ game	Assists/ game	Turnovers/ game	Assist/Turnover ratio	Steals/ game	Blocks/ game
7	3.3	1.1	37.5	0.0	50.0	1.1	0.1	0.0	1.0	0.0	0.4

### PRODUCTION TRACKER

	This Season
Scored 10+ Points	-
Had 5+ Rebounds	-
Had Multiple Blocks	-
Led Tech in Blocks	1
Had Multiple Steals	-
Shot over 50% from the floor	2
Played 10+ Minutes	-
Shot 5+ Free Throws	-
Had Multiple Dunks	-
Shot 5+ Free Throws	



### **CAREER STATS**

SEASON TEAM	GP-GS	MIN/AVG	FG-FGA	FG%	3FG-3FGA	3FG%	FT-FTA	FT%	OFF I	DEF	TOT AVG	PF-FO A TO I	BLK STI	PTS AVG
2023-24 VT	7-0	23/3.3	3-8	.375	0-1	.000	2-4	.500	2	6	8 1.1	2-0 1 0	3 0	8 1.1
TOTAL	7-0	23/3.3	3-8	.375	0-1	.000	2-4	.500	2	6	8 1.1	2-0 1 0	3 0	8 1.1

17

# 10 BRANDON RECHSTEINER

FRESHMAN Guard | 6-1 | 185 | Business Acworth, Georgia | Etowah



Wakes up at 4:50 a.m. almost every day

Last name pronounced: WRECK-stine-er

- Sharpshooter who should flourish on the offensive side in Coach Young's system.
- A four-year letterwinner at Etowah where he was coached by Jason Dasinger
- All-state and team captain as a junior and senior.
- Averaged 18 points, 5.3 rebounds, 5.1 assists and 2.8 steals per game as a senior, guiding Etowah to the GHSA Class 6A Final Four.
- GACA/GBCA 6A North Player of the Year.
- Reached 1,000 career points on Jan. 14, 2023.
- · Consensus four-star recruit.
- Rated the 87th-best prospect in the 2023 class on 247Sports.
- Tabbed the second-best point guard in the state of Georgia and the 15th-best point guard nationally, according to 247Sports.
- · Chose the Hokies over Gonzaga, Tennessee, Miami (Fla.), LSU, Xavier, Clemson and Notre Dame.
- Father, Scott, is a professional wrestler; goes by Scott Steiner and Big Poppa Pump.
- Brother, Brock, is a wide receiver for Jacksonville State.

### **SEASON/CAREER BESTS**

### **POINTS**

Season 12 vs. Coppin State (11/6/23) Career 12 vs. Coppin State (11/6/23)

### REBOUNDS

Season 4 at Wake Forest (12/30/23) Career 4 at Wake Forest (12/30/23)

### ASSISTS

Season 11 vs. American (12/21/23) Career 11 vs. American (12/21/23)

### **BLOCKS**

Season -

### STEALS

Season 1 (4x), last at Florida State (1/6/24) Career 1 (4x), last at Florida State (1/6/24)

### **MINUTES**

Season 30 vs. American (12/21/23) Career 30 vs. American (12/21/23)

### **FIELD GOALS MADE**

Season 3 vs. Coppin State (11/6/23) Career 3 vs. Coppin State (11/6/23)

### FIELD GOALS ATTEMPTED

Season 6 vs. Valparaiso (12/9/23) Career 6 vs. Valparaiso (12/9/23)

### **3-PT. FIELD GOALS MADE**

Season 2 (2x), last vs. Wofford (11/19/23) Career 2 (2x), last vs. Wofford (11/19/23)

### **3-PT. FIELD GOALS ATTEMPTED**

Season 6 vs. Valparaiso (12/9/23) Career 6 vs. Valparaiso (12/9/23)

### **FREE THROWS MADE**

Season 4 vs. Coppin State (11/6/23) Career 4 vs. Coppin State (11/6/23)

### **FREE THROWS ATTEMPTED**

Season 4 vs. Coppin State (11/6/23) Career 4 vs. Coppin State (11/6/23)

### 2023-24 GAME-BY-GAME STATS

				Tota	ıl	3-Point	ers	Free th	irows	R	ebo	unds	;							
Opponent	Date	GS	MIN	FG-FGA	PCT	3FG-3FGA	PCT	FT-FTA	PCT	OFF [	DEF	тот	AVG	PF	Α	TO E	3LK S	TL P	TS.	AVG
Coppin St.	11/06/2023		11:24	3-4	.750	2-3	.667	4-4	1.000	1	1	2	2.0	0	3	0	0	1 :	12	12.0
vs South Carolina	11/10/2023		01:31	0-1	.000	0-1	.000	0-0	.000	0	0	0	1.0	0	0	0	0	0	0	6.0
Campbell	11/15/2023		14:10	0-1	.000	0-0	.000	0-0	.000	0	0	0	0.7	1	2	0	0	0	0	4.0
Wofford	11/19/2023		15:32	2-4	.500	2-4	.500	0-0	.000	0	1	1	0.8	0	2	0	0	0	6	4.5
vs Boise St.	11/23/2023		03:52	0-0	.000	0-0	.000	0-0	.000	0	1	1	8.0	0	0	0	0	0	0	3.6
vs Iowa St.	11/24/2023		07:04	0-1	.000	0-1	.000	0-0	.000	0	0	0	0.7	1	1	0	0	0	0	3.0
vs Fla. Atlantic	11/26/2023		09:14	1-2	.500	1-1	1.000	0-1	.000	0	0	0	0.6	1	1	1	0	0	3	3.0
at Auburn	11/29/2023		12:18	1-2	.500	0-1	.000	0-0	.000	1	0	1	0.6	2	2	1	0	0	2	2.9
Louisville	12/03/2023		03:31	0-0	.000	0-0	.000	0-0	.000	0	0	0	0.6	0	1	0	0	0	0	2.6
Valparaiso	12/09/2023	*	27:57	1-6	.167	1-6	.167	2-2	1.000	0	1	1	0.6	1	3	3	0	1	5	2.8
Vermont	12/16/2023		23:39	2-4	.500	1-3	.333	0-0	.000	0	2	2	0.7	2	3	0	0	1	5	3.0
American	12/21/2023	*	30:22	1-4	.250	0-2	.000	0-1	.000	0	0	0	0.7	2	11	2	0	0	2	2.9
at Wake Forest	12/30/2023		20:34	2-3	.667	0-1	.000	0-0	.000	0	4	4	0.9	1	1	3	0	0	4	3.0
at Florida St.	01/06/2024		06:18	0-1	.000	0-1	.000	0-0	.000	0	0	0	0.9	1	0	1	0	1	0	2.8
Clemson	01/10/2024		05:27	1-2	.500	0-1	.000	0-0	.000	0	1	1	0.9	0	0	0	0	0	2	2.7
Miami (FL)	01/13/2024		03:56	0-0	.000	0-0	.000	0-0	.000	0	0	0	0.8	1	0	2	0	0	0	2.6
at Virginia	01/17/2024		07:13	0-1	.000	0-1	.000	0-0	.000	0	2	2	0.9	0	0	0	0	0	0	2.4
at NC State	01/20/2024		02:24	0-0	.000	0-0	.000	0-0	.000	0	1	1	0.9	0	0	4	0	0	0	2.3
Georgia Tech	01/27/2024		01:32	0-1	.000	0-1	.000	0-0	.000	0	0	0	0.8	0	0	0	0	0	0	2.2
at Notre Dame	02/10/2024		06:13	0-1	.000	0-1	.000	0-0	.000	0	0	0	0.8	0	0	0	0	0	0	2.1
Totals		2	214:12	14-38	.368	7-28	.250	6-8	.750	2	14	16	0.8	13	30	17	0	4 4	41	2.1

Player Averages

Game Playe		inutes/ game	Points/ game	FG Pct	3FG Pct	FT Pct	Rebounds/ game	Assists/ game	Turnovers/ game	Assist/Turnover ratio	Steals/ game	Blocks/ game
	0	10.7	2.1	36.8	25.0	75.0	0.8	1.5	0.9	1.8	0.2	0.0

### PRODUCTION TRACKER

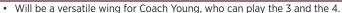
	This Season
Scored 10+ Points	1
Made Multiple 3FGs	2
Made 3+ 3FGs	-
Led Tech in 3FGM	1
Shot over 40% from 3	3
Played 10+ Minutes	8
Had Multiple Assists	7
Led Tech in Assists	5
Had Multiple Steals	-



SEASON TEAM	GP-GS MIN/AVG	FG-FGA FG%	3FG-3FGA	3FG%	FT-FTA	FT%	OFF D	EF TOT	AVG	PF-FO	A TO	BLK S	TL	PTS A	VG
2023-24 VT	20-2 214/10.7	14-38 .368	7-28	.250	6-8	.750	2	14 16	0.8	13-0	30 17	0	4	41 2	2.1
TOTAL	20-2 214/10.7	14-38 .368	7-28	.250	6-8	.750	2	14 16	0.8	13-0	30 17	0	4	41 2	2.1

# 11 JOHN CAMDEN

### R-SOPHOMORE Forward | 6-8 | 220 | Business Management Downingtown, Pennsylvania | Memphis



- Transferred from Memphis; battled a right foot injury most of freshman season.
- Chose the Hokies over LSU during the transfer process.
- Played senior season at Brewster Academy in Wolfeboro, N.H.
- Was rated a four-star recruit and the 90th-ranked player in the nation by Rivals.
- Averaged 15.8 points per game as a junior at Archbishop Carroll (Pa.) in 2019-20.
- Father, Tex, graduated from Virginia Tech in 1993.
- Sisters, Meg and Heather, played lacrosse at Ohio State and Drexel, respectively.
- · Other older sister, Anna, plays basketball at Richmond.

# **SEASON/CAREER BESTS**

### **POINTS**

Season 9 at Auburn (11/29/23) 9 at Auburn (11/29/23) Career

### REBOUNDS

Season 6 at Auburn (11/29/23) 6 (2x), last at Auburn (11/29/23) Career

### ASSTSTS

Season 1(2x), last vs. Georgia Tech (1/27/24) Career 3 vs. Syracuse (1/28/23)

### **BLOCKS**

Season

1 (2x), last at Virginia (1/18/23) Career

1 at Auburn (11/29/23) Season 1 at Auburn (11/29/23) Career

### MINUTES

15 at Auburn (11/29/23) Season 27 vs. Syracuse (1/28/23) Career

### FIELD GOALS MADE

2 at Auburn (11/29/23) Season 3 vs. Syracuse (1/28/23) Career

### FIELD GOALS ATTEMPTED

Season 4 at Auburn (11/29/23) Career 8 vs. Syracuse (1/28/23)

### **3-PT. FIELD GOALS MADE**

2 at Auburn (11/29/23) Season 2 (2x), last at Auburn (11/29/23) Career

### **3-PT. FIELD GOALS ATTEMPTED**

3 (2x), last vs. Vermont (12/16/23) Season 5 vs. Syracuse (1/28/23)

### **FREE THROWS MADE**

3 at Auburn (11/29/23) Season 3 (2x), last at Auburn (11/29/23) Career

### FREE THROWS ATTEMPTED

5 at Auburn (11/29/23) Season 5 (2x), last at Auburn (11/29/23)

### 2023-24 GAME-BY-GAME STATS

				Tot	al	3-Point	ers	Free th	rows		Rebo	unds	5							
Opponent	Date	GS	MIN	FG-FGA	PCT	3FG-3FGA	PCT	FT-FTA	PCT	OFF	DEF	тот	AVG	PF	Α	то	BLK	STL	PTS	AVG
Coppin St.	11/06/2023		05:36	1-2	.500	1-1	1.000	0-0	.000	0	2	2	2.0	0	0	1	0	0	3	3.0
Wofford	11/19/2023		03:13	1-2	.500	1-2	.500	0-0	.000	0	1	1	1.5	0	0	0	0	0	3	3.0
vs Fla. Atlantic	11/26/2023		04:29	1-2	.500	1-1	1.000	0-0	.000	0	0	0	1.0	0	0	1	0	0	3	3.0
at Auburn	11/29/2023		15:01	2-4	.500	2-3	.667	3-5	.600	2	4	6	2.3	2	1	1	0	1	9	4.5
Valparaiso	12/09/2023		02:32	0-2	.000	0-1	.000	0-0	.000	2	0	2	2.2	1	0	0	0	0	0	3.6
Vermont	12/16/2023		13:51	1-3	.333	1-3	.333	0-0	.000	0	2	2	2.2	0	0	1	0	0	3	3.5
American	12/21/2023		05:34	0-1	.000	0-1	.000	0-0	.000	0	0	0	1.9	0	0	1	0	0	0	3.0
Georgia Tech	01/27/2024		01:11	1-1	1.000	1-1	1.000	0-0	.000	0	1	1	1.8	0	1	0	0	0	3	3.0
Totals		0	51:27	7-17	.412	7-13	.538	3-5	.600	4	10	14	1.8	3	2	5	0	1	24	3.0

### **Player Averages**

Games Played	Minutes/ game	Points/ game	FG Pct	3FG Pct	FT Pct	Rebounds/ game	Assists/ game	Turnovers/ game	Assist/Turnover ratio	Steals/ game	Blocks/ game
8	6.4	3.0	41.2	53.8	60.0	1.8	0.3	0.6	0.4	0.1	0.0

### PRODUCTION TRACKER

	This Season	Career
Scored 5+ Points	1	4
Scored 10+ Points	-	-
Made Multiple 3FGs	1	2
Made 3+ 3FGs	-	-
Led Tech in 3FGM	1	1
Shot over 40% from 3	5	8
Played 5+ Minutes	4	16
Had Multiple Assists	-	1
Had Multiple Steals	-	-



SEASON	TEAM	GP-GS	MIN/AVG	FG-FGA	FG%	3FG-3FGA	3FG%	FT-FTA	FT%	OFF	DEF	тот	AVG	PF-FO	Α	то	BLK	STL	PTS	AVG
2021-22	Mem	1-0	2/1.7	0-0	.000	0-0	.000	0-0	.000	0	1	1	1.0	0-0	0	0	0	0	0	0.0
2022-23	VT	23-0	183/8.0	9-36	.250	6-26	.231	5-9	.556	6	16	22	1.0	17-0	4	2	2	0	29	1.3
2023-24	VT	8-0	51/6.4	7-17	.412	7-13	.538	3-5	.600	4	10	14	1.8	3-0	2	5	0	1	24	3.0
TOTAL F	OR VT	31-0	235/7.6	16-53	.302	13-39	.333	8-14	.571	10	26	36	1.2	20-0	6	7	2	1	53	1.7
TOTA	<b>AL</b>	32-0	236/7.4	16-53	.302	13-39	.333	8-14	.571	10	27	37	1.2	20-0	6	7	2	1	53	1.7

# **13 Jaydon Young**

FRESHMAN Guard | 6-4 | 205 | Sports Media and Analytics Goldsboro, North Carolina | Greensboro Day



- A four-year letterwinner at Greensboro Day under the winningest coach in North Carolina basketball history, Freddy Johnson.
- Three-time all-state, four-time all-conference and three-time conference player of the year.
- Eclipsed 2,000 career points in November 2022.
- Guided Greensboro Day to its 12th NCISAA state title as a senior.
- Four-star recruit according to ESPN.
- Rated the eighth-best player in the state of North Carolina, according to 247Sports.
- · Chose the Hokies over Clemson, Virginia, Pitt, NC State and North Carolina A&T.
- Father, Victor, played college basketball at Mount Olive, advancing to the Elite 8 in 2005; played professionally overseas as well.

### **SEASON/CAREER BESTS**

### **POINTS**

Season 9 at Auburn (11/29/23) Career 9 at Auburn (11/29/23)

### REBOUNDS

Season 3 vs. Valparaiso (12/9/23) Career 3 vs. Valparaiso (12/9/23)

### **ASSISTS**

Season 5 vs. Coppin State (11/6/23) Career 5 vs. Coppin State (11/6/23)

### **BLOCKS**

Season Career

### STEALS

Season 2 vs. Coppin State (11/6/23) Career 2 vs. Coppin State (11/6/23)

### **MINUTES**

Season 24 at Auburn (11/29/23) Career 24 at Auburn (11/29/23)

### **FIELD GOALS MADE**

Season 3 at Auburn (11/29/23) Career 3 at Auburn (11/29/23)

### FIELD GOALS ATTEMPTED

Season 6 at Auburn (11/29/23) Career 6 at Auburn (11/29/23)

### **3-PT. FIELD GOALS MADE**

Season 3 at Auburn (11/29/23) Career 3 at Auburn (11/29/23)

### **3-PT. FIELD GOALS ATTEMPTED**

Season 4 at Auburn (11/29/23) Career 4 at Auburn (11/29/23)

### **FREE THROWS MADE**

Season 2 vs. Coppin State (11/6/23) Career 2 vs. Coppin State (11/6/23)

### **FREE THROWS ATTEMPTED**

Season 2 vs. Coppin State (11/6/23) Career 2 vs. Coppin State (11/6/23)

### 2023-24 GAME-BY-GAME STATS

				Tota	al	3-Pointe	ers	Free t	hrows		Rebo	unds	5							
Opponent	Date	GS	MIN	FG-FGA	PCT	3FG-3FGA	PCT	FT-FTA	PCT	OFF	DEF	тот	AVG	PF	Α	то	BLK	STL	PTS	AVG
Coppin St.	11/06/2023		13:39	2-4	.500	2-3	.667	2-2	1.000	0	2	2	2.0	0	5	1	0	2	8	8.0
Campbell	11/15/2023		12:15	0-4	.000	0-2	.000	0-0	.000	0	0	0	1.0	0	1	0	0	0	0	4.0
Wofford	11/19/2023		03:57	0-1	.000	0-1	.000	0-0	.000	0	1	1	1.0	1	1	0	0	0	0	2.7
vs Boise St.	11/23/2023		03:09	0-0	.000	0-0	.000	0-0	.000	0	0	0	0.8	0	0	0	0	0	0	2.0
vs Fla. Atlantic	11/26/2023		05:32	0-1	.000	0-1	.000	0-0	.000	0	0	0	0.6	1	1	1	0	0	0	1.6
at Auburn	11/29/2023		24:22	3-6	.500	3-4	.750	0-0	.000	0	1	1	0.7	1	1	1	0	1	9	2.8
Louisville	12/03/2023		03:06	0-0	.000	0-0	.000	0-0	.000	0	0	0	0.6	0	0	0	0	0	0	2.4
Valparaiso	12/09/2023		11:17	0-2	.000	0-1	.000	0-0	.000	0	3	3	0.9	1	0	1	0	1	0	2.1
Vermont	12/16/2023		18:44	2-4	.500	2-3	.667	0-0	.000	0	1	1	0.9	0	1	0	0	0	6	2.6
American	12/21/2023		05:08	0-1	.000	0-1	.000	0-0	.000	0	0	0	0.8	0	1	0	0	0	0	2.3
at Wake Forest	12/30/2023		03:40	0-0	.000	0-0	.000	0-0	.000	0	1	1	0.8	0	1	0	0	0	0	2.1
Clemson	01/10/2024		05:30	0-0	.000	0-0	.000	0-0	.000	0	1	1	0.8	0	0	0	0	0	0	1.9
Miami (FL)	01/13/2024		06:27	0-2	.000	0-2	.000	0-0	.000	0	0	0	0.8	0	0	1	0	0	0	1.8
Georgia Tech	01/27/2024		01:32	0-0	.000	0-0	.000	0-0	.000	0	1	1	0.8	1	1	0	0	0	0	1.6
at Miami (FL)	02/03/2024		01:58	0-0	.000	0-0	.000	0-0	.000	0	0	0	0.7	0	0	0	0	0	0	1.5
at Notre Dame	02/10/2024		02:08	0-0	.000	0-0	.000	0-0	.000	0	0	0	0.7	0	0	0	0	0	0	1.4
Totals		0	122:23	7-25	.280	7-18	.389	2-2	1.000	0	11	11	0.7	5	13	5	0	4	23	1.4

### **Player Averages**

Games Played	Minutes/ game	Points/ game	FG Pct	3FG Pct	FT Pct	Rebounds/ game	Assists/ game	Turnovers/ game	Assist/Turnover ratio	Steals/ game	Blocks/ game
16	7.6	1.4	28.0	38.9	100.0	0.7	0.8	0.3	2.6	0.3	0.0

### PRODUCTION TRACKER

	This Season
Scored 10+ Points	-
Made Multiple 3FGs	3
Made 3+ 3FGs	1
Led Tech in 3FGM	2
Shot over 40% from 3	3
Played 10+ Minutes	5
Had Multiple Assists	1
Led Tech in Assists	1
Had Multiple Steals	1



SEASON TEAM	GP-GS MIN/AVG	FG-FGA FG%	3FG-3FGA 3FG	6 FT-FTA FT%	OFF DEF TOT AVG	PF-FO A TO	BLK STL PTS AVG
2023-24 VT	16-0 122/7.6	7-25 .280	7-18 .389	9 2-2 1.000	0 11 11 0.7	5-0 13 5	0 4 23 1.4
TOTAL	16-0 122/7.6	7-25 .280	7-18 .389	2-2 1.000	0 11 11 0.7	5-0 13 5	0 4 23 1.4

# 15 LYNN KIDD

**SENIOR** Center | 6-10 | 235 | Sociology Gainesville, Florida | Clemson



- · Has had two terrific summers of offseason development.
- Rebounding continues to be a point of emphasis for him.
- · Played in seven games, totaling eight points in 33 minutes of action as a freshman at Clemson.
- Reclassified from the 2021 recruiting class to 2020.
- No. 77 overall prospect on ESPN's Top-100 list of high school juniors; four-star recruit.
- Chose Clemson over Virginia Tech, Miami, Wake Forest, Auburn and Florida during his initial recruitment.

### SEASON/CAREER BESTS

### **POINTS**

Season 31 vs. American (12/21/23) Career 31 vs. American (12/21/23)

### REBOUNDS

Season 15 vs. Campbell (11/15/23) Career 15 vs. Campbell (11/15/23)

### ASSISTS

Season 3 (4x), last at NC State (1/20/24) Career 3 (5x), last at NC State (1/20/24)

### **BLOCKS**

Season 2 (2x), last vs. Clemson (1/10/24) Career 2 (6x), last vs. Clemson (1/10/24)

### STEALS

Season 2 (4x), last vs. Boston College (1/23/24) Career 2 (5x), last vs. Boston College (1/23/24)

### **MINUTES**

Season 29 (2x), last at Wake Forest (12/30/23) Career 29 (2x), last at Wake Forest (12/30/23)

### FIELD GOALS MADE

Season 14 vs. American (12/21/23) Career 14 vs. American (12/21/23)

### FIELD GOALS ATTEMPTED

Season 15 (2x), last at Wake Forest (12/30/23) Career 15 (2x), last at Wake Forest (12/30/23)

### **3-PT. FIELD GOALS MADE**

Season -Career -

### **3-PT. FIELD GOALS ATTEMPTED**

Season -Career -

### **FREE THROWS MADE**

Season 9 vs. Vermont (12/16/23) Career 9 vs. Vermont (12/16/23)

### **FREE THROWS ATTEMPTED**

Season 11 vs. Vermont (12/16/23) Career 11 vs. Vermont (12/16/23)

### 2023-24 GAME-BY-GAME STATS

				Tota	al	3-Point	ers	Free ti	nrows		Rebo	ounds	;							
Opponent	Date	GS	MIN	FG-FGA	PCT	3FG-3FGA	PCT	FT-FTA	PCT	OFF	DEF	TOT	AVG	PF	Α	то	BLK	STL	PTS	AVG
Coppin St.	11/06/2023	*	22:53	6-6	1.000	0-0	.000	2-5	.400	3	8	11	11.0	1	0	3	1	0	14	14.0
vs South Carolina	11/10/2023	*	26:28	5-7	.714	0-0	.000	2-2	1.000	1	5	6	8.5	2	2	2	0	2	12	13.0
Campbell	11/15/2023	*	24:48	9-12	.750	0-0	.000	6-7	.857	5	10	15	10.7	2	1	2	0	0	24	16.7
Wofford	11/19/2023	*	20:55	6-8	.750	0-0	.000	8-8	1.000	2	5	7	9.8	1	3	0	1	0	20	17.5
vs Boise St.	11/23/2023	*	28:52	6-8	.750	0-0	.000	7-7	1.000	1	5	6	9.0	2	1	1	0	1	19	17.8
vs Iowa St.	11/24/2023	*	28:32	5-6	.833	0-0	.000	3-3	1.000	1	3	4	8.2	2	2	3	0	1	13	17.0
vs Fla. Atlantic	11/26/2023	*	23:02	4-8	.500	0-0	.000	1-2	.500	1	6	7	8.0	1	0	2	0	0	9	15.9
at Auburn	11/29/2023	*	29:17	2-6	.333	0-0	.000	2-2	1.000	2	5	7	7.9	1	1	2	1	2	6	14.6
Louisville	12/03/2023	*	24:39	8-13	.615	0-0	.000	3-4	.750	0	4	4	7.4	4	1	1	0	0	19	15.1
Valparaiso	12/09/2023	*	22:05	4-7	.571	0-0	.000	6-6	1.000	1	5	6	7.3	0	1	1	0	0	14	15.0
Vermont	12/16/2023	*	23:35	4-7	.571	0-0	.000	9-11	.818	4	7	11	7.6	1	1	3	0	1	17	15.2
American	12/21/2023	*	23:58	14-15	.933	0-0	.000	3-3	1.000	2	9	11	7.9	1	1	0	2	0	31	16.5
at Wake Forest	12/30/2023	*	29:20	7-15	.467	0-0	.000	0-0	.000	1	4	5	7.7	3	3	3	0	0	14	16.3
at Florida St.	01/06/2024	*	25:17	1-5	.200	0-0	.000	0-0	.000	3	5	8	7.7	4	3	3	1	0	2	15.3
Clemson	01/10/2024	*	23:23	3-6	.500	0-0	.000	0-0	.000	0	2	2	7.3	2	1	0	2	1	6	14.7
Miami (FL)	01/13/2024	*	24:30	8-8	1.000	0-0	.000	0-0	.000	1	3	4	7.1	4	2	0	0	1	16	14.8
at Virginia	01/17/2024	*	16:13	1-3	.333	0-0	.000	0-0	.000	0	2	2	6.8	0	2	1	0	0	2	14.0
at NC State	01/20/2024	*	23:57	6-8	.750	0-0	.000	2-2	1.000	0	6	6	6.8	1	3	1	0	2	14	14.0
Boston College	01/23/2024	*	24:59	4-9	.444	0-0	.000	2-2	1.000	0	5	5	6.7	2	0	1	1	2	10	13.8
Georgia Tech	01/27/2024	*	15:32	7-9	.778	0-0	.000	4-4	1.000	3	1	4	6.6	4	1	1	0	0	18	14.0
Duke	01/29/2024	*	22:50	5-9	.556	0-0	.000	2-2	1.000	0	4	4	6.4	2	1	0	1	0	12	13.9
at Miami (FL)	02/03/2024	*	23:36	3-5	.600	0-0	.000	0-0	.000	1	10	11	6.6	3	1	2	1	1	6	13.5
at Notre Dame	02/10/2024	*	15:32	1-3	.333	0-0	.000	0-0	.000	1	0	1	6.4	3	0	0	0	0	2	13.0
Totals		23	544:12	119-183	.650	0-0	.000	62-70	.886	33	114	147	6.4	46	31	32	11	14	300	13.0

### **Player Averages**

ames layed	Minutes/ game	Points/ game	FG Pct	3FG Pct	FT Pct	Rebounds/ game	Assists/ game	Turnovers/ game	Assist/Turnover ratio	Steals/ game	Blocks/ game
23	23.7	13.0	65.0	0.0	88.6	6.4	1.3	1.4	1.0	0.6	0.5

### **PRODUCTION TRACKER**

	This Season	Career
Scored 10+ Points	16	20
Scored 20+ Points	3	3
Had 10+ Rebounds	5	6
Had Multiple Blocks	2	6
Led Tech in Blocks	7	13
Had Multiple Steals	4	5
Shot over 50% from the floor	17	46
Shot 5+ Free Throws	6	8
Had Multiple Dunks	12	16



Ī	SEASON	TEAM	GP-GS	MIN/AVG	FG-FGA	FG%	3FG-3FGA	3FG%	FT-FTA	FT%	OFF	DEF	TOT	AVG	PF-FO	Α	то	BLK	STL	PTS	AVG
	2020-21	CU	7-0	32/4.6	2-6	.333	0-0	.000	4-4	1.000	4	3	7	1.0	6-0	1	2	2	0	8	1.1
	2021-22	VT	10-0	25/2.5	3-8	.375	0-0	.000	1-1	1.000	6	5	11	1.1	0-0	0	3	2	0	7	0.7
	2022-23	VT	34-5	429/12.6	77-116	.664	0-0	.000	17-29	.586	34	82	116	3.4	53-0	21	21	15	9	171	5.0
١	2023-24	VT	23-23	544/23.7	119-183	.650	0-0	.000	62-70	.886	33	114	147	6.4	46-0	31	32	11	14	300	13.0
ľ	TOTAL F	OR VT	67-28	998/14.9	199-307	.648	0-0	.000	80-100	.800	73	201	274	4.1	99-0	52	56	28	23	478	7.1
	TOTA	۸L	74-28	1030/13.9	201-313	.642	0-0	.000	84-104	.808	77	204	281	3.8	105-0	53	58	30	23	486	6.6

# 23 TYLER NICKEL

### SOPHOMORE Guard | 6-7 | 220 | Sociology Harrisonburg, Virginia | North Carolina



- Every time he shoots the ball, Coach Young believes it's going in.
- · Has a sneaky good pull-up jumper.
- Averaged 2.1 points in 25 games for North Carolina in 2022-23.
- · Scored a season-high 16 points (all in the second half), the most off the bench by a Tar Heel on the season, vs. The Citadel; was 5 for 10 from the floor, including 3 for 8 3FGs vs. the Bulldogs.
- Virginia High School League's all-time leading scorer with 2,909 points in 102 games.
- Virginia Player of the Year in 2022.
- Is the first player from East Rockingham High School to play at a Division I school.
- Four-star prospect in the class of 2022 and ranked third in Virginia; picked UNC over Tech in his initial recruitment.
- Son of Eric and Jacki Nickel; both played basketball in college.

### **SEASON/CAREER BESTS**

### **POINTS**

Season 24 vs. Clemson (1/10/24) 24 vs. Clemson (1/10/24) Career

### REBOUNDS

Season 7 vs. Coppin State (11/6/23) 3 vs. The Citadel (12/13/22) Career

### ASSTSTS

Season 4 vs. Miami (1/13/24) Career 4 vs. Miami (1/13/24)

### **BLOCKS**

Season 1(5x), last vs. Georgia Tech (1/27/24) 1(8x), last vs. Georgia Tech (1/27/24) Career

2 (2x), last at Miami (2/3/24) Season 2 (3x), last at Miami (2/3/24) Career

### MINUTES

37 vs. Miami (1/13/24) Season 37 vs. Miami (1/13/24) Career

### FIELD GOALS MADE

8 vs. Clemson (1/10/24) Season 8 vs. Clemson (1/10/24) Career

### FIELD GOALS ATTEMPTED

Season 11 vs. Clemson (1/10/24) 11 vs. Clemson (1/10/24) Career

### **3-PT. FIELD GOALS MADE**

Season 5 vs. Clemson (1/10/24) 5 vs. Clemson (1/10/24) Career

### **3-PT. FIELD GOALS ATTEMPTED**

8 vs. Miami (1/13/24) Season 8 (2x), last vs. Miami (1/13/24) Career

### **FREE THROWS MADE**

6 at Wake Forest (12/30/23) Season 6 at Wake Forest (12/30/23) Career

### FREE THROWS ATTEMPTED

Season 7 (2x), last at Wake Forest (12/30/23) 7 (2x), last at Wake Forest (12/30/23)

### 2023-24 GAME-BY-GAME STATS

				Tot	al	3-Point	ers	Free th	hrows	1	Rebo	unds	,							
Opponent	Date	GS	MIN	FG-FGA	PCT	3FG-3FGA	PCT	FT-FTA	PCT	OFF	DEF	тот	AVG	PF	Α	то	BLK	STL	PTS	AVG
Coppin St.	11/06/2023		20:06	4-9	.444	2-6	.333	2-2	1.000	3	4	7	7.0	1	1	0	1	0	12	12.0
vs South Carolina	11/10/2023		22:09	0-3	.000	0-2	.000	2-2	1.000	0	0	0	3.5	0	1	0	0	0	2	7.0
Wofford	11/19/2023		22:19	3-3	1.000	3-3	1.000	5-7	.714	1	0	1	2.7	2	2	0	0	2	14	9.3
vs Boise St.	11/23/2023		31:41	5-10	.500	1-4	.250	3-5	.600	1	3	4	3.0	0	2	1	1	1	14	10.5
vs Iowa St.	11/24/2023		27:10	3-7	.429	3-6	.500	1-2	.500	2	1	3	3.0	1	1	2	0	0	10	10.4
vs Fla. Atlantic	11/26/2023		24:24	1-2	.500	0-1	.000	0-0	.000	0	1	1	2.7	1	1	0	0	0	2	9.0
at Auburn	11/29/2023	*	19:29	0-5	.000	0-3	.000	0-0	.000	1	0	1	2.4	3	0	3	0	0	0	7.7
Louisville	12/03/2023	*	24:48	1-6	.167	1-6	.167	0-0	.000	0	2	2	2.4	2	2	0	1	1	3	7.1
Valparaiso	12/09/2023	*	25:43	4-7	.571	4-7	.571	0-0	.000	0	2	2	2.3	1	3	0	0	1	12	7.7
Vermont	12/16/2023	*	29:41	4-9	.444	2-7	.286	3-3	1.000	0	2	2	2.3	2	2	1	0	0	13	8.2
American	12/21/2023	*	29:03	2-7	.286	1-4	.250	0-0	.000	0	0	0	2.1	2	0	1	0	0	5	7.9
at Wake Forest	12/30/2023		28:31	2-4	.500	1-2	.500	6-7	.857	0	2	2	2.1	1	1	0	0	1	11	8.2
at Florida St.	01/06/2024	*	20:14	2-4	.500	1-2	.500	4-5	.800	1	0	1	2.0	1	1	2	0	0	9	8.2
Clemson	01/10/2024		27:59	8-11	.727	5-7	.714	3-4	.750	0	4	4	2.1	1	1	1	1	1	24	9.4
Miami (FL)	01/13/2024	*	37:17	2-10	.200	2-8	.250	0-0	.000	0	1	1	2.1	2	4	2	0	1	6	9.1
at Virginia	01/17/2024		23:57	2-8	.250	2-7	.286	2-2	1.000	0	4	4	2.2	0	1	3	0	0	8	9.1
at NC State	01/20/2024		21:12	4-6	.667	3-5	.600	1-1	1.000	0	0	0	2.1	2	0	0	0	0	12	9.2
Boston College	01/23/2024		20:08	2-4	.500	1-2	.500	0-0	.000	0	0	0	1.9	1	3	0	0	0	5	9.0
Georgia Tech	01/27/2024		22:07	4-7	.571	3-6	.500	0-0	.000	1	2	3	2.0	2	3	0	1	0	11	9.1
Duke	01/29/2024		16:33	0-1	.000	0-1	.000	0-0	.000	0	2	2	2.0	0	1	0	0	1	0	8.7
at Miami (FL)	02/03/2024		23:16	4-8	.500	2-4	.500	0-0	.000	1	1	2	2.0	4	0	1	0	2	10	8.7
at Notre Dame	02/10/2024		20:46	3-5	.600	2-4	.500	1-1	1.000	0	1	1	2.0	2	1	0	0	0	9	8.7
Totals		7	538:32	60-136	.441	39-97	.402	33-41	.805	11	32	43	2.0	31	31	17	5	11	192	8.7

**Player Averages** 

Games Played	Minutes/ game	Points/ game	FG Pct	3FG Pct	FT Pct	Rebounds/ game	Assists/ game	Turnovers/ game	Assist/Turnover ratio	Steals/ game	Blocks/ game
22	24.5	8.7	44.1	40.2	80.5	2.0	1.4	0.8	1.8	0.5	0.2

### PRODUCTION TRACKER

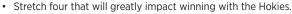
	This Season	Career
Scored 10+ Points	10	11
Led Tech in Scoring	-	-
Made Multiple 3FGs	12	13
Made 3+ 3FGs	6	7
Led Tech in 3FGM	4	4
Shot over 40% from 3	11	14
Had Multiple Assists	8	9
Had Multiple Blocks	-	-
Had Multiple Steals	2	3



SEASON	TEAM	GP-GS	MIN/AVG	FG-FGA	FG%	3FG-3FGA	3FG%	FT-FTA	FT%	OFF	DEF	тот	AVG	PF-FO	Α	то	BLK	STL	PTS	AVG
2022-23	UNC	25-0	150/6.0	15-40	.375	6-27	.222	16-19	.842	9	7	16	0.6	10-0	7	3	3	3	52	2.1
2023-24	VT	22-7	539/24.5	60-136	.441	39-97	.402	33-41	.805	11	32	43	2.0	31-0	31	17	5	11	192	8.7
TOTAL F	OR VT	22-7	539/24.5	60-136	.441	39-97	.402	33-41	.805	11	32	43	2.0	31-0	31	17	5	11	192	8.7
ТОТ	<b>AL</b>	47-7	689/14.7	75-176	.426	45-124	.363	49-60	.817	20	39	59	1.3	41-0	38	20	8	14	244	5.2

# **31 ROBBIE BERAN**

# **GRADUATE STUDENT** Forward | 6-9 | 215 | Agricultural and Life Sciences Richmond, Virginia | Northwestern



Last name pronounced: bear-IN

- Strong defender and vocal leader.
- Has learned over the course of his career how to win and close out games.
- Veteran player who has competed in over 100 career games.
- Led Northwestern to its second-ever NCAA tournament appearance in 2023.
- Owner of two dogs: Smokey (chihuahua) and Stella (Labrador retriever/mutt mix); girlfriend owns
  lvy (golden retriever), so three dogs total in their household.
- · Sister, Annemarie, attends VCOM in Blacksburg.
- Earned undergraduate degree in learning and organization change in 2022 from Northwestern.
- Close to finishing first master's degree in sports administration from Northwestern.
- Pursuing a master's degree in applied animal behavior and welfare.

# SEASON/CAREER BESTS

### POINTS

Season 14 vs. Georgia Tech (1/27/24) Career 20 (2x), last vs. Prairie View (12/11/22)

### **REBOUNDS**

Season 13 at Notre Dame (2/10/24) Career 13 at Notre Dame (2/10/24)

### **ASSISTS**

Season 3 (3x), last at Miami (2/3/24) Career 4 (3x), last vs. Illinois (1/7/21)

### **BLOCKS**

Season 3 vs. Wofford (11/19/23) Career 3 (4x), last vs. Wofford (11/19/23)

### STEALS

Season 2 (5x), last at NC State (1/20/24) Career 5 vs. Eastern Illinois (11/9/21)

### **MINUTES**

Season 34 vs. Boston College (1/23/24) Career 38 vs. Maryland (1/12/22)

### **FIELD GOALS MADE**

Season 4 (3x), last at Miami (2/3/24) Career 6 (5x), last vs. Prairie View (12/11/22)

### FIELD GOALS ATTEMPTED

Season 7 (5x), last vs. Duke (1/29/24) Career 14 at Illinois (1/18/20)

### **3-PT. FIELD GOALS MADE**

Season 2 (5x), last at Virginia (1/17/24) Career 4 vs. Prairie View (12/11/22)

### **3-PT. FIELD GOALS ATTEMPTED**

Season 5 (2x), last vs. Duke (1/29/24) Career 11 vs. Indiana (2/15/23)

### FREE THROWS MADE

Season 5 vs. Georgia Tech (1/27/24) Career 10 vs. Chicago State (11/7/22)

### FREE THROWS ATTEMPTED

Season 6 vs. Georgia Tech (1/27/24) Career 11 vs. Chicago State (11/7/22)

### 2023-24 GAME-BY-GAME STATS

				Tot	al	3-Point	ers	Free t	hrows	F	Rebo	unds	•							
Opponent	Date	GS	MIN	FG-FGA	PCT	3FG-3FGA	PCT	FT-FTA	PCT	OFF	DEF	тот	AVG	PF	Α	то	BLK	STL	PTS	AVG
Coppin St.	11/06/2023	*	14:47	1-4	.250	0-2	.000	0-0	.000	1	1	2	2.0	4	0	3	1	0	2	2.0
vs South Carolina	11/10/2023	*	17:11	3-5	.600	1-3	.333	0-0	.000	1	0	1	1.5	0	1	0	1	0	7	4.5
Campbell	11/15/2023	*	27:49	2-5	.400	0-2	.000	2-2	1.000	0	3	3	2.0	1	1	0	2	2	6	5.0
Wofford	11/19/2023	*	23:25	1-3	.333	0-1	.000	1-2	.500	0	4	4	2.5	4	1	3	3	1	3	4.5
vs Boise St.	11/23/2023	*	28:22	1-3	.333	0-0	.000	2-2	1.000	0	3	3	2.6	4	1	1	2	1	4	4.4
vs Iowa St.	11/24/2023	*	15:54	1-4	.250	0-2	.000	2-2	1.000	1	1	2	2.5	4	0	0	0	0	4	4.3
vs Fla. Atlantic	11/26/2023	*	17:01	0-2	.000	0-0	.000	0-0	.000	1	1	2	2.4	0	1	0	0	2	0	3.7
at Auburn	11/29/2023	*	10:48	0-1	.000	0-1	.000	2-2	1.000	0	2	2	2.4	5	0	1	1	0	2	3.5
Louisville	12/03/2023	*	12:47	1-7	.143	0-4	.000	0-0	.000	0	1	1	2.2	0	0	0	1	0	2	3.3
Valparaiso	12/09/2023		21:13	3-6	.500	2-4	.500	1-2	.500	1	3	4	2.4	1	3	3	1	0	9	3.9
Vermont	12/16/2023		18:43	1-4	.250	1-3	.333	0-0	.000	1	6	7	2.8	2	2	1	1	2	3	3.8
American	12/21/2023		20:37	3-3	1.000	1-1	1.000	0-0	.000	1	3	4	2.9	2	2	0	1	2	7	4.1
at Wake Forest	12/30/2023		16:42	3-6	.500	2-4	.500	0-0	.000	0	2	2	2.8	4	2	2	2	0	8	4.4
at Florida St.	01/06/2024		25:14	1-3	.333	0-2	.000	0-0	.000	0	3	3	2.9	4	0	2	1	0	2	4.2
Clemson	01/10/2024	*	18:06	3-4	.750	2-3	.667	0-0	.000	2	6	8	3.2	2	0	2	0	0	8	4.5
Miami (FL)	01/13/2024	*	24:58	3-7	.429	2-5	.400	0-0	.000	2	3	5	3.3	5	0	1	0	1	8	4.7
at Virginia	01/17/2024	*	18:39	4-7	.571	2-4	.500	0-0	.000	0	6	6	3.5	4	0	2	1	0	10	5.0
at NC State	01/20/2024	*	24:44	3-4	.750	1-1	1.000	4-4	1.000	0	3	3	3.4	3	0	1	1	2	11	5.3
Boston College	01/23/2024	*	34:28	3-5	.600	1-2	.500	2-2	1.000	1	1	2	3.4	3	2	1	0	1	9	5.5
Georgia Tech	01/27/2024	*	26:27	4-7	.571	1-3	.333	5-6	.833	1	8	9	3.7	3	2	1	0	0	14	6.0
Duke	01/29/2024	*	31:34	3-7	.429	1-5	.200	0-0	.000	0	2	2	3.6	3	3	0	1	1	7	6.0
at Miami (FL)	02/03/2024	*	29:33	4-5	.800	1-2	.500	1-2	.500	2	1	3	3.5	2	3	0	1	0	10	6.2
at Notre Dame	02/10/2024	*	32:21	3-6	.500	1-2	.500	1-2	.500	1	12	13	4.0	4	1	1	0	0	8	6.3
Totals		18	511:24	51-108	.472	19-56	.339	23-28	.821	16	75	91	4.0	64	25	25	21	15	144	6.3

### **Player Averages**

Games Played	Minutes/ game	Points/ game	FG Pct	Pct Fire		Rebounds/ game	Assists/ game	Turnovers/ game	Assist/Turnover ratio	Steals/ game	Blocks/ game
23	22.2	6.3	47.2	33.9	82.1	4.0	1.1	1.1	1.0	0.7	0.9

### PRODUCTION TRACKER

	This Season	Career
Scored 10+ Points	4	28
Scored 20+ Points	-	2
Led Tech in Scoring	-	-
Had 10+ Rebounds	1	4
Led Tech in Rebounding	4	4
Had a Double-Double	-	2
Shot over 50% from the floor	11	40
Made 3+ 3FGs	-	7
Shot 5+ Free Throws	1	3



SE	ASON	TEAM	GP-GS	MIN/AVG	FG-FGA	FG%	3FG-3FGA	3FG%	FT-FTA	FT%	OFF	DEF	тот	AVG	PF-FO	Α	то	BLK	STL	PTS	AVG
20	19-20	NU	31-18	590/19.0	55-141	.390	20-50	.400	26-40	.650	26	78	104	3.4	73-3	19	26	17	5	156	5.0
20	20-21	NU	24-18	485/20.2	48-108	.444	20-57	.351	20-30	.667	10	55	65	2.7	62-3	26	15	10	7	136	5.7
20	21-22	NU	31-30	677/21.8	73-156	.468	30-82	.366	21-28	.750	29	103	132	4.3	75-5	20	21	23	21	197	6.4
20	)22-23	NU	34-34	875/25.7	80-217	.369	39-113	.345	56-66	.848	39	114	153	4.5	69-0	21	21	24	18	255	7.5
20	)23-24	VT	23-18	511/22.2	51-108	.472	19-56	.339	23-28	.821	16	75	91	4.0	64-2	25	25	21	15	144	6.3
TC	TAL F	OR VT	23-18	511/22.2	51-108	.472	19-56	.339	23-28	.821	16	75	91	4.0	64-2	25	25	21	15	144	6.3
1	TOT	٩L	143-118	3138/21.9	307-730	.421	128-358	.358	146-192	.760	120	425	545	3.8	343-13	111	108	95	66	888	6.2

# **33 MICHAEL WARD**

**SOPHOMORE** Guard | 6-2 | 175 | Business Bethesda, Maryland | Walt Whitman



- Appeared in six games, logging a total of six minutes in 2022-23.
- Averaged 15.1 points, 5.7 rebounds, 1.9 assists, and 1.4 steals per game for Whitman in 2021-22.
- Shot 38% from 3-point range (57-149) and helped lead the Vikings to a 13-9 overall record and a berth in the 4A West Regional semifinals.
- · Named First-Team 4A South Division and to the Montgomery County 4A South All-Division Team.



### \_\_\_\_\_\_

### **POINTS**

- Season
- Career

### REBOUNDS

Season ·

Career -

### **ASSISTS**

Season

### Career -

BLOCKS Season

Career -

### STEALS

Season - Career -

----

### MINUTES Season

Season 1 vs. Valparaiso (12/9/23) Career 2 vs. Dayton (12/7/22)

### FIELD GOALS MADE

Season Career

### **FIELD GOALS ATTEMPTED**

Season

Career 2 at Louisville (2/28/23)

### **3-PT. FIELD GOALS MADE**

Season -Career -

Career -

### **3-PT. FIELD GOALS ATTEMPTED**

Season Career

1 at Louisville (2/28/23)

### **FREE THROWS MADE**

Season

Career -

### **FREE THROWS ATTEMPTED**

Season -

Career -

### 2023-24 GAME-BY-GAME STATS

				Tota	al	3-Pointe	ers	Free th	rows		Rebou	nds								
Opponent	Date	GS	MIN	FG-FGA	PCT	3FG-3FGA	PCT	FT-FTA	PCT	OFF	DEF T	OT /	٩VG	PF	Α.	то	BLK	STL	PTS	AVG
Valparaiso	12/09/2023		00:52	0-0	.000	0-0	.000	0-0	.000	0	0	0	0.0	0	0	0	0	0	0	0.0
American	12/21/2023		00:13	0-0	.000	0-0	.000	0-0	.000	0	0	0	0.0	0	0	0	0	0	0	0.0
Totals		0	01:05	0-0	.000	0-0	.000	0-0	.000	0	0	0	0.0	0	0	0	0	0	0	0.0

### **Player Averages**

Games Played	Minutes/ game	Points/ game	FG Pct	3FG Pct	FT Pct	Rebounds/ game	Assists/ game	Turnovers/ game	Assist/Turnover ratio	Steals/ game	Blocks/ game
2	0.5	0.0	0.0	0.0	0.0	0.0	0.0	0.0	0.0	0.0	0.0

### **PRODUCTION TRACKER**

	This Season
Scored 5+ Points	-
Scored 10+ Points	-
Made Multiple 3FGs	-
Made 3+ 3FGs	-
Led Tech in 3FGM	-
Shot over 40% from 3	-
Played 5+ Minutes	-
Had Multiple Assists	-
Had Multiple Steals	-



SEASON	TEAM	GP-GS	MIN/AVG	FG-FGA	FG%	3FG-3FGA	3FG%	FT-FTA	FT%	OFF DEF	тот	AVG	PF-FO	A TO	BLK	STL	PTS AVG
2022-23	VT	6-0	6/1.0	0-2	.000	0-1	.000	0-0	.000	0 0	0	0.0	0-0	0 1	0	0	0.0
2023-24	VT	2-0	1/0.5	0-0	.000	0-0	.000	0-0	.000	0 0	0	0.0	0-0	0 0	0	0	0.0
TOTA	\L	8-0	7/0.9	0-2	.000	0-1	.000	0-0	.000	0 0	0	0.0	0-0	0 1	0	0	0.0

# 34 MYLYJAEL POTEAT

SENIOR Forward | 6-9 | 265 | Sociology Reidsville, North Carolina | Rice



Has drawn high praise from Coach Young since arriving in Blacksburg - credits his footwork and hands.

Name pronounced: muh-LIE-juhl POH-teet

- Going into his senior season in the best shape he's ever been.
- Dialed up a season-high 15 points in Tech's 79-72 win over Pitt in 2022-23.
- All-ACC Academic Team honoree in 2022-23.
- Finished with a 64.2% field-goal percentage in his first season in Blacksburg.
- Tallied 311 career points and 172 career rebounds at Rice.
- Averaged 6.8 points and 3.7 rebounds per game for his career as an Owl.
- Recorded a pair of double-doubles in 2021-22.
- Connected on 70.2% (87-124) of his attempts from the floor in two seasons at Rice.
- One of five players to play all 33 games for the Owls in 2021-22.
- His 62.0 field-goal percentage was the seventh-highest in a season in program history in 2021-22.
- Reached double-figure scoring 14 times in 2021-22, leading the Owls in scoring and rebounding five

### **SEASON/CAREER BESTS**

### **POINTS**

Season 18 vs. Georgia Tech (1/27/24) 18 (2x), last vs. Georgia Tech (1/27/24) Career

### REBOUNDS

Season 6 (4x), last vs. Duke (1/29/24) 11 vs. Ohio (3/19/22) Career

### ASSTSTS

Season 2 (3x), last vs. American (12/21/23) Career 3 vs. Jarvis Christian (2/8/22)

### **BLOCKS**

Season 2 (2x), last vs. Georgia Tech (1/27/24) 2 (2x), last vs. Georgia Tech (1/27/24) Career

2 at Miami (2/3/24) Season 2 (2x), last at Miami (2/3/24) Career

### MINUTES

23 vs. Georgia Tech (1/27/24) Season 25 vs. Clemson (1/4/23) Career

### FIELD GOALS MADE

6 (2x), last at Notre Dame (2/10/24) Season 7 at Western Kentucky (1/13/22)

### FIELD GOALS ATTEMPTED

9 vs. Georgia Tech (1/27/24) Season Career 10 at Western Kentucky (1/13/22)

### **3-PT. FIELD GOALS MADE**

Season Career

### **3-PT. FIELD GOALS ATTEMPTED**

Season Career

1 at UAB (1/23/21)

### **FREE THROWS MADE**

6 (2x), last vs. Georgia Tech (1/27/24) Season 9 at Louisiana Tech (1/27/22) Career

### FREE THROWS ATTEMPTED

8 at NC State (1/20/24) Season 10 at Louisiana Tech (1/27/22)

### 2023-24 GAME-BY-GAME STATS

				Tot	al	3-Point	ers	Free ti	nrows		Rebo	unds	5							
Opponent	Date	GS	MIN	FG-FGA	PCT	3FG-3FGA	PCT	FT-FTA	PCT	OFF	DEF	тот	AVG	PF	Α	то	BLK	STL	PTS	AVG
Coppin St.	11/06/2023		15:25	4-5	.800	0-0	.000	1-2	.500	1	2	3	3.0	1	1	0	0	0	9	9.0
vs South Carolina	11/10/2023		13:30	3-3	1.000	0-0	.000	3-4	.750	1	0	1	2.0	2	0	1	0	1	9	9.0
Campbell	11/15/2023		14:18	3-4	.750	0-0	.000	2-2	1.000	2	1	3	2.3	1	0	1	0	0	8	8.7
Wofford	11/19/2023		14:19	2-3	.667	0-0	.000	0-0	.000	3	2	5	3.0	2	2	2	0	1	4	7.5
vs Boise St.	11/23/2023		10:51	2-2	1.000	0-0	.000	0-0	.000	1	0	1	2.6	3	1	0	1	0	4	6.8
vs Iowa St.	11/24/2023		10:57	0-1	.000	0-0	.000	1-2	.500	2	0	2	2.5	0	1	0	1	0	1	5.8
vs Fla. Atlantic	11/26/2023		15:12	2-3	.667	0-0	.000	2-4	.500	0	2	2	2.4	0	1	1	0	1	6	5.9
at Auburn	11/29/2023		09:11	1-4	.250	0-0	.000	2-2	1.000	1	1	2	2.4	2	0	0	0	0	4	5.6
Louisville	12/03/2023		15:13	3-4	.750	0-0	.000	1-1	1.000	0	2	2	2.3	2	1	0	0	0	7	5.8
Valparaiso	12/09/2023		13:09	3-4	.750	0-0	.000	0-0	.000	2	4	6	2.7	2	2	0	0	0	6	5.8
Vermont	12/16/2023		10:36	2-3	.667	0-0	.000	0-0	.000	0	1	1	2.5	1	1	0	0	0	4	5.6
American	12/21/2023		09:09	1-1	1.000	0-0	.000	3-5	.600	0	2	2	2.5	2	2	0	0	0	5	5.6
at Wake Forest	12/30/2023		06:43	1-2	.500	0-0	.000	0-0	.000	0	1	1	2.4	1	0	0	0	0	2	5.3
at Florida St.	01/06/2024		10:31	1-2	.500	0-0	.000	0-0	.000	1	5	6	2.6	5	0	0	0	0	2	5.1
Clemson	01/10/2024		18:02	2-4	.500	0-0	.000	1-2	.500	1	2	3	2.7	2	0	1	0	0	5	5.1
Miami (FL)	01/13/2024		15:03	1-2	.500	0-0	.000	0-0	.000	1	2	3	2.7	1	0	0	2	0	2	4.9
at Virginia	01/17/2024		20:10	1-3	.333	0-0	.000	0-0	.000	3	2	5	2.8	2	1	1	0	0	2	4.7
at NC State	01/20/2024		15:04	1-2	.500	0-0	.000	6-8	.750	1	1	2	2.8	2	0	0	0	1	8	4.9
Boston College	01/23/2024		14:55	3-4	.750	0-0	.000	2-2	1.000	3	1	4	2.8	2	1	0	1	0	8	5.1
Georgia Tech	01/27/2024		23:17	6-9	.667	0-0	.000	6-6	1.000	1	5	6	3.0	2	1	1	2	0	18	5.7
Duke	01/29/2024		17:10	2-5	.400	0-0	.000	0-2	.000	3	3	6	3.1	2	1	2	0	0	4	5.6
at Miami (FL)	02/03/2024		15:09	3-4	.750	0-0	.000	2-3	.667	0	1	1	3.0	4	0	1	0	2	8	5.7
at Notre Dame	02/10/2024		18:32	6-8	.750	0-0	.000	2-3	.667	3	2	5	3.1	2	1	2	0	0	14	6.1
Totals		0	326:27	53-82	.646	0-0	.000	34-48	.708	30	42	72	3.1	43	17	13	7	6	140	6.1

### **Player Averages**

Games Played	Minutes/ game	Points/ game	FG Pct	3FG Pct	FT Pct	Rebounds/ game	Assists/ game	Turnovers/ game	Assist/Turnover ratio	Steals/ game	Blocks/ game
23	14.2	6.1	64.6	0.0	70.8	3.1	0.7	0.6	1.3	0.3	0.3

### PRODUCTION TRACKER


	This Season	Career
Scored 10+ Points	2	19
Had 10+ Rebounds	-	2
Had Multiple Blocks	2	2
Led Tech in Blocks	4	5
Had Multiple Steals	1	2
Shot over 50% from the floor	19	62
Played 10+ Minutes	20	65
Shot 5+ Free Throws	3	14
Had Multiple Dunks	1	4



SEASON	TEAM	GP-GS	MIN/AVG	FG-FGA	FG%	3FG-3FGA	3FG%	FT-FTA	FT%	OFF	DEF	тот	AVG	PF-FO	Α	то	BLK	STL	PTS	AVG
2020-21	Rice	13-0	131/10.1	19-29	.655	0-1	.000	20-25	.800	11	24	35	2.7	25-0	6	15	4	3	58	4.5
2021-22	Rice	33-3	454/13.8	93-150	.620	0-0	.000	67-99	.677	58	79	137	4.2	67-1	12	40	8	4	253	7.7
2022-23	VT	34-0	297/8.7	34-53	.642	0-0	.000	49-66	.742	28	39	67	2.0	49-0	10	16	5	5	117	3.4
2023-24	VT	23-0	326/14.2	53-82	.646	0-0	.000	34-48	.708	30	42	72	3.1	43-1	17	13	7	6	140	6.1
TOTAL F	OR VT	57-0	623/10.9	87-135	.644	0-0	.000	83-114	.728	58	81	139	2.4	92-1	27	29	12	11	257	4.5
тот	٩L	103-3	1208/11.7	199-314	.634	0-1	.000	170-238	.714	127	184	311	3.0	184-2	45	84	24	18	568	5.5

# **55 CONNER VENABLE**

FRESHMAN Guard | 6-3 | 190 | Multimedia Journalism and Architecture Washington, D.C. | The Heights School



- Two-time WCAC All-Conference Honorable Mention in 2021-22 and 2022-2023 at The Heights School
- As the Cavaliers' leading scorer, averaged 25.5 points, 7.2 rebounds, 6.5 assists, 4.1 steals per game across a three-year career at The Heights School.
- Led the Cavaliers to their first WCAC win in two years.
- Brother Ra'Mond Hines played at Georgetown (2014-18) and competed in the 2015 NCAA tournament.

# **SEASON/CAREER BESTS**

### **POINTS**

- Season
- Career

### REBOUNDS

Season 1 vs. Valparaiso (12/9/23) 1 vs. Valparaiso (12/9/23) Career

### **ASSISTS**

- Season
- Career

### **BLOCKS**

Season

Career

Season Career

### MINUTES

2 vs. Vermont (12/16/23) Season 2 vs. Vermont (12/16/23) Career

### FIELD GOALS MADE

Season Career

### FIELD GOALS ATTEMPTED

Season 1 vs. Valparaiso (12/9/23) 1 vs. Valparaiso (12/9/23) Career

### **3-PT. FIELD GOALS MADE**

Season Career

### **3-PT. FIELD GOALS ATTEMPTED**

Season

Career

### FREE THROWS MADE

Season Career

### FREE THROWS ATTEMPTED

Season 3 vs. Vermont (12/16/23) 3 vs. Vermont (12/16/23)

### 2023-24 GAME-BY-GAME STATS

				Tota	al	3-Pointers		Free throws		Rebounds										
Opponent	Date	GS	MIN	FG-FGA	PCT	3FG-3FGA	PCT	FT-FTA	PCT	OFF	DEF	тот	AVG	PF	Α.	то	BLK	STL	PTS	AVG
Valparaiso	12/09/2023		00:52	0-1	.000	0-0	.000	0-0	.000	1	0	1	1.0	0	0	0	0	0	0	0.0
Vermont	12/16/2023		01:32	0-0	.000	0-0	.000	0-3	.000	0	0	0	0.5	0	0	0	0	0	0	0.0
American	12/21/2023		00:13	0-0	.000	0-0	.000	0-0	.000	0	0	0	0.3	0	0	0	0	0	0	0.0
Totals		0	02:36	0-1	.000	0-0	.000	0-3	.000	1	0	1	0.3	0	0	0	0	0	0	0.0

### **Player Averages**

Games Played	Minutes/ game	Points/ game	FG Pct	3FG Pct	FT Pct	Rebounds/ game	Assists/ game	Turnovers/ game	Assist/Turnover ratio	Steals/ game	Blocks/ game
3	0.9	0.0	0.0	0.0	0.0	0.3	0.0	0.0	0.0	0.0	0.0

### PRODUCTION TRACKER

	This Season
Scored 5+ Points	
Scored 10+ Points	-
Made Multiple 3FGs	-
Made 3+ 3FGs	-
Led Tech in 3FGM	-
Shot over 40% from 3	-
Played 5+ Minutes	-
Had Multiple Assists	-
Had Multiple Steals	-



SEASON	TEAM	GP-GS	MIN/AVG	FG-FGA	FG%	3FG-3FGA	3FG%	FT-FTA	FT%	OFF D	EF 1	TOT AVG	PF-FO A TO	BLK S	STL	PTS AVG
2023-24	VT	3-0	3/0.9	0-1	.000	0-0	.000	0-3	.000	1	0	1 0.3	0-0 0 0	0	0	0.0
TOT	AL	3-0	3/0.9	0-1	.000	0-0	.000	0-3	.000	1	0	1 0.3	0-0 0 0	0	0	0.0

### **COMBINED TEAM STATS**

### **Game Records**

Record	Overall	Home	Away	Neutral
ALL GAMES	13-10	10-2	1-6	2-2
CONFERENCE	5-7	4-2	1-5	0-0
NON-CONFERENCE	8-3	6-0	0-1	2-2

### Score by Periods

т .					
	Team	1st	2nd	ОТ	тот
	Virginia Tech	796	905	0	1701
l	Opponents	700	897	0	1597

### **Team Box Score**

···	III BUX SCULE																					
Na	Player				Tota	ı	3-Poir	3-Point F-Throw			Rebounds											
NO.	Player	GP-GS	MIN	AVG	FG-FGA	FG%	3FG-3FGA	3FG%	FT-FTA	FT%	OFF	DEF	TOT	AVG	PF	DQ	Α	то	BLK	STL	PTS	AVG
3	PEDULLA, Sean	21-21	655:22	31.2	110-266	.414	42-115	.365	66-85	.776	11	73	84	4.0	48	1	94	80	1	19	328	15.6
0	CATTOOR, Hunter	22-22	718:05	32.6	93-192	.484	59-138	.428	68-77	.883	4	57	61	2.8	48	1	40	26	4	23	313	14.2
15	KIDD, Lynn	23-23	544:12	23.7	119-183	.650	0-0	.000	62-70	.886	33	114	147	6.4	46	0	31	32	11	14	300	13.0
23	NICKEL, Tyler	22-7	538:32	24.5	60-136	.441	39-97	.402	33-41	.805	11	32	43	2.0	31	0	31	17	5	11	192	8.7
31	BERAN, Robbie	23-18	511:24	22.2	51-108	.472	19-56	.339	23-28	.821	16	75	91	4.0	64	2	25	25	21	15	144	6.3
34	POTEAT, Mylyjael	23-0	326:27	14.2	53-82	.646	0-0	.000	34-48	.708	30	42	72	3.1	43	1	17	13	7	6	140	6.1
2	COLLINS, MJ	21-17	558:42	26.6	44-144	.306	14-60	.233	19-21	.905	10	42	52	2.5	22	0	51	22	2	17	121	5.8
4	LONG, Mekhi	18-5	332:34	18.5	26-62	.419	0-12	.000	15-30	.500	22	66	88	4.9	41	2	18	20	6	8	67	3.7
11	CAMDEN, John	8-0	51:27	6.4	7-17	.412	7-13	.538	3-5	.600	4	10	14	1.8	3	0	2	5	0	1	24	3.0
10	RECHSTEINER, Brandon	20-2	214:12	10.7	14-38	.368	7-28	.250	6-8	.750	2	14	16	0.8	13	0	30	17	0	4	41	2.1
13	YOUNG, Jaydon	16-0	122:23	7.6	7-25	.280	7-18	.389	2-2	1.000	0	11	11	0.7	5	0	13	5	0	4	23	1.4
5	WESSLER, Patrick	7-0	22:59	3.3	3-8	.375	0-1	.000	2-4	.500	2	6	8	1.1	2	0	1	0	3	0	8	1.1
33	WARD, Michael	2-0	01:05	0.5	0-0	.000	0-0	.000	0-0	.000	0	0	0	0.0	0	0	0	0	0	0	0	0.0
55	VENABLE, Conner	3-0	02:36	0.9	0-1	.000	0-0	.000	0-3	.000	1	0	1	0.3	0	0	0	0	0	0	0	0.0
Tea	ım										31	29	60					10				
Tot	tal	23	4600		587-1262	.465	194-538	.361	333-422	.789	177	571	748	32.5	366	7	353	272	60	122	1701	74.0
Op	ponents	23	4600		582-1318	.442	153-456	.336	280-386	.725	210	517	727	31.6	382	6	287	275	65	150	1597	69.4

### **Team Statistics**

	VT	OPF
Scoring	1701	1597
Points per game	74.0	69.4
Scoring margin	+4.5	-
Field goals-att	587-1262	582-1318
Field goal pct	.465	.442
3 point fg-att	194-538	153-456
3-point FG pct	.361	.336
3-pt FG made per game	8.4	6.7
Free throws-att	333-422	280-386
Free throw pct	.789	.725
F-Throws made per game	14.5	12.2
Rebounds	748	727
Rebounds per game	32.5	31.6
Rebounding margin	+0.9	-
Assists	353	287
Assists per game	15.3	12.5
Turnovers	272	275
Turnovers per game	11.8	12.0
Turnover margin	+0.1	-
Assist/turnover ratio	1.3	1.0
Steals	122	150
Steals per game	5.3	6.5
Blocks	60	65
Blocks per game	2.6	2.8
Winning streak	0	-
Home win streak	0	-
Attendance	88867	69226
Home games-Avg/Game	12-7406	7-9889
Neutral site-Avg/Game	-	4-3587

### **Team Results**

Date	Opponent		Score	Att.
11/06/2023	Coppin St.	W	100-55	8925
11/10/2023	vs South Carolina	L	77-79	6783
11/15/2023	Campbell	W	60-44	5899
11/19/2023	Wofford	W	98-76	4582
11/23/2023	vs Boise St.	W	82-75	2458
11/24/2023	vs Iowa St.	W	71-62	2579
11/26/2023	vs Fla. Atlantic	L	50-84	2528
11/29/2023	at Auburn	L	57-74	9121
12/03/2023	Louisville	W	75-68	8925
12/09/2023	Valparaiso	W	71-50	6107
12/16/2023	Vermont	W	73-51	4918
12/21/2023	American	W	77-55	4886
12/30/2023	at Wake Forest	L	63-86	10055
01/06/2024	at Florida St.	L	74-77	5025
01/10/2024	Clemson	W	87-72	8925
01/13/2024	Miami (FL)	L	71-75	8925
01/17/2024	at Virginia	L	57-65	14547
01/20/2024	at NC State	W	84-78	15850
01/23/2024	Boston College	W	76-71	8925
01/27/2024	Georgia Tech	W	91-67	8925
01/29/2024	Duke	L	67-77	8925
02/03/2024	at Miami (FL)	L	74-82	7234
02/10/2024	at Notre Dame	L	66-74	7394

### **COMBINED TEAM STATS (ACC ONLY)**

### **Game Records**

same records													
Record	Overall	Home	Away	Neutral									
ALL GAMES	5-7	4-2	1-5	0-0									
CONFERENCE	5-7	4-2	1-5	0-0									
NON-CONFERENCE	0-0	0-0	0-0	0-0									

	Score by Periods				
ral	Team	1st	2nd	ОТ	тот
0-0	Virginia Tech	409	476	0	885
0-0	Opponents	389	503	0	892

### **Team Box Score**

	III DOX SCOIC																					
Na	Player				Tota	ıl	3-Poi	nt	F-Thre	ow		Rebo	ounds	i								
NO.	riayei	GP-GS	MIN	AVG	FG-FGA	FG%	3FG-3FGA	3FG%	FT-FTA	FT%	OFF	DEF	TOT	AVG	PF	DQ	Α	то	BLK	STL	PTS	AVG
3	PEDULLA, Sean	12-12	401:37	33.5	70-162	.432	29-79	.367	37-49	.755	7	42	49	4.1	32	1	56	57	1	10	206	17.2
0	CATTOOR, Hunter	11-11	379:57	34.5	49-89	.551	29-60	.483	29-33	.879	3	29	32	2.9	22	0	24	12	1	14	156	14.2
15	KIDD, Lynn	12-12	269:48	22.5	54-93	.581	0-0	.000	13-14	.929	10	46	56	4.7	32	0	18	13	6	7	121	10.1
23	NICKEL, Tyler	12-3	286:48	23.9	34-74	.459	23-54	.426	17-20	.850	3	19	22	1.8	18	0	18	9	3	7	108	9.0
31	BERAN, Robbie	12-10	295:34	24.6	35-68	.515	14-37	.378	13-16	.813	9	48	57	4.8	37	1	13	13	8	5	97	8.1
2	COLLINS, MJ	12-10	365:28	30.5	31-89	.348	13-44	.295	10-12	.833	7	28	35	2.9	13	0	34	14	1	5	85	7.1
34	POTEAT, Mylyjael	12-0	189:49	15.8	30-49	.612	0-0	.000	20-27	.741	17	27	44	3.7	27	1	6	8	5	3	80	6.7
4	LONG, Mekhi	7-2	123:09	17.6	9-23	.391	0-6	.000	5-12	.417	7	25	32	4.6	10	0	4	7	6	2	23	3.3
11	CAMDEN, John	1-0	01:11	1.2	1-1	1.000	1-1	1.000	0-0	.000	0	1	1	1.0	0	0	1	0	0	0	3	3.0
10	RECHSTEINER, Brandon	9-0	57:08	6.3	3-9	.333	0-6	.000	0-0	.000	0	8	8	0.9	3	0	2	10	0	1	6	0.7
13	YOUNG, Jaydon	7-0	24:20	3.5	0-2	.000	0-2	.000	0-0	.000	0	3	3	0.4	1	0	2	1	0	0	0	0.0
5	WESSLER, Patrick	2-0	05:08	2.6	0-1	.000	0-1	.000	0-0	.000	0	0	0	0.0	1	0	0	0	1	0	0	0.0
Tea	am										13	11	24					6				
Total		12	2400		316-660	.479	109-290	.376	144-183	.787	76	287	363	30.3	196	3	178	150	32	54	885	73.8
Op	ponents	12	2400		324-710	.456	81-229	.354	163-211	.773	117	276	393	32.8	189	4	163	131	32	85	892	74.3

### **Team Statistics**

	VT	OP
Scoring	885	892
Points per game	73.8	74.3
Scoring margin	-0.6	
Field goals-att	316-660	324-710
Field goal pct	.479	.456
3 point fg-att	109-290	81-229
3-point FG pct	.376	.354
3-pt FG made per game	9.1	6.8
Free throws-att	144-183	163-211
Free throw pct	.787	.773
F-Throws made per game	12.0	13.6
Rebounds	363	393
Rebounds per game	30.3	32.8
Rebounding margin	-2.5	
Assists	178	163
Assists per game	14.8	13.6
Turnovers	150	131
Turnovers per game	12.5	10.9
Turnover margin	-1.6	
Assist/turnover ratio	1.2	1.2
Steals	54	85
Steals per game	4.5	7.1
Blocks	32	32
Blocks per game	2.7	2.7
Winning streak	0	
Home win streak	0	
Attendance	53550	60105
Home games-Avg/Game	6-8925	6-10018
Neutral site-Avg/Game	-	0-0

### **Team Results**

Date	Opponent		Score	Att.
12/03/2023	Louisville	W	75-68	8925
12/30/2023	at Wake Forest	L	63-86	10055
01/06/2024	at Florida St.	L	74-77	5025
01/10/2024	Clemson	W	87-72	8925
01/13/2024	Miami (FL)	L	71-75	8925
01/17/2024	at Virginia	L	57-65	14547
01/20/2024	at NC State	W	84-78	15850
01/23/2024	Boston College	W	76-71	8925
01/27/2024	Georgia Tech	W	91-67	8925
01/29/2024	Duke	L	67-77	8925
02/03/2024	at Miami (FL)	L	74-82	7234
02/10/2024	at Notre Dame	L	66-74	7394

### TEAM GAME-BY-GAME

				Total		3-Point	ers	Free th	rows		Rebo	ounds	3							
Opponent	Date	Score		FG-FGA	PCT	3FG-3FGA	PCT	FT-FTA	PCT	OFF	DEF	тот	AVG	PF	Α	то	BLK	STL	PTS	AVG
Coppin St.	11/06/2023	100-55	W	32-62	.516	13-31	.419	23-29	.793	14	29	43	43.0	16	29	11	4	9	100	100.0
vs South Carolina	11/10/2023	77-79	L	26-52	.500	7-22	.318	18-22	.818	6	17	23	33.0	12	13	5	1	8	77	88.5
Campbell	11/15/2023	60-44	W	22-58	.379	4-19	.211	12-15	.800	9	25	34	33.3	11	14	7	3	6	60	79.0
Wofford	11/19/2023	98-76	W	33-58	.569	10-20	.500	22-26	.846	9	27	36	34.0	20	20	11	4	6	98	83.8
vs Boise St.	11/23/2023	82-75	W	26-55	.473	7-18	.389	23-27	.852	4	24	28	32.8	19	14	9	4	6	82	83.4
vs Iowa St.	11/24/2023	71-62	W	20-49	.408	11-28	.393	20-23	.870	8	27	35	33.2	18	16	15	1	7	71	81.3
vs Fla. Atlantic	11/26/2023	50-84	L	20-60	.333	2-17	.118	8-13	.615	9	20	29	32.6	10	8	14	0	6	50	76.9
at Auburn	11/29/2023	57-74	L	14-51	.275	6-20	.300	23-31	.742	17	27	44	34.0	25	7	21	2	5	57	74.4
Louisville	12/03/2023	75-68	W	24-55	.436	5-20	.250	22-27	.815	8	24	32	33.8	17	16	10	2	6	75	74.4
Valparaiso	12/09/2023	71-50	W	23-53	.434	10-27	.370	15-18	.833	13	28	41	34.5	10	18	15	1	5	71	74.1
Vermont	12/16/2023	73-51	W	23-54	.426	10-29	.345	17-23	.739	7	35	42	35.2	15	13	7	3	6	73	74.0
American	12/21/2023	77-55	W	32-50	.640	5-17	.294	8-12	.667	5	25	30	34.8	14	23	7	5	4	77	74.3
at Wake Forest	12/30/2023	63-86	L	24-52	.462	5-16	.313	10-14	.714	4	28	32	34.5	18	12	19	4	1	63	73.4
at Florida St.	01/06/2024	74-77	L	25-51	.490	11-23	.478	13-20	.650	7	28	35	34.6	24	9	16	4	2	74	73.4
Clemson	01/10/2024	87-72	W	31-57	.544	13-24	.542	12-14	.857	9	26	35	34.6	10	17	11	5	7	87	74.3
Miami (FL)	01/13/2024	71-75	L	28-58	.483	10-33	.303	5-6	.833	8	26	34	34.6	18	12	15	3	4	71	74.1
at Virginia	01/17/2024	57-65	L	21-54	.389	11-30	.367	4-4	1.000	4	28	32	34.4	14	14	15	1	3	57	73.1
at NC State	01/20/2024	84-78	W	26-49	.531	9-19	.474	23-28	.821	5	23	28	34.1	16	16	20	1	7	84	73.7
Boston College	01/23/2024	76-71	W	26-53	.491	8-22	.364	16-16	1.000	5	17	22	33.4	14	16	11	4	8	76	73.8
Georgia Tech	01/27/2024	91-67	W	32-58	.552	12-27	.444	15-17	.882	8	29	37	33.6	17	23	7	3	2	91	74.7
Duke	01/29/2024	67-77	L	26-58	.448	6-22	.273	9-12	.750	4	16	20	33.0	10	15	4	3	4	67	74.3
at Miami (FL)	02/03/2024	74-82	L	28-58	.483	11-30	.367	7-14	.500	7	21	28	32.7	22	15	11	2	7	74	74.3
at Notre Dame	02/10/2024	66-74	L	25-57	.439	8-24	.333	8-11	.727	7	21	28	32.5	16	13	11	0	3	66	74.0
Total		1701		587-1262	.465	194-538	.361	333-422	.789	177	571	748	32.5	366	353	272	60	122	1701	74.0
Opponents		1597		582-1318	.442	153-456	.336	280-386	.725	210	517	727	31.6	382	287	275	65	150	1597	69.4

### **Virginia Tech Averages**

Games Played	Points/ game	FG Pct	3FG Pct	FT Pct	Rebounds/ game	Assists/ game	Turnovers/ game	Assist/Turnover ratio	Steals/ game	Blocks/ game
23	74.0	46.5	36.1	78.9	32.5	15.3	11.8	1.3	5.3	2.6

### **OPPONENTS GAME-BY-GAME**

				Total		3-Pointe	ers	Free thr	ows		Rebo	ounds	;							
Opponent	Date	Score		FG-FGA	PCT	3FG-3FGA	PCT	FT-FTA	PCT	OFF	DEF	тот	AVG	PF	Α	то	BLK	STL	PTS	AVG
Coppin St.	11/06/2023	100-55	W	19-51	.373	5-17	.294	12-18	.667	4	18	22	22.0	21	5	19	4	6	55	55.0
vs South Carolina	11/10/2023	77-79	L	31-55	.564	10-21	.476	7-8	.875	8	22	30	26.0	16	16	10	2	2	79	67.0
Campbell	11/15/2023	60-44	W	14-51	.275	5-19	.263	11-16	.688	14	24	38	30.0	13	10	16	3	4	44	59.3
Wofford	11/19/2023	98-76	W	26-61	.426	13-31	.419	11-16	.688	10	18	28	29.5	20	13	15	4	3	76	63.5
vs Boise St.	11/23/2023	82-75	W	27-57	.474	8-21	.381	13-16	.813	8	27	35	30.6	20	10	16	3	3	75	65.8
vs Iowa St.	11/24/2023	71-62	W	21-50	.420	5-21	.238	15-26	.577	9	21	30	30.5	19	12	13	1	9	62	65.2
vs Fla. Atlantic	11/26/2023	50-84	L	33-58	.569	9-22	.409	9-11	.818	6	34	40	31.9	15	16	15	5	10	84	67.9
at Auburn	11/29/2023	57-74	L	24-62	.387	2-16	.125	24-36	.667	17	23	40	32.9	22	12	8	7	11	74	68.6
Louisville	12/03/2023	75-68	W	23-57	.404	6-19	.316	16-18	.889	9	24	33	32.9	21	11	14	4	6	68	68.6
Valparaiso	12/09/2023	71-50	W	21-52	.404	3-24	.125	5-8	.625	5	17	22	31.8	15	10	14	2	9	50	66.7
Vermont	12/16/2023	73-51	W	21-57	.368	4-20	.200	5-9	.556	4	22	26	31.3	19	7	9	2	2	51	65.3
American	12/21/2023	77-55	W	21-54	.389	8-15	.533	5-11	.455	8	15	23	30.6	13	13	9	0	6	55	64.4
at Wake Forest	12/30/2023	63-86	L	30-68	.441	7-19	.368	19-21	.905	11	26	37	31.1	15	9	7	3	9	86	66.1
at Florida St.	01/06/2024	74-77	L	28-61	.459	3-15	.200	18-29	.621	11	21	32	31.1	19	15	10	1	8	77	66.9
Clemson	01/10/2024	87-72	W	28-63	.444	9-26	.346	7-8	.875	10	18	28	30.9	14	13	11	3	4	72	67.2
Miami (FL)	01/13/2024	71-75	L	27-57	.474	9-25	.360	12-16	.750	4	20	24	30.5	12	13	11	2	9	75	67.7
at Virginia	01/17/2024	57-65	L	25-54	.463	4-14	.286	11-16	.688	5	28	33	30.6	11	18	7	2	10	65	67.5
at NC State	01/20/2024	84-78	W	26-60	.433	6-18	.333	20-24	.833	13	19	32	30.7	22	15	18	4	14	78	68.1
Boston College	01/23/2024	76-71	W	30-60	.500	6-18	.333	5-9	.556	13	22	35	30.9	13	14	15	2	7	71	68.3
Georgia Tech	01/27/2024	91-67	W	25-66	.379	8-22	.364	9-14	.643	13	18	31	31.0	16	14	5	5	2	67	68.2
Duke	01/29/2024	67-77	L	31-56	.554	9-17	.529	6-10	.600	10	28	38	31.3	18	19	14	3	1	77	68.6
at Miami (FL)	02/03/2024	74-82	L	24-53	.453	7-16	.438	27-29	.931	10	26	36	31.5	14	8	11	3	7	82	69.2
at Notre Dame	02/10/2024	66-74	L	27-55	.491	7-20	.350	13-17	.765	8	26	34	31.6	14	14	8	0	8	74	69.4
Total		1597		582-1318	.442	153-456	.336	280-386	.725	210	517	727	31.6	382	287	275	65	150	1597	69.4
Virginia Tech		1701		587-1262	.465	194-538	.361	333-422	.789	177	571	748	32.5	366	353	272	60	122	1701	74.0

### **Opponents Averages**

Games Played	Points/ game	FG Pct	3FG Pct	FT Pct	Rebounds/ game	Assists/ game	Turnovers/ game	Assist/Turnover ratio	Steals/ game	Blocks/ game
23	69.4	44.2	33.6	72.5	31.6	12.5	12.0	1.0	6.5	2.8

### **TEAM CATEGORY LEADERS**

### **Points**

##	Player	G	Pts	Pts/G
3	Pedulla, Sean	21	328	15.6
0	Cattoor, Hunter	22	313	14.2
15	Kidd, Lynn	23	300	13.0
23	Nickel, Tyler	22	192	8.7
31	Beran, Robbie	23	144	6.3
34	Poteat, Mylyjael	23	140	6.1
2	Collins, MJ	21	121	5.8
4	Long, Mekhi	18	67	3.7
10	Rechsteiner, Brandon	20	41	2.1
11	Camden, John	8	24	3.0
13	Young, Jaydon	16	23	1.4
5	Wessler, Patrick	7	8	1.1

**Field Goal Percentage** 

##	Player	FG	Att	Pct
15	Kidd, Lynn	119	183	.650
34	Poteat, Mylyjael	53	82	.646
0	Cattoor, Hunter	93	192	.484
31	Beran, Robbie	51	108	.472
23	Nickel, Tyler	60	136	.441
4	Long, Mekhi	26	62	.419
3	Pedulla, Sean	110	266	.414
11	Camden, John	7	17	.412
5	Wessler, Patrick	3	8	.375
10	Rechsteiner, Brandon	14	38	.368
2	Collins, MJ	44	144	.306
13	Young, Jaydon	7	25	.280

3-Point FG Percentage

##	Player	3FG	Att	Pct
11	Camden, John	7	13	.538
0	Cattoor, Hunter	59	138	.428
23	Nickel, Tyler	39	97	.402
13	Young, Jaydon	7	18	.389
3	Pedulla, Sean	42	115	.365
31	Beran, Robbie	19	56	.339
10	Rechsteiner, Brandon	7	28	.250
2	Collins, MJ	14	60	.233

**Scoring Average** 

##	Player	G	Pts	Pts/G
3	Pedulla, Sean	21	328	15.6
0	Cattoor, Hunter	22	313	14.2
15	Kidd, Lynn	23	300	13.0
23	Nickel, Tyler	22	192	8.7
31	Beran, Robbie	23	144	6.3
34	Poteat, Mylyjael	23	140	6.1
2	Collins, MJ	21	121	5.8
4	Long, Mekhi	18	67	3.7
11	Camden, John	8	24	3.0
10	Rechsteiner, Brandon	20	41	2.1
13	Young, Jaydon	16	23	1.4
5	Wessler, Patrick	7	8	1.1

**Field Goal Attempts** 

##	Player	G	Att	Att/G
3	Pedulla, Sean	21	266	12.7
0	Cattoor, Hunter	22	192	8.7
15	Kidd, Lynn	23	183	8.0
2	Collins, MJ	21	144	6.9
23	Nickel, Tyler	22	136	6.2

### **Field Goals Made**

##	Player	G	Made	Made/G
15	Kidd, Lynn	23	119	5.2
3	Pedulla, Sean	21	110	5.2
0	Cattoor, Hunter	22	93	4.2
23	Nickel, Tyler	22	60	2.7
34	Poteat, Mylyjael	23	53	2.3

**3-Point FG Attempts** 

##	Player	G	Att	Att/G
0	Cattoor, Hunter	22	138	6.3
3	Pedulla, Sean	21	115	5.5
23	Nickel, Tyler	22	97	4.4
2	Collins, MJ	21	60	2.9
31	Beran, Robbie	23	56	2.4

### 3-Point FG Made

##	Player	G	Made	Made/G
0	Cattoor, Hunter	22	59	2.7
3	Pedulla, Sean	21	42	2.0
23	Nickel, Tyler	22	39	1.8
31	Beran, Robbie	23	19	0.8
2	Collins, MJ	21	14	0.7

### **TEAM CATEGORY LEADERS**

**Free Throw Percentage** 

##	Player	Made	Att	Pct
13	Young, Jaydon	2	2	1.000
2	Collins, MJ	19	21	.905
15	Kidd, Lynn	62	70	.886
0	Cattoor, Hunter	68	77	.883
31	Beran, Robbie	23	28	.821
23	Nickel, Tyler	33	41	.805
3	Pedulla, Sean	66	85	.776
10	Rechsteiner, Brandon	6	8	.750
34	Poteat, Mylyjael	34	48	.708
11	Camden, John	3	5	.600
4	Long, Mekhi	15	30	.500
5	Wessler, Patrick	2	4	.500

### Rebounds

##	Player	G	Reb	Reb/G
15	Kidd, Lynn	23	147	6.4
31	Beran, Robbie	23	91	4.0
4	Long, Mekhi	18	88	4.9
3	Pedulla, Sean	21	84	4.0
34	Poteat, Mylyjael	23	72	3.1

**Rebounds Average** 

	10.000.11.000.000			
##	Player	G	Reb	Reb/G
15	Kidd, Lynn	23	147	6.4
4	Long, Mekhi	18	88	4.9
3	Pedulla, Sean	21	84	4.0
31	Beran, Robbie	23	91	4.0
34	Poteat, Mylyjael	23	72	3.1

### **Offensive Rebounds**

##	Player	G	OReb	OReb/G
15	Kidd, Lynn	23	33	1.4
34	Poteat, Mylyjael	23	30	1.3
4	Long, Mekhi	18	22	1.2
31	Beran, Robbie	23	16	0.7
3	Pedulla, Sean	21	11	0.5

### **Defensive Rebounds**

##	Player	G	DReb	DReb/G
15	Kidd, Lynn	23	114	5.0
31	Beran, Robbie	23	75	3.3
3	Pedulla, Sean	21	73	3.5
4	Long, Mekhi	18	66	3.7
0	Cattoor, Hunter	22	57	2.6

### **Free Throw Attempts**

##	Player	G	Att	Att/G
3	Pedulla, Sean	21	85	4.0
0	Cattoor, Hunter	22	77	3.5
15	Kidd, Lynn	23	70	3.0
34	Poteat, Mylyjael	23	48	2.1
23	Nickel, Tyler	22	41	1.9

### **Free Throws Made**

##	Player	G	Made	Made/G
0	Cattoor, Hunter	22	68	3.1
3	Pedulla, Sean	21	66	3.1
15	Kidd, Lynn	23	62	2.7
34	Poteat, Mylyjael	23	34	1.5
23	Nickel, Tyler	22	33	1.5

### **Assists**

##	Player	G	Ast	Ast/G
3	Pedulla, Sean	21	94	4.5
2	Collins, MJ	21	51	2.4
0	Cattoor, Hunter	22	40	1.8
15	Kidd, Lynn	23	31	1.3
23	Nickel, Tyler	22	31	1.4

### **Steals**

##	Player	G	Stl	StI/G
0	Cattoor, Hunter	22	23	1.0
3	Pedulla, Sean	21	19	0.9
2	Collins, MJ	21	17	0.8
31	Beran, Robbie	23	15	0.7
15	Kidd, Lynn	23	14	0.6

### **Blocked Shots**

##	Player	G	Blk	Blk/G
31	Beran, Robbie	23	21	0.9
15	Kidd, Lynn	23	11	0.5
34	Poteat, Mylyjael	23	7	0.3
4	Long, Mekhi	18	6	0.3
23	Nickel, Tyler	22	5	0.2

### **Minutes**

##	Player	G	Min	Min/G
0	Cattoor, Hunter	22	718	32:38
3	Pedulla, Sean	21	655	31:12
2	Collins, MJ	21	559	26:36
15	Kidd, Lynn	23	544	23:40
23	Nickel, Tyler	22	539	24:29

### **TEAM CATEGORY LEADERS**

### **Fouls**

· ou	13			
##	Player	G	PF	PF/G
31	Beran, Robbie	23	64	2.8
3	Pedulla, Sean	21	48	2.3
0	Cattoor, Hunter	22	48	2.2
15	Kidd, Lynn	23	46	2.0
34	Poteat, Mylyjael	23	43	1.9

### **Turnovers**

##	Player	G	то	TO/G
3	Pedulla, Sean	21	80	3.8
15	Kidd, Lynn	23	32	1.4
0	Cattoor, Hunter	22	26	1.2
31	Beran, Robbie	23	25	1.1
2	Collins, MJ	21	22	1.0

### **Foul Outs**

##	Player	G	FO
31	Beran, Robbie	23	2
4	Long, Mekhi	18	2
3	Pedulla, Sean	21	1
0	Cattoor, Hunter	22	1
34	Poteat, Mylyjael	23	1

### **TEAM GAME HIGHS**

**Virginia Tech - Game Highs** 

DOINTS   100   Coppin St. (11/06/2023)   98   Wofford (11/19/2023)   91   Georgia Tech (01/27/2024)   87   Clemson (01/10/2024)   88   at NC State (01/20/2024)   89   Wofford (11/19/2023)   89   Wofford (11/19/2024)   89   Wofford (11/19/2023)   89   Wofford (11/106/2023)   89   Wofford (11/106/2023)   89   Wofford (11/106/2023)   89   Wofford (11/19/2023)   80   Wofford (11/19/2023)   80	
91   Georgia Tech (01/27/2024)   87   Clemson (01/10/2024)   at NC State (01/20/2024)     FIELD GOALS MADE	
87	
R84	
Second Street	
32   Georgia Tech (01/27/2024)     32   American (12/21/2023)     32   Coppin St. (11/06/2023)     50   FIELD GOAL ATTEMPTS   62   Coppin St. (11/06/2023)     60   Vs Fla. Atlantic (N) (11/26/2023)     7	
32	
Second	
FIELD GOAL ATTEMPTS         62         Coppin St. (11/06/2023)           60         vs Fla. Atlantic (N) (11/26/2023)           vs Fla. Atlantic (N) (11/26/2023)         vs Fla. Atlantic (N) (11/26/2023)           American (12/21/2023)         Wofford (11/19/2023)           3 PT FG MADE         13         Clemson (01/10/2024)           13         Coppin St. (11/06/2023)           3 PT FG ATTEMPTS         33         Miami (FL) (01/13/2024)           31         Coppin St. (11/06/2023)           3 PT FG PERCENTAGE         .542         (13-24)         Clemson (01/10/2024)           Wofford (11/19/2023)         Wofford (11/19/2023)	
FIELD GOAL PERCENTAGE	
Section   Field Goal Percentage   1.640   1.569   1.369   1.	
3 PT FG MADE	
3 PT FG MADE       13       Clemson (01/10/2024)         13       Coppin St. (11/06/2023)         3 PT FG ATTEMPTS       33       Miami (FL) (01/13/2024)         31       Coppin St. (11/06/2023)         3 PT FG PERCENTAGE       .542       (13-24)       Clemson (01/10/2024)         .500       (10-20)       Wofford (11/19/2023)	
3 PT FG ATTEMPTS     33 Miami (FL) (01/13/2024)       3 PT FG PERCENTAGE     .542 (13-24)     Clemson (01/10/2024)       .500 (10-20)     Wofford (11/19/2023)	
3 PT FG ATTEMPTS 33 Miami (FL) (01/13/2024) Coppin St. (11/06/2023) 3 PT FG PERCENTAGE 5.542 (13-24) Clemson (01/10/2024) (10-20) Wofford (11/19/2023)	
31 Coppin St. (11/06/2023)  3 PT FG PERCENTAGE 542 (13-24) Clemson (01/10/2024) (10-20) Wofford (11/19/2023)	
3 PT FG PERCENTAGE .542 (13-24) Clemson (01/10/2024) .500 (10-20) Wofford (11/19/2023)	
.500 (10-20) Wofford (11/19/2023)	
.500 (10-20) Wofford (11/19/2023)	
FREE THROWS MADE 23 at NC State (01/20/2024)	
,	
23 at Auburn (11/29/2023)	
23 vs Boise St. (N) (11/23/2023)	
23 Coppin St. (11/06/2023)	
FREE THROW ATTEMPTS 31 at Auburn (11/29/2023)	
29 Coppin St. (11/06/2023)	
FREE THROW PERCENTAGE 1.000 (16-16) Boston College (01/23/2024)	
1.000 (4-4) at Virginia (01/17/2024)	
<b>REBOUNDS</b> 44 at Auburn (11/29/2023)	
43 Coppin St. (11/06/2023)	
<b>ASSISTS</b> 29 Coppin St. (11/06/2023)	
23 Georgia Tech (01/27/2024)	
23 American (12/21/2023)	
<b>STEALS</b> 9 Coppin St. (11/06/2023)	
8 Boston College (01/23/2024)	
8 vs South Carolina (N) (11/10/2023)	
<b>BLOCKED SHOTS</b> 5 Clemson (01/10/2024)	
5 American (12/21/2023)	
<b>TURNOVERS</b> 21 at Auburn (11/29/2023)	
20 at NC State (01/20/2024)	
<b>FOULS</b> 25 at Auburn (11/29/2023)	
24 at Florida St. (01/06/2024)	

### **OPPONENT GAME HIGHS**

**Opponent - Game Highs** 

Opponent - Game riigns			
POINTS	86		at Wake Forest (12/30/2023)
	84		vs Fla. Atlantic (N) (11/26/2023)
	82		at Miami (FL) (02/03/2024)
	79		vs South Carolina (N) (11/10/2023)
	78		at NC State (01/20/2024)
FIELD GOALS MADE	33		vs Fla. Atlantic (N) (11/26/2023)
	31		Duke (01/29/2024)
	31		vs South Carolina (N) (11/10/2023)
FIELD GOAL ATTEMPTS	68		at Wake Forest (12/30/2023)
	66		Georgia Tech (01/27/2024)
FIELD GOAL PERCENTAGE	.569	(33-58)	vs Fla. Atlantic (N) (11/26/2023)
	.564	(31-55)	vs South Carolina (N) (11/10/2023)
3 PT FG MADE	13		Wofford (11/19/2023)
	10		vs South Carolina (N) (11/10/2023)
3 PT FG ATTEMPTS	31		Wofford (11/19/2023)
	26		Clemson (01/10/2024)
3 PT FG PERCENTAGE	.533	(8-15)	American (12/21/2023)
	.529	(9-17)	Duke (01/29/2024)
FREE THROWS MADE	27		at Miami (FL) (02/03/2024)
	24		at Auburn (11/29/2023)
FREE THROW ATTEMPTS	36		at Auburn (11/29/2023)
	29		at Miami (FL) (02/03/2024)
	29		at Florida St. (01/06/2024)
FREE THROW PERCENTAGE	.931	(27-29)	
	.905	(19-21)	at Wake Forest (12/30/2023)
REBOUNDS	40		at Auburn (11/29/2023)
	40		vs Fla. Atlantic (N) (11/26/2023)
ASSISTS	19		Duke (01/29/2024)
	18		at Virginia (01/17/2024)
STEALS	14		at NC State (01/20/2024)
	11		at Auburn (11/29/2023)
BLOCKED SHOTS	7		at Auburn (11/29/2023)
	5		Georgia Tech (01/27/2024)
	5		vs Fla. Atlantic (N) (11/26/2023)
TURNOVERS	19		Coppin St. (11/06/2023)
	18		at NC State (01/20/2024)
FOULS	22		at NC State (01/20/2024)
	22		at Auburn (11/29/2023)

### **TEAM GAME LOWS**

**Virginia Tech - Game Lows** 

Virginia Tech - Game Lows			
POINTS	50		vs Fla. Atlantic (N) (11/26/2023)
	57		at Virginia (01/17/2024)
	57		at Auburn (11/29/2023)
	60		Campbell (11/15/2023)
	63		at Wake Forest (12/30/2023)
FIELD GOALS MADE	14		at Auburn (11/29/2023)
	20		vs Fla. Atlantic (N) (11/26/2023)
	20		vs Iowa St. (N) (11/24/2023)
FIELD GOAL ATTEMPTS	49		at NC State (01/20/2024)
	49		vs Iowa St. (N) (11/24/2023)
FIELD GOAL PERCENTAGE	.275	(14-51)	at Auburn (11/29/2023)
	.333	(20-60)	vs Fla. Atlantic (N) (11/26/2023)
3 PT FG MADE	2		vs Fla. Atlantic (N) (11/26/2023)
	4		Campbell (11/15/2023)
3 PT FG ATTEMPTS	16		at Wake Forest (12/30/2023)
	17		American (12/21/2023)
	17		vs Fla. Atlantic (N) (11/26/2023)
3 PT FG PERCENTAGE	.118	(2-17)	vs Fla. Atlantic (N) (11/26/2023)
	.211	(4-19)	Campbell (11/15/2023)
FREE THROWS MADE	4		at Virginia (01/17/2024)
	5		Miami (FL) (01/13/2024)
FREE THROW ATTEMPTS	4		at Virginia (01/17/2024)
	6		Miami (FL) (01/13/2024)
FREE THROW PERCENTAGE	.500	(7-14)	at Miami (FL) (02/03/2024)
	.615	(8-13)	vs Fla. Atlantic (N) (11/26/2023)
REBOUNDS	20		Duke (01/29/2024)
	22		Boston College (01/23/2024)
ASSISTS	7		at Auburn (11/29/2023)
	8		vs Fla. Atlantic (N) (11/26/2023)
STEALS	1		at Wake Forest (12/30/2023)
	2		Georgia Tech (01/27/2024)
	2		at Florida St. (01/06/2024)
BLOCKED SHOTS	0		at Notre Dame (02/10/2024)
	0		vs Fla. Atlantic (N) (11/26/2023)
TURNOVERS	4		Duke (01/29/2024)
	5		vs South Carolina (N) (11/10/2023)
FOULS	10		Duke (01/29/2024)
	10		Clemson (01/10/2024)
	10		Valparaiso (12/09/2023)
	10		vs Fla. Atlantic (N) (11/26/2023)

### **OPPONENT GAME LOWS**

**Opponent - Game Lows** 

opponent dame zons			
POINTS	44		Campbell (11/15/2023)
	50		Valparaiso (12/09/2023)
	51		Vermont (12/16/2023)
	55		American (12/21/2023)
	55		Coppin St. (11/06/2023)
FIELD GOALS MADE	14		Campbell (11/15/2023)
	19		Coppin St. (11/06/2023)
FIELD GOAL ATTEMPTS	50		vs Iowa St. (N) (11/24/2023)
	51		Campbell (11/15/2023)
	51		Coppin St. (11/06/2023)
FIELD GOAL PERCENTAGE	.275	(14-51)	Campbell (11/15/2023)
	.368	(21-57)	Vermont (12/16/2023)
3 PT FG MADE	2		at Auburn (11/29/2023)
	3		at Florida St. (01/06/2024)
	3		Valparaiso (12/09/2023)
3 PT FG ATTEMPTS	14		at Virginia (01/17/2024)
	15		at Florida St. (01/06/2024)
	15		American (12/21/2023)
3 PT FG PERCENTAGE	.125	(3-24)	Valparaiso (12/09/2023)
	.125	(2-16)	at Auburn (11/29/2023)
FREE THROWS MADE	5	,	Boston College (01/23/2024)
	5		American (12/21/2023)
	5		Vermont (12/16/2023)
	5		Valparaiso (12/09/2023)
FREE THROW ATTEMPTS	8		Clemson (01/10/2024)
	8		Valparaiso (12/09/2023)
	8		vs South Carolina (N) (11/10/2023)
FREE THROW PERCENTAGE	.455	(5-11)	American (12/21/2023)
	.556	(5-9)	Boston College (01/23/2024)
	.556	(5-9)	Vermont (12/16/2023)
REBOUNDS	22		Valparaiso (12/09/2023)
	22		Coppin St. (11/06/2023)
ASSISTS	5		Coppin St. (11/06/2023)
	7		Vermont (12/16/2023)
STEALS	1		Duke (01/29/2024)
	2		Georgia Tech (01/27/2024)
	2		Vermont (12/16/2023)
	2		vs South Carolina (N) (11/10/2023)
BLOCKED SHOTS	0		at Notre Dame (02/10/2024)
	0		American (12/21/2023)
TURNOVERS	5		Georgia Tech (01/27/2024)
	7		at Virginia (01/17/2024)
	7		at Wake Forest (12/30/2023)
FOULS	11		at Virginia (01/17/2024)
	12		Miami (FL) (01/13/2024)

### **GAME 1: COPPIN STATE**



Official Basketball Box Score - Final Coppin St. at Virginia Tech 11/06/23 Cassell Colseum, Blacksburg, Va. 2023-24 Men's Basketball

Game Time: 8:01 PM Game Duration: 1:53 Attendance: 8,925

Officials: Mark	Schnur, Isaac	Barnett,	Paul Tuomey

·	- 04 55		п-																in ocimia, istata		
opp	in St 55		He	FG	3P	FT	Re	ebou	nds	Fo	uls	ТР	AS	то	ет	Blo	cks	+/-	Shootii	ng By Pe	eriod
NO.	Name		Min	M-A	M-A	M-A	OR	DR	TOT	PF	FD	11-	AS	10	31	BS	BA	+/-	1st FG%	7-27	25.9%
4	Khali Horton	F	21:45	0-2	0-1	0-1	0	2	2	2	1	0	1	3	0	0	0	-19	3PT%	2-9	22.2%
35	Justin Winston	F	18:55	2-9	2-5	6-6	0	2	2	3	4	12	1	2	0	1	1	-19	FT%	3-6	50%
2	Zahree Harrison	G	25:15	1-4	0-2	0-0	0	2	2	3	1	2	1	3	1	0	0	-30	2 <sup>nd</sup> FG%	12-24	50.0%
13	Preist Ryan	G	23:11	5-12	1-2	1-1	0	2	2	0	1	12	0	0	0	0	2	-24	3PT%	3-8	37.5%
23	Camaren Sparrow	G	25:32	2-3	1-1	2-2	0	0	0	1	2	7	1	0	1	0	0	-20	FT%	9-12	75%
0	Malik Battle		16:46	1-4	1-3	0-2	0	1	1	3	2	3	1	2	0	0	1	-26	GM FG%	19-51	37.3%
5	Greg Spurlock		07:01	0-0	0-0	0-0	0	1	1	3	1	0	0	2	0	1	0	-10	3PT%	5-17	29.4%
20	Toto Fagbenle		21:20	4-6	0-0	2-2	1	4	5	2	1	10	0	2	3	1	0	-31	FT%	12-18	66.7%
10	Ryan Archey		19:13	4-10	0-2	0-2	1	0	1	3	1	8	0	0	0	0	0	-26	Dead	Ball Rebo	ounds: 4,
33	Luka Tekavcic		10:05	0-0	0-0	1-2	0	1	1	1	2	1	0	2	1	0	0	-8			
1	Daiquan Copeland		05:14	0-1	0-1	0-0	0	1	1	0	0	0	0	1	0	0	0	-9			
24	Ronnie Williams		01:17	0-0	0-0	0-0	0	0	0	0	0	0	0	0	0	0	0	-3			
11	Donald Ferguson		04:26	0-0	0-0	0-0	0	0	0	0	0	0	0	0	0	1	0	0			
Tea	n						2	2	4			0		2							
Tota	ls			19-51	5-17	12-18	4	18	22	21	16	55	5	19	6	4	4	-45			

		-NONE

/irgi	nia Tech - 100		Re	cord: 1	-0																
				FG	3P	FT	Re	bou	nds	Fo	uls	TP	AS	то	ст	Blo	cks	+/-	Shooti	ng By Pe	riod
NO.	Name		Min	M-A	M-A	M-A	OR	DR	тот	PF	FD	11-	AS	10	31	BS	BA	+/-	1 <sup>st</sup> FG%	13-30	43.3%
31	Robbie Beran	F	14:47	1-4	0-2	0-0	1	1	2	4	0	2	0	3	0	1	0	8	3PT%	4-13	30.8%
15	Lynn Kidd	С	22:53	6-6	0-0	2-5	3	8	11	1	4	14	0	3	0	1	0	25	FT%	15-19	78.9%
0	Hunter Cattoor	G	26:17	3-5	3-5	4-4	0	2	2	2	2	13	4	1	1	1	0	25	2 <sup>nd</sup> FG%	19-32	59.4%
2	MJ Collins	G	21:31	1-8	0-3	4-4	1	1	2	2	3	6	2	0	1	0	1	16	3PT%	9-18	50.0%
3	Sean Pedulla	G	26:16	5-11	3-7	2-2	1	3	4	2	4	15	10	2	2	0	0	24	FT%	8-10	80%
4	Mekhi Long		22:06	2-4	0-1	2-4	1	3	4	3	2	6	3	0	2	0	1	32	GM FG%	32-62	51.6%
23	Tyler Nickel		20:06	4-9	2-6	2-2	3	4	7	1	1	12	1	0	0	1	0	28	3PT%	13-31	41.9%
34	Mylyjael Poteat		15:25	4-5	0-0	1-2	1	2	3	1	1	9	1	0	0	0	1	21	FT%	23-29	79.3%
13	Jaydon Young		13:39	2-4	2-3	2-2	0	2	2	0	1	8	5	1	2	0	1	19	Dead	Ball Rebo	unds: 4,
10	Brandon Rechsteiner		11:24	3-4	2-3	4-4	1	1	2	0	3	12	3	0	1	0	0	18			
11	John Camden		05:36	1-2	1-1	0-0	0	2	2	0	0	3	0	1	0	0	0	9			
Tear	n						2	0	2			0		0							
Tota	nls			32-62	13-31	23-29	14	29	43	16	21	100	29	11	9	4	4	45			
													τ.			Eaul	N I/	ONE			

	FT%	23-29	79.3%
	3PT%	13-31	41.9%
	GM FG%	32-62	51.6%
	FT%	8-10	80%
	3PT%	9-18	50.0%
	2 <sup>nd</sup> FG%	19-32	59.4%
Ш	F1%	15-19	78.9%

	Eagles	Hokies	Points f
Biggest lead	1 (1 <sup>st</sup> 17:03)	47 (2 <sup>nd</sup> 1:21)	Turnove
Best Scoring Run	5(2 <sup>nd</sup> 6:26)	14(1 <sup>st</sup> 7:41)	Paint
Lead Changes		2	Second
Times Tied		0	Fast Bro
Time with Lead	00:27	38:43	Bench

Points from	Eagles	Hokies	Period by	Per	iod S	coring
Turnovers	4	30				TOT
Paint	18	36		19		55
Second Chance	2	8	Eagles	19	36	55
Fast Breaks	2	10	Hokies	ΔE	cc	100
Bench	22	50	nokies	40	55	100

### **GAME 2: SOUTH CAROLINA**



Official Basketball Box Score - Final
Virginia Tech at South Carolina
11/10/23 Spectrum Center, Charlotte, N.C.
2023-24 Men's Basketbell

Officials: Tony Greene, Ted Valentine, KB Burdett

irgi	nia Tech - 77		Re	cord: 1-	1																	
				FG	3P	FT	Re	bou	nds	Fo	uls	тп	AS	то	ет	Blo	cks	+/-		Shootii	ng By Pe	riod
NO.	Name		Min	M-A	M-A	M-A	OR	DR	TOT	PF	FD	IP	AS	10	31	BS	ВА	+/-	1 <sup>st</sup>	FG%	11-30	36.7%
31	Robbie Beran	т	17:11	3-5	1-3	0-0	1	0	1	0	0	7	1	0	0	1	0	3		3PT%	2-14	14.3%
15	Lynn Kidd	С	26:28	5-7	0-0	2-2	1	5	6	2	2	12	2	2	2	0	0	4		FT%	7-8	87.5%
0	Hunter Cattoor	G	40:00	4-12	3-10	2-2	0	4	4	3	4	13	0	0	0	0	0	-2	2 <sup>nd</sup>	FG%	15-22	68.2%
2	MJ Collins	G	17:51	1-3	0-0	0-0	0	0	0	1	0	2	2	0	2	0	1	2		3PT%	5-8	62.5%
3	Sean Pedulla	G	38:29	7-13	3-6	9-11	1	8	9	1	5	26	5	2	1	0	1	-2		FT%	11-14	78.6%
23	Tyler Nickel		22:09	0-3	0-2	2-2	0	0	0	0	1	2	1	0	0	0	0	-4	GM	FG%	26-52	50.0%
34	Mylyjael Poteat		13:30	3-3	0-0	3-4	1	0	1	2	3	9	0	1	1	0	0	-6		3PT%	7-22	31.8%
4	Mekhi Long		22:51	3-5	0-0	0-1	1	0	1	3	1	6	2	0	2	0	0	-5		FT%	18-22	81.8%
10	Brandon Rechsteiner		01:31	0-1	0-1	0-0	0	0	0	0	0	0	0	0	0	0	0	0	_	Dead	Ball Rebo	unds: 2, 0
ear	n			-			1	0	1			0		0								
ota	ils			26-52	7-22	18-22	6	17	23	12	16	77	13	5	8	1	2	-2				
													Te	chn	ical	Foul	s::N	ONE				

1st FG%	11-30	36.7%
3PT%	2-14	14.3%
FT%	7-8	87.5%
2 <sup>nd</sup> FG%	15-22	68.2%
3PT%	5-8	62.5%
FT%	11-14	78.6%
GM FG%	26-52	50.0%
3PT%	7-22	31.8%
FT%	18-22	81.8%
Dead	Ball Rebo	ounds: 2, 0

South	Carolina - 79		Re	cord: 2-0	)													
				FG	3P	FT	Re	bou	nds	Fo	uls	TP	• 6	то	ОТ.	Blo	cks	+/-
NO.	Name		Min	M-A	M-A	M-A	OR	DR	TOT	PF	FD	IP	AS	10	31	BS	ВА	+/-
2	B.J. Mack	F	25:46	9-16	1-4	0-1	1	5	6	3	3	19	1	1	0	0	0	-3
4	Stephen Clark	F	12:10	1-3	0-0	0-0	1	1	2	1	0	2	1	0	0	0	1	-5
10	Myles Stute	F	34:36	7-11	5-6	2-2	3	2	5	3	2	21	0	1	0	0	0	5
5	Meechie Johnson	G	28:40	4-8	1-4	2-2	0	4	4	1	1	11	5	4	0	0	0	-7
55	Ta'lon Cooper	G	31:16	5-8	2-4	0-0	0	2	2	2	1	12	7	0	0	0	0	0
1	Jacobi Wright		22:13	4-7	1-2	3-3	0	1	1	2	2	12	0	2	1	0	0	8
12	Zachary Davis		17:31	0-1	0-1	0-0	0	0	0	1	1	0	0	0	1	1	0	4
15	Morris Ugusuk		12:24	0-0	0-0	0-0	0	1	1	1	0	0	2	1	0	1	0	3
31	Benjamin Bosmans- Verdonk		15:24	1-1	0-0	0-0	3	4	7	2	2	2	0	1	0	0	0	5
Tear	n						0	2	2			0		0				
Tota	ls			31-55	10-21	7-8	8	22	30	16	12	79	16	10	2	2	1	2
													To	echn	ical	Foul	s::N	ONE

	Shooti	ng By Pe	riod
1 <sup>st</sup>	FG%	15-26	57.7%
	3PT%	6-11	54.5%
	FT%	2-2	100%
2 <sup>nd</sup>	FG%	16-29	55.2%
	3PT%	4-10	40.0%
	FT%	5-6	83.3%
GM	FG%	31-55	56.4%
	3PT%	10-21	47.6%
	FT%	7-8	87.5%

	VT	USC	
Biggest lead	5 (1 <sup>st</sup> 16:13)	10 (1 <sup>st</sup> 5:24)	Points from Turnovers
Best Scoring Run	5(1st 16:13)	12(1st 8:20)	Paint
Lead Changes		3	Second Chan
Times Tied	- 6	3	Fast Breaks
Time with Lead	06:16	30:33	Bench

Г	USC	Period	by Pe	eriod S	coring
ı	7			2nd	TOT
3	36	VT	31	46	7
	12	VI	31	46	77
	0	USC	20	41	79
7	14	USC	30	41	19

### **GAME 3: CAMPBELL**



Official Basketball Box Score - Final Campbell at Virginia Tech /15/23 Cassell Coliseum, Blackst 2023-24 Men's Basketball

	700II 111			00.0																						
				FG	3P	FT	FT Rebounds Fo		Fo	Fouls TP		**	то	СТ	Blocks		Blocks		Blocks		Blocks			Shooti	ng By Pe	riod
NO.	Name		Min	M-A	M-A	M-A	OR	DR	TOT	PF	FD	IP	AS	10	31	BS	BA	+/-	1st FG%	4-21	19.0%					
22	Laurynas Vaistaras	F	16:07	0-6	0-3	3-4	1	4	5	3	2	3	1	1	0	0	1	-13	3PT%	1-8	12.5%					
0	Gediminas Mokseckas	G	25:38	2-5	1-3	0-0	1	1	2	1	0	5	2	2	0	0	0	-20	FT%	7-8	87.5%					
1	Tasos Cook	G	13:41	1-2	1-1	0-0	0	1	1	0	0	3	0	2	0	0	1	-12	2 <sup>nd</sup> FG%	10-30	33.3%					
10	Mason Grant	G	18:54	0-4	0-0	0-0	1	2	3	3	0	0	0	1	0	2	0	-17	3PT%	4-11	36.4%					
30	Anthony Dell'Orso	G	38:33	2-13	1-3	1-3	2	6	8	0	3	6	4	5	0	0	1	-14	FT%	4-8	50%					
2	Colby Duggan		16:11	1-2	1-2	0-0	0	1	1	2	0	3	1	0	0	0	0	1	GM FG%	14-51	27.5%					
13	Jasin Sinani		26:30	2-5	1-3	0-0	2	3	5	1	0	5	0	0	0	1	0	-6	3PT%	5-19	26.3%					
35	Alex Kotov		23:53	2-6	0-1	5-6	1	3	4	1	3	9	2	2	3	0	0	-3	FT%	11-16	68.8%					
5	Elijah Walsh		20:33	4-8	0-3	2-3	3	3	6	2	3	10	0	1	1	0	0	4	Dead	Ball Rebo	unds: 3, I					
Tear	n						3	0	3			0		2												
Tota	ıls			14-51	5-19	11-16	14	24	38	13	11	44	10	16	4	3	3	-16								

0	18:54	0-4	0-0	0-0	1	2	3	3	0	0	0	1	0	2	0	-17	3PT%	4-11	36.49
0 0	38:33	2-13	1-3	1-3	2	6	8	0	3	6	4	5	0	0	1	-14	FT%	4-8	509
	16:11	1-2	1-2	0-0	0	1	1	2	0	3	1	0	0	0	0	1	GM FG%	14-51	27.59
	26:30	2-5	1-3	0-0	2	3	5	1	0	5	0	0	0	1	0	-6	3PT%	5-19	26.39
	23:53	2-6	0-1	5-6	1	3	4	1	3	9	2	2	3	0	0	-3	FT%	11-16	68.89
	20:33	4-8	0-3	2-3	3	3	6	2	3	10	0	1	1	0	0	4	Dead	Ball Rebo	unds: 3
					3	0	3			0		2							
		14-51	5-19	11-16	14	24	38	13	11	44	10	16	4	3	3	-16			
											Te	echn	ical	Fou	ls::N	ONE			
	-																		

Virgii	nia Tech - 60		Re	cord: 2-	1													
				FG	3P	FT	Re	bou	ınds	Fo	uls	ΤP	40	то	ст	Blo	cks	+/-
NO.	Name		Min	M-A	M-A	M-A	OR	DR	TOT	PF	FD	11-	AS	10	31	BS	BA	+/-
31	Robbie Beran	F	27:49	2-5	0-2	2-2	0	3	3	1	1	6	1	0	2	2	1	15
15	Lynn Kidd	С	24:48	9-12	0-0	6-7	5	10	15	2	4	24	1	2	0	0	0	11
0	Hunter Cattoor	G	35:01	4-11	4-9	0-0	0	4	4	0	2	12	0	0	0	0	0	15
2	MJ Collins	G	32:44	2-10	0-3	0-0	0	3	3	0	0	4	4	1	2	1	0	17
3	Sean Pedulla	G	25:50	2-9	0-3	1-2	0	2	2	4	3	5	5	1	2	0	1	17
4	Mekhi Long		13:05	0-2	0-0	1-2	1	1	2	2	2	1	0	1	0	0	0	1
34	Mylyjael Poteat		14:18	3-4	0-0	2-2	2	1	3	1	1	8	0	1	0	0	1	5
13	Jaydon Young		12:15	0-4	0-2	0-0	0	0	0	0	0	0	1	0	0	0	0	0
10	Brandon Rechsteiner		14:10	0-1	0-0	0-0	0	0	0	1	0	0	2	0	0	0	0	-1
Tear	n						1	1	2			0		1				
Tota	le			22-58	4-19	12-15	q	25	34	11	13	60	14	7	6	3	3	16

;	.,		Shooti	ng By Pe	eriod
	+/-	1 <sup>st</sup>	FG%	10-28	35.7%
	15		3PT%	1-11	9.1%
	11		FT%	5-6	83.3%
	15	2 <sup>nd</sup>	FG%	12-30	40.0%
	17		3PT%	3-8	37.5%
	17		FT%	7-9	77.8%
	1	GM	FG%	22-58	37.9%
	5		3PT%	4-19	21.1%
	0	П	FT%	12-15	80.0%
	-1		Dead	Ball Rebo	unds: 6, 0

0	0	0	-1	Dead Ball Rebounds

CU	Hokies	Dainta frans	011					
et	nd		CU	nokies	Period by	y Per	iod S	coring
,	,	Turnovers	9	12		1st	2nd	TOT
7(2 <sup>nd</sup> 13:10)	10(1 <sup>st</sup> 13:45)	Paint	18	30				
	0	Second Chance	14	-11	CU	16	28	44
	1	Fast Breaks	4	6	Hakiaa	26	24	60
00:00	37:52	Bench	27	9	nokies	26	- 54	60
	0 (1 <sup>st</sup> 20:00) 7(2 <sup>nd</sup> 13:10)	0 (1 <sup>st</sup> 20:00) 19 (2 <sup>nd</sup> 15:05) 7(2 <sup>nd</sup> 13:10) 10(1 <sup>st</sup> 13:45) 0	0 (1 <sup>st</sup> 20:00) 19 (2 <sup>nd</sup> 15:05) Turnovers 7(2 <sup>nd</sup> 13:10) 10(1 <sup>st</sup> 13:45) Paint 0 Paint Second Chance 1 Fast Breaks	0 (1 <sup>st</sup> 20:00) 19 (2 <sup>nd</sup> 15:05) Turnovers 9 Paint 18 Second Chance 14 Fast Breaks 4	O (1st 20:00)   19 (2nd 15:05)   Turnovers   9   12     7(2nd 13:10)   10(1st 13:45)   Paint   18   30     0   1   1   Fast Breaks   4   6	0 (1 <sup>st</sup> 20:00) 19 (2 <sup>nd</sup> 15:05) Points from CU Hokies) Prizo 15:05 9 12 7(2 <sup>nd</sup> 13:10) 10(1 <sup>st</sup> 13:45) Paint 18 30 Second Chance 14 11 1 1 Fast Breaks 4 6 Hokies	0 (1 <sup>81</sup> 20:00) 19 (2 <sup>nd</sup> 15:05) Points from CU Hokies   Period by Per   7(2 <sup>nd</sup> 13:10) 10(1 <sup>81</sup> 13:45)   Paint 18   30   Second Chance 14   11   1   Fast Breaks 4   6   Hokies 26	O (1 <sup>st</sup> 20:00)   19 (2 <sup>rd</sup> 15:05)   Points from   CU   Hokies   Points from   CU   Foints from   CU   Foint

### **GAME 4: WOFFORD**



Official Basketball Box Score - Final Wofford at Virginia Tech 11/19/23 Cassel Colseum, Blacksburg, Vi 2023-24 Men's Basketball

Officials: Raymie Styons, Justin Porte

offe	ord - 76	Re	cord: 2	-2																	
			FG	3P	FT	Re	bou	nds	Fo	uls	70	AS	τ0	СТ	Blo	cks		Sho	otir	ng By Pe	riod
Ю.	Name	Min	M-A	M-A	M-A	OR	DR	тот	PF	FD	IP	AS	10	31	BS	ВА	+/-	1 <sup>st</sup> FG?	6	13-26	50.0%
14	Kyler Filewich C	22:48	2-5	0-0	4-7	6	4	10	2	5	8	1	3	0	0	0	-15	3PT	%	6-14	42.9%
0	Jackson Sivills G	28:34	5-11	3-8	0-0	0	2	2	3	1	13	3	2	0	2	1	-22	FT9	6	1-1	100%
2	Dillon Bailey G	23:43	4-7	2-4	2-2	0	1	1	2	4	12	0	2	0	0	1	-15	2nd FG9	6	13-35	37.1%
5	Chase Martin G	18:27	0-3	0-1	0-0	0	3	3	2	1	0	1	2	0	0	0	-16	ЗРТ	%	7-17	41.2%
10	Corey Tripp G	27:44	5-12	3-8	1-2	1	4	5	3	3	14	2	3	0	0	0	-20	FT9	6	10-15	66.7%
11	Quentin Meza	21:21	2-5	2-4	2-2	0	0	0	0	3	8	1	1	0	0	0	-8	GM FG	6	26-61	42.6%
32	Jeremy Lorenz	23:55	2-5	0-1	2-3	1	2	3	2	3	6	1	2	1	2	1	-10	3РТ	%	13-31	41.9%
1	Chase Cormier	18:18	4-7	3-4	0-0	0	1	1	1	0	11	2	0	2	0	0	-4	FT9	6	11-16	68.8%
24	Belal El Shakery	15:10	2-6	0-1	0-0	1	0	1	5	0	4	2	0	0	0	1	0	De	ad I	Ball Rebo	unds: 2, 0
ea	m	•	•	•	•	1	1	2			0		0		•						
ota	nls		26-61	13-31	11-16	10	18	28	20	20	76	13	15	3	4	4	-22				
												Te	ochn	leai	Fou	le…N	ONE				

/irgi	nia Tech - 98		Re	cord: 3-	1													
				FG	3P	FT	Re	bou	ınds	Fo	uls	TD	AS	то	ст	Blo	cks	+/
NO.	Name		Min	M-A	M-A	M-A	OR	DR	TOT	PF	FD	11	AS	10	31	BS	BA	+/
31	Robbie Beran	T	23:25	1-3	0-1	1-2	0	4	4	4	1	3	1	3	1	3	0	19
15	Lynn Kidd	С	20:55	6-8	0-0	8-8	2	5	7	1	5	20	3	0	0	1	0	16
0	Hunter Cattoor	G	28:48	5-8	4-7	3-3	0	2	2	2	3	17	3	2	1	0	0	25
2	MJ Collins	G	26:23	2-5	0-0	2-2	0	3	3	1	3	6	3	0	0	0	1	13
3	Sean Pedulla	G	23:01	9-16	0-0	1-2	1	4	5	2	2	19	2	1	0	0	3	16
4	Mekhi Long		18:08	2-5	0-2	2-2	0	3	3	5	1	6	1	2	1	0	0	8
34	Mylyjael Poteat		14:19	2-3	0-0	0-0	3	2	5	2	1	4	2	2	1	0	0	9
23	Tyler Nickel		22:19	3-3	3-3	5-7	1	0	1	2	4	14	2	0	2	0	0	4
10	Brandon Rechsteiner		15:32	2-4	2-4	0-0	0	1	1	0	0	6	2	0	0	0	0	14
13	Jaydon Young		03:57	0-1	0-1	0-0	0	1	1	1	0	0	1	0	0	0	0	-6
11	John Camden		03:13	1-2	1-2	0-0	0	1	1	0	0	3	0	0	0	0	0	-8
Tear	n						2	1	3			0		1				_
Tota	le			33.58	10.20	22-26	a	27	36	20	20	QΩ	20	11	6	4	4	2

	Shooti	ng By Pe	riod
1 <sup>st</sup>	FG%	14-31	45.2%
	3PT%	6-11	54.5%
	FT%	9-9	100%
2 <sup>nd</sup>	FG%	19-27	70.4%
	3PT%	4-9	44.4%
	FT%	13-17	76.5%
GM	FG%	33-58	56.9%
	3PT%	10-20	50.0%
	FT%	22-26	84.6%
	Dead	Ball Rebo	unds: 2, 1

							eciiii	icai r	ouis	10
	WOF	Hokies	Points from	WOF	Hokies					
Biggest lead	o (48t oo.oo)	31 (2 <sup>nd</sup> 3:12)		WUF		Period by	y Per	iod S	coring	
33	- ( ,	- , - ,	Turnovers	7	23		1st	2nd	TOT	
Best Scoring Run	9(2 <sup>nd</sup> 0:29)	12(2 <sup>nd</sup> 3:37)	Paint	24	44				70	1
Lead Changes		0	Second Chance	14	18	WOF	33	43	76	i
Times Tied		0	Fast Breaks	1	19	Hokies	40	55	98	1
Time with Lead	00:00	39:00	Bench	29	33	nokies	43	22	96	

### **GAME 5: BOISE STATE**



Official Basketball Box Score - Final Boise St. at Virginia Tech 3 State Farm Field House, Lake Buena V 2023-24 Men's Basketball

Game Time: 8:00 PM Game Duration: 2:00 Attendance: 2,458

Boise	St 75		Re	cord: 2-	2																
				FG	3P	FT	Re	eboι	ınds	Fo	uls	тп	40	то	ет	Blo	ocks	+/-	Shoo	ting By Pe	eriod
NO.	Name		Min	M-A	M-A	M-A	OR	DR	TOT	PF	FD	11-	AS	10	31	BS	BA	+/-	1st FG%	17-35	48.6%
2	Tyson Degenhart	F	36:26	5-7	0-1	8-9	3	5	8	2	10	18	2	0	0	2	0	-1	3PT%	5-12	41.7%
31	Cam Martin	F	27:13	2-6	0-1	4-4	1	3	4	2	4	8	1	3	1	0	1	-7	FT%	2-4	50%
11	Chibuzo Agbo	G	36:07	6-12	3-8	0-0	1	8	9	4	1	15	1	2	0	0	0	-2	2 <sup>nd</sup> FG%	10-22	45.5%
12	Max Rice	G	33:39	5-12	2-7	0-0	0	5	5	3	1	12	2	6	0	0	0	-3	3PT%	3-9	33.3%
15	Jace Whiting	G	19:16	2-4	0-0	0-0	0	1	1	1	0	4	0	1	2	0	1	-1	FT%	11-12	91.7%
0	Roddie Anderson III		13:08	1-5	1-2	0-0	0	1	1	3	0	3	2	1	0	0	1	-5	GM FG%	27-57	47.4%
1	O'Mar Stanley		25:34	5-9	2-2	1-3	1	2	3	2	3	13	2	1	0	0	1	-8	3PT%	8-21	38.1%
5	RJ Keene		06:08	1-2	0-0	0-0	1	1	2	2	0	2	0	0	0	1	0	-5	FT%	13-16	81.3%
3	Kobe Young		01:32	0-0	0-0	0-0	0	0	0	1	0	0	0	0	0	0	0	-1	Dea	d Ball Rebo	ounds: 1, 0
13	Andrew Meadow		00:57	0-0	0-0	0-0	0	1	1	0	0	0	0	0	0	0	0	-2			
Tear	n				1	0	1			0		2									
Tota	ls			27-57	8-21	13-16	8	27	35	21	19	75	10	16	3	3	4	-7			
																	-				

,,,	2	2	)	)	-	•	L
T1				o	sh 181	4.40	

Virgi	nia Tech - 82		Re	cord: 4-	1													
				FG	3P	FT	Re	bou	ınds	Fo	uls	ΤP	40	то	ет	Blo	cks	+/-
NO.	Name		Min	M-A	M-A	M-A	OR	DR	TOT	PF	FD	11-	АЗ	10	31	BS	BA	+/-
31	Robbie Beran	F	28:22	1-3	0-0	2-2	0	3	3	4	1	4	1	1	1	2	1	-5
15	Lynn Kidd	С	28:52	6-8	0-0	7-7	1	5	6	2	6	19	1	1	1	0	0	11
0	Hunter Cattoor	G	36:51	5-11	5-10	4-5	0	1	1	3	4	19	1	1	1	0	0	13
2	MJ Collins	G	08:19	0-3	0-1	0-0	0	0	0	3	0	0	0	0	0	0	0	-4
3	Sean Pedulla	G	36:08	5-16	1-3	7-8	0	6	6	1	6	18	7	3	2	0	2	8
4	Mekhi Long		11:55	2-2	0-0	0-0	1	4	5	3	0	4	1	1	0	0	0	12
23	Tyler Nickel		31:41	5-10	1-4	3-5	1	3	4	0	3	14	2	1	1	1	0	11
34	Mylyjael Poteat		10:51	2-2	0-0	0-0	1	0	1	3	0	4	1	0	0	1	0	-4
10	Brandon Rechsteiner		03:52	0-0	0-0	0-0	0	1	1	0	0	0	0	0	0	0	0	-1
13	Jaydon Young		03:09	0-0	0-0	0-0	0	0	0	0	0	0	0	0	0	0	0	-6
Tear	n						0	1	1			0		1				
Tota	ls			26-55	7-18	23-27	4	24	28	19	20	82	14	9	6	4	3	7

4	9	6	4	3	7	l
_			_		21.5	

							Te	chnica	Fouls	::1
	BSU	VAT	Points from	RSII	VAT	n · ·				1
Biggest lead	12 (1st 16:29)	9 (2 <sup>nd</sup> 0:19)	Turnovers	11	27	Period	1st	2nd	TOT	ł
Best Scoring Run	9(1 <sup>st</sup> 16:29)	14(1 <sup>st</sup> 2:26)		36	32		ist	zna	101	ł
Lead Changes	3	11(1 2:20)	Second Chance		2	BSU	41	34	75	
Times Tied	4		Fast Breaks	12	19	VAT				
Time with Lead	21:12	16:55	Bench	18	22	VAI	44	38	82	

### **GAME 6: IOWA STATE**



Official Basketball Box Score - Final lowa St. at Virginia Tech 3 State Farm Field House, Lake Buena Vista, Fla. 2023-24 Men's Basketball

Game Time: 5:30 PM Game Duration: 2:01

owa:	St 62		Re	cord: 5-	1																
				FG	3P	FT	Re	bou	nds	Fo	uls	ΤP	40	то	ст	Blo	cks	+/-	Shootii	ng By Pe	eriod
NO.	Name		Min	M-A	M-A	M-A	OR	DR	TOT	PF	FD	11-	AS	10	31	BS	BA	+/-	1st FG%	11-27	40.7
0	Tre King	F	24:32	3-6	0-1	4-4	1	6	7	4	3	10	1	2	1	0	1	-9	3PT%	2-9	22.2
12	Robert Jones	F	23:14	2-3	0-0	1-2	3	4	7	1	1	5	0	1	0	1	0	1	FT%	6-9	66.7
22	Milan Momcilovic	F	35:19	7-10	3-5	4-5	1	1	2	4	4	21	0	2	2	0	0	-4	2 <sup>nd</sup> FG%	10-23	43.5
3	Tamin Lipsey	G	35:37	6-13	1-3	5-8	3	2	5	2	6	18	4	5	3	0	0	-12	3PT%	3-12	25.0
10	Keshon Gilbert	G	30:21	1-6	0-4	1-6	0	3	3	4	3	3	4	2	2	0	0	-4	FT%	9-17	52.9
5	Curtis Jones		25:49	1-8	1-7	0-0	0	2	2	2	0	3	2	0	1	0	0	-11	GM FG%	21-50	42.0
33	Omaha Biliew		04:22	0-0	0-0	0-0	0	1	1	0	0	0	0	1	0	0	0	-4	3PT%	5-21	23.8
4	Demarion Watson		07:29	0-0	0-0	0-0	0	1	1	1	0	0	0	0	0	0	0	-5	FT%	15-26	57.7
1	Jackson Paveletzke		13:18	1-4	0-1	0-1	0	1	1	1	1	2	1	0	0	0	0	3	Dead	Ball Rebo	unds: 4
Tear	n			1	0	-1			0		0										
Tota	ls			21-50	5-21	15-26	9	21	30	19	18	62	12	13	9	1	1	-9			
							_			_			Т	echr	ical	Fou	le::N	ONE			

/irgir	nia Tech - 71		Re	cord: 5-	1													
				FG	3P	FT	Re	bou	nds	Fo	uls	TP	AS	то	ęт	Blo	cks	+/-
NO.	Name		Min	M-A	M-A	M-A	OR	DR	TOT	PF	FD		73		٥.	BS	BA	Ψ/
31	Robbie Beran	F	15:54	1-4	0-2	2-2	1	1	2	4	2	4	0	0	0	0	0	0
15	Lynn Kidd	C	28:32	5-6	0-0	3-3	1	3	4	2	4	13	2	3	1	0	0	3
0	Hunter Cattoor	G	25:42	4-9	3-7	7-8	0	3	3	5	3	18	1	1	1	0	0	5
2	MJ Collins	G	27:46	1-8	0-3	2-2	1	4	5	1	1	4	3	2	4	0	0	9
3	Sean Pedulla	G	32:56	5-9	5-7	2-2	0	4	4	2	5	17	6	5	1	0	1	14
4	Mekhi Long		23:59	1-4	0-2	2-2	1	7	8	2	1	4	1	2	0	0	0	9
34	Mylyjael Poteat		10:57	0-1	0-0	1-2	2	0	2	0	1	1	1	0	0	1	0	6
23	Tyler Nickel		27:10	3-7	3-6	1-2	2	1	3	1	2	10	1	2	0	0	0	4
10	Brandon Rechsteiner		07:04	0-1	0-1	0-0	0	0	0	1	0	0	1	0	0	0	0	-5
Tear	n						0	4	4			0		0				
Tota	ls			20-49	11-28	20-23	8	27	35	18	19	71	16	15	7	1	1	9

Shooti	ng By Pe	riod
1 <sup>st</sup> FG%	13-28	46.4%
3PT%	8-18	44.4%
FT%	6-7	85.7%
2 <sup>nd</sup> FG%	7-21	33.3%
3PT%	3-10	30.0%
FT%	14-16	87.5%
GM FG%	20-49	40.8%
3PT%	11-28	39.3%
FT%	20-23	87.0%
Dead	Ball Rebo	unds: 3, 0

Technical Fouls::NONE

	ISU	VAT							
			Points from	ISU	VAT	Period	by P	eriod S	Scoring
Biggest lead	3 (1 <sup>st</sup> 18:05)	12 (1st 0:10)	Turnovers	12	7		1st	2nd	TOT
Best Scoring Run	9(2 <sup>nd</sup> 8:44)	9(1st 2:27)	Paint	26	16				
Lead Changes	8	3	Second Chance	8	10	ISU	30	32	62
Times Tied		7	Fast Breaks	8	5	VAT	40	31	71
Time with Lead	05:19	29:08	Bench	5	15	VAI	40	31	71

### **GAME 7: FLORIDA ATLANTIC**



Official Basketball Box Score - Final Fla. Atlantic at Virginia Tech

Shooting By P

st FG% 10-28
3PT% 0-8
FT% 4-5
and FG% 10-32
3PT% 2-9
FT% 4-8
iM FG% 20-60
3PT% 2-17
FT% 8-13

35.7% 0.0% 80% 31.3% 22.2% 50% 33.3% 11.8% 61.5%

				FG	3P	FT	Re	bou	nds	Fo	uls					Blo	cks		Shootii	ng By Pe	riod
NO.	Name		Min	M-A	M-A	M-A	OR	DR	тот	PF	FD	TP	AS	то	ST	BS	ВА	+/-	1 <sup>st</sup> FG%	13-27	48.1%
50	Vladislav Goldin	F	21:52	7-7	0-0	0-0	1	3	4	3	0	14	0	1	0	3	0	19	3PT%	3-10	30.09
1	Johnell Davis	G	20:41	5-8	2-3	0-0	0	7	7	3	0	12	1	5	2	1	0	21	FT%	3-4	759
12	Jalen Gaffney	G	34:11	4-7	1-2	0-0	2	4	6	0	1	9	6	0	1	0	0	37	2 <sup>nd</sup> FG%	20-31	64.59
15	Alijah Martin	G	28:17	5-9	3-4	4-4	1	7	8	0	4	17	4	2	1	0	0	30	3PT%	6-12	50.09
23	Brandon Weatherspoon	G	29:18	2-8	2-8	0-0	0	2	2	1	0	6	0	2	1	0	0	28	FT%	6-7	85.79
4	Bryan Greenlee		23:43	4-6	1-2	1-1	0	5	5	3	1	10	4	2	3	0	0	16	GM FG%	33-58	56.99
0	Brenen Lorient		13:16	1-6	0-2	0-0	0	1	1	2	0	2	0	2	1	0	0	1	3PT%	9-22	40.99
3	Giancarlo Rosado		12:36	2-3	0-0	1-2	1	1	2	1	1	5	1	0	0	1	0	12	FT%	9-11	81.89
25	Tre Carroll		07:38	2-3	0-1	3-3	0	1	1	0	2	7	0	1	0	0	0	7	Dead	Ball Rebo	unds: 1,
5	Isaiah Gaines		04:29	1-1	0-0	0-1	0	2	2	2	1	2	0	0	1	0	0	0			
30	Leo Beath		02:36	0-0	0-0	0-0	0	1	1	0	0	0	0	0	0	0	0	0			
13	Jack Johnson		01:23	0-0	0-0	0-0	0	0	0	0	0	0	0	0	0	0	0	-1			
Tear	n						1	0	1			0		0							
Γota	ls			33-58	9-22	9-11	6	34	40	15	10	84	16	15	10	5	0	34			

				FG	3P	FT	Re	bou	ınds	Fo	uls	TP		то	~=	Blo	ocks	Ε,
NO.	Name		Min	M-A	M-A	M-A	OR	DR	TOT	PF	FD	IP	AS	10	SI	BS	BA	+/-
31	Robbie Beran	F	17:01	0-2	0-0	0-0	1	1	2	0	1	0	1	0	2	0	0	-22
15	Lynn Kidd	С	23:02	4-8	0-0	1-2	1	6	7	1	1	9	0	2	0	0	0	-36
0	Hunter Cattoor	G	30:55	4-13	0-8	3-3	0	0	0	2	2	11	0	2	0	0	1	-23
2	MJ Collins	G	18:24	1-6	0-1	0-0	0	0	0	0	2	2	0	2	3	0	1	-21
3	Sean Pedulla	G	27:02	5-16	0-4	1-1	0	1	1	2	1	11	1	2	0	0	2	-18
4	Mekhi Long		22:59	1-5	0-0	0-0	2	7	9	2	1	2	1	2	0	0	0	-12
23	Tyler Nickel		24:24	1-2	0-1	0-0	0	1	1	1	1	2	1	0	0	0	0	-31
34	Mylyjael Poteat		15:12	2-3	0-0	2-4	0	2	2	0	4	6	1	1	1	0	0	2
10	Brandon Rechsteiner		09:14	1-2	1-1	0-1	0	0	0	1	1	3	1	1	0	0	0	-6
13	Jaydon Young		05:32	0-1	0-1	0-0	0	0	0	1	0	0	1	1	0	0	1	-3
11	John Camden		04:29	1-2	1-1	0-0	0	0	0	0	0	3	0	1	0	0	0	0
5	Patrick Wessler		01:46	0-0	0-0	1-2	0	1	1	0	1	1	1	0	0	0	0	0

н	)		,	,		)
	Т	echr	nical	Fou	ıls::N	ΟN

	FAU	VAT							
Biggest lead			Points from	FAU	VAT	Period	by Po	eriod S	coring
	38 (2 <sup>nd</sup> 0:51)	- ( /	IUIIIOVEIS	23	11		1st	2nd	TOT
Best Scoring Run 1	19(2 <sup>nd</sup> 16:31)	7(2 <sup>nd</sup> 14:44)	Paint	48	32				-
Lead Changes	0		Second Chance	12	6	FAU	32	52	84
Times Tied	2		Fast Breaks	16	2	VAT	24	26	50
Time with Lead	37:51	00:00	Bench	26	17	VAI	24	20	50

### **GAME 8: AUBURN**



Official Basketball Box Score - Final Virginia Tech at Auburn

36.7% 9.1% 66.7% 40.6% 20.0% 66.7% 38.7% 12.5% 66.7%

Officials: Don Daily, Bart Lenox, Olandis Pool

_				FG	3P	FT	ъ.		nds	г.						DI-	cks	-	01	ng By Pe	
												TP	ΔS	то	ST	-		+/-			
NO.	Name		Min	M-A	M-A	M-A	OR	DR	TOT	PF	FD		~~		٠.	BS	BA	• ,	1st FG%	7-21	33.3%
23	Tyler Nickel	T	19:29	0-5	0-3	0-0	1	0	1	3	1	0	0	3	0	0	0	-24	3PT%	1-7	14.39
31	Robbie Beran	F	10:48	0-1	0-1	2-2	0	2	2	5	1	2	0	1	0	1	0	-5	FT%	9-14	64.39
15	Lynn Kidd	С	29:17	2-6	0-0	2-2	2	5	7	1	1	6	1	2	2	1	1	-7	2 <sup>nd</sup> FG%	7-30	23.39
0	Hunter Cattoor	G	31:57	4-11	1-6	7-9	1	5	6	3	5	16	1	3	0	0	2	-16	3PT%	5-13	38.59
3	Sean Pedulla	G	27:42	0-9	0-2	4-6	1	1	2	1	5	4	1	7	1	0	2	-20	FT%	14-17	82.49
4	Mekhi Long		18:23	1-2	0-0	3-5	3	4	7	5	4	5	0	2	0	0	0	-4	GM FG%	14-51	27.59
34	Mylyjael Poteat		09:11	1-4	0-0	2-2	1	1	2	2	2	4	0	0	0	0	2	-9	3PT%	6-20	30.09
13	Jaydon Young		24:22	3-6	3-4	0-0	0	1	1	1	0	9	1	1	1	0	0	-4	FT%	23-31	74.29
10	Brandon Rechsteiner		12:18	1-2	0-1	0-0	1	0	1	2	0	2	2	1	0	0	0	3	Dead	Ball Rebo	unds: 4,
11	John Camden		15:01	2-4	2-3	3-5	2	4	6	2	2	9	1	1	1	0	0	2			
5	Patrick Wessler		01:32	0-1	0-0	0-0	0	1	1	0	0	0	0	0	0	0	0	-1			
Tear	n						5	3	8			0		0							
Tota	ls			14-51	6-20	23-31	17	27	44	25	21	57	7	21	5	2	7	-17			

													Te	echn	ical	Foul	s::N	ONE				
Aubu	rn - 74		Re	cord: 5-	1																	
				FG	3P	FT	Re	bou	ınds	Fo	uls	7.	AS	τ0	от.	Blo	cks		Г	Shooti	ng By Pe	eriod
NO.	Name		Min	M-A	M-A	M-A	OR	DR	TOT	PF	FD	IP	AS	10	31	BS	BA	+/-	15	t FG%	11-30	36.
2	Jaylin Williams	F	12:41	1-4	0-1	1-1	2	3	5	4	2	3	2	1	2	0	0	14		3PT%	1-11	9.
4	Johni Broome	F :	26:24	11-19	0-2	8-13	7	6	13	1	7	30	0	2	1	3	1	12		FT%	10-15	66.
5	Chris Moore	F	19:50	0-2	0-1	0-2	1	0	1	2	2	0	0	1	0	1	1	-2	2	nd FG%	13-32	40.
1	Aden Holloway	3	21:57	0-7	0-2	0-0	0	1	1	2	0	0	2	1	3	0	0	12		3PT%	1-5	20.
12	Denver Jones	3	24:05	1-4	0-2	6-6	1	4	5	0	5	8	1	0	1	0	0	14		FT%	14-21	66.
10	Chad Baker-Mazara	2	23:16	5-10	0-3	5-5	2	2	4	3	3	15	3	0	2	1	0	17	G	M FG%	24-62	38.
31	Chaney Johnson		17:54	1-4	1-1	0-0	1	2	3	3	1	3	1	2	0	2	0	4		3PT%	2-16	12.
0	K.D. Johnson		12:19	1-6	0-3	0-0	0	2	2	6	0	2	0	1	1	0	0	10		FT%	24-36	66.
3	Tre Donaldson	1	18:23	4-6	1-1	0-0	2	0	2	0	0	9	3	0	1	0	0	0	_	Dead	Ball Rebo	ounds:
44	Dylan Cardwell	1	12:04	0-0	0-0	2-5	0	0	0	1	3	2	0	0	0	0	0	4				
24	Lior Berman	-	04:47	0-0	0-0	0-0	0	1	1	0	0	0	0	0	0	0	0	0				
20	Carter Sobera	-	01:38	0-0	0-0	0-0	0	0	0	0	0	0	0	0	0	0	0	-1				
21	Blake Muschalek	- (	01:38	0-0	0-0	2-4	0	0	0	0	2	2	0	0	0	0	0	-1				
23	Addarin Scott	(	01:32	0-0	0-0	0-0	0	0	0	0	0	0	0	0	0	0	0	1				
55	Jalen Harper	-	01:32	0-0	0-0	0-0	0	0	0	0	0	0	0	0	0	0	0	1				
Tear	n						1	2	3			0		0								
Tota	ls			24-62	2-16	24-36	17	23	40	22	25	74	12	8	11	7	2	17				

chnical	Fouls	:Joh	nson	2 <sup>nc</sup>	5:15	

	VAT	AUB	Points from	VAT	AUB	<b>.</b>			1
Biggest lead	0 (1st 20:00)	21 (2 <sup>nd</sup> 5:42)			-	Period	_		_
			Turriovers	5	30		1st	2nd	TOT
Best Scoring Run	9(1814:23)	7(1st 16:15)	Paint	14	42	VAT	24	33	57
Lead Changes		0	Second Chance	14	26	VAI	24	33	5/
Times Tied		0	Fast Breaks	3	13	AUB	33	41	74
Time with Load	00:00	20:07	Ponch	20	22	AUB	33	41	/4

### **GAME 9: LOUISVILLE**



Official Basketball Box Score - Final Louisville at Virginia Tech 12/03/23 Cassell Coliseum, Blacksb 2023-24 Men's Basketball

Shooting By Period

	*IIIC 00	FG 3P FT Rebounds Fouls Blocks																
				FG	3P	FT	Re	bou	ınds	Fo	uls	тр	AS	то	ет	Blo	cks	+/-
NO.	Name		Min	M-A	M-A	M-A	OR	DR	TOT	PF	FD		~5		٥.	BS	BA	T/-
0	Mike James	F	33:26	4-12	2-5	0-0	2	7	9	4	2	10	4	1	1	0	0	-8
5	Brandon Huntley-Hatfield	F	38:01	4-6	0-1	6-6	2	7	9	3	5	14	0	1	0	1	0	-1
12	JJ Traynor	F	27:36	3-7	1-2	1-2	2	3	5	2	1	8	0	0	0	2	0	3
22	Tre White	G	34:18	4-10	1-4	1-1	0	3	3	1	2	10	4	3	3	1	0	1
55	Skyy Clark	G	36:10	4-12	1-4	7-8	0	2	2	4	5	16	3	3	0	0	2	1
4	Ty-Laur Johnson		19:03	4-8	1-3	1-1	1	1	2	3	2	10	0	2	2	0	0	-10
1	Curtis Williams		05:35	0-2	0-0	0-0	0	0	0	0	0	0	0	0	0	0	0	-10
34	Emmanuel Okorafor		01:59	0-0	0-0	0-0	0	0	0	0	0	0	0	0	0	0	0	-6
10				0-0	0-0	0-0	0	0	0	4	0	0	0	1	0	0	0	-5
Tear	n			•		2	1	3			0		3					
Tota	ls		23-57	6-19	16-18	9	24	33	21	17	68	11	14	6	4	2	-7	

11	14	6	4	2	-7
+			1		01:5

Virgi	nia Tech - 75		Re	cord: 6-	3 (1-0)													
				FG	3P	FT	Re	bοι	ınds	Fo	uls	тп	AS	то	ет	Blo	cks	+/-
NO.	Name		Min	M-A	M-A	M-A	OR	DR	TOT	PF	FD	11-	AS	10	31	BS	BA	+/-
23	Tyler Nickel	F	24:48	1-6	1-6	0-0	0	2	2	2	0	3	2	0	1	1	0	5
31	Robbie Beran	F	12:47	1-7	0-4	0-0	0	1	1	0	1	2	0	0	0	1	1	-12
15	Lynn Kidd	С	24:40	8-13	0-0	3-4	0	4	4	4	2	19	1	1	0	0	0	4
0	Hunter Cattoor	G	38:27	3-6	1-3	5-5	1	2	3	2	6	12	2	2	3	0	0	6
3	Sean Pedulla	G	26:19	2-6	0-3	4-6	1	4	5	4	4	8	4	4	0	0	0	-7
2	MJ Collins		23:49	5-10	3-3	7-7	2	2	4	3	5	20	4	1	0	0	2	9
4	Mekhi Long		27:20	1-3	0-1	2-4	2	6	8	0	2	4	1	1	2	0	0	19
34	Mylyjael Poteat		15:13	3-4	0-0	1-1	0	2	2	2	1	7	1	0	0	0	1	3
10	Brandon Rechsteiner		03:31	0-0	0-0	0-0	0	0	0	0	0	0	1	0	0	0	0	11
13	Jaydon Young		03:06	0-0	0-0	0-0	0	0	0	0	0	0	0	0	0	0	0	-3
Tear	n						2	1	3			0		1		•		
Tota	ls	22-27	8	24	32	17	21	75	16	10	6	2	4	7				
													т.	aaba	iool	Ear	la :: N	ONE

•	10	٥	2	4	/	
г	ochn	ical	E0	le··N	ONE	

	Cards	Hokies							
			Points from	Cards	Hokies	Period by	/ Per	iod S	corina
Biggest lead	8 (1 <sup>st</sup> 16:32)	8 (2 <sup>nd</sup> 0:12)	Turnovers	17	17		1st	2nd	TOT
Best Scoring Run	7(1st 16:32)	11(2 <sup>nd</sup> 17:44)	Paint	26	36	t			
Lead Changes		9	Second Chance	5	10	Cards	31	37	68
Times Tied		2	Fast Breaks	12	5	Hokies	30	45	75
Time with Lead	19:45	18:32	Bench	10	31	nokies	30	45	/5

### **GAME 10: VALPARAISO**



Official Basketball Box Score - Final Valparaiso at Virginia Tech 12/09/23 Cassell Colseum, Blacksburg, Va. 2023-24 Men's Basketball

Officials: Bert Smith, Tommy Morrissey, JW Lucas

				FG	3P	FT	Re	bou	nds	Fo	uls					Blo	cks		Shooti	ng By Peri
NO.	Name		Min	M-A	M-A	M-A	OR	DR	тот	PF	FD	TP	AS	то	ST	BS	ВА	+/-	1st FG%	9-27
1	Jerome Palm	F	13:16	0-3	0-0	0-0	0	0	0	2	0	0	0	1	0	0	0	-1	3PT%	2-14
13	Cooper Schwieger	F	26:00	1-4	0-3	0-0	0	2	2	3	1	2	0	2	1	0	0	-30	FT%	3-4
0	Jaxon Edwards	G	30:26	6-10	1-4	0-1	1	4	5	3	2	13	0	1	1	0	0	-24	2 <sup>nd</sup> FG%	12-25
6	Darius DeAveiro	G	38:24	2-6	1-4	2-2	1	3	4	3	3	7	6	4	0	0	0	-17	3PT%	1-10
19	Isaiah Stafford	G	32:01	5-15	1-8	3-5	0	3	3	0	3	14	4	4	4	2	1	-11	FT%	2-4
4	Sherman Weatherspoon		22:15	2-6	0-4	0-0	1	0	-1	2	1	4	0	1	1	0	0	-9	GM FG%	21-52
5	Ola Ajiboye		06:54	0-1	0-0	0-0	0	0	0	1	0	0	0	0	1	0	0	2	3PT%	3-24
21	Kaspar Sepp		29:08	5-7	0-1	0-0	1	4	5	1	0	10	0	1	1	0	0	-11	FT%	5-8
3	Anthony Sciarroni		01:36	0-0	0-0	0-0	0	0	0	0	0	0	0	0	0	0	0	-4	Dead	Ball Rebou
Tean	1		-	-			1	1	2			0		0						
Tota	s			21-52	3-24	5-8	5	17	22	15	10	50	10	14	9	2	1	-21		
													-	achi	nical	Fou	le··N	ONE		

Virgi	nia Tech - 71		Re	cord: 7-	3																
				FG	3P	FT	Re	bou	nds	Fo	uls	ΤP		то	от.	Blo	cks	+/-	Shooti	ng By Pe	eriod
NO	Name		Min	M-A	M-A	M-A	OR	DR	тот	PF	FD	IP	AS	10	51	BS	BA	+/-	1 <sup>st</sup> FG%	12-21	57.1%
23	Tyler Nickel	F	25:43	4-7	4-7	0-0	0	2	2	1	0	12	3	0	1	0	0	18	3PT%	6-12	50.0%
15	Lynn Kidd	С	22:05	4-7	0-0	6-6	1	5	6	0	4	14	1	1	0	0	0	10	FT%	7-8	87.5%
0	Hunter Cattoor	G	33:26	5-9	3-6	6-6	0	3	3	1	4	19	3	2	1	0	0	26	2 <sup>nd</sup> FG%	11-32	34.4%
4	Mekhi Long	G	20:50	3-4	0-0	0-2	4	2	6	1	2	6	2	2	1	0	0	19	3PT%	4-15	26.7%
10	Brandon Rechsteiner	G	27:57	1-6	1-6	2-2	0	1	1	1	1	5	3	3	1	0	0	18	FT%	8-10	80%
31	Robbie Beran		21:13	3-6	2-4	1-2	1	3	4	1	2	9	3	3	0	1	1	7	GM FG%	23-53	43.4%
2	MJ Collins		18:13	0-4	0-2	0-0	0	1	1	1	0	0	1	2	0	0	1	0	3PT%	10-27	37.0%
34	Mylyjael Poteat		13:09	3-4	0-0	0-0	2	4	6	2	2	6	2	0	0	0	0	6	FT%	15-18	83.3%
13	Jaydon Young		11:17	0-2	0-1	0-0	0	3	3	1	0	0	0	1	1	0	0	-1	Dead	Ball Rebo	ounds: 2, 0
11	John Camden		02:32	0-2	0-1	0-0	2	0	2	1	0	0	0	0	0	0	0	4			
5	Patrick Wessler		01:51	0-1	0-0	0-0	1	1	2	0	0	0	0	0	0	0	0	2			
33	Michael Ward		00:52	0-0	0-0	0-0	0	0	0	0	0	0	0	0	0	0	0	-2			
55	Conner Venable		00:52	0-1	0-0	0-0	1	0	1	0	0	0	0	0	0	0	0	-2			

ŀ	st FG%	12-21	57.1%
ı	3PT%	6-12	50.0%
ı	FT%	7-8	87.5%
ŀ	2 <sup>nd</sup> FG%	11-32	34.4%
ı	3PT%	4-15	26.7%
ı	FT%	8-10	80%
k	GM FG%	23-53	43.4%
ı	3PT%	10-27	37.0%
	FT%	15-18	83.3%
	Dead	Ball Rebo	unds: 2, 0

							,,,,,,		
	Valpo	Hokies	Points from	Volno	Hokies		_		
Biggest lead	4 (48) 40 000	25 (2 <sup>nd</sup> 10:05)			HORIES	Period b	y Per	lod S	coring
Diggest leau	1 (15.19:28)	25 (2" 10:05)	Turnovers	14	17		1st	2nd	TOT
Best Scoring Run	7(2 <sup>nd</sup> 7:30)	9(2 <sup>nd</sup> 10:05)	Paint	24	22				
Lead Changes		2	Second Chance	3	11	Valpo	23	27	50
Times Tied		1	Fast Breaks	4	4	Hokies	0.7	34	74
Time with Lead	00:53	38:32	Bench	14	15	nokies	3/	34	/1

### **GAME 11: VERMONT**



Official Basketball Box Score - Final
Vermont at Virginia Tech
12/16/23 Cassell Coliseum Blacketon '16/23 Cassell Coliseum, Blacksb 2023-24 Men's Basketball

Shooting By Period

1st FG% 13-28 46.4%
3PT% 8-17 47.1%
FT% 2-2 100%
2nd FG% 10-26 38.5%
3PT% 2-12 16.7%
FT% 15-21 71.4%
SM FG% 23-54 42.6%
MFG% 23-54 42.6%
FF% 17-23 73.9%
Dead Ball Rebounds: 6,0

																Omic	iais: E	iii Coving	gton Jr., Justin I	orterneia,	rrey Styon
/erm	ont - 51		Red	ord: 8-4	1																
				FG	3P	FT	Re	bou	ınds	Fo	uls	TP	•	то	СТ.	Blo	cks		Shooti	ng By Pe	eriod
NO.	Name		Min	M-A	M-A	M-A	OR	DR	TOT	PF	FD	IP	AS	10	31	BS	BA	+/-	1st FG%	7-27	25.9%
0	lleri Ayo-Faleye	F	17:32	1-4	0-0	0-0	1	1	2	3	0	2	0	1	0	2	0	-18	3PT%	2-12	16.7%
24	Matt Veretto	F	15:33	0-4	0-2	0-0	0	2	2	3	0	0	0	0	1	0	0	-1	FT%	1-3	33.3%
3	TJ Hurley	G	17:33	4-7	0-2	1-1	0	1	1	1	3	9	0	1	0	0	0	-24	2 <sup>nd</sup> FG%	14-30	46.7%
12	Shamir Bogues	G	12:08	0-1	0-0	1-2	0	3	3	0	1	1	0	2	1	0	1	-5	3PT%	2-8	25.0%
20	TJ Long	G	21:25	2-7	1-4	0-0	0	3	3	1	0	5	0	0	0	0	0	-6	FT%	4-6	66.7%
1	Aaron Deloney		18:30	1-3	0-2	0-0	0	1	1	1	0	2	4	1	0	0	0	-14	GM FG%	21-57	36.8%
32	Nick Fiorillo		23:26	5-10	1-4	2-3	0	2	2	2	5	13	0	1	0	0	1	-4	3PT%	4-20	20.0%
2	Sam Alamutu		14:50	2-3	0-1	0-0	1	2	3	1	0	4	2	0	0	0	0	-3	FT%	5-9	55.6%
5	Brenton Mills		23:05	2-7	0-1	1-3	0	2	2	1	3	5	1	0	0	0	0	-21	Dead	Ball Rebo	unds: 1, 2
21	Seth Joba		13:08	2-5	1-1	0-0	0	2	2	3	0	5	0	0	0	0	1	-14			
4	Jackson Skipper		15:47	2-5	1-3	0-0	1	2	3	3	2	5	0	2	0	0	0	-2			
13	Jace Roquemore		05:49	0-1	0-0	0-0	1	0	1	0	1	0	0	0	0	0	0	2			
25	Michel Ndayishimiye		01:15	0-0	0-0	0-0	0	0	0	0	0	0	0	1	0	0	0	0			
Tear	n						0	1	1			0		0							
Tota	ls			21-57	4-20	5-9	4	22	26	19	15	51	7	9	2	2	3	-22			
													1	echr	nical	Fou	ls::N	ONE			

9	nia Tech - 73			cord: 8-														
				FG	3P	FT	Re	bou	ınds	Fo	uls	тп	AS	то	ст	Blo	cks	+/
NO.	Name		Min	M-A	M-A	M-A	OR	DR	TOT	PF	FD	11-	АЗ	10	31	BS	BA	+/
23	Tyler Nickel	F	29:41	4-9	2-7	3-3	0	2	2	2	2	13	2	1	0	0	1	1:
15	Lynn Kidd	С	23:35	4-7	0-0	9-11	4	7	11	1	11	17	1	3	1	0	0	1
0	Hunter Cattoor	G	21:44	3-8	2-5	2-2	0	2	2	2	2	10	1	1	2	1	0	5
3	Sean Pedulla	G	16:21	2-5	1-4	2-2	0	2	2	1	1	7	1	0	0	0	0	1
4	Mekhi Long	G	15:45	1-5	0-1	0-0	1	6	7	4	0	2	1	0	0	0	1	5
10	Brandon Rechsteiner		23:39	2-4	1-3	0-0	0	2	2	2	0	5	3	0	1	0	0	
31	Robbie Beran		18:43	1-4	1-3	0-0	1	6	7	2	0	3	2	1	2	1	0	1
13	Jaydon Young		18:44	2-4	2-3	0-0	0	1	1	0	0	6	1	0	0	0	0	2
34	Mylyjael Poteat		10:37	2-3	0-0	0-0	0	1	1	1	1	4	1	0	0	0	0	1
11	John Camden		13:51	1-3	1-3	0-0	0	2	2	0	0	3	0	1	0	0	0	-3
5	Patrick Wessler		05:49	1-2	0-0	1-2	0	2	2	0	1	3	0	0	0	1	0	-3
55	Conner Venable		01:32	0-0	0-0	0-3	0	0	0	0	1	0	0	0	0	0	0	-
Tear	n						1	2	3			0		0				_
Γota	is			23-54	10-29	17-23	7	35	42	15	19	73	13	7	6	3	2	2

	UVM	Hokies	Points from	U
Biggest lead	0 (1st 20:00)	27 (2 <sup>nd</sup> 7:12)	Turnovers	_
Best Scoring Run	5(1st 2:25)	18(1st 7:25)	Paint	2
Lead Changes		0	Second Chance	
Times Tied		0	Fast Breaks	
Time with Lead	00:00	37:47	Bench	*

UVM	Hokies	Period by	/ Per	iod S	coring
3	17		1st	2nd	TOT
26	24		4-		51
4	8	UVM	17	34	51
1	7	Hakiaa	20	27	73
34	24	nokies	30	3/	/3
	3 26 4 1	4 8	3 17 26 24 4 8 1 7 Hokies	3 17 1st 26 24 4 8 1 7 Hokies 36	3 17 26 24 4 8 1 7 Hoking 36 37

### **GAME 12: AMERICAN**



Official Basketball Box Score - Final **American at Virginia Tech** 12/21/23 Cassell Colseum, Blacksburg, Va. 2023-24 Men's Basketball

lmer	ican - 55	Re	cord: 5-	7																
			FG	3P	FT	Re	bou	nds	Fo	uls	Ŧ	AS	τ0	ОТ.	Blo	cks		Shooti	ng By Pe	riod
NO.	Name	Min	M-A	M-A	M-A	OR	DR	TOT	PF	FD	IP	AS	10	31	BS	BA	+/-	1st FG%	12-24	50.0%
33	Matt Mayock	F 22:11	3-3	3-3	0-0	0	4	4	1	1	9	1	0	1	0	0	-8	3PT%	5-7	71.4%
22	Jermaine Ballisager Webb	25:35	7-12	0-0	1-2	2	4	6	4	3	15	1	1	1	0	2	-5	FT%	0-2	0%
1	Elijah Stephens	3 27:08	3-13	1-4	1-1	0	0	0	2	2	8	3	1	0	0	0	-22	2 <sup>nd</sup> FG%	9-30	30.0%
4	Lincoln Ball	3 25:29	0-8	0-0	0-0	2	4	6	1	0	0	1	0	0	0	0	-20	3PT%	3-8	37.5%
8	Lorenzo Donadio	3 27:26	3-7	1-3	1-4	1	0	1	0	5	8	1	2	2	0	0	-17	FT%	5-9	55.6%
3	Colin Smalls	20:50	2-2	1-1	1-2	0	0	0	1	1	6	3	0	1	0	0	-9	GM FG%	21-54	38.9%
21	Noah Jones	13:08	0-2	0-0	0-0	2	0	2	4	1	0	1	0	0	0	1	-17	3PT%	8-15	53.3%
12	Geoff Sprouse	25:03	2-5	2-4	1-2	0	1	1	0	1	7	2	2	0	0	1	-12	FT%	5-11	45.5%
23	Greg Jones	11:53	1-1	0-0	0-0	0	0	0	0	0	2	0	1	1	0	0	0	Dead	Ball Rebo	unds: 6, 0
14	Gibraltar Coleman	01:17	0-1	0-0	0-0	0	0	0	0	0	0	0	0	0	0	1	0			
Tear	n					1	2	3			0		2							
Tota	ls		21-54	8-15	5-11	8	15	23	13	14	55	13	9	6	0	5	-22			

/irgir	nia Tech - 77		Re	ord: 9-3	:																
				FG	3P	FT	Re	bou	nds	Fo	uls	ТР		то	СТ	Blo	cks	+/-	Shooti	ng By Pe	riod
NO.	Name		Min	M-A	M-A	M-A	OR	DR	TOT	PF	FD	IP	AS	10	31	BS	BA	+/-	1st FG%	16-26	61.59
23	Tyler Nickel	F	29:03	2-7	1-4	0-0	0	0	0	2	0	5	0	1	0	0	0	20	3PT%	3-10	30.09
15	Lynn Kidd	С	23:58	14-15	0-0	3-3	2	9	11	1	2	31	1	0	0	2	0	16	FT%	2-2	1009
0	Hunter Cattoor	G	27:26	3-6	2-5	1-2	0	2	2	3	2	9	2	1	2	1	0	14	2 <sup>nd</sup> FG%	16-24	66.79
4	Mekhi Long	G	19:23	1-1	0-0	0-0	0	4	4	1	0	2	2	1	0	0	0	15	3PT%	2-7	28.69
10	Brandon Rechsteiner	G	30:22	1-4	0-2	0-1	0	0	0	2	2	2	11	2	0	0	0	21	FT%	6-10	60%
34	Mylyjael Poteat		09:09	1-1	0-0	3-5	0	2	2	2	4	5	2	0	0	0	0	4	GM FG%	32-50	64.09
11	John Camden		05:34	0-1	0-1	0-0	0	0	0	0	0	0	0	1	0	0	0	1	3PT%	5-17	29.49
13	Jaydon Young		05:08	0-1	0-1	0-0	0	0	0	0	0	0	1	0	0	0	0	2	FT%	8-12	66.79
31	Robbie Beran		20:37	3-3	1-1	0-0	1	3	4	2	0	7	2	0	2	1	0	7	Dead	Ball Rebo	unds: 2,
2	MJ Collins		22:02	5-8	1-3	1-1	1	2	3	0	1	12	2	1	0	0	0	8			
5	Patrick Wessler		06:53	2-3	0-0	0-0	1	1	2	1	2	4	0	0	0	1	0	2			
33	Michael Ward		00:13	0-0	0-0	0-0	0	0	0	0	0	0	0	0	0	0	0	0			
55	Conner Venable		00:13	0-0	0-0	0-0	0	0	0	0	0	0	0	0	0	0	0	0			
Tear	n						0	2	2			0		0							
Tota	ls			32-50	5-17	8-12	5	25	30	14	13	77	23	7	4	5	0	22			
													Te	echn	ical	Foul	s::N	ONE			

l	1 <sup>st</sup> FG%	16-26	61.5%
1	3PT%	3-10	30.0%
l	FT%	2-2	100%
	2 <sup>nd</sup> FG%	16-24	66.7%
ı	3PT%	2-7	28.6%
ı	FT%	6-10	60%
ı	GM FG%	32-50	64.0%
ı	3PT%	5-17	29.4%
ı	FT%	8-12	66.7%
ı	Dead	Ball Rebo	ounds: 2, 0
ĺ			

	Eagles	Hokies	Points from	Englas	Hokies		_		
Biggest lead	0 (481 40.47)	25 (2 <sup>nd</sup> 2:38)		Layles		Period by	Per	lod S	
Diggost lead	2 (1119:17)	25 (2 2:36)	Turnovers	2	15		1st	2nd	TOT
Best Scoring Run	7(1st 12:25)	9(1st 13:54)	Paint	24	48				
Lead Changes		1	Second Chance	9	6	Eagles	29	26	55
Times Tied		0	Fast Breaks	0	4	Hokies	37	40	77
Time with Lead	00:24	38:53	Bench	15	28	nokies	3/	40	//

### **GAME 13: WAKE FOREST**



Official Basketball Box Score - Final
Virginia Tech at Wake Forest
12/30/23 LJVM Coliseum, Winston-Salem

Shooting By Period
1st FG% 17-33 51.5%,
3PT% 2-4 50.0%,
FT% 8-9 88.9%,
apt GG 13-35 37.1%,
3PT% 5-15 33.3%,
FT% 11-12 91.7%,
GM FG% 30-68 44.1%,
3PT% 719 36.8%,
FT% 19-21 90.5%,

Virgi	nia Tech - 63		Re	cord: 9-	4 (1-1)																	
				FG	3P	FT	Re	bοι	ınds	Fo	uls	тр	AS	то	ет	Blo	cks	+/-		Shootii	ng By Pe	riod
NO.	Name		Min	M-A	M-A	M-A	OR	DR	TOT	PF	FD	"	AS	10	31	BS	BA	+/-	1 <sup>st</sup>	FG%	9-24	37.5%
15	Lynn Kidd	С	29:20	7-15	0-0	0-0	1	4	5	3	4	14	3	3	0	0	0	-11		3PT%	0-5	0.0%
0	Hunter Cattoor	G	32:36	5-7	1-3	3-3	0	6	6	3	2	14	2	1	0	0	0	-19		FT%	6-7	85.7%
2	MJ Collins	G	19:33	0-3	0-0	0-0	0	2	2	0	0	0	0	1	0	0	0	-13	2 <sup>nd</sup>	FG%	15-28	53.6%
3	Sean Pedulla	G	19:26	2-8	1-4	0-0	0	2	2	2	1	5	2	6	0	0	2	-13		3PT%	5-11	45.5%
4	Mekhi Long	G	18:58	2-3	0-1	1-4	2	3	5	2	2	5	0	2	0	1	0	-23		FT%	4-7	57.1%
10	Brandon Rechsteiner		20:34	2-3	0-1	0-0	0	4	4	1	0	4	1	3	0	0	0	-10	GM	FG%	24-52	46.2%
31	Robbie Beran		16:42	3-6	2-4	0-0	0	2	2	4	1	8	2	2	0	2	0	0		3PT%	5-16	31.3%
34	Mylyjael Poteat		06:43	1-2	0-0	0-0	0	1	-1	1	0	2	0	0	0	0	-1	-11		FT%	10-14	71.4%
23	Tyler Nickel		28:31	2-4	1-2	6-7	0	2	2	1	5	11	1	0	1	0	0	-14	_	Dead	Ball Rebo	ounds: 2, 0
5	Patrick Wessler		03:57	0-1	0-1	0-0	0	0	0	1	0	0	0	0	0	1	0	-1				
13	Jaydon Young		03:40	0-0	0-0	0-0	0	1	1	0	0	0	1	0	0	0	0	0				
Tear	n						1	1	2			0		1								
Tota	ils			24-52	5-16	10-14	4	28	32	18	15	63	12	19	1	4	3	-23				
													-			-		ONE				

Technic	al Fouls	::NONE

Vake	Forest - 86		Re	cord: 9-	3 (1-0)													
				FG	3P	FT	Re	bou	nds	Fo	uls	ΤP	40	то	ет	Blo	cks	+/
NO.	Name		Min	M-A	M-A	M-A	OR	DR	TOT	PF	FD	11-	AS	10	31	BS	BA	+/
11	Andrew Carr	F	28:48	4-9	0-3	7-7	2	6	8	0	5	15	0	2	2	1	0	2
4	Efton Reid	С	19:49	5-9	1-1	2-2	2	6	8	4	1	13	2	1	2	0	1	10
0	Kevin Miller	G	31:16	4-14	0-1	6-6	0	2	2	2	5	14	2	3	1	0	1	18
2	Cameron Hildreth	G	30:06	5-12	2-2	2-2	0	2	2	4	2	14	1	0	1	0	0	18
23	Hunter Sallis	G	33:57	8-14	2-6	2-4	4	5	9	1	4	20	1	0	1	2	1	20
25	Zach Keller		20:11	1-3	0-1	0-0	0	1	1	1	1	2	2	0	2	0	1	13
20	Parker Friedrichsen		20:29	1-3	1-3	0-0	0	0	0	2	0	3	0	0	0	0	0	11
1	Marqus Marion		11:12	1-2	0-0	0-0	3	1	4	1	0	2	0	0	0	0	0	2
10	Abramo Canka		01:28	0-0	0-0	0-0	0	1	1	0	0	0	1	0	0	0	0	2
45	Vincent Ricchiuti		01:22	1-2	1-2	0-0	0	0	0	0	0	3	0	0	0	0	0	0
52	Will Underwood		01:22	0-0	0-0	0-0	0	0	0	0	0	0	0	0	0	0	0	0
Tean	n						0	2	2			0		1				
Tota	ls			30-68	7-19	19-21	11	26	37	15	18	86	9	7	9	3	4	23
							0 0 0 0 0 0 0 0 0 0 0 0 0											

_	 		0.15

	VTECH	WAKE
Biggest lead	0 (1st 20:00)	28 (2 <sup>nd</sup> 15:01)
Best Scoring Run	5(2 <sup>nd</sup> 5:53)	11(2 <sup>nd</sup> 19:46)
Lead Changes		0
Times Tied		0
Time with Lead	00:00	38:21

oints from	VTECH	WAKE	I
urnovers	7	23	r
aint	30	36	r
econd Chance	0	18	
ast Breaks	5	0	
oneh	25	10	

Period by	Per	iod S	coring
	1st	2nd	TOT
VTECH	24	39	63
WAKE	44	42	86

### **GAME 14: FLORIDA STATE**



Official Basketball Box Score - Final Virginia Tech at Florida State 01/06/24 Donald L. Tucker Center, Tallahasse 2023-24 Merr's Basketball

Officials: Jamie Luckie, AJ Desai, Michael Roberts

/irgi	nia Tech - 74		Re	cord: 9	-5 (1-2)																
				FG	3P	FT	Re	bou	nds	Fo	uls	Ŧ	2	то	ОТ.	Blo	cks	+/-	Shooti	ng By Pe	riod
NO.	Name		Min	M-A	M-A	M-A	OR	DR	тот	PF	FD	IP	AS	10	31	BS	BA	+/-	1 <sup>st</sup> FG%	12-28	42.9%
23	Tyler Nickel	F	20:14	2-4	1-2	4-5	1	0	1	1	3	9	1	2	0	0	0	6	3PT%	5-14	35.7%
15	Lynn Kidd	С	25:17	1-5	0-0	0-0	3	5	8	4	1	2	3	3	0	1	1	-6	FT%	1-3	33.3%
0	Hunter Cattoor	G	37:42	6-8	5-6	2-2	1	4	5	1	3	19	1	2	1	0	0	-1	2 <sup>nd</sup> FG%	13-23	56.5%
3	Sean Pedulla	G	33:42	9-17	3-6	5-8	0	2	2	4	7	26	2	4	0	0	0	6	3PT%	6-9	66.7%
4	Mekhi Long	G	18:58	1-3	0-1	2-4	0	4	4	3	2	4	1	1	0	2	0	9	FT%	12-17	70.6%
31	Robbie Beran		25:14	1-3	0-2	0-0	0	3	3	4	2	2	0	2	0	1	0	-11	GM FG%	25-51	49.0%
2	MJ Collins		22:04	4-8	2-5	0-1	1	3	4	1	1	10	1	1	0	0	0	-11	3PT%	11-23	47.8%
10	Brandon Rechsteiner		06:18	0-1	0-1	0-0	0	0	0	1	0	0	0	1	1	0	0	-9	FT%	13-20	65.0%
34	Mylyjael Poteat		10:31	1-2	0-0	0-0	1	5	6	5	0	2	0	0	0	0	0	2	Dead	Ball Rebo	unds: 4, 0
Tear	n				•		0	2	2			0		0							
Tota	ls			25-51	11-23	13-20	7	28	35	24	19	74	9	16	2	4	1	-3			
													Te	echn	ical	Fou	ls::N	ONE			

.0110	la State - 77	_	ne	cord: 8-				_		_	_			_	_	_	_	_
				FG	3P	FT	Re	bou	ınds	Fo	uls	тр	AS	то	ςт	Blo	cks	+/
NO.	Name		Min	M-A	M-A	M-A	OR	DR	TOT	PF	FD		73		٠.	BS	BA	Τ,
2	Jamir Watkins	F	27:43	3-14	0-4	4-5	2	6	8	1	3	10	4	1	0	0	3	4
5	De'Ante Green	F	10:11	1-2	0-0	3-3	0	0	0	0	2	5	0	0	0	0	0	-5
11	Baba Miller	F	26:21	3-5	1-2	1-3	3	7	10	5	5	8	5	1	3	0	0	5
1	Jalen Warley	G	16:41	2-5	0-0	1-3	3	0	3	4	2	5	1	1	0	0	0	-4
22	Darin Green Jr.	G	31:28	4-7	2-4	0-0	0	1	1	2	0	10	2	1	3	0	0	6
3	Cameron Corhen		16:43	4-4	0-0	1-1	1	2	3	1	2	9	0	0	0	1	0	6
10	Taylor Bol Bowen		13:31	2-4	0-1	2-4	0	0	0	2	2	6	0	1	0	0	0	-1
23	Primo Spears		24:43	4-9	0-1	3-5	0	1	-1	2	5	11	2	3	1	0	0	0
0	Chandler Jackson		09:11	0-2	0-1	0-0	1	0	1	1	0	0	1	1	1	0	0	-4
20	Josh Nickelberry		09:31	0-2	0-2	2-2	0	0	0	0	1	2	0	0	0	0	0	-1
33	Jaylan Gainey		11:45	5-7	0-0	1-3	1	2	3	1	2	11	0	1	0	0	1	7
12	Tom House		02:12	0-0	0-0	0-0	0	0	0	0	0	0	0	0	0	0	0	2
Tear	n						0	2	2			0		0				
Tota	ls			28-61	3-15	18-29	11	21	32	19	24	77	15	10	8	1	4	3

Shooti	ng By Pe	eriod
1 <sup>st</sup> FG%	10-26	38.5%
3PT%	1-8	12.5%
FT%	6-7	85.7%
2 <sup>nd</sup> FG%	18-35	51.4%
3PT%	2-7	28.6%
FT%	12-22	54.5%
GM FG%	28-61	45.9%
3PT%	3-15	20.0%
FT%	18-29	62.1%
Dead	Ball Rebo	unds: 5, 1

Technical	Fouls::N	ONE

	VT	FSU							
n:			Points from	VT	FSU	Period	by P	eriod S	Scoring
Biggest lead	9 (2 <sup>rid</sup> 15:53)	10 (2 <sup>nd</sup> 2:19)	Turnovers	8	17		1st	2nd	TOT
Best Scoring Run	10(1st 5:55)	14(2 <sup>nd</sup> 8:33)	Paint	22	42				
Lead Changes		4	Second Chance	11	9	VT	30	44	74
Times Tied		6	Fast Breaks	2	4	FSU	27	50	77
Time with Lead	18:44	17:49	Bench	14	39	FSU	2/	50	//

### **GAME 15: CLEMSON**



Official Basketball Box Score - Final Clemson at Virginia Tech

Shooting By Pe
st FG% 20-31
3PT% 9-14
FT% 4-5
nd FG% 11-26
3PT% 4-10
FT% 8-9
IM FG% 31-57
3PT% 13-24
FT% 12-14
Dead Ball Rebo

64.5% 64.3% 80% 42.3% 40.0% 88.9% 54.4% 54.2%

			FG	3P	FT	Re	bou	nds	Fo	uls		AS			Blo	cks	+/-	Shooti	ng By Pe	eriod
NO.	Name	Min	M-A	M-A	M-A	OR	DR	TOT	PF	FD	IP	AS	10	31	BS	BA	+/-	1st FG%	16-29	55.2%
4	Ian Schieffelin F	24:12	7-10	1-1	0-1	5	3	8	3	2	15	2	0	0	0	1	-11	3PT%	7-13	53.8%
21	Chauncey Wiggins F	22:02	5-7	2-4	0-0	1	2	3	0	0	12	0	0	0	1	0	-9	FT%	5-5	100%
24	PJ Hall F	30:00	4-13	3-8	0-0	1	3	4	3	3	11	0	1	0	1	1	-11	2 <sup>nd</sup> FG%	12-34	35.3%
1	Chase Hunter G	36:54	3-13	1-5	2-2	3	1	4	2	1	9	2	1	0	0	1	-10	3PT%	2-13	15.4%
11	Joseph Girard III	33:29	3-10	1-5	5-5	0	2	2	1	3	12	4	6	2	0	0	-14	FT%	2-3	66.7%
2	Dillon Hunter	20:40	2-4	1-3	0-0	0	0	0	0	0	5	2	0	1	0	1	-10	GM FG%	28-63	44.4%
10	RJ Godfrey	13:45	3-3	0-0	0-0	0	1	1	2	1	6	1	2	1	0	0	-5	3PT%	9-26	34.6%
33	Bas Leyte	03:45	0-0	0-0	0-0	0	0	0	3	0	0	0	0	0	1	0	-1	FT%	7-8	87.5%
0	Josh Beadle	15:13	1-3	0-0	0-0	0	3	3	0	0	2	2	1	0	0	1	-4	Dead	Ball Rebo	ounds: 0,
Tear	n			•	•	0	3	3			0		0							
Tota	ls	7-8	10	18	28	14	10	72	13	11	4	3	5	-15						
									_			Т	echr	nical	For	ls::N	ONE			

Virgin	nia Tech - 87		Re	cord: 10	1-5 (2-2)													
				FG	3P	FT	Re	bou	ınds	Fo	uls	TD	AS	то	ςт	Blo	cks	+/-
NO.	Name		Min	M-A	M-A	M-A	OR	DR	TOT	PF	FD		~5		٥.	BS	BA	T/-
31	Robbie Beran	F	18:06	3-4	2-3	0-0	2	6	8	2	1	8	0	2	0	0	0	14
15	Lynn Kidd	С	23:23	3-6	0-0	0-0	0	2	2	2	0	6	1	0	1	2	0	1
0	Hunter Cattoor	G	13:52	0-0	0-0	0-0	0	0	0	1	0	0	1	1	1	0	0	8
2	MJ Collins	G	32:39	1-5	0-2	0-0	1	1	2	1	1	2	7	2	0	0	1	12
3	Sean Pedulla	G	34:33	9-16	6-10	8-8	0	4	4	0	6	32	7	2	4	0	1	12
4	Mekhi Long		20:29	4-9	0-1	0-0	3	4	7	1	0	8	0	2	0	2	1	5
34	Mylyjael Poteat		18:02	2-4	0-0	1-2	1	2	3	2	3	5	0	1	0	0	0	10
23	Tyler Nickel		27:59	8-11	5-7	3-4	0	4	4	1	3	24	1	1	1	1	0	12
10	Brandon Rechsteiner		05:27	1-2	0-1	0-0	0	1	1	0	0	2	0	0	0	0	0	3
13	Jaydon Young		05:30	0-0	0-0	0-0	0	1	-1	0	0	0	0	0	0	0	0	-2
Tear	n						2	1	3			0		0				
Tota	ls			31-57	13-24	12-14	9	26	35	10	14	87	17	11	7	5	3	15

Record: 11-4 (1-3)

						160	annic	ai Fu	uisivc
	Tigers	Hokies	Points from	Tiners	Hokies	Period by	. D		
Biggest lead	4 (1st 19:00)	15 (2 <sup>nd</sup> 0:42)	Turnovers	13	19	Period b		2nd	TOT
Best Scoring Run	7(2 <sup>nd</sup> 17:39)	8(1 <sup>st</sup> 14:48)	Paint	28	34	_			
Lead Changes		1	Second Chance	12	8	Tigers	44	28	72
Times Tied		1	Fast Breaks	2	6	Hokies	53	34	87
Time with I ead	05-06	36:57	Rench	13	39	HUKIES	33	34	07

### **GAME 16: MIAMI**



Official Basketball Box Score - Final **Miami at Virginia Tech** 01/13/24 Cassell Colseum, Blacksburg, Vi 2023-24 Men's Basketball

Miam	i - 75		Re	cord: 12	-4 (3-2	)																
				FG	3P	FT	Re	bou	nds	Fo	uls	TP	AS	τ0	от.	Blo	cks	. ,		Shootii	ng By Pe	riod
NO.	Name		Min	M-A	M-A	M-A	OR	DR	TOT	PF	FD	IP	AS	10	51	BS	BA	+/-	1 <sup>st</sup>	FG%	12-34	35.3%
15	Norchad Omier	F	31:31	7-12	0-1	0-2	1	4	5	3	3	14	0	4	2	0	0	4		3PT%	3-15	20.0%
0	Matthew Cleveland	G	39:01	7-11	1-3	6-7	1	3	4	0	5	21	1	2	2	0	1	4		FT%	2-2	100%
4	Bensley Joseph	G	22:16	0-5	0-3	4-4	0	3	3	1	3	4	1	2	1	0	0	-9	2 <sup>nd</sup>	FG%	15-23	65.2%
5	Wooga Poplar	G	36:02	4-12	3-8	0-0	0	1	1	2	2	11	4	0	1	0	1	4		3PT%	6-10	60.0%
24	Nijel Pack	G	34:46	7-12	3-5	2-3	2	6	8	1	3	19	5	0	1	1	1	5		FT%	10-14	71.4%
23	AJ Casey		09:28	0-1	0-1	0-0	0	0	0	1	0	0	0	0	0	0	0	0	GM	FG%	27-57	47.4%
7	Kyshawn George		26:52	2-4	2-4	0-0	0	2	2	4	2	6	2	3	2	1	0	12		3PT%	9-25	36.0%
3	Christian Watson		00:02	0-0	0-0	0-0	0	0	0	0	0	0	0	0	0	0	0	0		FT%	12-16	75.0%
13	Jakai Robinson		00:02	0-0	0-0	0-0	0	0	0	0	0	0	0	0	0	0	0	0		Dead	Ball Rebo	unds: 3, 1
Tear	n						0	1	1			0		0								
Tota	ls			27-57	9-25	12-16	4	20	24	12	18	75	13	11	9	2	3	4				
					•								Te	ohn	iool	Earri	s::N	ONE				

																		0	
Virgi	nia Tech - 71		Re	ord: 10	-6 (2-3)														
				FG	3P	FT	Re	bou	nds	Fo	uls	TP	AS	τ0	СТ	Blo	cks		- 1
NO.	Name		Min	M-A	M-A	M-A	OR	DR	TOT	PF	FD	IP	AS	10	31	BS	BA	+/-	1 <sup>st</sup>
23	Tyler Nickel	F	37:17	2-10	2-8	0-0	0	1	1	2	1	6	4	2	1	0	0	-2	
31	Robbie Beran	F	24:58	3-7	2-5	0-0	2	3	5	5	1	8	0	1	1	0	1	2	
15	Lynn Kidd	С	24:30	8-8	0-0	0-0	1	3	4	4	1	16	2	0	1	0	0	-5	2 <sup>nd</sup>
2	MJ Collins	G	34:17	1-6	1-5	3-4	1	6	7	1	2	6	1	1	0	0	0	1	
3	Sean Pedulla	G	38:30	13-23	5-13	2-2	3	7	10	3	6	33	4	6	1	0	1	-1	
34	Mylyjael Poteat		15:03	1-2	0-0	0-0	1	2	3	1	0	2	0	0	0	2	0	-1	GM
4	Mekhi Long		15:03	0-0	0-0	0-0	0	3	3	1	1	0	1	1	0	1	0	-6	
10	Brandon Rechsteiner		03:56	0-0	0-0	0-0	0	0	0	1	0	0	0	2	0	0	0	-1	
13	Jaydon Young		06:27	0-2	0-2	0-0	0	0	0	0	0	0	0	1	0	0	0	-7	_
Tear	n			-	-	•	0	1	-1			0		1		•			
ŀ				00.50	40.00	- 0	^	00	٠.	40	40	74	40	45		•	^		1

Shooti	ng By Pe	riod
1 <sup>st</sup> FG%	12-30	40.0%
3PT%	6-20	30.0%
FT%	0-0	0%
2 <sup>nd</sup> FG%	16-28	57.1%
3PT%	4-13	30.8%
FT%	5-6	83.3%
GM FG%	28-58	48.3%
3PT%	10-33	30.3%
FT%	5-6	83.3%
Dead	Ball Rebo	unds: 2, 1

	Canes	Hokies	Points from	^	Hokies				
Biggest lead	nd	et		Canes	nokies	Period by	y Per	iod S	coring
	7 (2 <sup>nd</sup> 16:26)	,	Turnovers	15	12		1st	2nd	TOT
Best Scoring Run	10(2 <sup>nd</sup> 19:37)	8(1 <sup>st</sup> 15:59)	Paint	36	32	-			
Lead Changes	10	)	Second Chance	10	11	Canes	29	46	75
Times Tied	8		Fast Breaks	9	8	Hokies	30	41	71
Time with Lead	15:37	19:45	Bench	6	2	nokies	30	*1	/1

### **GAME 17: VIRGINIA**



Virginia Tech at Virginia
7/24 John Paul Jones Arena Charlotter

Shooting By Period FG% 10-30 33.3 33.39

FT% 1-2 50% Ind FG% 15-24 62.5% 3PT% 0-4 0.0% FT% 10-14 71.4% SM FG% 25-54 46.3% 3PT% 4-14 28.6% FT% 11-16 68.8%

3PT% 4-10 FT% 1-2

27.3% 33.3% 100% 46.9% 38.9% 100% 21-54 11-30 38.9% 36.7%

40.09

50%

	Virgini	a vs Vi	rgna	Lech	Men's	Bask	etbal	Comr	nonwe	ath Ci								
											Off	icials:	Bill Co	vingto	n, Jr., I	Brian O'Co	onnell, Ton	y Hender
10	7 (2-4)																	
	3P	FT	Re	bou	nds	Fo	uls	TP	• 6	то	СТ	Blo	cks	+/-		Shooti	ng By P	eriod
	M-A	M-A	OR	DR	TOT	PF	FD	IP	AS	10	31	BS	BA	+/-	1 <sup>st</sup>	FG%	6-22	27.39
	2-4	0-0	0	6	6	4	1	10	0	2	0	1	0	-3		3PT%	4-12	33.39
	0-0	0-0	0	2	2	0	0	2	2	1	0	0	0	-8		FT%	2-2	1009
)	2-5	0-0	0	4	4	4	3	12	3	1	2	0	0	-6	2 <sup>ne</sup>	FG%	15-32	46.99
	1-3	0-0	0	1	1	2	0	3	2	0	1	0	0	-3		3PT%	7-18	38.99
ò	4-9	2-2	1	5	6	2	2	18	5	7	0	0	2	-4		FT%	2-2	1009
	0-1	0-0	0	2	2	0	0	2	0	0	0	0	0	-3	GN	IFG%	21-54	38.99
	2-7	2-2	0	4	4	0	2	8	1	3	0	0	0	-6		3PT%	11-30	36.79
	0.0	0.0	3	2	5	2	3	2	1	1	Λ	0	0	-3		ETW.	4.4	100.00

				FG	3P	г.	He	bou	ınas	FO	uis	TD	AC	то	СТ	DIO	CKS	+/-	
NO.	Name		Min	M-A	M-A	M-A	OR	DR	TOT	PF	FD	11	AS	10	31	BS	BA	+/-	1
31	Robbie Beran	F	18:39	4-7	2-4	0-0	0	6	6	4	1	10	0	2	0	1	0	-3	1
15	Lynn Kidd	С	16:13	1-3	0-0	0-0	0	2	2	0	0	2	2	1	0	0	0	-8	1
0	Hunter Cattoor	G	38:23	5-10	2-5	0-0	0	4	4	4	3	12	3	1	2	0	0	-6	1
2	MJ Collins	G	33:59	1-3	1-3	0-0	0	1	1	2	0	3	2	0	1	0	0	-3	ı
3	Sean Pedulla	G	32:47	6-16	4-9	2-2	1	5	6	2	2	18	5	7	0	0	2	-4	ı
4	Mekhi Long		08:39	1-3	0-1	0-0	0	2	2	0	0	2	0	0	0	0	0	-3	-
23	Tyler Nickel		23:57	2-8	2-7	2-2	0	4	4	0	2	8	1	3	0	0	0	-6	
34	Mylyjael Poteat		20:10	1-3	0-0	0-0	3	2	5	2	3	2	1	1	0	0	0	-3	
10	Brandon Rechsteiner		07:13	0-1	0-1	0-0	0	2	2	0	0	0	0	0	0	0	0	-4	•
Tear	n		-	-			0	0	0			0		0					
Tota	ls			21-54	11-30	4-4	4	28	32	14	11	57	14	15	3	1	2	-8	
													Te	echn	ical	Foul	s::N	ONE	
/irgir	nia - 65		Re	ord: 12	-5 (3-3)														

FG

Virgi	nia - 65		Re	cord: 12	-5 (3-3	)												
				FG	3P	FT	Re	bou	ınds	Fo	uls	ΤP	AS	τ0	СТ	Blo	cks	. 1
NO.	Name		Min	M-A	M-A	M-A	OR	DR	TOT	PF	FD	IP	AS	10	31	BS	BA	+/-
22	Jordan Minor	F	26:29	5-8	0-0	6-8	2	3	5	3	4	16	2	1	2	0	1	4
2	Reece Beekman	G	37:48	6-13	2-3	2-3	0	4	4	0	3	16	4	4	4	0	0	3
4	Andrew Rohde	G	24:59	0-4	0-3	0-0	0	2	2	1	1	0	3	0	1	0	0	6
11	Isaac McKneely	G	34:21	3-8	0-2	2-2	0	2	2	1	1	8	3	1	1	0	0	7
13	Ryan Dunn	G	25:46	3-4	0-0	0-0	1	6	7	2	2	6	0	1	1	1	0	3
1	Dante Harris		16:57	2-5	0-2	1-3	0	2	2	3	2	5	5	0	1	1	0	5
0	Blake Buchanan		11:22	4-5	0-0	0-0	1	2	3	0	1	8	1	0	0	0	0	7
34	Jacob Groves		14:49	2-5	2-4	0-0	1	2	3	1	0	6	0	0	0	0	0	2
35	Leon Bond III		04:54	0-1	0-0	0-0	0	1	1	0	0	0	0	0	0	0	0	6
10	Taine Murray		02:34	0-1	0-0	0-0	0	0	0	0	0	0	0	0	0	0	0	-3
Tear	n						0	4	4			0		0				
Tota	ls			25-54	4-14	11-16	5	28	33	11	14	65	18	7	10	2	1	8
										•			Te	chn	ical	Foul	s::N	ONE

					Tecl	nnical	Fouls::	۷C
Points from	VAT	UVA	ĺ	Period	by P	eriod S	coring	ĺ
urnovers	6	6			1st	2nd	TOT	
Paint	20	36			40			
Second Chance	6	8		VAT	18	39	57	
ast Breaks	17	4		UVA	25	40	65	
Ponoh	12	10		UVA	25	40	65	

### **GAME 18: NC STATE**



Official Basketball Box Score - Final
Virginia Tech at NC State 11/20/24 PNC Arena, I 2023-24 Men's Bask

Officials: Roger Ayers, Tommy Morrissey, Sean Hull

Shooting By Per 1st FG% 15-31 3PT% 2-7 FT% 0-0 2nd FG% 11-29 3PT% 4-11 FT% 20-24 GM FG% 26-60 3PT% 6-18 FT% 20-24

28.6% 0% 37.9% 36.4% 83.3% 43.3% 33.3% 83.3%

				FG	3P	FT	Re	bou	nds	Fo	uls					Blo	cks		Shooti	ng By Pe	riod
NO.	Name		Min	M-A	M-A	M-A					FD	TP	AS	то	ST	BS	BA	+/-	1st FG%	11-25	44.0%
31	Robbie Beran	F	24:44	3-4	1-1	4-4	0	3	3	3	2	11	0	1	2	1	0	7	3PT%	3-7	42.9%
15	Lynn Kidd	С	23:57	6-8	0-0	2-2	0	6	6	1	2	14	3	1	2	0	1	-2	FT%	8-9	88.9%
0	Hunter Cattoor	G	33:22	4-8	3-6	8-10	0	4	4	1	6	19	2	1	1	0	1	5	2 <sup>nd</sup> FG%	15-24	62.5%
2	MJ Collins	G	29:24	3-9	1-3	0-0	1	2	3	1	1	7	1	3	1	0	0	8	3PT%	6-12	50.0%
3	Sean Pedulla	G	36:11	5-10	1-3	2-3	0	2	2	3	5	13	9	7	0	0	1	8	FT%	15-19	78.9%
4	Mekhi Long		13:42	0-2	0-1	0-0	0	3	3	3	0	0	1	0	0	0	1	-2	GM FG%	26-49	53.1%
34	Mylyjael Poteat		15:04	1-2	0-0	6-8	1	1	2	2	4	8	0	0	1	0	0	8	3PT%	9-19	47.4%
10	Brandon Rechsteiner		02:24	0-0	0-0	0-0	0	1	1	0	0	0	0	4	0	0	0	-1	FT%	23-28	82.1%
23	Tyler Nickel		21:12	4-6	3-5	1-1	0	0	0	2	2	12	0	0	0	0	0	-1	Dead	Ball Rebo	unds: 4,
Tear	n		-	-		-	3	1	4			0		3							
Tota	ls			26-49	9-19	23-28	5	23	28	16	22	84	16	20	7	1	4	6			

			_			_											_	$\overline{}$
				FG	3P	FT	Re	bou	ınds	Fo	uls	тр	۸C	то	ςт	Blo	cks	+/-
NO.	Name		Min	M-A	M-A	M-A	OR	DR	TOT	PF	FD		73	.0	٥.	BS	BA	T/-
30	D.J. Burns Jr.	Ŧ	17:24	3-8	0-0	2-2	1	3	4	4	1	8	3	3	2	1	0	-8
0	DJ Horne	G	34:16	6-13	3-6	1-2	0	0	0	1	1	16	3	4	3	0	1	0
1	Jayden Taylor	G	29:49	4-12	0-4	7-8	0	5	5	5	4	15	1	2	3	0	0	-10
11	Dennis Parker, Jr.	G	17:21	1-3	0-1	1-2	2	0	2	1	1	3	1	0	0	0	0	-5
14	Casey Morsell	G	38:15	4-7	2-3	9-10	3	0	3	3	6	19	2	2	3	1	0	-3
23	Mohamed Diarra		21:19	3-6	0-1	0-0	3	5	8	5	3	6	0	2	1	0	0	1
34	Ben Middlebrooks		10:39	1-5	0-0	0-0	2	1	3	3	0	2	0	3	1	2	0	-4
12	Michael O'Connell		25:35	3-5	0-2	0-0	2	1	3	0	0	6	5	1	1	0	0	1
2	Kam Woods		03:33	0-0	0-0	0-0	0	0	0	0	0	0	0	0	0	0	0	-3
10	Breon Pass		01:50	1-1	1-1	0-0	0	0	0	0	0	3	0	0	0	0	0	1
Tear	n					•	0	4	4			0		1				
Tota	ls			26-60	6-18	20-24	13	19	32	22	16	78	15	18	14	4	1	-6

6-18	20-24	13	19	32	22	16	78	15	18	14	4	1	-6
								Т	echn	ical	Foul	s::N	IONE
Points	from		VT	S	Т	Pe	rio	d by I	Perio	d S	corin	q	
Turno	vers		22	2	5		П	1st	2nd	t	TOT	٦	
Paint			32	3	2	v	_	33	51		84	1	
Secon	d Char	nce	5	1	8	ľ	'	33	51		84		
Fast E	reaks		18	2	0	S		32	46	Т	78	7	
Rench	_		20	1	7	9	١	32	46		78		

### **GAME 19: BOSTON COLLEGE**

VAT UVA

4 (1st 18:34) 13 (2nd 16:25)

Best Scoring Run 8(2<sup>nd</sup> 13:34) 9(2<sup>nd</sup> 16:25)



Biggest lead

Lead Changes Times Tied

Official Basketball Box Score - Final
Boston College at Virginia Tech

Shooting By Pe st FG% 17-28 3PT% 6-12 FT% 4-4 and FG% 9-25 3PT% 2-10 FT% 12-12 iM FG% 26-53 3PT% 8-22 FT% 16-16

60.7% 50.0% 100% 36.0% 20.0% 100% 49.1% 36.4% 100.0%

	ii oonege 71			ora. II																	
				FG	3P	FT	Re	bou	nds	Fo	uls	ТР	AS	то.	от	Blo	cks	+/-	Shoot	ing By Pe	riod
NO.	Name	- 10	Min	M-A	M-A	M-A	OR	DR	TOT	PF	FD	11-	AS	10	31	BS	BA	+/-	1st FG%	14-31	45.2%
10	Prince Aligbe	F 2	22:40	4-4	1-1	0-0	0	2	2	0	0	9	2	0	0	0	0	-7	3PT%	3-9	33.3%
12	Quinten Post	F 2	27:19	7-10	1-2	0-1	1	6	7	3	2	15	0	4	3	2	1	3	FT%	2-3	66.7%
21	Devin McGlockton	F 3	34:56	9-13	1-1	0-1	5	5	10	3	3	19	0	2	1	0	0	0	2 <sup>nd</sup> FG%	16-29	55.2%
00	Chas Kelley III	G 2	22:19	0-1	0-1	2-2	0	1	1	0	1	2	2	3	0	0	0	-4	3PT%	3-9	33.3%
3	Jaeden Zackery	G 3	36:01	3-8	0-1	0-0	2	2	4	3	3	6	7	3	1	0	1	-1	FT%	3-6	50%
15	Claudell Harris Jr.	2	25:29	5-16	3-9	1-2	0	4	4	1	2	14	2	2	1	0	2	-5	GM FG%	30-60	50.0%
45	Mason Madsen	1	3:05	0-2	0-1	0-0	0	1	1	0	0	0	0	0	0	0	0	-6	3PT%	6-18	33.3%
2	Armani Mighty	1	0:21	2-3	0-0	2-3	2	0	2	2	2	6	1	1	1	0	0	-3	FT%	5-9	55.6%
13	Donald Hand Jr.	0	7:50	0-3	0-2	0-0	0	1	1	1	1	0	0	0	0	0	0	-2	Dead	Ball Rebo	unds: 3,
Tear	n					•	3	0	3			0		0							
Tota	ls			30-60	6-18	5-9	13	22	35	13	14	71	14	15	7	2	4	-5			
													Т	echr	nical	Fou	ls::N	ONE			

				FG	3P	FT	Re	hou	nds	Fο	uls					Blo	rke	
NO.	Name		Min	M-A	M-A	M-A		DR	TOT			TP	AS	то	ST	BS	BA	+/
31	Robbie Beran	F	34:28	3-5	1-2	2-2	1	1	2	3	1	9	2	1	1	0	0	3
15	Lynn Kidd	С	24:59	4-9	0-0	2-2	0	5	5	2	2	10	0	1	2	1	0	1
0	Hunter Cattoor	G	35:32	4-6	3-5	6-6	0	3	3	1	5	17	3	2	3	1	0	1
2	MJ Collins	G	33:10	5-12	1-6	0-0	0	1	1	0	1	11	3	1	1	0	0	6
3	Sean Pedulla	G	36:48	5-13	2-7	4-4	0	6	6	5	3	16	4	6	1	1	1	4
34	Mylyjael Poteat		14:55	3-4	0-0	2-2	3	1	4	2	1	8	1	0	0	1	0	4
23	Tyler Nickel		20:08	2-4	1-2	0-0	0	0	0	1	0	5	3	0	0	0	1	6
Tean	n						1	0	1			0		0				
Tota	ls			26-53	8-22	16-16	5	17	22	14	13	76	16	11	8	4	2	5
													Te	chn	ical	Foul	s::N	n

	Eagles	Hokies	P
Biggest lead	3 (1 <sup>st</sup> 17:30)	13 (1st 3:25)	T
Best Scoring Run	5(1st 17:30)	8(1st 3:25)	Р
Lead Changes	- 2	2	S
Times Tied		3	Fa
Time with Lead	01:53	35:37	В

Points from	Eagles	Hokies	Period by	/ Per	iod S	coring
urnovers	10	19		1st	2nd	TOT
Paint	44	28		33	38	74
Second Chance	11	4	Eagles	33	38	71
ast Breaks	4	6	Hokies	44	32	76
Bench	20	13	nokies	44	32	10

### **GAME 20: GEORGIA TECH**

14 (2<sup>nd</sup> 2:21) 6 (1<sup>st</sup> 17:23)

Best Scoring Run 8(1<sup>st</sup> 15:04) 8(2<sup>nd</sup> 1:37)

19:46



Biggest lead

Lead Changes

Biggest lead

Lead Changes Times Tied
Time with Lead

Official Basketball Box Score - Final Georgia Tech at Virginia Tech

Shooting By Period

1st FG% 17-33 51.5%
3PT% 5-14 35.7%
FT% 5-5 100%
2nd FG% 15-25 60.0%
3PT% 7-13 53.8%
FT% 10-12 83.3%
GM FG% 32-58 55.2%
3PT% 12-27 44.4%
FF% 15-17 88.2%
Deat Blackbourter 1.

seorg	gia Tech - 67		He	cord: 9-			-			-		_	_			ъ.	_	_			
				FG	3P	FT			nds			TP	AS	то	ST		cks	+/-		ng By Pe	
NO.	Name		Min	M-A	M-A	M-A	OR	DR	TOT	PF	FD		~5	.0	٥.	BS	BA	T/-	1st FG%	10-34	29.4%
11	Baye Ndongo	F	28:39	7-13	0-0	2-5	5	4	9	2	4	16	0	1	0	2	0	-13	3PT%	5-13	38.5%
23	Ibrahima Sacko	F	06:38	0-0	0-0	0-0	0	0	0	0	0	0	0	0	0	0	0	-10	FT%	3-5	60%
2	Naithan George	G	32:13	3-10	1-2	0-0	2	0	2	1	1	7	8	1	0	0	0	-10	2 <sup>nd</sup> FG%	15-32	46.9%
13	Miles Kelly	G	26:10	4-9	1-3	2-2	0	3	3	2	4	11	1	0	1	1	0	-13	3PT%	3-9	33.3%
14	Kowacie Reeves Jr.	G	25:13	2-10	2-6	0-0	0	0	0	0	1	6	1	1	0	0	1	-25	FT%	6-9	66.7%
1	Kyle Sturdivant		17:48	3-10	1-4	2-2	1	2	3	2	1	9	3	1	1	0	0	-13	GM FG%	25-66	37.9%
3	Dallan "Deebo" Coleman		10:52	1-4	1-3	0-0	0	4	4	2	1	3	0	0	0	0	1	-3	3PT%	8-22	36.4%
5	Tafara Gapare		11:05	0-2	0-1	0-0	0	0	0	0	1	0	0	0	0	0	0	-14	FT%	9-14	64.3%
12	Tyzhaun Claude		23:33	3-3	0-0	2-3	3	0	3	4	3	8	0	1	0	2	0	-7	Dead	Ball Rebo	unds: 3,
24	Amaree Abram		06:46	0-1	0-0	1-2	0	0	0	0	1	1	0	0	0	0	0	-14			
4	Carter Murphy		11:03	2-4	2-3	0-0	0	1	1	3	0	6	1	0	0	0	1	2			
Tear	n						2	4	6			0		0							
Tota	ls			25-66	8-22	9-14	13	18	31	16	17	67	14	5	2	5	3	-24			
												Tech	nica	l Fo	uls:(	Claud	de 2 <sup>n</sup>	d1:32			

												CIII	iicai	· ou	13.0	iauu		1.02
Virgi	nia Tech - 91		Re	cord: 13	3-7 (5-4)													
				FG	3P	FT	Re	bοι	ınds	Fo	uls	70	AS	τ0	СТ	Blo	cks	+/-
NO.	Name		Min	M-A	M-A	M-A	OR	DR	TOT	PF	FD	IP	AS	10	31	BS	BA	+/-
31	Robbie Beran	F	26:27	4-7	1-3	5-6	1	8	9	3	3	14	2	1	0	0	0	20
15	Lynn Kidd	С	15:32	7-9	0-0	4-4	3	1	4	4	3	18	1	1	0	0	1	4
0	Hunter Cattoor	G	38:07	4-7	3-6	0-1	0	4	4	3	3	11	5	1	1	0	0	21
2	MJ Collins	G	33:39	3-9	1-4	0-0	0	3	3	1	0	7	4	2	1	0	1	20
3	Sean Pedulla	G	35:25	3-8	3-6	0-0	0	2	2	1	3	9	5	1	0	0	0	18
34	Mylyjael Poteat		23:17	6-9	0-0	6-6	1	5	6	2	3	18	1	1	0	2	3	15
23	Tyler Nickel		22:07	4-7	3-6	0-0	1	2	3	2	0	11	3	0	0	1	0	6
10	Brandon Rechsteiner		01:32	0-1	0-1	0-0	0	0	0	0	0	0	0	0	0	0	0	3
13	Jaydon Young		01:32	0-0	0-0	0-0	0	1	1	1	0	0	1	0	0	0	0	3
5	Patrick Wessler		01:11	0-0	0-0	0-0	0	0	0	0	0	0	0	0	0	0	0	5
11	John Camden		01:11	1-1	1-1	0-0	0	1	1	0	0	3	1	0	0	0	0	5
Tear	n		•	•	•	•	2	2	4			0		0				
Tota	ls			32-58	12-27	15-17	8	29	37	17	15	91	23	7	2	3	5	24

 Fast Breaks
 4
 0

 Bench
 27
 32

GT Hokies 3 (1st 17:36) 24 (2nd 0:27)

> 36:42 Bench

Best Scoring Run 7(2<sup>nd</sup> 10:58) 11(2<sup>nd</sup> 4:34)

Time with Lead 00:44

0-0	0.0	U	0	0	U	0	0	0	0	U	0	0	9
1-1	0-0	0	1	1	0	0	3	1	0	0	0	0	5
		2	2	4			0		0				
12-27	15-17	8	29	37	17	15	91	23	7	2	3	5	24
								Τe	chn	ical F	oul	s::N	ONE
		_,				١.							
Points:	from		GT	Hol	cies	Р	erio	d by	Per	iod S	1006	ing	
Turnov	ers		10	4	1				1st	2nd	T	TC	
Paint		П	30	3	6	1					١,		
Second	Chanc	œ	14	9	9	11	GT		28	39		37	

Hokies 44 47

42

### **GAME 21: DUKE**

# NC44

Official Basketball Box Score - Final **Duke at Virginia Tech** 01/29/24 Cassel Colseum, Blacksburg, Va. 2023-24 Men's Basketball

Game Time: 7:01 PM Game Duration: 1:52 Attendance: 8.925

Duke	- 77		Reco	ord: 16-	-4 (7-2)													
				FG	3P	FT	Re	bou	ınds	Fo	uls	тр	40	то	ст	Blo	ocks	+/-
NO.	Name	Mi	n	M-A	M-A	M-A	OR	DR	TOT	PF	FD	11-	АЗ	10	31	BS	BA	+/-
25	Mark Mitchell	F 31:	)7	4-6	0-0	0-0	2	6	8	2	1	8	1	6	0	2	1	7
30	Kyle Filipowski	C 30:	38	6-9	0-1	2-5	1	7	8	4	4	14	2	3	1	0	0	3
0	Jared McCain (	G 38:	28	3-10	1-6	2-2	1	9	10	2	1	9	3	0	0	0	1	7
1	Caleb Foster	G 14:	50	3-6	2-2	0-0	0	0	0	2	1	8	2	1	0	0	0	3
5	Tyrese Proctor	G 37:	37	5-8	2-3	0-0	0	3	3	1	0	12	5	2	0	0	0	8
3	Jeremy Roach	29:0	)5	5-11	4-5	2-2	0	0	0	3	1	16	4	2	0	0	1	12
15	Ryan Young	14:3	30	5-6	0-0	0-1	3	2	5	4	2	10	2	0	0	1	0	9

+/-	Shooti	ng By Pe	eriod
+/-	1 <sup>st</sup> FG%	15-29	51.7%
7	3PT%	5-9	55.6%
3	FT%	0-0	0%
7	2 <sup>nd</sup> FG%	16-27	59.3%
3	3PT%	4-8	50.0%
8	FT%	6-10	60%
12	GM FG%	31-56	55.4%
9	3PT%	9-17	52.9%
1	FT%	6-10	60.0%
	Dead	Ball Rebo	ounds: 3, 2
10			

GM FG%	12	1
3PT <sup>c</sup>	9	0
FT%	1	0
D-		

				FG	3P	FT	Re	bou	nds	For	ıls			T		Blog	cks	
Virgi	nia Tech - 67		Re	cord: 13	-8 (5-5)													
													To	echn	ical	Foul	s::N	ONE
Tota	ls			31-56	9-17	6-10	10	28	38	18	10	77	19	14	1	3	3	10
Tear	n						2	1	3			0		0				
13	Sean Stewart		03:45	0-0	0-0	0-0	1	0	1	0	0	0	0	0	0	0	0	1
15	Ryan Young		14:30	5-6	0-0	0-1	3	2	5	4	2	10	2	0	0	1	0	9
3	Jeremy Roach		29:05	5-11	4-5	2-2	0	0	0	3	1	16	4	2	0	0	1	12
5	Tyrese Proctor	G	37:37	5-8	2-3	0-0	0	3	3	1	0	12	5	2	0	0	0	8
1	Caleb Foster	G	14:50	3-6	2-2	0-0	0	0	0	2	1	8	2	1	0	0	0	3
0	Jared McCain	G	38:28	3-10	1-6	2-2	1	9	10	2	1	9	3	0	0	0	1	7
30	Kyle Filipowski	С	30:38	6-9	0-1	2-5	1	7	8	4	4	14	2	3	1	0	0	3

/irgi	nia Tech - 67		Re	cord: 13	-8 (5-5)	)															
				FG	3P	FT	Re	bοι	ınds	Fo	uls	ΤP	40	то	СТ	Blo	cks	+/-	Shooti	ng By P	eriod
NO.	Name		Min	M-A	M-A	M-A	OR	DR	TOT	PF	FD	IP	AS	10	31	BS	BA	+/-	1st FG%	11-26	42.3%
31	Robbie Beran	F	31:34	3-7	1-5	0-0	0	2	2	3	1	7	3	0	1	1	1	-8	3PT%	3-11	27.3%
15	Lynn Kidd	С	22:50	5-9	0-0	2-2	0	4	4	2	2	12	1	0	0	1	0	1	FT%	4-4	100%
0	Hunter Cattoor	G	39:28	5-8	2-4	3-3	0	0	0	1	4	15	0	0	1	0	0	-11	2 <sup>nd</sup> FG%	15-32	46.9%
2	MJ Collins	G	33:57	7-13	3-6	0-0	0	2	2	0	1	17	3	1	0	1	0	-3	3PT%	3-11	27.3%
3	Sean Pedulla	G	38:28	4-15	0-6	4-5	0	3	3	2	7	12	6	1	1	0	0	-10	FT%	5-8	62.5%
23	Tyler Nickel		16:33	0-1	0-1	0-0	0	2	2	0	0	0	1	0	1	0	0	-8	GM FG%	26-58	44.8%
34	Mylyjael Poteat		17:10	2-5	0-0	0-2	3	3	6	2	3	4	1	2	0	0	2	-11	3PT%	6-22	27.3%
Tear	n						1	0	1			0		0					FT%	9-12	75.0%
Tota	ls			26-58	6-22	9-12	4	16	20	10	18	67	15	4	4	3	3	-10	Dead	Ball Reb	ounds: 1,
							•						Т	echr	nical	Fou	ls::N	ONE			

at	17:10	2-5	0-0	0-2	3	3	6	2	3	4	1	2	0	0 2	-1
					1	0	1			0		0			
		26-58	6-22	9-12	4	16	20	10	18	67	15	4	4	3 3	-1
											To	echn	ical F	ouls::N	101
Devils	Hoki	es	Dointe	from	_	Dat	vile	Haki	ioe.	_		_			_
14 (2 <sup>nd</sup> 1:21)	5 (1 <sup>st</sup> 1						7			Per	10a E				
,	- 1	. ,		vers		,	1		_			1s1	2nc	TOT	1
12(1 <sup>st</sup> 9:42)	8(1 <sup>st</sup> 0	:58)	Paint			4	-2	36	•	_		T	Τ.,	Т	٦.
1			Secon	d Cha	ance	1	5	8		D	eviis	35	42	//	
(	)		Fast E	reaks	,		5	2				-			٦
32:58	06:0	5	Bench	1		2	.6	4		н	okies	29	38	6/	
	Devils 14 (2 <sup>nd</sup> 1:21) 12(1 <sup>st</sup> 9:42)	Devils Hoki 14 (2 <sup>nd</sup> 1:21) 5 (1st 1: 12(1st 9:42) 8(1st 0 1	26-58   Deviis   Hokies   14 (2 <sup>nd</sup> 1:21)   5 (1 <sup>st</sup> 15:17)   12(1 <sup>st</sup> 9:42)   8(1 <sup>st</sup> 0:58)   0	26-58   6-22	26-58   6-22   9-12	26-58   6-22   9-12   4	26-58   6-22   9-12   4   16	26-58   6-22   9-12   4   16   20	26-58   6-22   9-12   4   16   20   10	1 0 1   1 0 1   1 0 1   1 0 1   1 0 1   1 0 1   1 0 1   1 0 1   1 0 1   1 0 1   1 0 1   1 0 1   1 0 1   1 0 1   1 0 1   1 0 1 1   1 0 1 1   1 0 1 1   1 0 1 1   1 0	26-58   6-22   9-12   4   16   20   10   18   67	26-58   6-22   9-12   4   16   20   10   18   67   15	26-58   6-22   9-12   4   16   20   10   18   67   15   4   16   20   10   18   67   15   4   16   20   10   18   67   15   4   16   20   10   18   67   15   4   16   20   10   18   67   15   4   15   15   4   16   20   10   18   67   15   15   4   16   20   10   18   15   15   16   16   16   16   16   16	26-58   6-22   9-12   4   16   20   10   18   67   15   4   4   1	26-58   6-22   9-12   4   16   20   10   18   67   15   4   4   3   3   3   3   3   3   3   3

### **GAME 22: MIAMI**



Official Basketball Box Score - Final Virginia Tech at Miami (FL) 2203/24 Watsco Center, Coral Gables, Fla. 2023-24 Men's Basketball

Game Time: 12:00 PM Game Duration: 2:04 Attendance: 7,234

Officials: Raymie Styons, A.J. Desai, Sean Hull

				FG	3P	FT	Re	bou	nds	Fo	uls	TP	**	то	СТ.	Blo	cks	+/-	Г
NO.	Name		Min	M-A	M-A	M-A	OR	DR	TOT	PF	FD	IP	AS	10	31	BS	BA	+/-	12
31	Robbie Beran	F	29:33	4-5	1-2	1-2	2	1	3	2	2	10	3	0	0	1	0	-8	
15	Lynn Kidd	С	23:36	3-5	0-0	0-0	1	10	11	3	0	6	1	2	1	1	1	1	
0	Hunter Cattoor	G	37:21	6-13	5-11	2-3	1	0	1	4	5	19	3	0	0	0	0	-7	2
2	MJ Collins	G	33:24	0-5	0-3	0-0	0	3	3	1	0	0	3	0	1	0	0	-4	
3	Sean Pedulla	G	35:41	8-18	3-10	2-6	2	3	5	4	4	21	5	7	1	0	0	-6	
34	Mylyjael Poteat		15:09	3-4	0-0	2-3	0	1	1	4	2	8	0	1	2	0	1	-7	c
23	Tyler Nickel		23:16	4-8	2-4	0-0	1	1	2	4	1	10	0	1	2	0	1	-6	П
13	Jaydon Young		01:58	0-0	0-0	0-0	0	0	0	0	0	0	0	0	0	0	0	-3	
Tean	n						0	2	2			0		0					-
Tota	ls			28-58	11-30	7-14	7	21	28	22	14	74	15	11	7	2	3	-8	

She	ooting By P	eriod
1 <sup>st</sup> FG	% 14-30	46.7%
3P	T% 5-14	35.7%
FT	% 2-4	50%
2 <sup>nd</sup> FG	% 14-28	50.0%
3P	T% 6-16	37.5%
FT	% 5-10	50%
GM FG	% 28-58	48.3%
3P1	T% 11-30	36.7%
FT9	% 7-14	50.0%

Miam	i (FL) - 82		Re	cord: 15	-7 (6-5	)												
				FG	3P	FT	Re	bοι	nds	Fo	uls	TP	40	то	ст	Blo	cks	+/-
NO.	Name		Min	M-A	M-A	M-A	OR	DR	TOT	PF	FD	11-	AS	10	31	BS	ВА	+/-
15	Norchad Omier	F	26:17	5-7	0-0	6-6	0	7	7	5	4	16	1	3	1	1	0	17
0	Matthew Cleveland	G	32:44	4-9	1-2	6-6	5	8	13	3	4	15	0	3	0	0	0	3
5	Wooga Poplar	G	34:05	1-5	1-2	4-4	1	3	4	1	2	7	2	0	1	0	0	13
7	Kyshawn George	G	34:03	5-8	2-2	4-5	2	3	5	1	3	16	2	2	4	1	1	10
24	Nijel Pack	G	35:08	4-15	1-5	5-6	0	1	1	1	5	14	2	2	1	0	1	-2
4	Bensley Joseph		21:31	5-7	2-4	2-2	1	1	2	2	2	14	1	0	0	1	0	8
10	Paul Djobet		03:44	0-2	0-1	0-0	0	0	0	0	1	0	0	0	0	0	0	2
1	Michael Nwoko		05:10	0-0	0-0	0-0	0	0	0	1	1	0	0	0	0	0	0	-2
23	AJ Casey		07:18	0-0	0-0	0-0	0	1	1	0	0	0	0	1	0	0	0	-9
Tear	n						1	2	3			0		0				
Tota	ls			24-53	7-16	27-29	10	26	36	14	22	82	8	11	7	3	2	8
											_					_		_

Shooti	ng By Pe	riod
1 <sup>st</sup> FG%	9-26	34.6%
3PT%	3-7	42.9%
FT%	5-6	83.3%
2nd FG%	15-27	55.6%
3PT%	4-9	44.4%
FT%	22-23	95.7%
GM FG%	24-53	45.3%
3PT%	7-16	43.8%
FT%	27-29	93.1%

								COMMI	ai roui
	VaT	MIA	Points from	VaT	MIA				
Biggest lead	10 (1st 0:37)	9 (2 <sup>nd</sup> 0:49)	Turnovers	13	14	Period	1st	2nd	TOT
Best Scoring Run				32	26				
Lead Changes	8	3	Second Chance	10	16	VaT	35	39	74
Times Tied			Fast Breaks	3	9	MIA	26	56	82
Time with Lead	21:09	16:17	Bench	18	14	IVIIA	20	36	02

### **GAME 23: NOTRE DAME**

20:54

Lead Changes Times Tied
Time with Lead 13:34



Official Basketball Box Score - Final Virginia Tech at Notre Dame ell Pavilion at the Joyce Cente 2023-24 Men's Basketball

/irgii	nia Tech - 66		nei	cord: 13		_	-			-						ъ.			01	D - D	
				FG	3P	FT			nds	-	-	TP	AS	то	ST		cks	+/-		ng By Pe	
NO.	Name		Min	M-A	M-A	M-A	OR	DR	TOT	PF	FD	:	?		٥.	BS	BA	•,	1st FG%	15-26	57.7%
31	Robbie Beran	T	32:21	3-6	1-2	1-2	1	12	13	4	3	8	1	1	0	0	0	7	3PT%	6-11	54.5%
15	Lynn Kidd	С	15:32	1-3	0-0	0-0	1	0	-1	3	1	2	0	0	0	0	0	-6	FT%	3-5	60%
0	Hunter Cattoor	G	35:07	7-16	4-11	0-0	0	2	2	1	2	18	2	1	1	0	0	-7	2 <sup>nd</sup> FG%	10-31	32.3%
2	MJ Collins	G	35:34	1-6	0-4	0-0	1	2	3	2	1	2	5	1	0	0	0	-13	3PT%	2-13	15.4%
3	Sean Pedulla	G	33:47	4-12	1-2	4-5	0	2	2	2	4	13	3	6	2	0	0	-3	FT%	5-6	83.3%
34	Mylyjael Poteat		18:32	6-8	0-0	2-3	3	2	5	2	2	14	1	2	0	0	0	-8	GM FG%	25-57	43.9%
23	Tyler Nickel		20:46	3-5	2-4	1-1	0	1	1	2	1	9	1	0	0	0	0	-4	3PT%	8-24	33.3%
13	Jaydon Young		02:08	0-0	0-0	0-0	0	0	0	0	0	0	0	0	0	0	0	-1	FT%	8-11	72.7%
10	Brandon Rechsteiner		06:13	0-1	0-1	0-0	0	0	0	0	0	0	0	0	0	0	0	-5	Dead	Ball Rebo	unds: 2,
Tear	n				•		1	0	1			0		0							
Tota	ls			25-57	8-24	8-11	7	21	28	16	14	66	13	11	3	0	0	-8			
					•								т	echr	nical	Fou	ls::N	ONE			

														Te	echn	ical	Foul	s::N	ONE
lotre	Dame - 74			Re	cord: 8	3-16 (3-1	0)												
					FG	3P	FT	Re	bou	ınds	Fo	uls	тр	AS	то	от	Blo	cks	+/-
NO.	Name			Min	M-A	M-A	M-A	OR	DR	TOT	PF	FD	IP	AS	10	31	BS	BA	+/-
0	Carey Booth		F	24:26	3-5	0-2	2-2	0	2	2	0	1	8	1	0	0	0	0	14
13	Tae Davis		F	25:04	1-4	0-0	1-2	1	2	3	3	1	3	1	1	1	0	0	-6
14	Kebba Njie		F	25:19	4-7	0-0	3-3	3	3	6	3	5	11	1	2	0	0	0	9
3	Markus Burto	n	G	35:17	6-18	0-5	4-4	0	4	4	3	5	16	8	1	6	0	0	3
11	Braeden Shre	wsberry	G	32:33	4-7	4-6	0-0	0	5	5	0	0	12	0	1	1	0	0	2
1	Julian Roper I	I .		18:37	3-4	1-2	0-2	1	4	5	1	2	7	1	1	0	0	0	3
25	Matt Zona			10:11	2-3	1-2	0-0	2	0	2	2	0	5	0	0	0	0	0	7
20	J.R. Konieczn	ıy		11:15	2-5	0-2	0-0	0	1	-1	0	0	4	0	0	0	0	0	-1
2	Logan Imes			17:18	2-2	1-1	3-4	0	3	3	2	2	8	2	1	0	0	0	9
Tear	n			-	•		-	1	2	3			0		1				
Tota	ıls				27-5	7-20	13-17	8	26	34	14	16	74	14	8	8	0	0	8
														Te	echn	ical	Foul	ls::N	ONI
		VT	Т	ND		<b>n</b> · ·					_	_						_	
Biad	est lead	9 (1 <sup>st</sup> 1:58)	1	1 (2 <sup>nd</sup> 2	2:16)		s from		VT			Pe					corin		
			-	_	-,	Turno	vers		5	1	_	L		1st	2no	d	TOT	_	
	Scoring Run	11(1**1:58)		4(2" 1	7:33)	Paint			32			Ιv	т	39	27	.	66		
Lead	Changes		5			Secor	nd Chai	nce	10	1 7	r	1 -	- 1				50	- 1	

4	1-2	0-2	1	4	5	1	2	7	1	1	0	0	0	3	GM F
3	1-2	0-0	2	0	2	2	0	5	0	0	0	0	0	7	31
5	0-2	0-0	0	1	1	0	0	4	0	0	0	0	0	-1	F
2	1-1	3-4	0	3	3	2	2	8	2	1	0	0	0	9	
			1	2	3			0		1					
55	7-20	13-17	8	26	34	14	16	74	14	8	8	0	0	8	
									Te	echn	ical	Foul	s::N	ONE	
1															
1	Points	from		VT	N		Pe	riod	by F	erio	d Sc	orin	g		
	Points Turno			<b>VT</b>	N 1:		Pe		by F 1st	erio 2nd		orin			
						2			1st	2no	i	TOT			
	Turno Paint		nce	5	1:	2	Per				i				
	Turno Paint Secor	vers	nce	5 32	3:	2	v	т	1 <b>st</b> 39	2nd	t	TOT 66			
	Turno Paint Secor	vers nd Char Breaks	nce	5 32 10	1: 3: 7	2		т	1st	2no	t	TOT			

Shoo	ting By Pe	eriod
st FG%	14-31	45.2%
3PT%	3-12	25.0%
FT%	4-4	100%
nd FG%	13-24	54.2%
3PT%	4-8	50.0%
FT%	9-13	69.2%
GM FG%	27-55	49.1%
3PT%	7-20	35.0%
FT%	13-17	76.5%

### **GAME 24: FLORIDA STATE**



HUNTER CATTOOR
GR. • G • 6-3 • 200
ORLANDO, FLA.
BISHOP MOORE



MJ COLLINS
SO. • G • 6-4 • 195
CLOVER, S.C.
COMBINE ACADEMY



SEAN PEDULLA
JR. • G • 6-1 • 195
EDMOND, OKLA.
EDMOND MEMORIAL



MEKHI LONG GR. • F • 6-7 • 200 BRYANS ROAD, MD. OLD DOMINION



PATRICK WESSLER
R-FR. • C • 7-0 • 255
MATTHEWS, N.C.
COMBINE ACADEMY



BRANDON RECHSTEINER
FR. • G • 6-1 • 185
ACWORTH, GA.
ETOWAH



JOHN CAMDEN R-SO. • F • 6-8 • 220 DOWNINGTOWN, PA. BREWSTER ACADEMY



JAYDON YOUNG FR. • G • 6-4 • 205 GOLDSBORO, N.C. GREENSBORO DAY SCHOOL



LYNN KIDD SR. • C • 6-10 • 235 GAINESVILLE, FLA. CLEMSON



TYLER NICKEL SO. • G/F • 6-7 • 220 HARRISONBURG, VA. NORTH CAROLINA



ROBBIE BERAN GR. • F • 6-9 • 215 RICHMOND, VA. NORTHWESTERN



MICHAEL WARD SO. • G • 6-2 • 175 BETHESDA, MD. WALT WHITMAN



MYLYJAEL POTEAT SR. • F • 6-9 • 265 REIDSVILLE, N.C. RICE



CONNER VENABLE FR. • G • 6-3 • 190 WASHINGTON, D.C. THE HEIGHTS SCHOOL



MIKE YOUNG
HEAD COACH
5TH SEASON



J.D. BYERS
ASSISTANT COACH
1ST SEASON



KEVIN GILTNER
ASSISTANT COACH
5TH SEASON



CHRISTIAN WEBSTER
ASSISTANT COACH
8TH SEASON