

# VIRGINIA TECH

2023-24 MEN'S BASKETBALL

13 NCAA APPEARANCES / 14 NIT APPEARANCES (2 CHAMPIONSHIPS) / 19 ALL-ACC SELECTIONS / 10 ALL-AMERICANS / 20 NBA DRAFT PICKS

**PITT PANTHERS** 

GAME 2

#### THE MATCHUP

#### **VIRGINIA TECH HOKIES**

15-11. 7-8 ACC

17-9, 8-7 ACC

Head Coach: Mike Young (Emory & Henry, 1986) Record at Virginia Tech: 88-62 (5th Season) Career Record: 387-306 (22nd Season) vs. Pitt: 4-3 (4-1 at VT) Head Coach: Jeff Capel (Duke, 1997) Record at Pitt: 92-90 (6th Season) Career Record: 267-200 (15th Season) vs. Virginia Tech: 1-4

GAME 27 | VIRGINIA TECH at PITT - FEB. 24, 2024 | 5:30PM | CW | PITTSBURGH, PA. | PETERSEN EVENTS CENTER (12,508)



#### **BROADCAST INFORMATION**

AT

TV | CW Evan Lepler, PxP Mike Gminski, Analyst RADIO | VT Sports Network Zach Mackey, PxP Mike Burnop, Analyst



**VIDEO STREAM** 

CW app

stats.hokiesports.com

**LIVE STATS** 

@Pitt\_MBB

#### @HokiesMBB

#### **PROJECTED STARTERS**

Virginia Tech			Ht.	Wt.	Yr.	Hometown	PPG	RPG	Other
G	3	Sean Pedulla	6-1	195	Jr.	Edmond, Okla.	15.2	4.1	5th in ACC with 4.3 apg
G	0	Hunter Cattoor	6-3	200	Gr.	Orlando, Fla.	14.0	2.8	317 career 3FG (VT record)
G	2	MJ Collins	6-4	195	So.	Clover, S.C.	6.3	2.6	61 assists (2nd-most on team)
F	31	Robbie Beran	6-9	215	Gr.	Richmond, Va.	6.1	3.8	83.9 FT% (26-31)
F	15	Lynn Kidd	6-10	235	Sr.	Gainesville, Fla.	13.0	6.6	5 dbl-dbls on the season











#### **KEY STORYLINES**

#### **THE SERIES**

- Virginia Tech has a 12-8 edge in the all-time series against Pitt.
- The Hokies have won eight of the last nine matchups, including a season sweep in 2021-22 and a 79-72 win in Blacksburg last season. Grant Basile led five Hokies in double-figure scoring last year against Pitt with 22 points. Mylyjael Poteat added 15 points on 4 for 5 shooting from the field and 7 for 9 from the line.
- The first game of the series was played on Dec. 4, 1964 in Pittsburgh - a 74-69 win for the Panthers.
- Tech is 4-5 against Pitt on the road and won its last game at The Pete, 76-71, on

Feb. 5, 2022.

 The last seven matchups between Tech and Pitt have come in February.

#### **COMMONWEALTH CRUSH**

- After dropping a 65-57 decision at UVA on Jan. 17, the second edition of the Smithfield Commonwealth Clash wasn't nearly as close.
- The Hokies mounted a 20-0 run in the first half on their way to a 75-41 rout of rival Virginia.
- It was the second-largest margin of victory by VT in series history.
- It was the fewest UVA points in the series since 1942 and the fourth straight

home win by Tech vs. UVA.

#### **EFFECTIVE HUNT**

- Hunter Cattoor is one of the more underrated players in the ACC, perhaps because he does all the little things very well (screening, cutting, etc.).
- In ACC games alone, Cattoor leads the league in offensive rating (134.5) and is third in effective field-goal percentage (66.7%) per KenPom. He led the ACC in eFG% last season at 63.4% in league play.
- In ACC games alone, Cattoor is shooting 47.4% from three (36-76), which ranks first ahead of Virginia's Isaac McKneely's 47.1% (40-85).

## **2023-24 SCHEDULE**

RECORD	15-11
ACC	7-8
NON-CONFERENCE	8-3
HOME	12-2
AWAY	1-7
NEUTRAL	5-5

	OTH ENERGY		
HOME			12-2
AWAY			1-7
NEUTR	RAL		5-5
Date	Opponent	TV	Time/Result
11/6	Coppin State	ACCNX	W, 100-55
11/10	South Carolina <sup>1</sup>	ACCN	L, 77-79
11/15	Campbell	ACCNX	W, 60-44
11/19	Wofford	ACCNX	W, 98-76
11/23	Boise State <sup>2</sup>	ESPNU	W, 82-75
11/24	Iowa State <sup>2</sup>	ESPN2	W, 71-62
11/26	#19 Florida Atlantic <sup>2</sup>	ESPN	L, 50-84
11/29	at Auburn <sup>3</sup>	ESPN2	L, 57-74
12/3	Louisville *	ACCN	W, 75-68
12/9	Valparaiso	CW	W, 71-50
12/16	Vermont	ACCN	W. 73-51
12/21	American	ACCNX	W, 77-55
12/30	at Wake Forest *	ESPN2	L, 63-86
1/6	at Florida State *	ACCN	L, 74-77
1/10	#21 Clemson *	ESPN2	W, 87-72
1/13	Miami *	ACCN	L, 71-75
1/17	at Virginia *	ESPNU	L, 57-65
1/20	at NC State *	CW	W, 84-78
1/23	Boston College *	ACCN	W, 76-71
1/27	Georgia Tech *	ACCN	W, 91-67
1/29	#7 Duke *	ESPN	L, 67-77
2/3	at Miami *	ESPN	L, 74-82
2/10	at Notre Dame *	CW	L, 66-74
2/13	Florida State *	ESPNU	W, 83-75
2/17	at #7 North Carolina *	ACCN	L, 81-96
2/19	Virginia *	ESPN	W, 75-41
2/24	at Pitt *	CW	5:30 PM
2/27	at Syracuse *	ESPNU	7 PM
3/2	Wake Forest *	CW	5:30 PM
3/5	at Louisville *	- UW	7 PM
3/9	Notre Dame *	ESPNU	2:30 PM
טוט	NOTIG DAILIG	EOLINA	Z:JU PIVI

#### All Times Eastern

- \* ACC Game
- 1 Hall of Fame Series Charlotte (Charlotte, N.C.)
- 2 ESPN Events Invitational (Orlando, Fla.)
- 3 ACC/SEC Challenge (Auburn, Ala.)

3/12-16 ACC Tournament <sup>4</sup>

4 - New York Life ACC Tournament (Washington, D.C.)

ESPN



## **CONTACT INFO**

Brian Cox | Phone: (540) 250-0624 Email: bcox90@vt.edu Associate AD, Creative Communications

Will Copeland | Phone: (757) 814-0930 Email: cwill99@vt.edu Associate Director. Creative Communications

### **QUICK FACTS**

#### THE BASICS

University Name: Virginia Tech Location: Blacksburg, Va. Founded : 1872 Enrollment: 37,000 President: Dr. Tim Sands Director of Athletics: Whit Babcock Nickname: Hokies Mascot: HokieBird

Colors: Chicago Maroon and Burnt Orange Affiliation: NCAA Division I Conference: Atlantic Coast (18th Season)

#### **FACILITY FACTS**

CASSELL COLISEUM Capacity: 8,925 Record in Arena: 660-214 (.755) First Game: VT vs. Alabama (Jan. 3, 1962) Largest Crowd: 11,500 (vs. Purdue; Dec. 3, 1966)

#### **TEAM INFORMATION**

2022-23 Record: 19-15
Home/Away/Neutral: 13-4/2-10/4-1
Conference Record: 8-12
Home/Away: 6-4/2-8
Conference Finish: 11th
Conference Tournament: Second Round
Starters Returning/Lost: 2/3
Letterwinners Returning/Lost: 5/3
Newcomers: 7

Total seasons: 116 First season: 1908-09 All-Time Record: 1,552-1,283 All-Time ACC Record: 153-189 All-Time ACC Tournament Record: 15-18 ACCA Tournament Appearances (Titles): 1 (1 - 2022) NCAA Tournament Appearances (Last): 13 (2022) All-Time NCAA Record: 8-13



## **MEDIA INFORMATION**

#### CREDENTIALS

Outlets interested in obtaining credentials to cover Virginia Tech basketball home games must apply for credentials via: media.hokiesports.com/credentials.

You may also email: bcox90@vt.edu.

All credentials for Virginia Tech home games this season will be issued on a single-game basis, and media seating is extremely limited.

#### **INTERVIEW POLICY**

During ACC play, Mike Young conducts weekly media press conferences, via Zoom. To request the Zoom link for a particular week, please email Brian Cox (bcox90@vt.edu).

Gamedays: Coach Mike Young and select players will be available to the media following a 10-minute cooling off period after the game. For home games, interviews of Coach Young and players will be conducted in-person in the Cassell Coliseum media center.

Non-Gamedays: All coach and player interview requests need to be arranged through the Virginia Tech Creative Communications Office - contact Brian Cox (c: 540-250-0624; e: bcox90@vt.edu). Players and coaches should not be contacted directly under any circumstances.



#### **2023-24 VIRGINIA TECH NUMERICAL ROSTER**

No.	Name	CI.	Pos.	Ht.	Wt.	Hometown	Previous School
0	Hunter Cattoor	Gr.	G	6-3	200	Orlando, Fla.	Bishop Moore
2	MJ Collins	So.	G	6-4	195	Clover, S.C.	Combine Academy
3	Sean Pedulla	Jr.	G	6-1	195	Edmond, Okla.	Edmond Memorial
4	Mekhi Long	Gr.	F	6-7	200	Bryans Road, Md.	Old Dominion
5	Patrick Wessler	r-Fr.	С	7-0	255	Matthews, N.C.	Combine Academy
10	Brandon Rechsteiner	Fr.	G	6-1	185	Acworth, Ga.	Etowah
11	John Camden	r-So.	F	6-8	220	Downingtown, Pa.	Memphis
13	Jaydon Young	Fr.	G	6-4	205	Goldsboro, N.C.	Greensboro Day School
15	Lynn Kidd	Sr.	С	6-10	235	Gainesville, Fla.	Clemson
23	Tyler Nickel	So.	G/F	6-7	220	Harrisonburg, Va.	North Carolina
31	Robbie Beran	Gr.	F	6-9	215	Richmond, Va.	Northwestern
33	Michael Ward	So.	G	6-2	175	Bethesda, Md.	Walt Whitman
34	Mylyjael Poteat	Sr.	F	6-9	265	Reidsville, N.C.	Rice
55	Conner Venable	Fr.	G	6-3	190	Washington, D.C.	The Heights School

#### COACHING & SUPPORT STAFF

**Head Coach:** Mike Young (Emory & Henry, 1986) **Record at VT:** 88-62 (5th Year)

Overall Record: 387-306 (22nd Year)
Assistant Coach: J.D. Byers (1st Year)
Assistant Coach: Kevin Giltner (5th Year)
Assistant Coach: Christian Webster (8th Year)
Chief of Staff: Stephanie Ballein (5th Year)

Special Assistant for Recruiting: Matt Olinger (5th Year)
Director of Player Personnel: Ryan Nadeau (6th Year)
Special Assistant to the Head Coach: Ace Custis (5th Year)
Strength & Conditioning: David Jackson (16th Year)

Athletic Trainer: Hisham Ziyout (5th Year)

#### PRONUNCIATION GUIDE

<b>Hunter Cattoor</b>	cuh-TOUR
Sean Pedulla	puh-DOOL-uh
Patrick Wessler	WES-lerr
Brandon Rechsteiner	WRECK-stein-er
Robbie Beran	BARE-in
Mylyjael Poteat	Muh-LIE-juhl POH-teet

ROSTER BY CLASS				
Freshmen (4)	Sophomores (4)	Juniors (1)	Seniors (5)	
Brandon Rechsteiner	John Camden*	Sean Pedulla	Robbie Beran^	
Jaydon Young	MJ Collins		Hunter Cattoor^	
Conner Venable	Tyler Nickel		Lynn Kidd	
Patrick Wessler*	Michael Ward		Mekhi Long^	
			Mylyjael Poteat	

\* = Redshirt

^ = Graduate Student

#### SOCIAL



#### **BY THE NUMBERS**

34

Virginia Tech's 34-point win over Virginia was the second-largest margin of victory for the Hokies in series history, trailing only a 35-point win (105-70) on Feb. 18, 1961 in Blacksburg.



The **Hokies** had a **20-0** surge during the first half spanning 8:57 of game time. It was the **longest scoring streak** by VT since **2009**.



Hunter Cattoor now has 317 career threes made. Against Duke, he became the 13th ACC player to eclipse the mark, and only the second active player, joining Clemson's Joe Girard III.

#### **NOTEWORTHY**

#### **LOG JAM IN THE MIDDLE**

- Only two games separate 10th-place Virginia Tech (7-8) and fourth-place Wake Forest (9-6) in the ACC standings with two weeks left in the regular season.
- Three of the Hokies' final five opponents are teams ahead of them in the ACC standings: Pitt, Syracuse and Wake Forest.

Standing	Team	Record
4	Wake Forest	9-6
5	Clemson	8-7
	Pitt	8-7
	NC State	8-7
	Florida State	8-7
9	Syracuse	8-8
10	Virginia Tech	7-8

#### **DEVOTED TO DEVELOPMENT**

- The Virginia Tech coaching staff takes great pride in player development and the numbers back that up.
- For the second straight season, the Hokies have at least one player in the top two of the ACC in point per game improvement from the prior season.
- Sean Pedulla ranked second in the ACC in 2022-23 in points per game improvement (+9.6). This season, Lynn Kidd and Tyler Nickel rank first and second, respectively, in that category.

Player	22-23	23-24	Change
Lynn Kidd (VT)	5.0	13.0	+8.0
Tyler Nickel (VT)	2.1	9.4	+7.3
Ryan Dunn (UVA)	2.6	8.6	+6.0
Isaac McKneely (UVA)	6.7	12.4	+5.7

#### **RESUME BUILDING**

 Tech, ranked No. 52 in the NET, has plenty of work to do to improve its NCAA tournament chances (resume below).

Quad	Record
1	3-6
2	2-3
3	4-2
4	6-0

#### **ALL GAS. NO BRAKES FOR PEDULLA**

- Sean Pedulla ranks eighth among ACC players in conference-only scoring.
- He averages 16.2 points per game in ACC play.

Player	School	PPG
RJ Davis	North Carolina	21.5
DJ Horne	NC State	20.1

Hunter Sallis	Wake Forest	18.6
PJ Hall	Clemson	18.3
Blake Hinson	Pitt	18.2
Norchad Omier	Miami	17.1
Jamir Watkins	Florida State	16.3
Sean Pedulla	Virginia Tech	16.2

- Mike Young joked that Pedulla is "all gas, there's not a brake on that boy."
- Sean Pedulla dialed up back-to-back 30-balls three weeks ago vs. then-No. 21 Clemson and Miami, earning him ACC player of the week honors.
- He joined former teammate Grant Basile as the only two Tech men's basketball players since 2004 to have back-to-back games of at least 30 points.
- Pedulla's 13 made field goals against the Hurricanes tied Basile for the Virginia Tech single-game record for a player in an ACC game.

#### PERFECT FROM THE LINE

- The Hokies went 16 for 16 from the freethrow line against Boston College. It was the first time since Nov. 13, 2022 Tech did not miss a free throw with double-digit attempts.
- The last time Tech hit at least 16 free throws without a miss was March 4, 2009 against No. 1 North Carolina in the ACC tournament in Atlanta, Ga. (17-17).
- VT ranks second in the ACC and fourth nationally in free-throw percentage at 79.8, trailing only Villanova (82.2), Princeton (81.0) and Wake Forest (80.5).

#### **DIALING IT UP FROM DEEP**

- Tech hit 11 3-pointers vs. Florida State on Feb. 13, marking the 12th time this season it has reached double-digit threes.
- The Hokies are 8-4 this season when knocking down at least 10 triples in a game.
- Under Mike Young, Tech is 43-12 when hitting double-digit threes in a game. Five of those losses came in Young's first season at VT.

#### **WE DON'T TURN THE BALL OVER HERE**

- If one attends a VT men's basketball practice, you are almost guaranteed to hear head coach Mike Young say at some point: "We don't turn the ball over here."
- Over the last six seasons, only one Mike Young team has ranked outside the top 65

in the nation for turnovers per game – this one.

Season	<b>Turnovers Per Game</b>	Rank
2023-24	11.4	124
2022-23	9.9	12
2021-22	10.9	37
2020-21	11.6	63
2019-20	9.9	4
2018-19	10.9	30

#### **NEW KIDD ON THE BLOCK**

 Lynn Kidd is one of the breakout stories in the ACC. From a player who only saw action in seven games his freshman season at Clemson\*, to averaging 13.0 points and 6.6 rebounds per game as a senior at Virginia Tech, Mike Young and his staff have developed a force to be reckoned with down low.

Season	PPG	RPG	MPG	FG%
2020-21*	1.1	1.0	4.7	.333
2021-22	0.7	1.1	2.5	.375
2022-23	5.0	3.4	12.7	.664
2023-24	13.0	6.6	23.2	.652

 Entering this weekend, here's where Kidd ranks among ACC players in a few statistical categories.

Stat	#	Rank
Rebounding	6.6	13th
FG%	.652	1st
FT%	.877	4th
Double-Doubles	5	9th

#### **HISTORY MADE IN HIS HOMETOWN**

 Hunter Cattoor surpassed A.D. Vassallo for the most 3-pointers made in a career in program history against Boise State on Nov. 23. The record came in Cattoor's hometown of Orlando and was achieved in nine fewer games than Vassallo.

Seasons	Name	GP	3FG
2019-pr.	<b>Hunter Cattoor</b>	144	317
2005-09	A.D. Vassallo	133	267
2007-11	Malcolm Delaney	136	264
1986-89	Wally Lancaster	82	257
2014-18	Justin Bibbs	128	254

#### **HUNT IN HIS BAG OFF THE COURT. TOO**

- This past June, Hunter Cattoor and longtime girlfriend Chloe Brooks got engaged.
- His IG caption read: "Added another ring to our collection." Cattoor won the 2022 ACC title, while Brooks, a guard for VT women's basketball, won the 2023 ACC championship en route to the program's first-ever Final

Four.

 Chloe Brooks is the second of Tech women's basketball head coach Kenny Brooks' three daughters.

#### **YOUNG MOVING UP THE RANKS**

• Mike Young is in his fifth season in Blacksburg and is tied for seventh in all-time wins at VT.

Name	Seasons	Record
Charles Moir	11 (1976-87)	213-119 (.642)
Seth Greenberg	9 (2003-12)	170-123 (.580)
Chuck Noe	7 (1955-62)	109-51 (.681)
Howie Shannon	7 (1964-71)	104-68 (.605)
Bill Foster	6 (1991-97)	101-78 (.564)
Buzz Williams	5 (2014-19)	100-69 (.592)
Mike Young	5 (2019-pr.)	88-62 (.587)
Don DeVoe	5 (1971-76)	88-45 (.662)

#### **NON-CON NO JOKE**

 According to the KenPom rankings, Tech played the second-toughest nonconference schedule since the service began keeping the metric.

Season	Nonconference Schedule Ranking
2006-07	135
2023-24	141
2007-08	150
2011-12	152
2010-11	158
2021-22	174

#### **GRANDPA HUNT**

- Hunter Cattoor played in his 137th career game last Tuesday vs. Boston College, setting a new program record. He passed Malcolm Delaney at 136 games played.
- "It's pretty cool, especially the whole kind of journey that I've had," Cattoor said. "And I wasn't
  supposed to be here. Early in my senior year, I thought I was going to be playing in the SoCon
  (originally committed to Wofford), so to have the most games at an ACC school is pretty cool
  and I feel super blessed."

#### **SEVEN STRAIGHT TRIPS TO THE POSTSEASON**

 With the Hokies' selection into the 2023 NIT, they have now been selected for a postseason tournament in seven consecutive seasons.

Year	Postseason Tournament	Head Coach
2023	NIT	Mike Young
2022	NCAA	Mike Young
2021	NCAA	Mike Young
2019	NCAA	Buzz Williams
2018	NCAA	Buzz Williams
2017	NCAA	Buzz Williams
2016	NIT	Buzz Williams

A pretty remarkable turnaround for a program that prior to 2017 had only gone to the NCAA
Tournament once (2007) in 20 years. Tech has been to the Big Dance a total of 13 times in
program history and 14 times to the NIT.

#### **SHENANDOAH VALLEY STAND UP!**

- Tyler Nickel hails from Harrisonburg, Va., in the Shenandoah Valley, the home region of two other Commonwealth basketball greats in Dell Curry and Ralph Sampson. Curry went on to play at Virginia Tech, finishing as the program's No. 2 all-time leading scorer with 2,385 career points and was drafted by the Utah Jazz in 1986. Sampson was a three-time national player of the year at Virginia, before being drafted as the No. 1 overall pick in the 1983 NBA Draft.
- However, it is Nickel who is the Virginia High School League's all-time leading scorer with 2,909 career points, passing the likes of Mac McClung, J.J. Redick, Moses Malone, Alonzo Mourning, Grant Hill and Allen Iverson on the way to the top.



#### **ACC ACTIVE CAREER 3FG LEADERS**

	NAME (SCHOOL)	3FG	GP
1.	Joe Girard III (Clemson)	375	151
2.	Darin Green, Jr. (Florida State)	358	139
3.	DJ Horne (NC State)	334	146
4.	Hunter Cattoor (Virginia Tech)	317	144
5.	Nijel Pack (Miami)	288	111
6.	Blake Hinson (Pitt)	280	122
7.	Cormac Ryan (North Carolina)	257	141
8.	RJ Davis (North Carolina)	243	127
9.	Damari Monsanto (Wake Forest)	189	78
10.	Casey Morsell (NC State)	165	143

#### **ACC ACTIVE CAREER 3FG% LEADERS**

	NAME (SCHOOL)	3FG-3FGA	3FG%
1.	Alex Hemenway (Clemson)	124-289	42.9
2.	Isaac McKneely (Virginia)	114-267	42.7
3.	<b>Hunter Cattoor (Virginia Tech)</b>	317-754	42.0
4.	Nijel Pack (Miami)	288-708	40.7
5.	DJ Horne (NC State)	334-850	39.3
	Jaeden Zackery (Boston College)	103-262	39.3
7.	Jake Heidbreder (Clemson)	119-304	39.1
8.	Damari Monsanto (Wake Forest)	189-493	38.3
9.	Wooga Poplar (Miami)	103-270	38.2
10.	Darin Green (Florida State)	358-940	38.1

#### **VT CAREER GAMES PLAYED**

	NAME (YEARS)	GP
1.	Hunter Cattoor (2019-pr.)	144
2.	Malcolm Delaney (2007-11)	136
3.	Dorenzo Hudson (2007-12)	135
4.	Ahmed Hill (2014-19)	134
	Jeff Allen (2007-11)	134
6.	Terrell Bell (2007-11)	133
	A.D. Vassallo (2005-09)	133
8.	Devin Wilson (2013-18)	129
	Erick Green (2009-13)	129
10.	Justin Bibbs (2014-18)	128
	Bobby Beecher (1982-86)	128

#### **VT CAREER 3FG%**

	NAME (YEARS)	3FG-3FGA	3FG%
1.	Ty Outlaw (2015-19)	136-291	46.7
2.	Justin Bibbs (2014-18)	254-599	42.4
3.	Hunter Cattoor (2019-pr.)	317-754	42.0
4.	Eddie Lucas (1997-99)	121-294	41.2
5.	Jalen Cone (2019-21)	101-246	41.1

#### **TEAM COMPARISON**

74.6 Points Per Game 75. 69.6 Opponents Points Per Game 67 +5.0 Scoring Margin +7 32.5 Rebounds Per Game 37 +0.9 Rebounding Margin +4
+5.0 Scoring Margin +7 32.5 Rebounds Per Game 37 +0.9 Rebounding Margin +4
32.5 Rebounds Per Game 37 +0.9 Rebounding Margin +4
+0.9 Rebounding Margin +4
.462 FG Percentage .42
.444 FG Percentage Defense .42
.361 3FG Percentage .34
.335 3FG Percentage Defense .30
8.5 3FG Made Per Game 9
.798 FT Percentage .70
15.2 Assists Per Game 13
11.4 Turnovers Per Game 9

#### **DANCIN' IN BACK-TO-BACK SEASONS**

- In previous seasons in Virginia Tech history, the fastest head coach to make the NCAA Tournament was in Year Three. Those Hokies were Howie Shannon. Charlie Moir and Buzz Williams.
- Therefore, with Mike Young doing so in Year Two, he became the fastest Tech coach to make The Dance.
- The Hokies have also never had a head coach lead them to the NCAA Tournament in two of their first three seasons.
- Mike Young becomes just the third head coach in program history to register multiple trips to the NCAA Tournament, joining Charlie Moir and Buzz Williams.
- Here's a rundown of the head coaches who have guided Tech to the NCAA Tournament. # of App.

NCAAT Years

Charlie Moir	1979, 1980, 1985,	4
	1986	
Buzz Williams	2017, 2018, 2019	3
Mike Young	2021, 2022	2
Don DeVoe	1976	1
Bill Foster	1996	1
Seth Greenberg	2007	1
Howie Shannon	1967	1

#### ONE BIG FAMILY

**Head Coach** 

- The camaraderie between the VT men's and women's basketball teams as described by **Hunter Cattoor:**
- "I'd say it's like a whole big family there. We play and practice in the same facility, so we see them every day, whether that's working out on our own time or during lift and practice. We see them all around. We're saying hey to them. I know Coach Brooks is doing a great job over there with that team. But I look at them as family. ... I think it's great for both programs to be together and support each other and want each other to do well."

#### **50 SPOT**

- Tech shot over 50% in a game five times during the 2020-21 season - going 5-0.
- Since Young got to Blacksburg, the Hokies are 41-5 in contests shooting 50% or greater - only losses: vs. BYU (11/27/19), vs.

- Miami (1/26/22), at College of Charleston (11/20/22), at Miami (1/31/23), vs. South Carolina (11/10/23).
- Since the 2010-11 season, Tech is 112-16 when shooting 50% or better.

#### **COACH HUNT**

- Mike Young had never let a player install a play before in his 38 years of coaching. He'd never had a player like Hunter Cattoor before, though.
- "He wants to be a coach," Young said on Oct. 3. "I had him install [a play] yesterday. I don't think I've ever done that in 38 years as a coach.
- "He commands a great deal of admiration and respect for what he's done here. [It] permeates throughout the program. I think he has embraced that and has done quite a good job thus far, and it'll be very important for this bunch."
- With defense being a point of emphasis for the entire Tech team heading into the season, Cattoor's tutelage will be crucial — and the teaching role is one he hopes to continue into the future. H/T Jack Brizendine

#### **FOCUSED ON TEAM SUCCESS**

- As Cattoor wraps up his career in Blacksburg this season, his focus will be on getting the team back to the top of the ACC — and he knows everyone's personal goals will come to fruition in the process.
- "At the end of the day, you want to go out on a high note. You want to compete for another ACC championship. You want to make it to the big dance and make a run,"
- "I think that's just the main thing to worry about — team success — and the individual success will come along." H/T Jack Brizendine

#### **BYERS BOUGHT IN ON DEFENSIVE END**

- J.D. Byers was hired as an assistant coach in April, bringing 13 years of experience at the Division I level with him to Blacksburg. He worked three stints with current Penn State head coach Mike Rhoades, most recently at VCU from 2017 to 2023.
- According to KenPom, VCU ranked 15th in adjusted defensive efficiency last season. Its three rankings the previous four seasons: seventh, 14th, 45th and seventh. Tech has only posted a top-40 defense five times since joining the ACC in 2004, the last time being 2019-20 under Buzz Williams (No. 20). H/T David Cunningham
- Though he wasn't necessarily the main reason why the Rams were so stingy on defense, Byers brought those lessons to Blacksburg. He watched Tech's games from last season through a unique lens since he wasn't involved, and the players said his feedback in specific areas has really helped.



Opponent	Off TOs	Paint	2nd Chance	FB	Bench
Coppin State	30	36	8	10	50
South Carolina	11	36	7	6	17
Campbell	12	30	11	6	9
Wofford	23	44	18	19	33
Boise State	27	32	5	19	55
Iowa State	7	16	10	5	15
Florida Atlantic	11	32	6	5	17
at Auburn	5	14	14	3	29
Louisville	17	36	10	5	31
Valparaiso	17	55	11	4	15
Vermont	17	24	8	7	24
American	15	48	6	4	28
at Wake Forest	7	30	0	5	25
at Florida State	8	55	11	2	14
Clemson	19	34	8	6	39
Miami	12	32	11	8	2
at Virginia	6	20	6	17	12
at NC State	22	32	5	14	20
Boston College	19	28	4	6	13
Georgia Tech	4	36	9	0	32
Duke	11	36	8	2	4
at Miami	13	32	10	3	18
at Notre Dame	5	32	10	8	23
Florida State	23	16	10	7	23
at North Carolina	20	36	9	2	31
Virginia	24	36	6	4	30
at Pitt					
at Syracuse					
Wake Forest					
at Louisville					
Notre Dame					
Total +/-	+70	-50	-65	+12	+73
Season Highs	30	48	18	19	50

## **FAST BREAK**

Tech has registered **two** wins over **top five** programs under head coach Mike Young - most recently an 81-73 win over No. 3 Villanova on Nov. 28, 2020.

#### **SCHOOL RECORDS**

#### **INDIVIDUAL**

INDIVIDUAL	
Games Played (Season)	36, by 5 players
Games Started (Season)	36, by 5 players
Games Played (Career)	144, Hunter Cattoor (2019-pr.)
Games Started (Career)	126, Dell Curry (1982-86);
	Bobby Beecher (1982-86)
Consecutive Starts	123, Ace Custis (1993-97)
Minutes Played (Game)	55, by 3 players
Minutes Played (Season)	1,300, Malcolm Delaney (2010-11), 34 games
Minutes Played (Highest Season Average)	38.6, Jay Purcell (1991-92), 28 games
Minutes Played (Career)	4,688, Malcolm Delaney (2007-11)
Minutes Played (Highest Career Average)	35.1, Dale Solomon, 1978-82
Points (Overall Game)	52, Allan Bristow vs. George Washington (2-21-73)
Points (ACC Game)	37, Malcolm Delaney vs. Clemson (1-29-09)
Points (ACC Tournament Game)	32, Jalen Hudson vs. Wake Forest (3-10-15)
Points (NCAA Tournament)	29, Glen Combs vs. Indiana (3-17-67)
Points (NIT)	33, A.D. Vasallo vs. Duquesne (3-18-09)
Points (Season)	801, Erick Green (2012-13), 32 games
Points (ACC Season)	469, Erick Green (2012-13), 18 games
Points (Season Average)	26.6, Bimbo Coles (1988-89), 27 games
Points (Season Average) Points (Double-Figure Games, Season)	34, Dell Curry (1983-84), 35 games
	2,484, Bimbo Coles (1986-90)
Points (Career)	
Points (Career Average)	23.1, Allan Bristow (1970-73)
Points (Double-Figure Games, Career)	115, Dell Curry (1982-86)
Field Goals Made (Game)	22, Allan Bristow vs. George Washington (2-21-73)
3-Pointers Made (Game)	9, Hunter Cattoor at Florida State (1-29-22); Justin Robinson vs. Syracuse (1-26-19)
Field Goals Made (Season)	305, Dell Curry (1985-86), 30 games
3-Pointers Made (Season)	106, Wally Lancaster (1987-88), 29 games
Field Goals Made (Career)	1,021, Dell Curry (1982-86)
3-Pointers Made (Career)	317, Hunter Cattoor (2019-pr.)
Free Throws Made (Game)	20, by 3 players
Free Throws Made (Season)	230, Malcolm Delaney (2009-10), 33 games
Free Throws Made (Career)	721, Malcolm Delaney (2007-11)
Rebounds (Game)	36, Chris Smith vs. Washington & Lee (1-9-59)
Rebounds (Season)	495, Chris Smith (1959-60), 26 games
Rebounds (Career)	1,508, Chris Smith (1957-61)
Assists (Game)	12, by 3 players
Assists (Season)	192, Dave Sensibaugh (1975-76), 28 games
Assists (Career)	547, Bimbo Coles (1986-90)
Steals (Game)	8, by 3 players
Steals (Season)	94, Jamon Gordon (2006-07), 34 games
Steals (Career)	295, Dell Curry (1982-86)
Blocks (Game)	9, Roy Brow vs. James Madison (12-6-86); vs
blocks (Gaille)	Baptist College (12-12-87)
Placks (Sassan)	100, Roy Brow (1987-88), 28 games
Blocks (Season) Blocks (Career)	251, Roy Brow (1984-88)
	251, ROY BIOW (1964-66)
TEAM	,
Points (Game)	141, vs. Southern Miss (2-6-88)
Points (Season)	2,646, 1987-88, 29 games
Field Goals Made (Game)	52, vs. VMI (2-20-59)
Field Goals Made (Season)	1,058, 1983-84, 35 games
FG Percentage (Game)	.722 (39-54), vs. Syracuse (1-28-76)
FG Percentage (Season)	.517 (1,030-1,993), 1981-82
3-Pointers Made (Game)	21, vs. Delaware State (11-20-19)
3-Pointers Made (Season)	327, 2018-19, 35 games
3FG Percentage (Game)	.720 (18-25), at Florida State (1-29-22)
3FG Percentage (Season)	.403 (290-720), 2016-17
Rebounds (Game)	83, vs. VMI (2-19-61)
Assists (Game)	36, vs. The Citadel (11-12-17)
Steals (Game)	21, at Clemson (2-8-06)
Blocks (Game)	· · · · · · · · · · · · · · · · · · ·
Diocks (Gaille)	15 (2x), last vs. VMI (12-9-09)

#### 2023-24 HONORS WATCH



#### Sean Pedulla

The Almanac Top 100

• Ranked No. 96

ACC Player of the Week

• Jan. 15, 2024

#### **Hunter Cattoor**

ESPN Events Invitational

• All-Tournament team

#### Lynn Kidd

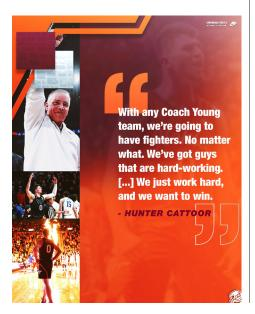
ACC Co-Player of the Week

• Dec. 26, 2023



#### **BLUE COLLAR MENTALITY**

 Fifth-year guard Hunter Cattoor talks about the work ethic and mentality a Coach Young team possesses.



#### **EMBRACING ALL ASPECTS OF LIFE**

- Robbie Beran has a deep connection with animals. He's pursuing a master's degree in applied animal behavior and welfare at Virginia Tech. Under his roof, Beran has his two dogs – Smokey (chihuahua) and Stella (a Labrador retriever/mutt mix) – then his girlfriend's dog, Ivy (golden retriever).
- The COVID-19 pandemic allowed Beran to embrace his connection with them and the emotional support they have to offer.
- Beran is also thrilled to be playing his final season of college basketball in the Commonwealth. The Richmond, Va., native is reunited with his sister, Annemarie, who attends the Edward Via College of Osteopathic Medicine (VCOM) in Blacksburg.

#### **LEADING AT THE BREAK**

Updated: Feb. 19

- Over the last four seasons, Tech is 64-14 when leading at halftime.
- The Hokies are 76-19 in the Mike Young era when up at half.





#### **NATIONAL POLLS**

#### **ASSOCIATED PRESS POLL**

ed: Feb. 19		
School	Record	Points
UConn (62)	24-2	1550
Houston	22-3	1473
Purdue	23-3	1414
Arizona	20-5	1373
Tennessee	19-6	1230
Iowa State	20-5	1160
Marquette	19-6	1144
Duke	20-5	1116
Kansas	20-6	1065
North Carolina	20-6	1044
Baylor	19-6	959
Illinois	19-6	853
Alabama	18-7	803
Auburn	20-6	690
Creighton	19-7	612
Dayton	21-4	584
Kentucky	18-7	540
Saint Mary's	21-6	486
San Diego State	20-6	374
South Carolina	21-5	346
Washington State	20-6	215
Colorado State	20-6	171
Texas Tech	18-7	135
Florida	18-7	124
BYU	18-7	123
	School UConn (62) Houston Purdue Arizona Tennessee lowa State Marquette Duke Kansas North Carolina Baylor Illinois Alabama Auburn Creighton Dayton Kentucky Saint Mary's San Diego State South Carolina Washington State Colorado State Texas Tech Florida	School         Record           UConn (62)         24-2           Houston         22-3           Purdue         23-3           Arizona         20-5           Tennessee         19-6           Iowa State         20-5           Marquette         19-6           Duke         20-5           Kansas         20-6           North Carolina         20-6           Baylor         19-6           Illinois         19-6           Illinois         19-7           Alabama         18-7           Auburn         20-6           Creighton         19-7           Dayton         21-4           Kentucky         18-7           Saint Mary's         21-6           San Diego State         20-6           South Carolina         21-5           Washington State         20-6           Colorado State         20-6           Texas Tech         18-7           Florida         18-7

Receiving Votes: Virginia 103, Gonzaga 99, Wisconsin 88, Michigan State 64, TCU 54, South Florida 45, Florida Atlantic 27, New Mexico 27, Utah State 22, Grand Canyon 16, Nevada 11, Pittsburgh 4, Clemson 3, McNeese 1, Drake 1, Appalachian State 1

**Dropped from Rankings:** Wisconsin 20, Virginia 21, Indiana State 23, Florida Atlantic 24, Oklahoma 25

#### **USA TODAY COACHES' POLL**

•	Calaad	B	D - ! 4 -
Rank		Record	Points
1	UConn (32)	24-2	800
2	Houston	22-3	764
3	Purdue	23-3	715
4	Arizona	20-5	710
5	Tennessee	19-6	641
6	Iowa State	20-5	607
7	Duke	20-5	580
8	Marquette	19-6	553
9	North Carolina	20-6	546
10	Kansas	20-6	538
11	Baylor	19-6	508
12	Illinois	19-6	431
13	Alabama	18-7	417
14	Auburn	20-6	335
15	Creighton	19-7	329
16	Dayton	21-4	300
17	Kentucky	18-7	291
18	Saint Mary's	21-6	251
19	San Diego State	20-6	185
20	South Carolina	21-5	180
21	BYU	18-7	105
22	Washington State	20-6	97
23	Texas Tech	18-7	71
24	Colorado State	20-6	65
25	TCU	18-7	64

Receiving Votes: Gonzaga 61, Virginia 59, Florida 40, South Florida 35, Utah State 24, Grand Canyon 23, Michigan State 23, Wisconsin 16, Clemson 12, Florida Atlantic 9, Oklahoma 9, Nevada 4, James Madison 1, Boise State 1

**Dropped from Rankings:** Oklahoma 21, Wisconsin 21, Virginia 23, Indiana State 24

#### TRACKING TECH

	AP	Coaches
Preseason	-	-
11/13	-	-
11/20	-	-
11/27	-	-
12/4	-	-
12/11	-	-
12/18	-	-
12/25	-	-
1/1	-	-
1/8	-	-
1/15	-	-
1/22	-	-
1/29	-	-
2/5	-	-
2/12	-	-
2/19	-	-
2/26	-	-
3/4	-	-
3/11	-	-
3/18	-	-
Final	-	-
Ratings Trac		
ESPN.com B		37
KenPom.com	1	51
Massey		63
NCAA NET R	lankings	52
Bart Torvik		49
Vissinia Tool	ala «Daat"	NET Wine
Virginia Tech	ı's "Best" l	
Iowa State		8
Clemson		26 75
Boise State		35
Virginia		48
NC State		81

**Boston College** 

Florida State

92

94

#### **2023-24 RANKING SUMMARY**

	National	Conference			Value Loador Value		
Statistic	Rank	Rank	Value	National Leader	Value	Leader	Value
Assist/Turnover Ratio (351 ranked)	75	8	1.33	Virginia	1.85	Virginia	1.85
Assists Per Game (351 ranked)	65	4	15.2	Kansas	19.8	Duke	15.5
Bench Points per game (351 ranked)	108	3	22.15	Cornell	36.87	Florida St.	28.65
Blocks Per Game (351 ranked)	287	14	2.7	App State	7.1	Virginia	5.1
Effective FG pct (351 ranked)	54	4	0.539	Indiana St.	0.598	Duke	0.552
Fastbreak Points (351 ranked)	302	11	6.85	TCU	19.3	NC State	13.88
Field Goal Percentage (351 ranked)	92	6	46.2	Wright St.	53.3	Duke	48.1
Field Goal Percentage Defense (351 ranked)	217	11	44.4	Houston	37.4	Virginia	39.8
Fouls Per Game (351 ranked)	91	9	15.8	Creighton	11.3	Miami (FL)	13.0
Free Throw Attempts Per Game (351 ranked)	197	8	18.9	High Point	26.9	North Carolina	23.9
Free Throw Percentage (351 ranked)	4	2	79.8	Villanova	82.2	Wake Forest	80.5
Free Throws Made Per Game (351 ranked)	96	5	15.1	High Point	20.8	North Carolina	18.0
Rebound Margin (351 ranked)	176	9	1.0	Saint Mary's (CA)	12.0	North Carolina	7.0
Rebounds (Defensive) Per Game (351 ranked)	231	13	24.73	UT Martin	31.00	North Carolina	28.73
Rebounds (Offensive) Per Game (351 ranked)	328	15	7.81	Texas A&M	18.08	North Carolina	12.35
Rebounds Per Game (351 ranked)	318	14	32.54	Florida	44.15	North Carolina	41.08
Scoring Defense (351 ranked)	113	6	69.6	Houston	55.3	Virginia	58.5
Scoring Margin (351 ranked)	118	7	5.0	McNeese	19.5	Duke	13.3
Scoring Offense (351 ranked)	160	11	74.6	Alabama	91.0	North Carolina	82.8
Steals Per Game (351 ranked)	310	12	5.3	UTEP	11.9	Syracuse	9.4
Three Point Attempts Per Game (351 ranked)	108	6	23.5	North Florida	33.6	Pittsburgh	27.5
Three Point Percentage (351 ranked)	78	7	36.1	Kentucky	40.5	Duke	38.0
Three Point Percentage Defense (351 ranked)	183	9	33.5	Louisiana	26.5	North Carolina	30.3
Three Pointers Per Game (351 ranked)	79	4	8.5	North Florida	12.1	Pittsburgh	9.5
Turnover Margin (351 ranked)	163	9	0.5	Houston	7.3	Virginia	4.4
Turnovers Forced Per Game (351 ranked)	187	5	11.88	UTEP	19.27	Florida St.	15.15
Turnovers Per Game (351 ranked)	124	9	11.4	Richmond	8.3	Virginia	8.4
Winning Percentage (351 ranked)	141	9	57.7	Grand Canyon	92.3	Duke	80.8

## **GAMES STARTED**


	Streak	23-24	Career	ACC
<u>Hunter Cattoor</u>	10	25	96	53
MJ Collins	12	20	36	26
Sean Pedulla	14	24	58	35
Mekhi Long	-	5	69	2
Patrick Wessler	-	-	-	
Brandon Rechsteir	ner -	2	2	
John Camden	-	-	-	
Jaydon Young	-	-	-	
Lynn Kidd	26	26	31	18
Tyler Nickel	-	7	7	3
Robbie Beran	12	21	121	13
Michael Ward	-	-	-	
Mylyjael Poteat	-	-	3	
Conner Venable	-	-	-	_



## NON-CONFERENCE BREAKDOWN

Team	NET	Result
Coppin State	360	W, 100-55
South Carolina	43	L, 77-79
Campbell	294	W, 60-44
Wofford	162	W, 98-76
Boise State	75	W, 82-75
<u>Iowa State</u>	5	W, 71-62
#19 Florida Atlantic	6	L, 50-84
Auburn	21	L, 57-74
Valparaiso	317	W, 71-50
Vermont	116	W, 73-51
American	301	W, 77-55





#### **SEASON BREAKDOWN**

## **TECH'S RECORD WHEN...**

	2023-24
Overall	15-1
ACC	7-8
At home	12-2
On the road	1-7 2-2
At neutral sites After a win	<u>2-2</u> 8-6
After a loss	6-5
In overtime	0-0
vs. ranked opponents	1-3
Winning the opening tip	8-5
Losing the opening tip	7-6
Decided by 1-4 points or OT	0-3
Decided by 5-10 points	6-4
Decided by 11-20 points	3-2
Decided by 21+ points	6-2
Leading at half	14-4
Tied at half	1-0
Trailing at half	0-7
VT shoots 50% or better	7-
VT shoots 40-49.9%	7-7
VT shoots less than 40%	1-3
VT out-shoots opponent	11-4
Opp. out-shoots VT Opp. shoots 40% or better	<u>4-7</u> 9-10
Opp. shoots 40% or better Opp. shoots less than 40%	9-10 6-
VT out-rebounds opponent	10-3
Opp. out-rebounds VT	5-8
Rebounds are tied	0-0
VT has more FT attempts	13-3
Opp. has more FT attempts	2-8
VT makes more 3-pointers	10-6
Opp. makes more 3-pointers	5-4
VT wins turnover battle	10-4
Opp. wins turnover battle	4-6
Turnovers are tied	1-
VT scores 100+	1-0
VT scores 90-99 points	2-0
VT scores 80-89 points	4-
VT scores 70-79 points	7-4
VT scores 60-69 points VT scores 50-59 points	1-3 0-3
VT scores < 50 points	0-0
Opp. scores > 99 points	0-0
Opp. scores 90-99 points	0-
Opp. scores 80-89 points	0-3
Opp. scores 70-79 points	6-6
Opp. scores 60-69 points	
Opp. scores 50-59 points	4-0
Opp. scores < 50 points	
Playing on Monday	2-
Playing on Tuesday	2-0
Playing on Wednesday	2-2
Playing on Thursday	2-0
Playing on Friday	1-
Playing on Saturday	4-6
Playing on Sunday	2-
In November	5-3
In December	4-
In January	
In February	2-3
In March	0-0
Playing during the day	3-5
Playing at night	12-6
Wearing White	
Wearing Maroon	1-3
Wearing Orange	
Wearing Black	2-:

#### **STARTING LINEUPS**

W/L	
11-7	Sean Pedulla, Hunter Cattoor, MJ Collins, Robbie Beran, Lynn Kidd
0-1	Sean Pedulla, Hunter Cattoor, MJ Collins, Mekhi Long, Lynn Kidd
1-1	Sean Pedulla, Hunter Cattoor, Tyler Nickel, Robbie Beran, Lynn Kidd
1-1	Sean Pedulla, Hunter Cattoor, Tyler Nickel, Mekhi Long, Lynn Kidd
0-1	Sean Pedulla, MJ Collins, Tyler Nickel, Robbie Beran, Lynn Kidd
2-0	Brandon Rechsteiner, Hunter Cattoor, Tyler Nickel, Mekhi Long, Lynn Kid

#### Margin of Victory/Defeat

		2	5	4	5	6	/	8	9	10	11-19	20+
Wins	-	-	-	-	1	1	2	1	1	-	3	6
Losses	-	1	1	1	-	-	-	3	-	1	2	2

#### Most First Half Points Most Second Half Points

Virginia Tech 53 vs. Clemson (1/10/24) Virginia Tech 55 (2x), last vs. Wofford (11/19/23) Opponents 50 by North Carolina (2/17/24) Opponents 56 by Miami (2/3/24)

**Fewest Second Half Points** 

#### Fewest First Half Points

 Virginia Tech
 18 at Virginia (1/17/24)
 Virginia Tech
 26 vs. FAU (11/26/23)

 Opponents
 16 (2x), last by Virginia (2/19/24)
 Opponents
 25 by Virginia (2/19/24)

#### Largest Halftime Lead Largest Margin of Victory

Virginia Tech26 vs. Coppin State (11/6/23)Virginia Tech45 vs. Coppin State (11/6/23)Opponents20 by Wake Forest (12/30/23)Opponents34 by FAU (11/26/23)

#### **MISCELLANEOUS**

	_						
How 1st Points Were So	cored	Rebounds Leader		Blocks Leader		15+ Rebounds	
Layup	6	Robbie Beran	4	Robbie Beran	16	Lynn Kidd	2
3FG	9	<b>Hunter Cattoor</b>	1	<b>Hunter Cattoor</b>	3		
Jumper	5	Lynn Kidd	13	MJ Collins	1	20+ Rebounds	
Dunk	2	Mekhi Long	5	Lynn Kidd	7	-	-
Free Throw	4	Sean Pedulla	5	Mekhi Long	2		
Tip-in	-	Mylyjael Poteat	3	Tyler Nickel	3	5+ Assists	
				Sean Pedulla	1	Hunter Cattoor	1
Scored VT's 1st Po	ints	Assists Leader		Mylyjael Poteat	4	MJ Collins	2
Robbie Beran	3	Robbie Beran	2	Patrick Wessler	1	Tyler Nickel	1
Hunter Cattoor	7	<b>Hunter Cattoor</b>	3			Sean Pedulla	12
MJ Collins	3	MJ Collins	4	10+ Points		Brandon Rechstein	ier 1
Lynn Kidd	6	Lynn Kidd	3	Robbie Beran	5	Jaydon Young	1
Tyler Nickel	1	Mekhi Long	1	<b>Hunter Cattoor</b>	22		
Sean Pedulla	6	Tyler Nickel	4	MJ Collins	6	10+ Assists	
		Sean Pedulla	17	Lynn Kidd	19	Sean Pedulla	1
First Off VT Bench	l	Mylyjael Poteat	1	Tyler Nickel	14	Brandon Rechstein	ier 1
Robbie Beran	2	Brandon Rechstein	ner 5	Brandon Rechstei	ner 1		
MJ Collins	1	Patrick Wessler	1	Sean Pedulla	17	5+ Steals	
Mekhi Long	11	Jaydon Young	1	Mylyjael Poteat	4	-	-
Tyler Nickel	6						
Mylyjael Poteat	19	Steals Leader		20+ Points		5+ Blocks	
Brandon Rechstein	ner 2	Robbie Beran	6	<b>Hunter Cattoor</b>	1	-	-
		<b>Hunter Cattoor</b>	10	MJ Collins	1		
Points Leader		MJ Collins	6	Lynn Kidd	3	<b>Double-Doubles</b>	
Hunter Cattoor	10	Lynn Kidd	5	Tyler Nickel	1	Lynn Kidd	5
MJ Collins	3	Mekhi Long	3	Sean Pedulla	5	Sean Pedulla	2
Lynn Kidd	8	Tyler Nickel	7				
Sean Pedulla	8	Sean Pedulla	9	30+ Points		<b>Triple-Doubles</b>	
Mylyjael Poteat	1	Mylyjael Poteat	2	Lynn Kidd	1	-	-
		Brandon Rechstein	ner 2	Sean Pedulla	2		
		Jaydon Young	2				
				10+ Rebounds			
				Robbie Beran	1		
				Lynn Kidd	6		
				Sean Pedulla	1		

#### **THE LAST TIME**

#### **LAST TIME VIRGINIA TECH...**

LAST TIME VIRGINIA TECH	
Scored 100+ points and won	100-55, vs. Coppin State, 11/6/23
Scored 100+ points and lost	100-104 (20T), vs. Maryland, 2/27/10
Played in OT	65-70 (OT), at Boston College, 12/21/22
Played in consecutive OTs	82-77 (OT), vs. UAB, 11/28/15; 79-81 (OT), vs. Northwestern, 12/1/15
Played in 2OT	79-77 (20T), vs. North Carolina, 1/22/20
Played in 3OT	95-102 (3OT), vs. Miami (Fla.), 2/19/20
Scored 100+ points	100-55, vs. Coppin State, 11/6/23
Scored 90-99 points	91-67, vs. Georgia Tech, 1/27/24
Scored 80-89 points	81-96, at #7 North Carolina, 2/17/24
Scored 70-79 points	75-41, vs. Virginia, 2/19/24
Scored 60-69 points	66-74, at Notre Dame, 2/10/24
Scored 50-59 points	57-65, at Virginia, 1/17/24
Scored 40-49 points	47-24, at #23 NC State, 2/2/19
Scored 30-39 points	39-65, at #19 Virginia, 1/4/20
Scored 20-29 points	27-40, at McGuire Hospital, 2/2/46
Scored 10-19 points	16-45, at Virginia, 1/30/39
Scored less than 10 points	9-29, vs. North Carolina, 1/12/35
Allowed 100+ points	95-102 (30T), vs. Miami (Fla.), 1/19/20
Allowed 90-99 points	81-96, at #7 North Carolina, 2/17/24
Allowed 80-89 points Allowed 70-79 points	74-82, at Miami, 2/3/24 83-75, vs. Florida State, 2/13/24
Allowed 60-69 points	91-67, vs. Georgia Tech, 1/27/24
Allowed 50-59 points	77-55, vs. American, 12/21/23
Allowed 40-49 points	75-41, vs. Virginia, 2/19/24
Allowed 30-39 points	65-39, vs. Radford, 11/15/21
Allowed 20-29 points	47-24, at #23 NC State, 2/2/19
Allowed 10-19 points	60-19, vs. Lynchburg, 1/9/46
Allowed less than 10 points	28-9, vs. Hampden-Sydney, 1/17/1923
Scored at least 60 points in a half	66, 2nd Half, vs. The Citadel, 11/12/17
Largest margin of victory	83, vs. Randolph-Macon (87-4), 1/10/1911
Largest margin of victory in ACC	38, vs. Wake Forest (84-46), 2/27/21
Defeated a ranked opponent on the road	47-24, at #23 NC State, 2/2/19
Defeated a ranked opponent at home	87-72, vs. #21 Clemson, 1/10/24
Defeated a ranked opponent on a neutral court	82-67, vs. #7 Duke, 3/12/22
Defeated a defending national champion	65-51, vs. #8 Virginia, 1/30/21
Held opponent without a double-figure scorer	65-39, vs. Radford, 11/15/21
Failed to have a double-figure scorer	41-57, vs. Temple, 2/25/96
Had 5 or more players score in double figures Had 6 or more players score in double figures	6, at #7 North Carolina, 2/17/24 at #7 North Carolina, 2/17/24
Had 7 or more players score in double figures	vs. Cornell, 12/8/21
Did not make a 3FG	at Providence, 2/1/03
Opponent did not make a 3FG	vs. Virginia, 2/14/22
Did not shoot a FT in the first half	vs. Miami, 1/13/24
Did not shoot a FT in the second half	at #10 Virginia, 1/18/23
Opponent did not shoot a FT	vs. Merrimack, 11/21/21
Opponent did not make a FT	vs. Florida State, 3/4/23
Held an opponent under 10 points in a half	9, vs. Eastern Michigan (1H), 12/22/11
Held an opponent under 20 points in a half	17, vs. Pitt (1H), 2/7/22
Had double-figure blocked shots	10, vs. Wake Forest, 2/27/21
Came back from a double-figure deficit to win	12, vs. Boise State, 11/23/23
Lost a double-digit lead	10, at Miami, 2/3/24
Led by 20 or more points at halftime	20, vs. Virginia, 2/19/24
Had 20-29 assists in a game	23, vs. Georgia Tech, 1/27/24
Had 30 or more assists	36, vs. The Citadel, 11/12/17
Held a team under 10 percent from the floor	16.7%, at No. 23/22 NC State, 2/2/19
Held a team under three made FGs in a half	2, vs. Notre Dame, 1/10/21
Won an ACC Tournament Championship	82-67, vs. #7 Duke, 3/12/22
Won an NCAA Tournament game	67-58, vs. Liberty, 3/24/19

## **WHAT'S A HOKIE?**

The answer leads all the way back to 1896 when Virginia Agricultural and Mechanical College changed its name to Virginia Polytechnic Institute. With the change came the necessity for writing a new cheer and a contest for such a purpose was held by the student body.

Senior O.M. Stull won first prize for his "Hokie" yell which is still used today. Later, when asked if "Hokie" had any special meaning, Stull explained the word was solely the product of

his imagination and was used only as an attention-getter for his yell. It soon became a nickname for all Tech teams and for those people loyal to Tech athletics.

The official university school colors - Chicago Maroon and Burnt Orange - also were introduced in 1896. The colors were chosen by a committee because they made a 'unique combination' not worn elsewhere at the time. The official definition of "Hokie" is "a loyal Virginia Tech Fan."



## **OUR NAME**

When referring to our name, we ask that you use Virginia Tech, Hokies or Tech - and not 'Vah Tech.' Thank you!

#### THE LAST TIME

## LAST TIME A VIRGINIA TECH PLAYER...

Recorded a double-double	Lynn Kidd (12 pts./15 rebs.), vs. Florida State, 2/13/24
Recorded a triple-double	Justyn Mutts (12 pts./14 rebs./11 ast.), vs. Syracuse, 2/12/22
Two Tech players recorded double-doubles in same game	Sean Pedulla (15 pts./10 asts.) & Lynn Kidd (14 pts./11 rebs.), vs. Coppin State,
	11/6/23
Two Tech players recorded double-doubles in consecutive games	vs. North Carolina (ACC Tournament), 3/13/09;
	vs. Duquesne (NIT), 3/18/09
Had five or more steals	Sean Pedulla (5), at Georgia Tech, 2/15/23
Had 10 or more assists in a game	Brandon Rechsteiner (11), vs. American, 12/21/23
Had 20 or more rebounds in a game	Jeff Allen (21), vs. Longwood, 12/14/08
Two Tech players with double-figure rebounds	Grant Basile (10) and Lynn Kidd (10), vs. Delaware State, 11/7/22
Two Tech players had five or more assists	Sean Pedulla (5) & Hunter Cattoor (5), vs. Georgia Tech, 1/27/24
Three Tech players had five or more assists	Justyn Mutts (8), Hunter Cattoor (8) & Grant Basile (5),
	vs. Syracuse, 1/28/23
Four Tech players had five or more assists	Kerry Blackshear Jr. (8), Devin Wilson (7), Justin Robinson (7) &
	Chris Clarke (5), vs. The Citadel, 11/12/17
Three Tech players made five or more 3FG	Nahiem Alleyne (5), Jalen Cone (5) & Isaiah Wilkins (5),
F: 1. 750	vs. Delaware State, 11/20/19
Eight or more Tech players made a 3FG	8 players, at Pitt, 2/5/22
Two Tech players scored 20 or more points	Sean Pedulla (32) & Tyler Nickel (24), vs. #21 Clemson, 1/10/24
Three Tech players scored 20 or more points	Nickeil Alexander-Walker (25), Ahmed Hill (23) & Justin Robinson (23),
Two Teek playage accord 20 or make in conceptive games	vs. #23 Purdue, 11/18/18
Two Tech players scored 20 or more points in consecutive games	Nickeil Alexander-Walker & Kerry Blackshear Jr., 11/10/17 & 11/12/17
Tech player scored 30 or more points in consecutive games	Sean Pedulla, 1/10/24 & 1/13/24
Tech freshman scored 20 or more points in a game Three Tech freshmen scored in double figures in a game	Sean Pedulla (20), at Florida State, 1/29/22 Hunter Cattoor (14), Jalen Cone (11) & Lander Nolley II (10),
Three Tech freshinen scored in double figures in a game	vs. North Carolina, 3/10/20
Four Tech freshmen scored in double figures in a game	Landers Nolley II (21), Tyrece Radford (21), Jalen Cone (15) &
Tour Tech Treshillen scored in double figures in a game	Nahiem Alleyne (10), at Wake Forest, 1/14/20
Tech player scored 30-39 points in a game	Sean Pedulla (33), vs. Miami, 1/13/24
Tech player scored 40-49 points in a game	Dorenzo Hudson (41), vs. Seton Hall, 1/2/10
Tech player scored 50+ points in a game	Bimbo Coles (51), vs. Southern Miss, 2/6/88
Tech player had consecutive double-doubles	Justyn Mutts, 11/17/22, 11/18/22
Tech player had three consecutive double-doubles	Keve Aluma, 1/27/21, 1/30/21, 2/3/21
Tech freshman had consecutive double-doubles	Kerry Blackshear Jr., 12/13/15, 12/19/15
Tech allowed a triple-double	Dennis Smith Jr. (27 pts./11 rebs./11 ast.), at NC State, 1/4/17
Tech had a walk-on score double figures	Christian Beyer (13), vs. Alabama A&M, 12/14/14
recirrida a waik on score double rigures	Christian Beyer (13), vs. Alabama Alam, 12/14/14





## **CAREER RECORDS**

Overall Record	387-306
Conference Games	217-170
Non-Conference Games	165-133
Conference Tournament	25-15
NCAA Tournament	1-7
Overtime Games	20-17
One-Point Games	12-15
vs. AP Top 25	10-32

## **VS. CURRENT ACC HEAD COACHES**

Canah	AII	VT	Maffaud
Coach	All	<u>VT</u>	Wofford
Earl Grant	1-3	1-3	
Brad Brownell	5-5	5-3	0-2
Jon Scheyer	1-2	1-2	
Leonard Hamilton	3-2	3-2	
<b>Damon Stoudamire</b>	1-0	1-0	-
Kenny Payne	2-0	2-0	-
Jim Larrañaga	4-8	3-7	1-1
Kevin Keatts	3-3	3-3	-
Hubert Davis	2-3	2-3	-
Micah Shrewsberry	1-1	1-1	-
Jeff Capel III	4-1	4-1	-
Adrian Autry	0-0	-	-
Tony Bennett	4-6	4-5	0-1
Steve Forbes	8-6	2-3	6-3
Total	39-40	32-33	7-7

#### vs. Coach Young

vs. Coacii roung	
Earl Grant	3-1 at BC
Brad Brownell	5-5 at Clemson
Jon Scheyer	2-1 at Duke
Leonard Hamilton	2-3 at Florida State
<u>Damon Stoudamire</u>	0-1 at Georgia Tech
Kenny Payne	0-2 at Louisville
Jim Larrañaga	0-1 at GMU; 8-3 at Miami
Kevin Keatts	3-3 at NC State
<u>Hubert Davis</u>	3-2 at UNC
Micah Shrewsberry	1-0 at ND; 0-1 at Penn St.
Jeff Capel III	1-4 at Pitt
Adrian Autry	0-0 at Syracuse
Tony Bennett	6-4 at UVA
Steve Forbes	3-6 at ETSU; 3-2 at Wake

## ► COACH YOUNG: CAREER BREAKDOWN

Season	School	Ove	erall	Confe	rence	Finish	Postseason	Ranking	RPI/NET
2002-03	Wofford	14-15	.483	8-8	.500	T6th	-	-/-	219
2003-04	Wofford	9-20	.310	4-12	.250	T10th	-	-/-	273
2004-05	Wofford	14-14	.500	7-9	.438	8th	-	-/-	225
2005-06	Wofford	11-18	.379	6-9	.400	9th	-	-/-	287
2006-07	Wofford	10-20	.333	5-13	.278	T9th	-	-/-	295
2007-08	Wofford	16-16	.500	8-12	.400	8th	-	-/-	191
2008-09	Wofford	16-14	.533	12-8	.600	4th	-	-/-	177
2009-10	Wofford	26-9	.743	15-3	.833	1st	NCAA First Round	-/-	73
2010-11	Wofford	21-13	.618	14-4	.778	T1st	NCAA First Round	-/-	105
2011-12	Wofford	19-14	.576	12-6	.667	T2nd	CBI	-/-	178
2012-13	Wofford	13-19	.406	7-11	.389	T8th	-	-/-	253
2013-14	Wofford	20-13	.606	11-5	.688	T3rd	NCAA First Round	-/-	152
2014-15	Wofford	28-7	.800	16-2	.889	1st	NCAA First Round	RV/-	49
2015-16	Wofford	15-17	.469	11-7	.611	T3rd	-	-/-	202
2016-17	Wofford	16-17	.485	10-8	.556	T4th	-	-/-	189
2017-18	Wofford	21-13	.618	11-7	.611	T4th	CIT	-/-	141
2018-19	Wofford	30-5	.857	18-0	1.000	1st	NCAA Second Round	19/18	14
Totals	17 Seasons 2	99-244	.551	175-124	.585				
2019-20	Virginia Tech	16-16	.500	7-13	.350	T10th	-	-/-	92
2020-21	Virginia Tech	15-7	.682	9-4	.692	3rd	NCAA First Round	25/RV	51
2021-22	Virginia Tech	23-13	.639	11-9	.550	7th	NCAA First Round	RV/RV	27
2022-23	Virginia Tech	19-15	.559	8-12	.400	11th	NIT First Round	-/-	75
2023-24	Virginia Tech	15-11	.577	7-8	.467	-	-	-/-	53
Totals	5 Seasons	88-62	.587	42-46	.477				
Overall	22 Seasons 3	87-306	.558	217-170	.561				

## ► THE YOUNG FILE

Born	5/1/1963
Hometown	Radford, Virginia
Wife	Margaret
Children	Cooper, Davis
Education	Emory & Henry, 1986
Joined Tech Staff	4/7/2019
Years as College Head Co	oach 22
Years as College Coach	38

#### **Coaching Career**

<u>1986-88</u>	Assistant Coach, Emory & Henry
1988-89	Graduate Assistant, Radford
1989-98	Assistant Coach, Wofford
1998-02	Associate Head Coach, Wofford
2002-19	Head Coach, Wofford
2019-pr.	Head Coach, Virginia Tech

## **►** ACCOMPLISHMENTS

Seven NCAA Tournaments

2022, 2021, 2019, 2015, 2014, 2011, 2010

One ACC Tournament Championship 2022

**Five SoCon Tournament Championships** 2019, 2015, 2014, 2011, 2010

Four SoCon Regular-Season Titles 2019, 2015, 2011, 2010

**Two-time National Coach of the Year** 2019 (Sporting News), 2010 (Hugh Durham)

**Three AP All-America Selections** 

Fletcher Magee (2018-19), Karl Cochran (2014-15), Noah Dahlman (2009-10)

## O HUNTER CATTOOR

**GRADUATE STUDENT** Guard | 6-3 | 200 | M.A. in Education, Liberal Arts and Human Sciences Orlando, Florida | Bishop Moore



Last name pronounced: cuh-TOUR

- 2022 ACC Tournament MVP; 31 points vs. Duke in title game.
- MVP of Basketball Hall of Fame Shootout vs. St. Bonaventure.
- · One of Tech's top threats from three.
- Had 12 games of hitting three or more 3FGs in back-to-back seasons (2020-22).
- Reached double-figure scoring 17 times as a junior.
- Erupted for nine 3-pointers (tied single-game program record) at Florida State, which was the turning point in the Hokies' 2021-22 season.
- Originally committed to Wofford, but signed with the Hokies after Virginia Tech's hiring of Mike Young.
- Four-year letterwinner at Bishop Moore High School.
- Scored 1,420 points in high school. Was a 3-star recruit (247 Sports).
- · Also played quarterback on Bishop Moore's football team.
- Wants to coach basketball when playing career is over.

#### **SEASON/CAREER BESTS**

#### POINTS

Season 20 vs. Florida State (2/13/24) Career 31 vs. Duke (3/12/22)

#### REBOUNDS

Season 6 (2x), last at Wake Forest (12/30/23) Career 9 vs. Radford (11/15/21)

#### **ASSISTS**

Season 5 vs. Georgia Tech (1/27/24) Career 8 vs. Syracuse (1/28/23)

#### **BLOCKS**

Season 1(4x), last vs. Boston College (1/23/24) Career 3 vs. Wake Forest (2/27/21)

#### STEALS

Season 3 (2x), last vs. Boston College (1/23/24) Career 4 (2x), last vs. Miami (2/21/23)

#### MINUTES

Season 40 vs. South Carolina (11/10/23) Career 40 (4x), last vs. South Car. (11/10/23)

#### **FIELD GOALS MADE**

Season 7 at Notre Dame (2/10/24) Career 11 vs. Duke (3/12/22)

#### FIELD GOALS ATTEMPTED

Season 16 at Notre Dame (2/10/24) Career 16 (2x), last at Notre Dame (2/10/24)

#### **3-PT. FIELD GOALS MADE**

Season 5 (3x), last at Miami (2/3/24) Career 9 at Florida State (1/29/22)

#### **3-PT. FIELD GOALS ATTEMPTED**

Season 11 (2x), last at Notre Dame (2/10/24) Career 11 (3x), last at Notre Dame (2/10/24)

#### **FREE THROWS MADE**

Season 8 at NC State (1/20/24) Career 8 at NC State (1/20/24)

#### FREE THROWS ATTEMPTED

Season 10 at NC State (1/20/24) Career 10 at NC State (1/20/24)

#### 2023-24 GAME-BY-GAME STATS

			Total		3-Pointe	3-Pointers Free thr			1	Rebounds										
Opponent	Date	GS	MIN	FG-FGA	PCT	3FG-3FGA	PCT	FT-FTA	PCT	OFF	DEF	тот	AVG	PF	Α	то	BLK S	STL	PTS	AVG
Coppin St.	11/06/2023	*	26:17	3-5	.600	3-5	.600	4-4	1.000	0	2	2	2.0	2	4	1	1	1	13	13.0
vs South Carolina	11/10/2023	*	40:00	4-12	.333	3-10	.300	2-2	1.000	0	4	4	3.0	3	0	0	0	0	13	13.0
Campbell	11/15/2023	*	35:01	4-11	.364	4-9	.444	0-0	.000	0	4	4	3.3	0	0	0	0	0	12	12.7
Wofford	11/19/2023	*	28:48	5-8	.625	4-7	.571	3-3	1.000	0	2	2	3.0	2	3	2	0	1	17	13.8
vs Boise St.	11/23/2023	*	36:51	5-11	.455	5-10	.500	4-5	.800	0	1	1	2.6	3	1	1	0	1	19	14.8
vs Iowa St.	11/24/2023	*	25:42	4-9	.444	3-7	.429	7-8	.875	0	3	3	2.7	5	1	1	0	1	18	15.3
vs Fla. Atlantic	11/26/2023	*	30:55	4-13	.308	0-8	.000	3-3	1.000	0	0	0	2.3	2	0	2	0	0	11	14.7
at Auburn	11/29/2023	*	31:57	4-11	.364	1-6	.167	7-9	.778	1	5	6	2.8	3	1	3	0	0	16	14.9
Louisville	12/03/2023	*	38:27	3-6	.500	1-3	.333	5-5	1.000	1	2	3	2.8	2	2	2	0	3	12	14.6
Valparaiso	12/09/2023	*	33:26	5-9	.556	3-6	.500	6-6	1.000	0	3	3	2.8	1	3	2	0	1	19	15.0
Vermont	12/16/2023	*	21:44	3-8	.375	2-5	.400	2-2	1.000	0	2	2	2.7	2	1	1	1	2	10	14.5
American	12/21/2023	*	27:26	3-6	.500	2-5	.400	1-2	.500	0	2	2	2.7	3	2	1	1	2	9	14.1
at Wake Forest	12/30/2023	*	32:36	5-7	.714	1-3	.333	3-3	1.000	0	6	6	2.9	3	2	1	0	0	14	14.1
at Florida St.	01/06/2024	*	37:42	6-8	.750	5-6	.833	2-2	1.000	1	4	5	3.1	1	1	2	0	1	19	14.4
Clemson	01/10/2024	*	13:52	0-0	.000	0-0	.000	0-0	.000	0	0	0	2.9	1	1	1	0	1	0	13.5
at Virginia	01/17/2024	*	38:23	5-10	.500	2-5	.400	0-0	.000	0	4	4	2.9	4	3	1	0	2	12	13.4
at NC State	01/20/2024	*	33:22	4-8	.500	3-6	.500	8-10	.800	0	4	4	3.0	1	2	1	0	1	19	13.7
Boston College	01/23/2024	*	35:32	4-6	.667	3-5	.600	6-6	1.000	0	3	3	3.0	1	3	2	1	3	17	13.9
Georgia Tech	01/27/2024	*	38:07	4-7	.571	3-6	.500	0-1	.000	0	4	4	3.1	3	5	1	0	1	11	13.7
Duke	01/29/2024	*	39:28	5-8	.625	2-4	.500	3-3	1.000	0	0	0	2.9	1	0	0	0	1	15	13.8
at Miami (FL)	02/03/2024	*	37:21	6-13	.462	5-11	.455	2-3	.667	1	0	1	2.8	4	3	0	0	0	19	14.0
at Notre Dame	02/10/2024	*	35:07	7-16	.438	4-11	.364	0-0	.000	0	2	2	2.8	1	2	1	0	1	18	14.2
Florida St.	02/13/2024	*	38:36	6-12	.500	4-6	.667	4-4	1.000	1	3	4	2.8	1	3	0	0	0	20	14.5
at North Carolina	02/17/2024	*	34:07	3-10	.300	1-6	.167	4-4	1.000	0	4	4	2.9	2	3	2	0	0	11	14.3
Virginia	02/19/2024	*	24:59	2-6	.333	2-4	.500	0-0	.000	0	2	2	2.8	1	1	0	0	1	6	14.0
Totals		25	815:47	104-220	.473	66-154	.429	76-85	.894	5	66	71	2.8	52	47	28	4	24	350	14.0

#### **Player Averages**

Games Played	Minutes/ game	Points/ game	FG Pct	3FG Pct	FT Pct Rebounds/ game		Assists/ game	Turnovers/ game	Assist/Turnover ratio	Steals/ game	Blocks/ game
25	32.6	14.0	47.3	42.9	89.4	2.8	1.9	1.1	1.7	1.0	0.2

#### PRODUCTION TRACKER

	This Season	Career
Scored 10+ Points	22	77
Scored 20+ Points	1	7
Led Tech in Scoring	10	21
Made 3+ 3FGs	14	54
Led Tech in 3FGM	15	61
Shot over 40% from 3	17	82
Had a Double-Double	-	-
Had Multiple Assists	14	71
Had Multiple Steals	5	38



SEASON	TEAM	GP-GS	MIN/AVG	FG-FGA	FG%	3FG-3FGA	3FG%	FT-FTA	FT%	OFF	DEF	тот	AVG	PF-FO	Α	то	BLK	STL	PTS	AVG
2019-20	VT	31-3	628/20.3	69-165	.418	51-127	.402	14-22	.636	4	73	77	2.5	44-0	35	16	4	31	203	6.5
2020-21	VT	22-2	492/22.3	57-125	.456	39-90	.433	34-43	.791	2	39	41	1.9	34-1	30	26	11	20	187	8.5
2021-22	VT	36-36	1183/32.9	121-278	.435	83-199	.417	36-50	.720	12	131	143	4.0	80-0	73	36	6	39	361	10.0
2022-23	VT	30-30	1024/34.1	104-242	.430	78-184	.424	39-51	.765	8	104	112	3.7	56-0	71	28	4	30	325	10.8
2023-24	VT	25-25	816/32.6	104-220	.473	66-154	.429	76-85	.894	5	66	71	2.8	52-1	47	28	4	24	350	14.0
ТОТ	ΔL	144-96	4143/28.8	455-1030	.442	317-754	.420	199-251	.793	31	413	444	3.1	266-2	256	134	29	144	1426	9.9

## 2 MJ COLLINS

## **SOPHOMORE** Guard | 6-4 | 195 | Communication

Clover, South Carolina | Combine Academy



**POINTS** 

Season 20 vs. Louisville (12/3/23) 20 vs. Louisville (12/3/23) Career

REBOUNDS

Season 7 vs. Miami (1/13/24) 8 vs. UNC (12/4/22) Career

**ASSTSTS** 

Season 7 vs. Clemson (1/10/24) Career 7 vs. Clemson (1/10/24)

**BLOCKS** 

Season 1 (2x), last vs. Duke (1/29/24) Career 1 (2x), last vs. Duke (1/29/24)

4 vs. Iowa State (11/24/23) Season 4 vs. Iowa State (11/24/23) Career

MINUTES

39 at UNC (2/17/24) Season 39 at UNC (2/17/24) Career

FIELD GOALS MADE

7 (2x), last at UNC (2/17/24) Season Career 7 vs. Duke (1/29/24)

FIELD GOALS ATTEMPTED

15 at UNC (2/17/24) Season Career 15 at UNC (2/17/24)

**3-PT. FIELD GOALS MADE** 

3 (2x), last vs. Duke (1/29/24) Season 3 (3x), last vs. Duke (1/29/24) Career

**3-PT. FIELD GOALS ATTEMPTED** 

6 (3x), last at UNC (2/17/24) Season 6 (3x), last at UNC (2/17/24)

**FREE THROWS MADE** 

7 vs. Louisville (12/3/23) Season 7 vs. Louisville (12/3/23) Career

FREE THROWS ATTEMPTED

Season 7 vs. Louisville (12/3/23) 7 vs. Louisville (12/3/23)

- Should see a jump in production as a sophomore; has focused a great deal of time on his 3-point shot in the offseason.
- Coach Young would like to see MJ defend the opponent's best guard, taking that load off Cattoor.
- Hit the game-winning shot against Duke on Jan. 23, 2023.
- A two-year letterwinner at Westminster Catawba before transferring to Combine Academy for his
- Combine ended the season ranked No. 20 in the country with a 25-5 record and a state championship in 2021-22.
- All-state, all-conference and the Male Athlete of the Year after averaging 23 points per game as a
- Tabbed the second-best player in the state of South Carolina and the 27th-best combo guard nationally, according to 247Sports.
- Four-star recruit and ranked 22nd at his position by ESPN.
- · Chose the Hokies over Clemson, Oklahoma, Providence, South Florida and East Tennessee State.
- · His sister, Reneazia, won three state championships in track.

#### 2023-24 GAME-BY-GAME STATS

				Tota	al	3-Point	ers	Free ti	irows		Rebo	unds	5							
Opponent	Date	GS	MIN	FG-FGA	PCT	3FG-3FGA	PCT	FT-FTA	PCT	OFF	DEF	тот	AVG	PF	Α	то	BLK	STL	PTS	AVG
Coppin St.	11/06/2023	*	21:31	1-8	.125	0-3	.000	4-4	1.000	1	1	2	2.0	2	2	0	0	1	6	6.0
vs South Carolina	11/10/2023	*	17:51	1-3	.333	0-0	.000	0-0	.000	0	0	0	1.0	1	2	0	0	2	2	4.0
Campbell	11/15/2023	*	32:44	2-10	.200	0-3	.000	0-0	.000	0	3	3	1.7	0	4	1	1	2	4	4.0
Wofford	11/19/2023	*	26:23	2-5	.400	0-0	.000	2-2	1.000	0	3	3	2.0	1	3	0	0	0	6	4.5
vs Boise St.	11/23/2023	*	08:19	0-3	.000	0-1	.000	0-0	.000	0	0	0	1.6	3	0	0	0	0	0	3.6
vs Iowa St.	11/24/2023	*	27:46	1-8	.125	0-3	.000	2-2	1.000	1	4	5	2.2	1	3	2	0	4	4	3.7
vs Fla. Atlantic	11/26/2023	*	18:24	1-6	.167	0-1	.000	0-0	.000	0	0	0	1.9	0	0	2	0	3	2	3.4
Louisville	12/03/2023		23:49	5-10	.500	3-3	1.000	7-7	1.000	2	2	4	2.1	3	4	1	0	0	20	5.5
Valparaiso	12/09/2023		18:13	0-4	.000	0-2	.000	0-0	.000	0	1	1	2.0	1	1	2	0	0	0	4.9
American	12/21/2023		22:02	5-8	.625	1-3	.333	1-1	1.000	1	2	3	2.1	0	2	1	0	0	12	5.6
at Wake Forest	12/30/2023	*	19:33	0-3	.000	0-0	.000	0-0	.000	0	2	2	2.1	0	0	1	0	0	0	5.1
at Florida St.	01/06/2024		22:04	4-8	.500	2-5	.400	0-1	.000	1	3	4	2.3	1	1	1	0	0	10	5.5
Clemson	01/10/2024	*	32:39	1-5	.200	0-2	.000	0-0	.000	1	1	2	2.2	1	7	2	0	0	2	5.2
Miami (FL)	01/13/2024	*	34:17	1-6	.167	1-5	.200	3-4	.750	1	6	7	2.6	1	1	1	0	0	6	5.3
at Virginia	01/17/2024	*	33:59	1-3	.333	1-3	.333	0-0	.000	0	1	1	2.5	2	2	0	0	1	3	5.1
at NC State	01/20/2024	*	29:24	3-9	.333	1-3	.333	0-0	.000	1	2	3	2.5	1	1	3	0	1	7	5.3
Boston College	01/23/2024	*	33:10	5-12	.417	1-6	.167	0-0	.000	0	1	1	2.4	0	3	1	0	1	11	5.6
Georgia Tech	01/27/2024	*	33:39	3-9	.333	1-4	.250	0-0	.000	0	3	3	2.4	1	4	2	0	1	7	5.7
Duke	01/29/2024	*	33:57	7-13	.538	3-6	.500	0-0	.000	0	2	2	2.4	0	3	1	1	0	17	6.3
at Miami (FL)	02/03/2024	*	33:24	0-5	.000	0-3	.000	0-0	.000	0	3	3	2.5	1	3	0	0	1	0	6.0
at Notre Dame	02/10/2024	*	35:34	1-6	.167	0-4	.000	0-0	.000	1	2	3	2.5	2	5	1	0	0	2	5.8
Florida St.	02/13/2024	*	25:16	1-5	.200	1-3	.333	4-4	1.000	0	2	2	2.5	4	2	3	0	2	7	5.8
at North Carolina	02/17/2024	*	39:01	7-15	.467	2-6	.333	2-2	1.000	0	3	3	2.5	2	3	1	0	1	18	6.3
Virginia	02/19/2024	*	36:28	2-9	.222	0-3	.000	0-0	.000	1	4	5	2.6	1	5	3	0	0	4	6.3
Totals		20	659:27	54-173	.312	17-72	.236	25-27	.926	11	51	62	2.6	29	61	29	2	20	150	6.3

**Player Averages** 

Games Played	Minutes/ game	Points/ game	FG Pct	3FG Pct	FT Pct	Rebounds/ game	Assists/ game	Turnovers/ game	Assist/Turnover ratio	Steals/ game	Blocks/ game
24	27.5	6.3	31.2	23.6	92.6	2.6	2.5	1.2	2.1	0.8	0.1

#### PRODUCTION TRACKER

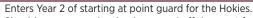
	This Season	Career
Scored 10+ Points	6	9
Scored 20+ Points	1	1
Led Tech in Scoring	3	3
Made multiple 3FGs	4	8
Led Tech in 3FGM	2	4
Shot over 40% from 3	3	12
Had a Double-Double	-	-
Had Multiple Assists	16	32
Had Multiple Steals	5	7



SEASON	TEAM	GP-GS	MIN/AVG	FG-FGA	FG%	3FG-3FGA	3FG%	FT-FTA	FT%	OFF	DEF	тот	AVG	PF-FO	Α	то	BLK	STL	PTS	AVG
2022-23	VT	34-16	840/24.7	49-141	.348	18-68	.265	24-30	.800	16	64	80	2.4	46-0	49	18	0	12	140	4.1
2023-24	VT	24-20	659/27.5	54-173	.312	17-72	.236	25-27	.926	11	51	62	2.6	29-0	61	29	2	20	150	6.3
тот	<b>AL</b>	58-36	1499/25.9	103-314	.328	35-140	.250	49-57	.860	27	115	142	2.4	75-0	110	47	2	32	290	5.0

# **3 SEAN PEDULLA**

JUNIOR Guard | 6-1 | 195 | Sports Media and Analytics Edmond, Oklahoma | Edmond Memorial



Last name pronounced: puh-DOOL-uh

- Should emerge as a key leader on and off the court for Tech.
- · Averaged 35.6 minutes per game as a sophomore a lot of responsibility and experience gained.
- Solid sharpshooter from downtown shot over 40% from three 18 times as a freshman.
- Posted a career-high 25 points vs. Florida State on March 4, 2023.
- · Guided Edmond Memorial to three state tournaments.
- Two-time all-state selection and COAC Offensive Player of the Year that averaged 17.6 points a game as a senior
- Rated the 165th-best prospect in the 2021 class on 247Sports.
- Tabbed the second-best player in the state of Oklahoma and the 25th-best point guard nationally, according to 247Sports.
- Chose the Hokies over Minnesota and Oklahoma State.
- One of Dominic and Bernadette Pedulla's nine children. His siblings JJ, Edmund and Claire won state championships in high school basketball, while Brendan won a state championship in rugby.

## SEASON/CAREER BESTS

#### **POINTS**

Season 33 vs. Miami (1/13/24) Career 33 vs. Miami (1/13/24)

#### REBOUNDS

Season 10 vs. Miami (1/13/24) Career 10 vs. Miami (1/13/24)

#### **ASSISTS**

Season 10 vs. Coppin State (11/6/23) Career 8 vs. Delaware State (11/7/22)

#### **BLOCKS**

Season 1 vs. Boston College (1/23/24) Career 1(8x), last vs. Boston College (1/23/24)

#### STEALS

Season 4 vs. Clemson (1/10/24) Career 5 at Georgia Tech (2/15/23)

#### MINUTES

Season 39 vs. Duke (1/29/24) Career 44 at Boston College (12/21/22)

#### **FIELD GOALS MADE**

Season 13 vs. Miami (1/13/24) Career 13 vs. Miami (1/13/24)

#### FIELD GOALS ATTEMPTED

Season 23 vs. Miami (1/13/24) Career 23 vs. Miami (1/13/24)

#### **3-PT. FIELD GOALS MADE**

Season 6 vs. Clemson (1/10/24) Career 6 (3x), last vs. Clemson (1/10/24)

#### **3-PT. FIELD GOALS ATTEMPTED**

Season 13 vs. Miami (1/13/24) Career 13 vs. Miami (1/13/24)

#### FREE THROWS MADE

Season 14 vs. Florida State (2/13/24) Career 14 vs. Florida State (2/13/24)

#### FREE THROWS ATTEMPTED

Season 16 vs. Florida State (2/13/24) Career 16 vs. Florida State (2/13/24)

#### 2023-24 GAME-BY-GAME STATS

				Tota	ı	3-Point	ers	Free th	irows		Rebo	unds	5							
Opponent	Date	GS	MIN	FG-FGA	PCT	3FG-3FGA	PCT	FT-FTA	PCT	OFF	DEF	тот	AVG	PF	Α	то	BLK	STL	PTS	AVG
Coppin St.	11/06/2023	*	26:16	5-11	.455	3-7	.429	2-2	1.000	1	3	4	4.0	2	10	2	0	2	15	15.0
vs South Carolina	11/10/2023	*	38:29	7-13	.538	3-6	.500	9-11	.818	1	8	9	6.5	1	5	2	0	1	26	20.5
Campbell	11/15/2023	*	25:50	2-9	.222	0-3	.000	1-2	.500	0	2	2	5.0	4	5	1	0	2	5	15.3
Wofford	11/19/2023	*	23:01	9-16	.563	0-0	.000	1-2	.500	1	4	5	5.0	2	2	1	0	0	19	16.3
vs Boise St.	11/23/2023	*	36:08	5-16	.313	1-3	.333	7-8	.875	0	6	6	5.2	1	7	3	0	2	18	16.6
vs Iowa St.	11/24/2023	*	32:56	5-9	.556	5-7	.714	2-2	1.000	0	4	4	5.0	2	6	5	0	1	17	16.7
vs Fla. Atlantic	11/26/2023	*	27:02	5-16	.313	0-4	.000	1-1	1.000	0	1	1	4.4	2	1	2	0	0	11	15.9
at Auburn	11/29/2023	*	27:42	0-9	.000	0-2	.000	4-6	.667	1	1	2	4.1	1	1	7	0	1	4	14.4
Louisville	12/03/2023	*	26:19	2-6	.333	0-3	.000	4-6	.667	1	4	5	4.2	4	4	4	0	0	8	13.7
Vermont	12/16/2023	*	16:21	2-5	.400	1-4	.250	2-2	1.000	0	2	2	4.0	1	1	0	0	0	7	13.0
at Wake Forest	12/30/2023	*	19:26	2-8	.250	1-4	.250	0-0	.000	0	2	2	3.8	2	2	6	0	0	5	12.3
at Florida St.	01/06/2024	*	33:42	9-17	.529	3-6	.500	5-8	.625	0	2	2	3.7	4	2	4	0	0	26	13.4
Clemson	01/10/2024	*	34:33	9-16	.563	6-10	.600	8-8	1.000	0	4	4	3.7	0	7	2	0	4	32	14.8
Miami (FL)	01/13/2024	*	38:30	13-23	.565	5-13	.385	2-2	1.000	3	7	10	4.1	3	4	6	0	1	33	16.1
at Virginia	01/17/2024	*	32:47	6-16	.375	4-9	.444	2-2	1.000	1	5	6	4.3	2	5	7	0	0	18	16.3
at NC State	01/20/2024	*	36:11	5-10	.500	1-3	.333	2-3	.667	0	2	2	4.1	3	9	7	0	0	13	16.1
Boston College	01/23/2024	*	36:48	5-13	.385	2-7	.286	4-4	1.000	0	6	6	4.2	5	4	6	1	1	16	16.1
Georgia Tech	01/27/2024	*	35:25	3-8	.375	3-6	.500	0-0	.000	0	2	2	4.1	1	5	1	0	0	9	15.7
Duke	01/29/2024	*	38:28	4-15	.267	0-6	.000	4-5	.800	0	3	3	4.1	2	6	1	0	1	12	15.5
at Miami (FL)	02/03/2024	*	35:41	8-18	.444	3-10	.300	2-6	.333	2	3	5	4.1	4	5	7	0	1	21	15.8
at Notre Dame	02/10/2024	*	33:47	4-12	.333	1-2	.500	4-5	.800	0	2	2	4.0	2	3	6	0	2	13	15.6
Florida St.	02/13/2024	*	29:30	2-9	.222	1-3	.333	14-16	.875	2	2	4	4.0	4	4	4	0	1	19	15.8
at North Carolina	02/17/2024	*	28:47	3-13	.231	0-4	.000	4-6	.667	2	4	6	4.1	1	5	1	0	2	10	15.5
Virginia	02/19/2024	*	28:21	2-8	.250	0-4	.000	4-4	1.000	0	5	5	4.1	0	1	0	0	1	8	15.2
Totals		24	741:60	117-296	.395	43-126	.341	88-111	.793	15	84	99	4.1	53	104	85	1	23	365	15.2

#### **Player Averages**

Games Played	Minutes/ game	Points/ game	FG Pct	3FG Pct	FT Pct	Rebounds/ game	Assists/ game	Turnovers/ game	Assist/Turnover ratio	Steals/ game	Blocks/ game
24	30.9	15.2	39.5	34.1	79.3	4.1	4.3	3.5	1.2	1.0	0.0

#### PRODUCTION TRACKER

	This Season	Career
Scored 10+ Points	17	53
Scored 20+ Points	5	12
Led Tech in Scoring	8	23
Made 3+ 3FGs	9	21
Led Tech in 3FGM	7	17
Shot over 40% from 3	8	41
Had a Double-Double	2	2
Had Multiple Assists	20	65
Had Multiple Steals	6	22



#### **CAREER STATS**

SEASON	TEAM	GP-GS	MIN/AVG	FG-FGA	FG%	3FG-3FGA	3FG%	FT-FTA	FT%	OFF	DEF	TOT	AVG	PF-FO	Α	то	BLK	STL	PTS	AVG
2021-22	VT	36-0	464/12.9	62-145	.428	34-76	.447	36-40	.900	6	36	42	1.2	54-2	47	31	1	21	194	5.4
2022-23	VT	34-34	1212/35.6	179-430	.416	67-195	.344	85-99	.859	14	109	123	3.6	95-4	130	71	6	41	510	15.0
2023-24	VT	24-24	742/30.9	117-296	.395	43-126	.341	88-111	.793	15	84	99	4.1	53-1	104	85	1	23	365	15.2
TOTA	AL	94-58	2417/25.7	358-871	.411	144-397	.363	209-250	.836	35	229	264	2.8	202-7	281	187	8	85	1069	11.4

15

## 4 MEKHI LONG

#### **GRADUATE STUDENT** Forward | 6-7 | 200 | Leadership

Bryans Road, Md. | Old Dominion



- Versatile wing who has a knack for rebounding.
- Led the Sun Belt in double-doubles last season with 11.
- Averaged 10.7 points and 8.7 rebounds per game at ODU in 2022-23.
- Totaled 10 points and 11 rebounds against the Hokies in the Charleston Classic.
- Season-ending knee surgery on Feb. 16, 2024.

#### SEASON/CAREER BESTS

#### **POINTS**

Season 8 vs. Clemson (1/10/24) Career 25 vs. UMES (11/7/22)

#### REBOUNDS

Season 9 vs. FAU (11/26/23)

Career 19 at Coastal Carolina (1/28/23)

#### ASSISTS

Season 3 vs. Coppin State (11/6/23) Career 4 (3x), last vs. Va. Wesleyan (11/14/22)

#### **BLOCKS**

Season 2 (2x), last vs. Clemson (1/10/24) Career 4 vs. Longwood (11/26/21)

#### STEALS

Season 2 (3x), last vs. Louisville (12/3/23) Career 5 vs. UAB (2/13/22)

Career 5 vs. UAB (2/15/22)

#### MINUTES

Season 27 vs. Louisville (12/3/23) Career 42 at Georgia Southern (1/7/23)

#### **FIELD GOALS MADE**

Season 4 vs. Clemson (1/10/24) Career 7 (3x), last at Coastal Carolina (1/28/23)

#### FIELD GOALS ATTEMPTED

Season 9 vs. Clemson (1/10/24) Career 14 at App State (2/18/23)

#### **3-PT. FIELD GOALS MADE**

Season -

Career 3 (3x), last vs. Gardner-Webb (12/10/22)

#### **3-PT. FIELD GOALS ATTEMPTED**

Season 2 (2x), last vs. lowa State (11/24/23) Career 6 vs. James Madison (2/2/23)

#### **FREE THROWS MADE**

Season 3 at Auburn (11/29/23) Career 10 vs. UMES (11/7/22)

#### FREE THROWS ATTEMPTED

Season 5 at Auburn (11/29/23) Career 11 at Georgia Southern (1/7/23)

#### 2023-24 GAME-BY-GAME STATS

				Tot	al	3-Point	ers	Free th	irows	ı	Rebo	unds	5							
Opponent	Date	GS	MIN	FG-FGA	PCT	3FG-3FGA	PCT	FT-FTA	PCT	OFF	DEF	тот	AVG	PF	Α	то	BLK	STL	PTS	AVG
Coppin St.	11/06/2023		22:06	2-4	.500	0-1	.000	2-4	.500	1	3	4	4.0	3	3	0	0	2	6	6.0
vs South Carolina	11/10/2023		22:51	3-5	.600	0-0	.000	0-1	.000	1	0	1	2.5	3	2	0	0	2	6	6.0
Campbell	11/15/2023		13:05	0-2	.000	0-0	.000	1-2	.500	1	1	2	2.3	2	0	1	0	0	1	4.3
Wofford	11/19/2023		18:08	2-5	.400	0-2	.000	2-2	1.000	0	3	3	2.5	5	1	2	0	1	6	4.8
vs Boise St.	11/23/2023		11:55	2-2	1.000	0-0	.000	0-0	.000	1	4	5	3.0	3	1	1	0	0	4	4.6
vs Iowa St.	11/24/2023		23:59	1-4	.250	0-2	.000	2-2	1.000	1	7	8	3.8	2	1	2	0	0	4	4.5
vs Fla. Atlantic	11/26/2023		22:59	1-5	.200	0-0	.000	0-0	.000	2	7	9	4.6	2	1	2	0	0	2	4.1
at Auburn	11/29/2023		18:23	1-2	.500	0-0	.000	3-5	.600	3	4	7	4.9	5	0	2	0	0	5	4.3
Louisville	12/03/2023		27:20	1-3	.333	0-1	.000	2-4	.500	2	6	8	5.2	0	1	1	0	2	4	4.2
Valparaiso	12/09/2023	*	20:50	3-4	.750	0-0	.000	0-2	.000	4	2	6	5.3	1	2	2	0	1	6	4.4
Vermont	12/16/2023	*	15:45	1-5	.200	0-1	.000	0-0	.000	1	6	7	5.5	4	1	0	0	0	2	4.2
American	12/21/2023	*	19:23	1-1	1.000	0-0	.000	0-0	.000	0	4	4	5.3	1	2	1	0	0	2	4.0
at Wake Forest	12/30/2023	*	18:58	2-3	.667	0-1	.000	1-4	.250	2	3	5	5.3	2	0	2	1	0	5	4.1
at Florida St.	01/06/2024	*	18:58	1-3	.333	0-1	.000	2-4	.500	0	4	4	5.2	3	1	1	2	0	4	4.1
Clemson	01/10/2024		20:29	4-9	.444	0-1	.000	0-0	.000	3	4	7	5.3	1	0	2	2	0	8	4.3
Miami (FL)	01/13/2024		15:03	0-0	.000	0-0	.000	0-0	.000	0	3	3	5.2	1	1	1	1	0	0	4.1
at Virginia	01/17/2024		08:39	1-3	.333	0-1	.000	0-0	.000	0	2	2	5.0	0	0	0	0	0	2	3.9
at NC State	01/20/2024		13:42	0-2	.000	0-1	.000	0-0	.000	0	3	3	4.9	3	1	0	0	0	0	3.7
Totals		5	332:34	26-62	.419	0-12	.000	15-30	.500	22	66	88	4.9	41	18	20	6	8	67	3.7

#### **Player Averages**

Games Played	Minutes/ game	Points/ game	FG Pct	3FG Pct	FT Pct	Rebounds/ game	Assists/ game	Turnovers/ game	Assist/Turnover ratio	Steals/ game	Blocks/ game
18	18.5	3.7	41.9	0.0	50.0	4.9	1.0	1.1	0.9	0.4	0.3

#### PRODUCTION TRACKER


	This Season	Career
Scored 10+ Points	-	29
Led Tech in Scoring	-	-
Had 10+ Rebounds	-	19
Led Tech in Rebounding	5	5
Had a Double-Double	-	13
Had Multiple Blocks	2	14
Led Tech in Blocks	2	2
Shot over 50% from the floor	7	31
Shot 5+ Free Throws	1	13



SEASO	N TEAM	I GP-GS	MIN/AVG	FG-FGA	FG%	3FG-3FGA	3FG%	FT-FTA	FT%	OFF	DEF	TOT	AVG	PF-FO	Α	то	BLK	STL	PTS	AVG
2019-2	0 URI	30-1	395/13.2	31-93	.333	7-24	.292	23-42	.548	28	41	69	2.3	55-2	5	20	7	21	92	3.1
2020-2	1 ODU	19-3	329/17.3	31-79	.392	7-25	.280	20-31	.645	20	44	64	3.4	28-0	12	9	5	13	89	4.7
2021-2	2 ODU	32-31	1046/32.7	89-207	.430	9-36	.250	77-118	.653	78	141	219	6.8	83-3	46	46	25	52	264	8.3
2022-2	3 ODU	30-29	981/32.7	106-242	.438	28-78	.359	82-124	.661	73	188	261	8.7	78-1	38	50	16	46	322	10.7
2023-2	4 VT	18-5	333/18.5	26-62	.419	0-12	.000	15-30	.500	22	66	88	4.9	41-2	18	20	6	8	67	3.7
TOTAL	FOR V	18-5	333/18.5	26-62	.419	0-12	.000	15-30	.500	22	66	88	4.9	41-2	18	20	6	8	67	3.7
ТО	TAL	129-69	3083/23.9	283-683				217-345								145	59	140	834	6.5

## **5 PATRICK WESSLER**

R-FRESHMAN Center | 7-0 | 245 | Marketing Management Matthews, North Carolina | Combine Academy



Last name pronounced: WES-lerr



- Invited to the Allen Iverson 24K Showcase game in Memphis.
- Played his final two seasons at Combine Academy where he guided the program to a state championship in 2021-22.
- Averaged 18 points, 14 rebounds and 2.3 blocks as a senior, while Combine ended the season ranked No. 20 in the country with a 25-5 record.
- Named 2020-21 HoopState Network Sixth Man of the Year.
- Played his freshman and sophomore seasons at David W. Butler High School in Matthews, N.C.
- Southwestern 4A Conference Player of the Year.
- Competed for CC Elite on the AAU circuit.
- Rated the 148th-best prospect in the 2022 class by 247Sports; Tabbed the third-best player in the state of North Carolina and the 24th-best center nationally, according to 247Sports.
- Chose the Hokies over Providence, Southern Cal, NC State and Ole Miss.

## **SEASON/CAREER BESTS**

#### **POINTS**

Season 4 vs. American (12/21/23) 4 vs. American (12/21/23) Career

#### REBOUNDS

Season 2 (4x), last at UNC (2/17/24) 2 (4x), last at UNC (2/17/24) Career

#### ASSTSTS

Season 1 vs. FAU (11/26/23) Career 1 vs. FAU (11/26/23)

#### **BLOCKS**

Season 1 (4x), last vs. Virginia (2/19/24) 1 (4x), last vs. Virginia (2/19/24) Career

Season Career

#### MINUTES

7 vs. American (12/21/23) Season 7 vs. American (12/21/23) Career

#### FIELD GOALS MADE

2 vs. American (12/21/23) Season 2 vs. American (12/21/23) Career

#### FIELD GOALS ATTEMPTED

3 vs. American (12/21/23) Season Career 3 vs. American (12/21/23)

#### **3-PT. FIELD GOALS MADE**

Season Career

#### **3-PT. FIELD GOALS ATTEMPTED**

1 at Wake Forest (12/30/23) Season 1 at Wake Forest (12/30/23)

#### **FREE THROWS MADE**

1 (2x), last vs. Vermont (12/16/23) Season 1 (2x), last vs. Vermont (12/16/23) Career

#### FREE THROWS ATTEMPTED

Season 2 (2x), last vs. Vermont (12/16/23) 2 (2x), last vs. Vermont (12/16/23)

#### 2023-24 GAME-BY-GAME STATS

				Tota	al	3-Point	ers	Free th	rows	F	Rebo	und	5							
Opponent	Date	GS	MIN	FG-FGA	PCT	3FG-3FGA	PCT	FT-FTA	PCT	OFF	DEF	тот	AVG	PF	A	то	BLK	STL	PTS	AVG
vs Fla. Atlantic	11/26/2023		01:46	0-0	.000	0-0	.000	1-2	.500	0	1	1	1.0	0	1	0	0	0	1	1.0
at Auburn	11/29/2023		01:32	0-1	.000	0-0	.000	0-0	.000	0	1	1	1.0	0	0	0	0	0	0	0.5
Valparaiso	12/09/2023		01:51	0-1	.000	0-0	.000	0-0	.000	1	1	2	1.3	0	0	0	0	0	0	0.3
Vermont	12/16/2023		05:49	1-2	.500	0-0	.000	1-2	.500	0	2	2	1.5	0	0	0	1	0	3	1.0
American	12/21/2023		06:53	2-3	.667	0-0	.000	0-0	.000	1	1	2	1.6	1	0	0	1	0	4	1.6
at Wake Forest	12/30/2023		03:57	0-1	.000	0-1	.000	0-0	.000	0	0	0	1.3	1	0	0	1	0	0	1.3
Georgia Tech	01/27/2024		01:11	0-0	.000	0-0	.000	0-0	.000	0	0	0	1.1	0	0	0	0	0	0	1.1
at North Carolina	02/17/2024		03:13	0-1	.000	0-0	.000	0-0	.000	1	1	2	1.3	1	0	0	0	0	0	1.0
Virginia	02/19/2024		03:47	0-0	.000	0-0	.000	0-0	.000	0	0	0	1.1	1	0	0	1	0	0	0.9
Totals		0	29:59	3-9	.333	0-1	.000	2-4	.500	3	7	10	1.1	4	1	0	4	0	8	0.9

#### Player Averages

ames ayed	Minutes/ game	Points/ game	FG Pct	3FG Pct	FT Pct	Rebounds/ game	Assists/ game	Turnovers/ game	Assist/Turnover ratio	Steals/ game	Blocks/ game
9	3.3	0.9	33.3	0.0	50.0	1.1	0.1	0.0	1.0	0.0	0.4

#### PRODUCTION TRACKER

	This Season
Scored 10+ Points	-
Had 5+ Rebounds	-
Had Multiple Blocks	-
Led Tech in Blocks	1
Had Multiple Steals	-
Shot over 50% from the floor	2
Played 10+ Minutes	-
Shot 5+ Free Throws	-
Had Multiple Dunks	-
Shot 5+ Free Throws	



SEASON TEAM	GP-GS	MIN/AVG	FG-FGA	FG%	3FG-3FGA	3FG%	FT-FTA	FT%	OFF	DEF TOT A	AVG	PF-FO A TO	BLK S	TL	PTS AVG
2023-24 VT	9-0	30/3.3	3-9	.333	0-1	.000	2-4	.500	3	7 10	1.1	4-0 1 0	4	0	8 0.9
TOTAL	9-0	30/3.3	3-9	.333	0-1	.000	2-4	.500	3	7 10	1.1	4-0 1 0	4	0	8 0.9

## 10 BRANDON RECHSTEINER

FRESHMAN Guard | 6-1 | 185 | Business Acworth, Georgia | Etowah



Wakes up at 4:50 a.m. almost every day

Last name pronounced: WRECK-stine-er

- Sharpshooter who should flourish on the offensive side in Coach Young's system.
- A four-year letterwinner at Etowah where he was coached by Jason Dasinger
- All-state and team captain as a junior and senior.
- Averaged 18 points, 5.3 rebounds, 5.1 assists and 2.8 steals per game as a senior, guiding Etowah to the GHSA Class 6A Final Four.
- GACA/GBCA 6A North Player of the Year.
- Reached 1.000 career points on Jan. 14, 2023.
- · Consensus four-star recruit.
- Rated the 87th-best prospect in the 2023 class on 247Sports.
- Tabbed the second-best point guard in the state of Georgia and the 15th-best point guard nationally, according to 247Sports.
- Chose the Hokies over Gonzaga, Tennessee, Miami (Fla.), LSU, Xavier, Clemson and Notre Dame.
- Father, Scott, is a professional wrestler; goes by Scott Steiner and Big Poppa Pump.
- Brother, Brock, is a wide receiver for Jacksonville State.

## SEASON/CAREER BESTS

#### POINTS

Season 12 vs. Coppin State (11/6/23) Career 12 vs. Coppin State (11/6/23)

#### REBOUNDS

Season 4 at Wake Forest (12/30/23) Career 4 at Wake Forest (12/30/23)

#### **ASSISTS**

Season 11 vs. American (12/21/23) Career 11 vs. American (12/21/23)

#### **BLOCKS**

Season -Career -

#### STEALS

Season 1 (4x), last at Florida State (1/6/24) Career 1 (4x), last at Florida State (1/6/24)

#### **MINUTES**

Season 30 vs. American (12/21/23) Career 30 vs. American (12/21/23)

#### **FIELD GOALS MADE**

Season 3 vs. Coppin State (11/6/23) Career 3 vs. Coppin State (11/6/23)

#### FIELD GOALS ATTEMPTED

Season 6 vs. Valparaiso (12/9/23) Career 6 vs. Valparaiso (12/9/23)

#### **3-PT. FIELD GOALS MADE**

Season 2 (2x), last vs. Wofford (11/19/23) Career 2 (2x), last vs. Wofford (11/19/23)

#### **3-PT. FIELD GOALS ATTEMPTED**

Season 6 vs. Valparaiso (12/9/23) Career 6 vs. Valparaiso (12/9/23)

#### **FREE THROWS MADE**

Season 4 vs. Coppin State (11/6/23) Career 4 vs. Coppin State (11/6/23)

#### FREE THROWS ATTEMPTED

Season 4 vs. Coppin State (11/6/23) Career 4 vs. Coppin State (11/6/23)

#### 2023-24 GAME-BY-GAME STATS

				Tota	al	3-Point	ers	Free th	irows	F	Rebo	unds	;							
Opponent	Date	GS	MIN	FG-FGA	PCT	3FG-3FGA	PCT	FT-FTA	PCT	OFF	DEF	тот	AVG	PF	Α	то	BLK S	STL	PTS	AVG
Coppin St.	11/06/2023		11:24	3-4	.750	2-3	.667	4-4	1.000	1	1	2	2.0	0	3	0	0	1	12	12.0
vs South Carolina	11/10/2023		01:31	0-1	.000	0-1	.000	0-0	.000	0	0	0	1.0	0	0	0	0	0	0	6.0
Campbell	11/15/2023		14:10	0-1	.000	0-0	.000	0-0	.000	0	0	0	0.7	1	2	0	0	0	0	4.0
Wofford	11/19/2023		15:32	2-4	.500	2-4	.500	0-0	.000	0	1	1	0.8	0	2	0	0	0	6	4.5
vs Boise St.	11/23/2023		03:52	0-0	.000	0-0	.000	0-0	.000	0	1	1	0.8	0	0	0	0	0	0	3.6
vs Iowa St.	11/24/2023		07:04	0-1	.000	0-1	.000	0-0	.000	0	0	0	0.7	1	1	0	0	0	0	3.0
vs Fla. Atlantic	11/26/2023		09:14	1-2	.500	1-1	1.000	0-1	.000	0	0	0	0.6	1	1	1	0	0	3	3.0
at Auburn	11/29/2023		12:18	1-2	.500	0-1	.000	0-0	.000	1	0	1	0.6	2	2	1	0	0	2	2.9
Louisville	12/03/2023		03:31	0-0	.000	0-0	.000	0-0	.000	0	0	0	0.6	0	1	0	0	0	0	2.6
Valparaiso	12/09/2023	*	27:57	1-6	.167	1-6	.167	2-2	1.000	0	1	1	0.6	1	3	3	0	1	5	2.8
Vermont	12/16/2023		23:39	2-4	.500	1-3	.333	0-0	.000	0	2	2	0.7	2	3	0	0	1	5	3.0
American	12/21/2023	*	30:22	1-4	.250	0-2	.000	0-1	.000	0	0	0	0.7	2	11	2	0	0	2	2.9
at Wake Forest	12/30/2023		20:34	2-3	.667	0-1	.000	0-0	.000	0	4	4	0.9	1	1	3	0	0	4	3.0
at Florida St.	01/06/2024		06:18	0-1	.000	0-1	.000	0-0	.000	0	0	0	0.9	1	0	1	0	1	0	2.8
Clemson	01/10/2024		05:27	1-2	.500	0-1	.000	0-0	.000	0	1	1	0.9	0	0	0	0	0	2	2.7
Miami (FL)	01/13/2024		03:56	0-0	.000	0-0	.000	0-0	.000	0	0	0	8.0	1	0	2	0	0	0	2.6
at Virginia	01/17/2024		07:13	0-1	.000	0-1	.000	0-0	.000	0	2	2	0.9	0	0	0	0	0	0	2.4
at NC State	01/20/2024		02:24	0-0	.000	0-0	.000	0-0	.000	0	1	1	0.9	0	0	4	0	0	0	2.3
Georgia Tech	01/27/2024		01:32	0-1	.000	0-1	.000	0-0	.000	0	0	0	8.0	0	0	0	0	0	0	2.2
at Notre Dame	02/10/2024		06:13	0-1	.000	0-1	.000	0-0	.000	0	0	0	0.8	0	0	0	0	0	0	2.1
Florida St.	02/13/2024		08:47	1-2	.500	1-2	.500	0-0	.000	0	0	0	0.8	3	2	1	0	0	3	2.1
at North Carolina	02/17/2024		02:00	0-1	.000	0-1	.000	0-0	.000	0	0	0	0.7	0	0	0	0	0	0	2.0
Virginia	02/19/2024		03:47	0-0	.000	0-0	.000	0-0	.000	0	1	1	0.7	0	1	0	0	0	0	1.9
Totals		2	228:46	15-41	.366	8-31	.258	6-8	.750	2	15	17	0.7	16	33	18	0	4	44	1.9

Player Averages

Games Played	Minutes/ game	Points/ game	FG Pct	3FG Pct	FT Pct	Rebounds/ game	Assists/ game	Turnovers/ game	Assist/Turnover ratio	Steals/ game	Blocks/ game
23	9.9	1.9	36.6	25.8	75.0	0.7	1.4	0.8	1.8	0.2	0.0

#### PRODUCTION TRACKER

	This Season
Scored 10+ Points	1
Made Multiple 3FGs	2
Made 3+ 3FGs	-
Led Tech in 3FGM	1
Shot over 40% from 3	4
Played 10+ Minutes	8
Had Multiple Assists	8
Led Tech in Assists	5
Had Multiple Steals	-



SE	ASON	TEAM	GP-GS	MIN/AVG	FG-FGA	FG%	3FG-3FGA	3FG%	FT-FTA	FT%	OFF	DEF TO	T AVG	PF-FO	Α	то	BLK	STL	PTS AVG
20	23-24	VT	23-2	229/9.9	15-41	.366	8-31	.258	6-8	.750	2	15 1	7 0.7	16-0	33	18	0	4	44 1.9
	TOTA	٩L	23-2	229/9.9	15-41	.366	8-31	.258	6-8	.750	2	15 1	7 0.7	16-0	33	18	0	4	44 1.9

# 11 JOHN CAMDEN

#### R-SOPHOMORE Forward | 6-8 | 220 | Business Management Downingtown, Pennsylvania | Memphis

Will be a versatile wing for Coach Young, who can play the 3 and the 4.

- Transferred from Memphis; battled a right foot injury most of freshman season.
- Chose the Hokies over LSU during the transfer process.
- Played senior season at Brewster Academy in Wolfeboro, N.H.
- Was rated a four-star recruit and the 90th-ranked player in the nation by Rivals.
- Averaged 15.8 points per game as a junior at Archbishop Carroll (Pa.) in 2019-20.
- Father, Tex, graduated from Virginia Tech in 1993.
- Sisters, Meg and Heather, played lacrosse at Ohio State and Drexel, respectively.
- · Other older sister, Anna, plays basketball at Richmond.

# **SEASON/CAREER BESTS**

#### **POINTS**

Season 9 at Auburn (11/29/23) 9 at Auburn (11/29/23) Career

#### REBOUNDS

Season 6 at Auburn (11/29/23)

6 (2x), last at Auburn (11/29/23) Career

#### **ASSTSTS**

Season 1(2x), last vs. Georgia Tech (1/27/24) Career 3 vs. Syracuse (1/28/23)

#### **BLOCKS**

Season

Career 1 (2x), last at Virginia (1/18/23)

1 at Auburn (11/29/23) Season 1 at Auburn (11/29/23) Career

#### MINUTES

15 at Auburn (11/29/23) Season 27 vs. Syracuse (1/28/23) Career

#### FIELD GOALS MADE

2 at Auburn (11/29/23) Season 3 vs. Syracuse (1/28/23) Career

#### FIELD GOALS ATTEMPTED

Season 4 at Auburn (11/29/23) Career 8 vs. Syracuse (1/28/23)

#### **3-PT. FIELD GOALS MADE**

2 at Auburn (11/29/23) Season

2 (2x), last at Auburn (11/29/23) Career

#### **3-PT. FIELD GOALS ATTEMPTED**

3 (2x), last vs. Vermont (12/16/23) Season 5 vs. Syracuse (1/28/23)

#### **FREE THROWS MADE**

3 at Auburn (11/29/23) Season 3 (2x), last at Auburn (11/29/23) Career

#### FREE THROWS ATTEMPTED

5 at Auburn (11/29/23) Season 5 (2x), last at Auburn (11/29/23)

#### 2023-24 GAME-BY-GAME STATS

				Tot	al	3-Point	ers	Free ti	nrows		Rebo	unds	5							
Opponent	Date	GS	MIN	FG-FGA	PCT	3FG-3FGA	PCT	FT-FTA	PCT	OFF	DEF	тот	AVG	PF	Α	то	BLK	STL	PTS	AVG
Coppin St.	11/06/2023		05:36	1-2	.500	1-1	1.000	0-0	.000	0	2	2	2.0	0	0	1	0	0	3	3.0
Wofford	11/19/2023		03:13	1-2	.500	1-2	.500	0-0	.000	0	1	1	1.5	0	0	0	0	0	3	3.0
vs Fla. Atlantic	11/26/2023		04:29	1-2	.500	1-1	1.000	0-0	.000	0	0	0	1.0	0	0	1	0	0	3	3.0
at Auburn	11/29/2023		15:01	2-4	.500	2-3	.667	3-5	.600	2	4	6	2.3	2	1	1	0	1	9	4.5
Valparaiso	12/09/2023		02:32	0-2	.000	0-1	.000	0-0	.000	2	0	2	2.2	1	0	0	0	0	0	3.6
Vermont	12/16/2023		13:51	1-3	.333	1-3	.333	0-0	.000	0	2	2	2.2	0	0	1	0	0	3	3.5
American	12/21/2023		05:34	0-1	.000	0-1	.000	0-0	.000	0	0	0	1.9	0	0	1	0	0	0	3.0
Georgia Tech	01/27/2024		01:11	1-1	1.000	1-1	1.000	0-0	.000	0	1	1	1.8	0	1	0	0	0	3	3.0
Florida St.	02/13/2024		03:56	0-1	.000	0-1	.000	2-2	1.000	0	0	0	1.6	2	0	1	0	0	2	2.9
Virginia	02/19/2024		03:47	0-1	.000	0-1	.000	0-0	.000	0	0	0	1.4	0	0	0	0	0	0	2.6
Totals		0	59:10	7-19	.368	7-15	.467	5-7	.714	4	10	14	1.4	5	2	6	0	1	26	2.6

#### **Player Averages**

Games Played	Minutes/ game	Points/ game	FG Pct	3FG Pct	FT Pct	Rebounds/ game	Assists/ game	Turnovers/ game	Assist/Turnover ratio	Steals/ game	Blocks/ game
10	5.9	2.6	36.8	46.7	71.4	1.4	0.2	0.6	0.3	0.1	0.0

#### PRODUCTION TRACKER

	This Season	Career
Scored 5+ Points	1	4
Scored 10+ Points	-	-
Made Multiple 3FGs	1	2
Made 3+ 3FGs	-	-
Led Tech in 3FGM	1	1
Shot over 40% from 3	5	8
Played 5+ Minutes	4	16
Had Multiple Assists	-	1
Had Multiple Steals	-	-



SEASON	TEAM	GP-GS	MIN/AVG	FG-FGA	FG%	3FG-3FGA	3FG%	FT-FTA	FT%	OFF	DEF	тот	AVG	PF-FO	Α	то	BLK	STL	PTS	AVG
2021-22	Mem	1-0	2/1.7	0-0	.000	0-0	.000	0-0	.000	0	1	1	1.0	0-0	0	0	0	0	0	0.0
2022-23	VT	23-0	183/8.0	9-36	.250	6-26	.231	5-9	.556	6	16	22	1.0	17-0	4	2	2	0	29	1.3
2023-24	VT	10-0	59/5.9	7-19	.368	7-15	.467	5-7	.714	4	10	14	1.4	5-0	2	6	0	1	26	2.6
TOTAL F	OR VT	33-0	242/7.3	16-55	.291	13-41	.317	10-16	.625	10	26	36	1.1	22-0	6	8	2	1	55	1.7
TOTA	۱L	34-0	244/7.2	16-55	.291	13-41	.317	10-16	.625	10	27	37	1.1	22-0	6	8	2	1	55	1.6

# **13 Jaydon Young**

FRESHMAN Guard | 6-4 | 205 | Sports Media and Analytics Goldsboro, North Carolina | Greensboro Day



- A four-year letterwinner at Greensboro Day under the winningest coach in North Carolina basketball history, Freddy Johnson.
- Three-time all-state, four-time all-conference and three-time conference player of the year.
- Eclipsed 2,000 career points in November 2022.
- Guided Greensboro Day to its 12th NCISAA state title as a senior.
- · Four-star recruit according to ESPN.
- Rated the eighth-best player in the state of North Carolina, according to 247Sports.
- · Chose the Hokies over Clemson, Virginia, Pitt, NC State and North Carolina A&T.
- Father, Victor, played college basketball at Mount Olive, advancing to the Elite 8 in 2005; played professionally overseas as well.

#### **SEASON/CAREER BESTS**

#### **POINTS**

Season 9 at Auburn (11/29/23) Career 9 at Auburn (11/29/23)

#### REBOUNDS

Season 3 vs. Valparaiso (12/9/23) Career 3 vs. Valparaiso (12/9/23)

#### **ASSISTS**

Season 5 vs. Coppin State (11/6/23) Career 5 vs. Coppin State (11/6/23)

#### **BLOCKS**

Season - Career -

#### STEALS

Season 2 vs. Coppin State (11/6/23) Career 2 vs. Coppin State (11/6/23)

#### **MINUTES**

Season 24 at Auburn (11/29/23) Career 24 at Auburn (11/29/23)

#### **FIELD GOALS MADE**

Season 3 at Auburn (11/29/23) Career 3 at Auburn (11/29/23)

#### FIELD GOALS ATTEMPTED

Season 6 at Auburn (11/29/23) Career 6 at Auburn (11/29/23)

#### **3-PT. FIELD GOALS MADE**

Season 3 at Auburn (11/29/23) Career 3 at Auburn (11/29/23)

#### **3-PT. FIELD GOALS ATTEMPTED**

Season 4 at Auburn (11/29/23) Career 4 at Auburn (11/29/23)

#### **FREE THROWS MADE**

Season 2 (2x), last at UNC (2/17/24) Career 2 (2x), last at UNC (2/17/24)

#### FREE THROWS ATTEMPTED

Season 2 (2x), last at UNC (2/17/24) Career 2 (2x), last at UNC (2/17/24)

#### 2023-24 GAME-BY-GAME STATS

				Tot	al	3-Point	ers	Free t	hrows	ı	Rebo	unds	;							
Opponent	Date	GS	MIN	FG-FGA	PCT	3FG-3FGA	PCT	FT-FTA	PCT	OFF	DEF	тот	AVG	PF	Α	то	BLK	STL	PTS	AVG
Coppin St.	11/06/2023		13:39	2-4	.500	2-3	.667	2-2	1.000	0	2	2	2.0	0	5	1	0	2	8	8.0
Campbell	11/15/2023		12:15	0-4	.000	0-2	.000	0-0	.000	0	0	0	1.0	0	1	0	0	0	0	4.0
Wofford	11/19/2023		03:57	0-1	.000	0-1	.000	0-0	.000	0	1	1	1.0	1	1	0	0	0	0	2.7
vs Boise St.	11/23/2023		03:09	0-0	.000	0-0	.000	0-0	.000	0	0	0	0.8	0	0	0	0	0	0	2.0
vs Fla. Atlantic	11/26/2023		05:32	0-1	.000	0-1	.000	0-0	.000	0	0	0	0.6	1	1	1	0	0	0	1.6
at Auburn	11/29/2023		24:22	3-6	.500	3-4	.750	0-0	.000	0	1	1	0.7	1	1	1	0	1	9	2.8
Louisville	12/03/2023		03:06	0-0	.000	0-0	.000	0-0	.000	0	0	0	0.6	0	0	0	0	0	0	2.4
Valparaiso	12/09/2023		11:17	0-2	.000	0-1	.000	0-0	.000	0	3	3	0.9	1	0	1	0	1	0	2.1
Vermont	12/16/2023		18:44	2-4	.500	2-3	.667	0-0	.000	0	1	1	0.9	0	1	0	0	0	6	2.6
American	12/21/2023		05:08	0-1	.000	0-1	.000	0-0	.000	0	0	0	0.8	0	1	0	0	0	0	2.3
at Wake Forest	12/30/2023		03:40	0-0	.000	0-0	.000	0-0	.000	0	1	1	0.8	0	1	0	0	0	0	2.1
Clemson	01/10/2024		05:30	0-0	.000	0-0	.000	0-0	.000	0	1	1	0.8	0	0	0	0	0	0	1.9
Miami (FL)	01/13/2024		06:27	0-2	.000	0-2	.000	0-0	.000	0	0	0	0.8	0	0	1	0	0	0	1.8
Georgia Tech	01/27/2024		01:32	0-0	.000	0-0	.000	0-0	.000	0	1	1	0.8	1	1	0	0	0	0	1.6
at Miami (FL)	02/03/2024		01:58	0-0	.000	0-0	.000	0-0	.000	0	0	0	0.7	0	0	0	0	0	0	1.5
at Notre Dame	02/10/2024		02:08	0-0	.000	0-0	.000	0-0	.000	0	0	0	0.7	0	0	0	0	0	0	1.4
Florida St.	02/13/2024		11:43	1-2	.500	1-2	.500	0-0	.000	0	1	1	0.7	1	0	0	0	0	3	1.5
at North Carolina	02/17/2024		11:21	0-2	.000	0-2	.000	2-2	1.000	1	1	2	0.8	1	0	0	0	0	2	1.6
Virginia	02/19/2024		05:25	2-2	1.000	2-2	1.000	0-0	.000	0	0	0	0.7	0	1	0	0	0	6	1.8
Totals		0	150:52	10-31	.323	10-24	.417	4-4	1.000	1	13	14	0.7	7	14	5	0	4	34	1.8

#### Player Averages

Games Played	Minutes/ game	Points/ game	FG Pct	3FG Pct	FT Pct	Rebounds/ game	Assists/ game	Turnovers/ game	Assist/Turnover ratio	Steals/ game	Blocks/ game
19	7.9	1.8	32.3	41.7	100.0	0.7	0.7	0.3	2.8	0.2	0.0

#### PRODUCTION TRACKER

	This Season
Scored 10+ Points	-
Made Multiple 3FGs	4
Made 3+ 3FGs	1
Led Tech in 3FGM	3
Shot over 40% from 3	5
Played 10+ Minutes	7
Had Multiple Assists	1
Led Tech in Assists	1
Had Multiple Steals	1



SEASON TEAM	GP-GS MIN/AVG	FG-FGA FG%	3FG-3FGA 3FG%	FT-FTA FT%	OFF DEF TOT AVG	PF-FO A TO	BLK STL	PTS AVG
2023-24 VT	19-0 151/7.9	10-31 .323	10-24 .417	4-4 1.000	1 13 14 0.7	7-0 14 5	0 4	34 1.8
TOTAL	19-0 151/7.9	10-31 .323	10-24 .417	4-4 1.000	1 13 14 0.7	7-0 14 5	0 4	34 1.8

# 15 LYNN KIDD

SENIOR Center | 6-10 | 235 | Sociology Gainesville, Florida | Clemson



- Has had two terrific summers of offseason development.
- Rebounding continues to be a point of emphasis for him.
- Played in seven games, totaling eight points in 33 minutes of action as a freshman at Clemson.
- Reclassified from the 2021 recruiting class to 2020.
- No. 77 overall prospect on ESPN's Top-100 list of high school juniors; four-star recruit.
- Chose Clemson over Virginia Tech, Miami, Wake Forest, Auburn and Florida during his initial recruitment.

#### **POINTS**

Season 31 vs. American (12/21/23) 31 vs. American (12/21/23) Career

#### REBOUNDS

15 (2x), last vs. Florida St. (2/13/24) Season 15 (2x), last vs. Florida St. (2/13/24) Career

#### ASSTSTS

Season 3 (4x), last at NC State (1/20/24) Career 3 (5x), last at NC State (1/20/24)

#### **BLOCKS**

2 (2x), last vs. Clemson (1/10/24) Season 2 (6x), last vs. Clemson (1/10/24) Career

2 (4x), last vs. Boston College (1/23/24) Season Career 2 (5x), last vs. Boston College (1/23/24)

#### MINUTES

29 (2x), last at Wake Forest (12/30/23) Season 29 (2x), last at Wake Forest (12/30/23) Career

#### FIELD GOALS MADE

14 vs. American (12/21/23) Season 14 vs. American (12/21/23) Career

#### FIELD GOALS ATTEMPTED

15 (2x), last at Wake Forest (12/30/23) Season 15 (2x), last at Wake Forest (12/30/23) Career

#### **3-PT. FIELD GOALS MADE**

Season Career

#### **3-PT. FIELD GOALS ATTEMPTED**

Season Career

#### FREE THROWS MADE

9 vs. Vermont (12/16/23) Season 9 vs. Vermont (12/16/23) Career

#### FREE THROWS ATTEMPTED

Season 11 vs. Vermont (12/16/23) 11 vs. Vermont (12/16/23)

#### 2023-24 GAME-BY-GAME STATS

				Tota	al	3-Pointe	ers	Free ti	nrows		Rebo	ounds	;							
Opponent	Date	GS	MIN	FG-FGA	PCT	3FG-3FGA	PCT	FT-FTA	PCT	OFF	DEF	тот	AVG	PF	Α	то	BLK	STL	PTS	AVG
Coppin St.	11/06/2023	*	22:53	6-6	1.000	0-0	.000	2-5	.400	3	8	11	11.0	1	0	3	1	0	14	14.0
vs South Carolina	11/10/2023	*	26:28	5-7	.714	0-0	.000	2-2	1.000	1	5	6	8.5	2	2	2	0	2	12	13.0
Campbell	11/15/2023	*	24:48	9-12	.750	0-0	.000	6-7	.857	5	10	15	10.7	2	1	2	0	0	24	16.7
Wofford	11/19/2023	*	20:55	6-8	.750	0-0	.000	8-8	1.000	2	5	7	9.8	1	3	0	1	0	20	17.5
vs Boise St.	11/23/2023	*	28:52	6-8	.750	0-0	.000	7-7	1.000	1	5	6	9.0	2	1	1	0	1	19	17.8
vs Iowa St.	11/24/2023	*	28:32	5-6	.833	0-0	.000	3-3	1.000	1	3	4	8.2	2	2	3	0	1	13	17.0
vs Fla. Atlantic	11/26/2023	*	23:02	4-8	.500	0-0	.000	1-2	.500	1	6	7	8.0	1	0	2	0	0	9	15.9
at Auburn	11/29/2023	*	29:17	2-6	.333	0-0	.000	2-2	1.000	2	5	7	7.9	1	1	2	1	2	6	14.6
Louisville	12/03/2023	*	24:39	8-13	.615	0-0	.000	3-4	.750	0	4	4	7.4	4	1	1	0	0	19	15.1
Valparaiso	12/09/2023	*	22:05	4-7	.571	0-0	.000	6-6	1.000	1	5	6	7.3	0	1	1	0	0	14	15.0
Vermont	12/16/2023	*	23:35	4-7	.571	0-0	.000	9-11	.818	4	7	11	7.6	1	1	3	0	1	17	15.2
American	12/21/2023	*	23:58	14-15	.933	0-0	.000	3-3	1.000	2	9	11	7.9	1	1	0	2	0	31	16.5
at Wake Forest	12/30/2023	*	29:20	7-15	.467	0-0	.000	0-0	.000	1	4	5	7.7	3	3	3	0	0	14	16.3
at Florida St.	01/06/2024	*	25:17	1-5	.200	0-0	.000	0-0	.000	3	5	8	7.7	4	3	3	1	0	2	15.3
Clemson	01/10/2024	*	23:23	3-6	.500	0-0	.000	0-0	.000	0	2	2	7.3	2	1	0	2	1	6	14.7
Miami (FL)	01/13/2024	*	24:30	8-8	1.000	0-0	.000	0-0	.000	1	3	4	7.1	4	2	0	0	1	16	14.8
at Virginia	01/17/2024	*	16:13	1-3	.333	0-0	.000	0-0	.000	0	2	2	6.8	0	2	1	0	0	2	14.0
at NC State	01/20/2024	*	23:57	6-8	.750	0-0	.000	2-2	1.000	0	6	6	6.8	1	3	1	0	2	14	14.0
Boston College	01/23/2024	*	24:59	4-9	.444	0-0	.000	2-2	1.000	0	5	5	6.7	2	0	1	1	2	10	13.8
Georgia Tech	01/27/2024	*	15:32	7-9	.778	0-0	.000	4-4	1.000	3	1	4	6.6	4	1	1	0	0	18	14.0
Duke	01/29/2024	*	22:50	5-9	.556	0-0	.000	2-2	1.000	0	4	4	6.4	2	1	0	1	0	12	13.9
at Miami (FL)	02/03/2024	*	23:36	3-5	.600	0-0	.000	0-0	.000	1	10	11	6.6	3	1	2	1	1	6	13.5
at Notre Dame	02/10/2024	*	15:32	1-3	.333	0-0	.000	0-0	.000	1	0	1	6.4	3	0	0	0	0	2	13.0
Florida St.	02/13/2024	*	28:40	4-9	.444	0-0	.000	4-6	.667	6	9	15	6.8	0	1	1	0	0	12	13.0
at North Carolina	02/17/2024	*	15:21	5-7	.714	0-0	.000	1-1	1.000	1	1	2	6.6	4	0	0	0	0	11	12.9
Virginia	02/19/2024	*	18:25	5-5	1.000	0-0	.000	4-4	1.000	1	6	7	6.6	1	0	0	1	1	14	13.0
Totals		26	606:38	133-204	.652	0-0	.000	71-81	.877	41	130	171	6.6	51	32	33	12	15	337	13.0

**Player Averages** 

Games Played	Minutes/ game	Points/ game	FG Pct	3FG Pct	FT Pct	Rebounds/ game	Assists/ game	Turnovers/ game	Assist/Turnover ratio	Steals/ game	Blocks/ game
26	23.3	13.0	65.2	0.0	87.7	6.6	1.2	1.3	1.0	0.6	0.5

#### PRODUCTION TRACKER

	This Season	Career
Scored 10+ Points	19	23
Scored 20+ Points	3	3
Had 10+ Rebounds	6	7
Had Multiple Blocks	2	6
Led Tech in Blocks	7	13
Had Multiple Steals	4	5
Shot over 50% from the floor	19	48
Shot 5+ Free Throws	7	9
Had Multiple Dunks	13	17



SEASON	TEAM	GP-GS	MIN/AVG	FG-FGA	FG%	3FG-3FGA	3FG%	FT-FTA	FT%	OFF	DEF	TOT	AVG	PF-FO	Α	то	BLK	STL	PTS	AVG
2020-21	CU	7-0	32/4.6	2-6	.333	0-0	.000	4-4	1.000	4	3	7	1.0	6-0	1	2	2	0	8	1.1
2021-22	VT	10-0	25/2.5	3-8	.375	0-0	.000	1-1	1.000	6	5	11	1.1	0-0	0	3	2	0	7	0.7
2022-23	VT	34-5	429/12.6	77-116	.664	0-0	.000	17-29	.586	34	82	116	3.4	53-0	21	21	15	9	171	5.0
2023-24	VT	26-26	607/23.3	133-204	.652	0-0	.000	71-81	.877	41	130	171	6.6	51-0	32	33	12	15	337	13.0
TOTAL F	OR VT	70-31	1060/15.1	213-328	.649	0-0	.000	89-111	.802	81	217	298	4.3	104-0	53	57	29	24	515	7.4
тот	AL	77-31	1093/14.2	215-334	.644	0-0	.000	93-115	.809	85	220	305	4.0	110-0	54	59	31	24	523	6.8

# 23 TYLER NICKEL

#### **SOPHOMORE** Guard | 6-7 | 220 | Sociology Harrisonburg, Virginia | North Carolina



- Every time he shoots the ball, Coach Young believes it's going in.
- · Has a sneaky good pull-up jumper.
- Averaged 2.1 points in 25 games for North Carolina in 2022-23.
- Scored a season-high 16 points (all in the second half), the most off the bench by a Tar Heel on the season, vs. The Citadel; was 5 for 10 from the floor, including 3 for 8 3FGs vs. the Bulldogs.
- Virginia High School League's all-time leading scorer with 2,909 points in 102 games.
- Virginia Player of the Year in 2022.
- Is the first player from East Rockingham High School to play at a Division I school.
- Four-star prospect in the class of 2022 and ranked third in Virginia; picked UNC over Tech in his
  initial recruitment.
- Son of Eric and Jacki Nickel; both played basketball in college.

#### **SEASON/CAREER BESTS**

#### **POINTS**

Season 24 vs. Clemson (1/10/24) Career 24 vs. Clemson (1/10/24)

#### REBOUNDS

Season 7 vs. Coppin State (11/6/23) Career 3 vs. The Citadel (12/13/22)

#### **ASSISTS**

Season 6 vs. Virginia (2/19/24) Career 6 vs. Virginia (2/19/24)

#### **BLOCKS**

Season 3 at UNC (2/17/24) Career 3 at UNC (2/17/24)

#### STEALS

Season 2 (3x), last vs. Florida St. (2/13/24) Career 2 (4x), last vs. Florida St. (2/13/24)

#### **MINUTES**

Season 37 vs. Miami (1/13/24) Career 37 vs. Miami (1/13/24)

#### **FIELD GOALS MADE**

Season 8 vs. Clemson (1/10/24) Career 8 vs. Clemson (1/10/24)

#### FIELD GOALS ATTEMPTED

Season 11 vs. Clemson (1/10/24) Career 11 vs. Clemson (1/10/24)

#### **3-PT. FIELD GOALS MADE**

Season 5 vs. Clemson (1/10/24) Career 5 vs. Clemson (1/10/24)

#### **3-PT. FIELD GOALS ATTEMPTED**

Season 8 vs. Miami (1/13/24) Career 8 (2x), last vs. Miami (1/13/24)

#### **FREE THROWS MADE**

Season 6 at Wake Forest (12/30/23) Career 6 at Wake Forest (12/30/23)

#### FREE THROWS ATTEMPTED

Season 7 (2x), last at Wake Forest (12/30/23) Career 7 (2x), last at Wake Forest (12/30/23)

#### 2023-24 GAME-BY-GAME STATS

				Tot	al	3-Point	ers	Free ti	irows		Rebo	unds	;							
Opponent	Date	GS	MIN	FG-FGA	PCT	3FG-3FGA	PCT	FT-FTA	PCT	OFF	DEF	тот	AVG	PF	Α	то	BLK	STL	PTS	AVG
Coppin St.	11/06/2023		20:06	4-9	.444	2-6	.333	2-2	1.000	3	4	7	7.0	1	1	0	1	0	12	12.0
vs South Carolina	11/10/2023		22:09	0-3	.000	0-2	.000	2-2	1.000	0	0	0	3.5	0	1	0	0	0	2	7.0
Wofford	11/19/2023		22:19	3-3	1.000	3-3	1.000	5-7	.714	1	0	1	2.7	2	2	0	0	2	14	9.3
vs Boise St.	11/23/2023		31:41	5-10	.500	1-4	.250	3-5	.600	1	3	4	3.0	0	2	1	1	1	14	10.5
vs Iowa St.	11/24/2023		27:10	3-7	.429	3-6	.500	1-2	.500	2	1	3	3.0	1	1	2	0	0	10	10.4
vs Fla. Atlantic	11/26/2023		24:24	1-2	.500	0-1	.000	0-0	.000	0	1	1	2.7	1	1	0	0	0	2	9.0
at Auburn	11/29/2023	*	19:29	0-5	.000	0-3	.000	0-0	.000	1	0	1	2.4	3	0	3	0	0	0	7.7
Louisville	12/03/2023	*	24:48	1-6	.167	1-6	.167	0-0	.000	0	2	2	2.4	2	2	0	1	1	3	7.1
Valparaiso	12/09/2023	*	25:43	4-7	.571	4-7	.571	0-0	.000	0	2	2	2.3	1	3	0	0	1	12	7.7
Vermont	12/16/2023	*	29:41	4-9	.444	2-7	.286	3-3	1.000	0	2	2	2.3	2	2	1	0	0	13	8.2
American	12/21/2023	*	29:03	2-7	.286	1-4	.250	0-0	.000	0	0	0	2.1	2	0	1	0	0	5	7.9
at Wake Forest	12/30/2023		28:31	2-4	.500	1-2	.500	6-7	.857	0	2	2	2.1	1	1	0	0	1	11	8.2
at Florida St.	01/06/2024	*	20:14	2-4	.500	1-2	.500	4-5	.800	1	0	1	2.0	1	1	2	0	0	9	8.2
Clemson	01/10/2024		27:59	8-11	.727	5-7	.714	3-4	.750	0	4	4	2.1	1	1	1	1	1	24	9.4
Miami (FL)	01/13/2024	*	37:17	2-10	.200	2-8	.250	0-0	.000	0	1	1	2.1	2	4	2	0	1	6	9.1
at Virginia	01/17/2024		23:57	2-8	.250	2-7	.286	2-2	1.000	0	4	4	2.2	0	1	3	0	0	8	9.1
at NC State	01/20/2024		21:12	4-6	.667	3-5	.600	1-1	1.000	0	0	0	2.1	2	0	0	0	0	12	9.2
Boston College	01/23/2024		20:08	2-4	.500	1-2	.500	0-0	.000	0	0	0	1.9	1	3	0	0	0	5	9.0
Georgia Tech	01/27/2024		22:07	4-7	.571	3-6	.500	0-0	.000	1	2	3	2.0	2	3	0	1	0	11	9.1
Duke	01/29/2024		16:33	0-1	.000	0-1	.000	0-0	.000	0	2	2	2.0	0	1	0	0	1	0	8.7
at Miami (FL)	02/03/2024		23:16	4-8	.500	2-4	.500	0-0	.000	1	1	2	2.0	4	0	1	0	2	10	8.7
at Notre Dame	02/10/2024		20:46	3-5	.600	2-4	.500	1-1	1.000	0	1	1	2.0	2	1	0	0	0	9	8.7
Florida St.	02/13/2024		29:12	6-9	.667	3-4	.750	0-0	.000	1	2	3	2.0	2	0	1	0	2	15	9.0
at North Carolina	02/17/2024		27:40	5-8	.625	4-6	.667	0-0	.000	0	1	1	2.0	1	1	1	3	1	14	9.2
Virginia	02/19/2024		26:29	5-9	.556	2-5	.400	1-2	.500	0	4	4	2.0	1	6	1	0	0	13	9.4
Totals		7	621:53	76-162	.469	48-112	.429	34-43	.791	12	39	51	2.0	35	38	20	8	14	234	9.4

#### Player Averages

Games Played	Minutes/ game	Points/ game	FG Pct	3FG Pct	FT Pct	Rebounds/ game	Assists/ game	Turnovers/ game	Assist/Turnover ratio	Steals/ game	Blocks/ game
25	24.9	9.4	46.9	42.9	79.1	2.0	1.5	0.8	1.9	0.6	0.3

#### PRODUCTION TRACKER

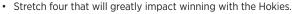
	This Season	Career
Scored 10+ Points	13	14
Led Tech in Scoring	-	-
Made Multiple 3FGs	15	16
Made 3+ 3FGs	8	9
Led Tech in 3FGM	6	6
Shot over 40% from 3	14	17
Had Multiple Assists	9	10
Had Multiple Blocks	1	1
Had Multiple Steals	3	4



SEASON '	TEAM	GP-GS	MIN/AVG	FG-FGA	FG%	3FG-3FGA	3FG%	FT-FTA	FT%	OFF	DEF	тот	AVG	PF-FO	Α	то	BLK	STL	PTS	AVG
2022-23	UNC	25-0	150/6.0	15-40	.375	6-27	.222	16-19	.842	9	7	16	0.6	10-0	7	3	3	3	52	2.1
2023-24	VT	25-7	622/24.9	76-162	.469	48-112	.429	34-43	.791	12	39	51	2.0	35-0	38	20	8	14	234	9.4
TOTAL FO	OR VT	25-7	622/24.9	76-162	.469	48-112	.429	34-43	.791	12	39	51	2.0	35-0	38	20	8	14	234	9.4
TOTA	,L	50-7	772/15.4	91-202	.450	54-139	.388	50-62	.806	21	46	67	1.3	45-0	45	23	11	17	286	5.7

## **31 ROBBIE BERAN**

#### **GRADUATE STUDENT** Forward | 6-9 | 215 | Agricultural and Life Sciences Richmond, Virginia | Northwestern



Last name pronounced: bear-IN

- Strong defender and vocal leader.
- Has learned over the course of his career how to win and close out games.
- Veteran player who has competed in over 100 career games.
- Led Northwestern to its second-ever NCAA tournament appearance in 2023.
- Owner of two dogs: Smokey (chihuahua) and Stella (Labrador retriever/mutt mix); girlfriend owns Ivy (golden retriever), so three dogs total in their household.
- Sister, Annemarie, attends VCOM in Blacksburg.
- · Earned undergraduate degree in learning and organization change in 2022 from Northwestern.
- Close to finishing first master's degree in sports administration from Northwestern.
- Pursuing a master's degree in applied animal behavior and welfare.

# **SEASON/CAREER BESTS**

#### **POINTS**

Season 14 vs. Georgia Tech (1/27/24) 20 (2x), last vs. Prairie View (12/11/22) Career

#### REBOUNDS

Season 13 at Notre Dame (2/10/24) 13 at Notre Dame (2/10/24) Career

#### ASSTSTS

Season 3 (3x), last at Miami (2/3/24) Career 4 (3x), last vs. Illinois (1/7/21)

#### **BLOCKS**

Season 3 (2x), last vs. Virginia (2/19/24) 3 (5x), last vs. Virginia (2/19/24) Career

2 (5x), last at NC State (1/20/24) Season 5 vs. Eastern Illinois (11/9/21) Career

#### MINUTES

34 vs. Boston College (1/23/24) Season 38 vs. Maryland (1/12/22) Career

#### FIELD GOALS MADE

4 (4x), last vs. Virginia (2/19/24) Season 6 (5x), last vs. Prairie View (12/11/22) Career

#### FIELD GOALS ATTEMPTED

7 (5x), last vs. Duke (1/29/24) Season 14 at Illinois (1/18/20) Career

#### **3-PT. FIELD GOALS MADE**

2 (6x), last vs. Virginia (2/19/24) Season 4 vs. Prairie View (12/11/22) Career

#### **3-PT. FIELD GOALS ATTEMPTED**

5 (2x), last vs. Duke (1/29/24) Season 11 vs. Indiana (2/15/23) Career

#### **FREE THROWS MADE**

5 vs. Georgia Tech (1/27/24) Season 10 vs. Chicago State (11/7/22) Career

#### FREE THROWS ATTEMPTED

Season 6 vs. Georgia Tech (1/27/24) 11 vs. Chicago State (11/7/22)

#### 2023-24 GAME-BY-GAME STATS

				Tot	al	3-Point	ers	Free ti	nrows	ı	Rebo	unds	;							
Opponent	Date	GS	MIN	FG-FGA	PCT	3FG-3FGA	PCT	FT-FTA	PCT	OFF	DEF	TOT	AVG	PF	Α	то	BLK	STL	PTS	AVG
Coppin St.	11/06/2023	*	14:47	1-4	.250	0-2	.000	0-0	.000	1	1	2	2.0	4	0	3	1	0	2	2.0
vs South Carolina	11/10/2023	*	17:11	3-5	.600	1-3	.333	0-0	.000	1	0	1	1.5	0	1	0	1	0	7	4.5
Campbell	11/15/2023	*	27:49	2-5	.400	0-2	.000	2-2	1.000	0	3	3	2.0	1	1	0	2	2	6	5.0
Wofford	11/19/2023	*	23:25	1-3	.333	0-1	.000	1-2	.500	0	4	4	2.5	4	1	3	3	1	3	4.5
vs Boise St.	11/23/2023	*	28:22	1-3	.333	0-0	.000	2-2	1.000	0	3	3	2.6	4	1	1	2	1	4	4.4
vs Iowa St.	11/24/2023	*	15:54	1-4	.250	0-2	.000	2-2	1.000	1	1	2	2.5	4	0	0	0	0	4	4.3
vs Fla. Atlantic	11/26/2023	*	17:01	0-2	.000	0-0	.000	0-0	.000	1	1	2	2.4	0	1	0	0	2	0	3.7
at Auburn	11/29/2023	*	10:48	0-1	.000	0-1	.000	2-2	1.000	0	2	2	2.4	5	0	1	1	0	2	3.5
Louisville	12/03/2023	*	12:47	1-7	.143	0-4	.000	0-0	.000	0	1	1	2.2	0	0	0	1	0	2	3.3
Valparaiso	12/09/2023		21:13	3-6	.500	2-4	.500	1-2	.500	1	3	4	2.4	1	3	3	1	0	9	3.9
Vermont	12/16/2023		18:43	1-4	.250	1-3	.333	0-0	.000	1	6	7	2.8	2	2	1	1	2	3	3.8
American	12/21/2023		20:37	3-3	1.000	1-1	1.000	0-0	.000	1	3	4	2.9	2	2	0	1	2	7	4.1
at Wake Forest	12/30/2023		16:42	3-6	.500	2-4	.500	0-0	.000	0	2	2	2.8	4	2	2	2	0	8	4.4
at Florida St.	01/06/2024		25:14	1-3	.333	0-2	.000	0-0	.000	0	3	3	2.9	4	0	2	1	0	2	4.2
Clemson	01/10/2024	*	18:06	3-4	.750	2-3	.667	0-0	.000	2	6	8	3.2	2	0	2	0	0	8	4.5
Miami (FL)	01/13/2024	*	24:58	3-7	.429	2-5	.400	0-0	.000	2	3	5	3.3	5	0	1	0	1	8	4.7
at Virginia	01/17/2024	*	18:39	4-7	.571	2-4	.500	0-0	.000	0	6	6	3.5	4	0	2	1	0	10	5.0
at NC State	01/20/2024	*	24:44	3-4	.750	1-1	1.000	4-4	1.000	0	3	3	3.4	3	0	1	1	2	11	5.3
Boston College	01/23/2024	*	34:28	3-5	.600	1-2	.500	2-2	1.000	1	1	2	3.4	3	2	1	0	1	9	5.5
Georgia Tech	01/27/2024	*	26:27	4-7	.571	1-3	.333	5-6	.833	1	8	9	3.7	3	2	1	0	0	14	6.0
Duke	01/29/2024	*	31:34	3-7	.429	1-5	.200	0-0	.000	0	2	2	3.6	3	3	0	1	1	7	6.0
at Miami (FL)	02/03/2024	*	29:33	4-5	.800	1-2	.500	1-2	.500	2	1	3	3.5	2	3	0	1	0	10	6.2
at Notre Dame	02/10/2024	*	32:21	3-6	.500	1-2	.500	1-2	.500	1	12	13	4.0	4	1	1	0	0	8	6.3
Florida St.	02/13/2024	*	13:53	1-4	.250	0-2	.000	0-0	.000	1	3	4	4.0	4	0	0	1	0	2	6.1
at North Carolina	02/17/2024	*	17:04	0-2	.000	0-1	.000	0-0	.000	0	1	1	3.8	4	1	0	0	1	0	5.8
Virginia	02/19/2024	*	28:06	4-4	1.000	2-2	1.000	3-3	1.000	1	3	4	3.8	0	0	1	3	0	13	6.1
Totals		21	570:26	56-118	.475	21-61	.344	26-31	.839	18	82	100	3.8	72	26	26	25	16	159	6.1

#### **Player Averages**

Games Played	Minutes/ game	Points/ game	FG Pct	3FG Pct	FT Pct	Rebounds/ game	Assists/ game	Turnovers/ game	Assist/Turnover ratio	Steals/ game	Blocks/ game
26	21.9	6.1	47.5	34.4	83.9	3.8	1.0	1.0	1.0	0.6	1.0

#### PRODUCTION TRACKER

	This Season	Career
Scored 10+ Points	5	29
Scored 20+ Points	-	2
Led Tech in Scoring	-	-
Had 10+ Rebounds	1	4
Led Tech in Rebounding	4	4
Had a Double-Double	-	2
Shot over 50% from the floor	12	41
Made 3+ 3FGs	-	7
Shot 5+ Free Throws	1	3



SEASON	TEAM	GP-GS	MIN/AVG	FG-FGA	FG%	3FG-3FGA	3FG%	FT-FTA	FT%	OFF	DEF	тот	AVG	PF-FO	Α	то	BLK	STL	PTS	AVG
2019-20	NU	31-18	590/19.0	55-141	.390	20-50	.400	26-40	.650	26	78	104	3.4	73-3	19	26	17	5	156	5.0
2020-21	NU	24-18	485/20.2	48-108	.444	20-57	.351	20-30	.667	10	55	65	2.7	62-3	26	15	10	7	136	5.7
2021-22	NU	31-30	677/21.8	73-156	.468	30-82	.366	21-28	.750	29	103	132	4.3	75-5	20	21	23	21	197	6.4
2022-23	NU	34-34	875/25.7	80-217	.369	39-113	.345	56-66	.848	39	114	153	4.5	69-0	21	21	24	18	255	7.5
2023-24	VT	26-21	570/21.9	56-118	.475	21-61	.344	26-31	.839	18	82	100	3.8	72-2	26	26	25	16	159	6.1
TOTAL F	OR VT	26-21	570/21.9	56-118	.475	21-61	.344	26-31	.839	18	82	100	3.8	72-2	26	26	25	16	159	6.1
тот	AL	146-121	3197/21.9	312-740	.422	130-363	.358	149-195	.764	122	432	554	3.8	351-13	112	109	99	67	903	6.2

# **33 MICHAEL WARD**

**SOPHOMORE** Guard | 6-2 | 175 | Business Bethesda, Maryland | Walt Whitman

- Recruited as a preferred walk-on.
- Appeared in six games, logging a total of six minutes in 2022-23.
- Averaged 15.1 points, 5.7 rebounds, 1.9 assists, and 1.4 steals per game for Whitman in 2021-22.
- Shot 38% from 3-point range (57-149) and helped lead the Vikings to a 13-9 overall record and a berth in the 4A West Regional semifinals.
- · Named First-Team 4A South Division and to the Montgomery County 4A South All-Division Team.



#### **POINTS**

- Season
- Career

#### REBOUNDS

Season

Career

#### **ASSISTS**

- Season
- Career -

#### **BLOCKS**

Season

Career -

#### Season

Career

MINUTES

Season 1 (2x), last vs. Virginia (2/19/24) Career 2 vs. Dayton (12/7/22)

#### FIELD GOALS MADE

Season Career

#### FIELD GOALS ATTEMPTED

Season 1 vs. Virginia (2/19/24) Career 2 at Louisville (2/28/23)

#### **3-PT. FIELD GOALS MADE**

Season -Career -

#### **3-PT. FIELD GOALS ATTEMPTED**

Season 1 vs. Virginia (2/19/24) Career 1 (2x), last vs. Virginia (2/19/24)

#### **FREE THROWS MADE**

Season -Career -

#### **FREE THROWS ATTEMPTED**

Season Career

#### 2023-24 GAME-BY-GAME STATS

				Tota	al	3-Pointe	ers	Free th	rows		Rebou	ınds	5							
Opponent	Date	GS	MIN	FG-FGA	PCT	3FG-3FGA	PCT	FT-FTA	PCT	OFF	DEF 1	ОТ	AVG	PF	Α	то	BLK	STL	PTS	AVG
Valparaiso	12/09/2023		00:52	0-0	.000	0-0	.000	0-0	.000	0	0	0	0.0	0	0	0	0	0	0	0.0
American	12/21/2023		00:13	0-0	.000	0-0	.000	0-0	.000	0	0	0	0.0	0	0	0	0	0	0	0.0
Virginia	02/19/2024		01:19	0-1	.000	0-1	.000	0-0	.000	0	0	0	0.0	0	0	0	0	0	0	0.0
Totals		0	02:24	0-1	.000	0-1	.000	0-0	.000	0	0	0	0.0	0	0	0	0	0	0	0.0

#### **Player Averages**

Games Played	Minutes/ game	Points/ game	FG Pct	3FG Pct	FT Pct	Rebounds/ game	Assists/ game	Turnovers/ game	Assist/Turnover ratio	Steals/ game	Blocks/ game
3	0.8	0.0	0.0	0.0	0.0	0.0	0.0	0.0	0.0	0.0	0.0

#### **PRODUCTION TRACKER**

	This Season
Scored 5+ Points	-
Scored 10+ Points	-
Made Multiple 3FGs	-
Made 3+ 3FGs	-
Led Tech in 3FGM	-
Shot over 40% from 3	-
Played 5+ Minutes	-
Had Multiple Assists	-
Had Multiple Steals	-



SEASON	TEAM	GP-GS	MIN/AVG	FG-FGA	FG%	3FG-3FGA	3FG%	FT-FTA	FT%	OFF D	EF	TOT AVO	PF-FO	AΤ	O BLK	STL	PTS AVG
2022-23	VT	6-0	6/1.0	0-2	.000	0-1	.000	0-0	.000	0	0	0.0	0-0	0	1 0	0	0.0
2023-24	VT	3-0	2/0.8	0-1	.000	0-1	.000	0-0	.000	0	0	0 0.0	0-0	0	0 0	0	0.0
TOTA	۱L	9-0	9/1.0	0-3	.000	0-2	.000	0-0	.000	0	0	0 0.0	0-0	0	1 0	0	0.0

## 34 MYLYJAEL POTEAT

**SENIOR** Forward | 6-9 | 265 | Sociology Reidsville, North Carolina | Rice



**POINTS** 

Season 18 vs. Georgia Tech (1/27/24) Career 18 (2x), last vs. Georgia Tech (1/27/24)

REBOUNDS

Season 8 at UNC (2/17/24) Career 11 vs. Ohio (3/19/22)

ASSISTS

Season 2 (4x), last vs. Virginia (2/19/24) Career 3 vs. Jarvis Christian (2/8/22)

**BLOCKS** 

Season 2 (2x), last vs. Georgia Tech (1/27/24) Career 2 (2x), last vs. Georgia Tech (1/27/24)

STEALS

Season 2 at Miami (2/3/24) Career 2 (2x), last at Miami (2/3/24)

MINUTES

Season 23 vs. Georgia Tech (1/27/24) Career 25 vs. Clemson (1/4/23)

**FIELD GOALS MADE** 

Season 6 (2x), last at Notre Dame (2/10/24) Career 7 at Western Kentucky (1/13/22)

FIELD GOALS ATTEMPTED

Season 9 vs. Georgia Tech (1/27/24) Career 10 at Western Kentucky (1/13/22)

3-PT. FIELD GOALS MADE

Season -Career -

**3-PT. FIELD GOALS ATTEMPTED** 

Season Career

1 at UAB (1/23/21)

FREE THROWS MADE

Season 6 (2x), last vs. Georgia Tech (1/27/24) Career 9 at Louisiana Tech (1/27/22)

**FREE THROWS ATTEMPTED** 

Season 8 at NC State (1/20/24) Career 10 at Louisiana Tech (1/27/22)

- Has drawn high praise from Coach Young since arriving in Blacksburg – credits his footwork and hands.

  Name pronounced: muh-LIE-juhl POH-teet
- Going into his senior season in the best shape he's ever been.
- Dialed up a season-high 15 points in Tech's 79-72 win over Pitt in 2022-23.
- All-ACC Academic Team honoree in 2022-23.
- Finished with a 64.2% field-goal percentage in his first season in Blacksburg.
- Tallied 311 career points and 172 career rebounds at Rice.
- Averaged 6.8 points and 3.7 rebounds per game for his career as an Owl.
- Recorded a pair of double-doubles in 2021-22.
- Connected on 70.2% (87-124) of his attempts from the floor in two seasons at Rice.
- One of five players to play all 33 games for the Owls in 2021-22.
- His 62.0 field-goal percentage was the seventh-highest in a season in program history in 2021-22.
- Reached double-figure scoring 14 times in 2021-22, leading the Owls in scoring and rebounding five times.

#### 2023-24 GAME-BY-GAME STATS

				Tot	al	3-Point	ers	Free tl	nrows		Rebo	und	5							
Opponent	Date	GS	MIN	FG-FGA	PCT	3FG-3FGA	PCT	FT-FTA	PCT	OFF	DEF	тот	AVG	PF	Α	то	BLK	STL	PTS	AVG
Coppin St.	11/06/2023		15:25	4-5	.800	0-0	.000	1-2	.500	1	2	3	3.0	1	1	0	0	0	9	9.0
vs South Carolina	11/10/2023		13:30	3-3	1.000	0-0	.000	3-4	.750	1	0	1	2.0	2	0	1	0	1	9	9.0
Campbell	11/15/2023		14:18	3-4	.750	0-0	.000	2-2	1.000	2	1	3	2.3	1	0	1	0	0	8	8.7
Wofford	11/19/2023		14:19	2-3	.667	0-0	.000	0-0	.000	3	2	5	3.0	2	2	2	0	1	4	7.5
vs Boise St.	11/23/2023		10:51	2-2	1.000	0-0	.000	0-0	.000	1	0	1	2.6	3	1	0	1	0	4	6.8
vs Iowa St.	11/24/2023		10:57	0-1	.000	0-0	.000	1-2	.500	2	0	2	2.5	0	1	0	1	0	1	5.8
vs Fla. Atlantic	11/26/2023		15:12	2-3	.667	0-0	.000	2-4	.500	0	2	2	2.4	0	1	1	0	1	6	5.9
at Auburn	11/29/2023		09:11	1-4	.250	0-0	.000	2-2	1.000	1	1	2	2.4	2	0	0	0	0	4	5.6
Louisville	12/03/2023		15:13	3-4	.750	0-0	.000	1-1	1.000	0	2	2	2.3	2	1	0	0	0	7	5.8
Valparaiso	12/09/2023		13:09	3-4	.750	0-0	.000	0-0	.000	2	4	6	2.7	2	2	0	0	0	6	5.8
Vermont	12/16/2023		10:36	2-3	.667	0-0	.000	0-0	.000	0	1	1	2.5	1	1	0	0	0	4	5.6
American	12/21/2023		09:09	1-1	1.000	0-0	.000	3-5	.600	0	2	2	2.5	2	2	0	0	0	5	5.6
at Wake Forest	12/30/2023		06:43	1-2	.500	0-0	.000	0-0	.000	0	1	1	2.4	1	0	0	0	0	2	5.3
at Florida St.	01/06/2024		10:31	1-2	.500	0-0	.000	0-0	.000	1	5	6	2.6	5	0	0	0	0	2	5.1
Clemson	01/10/2024		18:02	2-4	.500	0-0	.000	1-2	.500	1	2	3	2.7	2	0	1	0	0	5	5.1
Miami (FL)	01/13/2024		15:03	1-2	.500	0-0	.000	0-0	.000	1	2	3	2.7	1	0	0	2	0	2	4.9
at Virginia	01/17/2024		20:10	1-3	.333	0-0	.000	0-0	.000	3	2	5	2.8	2	1	1	0	0	2	4.7
at NC State	01/20/2024		15:04	1-2	.500	0-0	.000	6-8	.750	1	1	2	2.8	2	0	0	0	1	8	4.9
Boston College	01/23/2024		14:55	3-4	.750	0-0	.000	2-2	1.000	3	1	4	2.8	2	1	0	1	0	8	5.1
Georgia Tech	01/27/2024		23:17	6-9	.667	0-0	.000	6-6	1.000	1	5	6	3.0	2	1	1	2	0	18	5.7
Duke	01/29/2024		17:10	2-5	.400	0-0	.000	0-2	.000	3	3	6	3.1	2	1	2	0	0	4	5.6
at Miami (FL)	02/03/2024		15:09	3-4	.750	0-0	.000	2-3	.667	0	1	1	3.0	4	0	1	0	2	8	5.7
at Notre Dame	02/10/2024		18:32	6-8	.750	0-0	.000	2-3	.667	3	2	5	3.1	2	1	2	0	0	14	6.1
Florida St.	02/13/2024		10:27	0-1	.000	0-0	.000	0-0	.000	0	0	0	3.0	0	0	0	0	1	0	5.8
at North Carolina	02/17/2024		21:26	5-8	.625	0-0	.000	5-5	1.000	2	6	8	3.2	3	0	1	0	0	15	6.2
Virginia	02/19/2024		17:48	5-7	.714	0-0	.000	1-4	.250	1	1	2	3.2	1	2	0	0	1	11	6.4
Totals		0	376:08	63-98	.643	0-0	.000	40-57	.702	33	49	82	3.2	47	19	14	7	8	166	6.4

#### **Player Averages**

Games Played	Minutes/ game	Points/ game	FG Pct	3FG Pct	FT Pct	Rebounds/ game	Assists/ game	Turnovers/ game	Assist/Turnover ratio	Steals/ game	Blocks/ game
26	14.5	6.4	64.3	0.0	70.2	3.2	0.7	0.5	1.4	0.3	0.3

#### PRODUCTION TRACKER

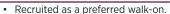
	This Season	Career
Scored 10+ Points	4	21
Had 10+ Rebounds	-	2
Had Multiple Blocks	2	2
Led Tech in Blocks	4	5
Had Multiple Steals	1	2
Shot over 50% from the floor	21	64
Played 10+ Minutes	23	68
Shot 5+ Free Throws	4	15
Had Multiple Dunks	3	6



SEASON	TEAM	GP-GS	MIN/AVG	FG-FGA	FG%	3FG-3FGA	3FG%	FT-FTA	FT%	OFF	DEF	тот	AVG	PF-FO	Α	то	BLK	STL	PTS	AVG
2020-21	Rice	13-0	131/10.1	19-29	.655	0-1	.000	20-25	.800	11	24	35	2.7	25-0	6	15	4	3	58	4.5
2021-22	Rice	33-3	454/13.8	93-150	.620	0-0	.000	67-99	.677	58	79	137	4.2	67-1	12	40	8	4	253	7.7
2022-23	VT	34-0	297/8.7	34-53	.642	0-0	.000	49-66	.742	28	39	67	2.0	49-0	10	16	5	5	117	3.4
2023-24	VT	26-0	376/14.5	63-98	.643	0-0	.000	40-57	.702	33	49	82	3.2	47-1	19	14	7	8	166	6.4
TOTAL F	OR VT	60-0	673/11.2	97-151	.642	0-0	.000	89-123	.724	61	88	149	2.5	96-1	29	30	12	13	283	4.7
тот	٩L	106-3	1257/11.9	209-330	.633	0-1	.000	176-247	.713	130	191	321	3.0	188-2	47	85	24	20	594	5.6

# **55 CONNER VENABLE**

FRESHMAN Guard | 6-3 | 190 | Multimedia Journalism and Architecture Washington, D.C. | The Heights School



- Two-time WCAC All-Conference Honorable Mention in 2021-22 and 2022-2023 at The Heights School in Potomac, Md.
- As the Cavaliers' leading scorer, averaged 25.5 points, 7.2 rebounds, 6.5 assists, 4.1 steals per game across a three-year career at The Heights School.
- Led the Cavaliers to their first WCAC win in two years.
- Brother Ra'Mond Hines played at Georgetown (2014-18) and competed in the 2015 NCAA tournament.

# **SEASON/CAREER BESTS**

#### **POINTS**

- Season
- Career

#### REBOUNDS

Season 1 vs. Valparaiso (12/9/23) 1 vs. Valparaiso (12/9/23) Career

#### **ASSISTS**

- Season
- Career

#### **BLOCKS**

Season

Career

Season Career

MINUTES

2 vs. Vermont (12/16/23) Season 2 vs. Vermont (12/16/23) Career

#### FIELD GOALS MADE

Season Career

#### FIELD GOALS ATTEMPTED

Season 1 (2x), last vs. Virginia (2/19/24) Career 1 (2x), last vs. Virginia (2/19/24)

#### **3-PT. FIELD GOALS MADE**

Season Career

#### **3-PT. FIELD GOALS ATTEMPTED**

Season 1 vs. Virginia (2/19/24) 1 vs. Virginia (2/19/24)

#### **FREE THROWS MADE**

Season Career

#### FREE THROWS ATTEMPTED

Season 3 vs. Vermont (12/16/23) 3 vs. Vermont (12/16/23)

#### 2023-24 GAME-BY-GAME STATS

				Tota	al	3-Pointe	ers	Free th	rows		Rebo	unds	5							
Opponent	Date	GS	MIN	FG-FGA	PCT	3FG-3FGA	PCT	FT-FTA	PCT	OFF	DEF	тот	AVG	PF	Α.	το ι	BLK	STL F	PTS	AVG
Valparaiso	12/09/2023		00:52	0-1	.000	0-0	.000	0-0	.000	1	0	1	1.0	0	0	0	0	0	0	0.0
Vermont	12/16/2023		01:32	0-0	.000	0-0	.000	0-3	.000	0	0	0	0.5	0	0	0	0	0	0	0.0
American	12/21/2023		00:13	0-0	.000	0-0	.000	0-0	.000	0	0	0	0.3	0	0	0	0	0	0	0.0
Virginia	02/19/2024		01:19	0-1	.000	0-1	.000	0-0	.000	0	0	0	0.3	0	0	0	0	0	0	0.0
Totals		0	03:56	0-2	.000	0-1	.000	0-3	.000	1	0	1	0.3	0	0	0	0	0	0	0.0

Player Averages

Games Played	Minutes/ game	Points/ game	FG Pct	3FG Pct	FT Pct	Rebounds/ game	Assists/ game	Turnovers/ game	Assist/Turnover ratio	Steals/ game	Blocks/ game
4	1.0	0.0	0.0	0.0	0.0	0.3	0.0	0.0	0.0	0.0	0.0

#### PRODUCTION TRACKER

	This Season
Scored 5+ Points	-
Scored 10+ Points	-
Made Multiple 3FGs	-
Made 3+ 3FGs	-
Led Tech in 3FGM	-
Shot over 40% from 3	-
Played 5+ Minutes	-
Had Multiple Assists	-
Had Multiple Steals	-



SEASON	TEAM	GP-GS	MIN/AVG	FG-FGA	FG%	3FG-3FGA	3FG%	FT-FTA	FT%	OFF D	EF 1	TOT AVG	PF-FO A TO	BLK STL	PTS AVG
2023-24	VT	4-0	4/1.0	0-2	.000	0-1	.000	0-3	.000	1	0	1 0.3	0-0 0 0	0 0	0.0
TOTA	۱L	4-0	4/1.0	0-2	.000	0-1	.000	0-3	.000	1	0	1 0.3	0-0 0 0	0 0	0.0

#### **COMBINED TEAM STATS**

#### **Game Records**

Record	Overall	Home	Away	Neutral
ALL GAMES	15-11	12-2	1-7	2-2
CONFERENCE	7-8	6-2	1-6	0-0
NON-CONFERENCE	8-3	6-0	0-1	2-2

#### Score by Periods

Team	1st	2nd	ОТ	тот
Virginia Tech	910	1030	0	1940
Opponents	805	1004	0	1809

#### **Team Box Score**

ı ca	III BUX SCULE																					
NI.	Player				Tota	l	3-Poi	nt	F-Thr	ow		Rebo	unds									
NO.	Piayer	GP-GS	MIN	AVG	FG-FGA	FG%	3FG-3FGA	3FG%	FT-FTA	FT%	OFF	DEF	TOT	AVG	PF	DQ	Α	то	BLK	STL	PTS	AVG
3	PEDULLA, Sean	24-24	741:60	30.9	117-296	.395	43-126	.341	88-111	.793	15	84	99	4.1	53	1	104	85	1	23	365	15.2
0	CATTOOR, Hunter	25-25	815:47	32.6	104-220	.473	66-154	.429	76-85	.894	5	66	71	2.8	52	1	47	28	4	24	350	14.0
15	KIDD, Lynn	26-26	606:38	23.3	133-204	.652	0-0	.000	71-81	.877	41	130	171	6.6	51	0	32	33	12	15	337	13.0
23	NICKEL, Tyler	25-7	621:53	24.9	76-162	.469	48-112	.429	34-43	.791	12	39	51	2.0	35	0	38	20	8	14	234	9.4
34	POTEAT, Mylyjael	26-0	376:08	14.5	63-98	.643	0-0	.000	40-57	.702	33	49	82	3.2	47	1	19	14	7	8	166	6.4
2	COLLINS, MJ	24-20	659:27	27.5	54-173	.312	17-72	.236	25-27	.926	11	51	62	2.6	29	0	61	29	2	20	150	6.3
31	BERAN, Robbie	26-21	570:26	21.9	56-118	.475	21-61	.344	26-31	.839	18	82	100	3.8	72	2	26	26	25	16	159	6.1
4	LONG, Mekhi	18-5	332:34	18.5	26-62	.419	0-12	.000	15-30	.500	22	66	88	4.9	41	2	18	20	6	8	67	3.7
11	CAMDEN, John	10-0	59:10	5.9	7-19	.368	7-15	.467	5-7	.714	4	10	14	1.4	5	0	2	6	0	1	26	2.6
10	RECHSTEINER, Brandon	23-2	228:46	9.9	15-41	.366	8-31	.258	6-8	.750	2	15	17	0.7	16	0	33	18	0	4	44	1.9
13	YOUNG, Jaydon	19-0	150:52	7.9	10-31	.323	10-24	.417	4-4	1.000	1	13	14	0.7	7	0	14	5	0	4	34	1.8
5	WESSLER, Patrick	9-0	29:59	3.3	3-9	.333	0-1	.000	2-4	.500	3	7	10	1.1	4	0	1	0	4	0	8	0.9
33	WARD, Michael	3-0	02:24	0.8	0-1	.000	0-1	.000	0-0	.000	0	0	0	0.0	0	0	0	0	0	0	0	0.0
55	VENABLE, Conner	4-0	03:56	1.0	0-2	.000	0-1	.000	0-3	.000	1	0	1	0.3	0	0	0	0	0	0	0	0.0
Tea	m										35	31	66					12				
Tot	al	26	5200		664-1436	.462	220-610	.361	392-491	.798	203	643	846	32.5	412	7	395	296	69	137	1940	74.6
Op	ponents	26	5200		658-1483	.444	170-507	.335	323-445	.726	237	584	821	31.6	442	7	325	309	77	168	1809	69.6

#### **Team Statistics**

	VT	OP
Scoring	1940	1809
Points per game	74.6	69.
Scoring margin	+5.0	
Field goals-att	664-1436	658-1483
Field goal pct	.462	.44
3 point fg-att	220-610	170-50
3-point FG pct	.361	.33
3-pt FG made per game	8.5	6.5
Free throws-att	392-491	323-44!
Free throw pct	.798	.72
F-Throws made per game	15.1	12.4
Rebounds	846	82:
Rebounds per game	32.5	31.
Rebounding margin	+1.0	
Assists	395	32
Assists per game	15.2	12.
Turnovers	296	309
Turnovers per game	11.4	11.
Turnover margin	+0.5	
Assist/turnover ratio	1.3	1.
Steals	137	16
Steals per game	5.3	6.
Blocks	69	7
Blocks per game	2.7	3.
Winning streak	1	
Home win streak	2	
Attendance	106717	9097
Home games-Avg/Game	14-7623	8-1137
Neutral site-Avg/Game	-	4-358

#### **Team Results**

ream Results				
Date	Opponent		Score	Att.
11/06/2023	Coppin St.	W	100-55	8925
11/10/2023	vs South Carolina	L	77-79	6783
11/15/2023	Campbell	W	60-44	5899
11/19/2023	Wofford	W	98-76	4582
11/23/2023	vs Boise St.	W	82-75	2458
11/24/2023	vs Iowa St.	W	71-62	2579
11/26/2023	vs Fla. Atlantic	L	50-84	2528
11/29/2023	at Auburn	L	57-74	9121
12/03/2023	Louisville	W	75-68	8925
12/09/2023	Valparaiso	W	71-50	6107
12/16/2023	Vermont	W	73-51	4918
12/21/2023	American	W	77-55	4886
12/30/2023	at Wake Forest	L	63-86	10055
01/06/2024	at Florida St.	L	74-77	5025
01/10/2024	Clemson	W	87-72	8925
01/13/2024	Miami (FL)	L	71-75	8925
01/17/2024	at Virginia	L	57-65	14547
01/20/2024	at NC State	W	84-78	15850
01/23/2024	Boston College	W	76-71	8925
01/27/2024	Georgia Tech	W	91-67	8925
01/29/2024	Duke	L	67-77	8925
02/03/2024	at Miami (FL)	L	74-82	7234
02/10/2024	at Notre Dame	L	66-74	7394
02/13/2024	Florida St.	W	83-75	8925
02/17/2024	at North Carolina	L	81-96	21750
02/19/2024	Virginia	W	75-41	8925

27

#### **COMBINED TEAM STATS (ACC ONLY)**

#### **Game Records**

danie Necorus				
Record	Overall	Home	Away	Neutral
ALL GAMES	7-8	6-2	1-6	0-0
CONFERENCE	7-8	6-2	1-6	0-0
NON-CONFERENCE	0-0	0-0	0-0	0-0

	Score by Periods				
ral	Team	1st	2nd	ОТ	тот
0-0	Virginia Tech	523	601	0	1124
0-0	Opponents	494	610	0	1104

#### **Team Box Score**

N.	Diaves				Tota	ı	3-Poir	nt	F-Thr	ow		Rebo	ounds	;								
NO.	Player	GP-GS	MIN	AVG	FG-FGA	FG%	3FG-3FGA	3FG%	FT-FTA	FT%	OFF	DEF	TOT	AVG	PF	DQ	Α	то	BLK	STL	PTS	AVG
3	PEDULLA, Sean	15-15	488:15	32.5	77-192	.401	30-90	.333	59-75	.787	11	53	64	4.3	37	1	66	62	1	14	243	16.2
0	CATTOOR, Hunter	14-14	477:39	34.1	60-117	.513	36-76	.474	37-41	.902	4	38	42	3.0	26	0	31	14	1	15	193	13.8
15	KIDD, Lynn	15-15	332:14	22.1	68-114	.596	0-0	.000	22-25	.880	18	62	80	5.3	37	0	19	14	7	8	158	10.5
23	NICKEL, Tyler	15-3	370:09	24.7	50-100	.500	32-69	.464	18-22	.818	4	26	30	2.0	22	0	25	12	6	10	150	10.0
2	COLLINS, MJ	15-13	466:13	31.1	41-118	.347	16-56	.286	16-18	.889	8	37	45	3.0	20	0	44	21	1	8	114	7.6
31	BERAN, Robbie	15-13	354:36	23.6	40-78	.513	16-42	.381	16-19	.842	11	55	66	4.4	45	1	14	14	12	6	112	7.5
34	POTEAT, Mylyjael	15-0	239:31	16.0	40-65	.615	0-0	.000	26-36	.722	20	34	54	3.6	31	1	8	9	5	5	106	7.1
4	LONG, Mekhi	7-2	123:09	17.6	9-23	.391	0-6	.000	5-12	.417	7	25	32	4.6	10	0	4	7	6	2	23	3.3
11	CAMDEN, John	3-0	08:54	3.0	1-3	.333	1-3	.333	2-2	1.000	0	1	1	0.3	2	0	1	1	0	0	5	1.7
13	YOUNG, Jaydon	10-0	52:49	5.3	3-8	.375	3-8	.375	2-2	1.000	1	5	6	0.6	3	0	3	1	0	0	11	1.1
10	RECHSTEINER, Brandon	12-0	71:42	6.0	4-12	.333	1-9	.111	0-0	.000	0	9	9	0.8	6	0	5	11	0	1	9	0.8
33	WARD, Michael	1-0	01:19	1.3	0-1	.000	0-1	.000	0-0	.000	0	0	0	0.0	0	0	0	0	0	0	0	0.0
55	VENABLE, Conner	1-0	01:19	1.3	0-1	.000	0-1	.000	0-0	.000	0	0	0	0.0	0	0	0	0	0	0	0	0.0
5	WESSLER, Patrick	4-0	12:08	3.0	0-2	.000	0-1	.000	0-0	.000	1	1	2	0.5	3	0	0	0	2	0	0	0.0
Tea	ım										17	13	30					8				
Tot	tal	15	3000		393-834	.471	135-362	.373	203-252	.806	102	359	461	30.7	242	3	220	174	41	69	1124	74.9
Op	ponents	15	3000		400-875	.457	98-280	.350	206-270	.763	144	343	487	32.5	249	5	201	165	44	103	1104	73.6

#### **Team Statistics**

	VT	OPI
Scoring	1124	1104
Points per game	74.9	73.6
Scoring margin	+1.3	-
Field goals-att	393-834	400-875
Field goal pct	.471	.457
3 point fg-att	135-362	98-280
3-point FG pct	.373	.350
3-pt FG made per game	9.0	6.5
Free throws-att	203-252	206-270
Free throw pct	.806	.763
F-Throws made per game	13.5	13.7
Rebounds	461	487
Rebounds per game	30.7	32.5
Rebounding margin	-1.7	
Assists	220	201
Assists per game	14.7	13.4
Turnovers	174	165
Turnovers per game	11.6	11.0
Turnover margin	-0.6	
Assist/turnover ratio	1.3	1.2
Steals	69	103
Steals per game	4.6	6.9
Blocks	41	44
Blocks per game	2.7	2.9
Winning streak	1	
Home win streak	2	
Attendance	71400	81855
Home games-Avg/Game	8-8925	7-11694
Neutral site-Avg/Game	-	0-0

#### **Team Results**

ream nesures				
Date	Opponent		Score	Att.
12/03/2023	Louisville	W	75-68	8925
12/30/2023	at Wake Forest	L	63-86	10055
01/06/2024	at Florida St.	L	74-77	5025
01/10/2024	Clemson	W	87-72	8925
01/13/2024	Miami (FL)	L	71-75	8925
01/17/2024	at Virginia	L	57-65	14547
01/20/2024	at NC State	W	84-78	15850
01/23/2024	Boston College	W	76-71	8925
01/27/2024	Georgia Tech	W	91-67	8925
01/29/2024	Duke	L	67-77	8925
02/03/2024	at Miami (FL)	L	74-82	7234
02/10/2024	at Notre Dame	L	66-74	7394
02/13/2024	Florida St.	W	83-75	8925
02/17/2024	at North Carolina	L	81-96	21750
02/19/2024	Virginia	W	75-41	8925

## TEAM GAME-BY-GAME

				Total		3-Pointe	ers	Free th	rows		Rebo	unds	;							
Opponent	Date	Score		FG-FGA	PCT	3FG-3FGA	PCT	FT-FTA	PCT	OFF	DEF	TOT	AVG	PF	Α	то	BLK	STL	PTS	AVG
Coppin St.	11/06/2023	100-55	W	32-62	.516	13-31	.419	23-29	.793	14	29	43	43.0	16	29	11	4	9	100	100.0
vs South Carolina	11/10/2023	77-79	L	26-52	.500	7-22	.318	18-22	.818	6	17	23	33.0	12	13	5	1	8	77	88.5
Campbell	11/15/2023	60-44	W	22-58	.379	4-19	.211	12-15	.800	9	25	34	33.3	11	14	7	3	6	60	79.0
Wofford	11/19/2023	98-76	W	33-58	.569	10-20	.500	22-26	.846	9	27	36	34.0	20	20	11	4	6	98	83.8
vs Boise St.	11/23/2023	82-75	W	26-55	.473	7-18	.389	23-27	.852	4	24	28	32.8	19	14	9	4	6	82	83.4
vs Iowa St.	11/24/2023	71-62	W	20-49	.408	11-28	.393	20-23	.870	8	27	35	33.2	18	16	15	1	7	71	81.3
vs Fla. Atlantic	11/26/2023	50-84	L	20-60	.333	2-17	.118	8-13	.615	9	20	29	32.6	10	8	14	0	6	50	76.9
at Auburn	11/29/2023	57-74	L	14-51	.275	6-20	.300	23-31	.742	17	27	44	34.0	25	7	21	2	5	57	74.4
Louisville	12/03/2023	75-68	W	24-55	.436	5-20	.250	22-27	.815	8	24	32	33.8	17	16	10	2	6	75	74.4
Valparaiso	12/09/2023	71-50	W	23-53	.434	10-27	.370	15-18	.833	13	28	41	34.5	10	18	15	1	5	71	74.1
Vermont	12/16/2023	73-51	W	23-54	.426	10-29	.345	17-23	.739	7	35	42	35.2	15	13	7	3	6	73	74.0
American	12/21/2023	77-55	W	32-50	.640	5-17	.294	8-12	.667	5	25	30	34.8	14	23	7	5	4	77	74.3
at Wake Forest	12/30/2023	63-86	L	24-52	.462	5-16	.313	10-14	.714	4	28	32	34.5	18	12	19	4	1	63	73.4
at Florida St.	01/06/2024	74-77	L	25-51	.490	11-23	.478	13-20	.650	7	28	35	34.6	24	9	16	4	2	74	73.4
Clemson	01/10/2024	87-72	W	31-57	.544	13-24	.542	12-14	.857	9	26	35	34.6	10	17	11	5	7	87	74.3
Miami (FL)	01/13/2024	71-75	L	28-58	.483	10-33	.303	5-6	.833	8	26	34	34.6	18	12	15	3	4	71	74.1
at Virginia	01/17/2024	57-65	L	21-54	.389	11-30	.367	4-4	1.000	4	28	32	34.4	14	14	15	1	3	57	73.1
at NC State	01/20/2024	84-78	W	26-49	.531	9-19	.474	23-28	.821	5	23	28	34.1	16	16	20	1	7	84	73.7
Boston College	01/23/2024	76-71	W	26-53	.491	8-22	.364	16-16	1.000	5	17	22	33.4	14	16	11	4	8	76	73.8
Georgia Tech	01/27/2024	91-67	W	32-58	.552	12-27	.444	15-17	.882	8	29	37	33.6	17	23	7	3	2	91	74.7
Duke	01/29/2024	67-77	L	26-58	.448	6-22	.273	9-12	.750	4	16	20	33.0	10	15	4	3	4	67	74.3
at Miami (FL)	02/03/2024	74-82	L	28-58	.483	11-30	.367	7-14	.500	7	21	28	32.7	22	15	11	2	7	74	74.3
at Notre Dame	02/10/2024	66-74	L	25-57	.439	8-24	.333	8-11	.727	7	21	28	32.5	16	13	11	0	3	66	74.0
Florida St.	02/13/2024	83-75	W	22-54	.407	11-23	.478	28-32	.875	13	22	35	32.6	21	12	11	1	6	83	74.3
at North Carolina	02/17/2024	81-96	L	28-67	.418	7-26	.269	18-20	.900	8	23	31	32.6	19	13	6	3	5	81	74.6
Virginia	02/19/2024	75-41	W	27-53	.509	8-23	.348	13-17	.765	5	27	32	32.5	6	17	7	5	4	75	74.6
Total		1940		664-1436	.462	220-610	.361	392-491	.798	203	643	846	32.5	412	395	296	69	137	1940	74.6
Opponents		1809		658-1483	.444	170-507	.335	323-445	.726	237	584	821	31.6	442	325	309	77	168	1809	69.6

#### **Virginia Tech Averages**

Games Played	Points/ game	FG Pct	3FG Pct	FT Pct	Rebounds/ game	Assists/ game	Turnovers/ game	Assist/Turnover ratio	Steals/ game	Blocks/ game
26	74.6	46.2	36.1	79.8	32.5	15.2	11.4	1.3	5.3	2.7

#### **OPPONENTS GAME-BY-GAME**

				Total		3-Pointe	ers	Free thr	ows	Rebounds										
Opponent	Date	Score		FG-FGA	PCT	3FG-3FGA	PCT	FT-FTA	PCT	OFF	DEF	тот	AVG	PF	Α	то	BLK	STL	PTS	AVG
Coppin St.	11/06/2023	100-55	W	19-51	.373	5-17	.294	12-18	.667	4	18	22	22.0	21	5	19	4	6	55	55.0
vs South Carolina	11/10/2023	77-79	L	31-55	.564	10-21	.476	7-8	.875	8	22	30	26.0	16	16	10	2	2	79	67.0
Campbell	11/15/2023	60-44	W	14-51	.275	5-19	.263	11-16	.688	14	24	38	30.0	13	10	16	3	4	44	59.3
Wofford	11/19/2023	98-76	W	26-61	.426	13-31	.419	11-16	.688	10	18	28	29.5	20	13	15	4	3	76	63.5
vs Boise St.	11/23/2023	82-75	W	27-57	.474	8-21	.381	13-16	.813	8	27	35	30.6	20	10	16	3	3	75	65.8
vs Iowa St.	11/24/2023	71-62	W	21-50	.420	5-21	.238	15-26	.577	9	21	30	30.5	19	12	13	1	9	62	65.2
vs Fla. Atlantic	11/26/2023	50-84	L	33-58	.569	9-22	.409	9-11	.818	6	34	40	31.9	15	16	15	5	10	84	67.9
at Auburn	11/29/2023	57-74	L	24-62	.387	2-16	.125	24-36	.667	17	23	40	32.9	22	12	8	7	11	74	68.6
Louisville	12/03/2023	75-68	W	23-57	.404	6-19	.316	16-18	.889	9	24	33	32.9	21	11	14	4	6	68	68.6
Valparaiso	12/09/2023	71-50	W	21-52	.404	3-24	.125	5-8	.625	5	17	22	31.8	15	10	14	2	9	50	66.7
Vermont	12/16/2023	73-51	W	21-57	.368	4-20	.200	5-9	.556	4	22	26	31.3	19	7	9	2	2	51	65.3
American	12/21/2023	77-55	W	21-54	.389	8-15	.533	5-11	.455	8	15	23	30.6	13	13	9	0	6	55	64.4
at Wake Forest	12/30/2023	63-86	L	30-68	.441	7-19	.368	19-21	.905	11	26	37	31.1	15	9	7	3	9	86	66.1
at Florida St.	01/06/2024	74-77	L	28-61	.459	3-15	.200	18-29	.621	11	21	32	31.1	19	15	10	1	8	77	66.9
Clemson	01/10/2024	87-72	W	28-63	.444	9-26	.346	7-8	.875	10	18	28	30.9	14	13	11	3	4	72	67.2
Miami (FL)	01/13/2024	71-75	L	27-57	.474	9-25	.360	12-16	.750	4	20	24	30.5	12	13	11	2	9	75	67.7
at Virginia	01/17/2024	57-65	L	25-54	.463	4-14	.286	11-16	.688	5	28	33	30.6	11	18	7	2	10	65	67.5
at NC State	01/20/2024	84-78	W	26-60	.433	6-18	.333	20-24	.833	13	19	32	30.7	22	15	18	4	14	78	68.1
Boston College	01/23/2024	76-71	W	30-60	.500	6-18	.333	5-9	.556	13	22	35	30.9	13	14	15	2	7	71	68.3
Georgia Tech	01/27/2024	91-67	W	25-66	.379	8-22	.364	9-14	.643	13	18	31	31.0	16	14	5	5	2	67	68.2
Duke	01/29/2024	67-77	L	31-56	.554	9-17	.529	6-10	.600	10	28	38	31.3	18	19	14	3	1	77	68.6
at Miami (FL)	02/03/2024	74-82	L	24-53	.453	7-16	.438	27-29	.931	10	26	36	31.5	14	8	11	3	7	82	69.2
at Notre Dame	02/10/2024	66-74	L	27-55	.491	7-20	.350	13-17	.765	8	26	34	31.6	14	14	8	0	8	74	69.4
Florida St.	02/13/2024	83-75	W	24-45	.533	8-18	.444	19-29	.655	6	17	23	31.3	26	13	13	4	10	75	69.7
at North Carolina	02/17/2024	81-96	L	35-68	.515	7-21	.333	19-23	.826	14	29	43	31.7	18	18	9	5	4	96	70.7
Virginia	02/19/2024	75-41	W	17-52	.327	2-12	.167	5-7	.714	7	21	28	31.6	16	7	12	3	4	41	69.6
Total		1809		658-1483	.444	170-507	.335	323-445	.726	237	584	821	31.6	442	325	309	77	168	1809	69.6
Virginia Tech		1940		664-1436	.462	220-610	.361	392-491	.798	203	643	846	32.5	412	395	296	69	137	1940	74.6

## **Opponents Averages**

Games Played	Points/ game	FG Pct	3FG Pct	FT Pct	Rebounds/ game	Assists/ game	Turnovers/ game	Assist/Turnover ratio	Steals/ game	Blocks/ game
26	69.6	44.4	33.5	72.6	31.6	12.5	11.9	1.1	6.5	3.0

#### **TEAM CATEGORY LEADERS**

#### **Points**

##	Player	G	Pts	Pts/G
3	Pedulla, Sean	24	365	15.2
0	Cattoor, Hunter	25	350	14.0
15	Kidd, Lynn	26	337	13.0
23	Nickel, Tyler	25	234	9.4
34	Poteat, Mylyjael	26	166	6.4
31	Beran, Robbie	26	159	6.1
2	Collins, MJ	24	150	6.3
4	Long, Mekhi	18	67	3.7
10	Rechsteiner, Brandon	23	44	1.9
13	Young, Jaydon	19	34	1.8
11	Camden, John	10	26	2.6
5	Wessler, Patrick	9	8	0.9

**Field Goal Percentage** 

##	Player	FG	Att	Pct
15	Kidd, Lynn	133	204	.652
34	Poteat, Mylyjael	63	98	.643
31	Beran, Robbie	56	118	.475
0	Cattoor, Hunter	104	220	.473
23	Nickel, Tyler	76	162	.469
4	Long, Mekhi	26	62	.419
3	Pedulla, Sean	117	296	.395
11	Camden, John	7	19	.368
10	Rechsteiner, Brandon	15	41	.366
5	Wessler, Patrick	3	9	.333
13	Young, Jaydon	10	31	.323
2	Collins, MJ	54	173	.312

3-Point FG Percentage

##	Player	3FG	Att	Pct
11	Camden, John	7	15	.467
0	Cattoor, Hunter	66	154	.429
23	Nickel, Tyler	48	112	.429
13	Young, Jaydon	10	24	.417
31	Beran, Robbie	21	61	.344
3	Pedulla, Sean	43	126	.341
10	Rechsteiner, Brandon	8	31	.258
2	Collins, MJ	17	72	.236

**Scoring Average** 

##	Player	G	Pts	Pts/G
3	Pedulla, Sean	24	365	15.2
0	Cattoor, Hunter	25	350	14.0
15	Kidd, Lynn	26	337	13.0
23	Nickel, Tyler	25	234	9.4
34	Poteat, Mylyjael	26	166	6.4
2	Collins, MJ	24	150	6.3
31	Beran, Robbie	26	159	6.1
4	Long, Mekhi	18	67	3.7
11	Camden, John	10	26	2.6
10	Rechsteiner, Brandon	23	44	1.9
13	Young, Jaydon	19	34	1.8
5	Wessler, Patrick	9	8	0.9

**Field Goal Attempts** 

##	Player	G	Att	Att/G
3	Pedulla, Sean	24	296	12.3
0	Cattoor, Hunter	25	220	8.8
15	Kidd, Lynn	26	204	7.8
2	Collins, MJ	24	173	7.2
23	Nickel, Tyler	25	162	6.5

#### **Field Goals Made**

##	Player	G	Made	Made/G
15	Kidd, Lynn	26	133	5.1
3	Pedulla, Sean	24	117	4.9
0	Cattoor, Hunter	25	104	4.2
23	Nickel, Tyler	25	76	3.0
34	Poteat, Mylyjael	26	63	2.4

**3-Point FG Attempts** 

##	Player	G	Att	Att/G
0	Cattoor, Hunter	25	154	6.2
3	Pedulla, Sean	24	126	5.3
23	Nickel, Tyler	25	112	4.5
2	Collins, MJ	24	72	3.0
31	Beran, Robbie	26	61	2.3

#### 3-Point FG Made

##	Player	G	Made	Made/G
0	Cattoor, Hunter	25	66	2.6
23	Nickel, Tyler	25	48	1.9
3	Pedulla, Sean	24	43	1.8
31	Beran, Robbie	26	21	0.8
2	Collins, MJ	24	17	0.7

#### **TEAM CATEGORY LEADERS**

**Free Throw Percentage** 

##	Player	Made	Att	Pct
13	Young, Jaydon	4	4	1.000
2	Collins, MJ	25	27	.926
0	Cattoor, Hunter	76	85	.894
15	Kidd, Lynn	71	81	.877
31	Beran, Robbie	26	31	.839
3	Pedulla, Sean	88	111	.793
23	Nickel, Tyler	34	43	.791
10	Rechsteiner, Brandon	6	8	.750
11	Camden, John	5	7	.714
34	Poteat, Mylyjael	40	57	.702
4	Long, Mekhi	15	30	.500
5	Wessler, Patrick	2	4	.500

#### Rebounds

##	Player	G	Reb	Reb/G
15	Kidd, Lynn	26	171	6.6
31	Beran, Robbie	26	100	3.8
3	Pedulla, Sean	24	99	4.1
4	Long, Mekhi	18	88	4.9
34	Poteat, Mylyjael	26	82	3.2

**Rebounds Average** 

##	Player	G	Reb	Reb/G
15	Kidd, Lynn	26	171	6.6
4	Long, Mekhi	18	88	4.9
3	Pedulla, Sean	24	99	4.1
31	Beran, Robbie	26	100	3.8
34	Poteat, Mylyjael	26	82	3.2

#### **Offensive Rebounds**

##	Player	G	OReb	OReb/G
15	Kidd, Lynn	26	41	1.6
34	Poteat, Mylyjael	26	33	1.3
4	Long, Mekhi	18	22	1.2
31	Beran, Robbie	26	18	0.7
3	Pedulla, Sean	24	15	0.6

#### **Defensive Rebounds**

##	Player	G	DReb	DReb/G
15	Kidd, Lynn	26	130	5.0
3	Pedulla, Sean	24	84	3.5
31	Beran, Robbie	26	82	3.2
0	Cattoor, Hunter	25	66	2.6
4	Long, Mekhi	18	66	3.7

#### **Free Throw Attempts**

##	Player	G	Att	Att/G
3	Pedulla, Sean	24	111	4.6
0	Cattoor, Hunter	25	85	3.4
15	Kidd, Lynn	26	81	3.1
34	Poteat, Mylyjael	26	57	2.2
23	Nickel, Tyler	25	43	1.7

#### **Free Throws Made**

##	Player	G	Made	Made/G
3	Pedulla, Sean	24	88	3.7
0	Cattoor, Hunter	25	76	3.0
15	Kidd, Lynn	26	71	2.7
34	Poteat, Mylyjael	26	40	1.5
23	Nickel, Tyler	25	34	1.4

#### **Assists**

##	Player	G	Ast	Ast/G
3	Pedulla, Sean	24	104	4.3
2	Collins, MJ	24	61	2.5
0	Cattoor, Hunter	25	47	1.9
23	Nickel, Tyler	25	38	1.5
10	Rechsteiner, Brandon	23	33	1.4

#### **Steals**

##	Player	G	Stl	StI/G
0	Cattoor, Hunter	25	24	1.0
3	Pedulla, Sean	24	23	1.0
2	Collins, MJ	24	20	0.8
31	Beran, Robbie	26	16	0.6
15	Kidd, Lynn	26	15	0.6

#### **Blocked Shots**

##	Player	G	Blk	Blk/G
31	Beran, Robbie	26	25	1.0
15	Kidd, Lynn	26	12	0.5
23	Nickel, Tyler	25	8	0.3
34	Poteat, Mylyjael	26	7	0.3
4	Long, Mekhi	18	6	0.3

#### **Minutes**

##	Player	G	Min	Min/G
0	Cattoor, Hunter	25	816	32:38
3	Pedulla, Sean	24	742	30:55
2	Collins, MJ	24	659	27:29
23	Nickel, Tyler	25	622	24:53
15	Kidd, Lynn	26	607	23:20

#### **TEAM CATEGORY LEADERS**

#### **Fouls**

· ou	13			
##	Player	G	PF	PF/G
31	Beran, Robbie	26	72	2.8
3	Pedulla, Sean	24	53	2.2
0	Cattoor, Hunter	25	52	2.1
15	Kidd, Lynn	26	51	2.0
34	Poteat, Mylyjael	26	47	1.8

#### **Turnovers**

##	Player	G	то	TO/G
3	Pedulla, Sean	24	85	3.5
15	Kidd, Lynn	26	33	1.3
2	Collins, MJ	24	29	1.2
0	Cattoor, Hunter	25	28	1.1
31	Beran, Robbie	26	26	1.0

#### **Foul Outs**

##	Player	G	FO
31	Beran, Robbie	26	2
4	Long, Mekhi	18	2
3	Pedulla, Sean	24	1
0	Cattoor, Hunter	25	1
34	Poteat, Mylyjael	26	1

#### **TEAM GAME HIGHS**

Virginia Tech - Game Highs

virginia Tech - Game Highs			
POINTS	100		Coppin St. (11/06/2023)
	98		Wofford (11/19/2023)
	91		Georgia Tech (01/27/2024)
	87		Clemson (01/10/2024)
	84		at NC State (01/20/2024)
FIELD GOALS MADE	33		Wofford (11/19/2023)
	32		Georgia Tech (01/27/2024)
	32		American (12/21/2023)
	32		Coppin St. (11/06/2023)
FIELD GOAL ATTEMPTS	67		at North Carolina (02/17/2024)
	62		Coppin St. (11/06/2023)
FIELD GOAL PERCENTAGE	.640	(32-50)	American (12/21/2023)
	.569	(33-58)	Wofford (11/19/2023)
3 PT FG MADE	13		Clemson (01/10/2024)
	13		Coppin St. (11/06/2023)
3 PT FG ATTEMPTS	33		Miami (FL) (01/13/2024)
	31		Coppin St. (11/06/2023)
3 PT FG PERCENTAGE	.542	(13-24)	Clemson (01/10/2024)
	.500	(10-20)	Wofford (11/19/2023)
FREE THROWS MADE	28		Florida St. (02/13/2024)
	23		at NC State (01/20/2024)
	23		at Auburn (11/29/2023)
	23		vs Boise St. (N) (11/23/2023)
	23		Coppin St. (11/06/2023)
FREE THROW ATTEMPTS	32		Florida St. (02/13/2024)
	31		at Auburn (11/29/2023)
FREE THROW PERCENTAGE	1.000	(16-16)	Boston College (01/23/2024)
	1.000	(4-4)	at Virginia (01/17/2024)
REBOUNDS	44		at Auburn (11/29/2023)
	43		Coppin St. (11/06/2023)
ASSISTS	29		Coppin St. (11/06/2023)
	23		Georgia Tech (01/27/2024)
	23		American (12/21/2023)
STEALS	9		Coppin St. (11/06/2023)
	8		Boston College (01/23/2024)
	8		vs South Carolina (N) (11/10/2023)
BLOCKED SHOTS	5		Virginia (02/19/2024)
	5		Clemson (01/10/2024)
	5		American (12/21/2023)
TURNOVERS	21		at Auburn (11/29/2023)
	20		at NC State (01/20/2024)
FOULS	25		at Auburn (11/29/2023)
	24		at Florida St. (01/06/2024)

#### **OPPONENT GAME HIGHS**

**Opponent - Game Highs** 

### Ref	Opponent - Game Highs			
### SPIRAL Atlantic (N) (11/26/2023) ### at Mami (FL) (02/03/2024) ### vs Fouth Carolina (N) (11/10/0223) ### spiral Atlantic (N) (11/10/0223) ### spiral Atlan	POINTS	96		at North Carolina (02/17/2024)
### State   ### St		86		at Wake Forest (12/30/2023)
Page		84		vs Fla. Atlantic (N) (11/26/2023)
Section   Sect		82		at Miami (FL) (02/03/2024)
FIELD GOAL ATTEMPTS  68		79		vs South Carolina (N) (11/10/2023)
FIELD GOAL ATTEMPTS	FIELD GOALS MADE	35		at North Carolina (02/17/2024)
See		33		vs Fla. Atlantic (N) (11/26/2023)
Section   Sect	FIELD GOAL ATTEMPTS	68		at North Carolina (02/17/2024)
3 PT FG MADE		68		at Wake Forest (12/30/2023)
3 PT FG MADE	FIELD GOAL PERCENTAGE	.569	(33-58)	vs Fla. Atlantic (N) (11/26/2023)
10		.564	(31-55)	vs South Carolina (N) (11/10/2023)
3 PT FG ATTEMPTS   31   26   Clemson (01/10/2023)   Clemson (01/10/2024)     3 PT FG PERCENTAGE   .533 (8-15)   American (12/21/2023)   Duke (01/29/2024)     5 PREE THROWS MADE   .27   at Miami (FL) (02/03/2024)   at Auburn (11/29/2023)     5 PREE THROW ATTEMPTS   .36   at Auburn (11/29/2023)   Florida St. (02/13/2024)   at Miami (FL) (02/03/2024)   at Miami (FL) (02/03/2024)   at Miami (FL) (02/03/2024)   at Florida St. (01/06/2024)   at Miami (FL) (02/03/2024)   at Miami (FL) (02/03/2023)   at North Carolina (02/17/2024)   at Auburn (11/29/2023)   at North Carolina (02/17/2024)   at North Carolina (02/17/2024)   at Auburn (11/29/2023)   at North Carolina (02/17/2024)   Second are children (Florida St. (01/10/2024)   second are children (Fl	3 PT FG MADE	13		Wofford (11/19/2023)
3 PT FG ATTEMPTS   31   26   Clemson (01/10/2023)   Clemson (01/10/2024)     3 PT FG PERCENTAGE   .533 (8-15)   American (12/21/2023)   Duke (01/29/2024)     5 PREE THROWS MADE   .27   at Miami (FL) (02/03/2024)   at Auburn (11/29/2023)     5 PREE THROW ATTEMPTS   .36   at Auburn (11/29/2023)   Florida St. (02/13/2024)   at Miami (FL) (02/03/2024)   at Miami (FL) (02/03/2024)   at Miami (FL) (02/03/2024)   at Florida St. (01/06/2024)   at Miami (FL) (02/03/2024)   at Miami (FL) (02/03/2023)   at North Carolina (02/17/2024)   at Auburn (11/29/2023)   at North Carolina (02/17/2024)   at North Carolina (02/17/2024)   at Auburn (11/29/2023)   at North Carolina (02/17/2024)   Second are children (Florida St. (01/10/2024)   second are children (Fl		10		vs South Carolina (N) (11/10/2023)
3 PT FG PERCENTAGE   .533   (8-15)   .529   (9-17)   .529   (9-17)   .529   .	3 PT FG ATTEMPTS	31		
STEP		26		Clemson (01/10/2024)
### THROWS MADE  27 at Miami (FL) (02/03/2024) at Auburn (11/29/2023)  ### FREE THROW ATTEMPTS  36 at Auburn (11/29/2023)  ### FIREE THROW ATTEMPTS  36 at Auburn (11/29/2023)  ### Forida St. (02/13/2024) at Miami (FL) (02/03/2024) at Hiami (FL) (02/03/2024) at Wake Forest (12/30/2023)  ### Auburn (11/29/2023) at Auburn (11/29/2023) at Auburn (11/29/2023) at North Carolina (02/17/2024) at Autorn (11/29/2024) at North Carolina (02/17/2024) at North Carolina (02/17/2024) at NC State (01/20/2024) at Auburn (11/29/2023)  ### BLOCKED SHOTS  7 at Auburn (11/29/2023) at North Carolina (02/17/2024) 5 Georgia Tech (01/27/2024) 5 Georgia Tech (01/27/2024) 5 Vs Fla. Atlantic (N) (11/26/2023)  ### TURNOVERS  19 Coppin St. (11/06/2023)  ### AUTOM TO State (01/20/2024)  ### AUTOM TO STATE (02/13/2024)  ### AUTOM TO STATE (02/13/2024)  ### AUTOM TO STATE (02/13/2024) ### AUTOM TO STATE	3 PT FG PERCENTAGE	.533	(8-15)	American (12/21/2023)
24		.529	(9-17)	Duke (01/29/2024)
### TREE THROW ATTEMPTS    36	FREE THROWS MADE	27		at Miami (FL) (02/03/2024)
29		24		at Auburn (11/29/2023)
at Miami (FL) (02/03/2024) at Florida St. (01/06/2024)  FREE THROW PERCENTAGE  9.931 (27-29) 9.905 (19-21) at Wake Forest (12/30/2023)  REBOUNDS  43 at North Carolina (02/17/2024) 40 at Auburn (11/29/2023) 40 vs Fla. Atlantic (N) (11/26/2023)  ASSISTS  19 Duke (01/29/2024) 18 at Virginia (02/17/2024) 18 at Virginia (01/17/2024) 18 at Virginia (01/17/2024) 18 at North Carolina (02/17/2024) 19 Duke (01/29/2023) 10 ASSISTS  11 at Auburn (11/29/2023) 11 at Auburn (11/29/2023) 12 at Auburn (11/29/2023) 13 at Auburn (11/29/2023) 14 Auburn (11/29/2023) 15 at North Carolina (02/17/2024) 16 Georgia Tech (01/27/2024) 17 Georgia Tech (01/27/2024) 18 STEALS  19 Coppin St. (11/06/2023) 20 ASSISTS  19 Coppin St. (11/06/2023) 21 AUBURNOVERS  22 Florida St. (02/13/2024) 22 AT NC State (01/20/2024)	FREE THROW ATTEMPTS	36		at Auburn (11/29/2023)
29		29		Florida St. (02/13/2024)
SPEE THROW PERCENTAGE   .931 (27-29)   at Miami (FL) (02/03/2024)   at Wake Forest (12/30/2023)   at Wake Forest (12/30/2023)   at North Carolina (02/17/2024)   at Auburn (11/29/2023)   vs Fla. Atlantic (N) (11/26/2023)   vs Fla. Atlantic (N) (11/26/2023)   vs Fla. Atlantic (N) (11/26/2023)   at North Carolina (02/17/2024)   at North Carolina (02/17/2024)   at Virginia (01/17/2024)   at Virginia (01/17/2024)   at Virginia (01/17/2024)   at Auburn (11/29/2023)   at Auburn (11/29/2023)   at Auburn (11/29/2023)   at Auburn (11/29/2023)   at North Carolina (02/17/2024)   Seorgia Tech (01/27/2024)   vs Fla. Atlantic (N) (11/26/2023)   vs Fla. Atlantic (N) (11/26/2023)   at NC State (01/20/2024)   s NC State (01/20/2024)   s State (01/20/2024)   s NC St		29		at Miami (FL) (02/03/2024)
19-21   at Wake Forest (12/30/2023)		29		at Florida St. (01/06/2024)
REBOUNDS       43       at North Carolina (02/17/2024)         40       at Auburn (11/29/2023)       at Auburn (11/29/2023)         ASSISTS       19       Duke (01/29/2024)         18       at North Carolina (02/17/2024)         18       at Virginia (01/17/2024)         STEALS       14       at NC State (01/20/2024)         11       at Auburn (11/29/2023)         BLOCKED SHOTS       7       at Auburn (11/29/2023)         5       at North Carolina (02/17/2024)         6       Georgia Tech (01/27/2024)         7       ys Fla. Atlantic (N) (11/26/2023)         7       TURNOVERS         19       Coppin St. (11/06/2023)         18       at NC State (01/20/2024)         FOULS       26       Florida St. (02/13/2024)         10       at NC State (01/20/2024)	FREE THROW PERCENTAGE	.931	(27-29)	at Miami (FL) (02/03/2024)
A0		.905	(19-21)	at Wake Forest (12/30/2023)
Vs Fla. Atlantic (N) (11/26/2023)   ASSISTS   19	REBOUNDS	43		at North Carolina (02/17/2024)
ASSISTS  19 Duke (01/29/2024) at North Carolina (02/17/2024) at Virginia (01/17/2024) at Virginia (01/17/2024) at Virginia (01/17/2024) at Auburn (11/29/2023)  BLOCKED SHOTS  7 at Auburn (11/29/2023) at North Carolina (02/17/2024) 5 Georgia Tech (01/27/2024) vs Fla. Atlantic (N) (11/26/2023) TURNOVERS  19 Coppin St. (11/06/2023) at NC State (01/20/2024) FOULS  FOULS  FIorida St. (02/13/2024) at NC State (01/20/2024)		40		at Auburn (11/29/2023)
18		40		vs Fla. Atlantic (N) (11/26/2023)
18	ASSISTS	19		Duke (01/29/2024)
STEALS		18		at North Carolina (02/17/2024)
11		18		at Virginia (01/17/2024)
## BLOCKED SHOTS    Talk Auburn (11/29/2023)	STEALS	14		at NC State (01/20/2024)
5 at North Carolina (02/17/2024) 5 Georgia Tech (01/27/2024) 5 vs Fla. Atlantic (N) (11/26/2023)  TURNOVERS 19 Coppin St. (11/06/2023) 18 at NC State (01/20/2024)  FOULS 26 Florida St. (02/13/2024) 27 at NC State (01/20/2024)		11		at Auburn (11/29/2023)
5   Georgia Tech (01/27/2024)   vs Fla. Atlantic (N) (11/26/2023)   TURNOVERS	BLOCKED SHOTS	7		at Auburn (11/29/2023)
TURNOVERS         19         Coppin St. (11/06/2023)           18         at NC State (01/20/2024)           FOULS         26         Florida St. (02/13/2024)           22         at NC State (01/20/2024)		5		at North Carolina (02/17/2024)
TURNOVERS         19         Coppin St. (11/06/2023)           18         at NC State (01/20/2024)           FOULS         26         Florida St. (02/13/2024)           22         at NC State (01/20/2024)		5		Georgia Tech (01/27/2024)
18         at NC State (01/20/2024)           FOULS         26         Florida St. (02/13/2024)           22         at NC State (01/20/2024)		5		vs Fla. Atlantic (N) (11/26/2023)
FOULS  26 Florida St. (02/13/2024)  22 at NC State (01/20/2024)	TURNOVERS	19		Coppin St. (11/06/2023)
22 at NC State (01/20/2024)		18		at NC State (01/20/2024)
	FOULS	26		Florida St. (02/13/2024)
22 at Auburn (11/29/2023)		22		at NC State (01/20/2024)
		22		at Auburn (11/29/2023)

#### **TEAM GAME LOWS**

**Virginia Tech - Game Lows** 

Virginia Tech - Game Lows			
POINTS	50		vs Fla. Atlantic (N) (11/26/2023)
	57		at Virginia (01/17/2024)
	57		at Auburn (11/29/2023)
	60		Campbell (11/15/2023)
	63		at Wake Forest (12/30/2023)
FIELD GOALS MADE	14		at Auburn (11/29/2023)
	20		vs Fla. Atlantic (N) (11/26/2023)
	20		vs Iowa St. (N) (11/24/2023)
FIELD GOAL ATTEMPTS	49		at NC State (01/20/2024)
	49		vs Iowa St. (N) (11/24/2023)
FIELD GOAL PERCENTAGE	.275	(14-51)	at Auburn (11/29/2023)
	.333	(20-60)	vs Fla. Atlantic (N) (11/26/2023)
3 PT FG MADE	2		vs Fla. Atlantic (N) (11/26/2023)
	4		Campbell (11/15/2023)
3 PT FG ATTEMPTS	16		at Wake Forest (12/30/2023)
	17		American (12/21/2023)
	17		vs Fla. Atlantic (N) (11/26/2023)
3 PT FG PERCENTAGE	.118	(2-17)	vs Fla. Atlantic (N) (11/26/2023)
	.211	(4-19)	Campbell (11/15/2023)
FREE THROWS MADE	4		at Virginia (01/17/2024)
	5		Miami (FL) (01/13/2024)
FREE THROW ATTEMPTS	4		at Virginia (01/17/2024)
	6		Miami (FL) (01/13/2024)
FREE THROW PERCENTAGE	.500	(7-14)	at Miami (FL) (02/03/2024)
	.615	(8-13)	vs Fla. Atlantic (N) (11/26/2023)
REBOUNDS	20		Duke (01/29/2024)
	22		Boston College (01/23/2024)
ASSISTS	7		at Auburn (11/29/2023)
	8		vs Fla. Atlantic (N) (11/26/2023)
STEALS	1		at Wake Forest (12/30/2023)
	2		Georgia Tech (01/27/2024)
	2		at Florida St. (01/06/2024)
BLOCKED SHOTS	0		at Notre Dame (02/10/2024)
	0		vs Fla. Atlantic (N) (11/26/2023)
TURNOVERS	4		Duke (01/29/2024)
	5		vs South Carolina (N) (11/10/2023)
FOULS	6		Virginia (02/19/2024)
	10		Duke (01/29/2024)
	10		Clemson (01/10/2024)
	10		Valparaiso (12/09/2023)
	10		vs Fla. Atlantic (N) (11/26/2023)

#### **OPPONENT GAME LOWS**

**Opponent - Game Lows** 

Opponent - Game Lows			
POINTS	41		Virginia (02/19/2024)
	44		Campbell (11/15/2023)
	50		Valparaiso (12/09/2023)
	51		Vermont (12/16/2023)
	55		American (12/21/2023)
	55		Coppin St. (11/06/2023)
FIELD GOALS MADE	14		Campbell (11/15/2023)
	17		Virginia (02/19/2024)
FIELD GOAL ATTEMPTS	45		Florida St. (02/13/2024)
	50		vs Iowa St. (N) (11/24/2023)
FIELD GOAL PERCENTAGE	.275	(14-51)	Campbell (11/15/2023)
	.327	(17-52)	Virginia (02/19/2024)
3 PT FG MADE	2		Virginia (02/19/2024)
	2		at Auburn (11/29/2023)
3 PT FG ATTEMPTS	12		Virginia (02/19/2024)
	14		at Virginia (01/17/2024)
3 PT FG PERCENTAGE	.125	(3-24)	Valparaiso (12/09/2023)
	.125	(2-16)	at Auburn (11/29/2023)
FREE THROWS MADE	5		Virginia (02/19/2024)
	5		Boston College (01/23/2024)
	5		American (12/21/2023)
	5		Vermont (12/16/2023)
	5		Valparaiso (12/09/2023)
FREE THROW ATTEMPTS	7		Virginia (02/19/2024)
	8		Clemson (01/10/2024)
	8		Valparaiso (12/09/2023)
	8		vs South Carolina (N) (11/10/2023)
FREE THROW PERCENTAGE	.455	(5-11)	American (12/21/2023)
	.556	(5-9)	Boston College (01/23/2024)
	.556	(5-9)	Vermont (12/16/2023)
REBOUNDS	22		Valparaiso (12/09/2023)
	22		Coppin St. (11/06/2023)
ASSISTS	5		Coppin St. (11/06/2023)
	7		Virginia (02/19/2024)
	7		Vermont (12/16/2023)
STEALS	1		Duke (01/29/2024)
	2		Georgia Tech (01/27/2024)
	2		Vermont (12/16/2023)
	2		vs South Carolina (N) (11/10/2023)
BLOCKED SHOTS	0		at Notre Dame (02/10/2024)
	0		American (12/21/2023)
TURNOVERS	5		Georgia Tech (01/27/2024)
-	7		at Virginia (01/17/2024)
	7		at Wake Forest (12/30/2023)
FOULS	11		at Virginia (01/17/2024)
	12		Miami (FL) (01/13/2024)

#### **GAME 1: COPPIN STATE**



Official Basketball Box Score - Final Coppin St. at Virginia Tech 11/06/23 Cassell Colseum, Blacksburg, Va. 2023-24 Men's Basketball

Game Time: 8:01 PM Game Duration: 1:53 Attendance: 8,925

Officials: Mark	Schnur, Isaac	Barnett,	Paul Tuomey

·	- 04 55		п-																in ocimia, istata		
opp	in St 55		He	FG	3P	FT	Re	ebou	nds	Fo	uls	ТР	AS	то	ет	Blo	cks	+/-	Shootii	ng By Pe	eriod
NO.	Name		Min	M-A	M-A	M-A	OR	DR	TOT	PF	FD	11-	AS	43 10	31	BS	BA	+/-	1st FG%	7-27	25.9%
4	Khali Horton	F	21:45	0-2	0-1	0-1	0	2	2	2	1	0	1	3	0	0	0	-19	3PT%	2-9	22.2%
35	Justin Winston	F	18:55	2-9	2-5	6-6	0	2	2	3	4	12	1	2	0	1	1	-19	FT%	3-6	50%
2	Zahree Harrison	G	25:15	1-4	0-2	0-0	0	2	2	3	1	2	1	3	1	0	0	-30	2 <sup>nd</sup> FG%	12-24	50.0%
13	Preist Ryan	G	23:11	5-12	1-2	1-1	0	2	2	0	1	12	0	0	0	0	2	-24	3PT%	3-8	37.5%
23	Camaren Sparrow	G	25:32	2-3	1-1	2-2	0	0	0	1	2	7	1	0	1	0	0	-20	FT%	9-12	75%
0	Malik Battle		16:46	1-4	1-3	0-2	0	1	1	3	2	3	1	2	0	0	1	-26	GM FG%	19-51	37.3%
5	Greg Spurlock		07:01	0-0	0-0	0-0	0	1	1	3	1	0	0	2	0	1	0	-10	3PT%	5-17	29.4%
20	Toto Fagbenle		21:20	4-6	0-0	2-2	1	4	5	2	1	10	0	2	3	1	0	-31	FT%	12-18	66.7%
10	Ryan Archey		19:13	4-10	0-2	0-2	1	0	1	3	1	8	0	0	0	0	0	-26	Dead	Ball Rebo	ounds: 4,
33	Luka Tekavcic		10:05	0-0	0-0	1-2	0	1	1	1	2	1	0	2	1	0	0	-8			
1	Daiquan Copeland		05:14	0-1	0-1	0-0	0	1	1	0	0	0	0	1	0	0	0	-9			
24	Ronnie Williams		01:17	0-0	0-0	0-0	0	0	0	0	0	0	0	0	0	0	0	-3			
11	Donald Ferguson		04:26	0-0	0-0	0-0	0	0	0	0	0	0	0	0	0	1	0	0			
Tea	n						2	2	4			0		2							
Tota	ls			19-51	5-17	12-18	4	18	22	21	16	55	5	19	6	4	4	-45			

		-NONE

/irgi	nia Tech - 100		Re	cord: 1	-0																
				FG	3P	FT	Re	bou	nds	Fo	uls	TP	AS	то	ст	Blo	cks	+/-	Shooti	ng By Pe	riod
NO.	Name		Min	M-A	M-A	M-A	OR	DR	тот	PF	FD	11-	AS	10	31	BS	BA	+/-	1 <sup>st</sup> FG%	13-30	43.3%
31	Robbie Beran	F	14:47	1-4	0-2	0-0	1	1	2	4	0	2	0	3	0	1	0	8	3PT%	4-13	30.8%
15	Lynn Kidd	С	22:53	6-6	0-0	2-5	3	8	11	1	4	14	0	3	0	1	0	25	FT%	15-19	78.9%
0	Hunter Cattoor	G	26:17	3-5	3-5	4-4	0	2	2	2	2	13	4	1	1	1	0	25	2 <sup>nd</sup> FG%	19-32	59.4%
2	MJ Collins	G	21:31	1-8	0-3	4-4	1	1	2	2	3	6	2	0	1	0	1	16	3PT%	9-18	50.0%
3	Sean Pedulla	G	26:16	5-11	3-7	2-2	1	3	4	2	4	15	10	2	2	0	0	24	FT%	8-10	80%
4	Mekhi Long		22:06	2-4	0-1	2-4	1	3	4	3	2	6	3	0	2	0	1	32	GM FG%	32-62	51.6%
23	Tyler Nickel		20:06	4-9	2-6	2-2	3	4	7	1	1	12	1	0	0	1	0	28	3PT%	13-31	41.9%
34	Mylyjael Poteat		15:25	4-5	0-0	1-2	1	2	3	1	1	9	1	0	0	0	1	21	FT%	23-29	79.3%
13	Jaydon Young		13:39	2-4	2-3	2-2	0	2	2	0	1	8	5	1	2	0	1	19	Dead	Ball Rebo	unds: 4,
10	Brandon Rechsteiner		11:24	3-4	2-3	4-4	1	1	2	0	3	12	3	0	1	0	0	18			
11	John Camden		05:36	1-2	1-1	0-0	0	2	2	0	0	3	0	1	0	0	0	9			
Tear	n						2	0	2			0		0							
Tota	nls			32-62	13-31	23-29	14	29	43	16	21	100	29	11	9	4	4	45			
													τ.			Eaul	N I/	ONE			

	FT%	23-29	79.3%
	3PT%	13-31	41.9%
	GM FG%	32-62	51.6%
	FT%	8-10	80%
	3PT%	9-18	50.0%
	2 <sup>nd</sup> FG%	19-32	59.4%
Ш	F1%	15-19	78.9%

	Eagles	Hokies	Points f
Biggest lead	1 (1 <sup>st</sup> 17:03)	47 (2 <sup>nd</sup> 1:21)	Turnove
Best Scoring Run	5(2 <sup>nd</sup> 6:26)	14(1 <sup>st</sup> 7:41)	Paint
Lead Changes		2	Second
Times Tied		0	Fast Bro
Time with Lead	00:27	38:43	Bench

Points from	Eagles	Hokies	Period by	Per	iod S	coring
Turnovers	4	30				TOT
Paint	18	36		19		55
Second Chance	2	8	Eagles	19	36	55
Fast Breaks	2	10	Hokies	ΔE	cc	100
Bench	22	50	nokies	40	55	100

#### **GAME 2: SOUTH CAROLINA**



Official Basketball Box Score - Final
Virginia Tech at South Carolina
11/10/23 Spectrum Center, Charlotte, N.C.
2023-24 Men's Basketbell

Officials: Tony Greene, Ted Valentine, KB Burdett

irgi	nia Tech - 77		Re	cord: 1-	1																	
				FG	3P	FT	Re	bou	nds	Fo	uls	тп	AS	то	ет	Blo	cks	+/-		Shootii	ng By Pe	riod
NO.	Name		Min	M-A	M-A	M-A	OR	DR	TOT	PF	FD	IP	AS	10	31	BS	ВА	+/-	1 <sup>st</sup>	FG%	11-30	36.7%
31	Robbie Beran	т	17:11	3-5	1-3	0-0	1	0	1	0	0	7	1	0	0	1	0	3		3PT%	2-14	14.3%
15	Lynn Kidd	С	26:28	5-7	0-0	2-2	1	5	6	2	2	12	2	2	2	0	0	4		FT%	7-8	87.5%
0	Hunter Cattoor	G	40:00	4-12	3-10	2-2	0	4	4	3	4	13	0	0	0	0	0	-2	2 <sup>nd</sup>	FG%	15-22	68.2%
2	MJ Collins	G	17:51	1-3	0-0	0-0	0	0	0	1	0	2	2	0	2	0	1	2		3PT%	5-8	62.5%
3	Sean Pedulla	G	38:29	7-13	3-6	9-11	1	8	9	1	5	26	5	2	1	0	1	-2		FT%	11-14	78.6%
23	Tyler Nickel		22:09	0-3	0-2	2-2	0	0	0	0	1	2	1	0	0	0	0	-4	GM	FG%	26-52	50.0%
34	Mylyjael Poteat		13:30	3-3	0-0	3-4	1	0	1	2	3	9	0	1	1	0	0	-6		3PT%	7-22	31.8%
4	Mekhi Long		22:51	3-5	0-0	0-1	1	0	1	3	1	6	2	0	2	0	0	-5		FT%	18-22	81.8%
10	Brandon Rechsteiner		01:31	0-1	0-1	0-0	0	0	0	0	0	0	0	0	0	0	0	0	_	Dead	Ball Rebo	unds: 2, 0
ear	n			-			1	0	-1			0		0								
ota	ıls			26-52	7-22	18-22	6	17	23	12	16	77	13	5	8	1	2	-2				
													Te	chn	ical	Foul	s::N	ONE				

1st FG%	11-30	36.7%
3PT%	2-14	14.3%
FT%	7-8	87.5%
2 <sup>nd</sup> FG%	15-22	68.2%
3PT%	5-8	62.5%
FT%	11-14	78.6%
GM FG%	26-52	50.0%
3PT%	7-22	31.8%
FT%	18-22	81.8%
Dead	Ball Rebo	ounds: 2, 0

South	Carolina - 79		Re	cord: 2-0	)													
				FG	3P	FT	Re	bou	nds	Fo	uls	TP	• 6	то	ОТ.	Blo	cks	+/-
NO.	Name		Min	M-A	M-A	M-A	OR	DR	TOT	PF	FD	IP	AS	10	31	BS	ВА	+/-
2	B.J. Mack	F	25:46	9-16	1-4	0-1	1	5	6	3	3	19	1	1	0	0	0	-3
4	Stephen Clark	F	12:10	1-3	0-0	0-0	1	1	2	1	0	2	1	0	0	0	1	-5
10	Myles Stute	F	34:36	7-11	5-6	2-2	3	2	5	3	2	21	0	1	0	0	0	5
5	Meechie Johnson	G	28:40	4-8	1-4	2-2	0	4	4	1	1	11	5	4	0	0	0	-7
55	Ta'lon Cooper	G	31:16	5-8	2-4	0-0	0	2	2	2	1	12	7	0	0	0	0	0
1	Jacobi Wright		22:13	4-7	1-2	3-3	0	1	1	2	2	12	0	2	1	0	0	8
12	Zachary Davis		17:31	0-1	0-1	0-0	0	0	0	1	1	0	0	0	1	1	0	4
15	Morris Ugusuk		12:24	0-0	0-0	0-0	0	1	1	1	0	0	2	1	0	1	0	3
31	Benjamin Bosmans- Verdonk		15:24	1-1	0-0	0-0	3	4	7	2	2	2	0	1	0	0	0	5
Tear	n						0	2	2			0		0				
Tota	ls			31-55	10-21	7-8	8	22	30	16	12	79	16	10	2	2	1	2
													To	echn	ical	Foul	s::N	ONE

	Shooti	ng By Pe	riod
1 <sup>st</sup>	FG%	15-26	57.7%
	3PT%	6-11	54.5%
	FT%	2-2	100%
2 <sup>nd</sup>	FG%	16-29	55.2%
	3PT%	4-10	40.0%
	FT%	5-6	83.3%
GM	FG%	31-55	56.4%
	3PT%	10-21	47.6%
	FT%	7-8	87.5%

	VT	USC	
Biggest lead	5 (1 <sup>st</sup> 16:13)	10 (1 <sup>st</sup> 5:24)	Points from Turnovers
Best Scoring Run	5(1st 16:13)	12(1st 8:20)	Paint
Lead Changes		3	Second Chan
Times Tied	- 6	3	Fast Breaks
Time with Lead	06:16	30:33	Bench

Г	USC	Period	by Pe	eriod S	coring
ı	7			2nd	TOT
3	36	VT	31	46	7
	12	VI	31	46	77
	0	USC	20	41	79
7	14	030	30	41	19

#### **GAME 3: CAMPBELL**



Official Basketball Box Score - Final Campbell at Virginia Tech /15/23 Cassell Coliseum, Blackst 2023-24 Men's Basketball

	700II 111			00.0																	
				FG	3P	FT	Re	bou	nds	Fo	uls	ΤP	**	то	СТ	Blo	cks		Shooti	ng By Pe	riod
NO.	Name		Min	M-A	M-A	M-A	OR	DR	TOT	PF	FD	IP	AS	10	31	BS	BA	+/-	1st FG%	4-21	19.0%
22	Laurynas Vaistaras	F	16:07	0-6	0-3	3-4	1	4	5	3	2	3	1	1	0	0	1	-13	3PT%	1-8	12.5%
0	Gediminas Mokseckas	G	25:38	2-5	1-3	0-0	1	1	2	1	0	5	2	2	0	0	0	-20	FT%	7-8	87.5%
1	Tasos Cook	G	13:41	1-2	1-1	0-0	0	1	1	0	0	3	0	2	0	0	1	-12	2 <sup>nd</sup> FG%	10-30	33.3%
10	Mason Grant	G	18:54	0-4	0-0	0-0	1	2	3	3	0	0	0	1	0	2	0	-17	3PT%	4-11	36.4%
30	Anthony Dell'Orso	G	38:33	2-13	1-3	1-3	2	6	8	0	3	6	4	5	0	0	1	-14	FT%	4-8	50%
2	Colby Duggan		16:11	1-2	1-2	0-0	0	1	1	2	0	3	1	0	0	0	0	1	GM FG%	14-51	27.5%
13	Jasin Sinani		26:30	2-5	1-3	0-0	2	3	5	1	0	5	0	0	0	1	0	-6	3PT%	5-19	26.3%
35	Alex Kotov		23:53	2-6	0-1	5-6	1	3	4	1	3	9	2	2	3	0	0	-3	FT%	11-16	68.8%
5	Elijah Walsh		20:33	4-8	0-3	2-3	3	3	6	2	3	10	0	1	1	0	0	4	Dead	Ball Rebo	unds: 3, I
Tear	n						3	0	3			0		2							
Tota	ıls			14-51	5-19	11-16	14	24	38	13	11	44	10	16	4	3	3	-16			

0	18:54	0-4	0-0	0-0	1	2	3	3	0	0	0	1	0	2	0	-17	3PT%	4-11	36.49
0 0	38:33	2-13	1-3	1-3	2	6	8	0	3	6	4	5	0	0	1	-14	FT%	4-8	509
	16:11	1-2	1-2	0-0	0	1	1	2	0	3	1	0	0	0	0	1	GM FG%	14-51	27.59
	26:30	2-5	1-3	0-0	2	3	5	1	0	5	0	0	0	1	0	-6	3PT%	5-19	26.39
	23:53	2-6	0-1	5-6	1	3	4	1	3	9	2	2	3	0	0	-3	FT%	11-16	68.89
	20:33	4-8	0-3	2-3	3	3	6	2	3	10	0	1	1	0	0	4	Dead	Ball Rebo	unds: 3
					3	0	3			0		2							
		14-51	5-19	11-16	14	24	38	13	11	44	10	16	4	3	3	-16			
											Te	echn	ical	Fou	ls::N	ONE			
	-																		

Virgii	nia Tech - 60		Re	cord: 2-	1													
				FG	3P	FT	Re	bou	ınds	Fo	uls	ΤP	40	то	ст	Blo	cks	+/-
NO.	Name		Min	M-A	M-A	M-A	OR	DR	TOT	PF	FD	11-	AS	10	31	BS	BA	+/-
31	Robbie Beran	F	27:49	2-5	0-2	2-2	0	3	3	1	1	6	1	0	2	2	1	15
15	Lynn Kidd	С	24:48	9-12	0-0	6-7	5	10	15	2	4	24	1	2	0	0	0	11
0	Hunter Cattoor	G	35:01	4-11	4-9	0-0	0	4	4	0	2	12	0	0	0	0	0	15
2	MJ Collins	G	32:44	2-10	0-3	0-0	0	3	3	0	0	4	4	1	2	1	0	17
3	Sean Pedulla	G	25:50	2-9	0-3	1-2	0	2	2	4	3	5	5	1	2	0	1	17
4	Mekhi Long		13:05	0-2	0-0	1-2	1	1	2	2	2	1	0	1	0	0	0	1
34	Mylyjael Poteat		14:18	3-4	0-0	2-2	2	1	3	1	1	8	0	1	0	0	1	5
13	Jaydon Young		12:15	0-4	0-2	0-0	0	0	0	0	0	0	1	0	0	0	0	0
10	Brandon Rechsteiner		14:10	0-1	0-0	0-0	0	0	0	1	0	0	2	0	0	0	0	-1
Tear	n						1	1	2			0		1				
Tota	le			22-58	4-19	12-15	q	25	34	11	13	60	14	7	6	3	3	16

;	.,		Shooti	ng By Pe	eriod
	+/-	1 <sup>st</sup>	FG%	10-28	35.7%
	15		3PT%	1-11	9.1%
	11		FT%	5-6	83.3%
	15	2 <sup>nd</sup>	FG%	12-30	40.0%
	17		3PT%	3-8	37.5%
	17		FT%	7-9	77.8%
	1	GM	FG%	22-58	37.9%
	5		3PT%	4-19	21.1%
	0	П	FT%	12-15	80.0%
	-1		Dead	Ball Rebo	unds: 6, 0

0	0	0	-1	Dead Ball Rebounds

CU	Hokies	Dainta frans	011					
et	nd		CU	nokies	Period by	y Per	iod S	coring
,	,	Turnovers	9	12		1st	2nd	TOT
7(2 <sup>nd</sup> 13:10)	10(1 <sup>st</sup> 13:45)	Paint	18	30				
	0	Second Chance	14	-11	CU	16	28	44
	1	Fast Breaks	4	6	Hakiaa	26	24	60
00:00	37:52	Bench	27	9	nokies	26	- 54	60
	0 (1 <sup>st</sup> 20:00) 7(2 <sup>nd</sup> 13:10)	0 (1 <sup>st</sup> 20:00) 19 (2 <sup>nd</sup> 15:05) 7(2 <sup>nd</sup> 13:10) 10(1 <sup>st</sup> 13:45) 0	0 (1 <sup>st</sup> 20:00) 19 (2 <sup>nd</sup> 15:05) Turnovers 7(2 <sup>nd</sup> 13:10) 10(1 <sup>st</sup> 13:45) Paint 0 Paint Second Chance 1 Fast Breaks	0 (1 <sup>st</sup> 20:00) 19 (2 <sup>nd</sup> 15:05) Turnovers 9 Paint 18 Second Chance 14 Fast Breaks 4	O (1st 20:00)   19 (2nd 15:05)   Turnovers   9   12     7(2nd 13:10)   10(1st 13:45)   Paint   18   30     0   1   1   Fast Breaks   4   6	0 (1 <sup>st</sup> 20:00) 19 (2 <sup>nd</sup> 15:05) Points from CU Hokkes) Prize of 15:05 Points from CU Hokkes Prize of 15:05 Points from CU	0 (1 <sup>81</sup> 20:00) 19 (2 <sup>nd</sup> 15:05) Points from CU Hokies   Period by Per   7(2 <sup>nd</sup> 13:10) 10(1 <sup>81</sup> 13:45)   Paint 18   30   CU   16   Second Chance 14   11   1   Fast Breaks 4   6   Hokies 26	O (1 <sup>st</sup> 20:00)   19 (2 <sup>rd</sup> 15:05)   Points from   CU   Hokkes   Points from   CU   Foints from   CU   Foint

#### **GAME 4: WOFFORD**



Official Basketball Box Score - Final Wofford at Virginia Tech 11/19/23 Cassel Colseum, Blacksburg, Vi 2023-24 Men's Basketball

Officials: Raymie Styons, Justin Porte

offe	ord - 76	Re	cord: 2	-2																	
			FG	3P	FT	Re	bou	nds	Fo	uls	70	AS	τ0	СТ	Blo	cks		Sho	otir	ng By Pe	riod
Ю.	Name	Min	M-A	M-A	M-A	OR	DR	тот	PF	FD	IP	AS	10	31	BS	ВА	+/-	1 <sup>st</sup> FG?	6	13-26	50.0%
14	Kyler Filewich C	22:48	2-5	0-0	4-7	6	4	10	2	5	8	1	3	0	0	0	-15	3PT	%	6-14	42.9%
0	Jackson Sivills G	28:34	5-11	3-8	0-0	0	2	2	3	1	13	3	2	0	2	1	-22	FT9	6	1-1	100%
2	Dillon Bailey G	23:43	4-7	2-4	2-2	0	1	1	2	4	12	0	2	0	0	1	-15	2nd FG9	6	13-35	37.1%
5	Chase Martin G	18:27	0-3	0-1	0-0	0	3	3	2	1	0	1	2	0	0	0	-16	ЗРТ	%	7-17	41.2%
10	Corey Tripp G	27:44	5-12	3-8	1-2	1	4	5	3	3	14	2	3	0	0	0	-20	FT9	6	10-15	66.7%
11	Quentin Meza	21:21	2-5	2-4	2-2	0	0	0	0	3	8	1	1	0	0	0	-8	GM FG	6	26-61	42.6%
32	Jeremy Lorenz	23:55	2-5	0-1	2-3	1	2	3	2	3	6	1	2	1	2	1	-10	3РТ	%	13-31	41.9%
1	Chase Cormier	18:18	4-7	3-4	0-0	0	1	1	1	0	11	2	0	2	0	0	-4	FT9	6	11-16	68.8%
24	Belal El Shakery	15:10	2-6	0-1	0-0	1	0	1	5	0	4	2	0	0	0	1	0	De	ad I	Ball Rebo	unds: 2, 0
ea	m	•	•	•	•	1	1	2			0		0		•						
ota	nls		26-61	13-31	11-16	10	18	28	20	20	76	13	15	3	4	4	-22				
Tachnical Foule: NONE										ONE											

/irgi	nia Tech - 98		Re	cord: 3-	1													
				FG	3P	FT				uls	TD	AS	то	ст	Blo	cks	+/	
NO.	Name		Min	M-A	M-A	M-A	OR	DR	TOT	PF	FD	11	AS	10	31	BS	BA	+/
31	Robbie Beran	T	23:25	1-3	0-1	1-2	0	4	4	4	1	3	1	3	1	3	0	19
15	Lynn Kidd	С	20:55	6-8	0-0	8-8	2	5	7	1	5	20	3	0	0	1	0	16
0	Hunter Cattoor	G	28:48	5-8	4-7	3-3	0	2	2	2	3	17	3	2	1	0	0	25
2	MJ Collins	G	26:23	2-5	0-0	2-2	0	3	3	1	3	6	3	0	0	0	1	13
3	Sean Pedulla	G	23:01	9-16	0-0	1-2	1	4	5	2	2	19	2	1	0	0	3	16
4	Mekhi Long		18:08	2-5	0-2	2-2	0	3	3	5	1	6	1	2	1	0	0	8
34	Mylyjael Poteat		14:19	2-3	0-0	0-0	3	2	5	2	1	4	2	2	1	0	0	9
23	Tyler Nickel		22:19	3-3	3-3	5-7	1	0	1	2	4	14	2	0	2	0	0	4
10	Brandon Rechsteiner		15:32	2-4	2-4	0-0	0	1	1	0	0	6	2	0	0	0	0	14
13	Jaydon Young		03:57	0-1	0-1	0-0	0	1	1	1	0	0	1	0	0	0	0	-6
11	John Camden		03:13	1-2	1-2	0-0	0	1	1	0	0	3	0	0	0	0	0	-8
Tear	n						2	1	3			0		1				_
Tota	le			33.58	10.20	22-26	a	27	36	20	20	QΩ	20	11	6	4	4	2

	Shooti	ng By Pe	riod									
1 <sup>st</sup>	FG%	14-31	45.2%									
	3PT%	6-11	54.5%									
	FT%	9-9	100%									
2 <sup>nd</sup>	FG%	19-27	70.4%									
	3PT%	4-9	44.4%									
	FT%	13-17	76.5%									
GM	FG%	33-58	56.9%									
	3PT%	10-20	50.0%									
	FT%	22-26	84.6%									
Dead Ball Rebounds: 2, 1												

							eciiii	icai r	ouis	10
	WOF	Hokies	Points from	WOF	Hokies					
Biggest lead	o (48t oo.oo)	31 (2 <sup>nd</sup> 3:12)		WUF		Period by	y Per	iod S	coring	
33	- ( ,	- , - ,	Turnovers	7	23		1st	2nd	TOT	
Best Scoring Run	9(2 <sup>nd</sup> 0:29)	12(2 <sup>nd</sup> 3:37)	Paint	24	44				70	1
Lead Changes		0	Second Chance	14	18	WOF	33	43	76	i
Times Tied		0	Fast Breaks	1	19	Hokies	40	55	98	1
Time with Lead	00:00	39:00	Bench	29	33	nokies	43	22	96	

#### **GAME 5: BOISE STATE**



Official Basketball Box Score - Final **Boise St. at Virginia Tech** 11/23/23 State Farm Field House, Lake Buena Vista, Fla. 2023-24 Men's Basketball Game Time: 8:00 PM Game Duration: 2:00 Attendance: 2,458

Attendance. 2)

Boise St 75 Record: 2-2																					
				FG	3P	FT	Re	bou	ınds	Fo	uls	тп	AS	то	ст	Blo	cks	+/-	Shooti	ng By Pe	eriod
NO.	Name		Min	M-A	M-A	M-A	OR	DR	TOT	PF	FD	"	AS	10	31	BS	BA	+/-	1st FG%	17-35	48.6%
2	Tyson Degenhart	F	36:26	5-7	0-1	8-9	3	5	8	2	10	18	2	0	0	2	0	-1	3PT%	5-12	41.7%
31	Cam Martin	F	27:13	2-6	0-1	4-4	1	3	4	2	4	8	1	3	1	0	1	-7	FT%	2-4	50%
11	Chibuzo Agbo	G	36:07	6-12	3-8	0-0	1	8	9	4	1	15	1	2	0	0	0	-2	2 <sup>nd</sup> FG%	10-22	45.5%
12	Max Rice	G	33:39	5-12	2-7	0-0	0	5	5	3	1	12	2	6	0	0	0	-3	3PT%	3-9	33.3%
15	Jace Whiting	G	19:16	2-4	0-0	0-0	0	1	1	1	0	4	0	1	2	0	1	-1	FT%	11-12	91.7%
0	Roddie Anderson III		13:08	1-5	1-2	0-0	0	1	1	3	0	3	2	1	0	0	1	-5	GM FG%	27-57	47.4%
1	O'Mar Stanley		25:34	5-9	2-2	1-3	1	2	3	2	3	13	2	1	0	0	1	-8	3PT%	8-21	38.1%
5	RJ Keene		06:08	1-2	0-0	0-0	1	1	2	2	0	2	0	0	0	1	0	-5	FT%	13-16	81.3%
3	Kobe Young		01:32	0-0	0-0	0-0	0	0	0	1	0	0	0	0	0	0	0	-1	Dead	Ball Rebo	ounds: 1, 0
13	Andrew Meadow		00:57	0-0	0-0	0-0	0	1	1	0	0	0	0	0	0	0	0	-2			
Tear	Team						1	0	1			0		2							
Tota	ls			27-57	8-21	13-16	8	27	35	21	19	75	10	16	3	3	4	-7			

,,,	2	2	)	)	-	•	L
T1				o	sh 181	4.40	

Virginia Tech - 82 Record: 4-1																		
				FG	3P	FT	Re	bou	ınds	Fo	uls	ΤP	40	то	ет	Blo	cks	+/-
NO.	Name		Min	M-A	M-A	M-A	OR	DR	TOT	PF	FD	11-	АЗ	10	31	BS	BA	+/-
31	Robbie Beran	F	28:22	1-3	0-0	2-2	0	3	3	4	1	4	1	1	1	2	1	-5
15	Lynn Kidd	С	28:52	6-8	0-0	7-7	1	5	6	2	6	19	1	1	1	0	0	11
0	Hunter Cattoor	G	36:51	5-11	5-10	4-5	0	1	1	3	4	19	1	1	1	0	0	13
2	MJ Collins	G	08:19	0-3	0-1	0-0	0	0	0	3	0	0	0	0	0	0	0	-4
3	Sean Pedulla	G	36:08	5-16	1-3	7-8	0	6	6	1	6	18	7	3	2	0	2	8
4	Mekhi Long		11:55	2-2	0-0	0-0	1	4	5	3	0	4	1	1	0	0	0	12
23	Tyler Nickel		31:41	5-10	1-4	3-5	1	3	4	0	3	14	2	1	1	1	0	11
34	Mylyjael Poteat		10:51	2-2	0-0	0-0	1	0	1	3	0	4	1	0	0	1	0	-4
10	Brandon Rechsteiner		03:52	0-0	0-0	0-0	0	1	1	0	0	0	0	0	0	0	0	-1
13	Jaydon Young		03:09	0-0	0-0	0-0	0	0	0	0	0	0	0	0	0	0	0	-6
Tear	am						0	1	1			0		1				
Tota	ls			26-55	7-18	23-27	4	24	28	19	20	82	14	9	6	4	3	7

4	9	6	4	3	7	l
_			_		21.5	

							Te	chnica	Fouls	::1
	BSU	VAT	Points from	RSII	VAT	n · ·				1
Biggest lead	12 (1st 16:29)	9 (2 <sup>nd</sup> 0:19)	Turnovers	11	27	Period	1st	2nd	TOT	1
Best Scoring Run	9(1 <sup>st</sup> 16:29)	14(1 <sup>st</sup> 2:26)		36	32		ist	zna	101	ł
Lead Changes	3	11(1 2:20)	Second Chance		2	BSU	41	34	75	
Times Tied	4		Fast Breaks	12	19	VAT				
Time with Lead	21:12	16:55	Bench	18	22	VAI	44	38	82	

#### **GAME 6: IOWA STATE**



Official Basketball Box Score - Final lowa St. at Virginia Tech 24/23 State Farm Field House, Lake Buena Vista, Fla. 2023-24 Mem's Basketball Game Time: 5:30 PM Game Duration: 2:01

Officials: Rick Crawford, Don Daily, Courtney Gr.

owa:	St 62		Re	cord: 5-	1																
				FG	3P	FT	Re	bou	nds	Fo	uls	ΤP	40	то	ст	Blo	cks	+/-	Shootii	ng By Pe	eriod
NO.	Name		Min	M-A	M-A	M-A	OR	DR	TOT	PF	FD	11-	AS	10	31	BS	BA	+/-	1st FG%	11-27	40.7
0	Tre King	F	24:32	3-6	0-1	4-4	1	6	7	4	3	10	1	2	1	0	1	-9	3PT%	2-9	22.2
12	Robert Jones	F	23:14	2-3	0-0	1-2	3	4	7	1	1	5	0	1	0	1	0	1	FT%	6-9	66.7
22	Milan Momcilovic	F	35:19	7-10	3-5	4-5	1	1	2	4	4	21	0	2	2	0	0	-4	2 <sup>nd</sup> FG%	10-23	43.5
3	Tamin Lipsey	G	35:37	6-13	1-3	5-8	3	2	5	2	6	18	4	5	3	0	0	-12	3PT%	3-12	25.0
10	Keshon Gilbert	G	30:21	1-6	0-4	1-6	0	3	3	4	3	3	4	2	2	0	0	-4	FT%	9-17	52.9
5	Curtis Jones		25:49	1-8	1-7	0-0	0	2	2	2	0	3	2	0	1	0	0	-11	GM FG%	21-50	42.0
33	Omaha Biliew		04:22	0-0	0-0	0-0	0	1	1	0	0	0	0	1	0	0	0	-4	3PT%	5-21	23.8
4	Demarion Watson		07:29	0-0	0-0	0-0	0	1	1	1	0	0	0	0	0	0	0	-5	FT%	15-26	57.7
1	Jackson Paveletzke		13:18	1-4	0-1	0-1	0	1	1	1	1	2	1	0	0	0	0	3	Dead	Ball Rebo	unds: 4
Tear	n						1	0	-1			0		0							
Tota	ls			21-50	5-21	15-26	9	21	30	19	18	62	12	13	9	1	1	-9			
							_			_			Т	echr	ical	Fou	le::N	ONE			

/irgir	nia Tech - 71		Re	cord: 5-	1													
				FG	3P	FT	Re	bou	nds	Fo	uls	TP	AS	то	ęт	Blo	cks	+/-
NO.	Name		Min	M-A	M-A	M-A	OR	DR	TOT	PF	FD		73		٥.	BS	BA	Ψ/
31	Robbie Beran	F	15:54	1-4	0-2	2-2	1	1	2	4	2	4	0	0	0	0	0	0
15	Lynn Kidd	C	28:32	5-6	0-0	3-3	1	3	4	2	4	13	2	3	1	0	0	3
0	Hunter Cattoor	G	25:42	4-9	3-7	7-8	0	3	3	5	3	18	1	1	1	0	0	5
2	MJ Collins	G	27:46	1-8	0-3	2-2	1	4	5	1	1	4	3	2	4	0	0	9
3	Sean Pedulla	G	32:56	5-9	5-7	2-2	0	4	4	2	5	17	6	5	1	0	1	14
4	Mekhi Long		23:59	1-4	0-2	2-2	1	7	8	2	1	4	1	2	0	0	0	9
34	Mylyjael Poteat		10:57	0-1	0-0	1-2	2	0	2	0	1	1	1	0	0	1	0	6
23	Tyler Nickel		27:10	3-7	3-6	1-2	2	1	3	1	2	10	1	2	0	0	0	4
10	Brandon Rechsteiner		07:04	0-1	0-1	0-0	0	0	0	1	0	0	1	0	0	0	0	-5
Tear	n						0	4	4			0		0				
Tota	ls			20-49	11-28	20-23	8	27	35	18	19	71	16	15	7	1	1	9

Shooti	ng By Pe	riod
1 <sup>st</sup> FG%	13-28	46.4%
3PT%	8-18	44.4%
FT%	6-7	85.7%
2 <sup>nd</sup> FG%	7-21	33.3%
3PT%	3-10	30.0%
FT%	14-16	87.5%
GM FG%	20-49	40.8%
3PT%	11-28	39.3%
FT%	20-23	87.0%
Dead	Ball Rebo	unds: 3, 0

Technical Fouls::NONE

	ISU	VAT							
			Points from	ISU	VAT	Period	by P	eriod S	Scoring
Biggest lead	3 (1 <sup>st</sup> 18:05)	12 (1st 0:10)	Turnovers	12	7		1st	2nd	TOT
Best Scoring Run	9(2 <sup>nd</sup> 8:44)	9(1st 2:27)	Paint	26	16				
Lead Changes	8	3	Second Chance	8	10	ISU	30	32	62
Times Tied		7	Fast Breaks	8	5	VAT	40	31	71
Time with Lead	05:19	29:08	Bench	5	15	VAI	40	31	71

#### **GAME 7: FLORIDA ATLANTIC**



Official Basketball Box Score - Final
Fla. Atlantic at Virginia Tech
11/28/23 State Farm Field House, Lake Buena Vista, Fla.

Game Time: 1:00 PM Game Duration: 1:50 Attendance: 2,528

Officials: Doug Sirmons, Byron Jarrett, Chance Moore

Shooting By P

st FG% 10-28
3PT% 0-8
FT% 4-5
and FG% 10-32
3PT% 2-9
FT% 4-8
iM FG% 20-60
3PT% 2-17
FT% 8-13

35.7% 0.0% 80% 31.3% 22.2% 50% 33.3% 11.8% 61.5%

				FG	3P	FT	Re	bou	nds	Fo	uls					Blo	cks		Shootii	ng By Pe	riod
NO.	Name		Min	M-A	M-A	M-A	OR	DR	тот	PF	FD	TP	AS	то	ST	BS	ВА	+/-	1 <sup>st</sup> FG%	13-27	48.1%
50	Vladislav Goldin	F	21:52	7-7	0-0	0-0	1	3	4	3	0	14	0	1	0	3	0	19	3PT%	3-10	30.09
1	Johnell Davis	G	20:41	5-8	2-3	0-0	0	7	7	3	0	12	1	5	2	1	0	21	FT%	3-4	759
12	Jalen Gaffney	G	34:11	4-7	1-2	0-0	2	4	6	0	1	9	6	0	1	0	0	37	2 <sup>nd</sup> FG%	20-31	64.59
15	Alijah Martin	G	28:17	5-9	3-4	4-4	1	7	8	0	4	17	4	2	1	0	0	30	3PT%	6-12	50.09
23	Brandon Weatherspoon	G	29:18	2-8	2-8	0-0	0	2	2	1	0	6	0	2	1	0	0	28	FT%	6-7	85.79
4	Bryan Greenlee		23:43	4-6	1-2	1-1	0	5	5	3	1	10	4	2	3	0	0	16	GM FG%	33-58	56.99
0	Brenen Lorient		13:16	1-6	0-2	0-0	0	1	1	2	0	2	0	2	1	0	0	1	3PT%	9-22	40.99
3	Giancarlo Rosado		12:36	2-3	0-0	1-2	1	1	2	1	1	5	1	0	0	1	0	12	FT%	9-11	81.89
25	Tre Carroll		07:38	2-3	0-1	3-3	0	1	1	0	2	7	0	1	0	0	0	7	Dead	Ball Rebo	unds: 1,
5	Isaiah Gaines		04:29	1-1	0-0	0-1	0	2	2	2	1	2	0	0	1	0	0	0			
30	Leo Beath		02:36	0-0	0-0	0-0	0	1	1	0	0	0	0	0	0	0	0	0			
13	Jack Johnson		01:23	0-0	0-0	0-0	0	0	0	0	0	0	0	0	0	0	0	-1			
Tear	n						1	0	1			0		0							
Γota	ls			33-58	9-22	9-11	6	34	40	15	10	84	16	15	10	5	0	34			

				FG	3P	FT	Re	bou	ınds	Fo	uls	TP		то	~=	Blo	ocks	Ε,
NO.	Name		Min	M-A	M-A	M-A	OR	DR	TOT	PF	FD	IP	AS	10	SI	BS	BA	+/-
31	Robbie Beran	F	17:01	0-2	0-0	0-0	1	1	2	0	1	0	1	0	2	0	0	-22
15	Lynn Kidd	С	23:02	4-8	0-0	1-2	1	6	7	1	1	9	0	2	0	0	0	-36
0	Hunter Cattoor	G	30:55	4-13	0-8	3-3	0	0	0	2	2	11	0	2	0	0	1	-23
2	MJ Collins	G	18:24	1-6	0-1	0-0	0	0	0	0	2	2	0	2	3	0	1	-21
3	Sean Pedulla	G	27:02	5-16	0-4	1-1	0	1	1	2	1	11	1	2	0	0	2	-18
4	Mekhi Long		22:59	1-5	0-0	0-0	2	7	9	2	1	2	1	2	0	0	0	-12
23	Tyler Nickel		24:24	1-2	0-1	0-0	0	1	1	1	1	2	1	0	0	0	0	-31
34	Mylyjael Poteat		15:12	2-3	0-0	2-4	0	2	2	0	4	6	1	1	1	0	0	2
10	Brandon Rechsteiner		09:14	1-2	1-1	0-1	0	0	0	1	1	3	1	1	0	0	0	-6
13	Jaydon Young		05:32	0-1	0-1	0-0	0	0	0	1	0	0	1	1	0	0	1	-3
11	John Camden		04:29	1-2	1-1	0-0	0	0	0	0	0	3	0	1	0	0	0	0
5	Patrick Wessler		01:46	0-0	0-0	1-2	0	1	1	0	1	1	1	0	0	0	0	0

н	)		,	,	_	)
	Т	echr	nical	Fou	ıls::N	ΟN

Biggest lead   38 (2 <sup>nd</sup> 0.51)   0 (1 <sup>nd</sup> 20.00)   Turnovers   23   11   Size   24   Siz		
Best Scoring Run   19(2 <sup>rd</sup> 16:31)   7(2 <sup>rd</sup> 14:44)   Paint   48   32	ract load	Scoring
Lead Changes         0         Second Chance         12         6         FAU         32         52           Times Tied         2         Fast Breaks         16         2		TOT
Lead Changes 0 Second Chance 12 6	st Scoring Run	
Times Tied 2 Fast Breaks 16 2	d Changes	84
	nes Tied	50
Time with Lead 37:51 00:00 Bench 26 17 VAT 24 26	ne with Lead	50

iame Notes: FAU #15 Alijah Martin named Most Outstanding Player ◆

#### **GAME 8: AUBURN**



Official Basketball Box Score - Final Virginia Tech at Auburn 11/29/23 Neville Arena, Auburn

Game Duration: 2:1 Attendance: 9,12

Officials: Don Daily, Bart Lenox, Olandis Pool

				FG	3P	FT	Re	hou	nds	Fο	ule					Ric	cks		Shootii	ng By Pe	prind
NO.	Name		Min	M-A	M-A	M-A			тот	-	FD	TP	AS	то	ST	BS	BA	+/-	1st FG%	7-21	33.39
23	Tyler Nickel	F	19:29	0-5	0-3	0-0	1	0	1	3	1	0	0	3	0	0	0	-24	3PT%	1-7	14.39
31	Robbie Beran	F	10:48	0-1	0-1	2-2	0	2	2	5	1	2	0	1	0	1	0	-5	FT%	9-14	64.39
15	Lynn Kidd	С	29:17	2-6	0-0	2-2	2	5	7	1	1	6	1	2	2	1	1	-7	2 <sup>nd</sup> FG%	7-30	23.39
0	Hunter Cattoor	G	31:57	4-11	1-6	7-9	1	5	6	3	5	16	1	3	0	0	2	-16	3PT%	5-13	38.59
3	Sean Pedulla	G	27:42	0-9	0-2	4-6	1	1	2	1	5	4	1	7	1	0	2	-20	FT%	14-17	82.49
4	Mekhi Long		18:23	1-2	0-0	3-5	3	4	7	5	4	5	0	2	0	0	0	-4	GM FG%	14-51	27.59
34	Mylyjael Poteat		09:11	1-4	0-0	2-2	1	1	2	2	2	4	0	0	0	0	2	-9	3PT%	6-20	30.09
13	Jaydon Young		24:22	3-6	3-4	0-0	0	1	1	1	0	9	1	1	1	0	0	-4	FT%	23-31	74.29
10	Brandon Rechsteiner		12:18	1-2	0-1	0-0	1	0	1	2	0	2	2	1	0	0	0	3	Dead	Ball Rebo	ounds: 4
11	John Camden		15:01	2-4	2-3	3-5	2	4	6	2	2	9	1	1	1	0	0	2			
5	Patrick Wessler		01:32	0-1	0-0	0-0	0	1	1	0	0	0	0	0	0	0	0	-1			
Tear	n	,					5	3	8			0		0							
Tota	ls			14-51	6-20	23-31	17	27	44	25	21	57	7	21	5	2	7	-17			

													Te	chn	ical	Foul	s::N	ONE	
Aubu	rn - 74		Re	cord: 5-	1							_							
				FG	3P	FT	Re	bou	ınds	Fo	uls	TD	AS	τ0	ОТ.	Blo	cks		Sh
NO.	Name		Min	M-A	M-A	M-A	OR	DR	TOT	PF	FD	IP	AS	10	31	BS	BA	+/-	1 <sup>st</sup> FG
2	Jaylin Williams	F	12:41	1-4	0-1	1-1	2	3	5	4	2	3	2	1	2	0	0	14	3P
4	Johni Broome	F	26:24	11-19	0-2	8-13	7	6	13	1	7	30	0	2	1	3	1	12	FT
5	Chris Moore	F	19:50	0-2	0-1	0-2	1	0	1	2	2	0	0	1	0	1	1	-2	2 <sup>nd</sup> FG
1	Aden Holloway	G	21:57	0-7	0-2	0-0	0	1	1	2	0	0	2	1	3	0	0	12	3P
12	Denver Jones	G	24:05	1-4	0-2	6-6	1	4	5	0	5	8	1	0	1	0	0	14	FT
10	Chad Baker-Mazara		23:16	5-10	0-3	5-5	2	2	4	3	3	15	3	0	2	1	0	17	GM FG
31	Chaney Johnson		17:54	1-4	1-1	0-0	1	2	3	3	1	3	1	2	0	2	0	4	3P
0	K.D. Johnson		12:19	1-6	0-3	0-0	0	2	2	6	0	2	0	1	1	0	0	10	FT
3	Tre Donaldson		18:23	4-6	1-1	0-0	2	0	2	0	0	9	3	0	1	0	0	0	D
44	Dylan Cardwell		12:04	0-0	0-0	2-5	0	0	0	1	3	2	0	0	0	0	0	4	
24	Lior Berman		04:47	0-0	0-0	0-0	0	1	1	0	0	0	0	0	0	0	0	0	
20	Carter Sobera		01:38	0-0	0-0	0-0	0	0	0	0	0	0	0	0	0	0	0	-1	
21	Blake Muschalek		01:38	0-0	0-0	2-4	0	0	0	0	2	2	0	0	0	0	0	-1	
23	Addarin Scott		01:32	0-0	0-0	0-0	0	0	0	0	0	0	0	0	0	0	0	1	
55	Jalen Harper		01:32	0-0	0-0	0-0	0	0	0	0	0	0	0	0	0	0	0	1	
Tear	n						1	2	3			0		0					1
Tota	ls			24-62	2-16	24-36	17	23	40	22	25	74	12	8	11	7	2	17	

Shootii	ng By Pe	riod
1st FG%	11-30	36.7%
3PT%	1-11	9.1%
FT%	10-15	66.7%
2 <sup>nd</sup> FG%	13-32	40.6%
3PT%	1-5	20.0%
FT%	14-21	66.7%
GM FG%	24-62	38.7%
3PT%	2-16	12.5%
FT%	24-36	66.7%
Dead	Ball Rebo	unds: 6,

echnical Fouls:Johnson 2<sup>nd</sup>5:1

	VAT	AUB	Points from	VAT	AUB	Period	by D	ariod S	coring
Biggest lead	0 (1st 20:00)	21 (2nd 5:42)	Turnovers	5	30	renou	,,,,,,,,,,,,,,,,,,,,,,,,,,,,,,,,,,,,,,,		
		/					1st	2nd	TOT
Best Scoring Run	9(1 <sup>st</sup> 4:23)	7(1st 16:15)	Paint	14	42				
Lead Changes		0	Second Chance	14	26	VAT	24	33	57
Times Tied		0	Fast Breaks	3	13	AUB	33	41	74
Time with I and	nn-nn	30-07	Ranch	20	33	AUB	33	41	74

#### **GAME 9: LOUISVILLE**



Official Basketball Box Score - Final Louisville at Virginia Tech 12/03/23 Cassell Coliseum, Blacksb 2023-24 Men's Basketball

Shooting By Period

	*IIIC 00																	
				FG	3P	FT	Re	bou	ınds	Fo	uls	тр	AS	то	ет	Blo	cks	+/-
NO.	Name		Min	M-A	M-A	M-A	OR	DR	TOT	PF	FD		~5		٥.	BS	BA	T/-
0	Mike James	F	33:26	4-12	2-5	0-0	2	7	9	4	2	10	4	1	1	0	0	-8
5	Brandon Huntley-Hatfield	F	38:01	4-6	0-1	6-6	2	7	9	3	5	14	0	1	0	1	0	-1
12	JJ Traynor	F	27:36	3-7	1-2	1-2	2	3	5	2	1	8	0	0	0	2	0	3
22	Tre White	G	34:18	4-10	1-4	1-1	0	3	3	1	2	10	4	3	3	1	0	1
55	Skyy Clark	G	36:10	4-12	1-4	7-8	0	2	2	4	5	16	3	3	0	0	2	1
4	Ty-Laur Johnson		19:03	4-8	1-3	1-1	1	1	2	3	2	10	0	2	2	0	0	-10
1	Curtis Williams		05:35	0-2	0-0	0-0	0	0	0	0	0	0	0	0	0	0	0	-10
34	Emmanuel Okorafor		01:59	0-0	0-0	0-0	0	0	0	0	0	0	0	0	0	0	0	-6
10	Kaleb Glenn		03:52	0-0	0-0	0-0	0	0	0	4	0	0	0	1	0	0	0	-5
Tear	n				•		2	1	3			0		3				
Tota	ls			23-57	6-19	16-18	9	24	33	21	17	68	11	14	6	4	2	-7

11	14	6	4	2	-7
+			1		01:5

Virgi	nia Tech - 75		Re	cord: 6-	3 (1-0)													
				FG	3P	FT	Re	bοι	ınds	Fo	uls	тп	AS	то	ет	Blo	cks	+/-
NO.	Name		Min	M-A	M-A	M-A	OR	DR	TOT	PF	FD	11-	AS	10	31	BS	BA	+/-
23	Tyler Nickel	F	24:48	1-6	1-6	0-0	0	2	2	2	0	3	2	0	1	1	0	5
31	Robbie Beran	F	12:47	1-7	0-4	0-0	0	1	1	0	1	2	0	0	0	1	1	-12
15	Lynn Kidd	С	24:40	8-13	0-0	3-4	0	4	4	4	2	19	1	1	0	0	0	4
0	Hunter Cattoor	G	38:27	3-6	1-3	5-5	1	2	3	2	6	12	2	2	3	0	0	6
3	Sean Pedulla	G	26:19	2-6	0-3	4-6	1	4	5	4	4	8	4	4	0	0	0	-7
2	MJ Collins		23:49	5-10	3-3	7-7	2	2	4	3	5	20	4	1	0	0	2	9
4	Mekhi Long		27:20	1-3	0-1	2-4	2	6	8	0	2	4	1	1	2	0	0	19
34	Mylyjael Poteat		15:13	3-4	0-0	1-1	0	2	2	2	1	7	1	0	0	0	1	3
10	Brandon Rechsteiner		03:31	0-0	0-0	0-0	0	0	0	0	0	0	1	0	0	0	0	11
13	Jaydon Young		03:06	0-0	0-0	0-0	0	0	0	0	0	0	0	0	0	0	0	-3
Tear	n						2	1	3			0		1		•		
Tota	ls			24-55	5-20	22-27	8	24	32	17	21	75	16	10	6	2	4	7
													т.	aaba	iool	East	la :: N	ONE

•	10	٥	2	4	/	
г	ochn	ical	E0	le··N	ONE	

	Cards	Hokies							
			Points from	Cards	Hokies	Period by	/ Per	iod S	corina
Biggest lead	8 (1 <sup>st</sup> 16:32)	8 (2 <sup>nd</sup> 0:12)	Turnovers	17	17		1st	2nd	TOT
Best Scoring Run	7(1st 16:32)	11(2 <sup>nd</sup> 17:44)	Paint	26	36	t			
Lead Changes		9	Second Chance	5	10	Cards	31	37	68
Times Tied		2	Fast Breaks	12	5	Hokies	30	45	75
Time with Lead	19:45	18:32	Bench	10	31	nokies	30	45	/5

#### **GAME 10: VALPARAISO**



Official Basketball Box Score - Final Valparaiso at Virginia Tech 12/09/23 Cassell Colseum, Blacksburg, Va. 2023-24 Men's Basketball

Officials: Bert Smith, Tommy Morrissey, JW Lucas

				FG	3P	FT	Re	bou	nds	Fo	uls	ΤP	AS		~=	Blo	cks		Shootin	ng By Pe	riod
NO.	Name		Min	M-A	M-A	M-A	OR	DR	TOT	PF	FD	IP	AS	10	SI	BS	BA	+/-	1st FG%	9-27	33.39
1	Jerome Palm	F	13:16	0-3	0-0	0-0	0	0	0	2	0	0	0	1	0	0	0	-1	3PT%	2-14	14.39
13	Cooper Schwieger	F	26:00	1-4	0-3	0-0	0	2	2	3	1	2	0	2	1	0	0	-30	FT%	3-4	759
0	Jaxon Edwards	G	30:26	6-10	1-4	0-1	1	4	5	3	2	13	0	1	1	0	0	-24	2 <sup>nd</sup> FG%	12-25	48.09
6	Darius DeAveiro	G	38:24	2-6	1-4	2-2	1	3	4	3	3	7	6	4	0	0	0	-17	3PT%	1-10	10.09
19	Isaiah Stafford	G	32:01	5-15	1-8	3-5	0	3	3	0	3	14	4	4	4	2	1	-11	FT%	2-4	509
4	Sherman Weatherspoon		22:15	2-6	0-4	0-0	1	0	1	2	1	4	0	1	1	0	0	-9	GM FG%	21-52	40.49
5	Ola Ajiboye		06:54	0-1	0-0	0-0	0	0	0	1	0	0	0	0	1	0	0	2	3PT%	3-24	12.5
21	Kaspar Sepp		29:08	5-7	0-1	0-0	1	4	5	1	0	10	0	1	1	0	0	-11	FT%	5-8	62.59
3	Anthony Sciarroni		01:36	0-0	0-0	0-0	0	0	0	0	0	0	0	0	0	0	0	-4	Dead I	Ball Rebo	unds: 1
Tear	n						1	1	2			0		0							
Tota	ls			21-52	3-24	5-8	5	17	22	15	10	50	10	14	9	2	1	-21			

Virgi	nia Tech - 71		Re	cord: 7-	3																
				FG	3P	FT	Re	bou	nds	Fo	uls	TD	AS	τ0	СТ	Blo	cks		Shooti	ng By Pe	eriod
NO.	Name		Min	M-A	M-A	M-A	OR	DR	тот	PF	FD	IP	AS	10	SI	BS	BA	+/-	1st FG%	12-21	57.1%
23	Tyler Nickel	F	25:43	4-7	4-7	0-0	0	2	2	1	0	12	3	0	1	0	0	18	3PT%	6-12	50.0%
15	Lynn Kidd	С	22:05	4-7	0-0	6-6	1	5	6	0	4	14	1	1	0	0	0	10	FT%	7-8	87.5%
0	Hunter Cattoor	G	33:26	5-9	3-6	6-6	0	3	3	1	4	19	3	2	1	0	0	26	2 <sup>nd</sup> FG%	11-32	34.4%
4	Mekhi Long	G	20:50	3-4	0-0	0-2	4	2	6	1	2	6	2	2	1	0	0	19	3PT%	4-15	26.7%
10	Brandon Rechsteiner	G	27:57	1-6	1-6	2-2	0	1	1	1	1	5	3	3	1	0	0	18	FT%	8-10	80%
31	Robbie Beran		21:13	3-6	2-4	1-2	1	3	4	1	2	9	3	3	0	1	1	7	GM FG%	23-53	43.4%
2	MJ Collins		18:13	0-4	0-2	0-0	0	1	1	1	0	0	1	2	0	0	1	0	3PT%	10-27	37.0%
34	Mylyjael Poteat		13:09	3-4	0-0	0-0	2	4	6	2	2	6	2	0	0	0	0	6	FT%	15-18	83.3%
13	Jaydon Young		11:17	0-2	0-1	0-0	0	3	3	1	0	0	0	1	1	0	0	-1	Dead	Ball Rebo	ounds: 2, 0
11	John Camden		02:32	0-2	0-1	0-0	2	0	2	1	0	0	0	0	0	0	0	4			
5	Patrick Wessler		01:51	0-1	0-0	0-0	1	1	2	0	0	0	0	0	0	0	0	2			
33	Michael Ward		00:52	0-0	0-0	0-0	0	0	0	0	0	0	0	0	0	0	0	-2			
55	Conner Venable		00:52	0-1	0-0	0-0	1	0	1	0	0	0	0	0	0	0	0	-2			

ŀ	st FG%	12-21	57.1%
ı	3PT%	6-12	50.0%
ı	FT%	7-8	87.5%
ŀ	2 <sup>nd</sup> FG%	11-32	34.4%
ı	3PT%	4-15	26.7%
ı	FT%	8-10	80%
k	GM FG%	23-53	43.4%
ı	3PT%	10-27	37.0%
	FT%	15-18	83.3%
	Dead	Ball Rebo	unds: 2, 0

							,,,,,,		
	Valpo	Hokies	Points from	Volno	Hokies		_		
Biggest lead	4 (48) 40 000	25 (2 <sup>nd</sup> 10:05)			HORIES	Period b	y Per	lod S	coring
Diggest leau	1 (15.19:28)	25 (2" 10:05)	Turnovers	14	17		1st	2nd	TOT
Best Scoring Run	7(2 <sup>nd</sup> 7:30)	9(2 <sup>nd</sup> 10:05)	Paint	24	22				
Lead Changes		2	Second Chance	3	11	Valpo	23	27	50
Times Tied		1	Fast Breaks	4	4	Hokies	0.7	34	74
Time with Lead	00:53	38:32	Bench	14	15	nokies	3/	34	/1

#### **GAME 11: VERMONT**



Official Basketball Box Score - Final Vermont at Virginia Tech 16/23 Cassell Coliseum, Blacksb 2023-24 Men's Basketball

Shooting By Period

1st FG% 13-28 46.4%
3PT% 8-17 47.1%
FT% 2-2 100%
2nd FG% 10-26 38.5%
3PT% 2-12 16.7%
FT% 15-21 71.4%
SM FG% 23-54 42.6%
MFG% 23-54 42.6%
FF% 17-23 73.9%
Dead Ball Rebounds: 6,0

Verm	ont - 51		Red	ord: 8-4	į.																	
				FG	3P	FT	Re	ebou	nds	Fo	uls	Ŧ	AS	τ0	СТ	Blo	cks	+/-		Shootii	ng By Pe	eriod
NO.	Name		Min	M-A	M-A	M-A	OR	DR	TOT	PF	FD	IP	AS	10	31	BS	BA	+/-	15	t FG%	7-27	25.9%
0	lleri Ayo-Faleye	T	17:32	1-4	0-0	0-0	1	1	2	3	0	2	0	1	0	2	0	-18		3PT%	2-12	16.7%
24	Matt Veretto	F	15:33	0-4	0-2	0-0	0	2	2	3	0	0	0	0	1	0	0	-1		FT%	1-3	33.3%
3	TJ Hurley	G	17:33	4-7	0-2	1-1	0	1	1	1	3	9	0	1	0	0	0	-24	2 <sup>n</sup>	d FG%	14-30	46.7%
12	Shamir Bogues	G	12:08	0-1	0-0	1-2	0	3	3	0	1	1	0	2	1	0	1	-5		3PT%	2-8	25.0%
20	TJ Long	G	21:25	2-7	1-4	0-0	0	3	3	1	0	5	0	0	0	0	0	-6		FT%	4-6	66.7%
1	Aaron Deloney		18:30	1-3	0-2	0-0	0	1	1	1	0	2	4	1	0	0	0	-14	GI	M FG%	21-57	36.8%
32	Nick Fiorillo		23:26	5-10	1-4	2-3	0	2	2	2	5	13	0	1	0	0	1	-4		3PT%	4-20	20.0%
2	Sam Alamutu		14:50	2-3	0-1	0-0	1	2	3	1	0	4	2	0	0	0	0	-3		FT%	5-9	55.6%
5	Brenton Mills		23:05	2-7	0-1	1-3	0	2	2	1	3	5	1	0	0	0	0	-21		Dead	Ball Rebo	unds: 1, 2
21	Seth Joba		13:08	2-5	1-1	0-0	0	2	2	3	0	5	0	0	0	0	1	-14				
4	Jackson Skipper		15:47	2-5	1-3	0-0	1	2	3	3	2	5	0	2	0	0	0	-2				
13	Jace Roquemore		05:49	0-1	0-0	0-0	1	0	1	0	1	0	0	0	0	0	0	2				
25	Michel Ndayishimiye		01:15	0-0	0-0	0-0	0	0	0	0	0	0	0	1	0	0	0	0				
Tear	n						0	1	1			0		0								
Tota	ls			21-57	4-20	5-9	4	22	26	19	15	51	7	9	2	2	3	-22				
													Т	echr	nical	Fou	ls::N	ONE				

ame yler Nickel ynn Kidd unter Cattoor ean Pedulla ekhi Long	F C G	23:35	FG M-A 4-9 4-7	3P M-A 2-7 0-0	FT M-A 3-3			nds TOT	Fo PF	-	TP	AS	то	-	BS	BA	+/-
yler Nickel ynn Kidd unter Cattoor ean Pedulla	C G	29:41 23:35	4-9 4-7	2-7	3-3	-			•			-		-	·	BA	
ynn Kidd unter Cattoor ean Pedulla	C G	23:35	4-7			0	2	2	2	>							
unter Cattoor ean Pedulla	Ğ			0.0				~		2	13	2	- 1	0	0	1	1:
ean Pedulla		21:44		0-0	9-11	4	7	11	1	11	17	1	3	1	0	0	1.
	G		3-8	2-5	2-2	0	2	2	2	2	10	1	1	2	1	0	9
ekhi Long		16:21	2-5	1-4	2-2	0	2	2	1	1	7	1	0	0	0	0	1
	G	15:45	1-5	0-1	0-0	1	6	7	4	0	2	1	0	0	0	1	9
randon Rechsteiner		23:39	2-4	1-3	0-0	0	2	2	2	0	5	3	0	1	0	0	
obbie Beran		18:43	1-4	1-3	0-0	1	6	7	2	0	3	2	1	2	1	0	1
aydon Young		18:44	2-4	2-3	0-0	0	1	1	0	0	6	1	0	0	0	0	2
ylyjael Poteat		10:37	2-3	0-0	0-0	0	1	1	1	1	4	1	0	0	0	0	1
ohn Camden		13:51	1-3	1-3	0-0	0	2	2	0	0	3	0	1	0	0	0	-3
atrick Wessler		05:49	1-2	0-0	1-2	0	2	2	0	1	3	0	0	0	1	0	-3
onner Venable		01:32	0-0	0-0	0-3	0	0	0	0	1	0	0	0	0	0	0	-
·			. —	. —		1	2	3	Г		0		0	_			
			23-54	10-29	17-23	7	35	42	15	19	73	13	7	6	3	2	2
2	ydon Young ylyjael Poteat hn Camden ttrick Wessler	ydon Young ylyjael Poteat hn Camden trick Wessler	ydon Young 18:44 ylyjael Poteat 10:37 hn Camden 13:51 ttrick Wessler 05:49	ydon Young 18:44 2-4 ylyjael Poteat 10:37 2-3 hn Camden 13:51 1-3 ttrick Wessler 05:49 1-2 onner Venable 01:32 0-0	ydon Young 18:44 2-4 2-3 10:37 2-3 0-0 10:37 11:41 11:	ydon Young 18:44 2-4 2-3 0-0 //yjael Poteat 10:37 2-3 0-0 0-0 hn Camden 13:51 1-3 1-3 0-0 trick Wessler 05:49 1-2 0-0 1-2 onner Venable 01:32 0-0 0-0	ydon Young 18:44 2-4 2-3 0-0 0 /lyjael Poteat 10:37 2-3 0-0 0-0 0 hn Camden 13:51 1-3 1-3 0-0 10 trick Wessier 05:49 1-2 0-0 1-2 0	ydon Young 18:44 2-4 2-3 0.0 0 1 1 1/yjael Poteat 10:37 2-3 0.0 0-0 0 2 1 1 1 1 1 1 1 1 1 1 1 1 1 1 1 1 1	ydon Young 1844 2-4 2-3 0-0 0 1 1 1 1 1 1 1 1 1 1 1 1 1 1 1 1 1	ydon Young 18:44 2-4 2-3 0-0 0 1 1 1 0 0 1/yjael Poleat 10:37 2-3 0-0 0-0 0 1 1 1 0 1 1 1 1 1 1 1 1 1 1 1	ydon Young 18:44 2-4 2-3 0-0 0 1 1 1 0 0 1 1 1 1 0 0 1 1 1 1 1 0 0 1	ydon Young 18:44 2-4 2-3 0-0 0 1 1 0 0 0 6 1 1/yjael Poteat 10:37 2-3 0-0 0-0 0 1 1 1 0 0 0 6 1 1 1 1 1 1 4 1 1 1 1 1 1 1 1 1 1 1 1	ydon Young 18:44 2-4 2-3 0-0 0 1 1 1 0 0 6 1 1 1 1 1 1 1 1 1 1 1 1	ydon Young 18:44 2-4 2-3 0-0 0 1 1 1 0 0 6 1 0 0 1 1 1 0 0 1 0 1 0	ydon Young 18:44 2-4 2-3 0-0 0 1 1 1 0 0 6 1 0 0 0 0 0 0 0 0 0 0 0	ydon Young 18:44 2-4 2-3 0-0 0 1 1 1 0 0 0 6 1 0 0 0 0 1 0 1 1 1 0 0 0 1 1 0 0 0 0	ydon Young 18:44 2-4 2-3 0-0 0 1 1 0 0 6 1 0 0 0 0 0 0 0 0 0 0 0 0

	UVM	Hokies	Points from
Biggest lead	0 (1st 20:00)	27 (2 <sup>nd</sup> 7:12)	Turnovers
Best Scoring Run	5(1st 2:25)	18(1st 7:25)	Paint
Lead Changes		0	Second Chance
Times Tied		0	Fast Breaks

Hokies	Period by	Per	iod S	coring
17		1st	2nd	TOT
24				51
8	UVM	17	34	51
7	Hakiaa	26	27	73
24	nokies	36	3/	13
	17 24 8 7	17 24 8 7 Hokies	17	17

#### **GAME 12: AMERICAN**



Official Basketball Box Score - Final American at Virginia Tech 2/21/23 Cassell Coliseum, Blackst 2023-24 Men's Basketball

lmeri	ican - 55	Re	cord: 5-	7																
			FG	3P	FT	Re	bou	nds	Fo	uls	Ŧ	AS	τ0	ОТ.	Blo	cks		Shootii	ng By Pe	riod
NO.	Name	Min	M-A	M-A	M-A	OR	DR	TOT	PF	FD	IP	AS	10	31	BS	BA	+/-	1st FG%	12-24	50.0%
33	Matt Mayock	22:11	3-3	3-3	0-0	0	4	4	1	1	9	1	0	1	0	0	-8	3PT%	5-7	71.4%
22	Jermaine Ballisager Webbl	25:35	7-12	0-0	1-2	2	4	6	4	3	15	1	1	1	0	2	-5	FT%	0-2	0%
1	Elijah Stephens (	27:08	3-13	1-4	1-1	0	0	0	2	2	8	3	1	0	0	0	-22	2 <sup>nd</sup> FG%	9-30	30.0%
4	Lincoln Ball (	25:29	0-8	0-0	0-0	2	4	6	1	0	0	1	0	0	0	0	-20	3PT%	3-8	37.5%
8	Lorenzo Donadio (	27:26	3-7	1-3	1-4	1	0	1	0	5	8	1	2	2	0	0	-17	FT%	5-9	55.6%
3	Colin Smalls	20:50	2-2	1-1	1-2	0	0	0	1	1	6	3	0	1	0	0	-9	GM FG%	21-54	38.9%
21	Noah Jones	13:08	0-2	0-0	0-0	2	0	2	4	1	0	1	0	0	0	1	-17	3PT%	8-15	53.3%
12	Geoff Sprouse	25:03	2-5	2-4	1-2	0	1	1	0	1	7	2	2	0	0	1	-12	FT%	5-11	45.5%
23	Greg Jones	11:53	1-1	0-0	0-0	0	0	0	0	0	2	0	1	1	0	0	0	Dead	Ball Rebo	unds: 6,
14	Gibraltar Coleman	01:17	0-1	0-0	0-0	0	0	0	0	0	0	0	0	0	0	1	0			
Tear	n					1	2	3			0		2							
Tota	ls		21-54	8-15	5-11	8	15	23	13	14	55	13	9	6	0	5	-22			

irgir	ia Tech - 77		Red	ord: 9-3	1													
				FG	3P	FT	Re	bou	nds	Fo	uls	TP	AS	то	ст	Blo	cks	+/
NO.	Name		Min	M-A	M-A	M-A	OR	DR	TOT	PF	FD	11-	АЗ	10	31	BS	BA	+/
23	Tyler Nickel	Ŧ	29:03	2-7	1-4	0-0	0	0	0	2	0	5	0	1	0	0	0	20
15	Lynn Kidd	С	23:58	14-15	0-0	3-3	2	9	11	1	2	31	1	0	0	2	0	16
0	Hunter Cattoor	G	27:26	3-6	2-5	1-2	0	2	2	3	2	9	2	1	2	1	0	14
4	Mekhi Long	G	19:23	1-1	0-0	0-0	0	4	4	1	0	2	2	1	0	0	0	15
10	Brandon Rechsteiner	G	30:22	1-4	0-2	0-1	0	0	0	2	2	2	11	2	0	0	0	2
34	Mylyjael Poteat		09:09	1-1	0-0	3-5	0	2	2	2	4	5	2	0	0	0	0	4
11	John Camden		05:34	0-1	0-1	0-0	0	0	0	0	0	0	0	1	0	0	0	1
13	Jaydon Young		05:08	0-1	0-1	0-0	0	0	0	0	0	0	1	0	0	0	0	2
31	Robbie Beran		20:37	3-3	1-1	0-0	1	3	4	2	0	7	2	0	2	1	0	7
2	MJ Collins		22:02	5-8	1-3	1-1	1	2	3	0	1	12	2	1	0	0	0	8
5	Patrick Wessler		06:53	2-3	0-0	0-0	1	1	2	1	2	4	0	0	0	1	0	2
33	Michael Ward		00:13	0-0	0-0	0-0	0	0	0	0	0	0	0	0	0	0	0	0
55	Conner Venable		00:13	0-0	0-0	0-0	0	0	0	0	0	0	0	0	0	0	0	0
Tean	n						0	2	2			0		0				
Tota	ls			32-50	5-17	8-12	5	25	30	14	13	77	23	7	4	5	0	2

	Shooti	ng By Pe	eriod
+/-	1st FG%	16-26	61.5%
20	3PT%	3-10	30.0%
16	FT%	2-2	100%
14	2 <sup>nd</sup> FG%	16-24	66.7%
15	3PT%	2-7	28.6%
21	FT%	6-10	60%
4	GM FG%	32-50	64.0%
1	3PT%	5-17	29.4%
2	FT%	8-12	66.7%
	Dead	Ball Rebo	unds: 2, 0
8			
2			
0			

 
 Points from
 Eagles Hokies
 Period by Period Scoring

 Turnovers
 2
 15
 1st 2nd TOT
 Eagles Hokies 2 (1<sup>st</sup> 19:17) 25 (2<sup>nd</sup> 2:38) Turnovers 2 15
Paint 24 48
Second Chance 9 6 
 Best Scoring Run
 7(1st 12:25)
 9(1st 13:54)

 Lead Changes
 1
 29 26 55 
 Fast Breaks
 0
 4

 Bench
 15
 28

Biggest lead

#### **GAME 13: WAKE FOREST**



Official Basketball Box Score - Final
Virginia Tech at Wake Forest
12/30/23 LJVM Coliseum, Winston-Salem

Shooting By Period
1st FG% 17-33 51.5%,
3PT% 2-4 50.0%,
FT% 8-9 88.9%,
apt GG 13-35 37.1%,
3PT% 5-15 33.3%,
FT% 11-12 91.7%,
GM FG% 30-68 44.1%,
3PT% 719 36.8%,
FT% 19-21 90.5%,

Virgi	nia Tech - 63		Re	cord: 9-	4 (1-1)																
				FG	3P	FT	Re	bοι	ınds	Fo	uls	тп	۸.	то	ет	Blo	cks	+/-	Shooti	ng By Pe	eriod
NO.	Name		Min	M-A	M-A	M-A	OR	DR	тот	PF	FD	IP	AS	10	31	BS	ВА	+/-	1 <sup>st</sup> FG%	9-24	37.5%
15	Lynn Kidd	С	29:20	7-15	0-0	0-0	1	4	5	3	4	14	3	3	0	0	0	-11	3PT%	0-5	0.0%
0	Hunter Cattoor	G	32:36	5-7	1-3	3-3	0	6	6	3	2	14	2	1	0	0	0	-19	FT%	6-7	85.7%
2	MJ Collins	G	19:33	0-3	0-0	0-0	0	2	2	0	0	0	0	1	0	0	0	-13	2 <sup>nd</sup> FG%	15-28	53.6%
3	Sean Pedulla	G	19:26	2-8	1-4	0-0	0	2	2	2	1	5	2	6	0	0	2	-13	3PT%	5-11	45.5%
4	Mekhi Long	G	18:58	2-3	0-1	1-4	2	3	5	2	2	5	0	2	0	1	0	-23	FT%	4-7	57.1%
10	Brandon Rechsteiner		20:34	2-3	0-1	0-0	0	4	4	1	0	4	1	3	0	0	0	-10	GM FG%	24-52	46.2%
31	Robbie Beran		16:42	3-6	2-4	0-0	0	2	2	4	1	8	2	2	0	2	0	0	3PT%	5-16	31.3%
34	Mylyjael Poteat		06:43	1-2	0-0	0-0	0	1	-1	1	0	2	0	0	0	0	-1	-11	FT%	10-14	71.4%
23	Tyler Nickel		28:31	2-4	1-2	6-7	0	2	2	1	5	11	1	0	1	0	0	-14	Dead	Ball Rebo	ounds: 2, 0
5	Patrick Wessler		03:57	0-1	0-1	0-0	0	0	0	1	0	0	0	0	0	1	0	-1			
13	Jaydon Young		03:40	0-0	0-0	0-0	0	1	1	0	0	0	1	0	0	0	0	0			
Tear	n						1	1	2			0		1							
Tota	ils			24-52	5-16	10-14	4	28	32	18	15	63	12	19	1	4	3	-23			
				•	•	•							-			F	I N I	ONE			

Technic	al Fouls	::NONE

Vake	Forest - 86		Re	cord: 9-	3 (1-0)													
				FG	3P	FT	Re	bou	nds	Fo	uls	ΤP	40	то	ет	Blo	cks	+/
NO.	Name		Min	M-A	M-A	M-A	OR	DR	TOT	PF	FD	11-	AS	10	31	BS	BA	+/
11	Andrew Carr	F	28:48	4-9	0-3	7-7	2	6	8	0	5	15	0	2	2	1	0	2
4	Efton Reid	С	19:49	5-9	1-1	2-2	2	6	8	4	1	13	2	1	2	0	1	10
0	Kevin Miller	G	31:16	4-14	0-1	6-6	0	2	2	2	5	14	2	3	1	0	1	18
2	Cameron Hildreth	G	30:06	5-12	2-2	2-2	0	2	2	4	2	14	1	0	1	0	0	18
23	Hunter Sallis	G	33:57	8-14	2-6	2-4	4	5	9	1	4	20	1	0	1	2	1	20
25	Zach Keller		20:11	1-3	0-1	0-0	0	1	1	1	1	2	2	0	2	0	1	13
20	Parker Friedrichsen		20:29	1-3	1-3	0-0	0	0	0	2	0	3	0	0	0	0	0	11
1	Marqus Marion		11:12	1-2	0-0	0-0	3	1	4	1	0	2	0	0	0	0	0	2
10	Abramo Canka		01:28	0-0	0-0	0-0	0	1	1	0	0	0	1	0	0	0	0	2
45	Vincent Ricchiuti		01:22	1-2	1-2	0-0	0	0	0	0	0	3	0	0	0	0	0	0
52	Will Underwood		01:22	0-0	0-0	0-0	0	0	0	0	0	0	0	0	0	0	0	0
Tean	n						0	2	2			0		1				
Tota	ls			30-68	7-19	19-21	11	26	37	15	18	86	9	7	9	3	4	23
													Τ.				A I/	~A

_	 		0.15

	VTECH	WAKE
Biggest lead	0 (1st 20:00)	28 (2 <sup>nd</sup> 15:01)
Best Scoring Run	5(2 <sup>nd</sup> 5:53)	11(2 <sup>nd</sup> 19:46)
Lead Changes		0
Times Tied		0
Time with Lead	00:00	38:21

oints from	VTECH	WAKE	I
urnovers	7	23	r
aint	30	36	r
econd Chance	0	18	
ast Breaks	5	0	
oneh	25	10	

Period by	Per	iod S	coring
	1st	2nd	TOT
VTECH	24	39	63
WAKE	44	42	86

#### **GAME 14: FLORIDA STATE**



Official Basketball Box Score - Final Virginia Tech at Florida State 01/06/24 Donald L. Tucker Center, Tallahasse 2023-24 Merr's Basketball

Officials: Jamie Luckie, AJ Desai, Michael Roberts

/irgi	nia Tech - 74		Re	cord: 9	-5 (1-2)																
				FG	3P	FT	Re	bou	nds	Fo	uls	Ŧ	2	то	ОТ.	Blo	cks	+/-	Shooti	ng By Pe	riod
NO.	Name		Min	M-A	M-A	M-A	OR	DR	тот	PF	FD	IP	AS	10	31	BS	BA	+/-	1 <sup>st</sup> FG%	12-28	42.9%
23	Tyler Nickel	F	20:14	2-4	1-2	4-5	1	0	1	1	3	9	1	2	0	0	0	6	3PT%	5-14	35.7%
15	Lynn Kidd	С	25:17	1-5	0-0	0-0	3	5	8	4	1	2	3	3	0	1	1	-6	FT%	1-3	33.3%
0	Hunter Cattoor	G	37:42	6-8	5-6	2-2	1	4	5	1	3	19	1	2	1	0	0	-1	2 <sup>nd</sup> FG%	13-23	56.5%
3	Sean Pedulla	G	33:42	9-17	3-6	5-8	0	2	2	4	7	26	2	4	0	0	0	6	3PT%	6-9	66.7%
4	Mekhi Long	G	18:58	1-3	0-1	2-4	0	4	4	3	2	4	1	1	0	2	0	9	FT%	12-17	70.6%
31	Robbie Beran		25:14	1-3	0-2	0-0	0	3	3	4	2	2	0	2	0	1	0	-11	GM FG%	25-51	49.0%
2	MJ Collins		22:04	4-8	2-5	0-1	1	3	4	1	1	10	1	1	0	0	0	-11	3PT%	11-23	47.8%
10	Brandon Rechsteiner		06:18	0-1	0-1	0-0	0	0	0	1	0	0	0	1	1	0	0	-9	FT%	13-20	65.0%
34	Mylyjael Poteat		10:31	1-2	0-0	0-0	1	5	6	5	0	2	0	0	0	0	0	2	Dead	Ball Rebo	unds: 4, 0
Tear	n				•		0	2	2			0		0							
Tota	ls			25-51	11-23	13-20	7	28	35	24	19	74	9	16	2	4	1	-3			
													Te	echn	ical	Fou	ls::N	ONE			

.0110	la State - 77	_	ne	cord: 8-				_		_	_			_	_	_	_	_
				FG	3P	FT	Re	bou	ınds	Fo	uls	тр	AS	т∩	ςт	Blo	cks	+/
NO.	Name		Min	M-A	M-A	M-A	OR	DR	TOT	PF	FD		73		٠.	BS	BA	Τ,
2	Jamir Watkins	F	27:43	3-14	0-4	4-5	2	6	8	1	3	10	4	1	0	0	3	4
5	De'Ante Green	F	10:11	1-2	0-0	3-3	0	0	0	0	2	5	0	0	0	0	0	-5
11	Baba Miller	F	26:21	3-5	1-2	1-3	3	7	10	5	5	8	5	1	3	0	0	5
1	Jalen Warley	G	16:41	2-5	0-0	1-3	3	0	3	4	2	5	1	1	0	0	0	-4
22	Darin Green Jr.	G	31:28	4-7	2-4	0-0	0	1	1	2	0	10	2	1	3	0	0	6
3	Cameron Corhen		16:43	4-4	0-0	1-1	1	2	3	1	2	9	0	0	0	1	0	6
10	Taylor Bol Bowen		13:31	2-4	0-1	2-4	0	0	0	2	2	6	0	1	0	0	0	-1
23	Primo Spears		24:43	4-9	0-1	3-5	0	1	-1	2	5	11	2	3	1	0	0	0
0	Chandler Jackson		09:11	0-2	0-1	0-0	1	0	1	1	0	0	1	1	1	0	0	-4
20	Josh Nickelberry		09:31	0-2	0-2	2-2	0	0	0	0	1	2	0	0	0	0	0	-1
33	Jaylan Gainey		11:45	5-7	0-0	1-3	1	2	3	1	2	11	0	1	0	0	1	7
12	Tom House		02:12	0-0	0-0	0-0	0	0	0	0	0	0	0	0	0	0	0	2
Tear	n						0	2	2			0		0				
Tota	ls			28-61	3-15	18-29	11	21	32	19	24	77	15	10	8	1	4	3

Shooti	ng By Pe	eriod
1 <sup>st</sup> FG%	10-26	38.5%
3PT%	1-8	12.5%
FT%	6-7	85.7%
2 <sup>nd</sup> FG%	18-35	51.4%
3PT%	2-7	28.6%
FT%	12-22	54.5%
GM FG%	28-61	45.9%
3PT%	3-15	20.0%
FT%	18-29	62.1%
Dead	Ball Rebo	unds: 5, 1

Technical	Fouls::N	ONE

	VT	FSU							
n:			Points from	VT	FSU	Period	by P	eriod S	Scoring
Biggest lead	9 (2 <sup>rid</sup> 15:53)	10 (2 <sup>nd</sup> 2:19)	Turnovers	8	17		1st	2nd	TOT
Best Scoring Run	10(1st 5:55)	14(2 <sup>nd</sup> 8:33)	Paint	22	42				
Lead Changes		4	Second Chance	11	9	VT	30	44	74
Times Tied		6	Fast Breaks	2	4	FSU	27	50	77
Time with Lead	18:44	17:49	Bench	14	39	FSU	2/	50	//

#### **GAME 15: CLEMSON**



Official Basketball Box Score - Final Clemson at Virginia Tech 10/24 Cassell Coliseum, Blacksb 2023-24 Men's Basketball

Shooting By Pe st FG% 20-31 3PT% 9-14 FT% 4-5 nd FG% 11-26 3PT% 4-10 FT% 8-9 MFG% 31-57 3PT% 13-24 FT% 12-14

64.5% 64.3% 80% 42.3% 40.0% 88.9% 54.4% 54.2% 85.7%

			FG	3P	FT	Re	bou	nds	Fo	uls		AS			Blo	cks	+/-	Shooti	ng By Pe	eriod
NO.	Name	Min	M-A	M-A	M-A	OR	DR	TOT	PF	FD	IP	AS	10	31	BS	BA	+/-	1st FG%	16-29	55.2%
4	Ian Schieffelin F	24:12	7-10	1-1	0-1	5	3	8	3	2	15	2	0	0	0	1	-11	3PT%	7-13	53.8%
21	Chauncey Wiggins F	22:02	5-7	2-4	0-0	1	2	3	0	0	12	0	0	0	1	0	-9	FT%	5-5	100%
24	PJ Hall F	30:00	4-13	3-8	0-0	1	3	4	3	3	11	0	1	0	1	1	-11	2 <sup>nd</sup> FG%	12-34	35.3%
1	Chase Hunter G	36:54	3-13	1-5	2-2	3	1	4	2	1	9	2	1	0	0	1	-10	3PT%	2-13	15.4%
11	Joseph Girard III	33:29	3-10	1-5	5-5	0	2	2	1	3	12	4	6	2	0	0	-14	FT%	2-3	66.7%
2	Dillon Hunter	20:40	2-4	1-3	0-0	0	0	0	0	0	5	2	0	1	0	1	-10	GM FG%	28-63	44.4%
10	RJ Godfrey	13:45	3-3	0-0	0-0	0	1	1	2	1	6	1	2	1	0	0	-5	3PT%	9-26	34.6%
33	Bas Leyte	03:45	0-0	0-0	0-0	0	0	0	3	0	0	0	0	0	1	0	-1	FT%	7-8	87.5%
0	Josh Beadle	15:13	1-3	0-0	0-0	0	3	3	0	0	2	2	1	0	0	1	-4	Dead	Ball Rebo	ounds: 0,
Tear	n			•	•	0	3	3			0		0							
Tota	ls		28-63	9-26	7-8	10	18	28	14	10	72	13	11	4	3	5	-15			
									_			Т	echr	nical	For	ls::N	ONE			

Virgin	nia Tech - 87		Re	cord: 10	1-5 (2-2)													
				FG	3P	FT	Re	bou	ınds	Fo	uls	TD	AS	то	ςт	Blo	cks	+/-
NO.	Name		Min	M-A	M-A	M-A	OR	DR	TOT	PF	FD		~5		٥.	BS	BA	<b>T</b> /-
31	Robbie Beran	F	18:06	3-4	2-3	0-0	2	6	8	2	1	8	0	2	0	0	0	14
15	Lynn Kidd	C	23:23	3-6	0-0	0-0	0	2	2	2	0	6	1	0	1	2	0	1
0	Hunter Cattoor	G	13:52	0-0	0-0	0-0	0	0	0	1	0	0	1	1	1	0	0	8
2	MJ Collins	G	32:39	1-5	0-2	0-0	1	1	2	1	1	2	7	2	0	0	1	12
3	Sean Pedulla	G	34:33	9-16	6-10	8-8	0	4	4	0	6	32	7	2	4	0	1	12
4	Mekhi Long		20:29	4-9	0-1	0-0	3	4	7	1	0	8	0	2	0	2	1	5
34	Mylyjael Poteat		18:02	2-4	0-0	1-2	1	2	3	2	3	5	0	1	0	0	0	10
23	Tyler Nickel		27:59	8-11	5-7	3-4	0	4	4	1	3	24	1	1	1	1	0	12
10	Brandon Rechsteiner		05:27	1-2	0-1	0-0	0	1	1	0	0	2	0	0	0	0	0	3
13	Jaydon Young		05:30	0-0	0-0	0-0	0	1	1	0	0	0	0	0	0	0	0	-2
Tear	n						2	1	3			0		0				
Tota	ls			31-57	13-24	12-14	9	26	35	10	14	87	17	11	7	5	3	15

Record: 11-4 (1-3)

						le	ennic	ai Fo	uis::N
	Tigers	Hokies	Points from	Tigore	Hokies		_		
Biggest lead	4 (1st 19:00)	15 (2 <sup>nd</sup> 0:42)	Turnovers	13	19	Period by			TOT
Best Scoring Run	7(2 <sup>nd</sup> 17:39)	8(1 <sup>st</sup> 14:48)	Paint	28	34	+	ist		
Lead Changes	,,	1	Second Chance	12	8	Tigers	44	28	72
Times Tied		1	Fast Breaks	2	6	Hokies	53	34	87
Time with Lead	02:06	36:57	Bench	13	39	nokies	53	34	67

#### **GAME 16: MIAMI**



Official Basketball Box Score - Final **Miami at Virginia Tech** 01/13/24 Cassell Colseum, Blacksburg, Vi 2023-24 Men's Basketball

Miam	i - 75		Re	cord: 12	-4 (3-2	)															
				FG	3P	FT	Re	bou	ınds	Fo	uls	τn	•	то	от.	Blo	cks		Shooti	ng By Pe	eriod
NO.	Name		Min	M-A	M-A	M-A	OR	DR	TOT	PF	FD	IP	AS	10	51	BS	BA	+/-	1 <sup>st</sup> FG%	12-34	35.3%
15	Norchad Omier	Т	31:31	7-12	0-1	0-2	1	4	5	3	3	14	0	4	2	0	0	4	3PT%	3-15	20.0%
0	Matthew Cleveland	G	39:01	7-11	1-3	6-7	1	3	4	0	5	21	1	2	2	0	1	4	FT%	2-2	100%
4	Bensley Joseph	G	22:16	0-5	0-3	4-4	0	3	3	1	3	4	1	2	1	0	0	-9	2 <sup>nd</sup> FG%	15-23	65.2%
5	Wooga Poplar	G	36:02	4-12	3-8	0-0	0	1	1	2	2	11	4	0	1	0	-1	4	3PT%	6-10	60.0%
24	Nijel Pack	G	34:46	7-12	3-5	2-3	2	6	8	1	3	19	5	0	1	1	1	5	FT%	10-14	71.4%
23	AJ Casey		09:28	0-1	0-1	0-0	0	0	0	1	0	0	0	0	0	0	0	0	GM FG%	27-57	47.4%
7	Kyshawn George		26:52	2-4	2-4	0-0	0	2	2	4	2	6	2	3	2	1	0	12	3PT%	9-25	36.0%
3	Christian Watson		00:02	0-0	0-0	0-0	0	0	0	0	0	0	0	0	0	0	0	0	FT%	12-16	75.0%
13	Jakai Robinson		00:02	0-0	0-0	0-0	0	0	0	0	0	0	0	0	0	0	0	0	Dead	Ball Rebo	unds: 3, 1
Tear	n				•		0	1	1			0		0							
Tota	nls			27-57	9-25	12-16	4	20	24	12	18	75	13	11	9	2	3	4			
_										•			T	chn	leai	Foul	e··Ni	ONE			

													- 11	ecnn	icai	rou	Silv	OINE				
Virgi	nia Tech - 71		Red	cord: 10	-6 (2-3)																	
				FG	3P	FT	Re	bou	nds	Fo	uls	Ŧ	AS	τ0	СТ	Blo	cks	+/-		Shootii	ng By Pe	eriod
NO.	Name		Min	M-A	M-A	M-A	OR	DR	TOT	PF	FD	IP	AS	10	31	BS	BA	+/-	1 <sup>st</sup>	FG%	12-30	40.0%
23	Tyler Nickel	F	37:17	2-10	2-8	0-0	0	1	1	2	1	6	4	2	1	0	0	-2		3PT%	6-20	30.0%
31	Robbie Beran	F	24:58	3-7	2-5	0-0	2	3	5	5	1	8	0	1	1	0	1	2		FT%	0-0	0%
15	Lynn Kidd	С	24:30	8-8	0-0	0-0	1	3	4	4	1	16	2	0	1	0	0	-5	2 <sup>nd</sup>	FG%	16-28	57.1%
2	MJ Collins	G	34:17	1-6	1-5	3-4	1	6	7	1	2	6	1	1	0	0	0	1		3PT%	4-13	30.8%
3	Sean Pedulla	G	38:30	13-23	5-13	2-2	3	7	10	3	6	33	4	6	1	0	1	-1		FT%	5-6	83.3%
34	Mylyjael Poteat		15:03	1-2	0-0	0-0	1	2	3	1	0	2	0	0	0	2	0	-1	GM	FG%	28-58	48.3%
4	Mekhi Long		15:03	0-0	0-0	0-0	0	3	3	1	1	0	1	1	0	1	0	-6		3PT%	10-33	30.3%
10	Brandon Rechsteiner		03:56	0-0	0-0	0-0	0	0	0	1	0	0	0	2	0	0	0	-1		FT%	5-6	83.3%
13	Jaydon Young		06:27	0-2	0-2	0-0	0	0	0	0	0	0	0	1	0	0	0	-7	_	Dead	Ball Rebo	ounds: 2, 1
Tear	n			-		•	0	1	-1			0		1								
Tota	le			28-58	10-33	5-6	8	26	34	18	12	71	12	15	4	3	2	-4				

						rec	nnıc	ai Fol	IIS::NO
	Canes	Hokies	Points from	Canaa	Hokies		_		
Biggest lead	7 (2 <sup>nd</sup> 16:26)	9 (1 <sup>st</sup> 11:00)		15	12	Period by		2nd	TOT
Best Scoring Run	10(2 <sup>nd</sup> 19:37)	8(1 <sup>st</sup> 15:59)		36	32	_			
Lead Changes	10	)	Second Chance	10	11	Canes	29	46	75
Times Tied	8		Fast Breaks	9	8	Hokies	30	41	71
Time with Lead	15:37	19:45	Bench	6	2	nokies	30	*1	/1

#### **GAME 17: VIRGINIA**



Virginia Tech at Virginia
7/24 John Paul Jones Arena Charlotter

Shooting By Period FG% 10-30 33.3 33.39

# FG% 10-30 33.3% 3PT% 4-10 40.0% FT% 1-2 50% 3PT% 0-4 0.0% FT% 10-14 71.4% 3M FG% 25-54 46.3% 3PT% 4-14 28.6% FT% 11-16 68.8%

27.3% 33.3% 100% 46.9% 38.9% 100% 21-54 11-30 38.9% 36.7%

	Virgini	a vs Vi	rgna	Lech	Men's	Bask	etbal	Comr	nonwe	ath Ci								
											Off	icials:	Bill Co	vingto	n, Jr., I	Brian O'Co	onnell, Ton	y Hender
10	7 (2-4)																	
	3P	FT	Re	bou	nds	Fo	uls	TP	• 6	то	СТ	Blo	cks	+/-		Shooti	ng By P	eriod
	M-A	M-A	OR	DR	TOT	PF	FD	IP	AS	10	31	BS	BA	+/-	1 <sup>st</sup>	FG%	6-22	27.39
	2-4	0-0	0	6	6	4	1	10	0	2	0	1	0	-3		3PT%	4-12	33.39
	0-0	0-0	0	2	2	0	0	2	2	1	0	0	0	-8		FT%	2-2	1009
)	2-5	0-0	0	4	4	4	3	12	3	1	2	0	0	-6	2 <sup>ne</sup>	FG%	15-32	46.99
	1-3	0-0	0	1	1	2	0	3	2	0	1	0	0	-3		3PT%	7-18	38.99
ò	4-9	2-2	1	5	6	2	2	18	5	7	0	0	2	-4		FT%	2-2	1009
	0-1	0-0	0	2	2	0	0	2	0	0	0	0	0	-3	GN	IFG%	21-54	38.99
	2-7	2-2	0	4	4	0	2	8	1	3	0	0	0	-6		3PT%	11-30	36.79
	0.0	0.0	3	2	5	2	3	2	1	1	Λ	0	0	-3		ETW.	4.4	100.00

				FG	3P	FT	Re	bou	nds	Fo	uls	TP	40	то	ст	Blo	cks	+/-	
NO.	Name		Min	M-A	M-A	M-A	OR	DR	TOT	PF	FD	11	АЗ	10	31	BS	BA	+/-	1
31	Robbie Beran	F	18:39	4-7	2-4	0-0	0	6	6	4	1	10	0	2	0	1	0	-3	
15	Lynn Kidd	С	16:13	1-3	0-0	0-0	0	2	2	0	0	2	2	1	0	0	0	-8	ı
0	Hunter Cattoor	G	38:23	5-10	2-5	0-0	0	4	4	4	3	12	3	1	2	0	0	-6	2
2	MJ Collins	G	33:59	1-3	1-3	0-0	0	1	1	2	0	3	2	0	1	0	0	-3	ı
3	Sean Pedulla	G	32:47	6-16	4-9	2-2	1	5	6	2	2	18	5	7	0	0	2	-4	ı
4	Mekhi Long		08:39	1-3	0-1	0-0	0	2	2	0	0	2	0	0	0	0	0	-3	d
23	Tyler Nickel		23:57	2-8	2-7	2-2	0	4	4	0	2	8	1	3	0	0	0	-6	ı
34	Mylyjael Poteat		20:10	1-3	0-0	0-0	3	2	5	2	3	2	1	1	0	0	0	-3	П
10	Brandon Rechsteiner		07:13	0-1	0-1	0-0	0	2	2	0	0	0	0	0	0	0	0	-4	-
Tean	n			-			0	0	0			0		0					
Tota	ls			21-54	11-30	4-4	4	28	32	14	11	57	14	15	3	1	2	-8	
													Te	echn	ical	Foul	s::N	ONE	
/irgin	ia - 65		Re	ord: 12	-5 (3-3)														

FG

Virgi	nia - 65		Re	cord: 12	-5 (3-3	)												
				FG	3P	FT	Re	bou	ınds	Fo	uls	ΤP	AS	τ0	СТ	Blo	cks	. 1
NO.	Name		Min	M-A	M-A	M-A	OR	DR	TOT	PF	FD	IP	AS	10	31	BS	BA	+/-
22	Jordan Minor	F	26:29	5-8	0-0	6-8	2	3	5	3	4	16	2	1	2	0	1	4
2	Reece Beekman	G	37:48	6-13	2-3	2-3	0	4	4	0	3	16	4	4	4	0	0	3
4	Andrew Rohde	G	24:59	0-4	0-3	0-0	0	2	2	1	1	0	3	0	1	0	0	6
11	Isaac McKneely	G	34:21	3-8	0-2	2-2	0	2	2	1	1	8	3	1	1	0	0	7
13	Ryan Dunn	G	25:46	3-4	0-0	0-0	1	6	7	2	2	6	0	1	1	1	0	3
1	Dante Harris		16:57	2-5	0-2	1-3	0	2	2	3	2	5	5	0	1	1	0	5
0	Blake Buchanan		11:22	4-5	0-0	0-0	1	2	3	0	1	8	1	0	0	0	0	7
34	Jacob Groves		14:49	2-5	2-4	0-0	1	2	3	1	0	6	0	0	0	0	0	2
35	Leon Bond III		04:54	0-1	0-0	0-0	0	1	1	0	0	0	0	0	0	0	0	6
10	Taine Murray		02:34	0-1	0-0	0-0	0	0	0	0	0	0	0	0	0	0	0	-3
Tear	n					0	4	4			0		0					
Tota	ls		25-54	4-14	11-16	5	28	33	11	14	65	18	7	10	2	1	8	
										•			Te	chn	ical	Foul	s::N	ONE

					Tecl	nnical	Fouls::	۷C
Points from	VAT	UVA	ĺ	Period	by P	eriod S	coring	ĺ
urnovers	6	6			1st	2nd	TOT	
Paint	20	36			40			
Second Chance	6	8		VAT	18	39	57	
ast Breaks	17	4		UVA	25	40	65	
Ponoh	12	10		UVA	25	40	65	

#### **GAME 18: NC STATE**



Official Basketball Box Score - Final
Virginia Tech at NC State 11/20/24 PNC Arena, I 2023-24 Men's Bask

Officials: Roger Ayers, Tommy Morrissey, Sean Hull

Shooting By Per 1st FG% 15-31 3PT% 2-7 FT% 0-0 2nd FG% 11-29 3PT% 4-11 FT% 20-24 GM FG% 26-60 3PT% 6-18 FT% 20-24

28.6% 0% 37.9% 36.4% 83.3% 43.3% 33.3% 83.3%

				FG	3P	FT	Re	bou	nds	Fo	uls					Blo	cks		Shooti	ng By Pe	riod
NO.	Name		Min	M-A	M-A	M-A					FD	TP	AS	то	ST	BS	BA	+/-	1st FG%	11-25	44.0%
31	Robbie Beran	F	24:44	3-4	1-1	4-4	0	3	3	3	2	11	0	1	2	1	0	7	3PT%	3-7	42.9%
15	Lynn Kidd	С	23:57	6-8	0-0	2-2	0	6	6	1	2	14	3	1	2	0	1	-2	FT%	8-9	88.9%
0	Hunter Cattoor	G	33:22	4-8	3-6	8-10	0	4	4	1	6	19	2	1	1	0	1	5	2 <sup>nd</sup> FG%	15-24	62.5%
2	MJ Collins	G	29:24	3-9	1-3	0-0	1	2	3	1	1	7	1	3	1	0	0	8	3PT%	6-12	50.0%
3	Sean Pedulla	G	36:11	5-10	1-3	2-3	0	2	2	3	5	13	9	7	0	0	1	8	FT%	15-19	78.9%
4	Mekhi Long		13:42	0-2	0-1	0-0	0	3	3	3	0	0	1	0	0	0	1	-2	GM FG%	26-49	53.1%
34	Mylyjael Poteat		15:04	1-2	0-0	6-8	1	1	2	2	4	8	0	0	1	0	0	8	3PT%	9-19	47.4%
10	Brandon Rechsteiner		02:24	0-0	0-0	0-0	0	1	1	0	0	0	0	4	0	0	0	-1	FT%	23-28	82.1%
23	Tyler Nickel		21:12	4-6	3-5	1-1	0	0	0	2	2	12	0	0	0	0	0	-1	Dead	Ball Rebo	unds: 4,
Tear	n		-	-		-	3	1	4			0		3							
Tota	ls			26-49	9-19	23-28	5	23	28	16	22	84	16	20	7	1	4	6			

			_			_											_	$\overline{}$
				FG	3P	FT	Re	bou	ınds	Fo	uls	тр	۸C	то	ςт	Blo	cks	+/-
NO.	Name		Min	M-A	M-A	M-A	OR	DR	TOT	PF	FD		73	.0	٥.	BS	BA	T/-
30	D.J. Burns Jr.	Ŧ	17:24	3-8	0-0	2-2	1	3	4	4	1	8	3	3	2	1	0	-8
0	DJ Horne	G	34:16	6-13	3-6	1-2	0	0	0	1	1	16	3	4	3	0	1	0
1	Jayden Taylor	G	29:49	4-12	0-4	7-8	0	5	5	5	4	15	1	2	3	0	0	-10
11	Dennis Parker, Jr.	G	17:21	1-3	0-1	1-2	2	0	2	1	1	3	1	0	0	0	0	-5
14	Casey Morsell	G	38:15	4-7	2-3	9-10	3	0	3	3	6	19	2	2	3	1	0	-3
23	Mohamed Diarra		21:19	3-6	0-1	0-0	3	5	8	5	3	6	0	2	1	0	0	1
34	Ben Middlebrooks		10:39	1-5	0-0	0-0	2	1	3	3	0	2	0	3	1	2	0	-4
12	Michael O'Connell		25:35	3-5	0-2	0-0	2	1	3	0	0	6	5	1	1	0	0	1
2	Kam Woods		03:33	0-0	0-0	0-0	0	0	0	0	0	0	0	0	0	0	0	-3
10	Breon Pass		01:50	1-1	1-1	0-0	0	0	0	0	0	3	0	0	0	0	0	1
Tear	n				•	0	4	4			0		1					
Tota	ls		26-60	6-18	20-24	13	19	32	22	16	78	15	18	14	4	1	-6	

6-18	20-24	13	19	32	22	16	78	15	18	14	4	1	-6
								Т	echn	ical	Foul	s::N	IONE
Points	from		VT	S	Т	Pe	rio	d by I	Perio	d S	corin	q	
Turno	vers		22	2	5		П	1st	2nd	t	TOT	٦	
Paint			32	3	2	v	_	33	51		84	1	
Secon	d Char	nce	5	1	8	v	'	33	51		84		
Fast E	reaks		18	2	0	S		32	46	Т	78	7	
Rench	_		20	1	7	9	١	32	46		78		

#### **GAME 19: BOSTON COLLEGE**

VAT UVA

4 (1st 18:34) 13 (2nd 16:25)

Best Scoring Run 8(2<sup>nd</sup> 13:34) 9(2<sup>nd</sup> 16:25)



Biggest lead

Lead Changes Times Tied

Official Basketball Box Score - Final
Boston College at Virginia Tech

Shooting By Pe st FG% 17-28 3PT% 6-12 FT% 4-4 and FG% 9-25 3PT% 2-10 FT% 12-12 iM FG% 26-53 3PT% 8-22 FT% 16-16

60.7% 50.0% 100% 36.0% 20.0% 100% 49.1% 36.4% 100.0%

	ii oonege 71			ora. II																	
				FG	3P	FT	Re	bou	nds	Fo	uls	TP	AS	то.	от	Blo	cks	+/-	Shoot	ing By Pe	riod
NO.	Name	- 10	Min	M-A	M-A	M-A	OR	DR	TOT	PF	FD	11-	AS	10	31	BS	BA	+/-	1st FG%	14-31	45.2%
10	Prince Aligbe	F 2	22:40	4-4	1-1	0-0	0	2	2	0	0	9	2	0	0	0	0	-7	3PT%	3-9	33.3%
12	Quinten Post	F 2	27:19	7-10	1-2	0-1	1	6	7	3	2	15	0	4	3	2	1	3	FT%	2-3	66.7%
21	Devin McGlockton	F 3	34:56	9-13	1-1	0-1	5	5	10	3	3	19	0	2	1	0	0	0	2 <sup>nd</sup> FG%	16-29	55.2%
00	Chas Kelley III	G 2	22:19	0-1	0-1	2-2	0	1	1	0	1	2	2	3	0	0	0	-4	3PT%	3-9	33.3%
3	Jaeden Zackery	G 3	36:01	3-8	0-1	0-0	2	2	4	3	3	6	7	3	1	0	1	-1	FT%	3-6	50%
15	Claudell Harris Jr.	2	25:29	5-16	3-9	1-2	0	4	4	1	2	14	2	2	1	0	2	-5	GM FG%	30-60	50.0%
45	Mason Madsen	1	3:05	0-2	0-1	0-0	0	1	1	0	0	0	0	0	0	0	0	-6	3PT%	6-18	33.3%
2	Armani Mighty	1	0:21	2-3	0-0	2-3	2	0	2	2	2	6	1	1	1	0	0	-3	FT%	5-9	55.6%
13	Donald Hand Jr.	0	7:50	0-3	0-2	0-0	0	1	1	1	1	0	0	0	0	0	0	-2	Dead	Ball Rebo	unds: 3,
Tear	n		•	3	0	3			0		0										
Tota	ls			30-60	6-18	5-9	13	22	35	13	14	71	14	15	7	2	4	-5			
													Т	echr	nical	Fou	ls::N	ONE			

				FG	3P	FT	Re	hou	nds	Fο	uls					Blo	rke	
NO.	Name		Min	M-A	M-A	M-A		DR	TOT			TP	AS	то	ST	BS	BA	+/
31	Robbie Beran	F	34:28	3-5	1-2	2-2	1	1	2	3	1	9	2	1	1	0	0	3
15	Lynn Kidd	С	24:59	4-9	0-0	2-2	0	5	5	2	2	10	0	1	2	1	0	1
0	Hunter Cattoor	G	35:32	4-6	3-5	6-6	0	3	3	1	5	17	3	2	3	1	0	1
2	MJ Collins	G	33:10	5-12	1-6	0-0	0	1	1	0	1	11	3	1	1	0	0	6
3	Sean Pedulla	G	36:48	5-13	2-7	4-4	0	6	6	5	3	16	4	6	1	1	1	4
34	Mylyjael Poteat		14:55	3-4	0-0	2-2	3	1	4	2	1	8	1	0	0	1	0	4
23	Tyler Nickel		20:08	2-4	1-2	0-0	0	0	0	1	0	5	3	0	0	0	1	6
Tean	n						1	0	1			0		0				
Tota	ls			26-53	8-22	16-16	5	17	22	14	13	76	16	11	8	4	2	5
										Te	chn	ical	Foul	s::N	n			

	Eagles	Hokies	P
Biggest lead	3 (1 <sup>st</sup> 17:30)	13 (1st 3:25)	T
Best Scoring Run	5(1st 17:30)	8(1st 3:25)	Р
Lead Changes	- 2	2	S
Times Tied		3	Fa
Time with Lead	01:53	35:37	В

Points from	Eagles	Hokies	Period by	/ Per	iod S	coring
urnovers	10	19		1st	2nd	TOT
Paint	44	28		33	38	74
Second Chance	11	4	Eagles	33	38	71
ast Breaks	4	6	Hokies	44	32	76
Bench	20	13	nokies	44	32	10

#### **GAME 20: GEORGIA TECH**

14 (2<sup>nd</sup> 2:21) 6 (1<sup>st</sup> 17:23)

Best Scoring Run 8(1<sup>st</sup> 15:04) 8(2<sup>nd</sup> 1:37)

19:46



Biggest lead Best Scoring Run Lead Changes

Time with Lead 00:44

36:42

Biggest lead

Lead Changes Times Tied
Time with Lead

Official Basketball Box Score - Final Georgia Tech at Virginia Tech

seorg	gia Tech - 67		He	cord: 9-			-			-		_	_			ъ.	_	_			
				FG	3P	FT			nds			TP	AS	то	ST		cks	+/-		ng By Pe	
NO.	Name		Min	M-A	M-A	M-A	OR	DR	TOT	PF	FD		~5	.0	٥.	BS	BA	T/-	1st FG%	10-34	29.4%
11	Baye Ndongo	F	28:39	7-13	0-0	2-5	5	4	9	2	4	16	0	1	0	2	0	-13	3PT%	5-13	38.5%
23	Ibrahima Sacko	F	06:38	0-0	0-0	0-0	0	0	0	0	0	0	0	0	0	0	0	-10	FT%	3-5	60%
2	Naithan George	G	32:13	3-10	1-2	0-0	2	0	2	1	1	7	8	1	0	0	0	-10	2 <sup>nd</sup> FG%	15-32	46.9%
13	Miles Kelly	G	26:10	4-9	1-3	2-2	0	3	3	2	4	11	1	0	1	1	0	-13	3PT%	3-9	33.3%
14	Kowacie Reeves Jr.	G	25:13	2-10	2-6	0-0	0	0	0	0	1	6	1	1	0	0	1	-25	FT%	6-9	66.7%
1	Kyle Sturdivant		17:48	3-10	1-4	2-2	1	2	3	2	1	9	3	1	1	0	0	-13	GM FG%	25-66	37.9%
3	Dallan "Deebo" Coleman		10:52	1-4	1-3	0-0	0	4	4	2	1	3	0	0	0	0	1	-3	3PT%	8-22	36.4%
5	Tafara Gapare		11:05	0-2	0-1	0-0	0	0	0	0	1	0	0	0	0	0	0	-14	FT%	9-14	64.3%
12	Tyzhaun Claude		23:33	3-3	0-0	2-3	3	0	3	4	3	8	0	1	0	2	0	-7	Dead	Ball Rebo	unds: 3,
24	Amaree Abram		06:46	0-1	0-0	1-2	0	0	0	0	1	1	0	0	0	0	0	-14			
4	Carter Murphy		11:03	2-4	2-3	0-0	0	1	1	3	0	6	1	0	0	0	1	2			
Tear	n						2	4	6			0		0							
Tota	ls			25-66	8-22	9-14	13	18	31	16	17	67	14	5	2	5	3	-24			
												Tech	nica	l Fo	uls:(	Claud	de 2 <sup>n</sup>	d1:32			

						CIII	iicai	· ou	13.0	iauu	- 0	1.02						
Virgi	nia Tech - 91		Re	cord: 13	3-7 (5-4)													
				FG	3P	FT	Re	bou	nds	Fo	uls	70	AS	τ0	СТ	Blo	cks	+/-
NO.	Name		Min	M-A	M-A	M-A	OR	DR	TOT	PF	FD	IP	AS	10	31	BS	BA	+/-
31	Robbie Beran	F	26:27	4-7	1-3	5-6	1	8	9	3	3	14	2	1	0	0	0	20
15	Lynn Kidd	С	15:32	7-9	0-0	4-4	3	1	4	4	3	18	1	1	0	0	1	4
0	Hunter Cattoor	G	38:07	4-7	3-6	0-1	0	4	4	3	3	11	5	1	1	0	0	21
2	MJ Collins	G	33:39	3-9	1-4	0-0	0	3	3	1	0	7	4	2	1	0	1	20
3	Sean Pedulla	G	35:25	3-8	3-6	0-0	0	2	2	1	3	9	5	1	0	0	0	18
34	Mylyjael Poteat		23:17	6-9	0-0	6-6	1	5	6	2	3	18	1	1	0	2	3	15
23	Tyler Nickel		22:07	4-7	3-6	0-0	1	2	3	2	0	11	3	0	0	1	0	6
10	Brandon Rechsteiner		01:32	0-1	0-1	0-0	0	0	0	0	0	0	0	0	0	0	0	3
13	Jaydon Young		01:32	0-0	0-0	0-0	0	1	1	1	0	0	1	0	0	0	0	3
5	Patrick Wessler		01:11	0-0	0-0	0-0	0	0	0	0	0	0	0	0	0	0	0	5
11	John Camden		01:11	1-1	1-1	0-0	0	1	1	0	0	3	1	0	0	0	0	5
Tear	n			•	•	•	2	2	4			0		0				
Tota	ls			32-58	12-27	15-17	8	29	37	17	15	91	23	7	2	3	5	24

		Re	cord: 1	3-7 (5-4)																	
			FG	3P	FT	Re	bou	nds	Fo	uls	тп	۸0	то	от	Blo	cks	+/-		Shooti	ng By Pe	riod
		Min	M-A	M-A	M-A	OR	DR	тот	PF	FD	IP	AS	10	31	BS	BA	+/-	1 <sup>st</sup>	FG%	17-33	51.5%
	F	26:27	4-7	1-3	5-6	1	8	9	3	3	14	2	1	0	0	0	20		3PT%	5-14	35.7%
	С	15:32	7-9	0-0	4-4	3	1	4	4	3	18	1	1	0	0	1	4		FT%	5-5	100%
r	G	38:07	4-7	3-6	0-1	0	4	4	3	3	11	5	1	1	0	0	21	2 <sup>no</sup>	FG%	15-25	60.0%
	G	33:39	3-9	1-4	0-0	0	3	3	1	0	7	4	2	1	0	1	20		3PT%	7-13	53.8%
	G	35:25	3-8	3-6	0-0	0	2	2	1	3	9	5	1	0	0	0	18		FT%	10-12	83.3%
at		23:17	6-9	0-0	6-6	1	5	6	2	3	18	1	1	0	2	3	15	GN	FG%	32-58	55.2%
		22:07	4-7	3-6	0-0	1	2	3	2	0	11	3	0	0	1	0	6		зрт%	12-27	44.4%
nsteiner		01:32	0-1	0-1	0-0	0	0	0	0	0	0	0	0	0	0	0	3		FT%	15-17	88.2%
)		01:32	0-0	0-0	0-0	0	1	1	1	0	0	1	0	0	0	0	3	_	Dead	Ball Rebo	unds: 1, 1
er		01:11	0-0	0-0	0-0	0	0	0	0	0	0	0	0	0	0	0	5				
ı		01:11	1-1	1-1	0-0	0	1	1	0	0	3	1	0	0	0	0	5				
						2	2	4			0		0								
			32-58	12-27	15-17	8	29	37	17	15	91	23	7	2	3	5	24				
												Te	chni	ical I	Foul	s::N	ONE				
GT	Т	Hokie	es	Daimte		_	GT	Hol		1 -						_					
3 (1 <sup>st</sup> 17:36	3 (1 <sup>st</sup> 17:36) 24 (2 <sup>nd</sup> 0:27) Points from Turnovers					-	10		(les	P	erio		Peri								
7(2 <sup>nd</sup> 10:58	-		-		/ers	_			•	١L			1st	2nd	I TO	TC					
/(2 10:58	삣	11(2"02	+:34)	Paint			30	3	6	Ш	_	.			1 .	- 1					

Hokies 44 47

#### **GAME 21: DUKE**



Official Basketball Box Score - Final **Duke at Virginia Tech** 01/29/24 Cassel Colseum, Blacksburg, Va. 2023-24 Men's Basketball

Game Time: 7:01 PM Game Duration: 1:52 Attendance: 8.925

51.7% 55.6% 0% 59.3% 50.0% 60% 55.4% 60.0%

Shooting By Period

Shooting By Pe
st FG% 15-29
3PT% 5-9
FT% 0-0
and FG% 16-27
3PT% 4-8
FT% 6-10
MFG% 31-56
3PT% 9-17
FT% 6-10

Duke	- 77		Red	cord: 16	-4 (7-2)	)												
				FG	3P	FT	Re	bou	ınds	Fo	uls	TP	40	то	ст	Blo	cks	+/-
NO.	Name		Min	M-A	M-A	M-A	OR	DR	TOT	PF	FD	11-	АЗ	10	31	BS	BA	+/-
25	Mark Mitchell	F	31:07	4-6	0-0	0-0	2	6	8	2	1	8	1	6	0	2	1	7
30	Kyle Filipowski	С	30:38	6-9	0-1	2-5	1	7	8	4	4	14	2	3	1	0	0	3
0	Jared McCain	G	38:28	3-10	1-6	2-2	1	9	10	2	1	9	3	0	0	0	1	7
1	Caleb Foster	G	14:50	3-6	2-2	0-0	0	0	0	2	1	8	2	1	0	0	0	3
5	Tyrese Proctor	G	37:37	5-8	2-3	0-0	0	3	3	1	0	12	5	2	0	0	0	8
3	Jeremy Roach		29:05	5-11	4-5	2-2	0	0	0	3	1	16	4	2	0	0	1	12
15	Ryan Young		14:30	5-6	0-0	0-1	3	2	5	4	2	10	2	0	0	1	0	9
13	Sean Stewart		03:45	0-0	0-0	0-0	1	0	1	0	0	0	0	0	0	0	0	1
Tear	n						2	1	3			0		0				
Tota	ls			31-56	9-17	6-10	10	28	38	18	10	77	19	14	1	3	3	10
													Te	echn	ical	Foul	s::N	ONE

Virgi	nia Tech - 67	Re	cord: 13	8-8 (5-5	)																
			FG	3P	FT	Re	bou	ınds	Fo	uls	TD	AS	то.	от.	Blo	cks	.,		Shootii	ng By Pe	riod
NO.	Name	Min	M-A	M-A	M-A	OR	DR	TOT	PF	FD	IP	AS	10	31	BS	BA	+/-	15	t FG%	11-26	42.3
31	Robbie Beran F	31:34	3-7	1-5	0-0	0	2	2	3	1	7	3	0	1	1	1	-8		3PT%	3-11	27.3
15	Lynn Kidd C	22:50	5-9	0-0	2-2	0	4	4	2	2	12	1	0	0	1	0	1		FT%	4-4	100
0	Hunter Cattoor G	39:28	5-8	2-4	3-3	0	0	0	1	4	15	0	0	1	0	0	-11	21	nd FG%	15-32	46.9
2	MJ Collins G	33:57	7-13	3-6	0-0	0	2	2	0	1	17	3	1	0	1	0	-3		3PT%	3-11	27.3
3	Sean Pedulla G	38:28	4-15	0-6	4-5	0	3	3	2	7	12	6	1	1	0	0	-10		FT%	5-8	62.5
23	Tyler Nickel	16:33	0-1	0-1	0-0	0	2	2	0	0	0	1	0	1	0	0	-8	G	M FG%	26-58	44.8
34	Mylyjael Poteat	17:10	2-5	0-0	0-2	3	3	6	2	3	4	1	2	0	0	2	-11		3PT%	6-22	27.3
Tea	n		-			1	0	-1			0		0		•				FT%	9-12	75.0

Totals		2	26-58	6-22	9-12	4	16	20	10	18	67	15	4	4 3	3	-10
												Te	echni	cal Fo	uls::N	ONE
	Devils	Hokies	s	Points	from		De	vile l	Hokie		D		D-	-:	coring	ſ
Biggest lead	14 (2 <sup>nd</sup> 1:21)	5 (1 <sup>st</sup> 15:	4-ml H	Turno			-	7	11	Ĭ	Per	10a t	1st	2nd	TOT	ŀ
Best Scoring Run	12(1st 9:42)	8(1st 0:5	i8)	Paint			4	2	36	1	H	_				
Lead Changes	1	I		Secon	d Cha	nce	- 1	5	8	٦	De	evils	35	42	77	
Times Tied	(	)		Fast B	reaks		,	5	2		ш,	kies	29	38	67	
Time with Lead	32:58	06:05		Bench			2	6	4	╝	no	ries	29	36	5	

#### **GAME 22: MIAMI**



Official Basketball Box Score - Final Virginia Tech at Miami (FL) 2203/24 Watsco Center, Coral Gables, Fla. 2023-24 Men's Basketball

Officials: Raymie Styons, A.J. Desai, Sean Hull

				FG	3P	FT	Re	bou	nds	Fo	uls	TP	AS	τ0	7	Blo	cks	. ,
NO.	Name		Min	M-A	M-A	M-A	OR	DR	TOT	PF	FD	IP	AS	10	51	BS	ВА	+/
31	Robbie Beran	F	29:33	4-5	1-2	1-2	2	1	3	2	2	10	3	0	0	1	0	-8
15	Lynn Kidd	С	23:36	3-5	0-0	0-0	1	10	11	3	0	6	1	2	1	1	1	1
0	Hunter Cattoor	G	37:21	6-13	5-11	2-3	1	0	1	4	5	19	3	0	0	0	0	-7
2	MJ Collins	G	33:24	0-5	0-3	0-0	0	3	3	1	0	0	3	0	1	0	0	-4
3	Sean Pedulla	G	35:41	8-18	3-10	2-6	2	3	5	4	4	21	5	7	1	0	0	-6
34	Mylyjael Poteat		15:09	3-4	0-0	2-3	0	1	1	4	2	8	0	1	2	0	1	-7
23	Tyler Nickel		23:16	4-8	2-4	0-0	1	1	2	4	1	10	0	1	2	0	1	-6
13	Jaydon Young		01:58	0-0	0-0	0-0	0	0	0	0	0	0	0	0	0	0	0	-
Tear	n						0	2	2			0		0				_
Tota	ils			28-58	11-30	7-14	7	21	28	22	14	74	15	11	7	2	3	-;

-/-	1 <sup>st</sup> FG%	14-30	46.7%
ġ	3PT%	5-14	35.7%
1	FT%	2-4	50%
-7	2 <sup>nd</sup> FG%	14-28	50.0%
4	3PT%	6-16	37.5%
6	FT%	5-10	50%
-7	GM FG%	28-58	48.3%
6	3PT%	11-30	36.7%
3	FT%	7-14	50.0%
	Dead	Ball Rebo	unds: 3, 0
8			
NIE			

Shooting By Period

Miam	i (FL) - 82		Re	cord: 15	-7 (6-5	)												
				FG	3P	FT	Re	bou	nds	Fo	uls	TP	Λς.	то	ςт	Blo	cks	+/-
NO.	Name		Min	M-A	M-A	M-A	OR	DR	TOT	PF	FD		73		٥.	BS	BA	T/-
15	Norchad Omier	Ŧ	26:17	5-7	0-0	6-6	0	7	7	5	4	16	1	3	1	1	0	17
0	Matthew Cleveland	G	32:44	4-9	1-2	6-6	5	8	13	3	4	15	0	3	0	0	0	3
5	Wooga Poplar	G	34:05	1-5	1-2	4-4	1	3	4	1	2	7	2	0	1	0	0	13
7	Kyshawn George	G	34:03	5-8	2-2	4-5	2	3	5	1	3	16	2	2	4	1	1	10
24	Nijel Pack	G	35:08	4-15	1-5	5-6	0	1	1	1	5	14	2	2	1	0	1	-2
4	Bensley Joseph		21:31	5-7	2-4	2-2	1	1	2	2	2	14	1	0	0	1	0	8
10	Paul Djobet		03:44	0-2	0-1	0-0	0	0	0	0	1	0	0	0	0	0	0	2
1	Michael Nwoko		05:10	0-0	0-0	0-0	0	0	0	1	1	0	0	0	0	0	0	-2
23	AJ Casey		07:18	0-0	0-0	0-0	0	1	1	0	0	0	0	1	0	0	0	-9
Tear	n			•			1	2	3			0		0				
Tota	ils			24-53	7-16	27-29	10	26	36	14	22	82	8	11	7	3	2	8
													Te	chn	ical	Foul	s::N	ONE

_			
<i>I</i> _	Shooti	ng By Pe	riod
-	1 <sup>st</sup> FG%	9-26	34.6%
7	3PT%	3-7	42.9%
3	FT%	5-6	83.3%
3	2 <sup>nd</sup> FG%	15-27	55.6%
0	3PT%	4-9	44.4%
2	FT%	22-23	95.7%
3	GM FG%	24-53	45.3%
2	3PT%	7-16	43.8%
2	FT%	27-29	93.1%
9	Dead	Ball Rebo	unds: 0. 1

	VaT	MIA							
			Points from	VaT	MIA	Period	hv P	eriod 9	Scoring
Biggest lead	10 (1 <sup>st</sup> 0:37)	9 (2 <sup>nd</sup> 0:49)	Turnovers	13	14			2nd	TOT
Best Scoring Run	11(1st 0:37)	9(2 <sup>nd</sup> 6:47)	Paint	32	26				
Lead Changes	8	3	Second Chance	10	16	VaT	35	39	74
Times Tied	5	5	Fast Breaks	3	9	MIA	d by Period Sc           1st         2nd           35         39           26         56	82	
Time with Lead	21:09	16:17	Paint Second Chance Fast Breaks	18	14	MIA	20	36	82

#### **GAME 23: NOTRE DAME**



Official Basketball Box Score - Final Virginia Tech at Notre Dame

Officials:	Ted	Valentine,	Clarence	Armstrong,	Jeff	Pon

				FG	3P	FT	Re	ebou	ınds	Fo	uls	ΤP	AS	то	ет	Blo	cks	+/-		Shootii	ng By Pe	riod
NO.	Name		Min	M-A	M-A	M-A	OR	DR	TOT	PF	FD	11-	AS	10	31	BS	BA	+/-	15	st FG%	15-26	57.7%
31	Robbie Beran	т	32:21	3-6	1-2	1-2	1	12	13	4	3	8	1	1	0	0	0	7		3PT%	6-11	54.5%
15	Lynn Kidd	C	15:32	1-3	0-0	0-0	1	0	1	3	1	2	0	0	0	0	0	-6		FT%	3-5	60%
0	Hunter Cattoor	G	35:07	7-16	4-11	0-0	0	2	2	1	2	18	2	1	1	0	0	-7	21	nd FG%	10-31	32.3%
2	MJ Collins	G	35:34	1-6	0-4	0-0	1	2	3	2	1	2	5	1	0	0	0	-13		3PT%	2-13	15.4%
3	Sean Pedulla	G	33:47	4-12	1-2	4-5	0	2	2	2	4	13	3	6	2	0	0	-3		FT%	5-6	83.3%
34	Mylyjael Poteat		18:32	6-8	0-0	2-3	3	2	5	2	2	14	1	2	0	0	0	-8	G	M FG%	25-57	43.9%
23	Tyler Nickel		20:46	3-5	2-4	1-1	0	1	1	2	1	9	1	0	0	0	0	-4		3PT%	8-24	33.3%
13	Jaydon Young		02:08	0-0	0-0	0-0	0	0	0	0	0	0	0	0	0	0	0	-1		FT%	8-11	72.7%
10	Brandon Rechsteiner	0-0	0	0	0	0	0	0	0	0	0	0	0	-5		Dead	Ball Rebo	unds: 2,				
Tear	n		1	0	1			0		0												
Tota	ls			25-57	8-24	8-11	7	21	28	16	14	66	13	11	3	0	0	-8				
													Т	echr	ical	Fou	ls::N	ONE				

Notre	Dame - 74		Re	cord: 8-	16 (3-1	0)												
				FG	3P	FT	Re	bou	ınds	Fo	uls	ΤP	40	то	ет	Blo	cks	+/-
NO.	Name		Min	M-A	M-A	M-A	OR	DR	TOT	PF	FD	11-	AS	10	31	BS	BA	+/-
0	Carey Booth	F	24:26	3-5	0-2	2-2	0	2	2	0	1	8	1	0	0	0	0	14
13	Tae Davis	F	25:04	1-4	0-0	1-2	1	2	3	3	1	3	1	1	1	0	0	-6
14	Kebba Njie	F	25:19	4-7	0-0	3-3	3	3	6	3	5	11	1	2	0	0	0	9
3	Markus Burton	G	35:17	6-18	0-5	4-4	0	4	4	3	5	16	8	1	6	0	0	3
11	Braeden Shrewsberry	G	32:33	4-7	4-6	0-0	0	5	5	0	0	12	0	1	1	0	0	2
1	Julian Roper II		18:37	3-4	1-2	0-2	1	4	5	1	2	7	1	1	0	0	0	3
25	Matt Zona		10:11	2-3	1-2	0-0	2	0	2	2	0	5	0	0	0	0	0	7
20	J.R. Konieczny		11:15	2-5	0-2	0-0	0	1	-1	0	0	4	0	0	0	0	0	-1
2	Logan Imes		17:18	2-2	1-1	3-4	0	3	3	2	2	8	2	1	0	0	0	9
Tear	n						1	2	3			0		1				
Tota	ls			27-55	7-20	13-17	8	26	34	14	16	74	14	8	8	0	0	8

Record: 13-10 (5-7)

					FG	3P	FT	Re	bou	nds	Fo	uls	ΤP	AS	то	ет	Blo	cks	+/-		Shootii	ng By Pe	eriod
NO.	Name		M	1in	M-A	M-A	M-A	OR	DR	тот	PF	FD	11	MO	.0	31	BS	ВА	+/-	1 <sup>st</sup>	FG%	14-31	45.2%
0	Carey Booth		F 24	1:26	3-5	0-2	2-2	0	2	2	0	1	8	1	0	0	0	0	14		3РТ%	3-12	25.0%
13	Tae Davis		F 25	5:04	1-4	0-0	1-2	1	2	3	3	1	3	1	1	1	0	0	-6		FT%	4-4	100%
14	Kebba Njie		F 25	5:19	4-7	0-0	3-3	3	3	6	3	5	11	1	2	0	0	0	9	2 <sup>nd</sup>	FG%	13-24	54.2%
3	Markus Burtor	n	G 35	5:17	6-18	0-5	4-4	0	4	4	3	5	16	8	1	6	0	0	3		3PT%	4-8	50.0%
11	Braeden Shree	wsberry	G 32	2:33	4-7	4-6	0-0	0	5	5	0	0	12	0	1	1	0	0	2		FT%	9-13	69.2%
1	Julian Roper II	1	18	3:37	3-4	1-2	0-2	1	4	5	1	2	7	1	1	0	0	0	3	GM	FG%	27-55	49.1%
25	Matt Zona		10	):11	2-3	1-2	0-0	2	0	2	2	0	5	0	0	0	0	0	7		3РТ%	7-20	35.0%
20	J.R. Konieczn	у	11	1:15	2-5	0-2	0-0	0	1	1	0	0	4	0	0	0	0	0	-1		FT%	13-17	76.5%
2	Logan Imes		17	7:18	2-2	1-1	3-4	0	3	3	2	2	8	2	1	0	0	0	9		Dead	Ball Rebo	ounds: 3, 0
Tear	n							1	2	3			0		1								
Tota	ls			2	27-55	7-20	13-17	8	26	34	14	16	74	14	8	8	0	0	8				
														Te	chn	ical	Foul	s::N	ONE				
		VT		ND		Points	s from		VT	N	D	D		bv P		٦٥.							
Bigg	est lead	9 (1 <sup>st</sup> 1:58)	11 (2	2 <sup>nd</sup> 2:1	16)	Turno	vers	_	5	12		rei		1st	2nd		TOT						
Best	Scoring Run	11(1 <sup>st</sup> 1:58)	14(2 <sup>r</sup>	nd 17:		Paint			32	3	_	$\vdash$	$^{+}$			-	_	-					
Lead	Changes	,	5			Secor	nd Char	nce	10	7		V	Г	39	27		66						
Time	s Tied		6			Fast E	reaks		8	- 1	1	NI		35	39		74	1					
		13:34		20:54		Bench			23	2													

#### **GAME 24: FLORIDA STATE**



Official Basketball Box Score - Final Florida State at Virginia Tech

Officials: Bill Covington Jr., Tony He

lorio	la State - 75	Re	cord: 13	-11 (7-	6)															
			FG	3P	FT	Re	bou	nds	Fo	uls	ΤP		то	ОТ.	Blo	cks	+/-	Shor	ting By	Period
NO.	Name	Min	M-A	M-A	M-A	OR	DR	тот	PF	FD	IP	AS	10	31	BS	BA	+/-	1 <sup>st</sup> FG%	14-2	3 60.9%
2	Jamir Watkins F	30:02	7-9	3-3	9-11	2	4	6	4	7	26	4	3	2	3	0	-3	3PT <sup>c</sup>	6 4-8	50.0%
5	De'Ante Green	08:15	1-2	0-0	0-0	0	2	2	1	0	2	0	1	0	1	0	1	FT%	7-1	1 63.6%
11	Baba Miller F	30:09	3-6	1-3	2-5	2	1	3	4	3	9	1	1	0	0	0	-6	2nd FG%	10-2	2 45.5%
1	Jalen Warley G	21:39	0-3	0-0	2-4	0	1	1	4	3	2	2	0	3	0	1	-4	3PT <sup>c</sup>	6 4-1	40.0%
22	Darin Green Jr. G	26:26	4-8	3-6	3-3	0	2	2	4	2	14	1	1	1	0	0	-1	FT%	12-1	8 66.7%
3	Cameron Corhen	23:12	4-5	0-0	0-1	1	1	2	2	2	8	1	2	1	0	0	-8	GM FG%	24-4	5 53.3%
10	Taylor Bol Bowen	09:51	1-2	0-1	0-0	1	1	2	0	0	2	0	0	0	0	0	-2	3PT	6 8-1	3 44.4%
23	Primo Spears	19:49	2-6	1-4	1-2	0	2	2	5	2	6	2	3	2	0	0	-5	FT%	19-2	9 65.5%
20	Josh Nickelberry	06:50	0-1	0-1	2-2	0	0	0	0	1	2	0	0	1	0	0	-5	Dea	d Ball R	ebounds: 3. C
0	Chandler Jackson	15:14	1-2	0-0	0-0	0	1	1	1	0	2	2	0	0	0	0	-6			
33	Jaylan Gainey	08:33	1-1	0-0	0-1	0	1	1	1	1	2	0	1	0	0	0	-1			
Tear	n			•		0	1	1			0		1							
Tota	ls		24-45	8-18	19-29	6	17	23	26	21	75	13	13	10	4	1	-8			
												Τe	echn	ical	Foul	s::N	ONE			

irgir/	iia Tech - 83		Re	cord: 14	-10 (6-7	)												
				FG	3P	FT	Re	bou	ınds	Fo	uls	Ŧ	AS	τ0		Blo	cks	+/-
NO.	Name		Min	M-A	M-A	M-A	OR	DR	TOT	PF	FD	IP	AS	10	31	BS	BA	+/-
31	Robbie Beran	F	13:53	1-4	0-2	0-0	1	3	4	4	1	2	0	0	0	1	1	1
15	Lynn Kidd	С	28:40	4-9	0-0	4-6	6	9	15	0	6	12	1	1	0	0	1	4
0	Hunter Cattoor	G	38:36	6-12	4-6	4-4	1	3	4	1	5	20	3	0	0	0	2	2
2	MJ Collins	G	25:16	1-5	1-3	4-4	0	2	2	4	2	7	2	3	2	0	0	12
3	Sean Pedulla	G	29:30	2-9	1-3	14-16	2	2	4	4	11	19	4	4	1	0	0	10
34	Mylyjael Poteat		10:27	0-1	0-0	0-0	0	0	0	0	0	0	0	0	1	0	0	5
23	Tyler Nickel		29:12	6-9	3-4	0-0	1	2	3	2	0	15	0	1	2	0	0	8
13	Jaydon Young		11:43	1-2	1-2	0-0	0	1	1	1	0	3	0	0	0	0	0	2
10	Brandon Rechsteiner		08:47	1-2	1-2	0-0	0	0	0	3	0	3	2	1	0	0	0	-1
11	John Camden		03:56	0-1	0-1	2-2	0	0	0	2	1	2	0	1	0	0	0	-3
Tean	n			•			2	0	2			0		0				
Tota	ls			22-54	11-23	28-32	13	22	35	21	26	83	12	11	6	1	4	8
							•						Te	chni	call	oul	s::N(	INC

_			
	Shooti	ng By Pe	riod
1 <sup>st</sup>	FG%	11-26	42.3%
	3PT%	6-11	54.5%
	FT%	11-13	84.6%
2 <sup>nd</sup>	FG%	11-28	39.3%
	зрт%	5-12	41.7%
	FT%	17-19	89.5%
GM	FG%	22-54	40.7%
	3PT%	11-23	47.8%
	FT%	28-32	87.5%
	Dead	Ball Rebo	unds: 5, 0

						16	cnnı	cal Fo	uis::N
	Noles	Hokies	Points from	Noles	Hokies	Period by	. D		
Biggest lead	4 (1st 17:24)	11 (2 <sup>nd</sup> 1:11)	Turnovers	7	23	Period by	1st	2nd	
Best Scoring Run	6(1st 17:24)		Paint	30	16		ist	zna	101
Lead Changes	*()	6	Second Chance		10	Noles	39	36	75
Times Tied		7	Fast Breaks	3	7				
Time with Lead	06:26	29:35	Bench	22	23	Hokies	39	44	83

#### **BOX SCORES**

#### **GAME 25: NORTH CAROLINA**

# NC44

Official Basketball Box Score - Final
Virginia Tech at North Carolina
02/17/24 Dean Smith Center, Chapel Hill

Shooting By Period

47.4% 25.0% 84.6%

84.6% 56.7% 44.4% 80% 51.5% 33.3% 82.6%

Shooting By Period

Virgir	nia Tech - 81		Re	cord: 14	l-11 (6-	8)													
				FG	3P	FT	Re	bοι	ınds	Fo	uls	ΤP	AS	то	ет	Blo	cks	+/-	l
NO.	Name		Min	M-A	M-A	M-A	OR	DR	TOT	PF	FD	11	AS	10	31	BS	BA	+/-	l
31	Robbie Beran	Ŧ	17:04	0-2	0-1	0-0	0	1	1	4	2	0	1	0	1	0	0	-10	l
15	Lynn Kidd	С	15:21	5-7	0-0	1-1	1	1	2	4	2	11	0	0	0	0	0	2	l
0	Hunter Cattoor	G	34:07	3-10	1-6	4-4	0	4	4	2	4	11	3	2	0	0	0	-6	l
2	MJ Collins	G	39:01	7-15	2-6	2-2	0	3	3	2	1	18	3	1	1	0	1	-13	l
3	Sean Pedulla	G	28:47	3-13	0-4	4-6	2	4	6	1	4	10	5	1	2	0	2	-5	l
34	Mylyjael Poteat		21:26	5-8	0-0	5-5	2	6	8	3	3	15	0	1	0	0	1	-6	l
23	Tyler Nickel		27:40	5-8	4-6	0-0	0	1	1	1	0	14	1	1	1	3	0	-12	l
13	Jaydon Young		11:21	0-2	0-2	2-2	1	1	2	1	2	2	0	0	0	0	0	-8	l
5	Patrick Wessler		03:13	0-1	0-0	0-0	1	1	2	1	0	0	0	0	0	0	1	-11	l
10	Brandon Rechsteiner		02:00	0-1	0-1	0-0	0	0	0	0	0	0	0	0	0	0	0	-6	l
Tear	n						1	1	2			0		0					l
Tota	ls			28-67	7-26	18-20	8	23	31	19	18	81	13	6	5	3	5	-15	l

+		1		0115
			IoN	

North	Carolina - 96	Re	cord: 20	-6 (12-	3)															
			FG	3P	FT	Re	bou	nds	Fo	uls	ΤP	40	то	СТ	Blo	cks	+/-	Shootii	ng By Pe	ri
NO.	Name	Min	M-A	M-A	M-A	OR	DR	TOT	PF	FD	IP	AS	10	31	BS	BA	+/-	1st FG%	18-38	
5	Armando Bacot F	30:24	11-16	0-0	3-3	4	8	12	3	4	25	1	1	1	1	0	13	3PT%	3-12	
55	Harrison Ingram F	36:07	4-11	0-4	4-5	5	12	17	1	3	12	2	1	0	0	1	14	FT%	11-13	
2	Elliot Cadeau G	23:04	4-7	0-2	0-0	0	2	2	3	1	8	4	5	0	0	0	19	2 <sup>nd</sup> FG%	17-30	
3	Cormac Ryan G	31:50	4-11	4-7	4-4	1	1	2	3	2	16	2	0	1	1	0	15	3PT%	4-9	
4	RJ Davis G	35:35	6-13	3-8	5-6	1	1	2	3	6	20	5	2	0	1	1	5	FT%	8-10	
7	Seth Trimble	21:16	1-2	0-0	2-2	0	1	1	2	1	4	4	0	0	0	-1	12	GM FG%	35-68	
24	Jae'Lyn Withers	08:44	2-4	0-0	0-1	1	1	2	1	1	4	0	0	2	1	0	-1	3PT%	7-21	
13	Jalen Washington	09:36	3-4	0-0	1-2	1	1	2	2	1	7	0	0	0	1	0	2	FT%	19-23	
8	Paxson Wojcik	03:24	0-0	0-0	0-0	0	0	0	0	0	0	0	0	0	0	0	-4	Dead	Ball Rebo	ui
Tear	n		•			1	2	3			0		0		•					
Tota	ils		35-68	7-21	19-23	14	29	43	18	19	96	18	9	4	5	3	15			

0	9	4	5	3	15	
Te	chni	ical	Foul	s::N	ONE	

1	VT	UNC	
	VI	UNC	Points from
Biggest lead	5 (1 <sup>st</sup> 18:25)	16 (2 <sup>nd</sup> 18:26)	Turnovers
Best Scoring Run	6(1st 6:17)	11(2 <sup>nd</sup> 18:26)	Paint
Lead Changes		1	Second Char
Times Tied		1	Fast Breaks
Time with Lead	02:07	36:25	Bench

oints from	VT	UNC	Period	by Pe	eriod S	coring
urnovers	20	13		1st	2nd	TOT
aint	36	54	VT	39	42	
econd Chance	9	17	VI	39	42	81
ast Breaks	2 8		UNC	50	46	96
ench	31	15	UNC	50	46	96

#### **GAME 26: VIRGINIA**



Official Basketball Box Score - Final Virginia at Virginia Tech 2/19/24 Cassell Coliseum, Blacksburg, Va. 2023-24 Men's Basketball

Officials: Roger Ayers, Lee Cassell, Doug Shows

/irgir	nia - 41		Rec	ord: 20-	7 (11-5	5)															
				FG	3P	FT	Re	bou	ınds	Fo	uls	ΤP	40	то	СТ	Blo	cks	+/-	Shootii	ng By Pe	eriod
NO.	Name		Min	M-A	M-A	M-A	OR	DR	TOT	PF	FD	IP	AS	10	31	BS	BA	+/-	1st FG%	8-25	32.0
22	Jordan Minor	F	13:47	1-4	0-0	3-5	1	0	1	2	3	5	0	1	0	0	2	-8	3PT%	0-5	0.0
2	Reece Beekman	G	30:15	3-10	1-3	0-0	0	3	3	2	1	7	2	3	0	0	1	-30	FT%	0-1	09
4	Andrew Rohde	G	15:56	0-2	0-2	0-0	0	1	1	1	0	0	1	2	0	0	0	-18	2 <sup>nd</sup> FG%	9-27	33.39
11	Isaac McKneely	G	29:08	4-8	1-4	2-2	0	2	2	2	1	11	1	0	0	0	0	-25	3PT%	2-7	28.69
13	Ryan Dunn	G	21:54	1-2	0-0	0-0	1	4	5	3	0	2	0	1	0	1	0	-18	FT%	5-6	83.39
0	Blake Buchanan		17:19	0-5	0-0	0-0	1	4	5	3	0	0	0	0	0	2	0	-19	GM FG%	17-52	32.79
1	Dante Harris		24:04	3-8	0-2	0-0	0	3	3	0	1	6	2	1	2	0	0	-16	3PT%	2-12	16.79
10	Taine Murray		13:05	1-3	0-0	0-0	1	0	1	0	0	2	0	0	0	0	1	-9	FT%	5-7	71.49
34	Jacob Groves		17:14	1-1	0-0	0-0	1	3	4	1	0	2	0	1	1	0	0	-16	Dead	Ball Rebo	ounds: 3
35	Leon Bond III		09:46	1-4	0-0	0-0	1	1	2	2	0	2	0	1	0	0	0	-7			
12	Elijah Gertrude		07:32	2-5	0-1	0-0	0	0	0	0	0	4	1	0	1	0	1	-4			
Tean	n						1	0	1			0		2							
Tota	ls			17-52	2-12	5-7	7	21	28	16	6	41	7	12	4	3	5	-34			
					•	•							1	echr	nical	Fou	ls::N	ONE			

151	FG%	8-25	32.0%									
ĺ	3PT%	0-5	0.0%									
	FT%	0-1	0%									
2 <sup>n</sup>	d FG%	9-27	33.3%									
	3PT%	2-7	28.6%									
	FT%	5-6	83.3%									
GI	IFG%	17-52	32.7%									
	3PT%	2-12	16.7%									
	FT%	5-7	71.4%									
Dead Ball Rebounds: 3, 0												

Irginia Tech - 75 Record: 15-11 (7-8)																	
			FG	3P	FT	Re	Rebounds		Fouls		TP	40	то	СТ	Blocks		+/-
NO.	Name	Min	M-A	M-A	M-A	OR	DR	TOT	PF	FD	115	AS	10	31	BS	BA	+/-
31	Robbie Beran	28:06	4-4	2-2	3-3	1	3	4	0	1	13	0	1	0	3	0	33
15	Lynn Kidd (	18:25	5-5	0-0	4-4	1	6	7	1	6	14	0	0	1	1	0	24
0	Hunter Cattoor 0	24:59	2-6	2-4	0-0	0	2	2	1	0	6	1	0	1	0	0	18
2	MJ Collins 0	36:28	2-9	0-3	0-0	1	4	5	1	0	4	5	3	0	0	0	36
3	Sean Pedulla (	28:21	2-8	0-4	4-4	0	5	5	0	5	8	1	0	1	0	2	22
23	Tyler Nickel	26:29	5-9	2-5	1-2	0	4	4	1	1	13	6	1	0	0	0	31
34	Mylyjael Poteat	17:48	5-7	0-0	1-4	1	1	2	1	3	11	2	0	1	0	1	12
13	Jaydon Young	05:25	2-2	2-2	0-0	0	0	0	0	0	6	1	0	0	0	0	4
5	Patrick Wessler	03:47	0-0	0-0	0-0	0	0	0	1	0	0	0	0	0	1	0	-2
10	Brandon Rechsteiner	03:47	0-0	0-0	0-0	0	1	1	0	0	0	1	0	0	0	0	-2
11	John Camden	03:47	0-1	0-1	0-0	0	0	0	0	0	0	0	0	0	0	0	-2
33	Michael Ward	01:19	0-1	0-1	0-0	0	0	0	0	0	0	0	0	0	0	0	-2
55	Conner Venable	01:19	0-1	0-1	0-0	0	0	0	0	0	0	0	0	0	0	0	-2

Shooting By Per

st FG% 13-26
3PT% 4-11
FT% 6-9
snd FG% 14-27
3PT% 4-12
FT% 7-8
3M FG% 27-53
3PT% 8-23
FT% 13-17
Dead Ball Rehous 50.0% 36.4% 66.7% 51.9% 33.3% 87.5% 50.9% 34.8% 76.5%

	Cavs	Hokies	Po
Biggest lead	1 (1st 12:40)	36 (2 <sup>nd</sup> 4:02)	Tu
Best Scoring Run	5(2 <sup>nd</sup> 16:57)	20(1st 1:02)	Pa
Lead Changes		2	Se
Times Tied		3	Fa
Time with Lead	00:16	37:42	Be

Points from	Cavs	Hokies	Period by Period Scoring						
Turnovers	4	24		1st	2nd	TOT			
Paint	26	36	_	16	25				
Second Chance	3	6	Cavs			41			
Fast Breaks	4	4	Hokies	36	39	75			
Rench	16	30	HUKIES						

0 2 2 16 75 17 7 4 5 3 34

**GAME 27: PITT** 

**GAME 28: SYRACUSE** 

BOX SCORES						
GAME 29: WAKE FOREST	GAME 30: LOUISVILLE					
GAME 31: NOTRE DAME	GAME 32: ACC TOURNAMENT					



HUNTER CATTOOR
GR. • G • 6-3 • 200
ORLANDO, FLA.
BISHOP MOORE



MJ COLLINS SO. • G • 6-4 • 195 CLOVER, S.C. COMBINE ACADEMY



SEAN PEDULLA JR. • G • 6-1 • 195 EDMOND, OKLA. EDMOND MEMORIAL



MEKHI LONG GR. • F • 6-7 • 200 BRYANS ROAD, MD. OLD DOMINION



PATRICK WESSLER
R-FR. • C • 7-0 • 255
MATTHEWS, N.C.
COMBINE ACADEMY



BRANDON RECHSTEINER
FR. • G • 6-1 • 185
ACWORTH, GA.
ETOWAH



JOHN CAMDEN
R-SO. • F • 6-8 • 220
DOWNINGTOWN, PA.
BREWSTER ACADEMY



JAYDON YOUNG
FR. • G • 6-4 • 205
GOLDSBORO, N.C.
GREENSBORO DAY SCHOOL



LYNN KIDD SR. • C • 6-10 • 235 GAINESVILLE, FLA. CLEMSON



TYLER NICKEL \$0. • G/F • 6-7 • 220 HARRISONBURG, VA. NORTH CAROLINA



ROBBIE BERAN GR. • F • 6-9 • 215 RICHMOND, VA. NORTHWESTERN



MICHAEL WARD SO. • G • 6-2 • 175 BETHESDA, MD. WALT WHITMAN



MYLYJAEL POTEAT SR. • F • 6-9 • 265 REIDSVILLE, N.C. RICE



CONNER VENABLI FR. • G • 6-3 • 190 WASHINGTON, D.C. THE HEIGHTS SCHOOL



MIKE YOUNG
HEAD COACH
5TH SEASON



J.D. BYERS
ASSISTANT COACH
1ST SEASON



KEVIN GILTNER
ASSISTANT COACH
5TH SEASON



CHRISTIAN WEBSTER
ASSISTANT COACH
8TH SEASON