2019-20 Virginia Tech Men's Basketball Game Notes

Game Info

Saturday, Feb. 15 | Game 25 Cassell Coliseum | Blacksburg, Va.

On the Call

Mike Monaco (PxP) Paul Biancardi (Analyst)



INFORMATION

Virginia Tech

Hokies



necoru	14-10, 3-6 ACC
Starters R/L	1/4
Head Coach	Mike Young
Record at School (Years)	14-10 (1st)

Pitt

Panthers



Record	15-10, 6-8 ACC
Starters R/L	4/1
Head Coach	Jeff Capel
Record at School (Years)	29-29 (2nd)

NUMBERS TO KNOW

Though they are known to make it rain from 3, the Hokies had one of their more productive outings down low in their last game, scoring their second-most paint points (34).

When Landers Nolley racked up 29 points against Boston College last Saturday, it marked his ninth 20-point game this year, the fourth-most in the ACC. (more on page 7)

 Tech's been pretty steady as of late with hovering around 10 turnovers a game, committing exactly 10 its last three games. Its 9.8 average ranks third nationally.

PROJECTED STARTERS (Based off last game)

#	Name	Р	R	Α	В	S
2	Landers Nolley (G/F)	17.7	5.9	2.5	0.3	8.0
3	Wabissa Bede (G)	5.6	3.8	6.0	0.4	1.2
4	Nahiem Alleyne (G)	9.5	2.5	1.5	0.2	0.3
14	P.J. Horne (F)	7.1	4.5	0.4	0.7	0.7
23	Tyrece Radford (c)	96	6.2	14	0.3	1.0

AT THE RIM

- · Playing at home for the second straight game, the Virginia Tech men's basketball team will play host to Pitt on Saturday at 6 p.m. ET at Carilion Clinic Court at Cassell Coliseum.
- Tech has a slim 8-7 advantage in its all-time series with Pitt, winning the last four contests in a row dating back to 2016. The Hokies are 5-1 in Blacksburg with the lone loss in 2003.
- · The last time these two teams faced off, the Hokies got a big-time game from Kerry Blackshear Jr. (now at Florida) with a 29-point outing to lead Tech to a 70-64 win. (More on page 5)
- · Tech coach Mike Young has never faced Pitt's Jeff Capel and is 0-2 all-time versus Pitt, losing a close one (63-60) in 2009 and double-digit loss in the most recent game (81-63, 2012).

WHO TO WATCH



- Scoring his most points since Jan. 18 at Syracuse, Nahiem Alleyne poured in 16 points vs. BC last Saturday in Cassell.
- · Hitting three 3s and swishin' three free throws, including two with four seconds left to send it to OT, Alleyne got back to his ways.



· For the third time

this season, Landers

Nolley dropped 29 or

more points, with the

G/F getting 29 vs. BC.

goals, which is tied for

the most by a player in an ACC game this

year, Nolley also had

Making 12 field

LAST TIME OUT

- Tech got up by 12 points in the first half, then got down by four with a minute to go but got it to OT. However, it fell to BC by four.
- The Hokies controlled the paint, outscoring the Eagles 34-22, but allowed 11 3-pointers and 26 trips to the free-throw line for BC.

Schedule

NOVE	MEBER	
5	AT CLEMSON* (ESPNU)	W, 67-60
8	COPPIN STATE (ACCNX)	W, 74-42
13	USC UPSTATE (ACCNX)	W, 80-57
16	LEHIGH (ACCNX)	W, 79-53
20	DELAWARE STATE (ACCNX)	W, 100-64
25	(1) vs. No. 3/3 MICHIGAN STATE (ESPN2)	W, 71-66
26	(1) vs. [RV/] DAYTON (ESPN)	L, 89-62
27	(1) vs. BYU (ESPN2)	L, 90-77

DECEMBER

6	No. 10/8 Duke* (ACCN)	L, 77-63
11	Chattanooga (accn)	W, 63-58
15	GARDNER-WEBB (ACCNX)	W, 73-46
21	VMI (ACCN)	W, 64-55
29	MARYLAND EASTERN SHORE (RSN)	W, 92-37

IANUARY

2/1110	7 4 1 4 1	
4	AT No. 19/19 VIRGINIA* (RSN)	L, 65-39
7	AT SYRACUSE* (ACCN)	W, 67-63
11	NC State* (rsn)	W, 72-58
14	at Wake Forest* (accn)	W, 80-70
18	SYRACUSE* (RSN)	L, 71-69
22	North Carolina* (accn)	W, 79-77 (2OT)
25	AT BOSTON COLLEGE* (ESPNU)	L, 61-56
28	AT MIAMI (FLA.)* (ACCN)	L, 71-61

FEBR	JAKY	
1	No. 5/6 FLORIDA STATE* (RSN)	L, 74-63
4	AT GEORGIA TECH* (ACCN)	L, 57-76
8	Boston College* (RSN) L,	77-73 (OT)
15	PITT* (ACCN)	6 p.m.
19	MIAMI (FLA.)* (RSN)	9 p.m.
22	AT No. 7/7 DUKE* (ESPN2)	8 p.m.
26	[RV/RV] VIRGINIA* (ESPN/ESPN2/ESPNU/ACCN	n) 7 р.м.

MARCH

1	AT No. 5/5 Louisville* (ACCN)	6 р.м.
4	CLEMSON* (ACCN)	7 p.m.
7	at Notre Dame* (accn)	2 р.м.
10-14	(2) vs. tba (espn/espn2/accn)	TBA
	7	4 CLEMSON* (ACCN) 7 AT NOTRE DAME* (ACCN)

- * ACC GAME | AP POLL RANKING/COACHES POLL RANKING
- 1 Maui Jim Maui Invitational (Maui, Hawai'i)
- 2 ACC TOURNAMENT (GREENSBORO, N.C.)

VIRGINIA TECH CONTACT INFO

Lance Dozier | Phone: (507) 993-1898 | Email: lance17@vt.edu Assistant Director, Strategic Communications Matt Johnson | Phone: (336) 692-2690 | Email: mattj3@vt.edu Student Assistant, Strategic Communications

Social









@HokiesMBB



Key Information Game 25 - Pitt

AP Top 25 Poll - Week 15

Feb. 10 | Opponents in italics

	1 - 1 - 1 - 1 - 1 - 1 - 1		
#	Team (1st place)	Record	Points
1	Baylor (48)	21-1	1583
2	Gonzaga (15)	25-1	1546
3	Kansas (1)	20-3	1450
4	San Diego State	24-0	1422
5	Louisville	21-3	1331
6	Dayton	21-2	1255
7	Duke	20-3	1211
8	Florida State	20-3	1170
9	Maryland	19-4	1057
10	Seton Hall	18-5	1013
11	Auburn	21-2	998
12	Kentucky	18-5	853
13	Penn State	18-5	787
14	West Virginia	18-5	721
15	Villanova	17-6	581
16	Colorado	19-5	567
17	Oregon	18-6	497
18	Marquette	17-6	425
19	Butler	18-6	414
20	Houston	19-5	402
21	lowa	17-7	374
22	Illinois	16-7	235
23	Creighton	18-6	213
24	Texas Tech	15-8	169
25	LSU	17-6	160

Receiving Votes: *Michigan State 124*, Rhode Island 57, UNI 44, BYU 43, Arizona 34, Purdue 27, Ohio State 14, Cincinnati 6, Stephen F. Austin 6, Michigan 3, Rutgers 2, East Tennessee State 2, *Virginia 2*, Winthrop 1, Wright State 1

Coaches' Top 25 Poll - Week 15

Feb. 10 | Opponents in italics

	1 - F F		
#	Team (1st place)	Record	Points
1	Baylor (19)	21-1	786
2	Gonzaga (13)	25-1	776
3	Kansas	20-3	715
4	San Diego State	24-0	712
5	Louisville	21-3	667
6	Dayton	21-2	640
7	Duke	20-3	611
8	Florida State	20-3	560
9	Maryland	19-4	548
10	Seton Hall	18-5	502
11	Auburn	21-2	498
12	Kentucky	18-5	404
13	Penn State	18-5	392
14	West Virginia	18-5	380
15	Colorado	19-5	277
16	Villanova	17-6	265
17	lowa	17-7	218
18	Oregon	18-6	210
19	Houston	19-5	209
20	Butler	18-6	173
21	Creighton	18-6	170
22	Marquette	17-6	141
23	Illinois	16-7	115
24	Texas Tech	15-8	92
25	Michigan State	16-8	88

Receiving Votes: LSU 81, Arizona 53, Ohio State 20, UNI 20, Rhode Island 18, BYU 17, Purdue 14, Rutgers 9, Saint Mary's 7, Michigan 6, Cincinnati 2, East Tennessee State 1, Yale 1, Oklahoma 1, Tulsa 1

GE	NERAL INFORMATION	NC					
Uni	versity Name						Virginia Tech
Loc	ation						Blacksburg, Va.
Fou	nded						
Enro	ollment						34,000
Pres	sident						Dr. Timothy Sands
Dire	ector of Athletics						Whit Babcock
Nicl	kname						Hokies
Mas	scot						Hokie Bird
Cold	ors					Cl	hicago Maroon and Burnt Orange
Affil	lliation						NCAA Division I
Con	ference						Atlantic Coast
Hor	ne Court						Cassell Coliseum
Cap	acity						9,275
INIE	ORMATION						
							26-9
							12-6 (5th in ACC)
							1/4
	-						4/5
		_					, 2 redshirts, 1 transfer, 1 walk-on)
INCV	vcorriers	•••••	••••••	•••••	•••••	(4 116311111611	, 2 reasilitis, 1 transier, 1 wark-on
ST/							
							like Young (Emery & Henry, 1986)
							14-10 / First season
							313-254 / 18 years
							Chester Frazier (Illinois, 2009)
							. Antwon Jackson (Pikeville, 1993)
							Christian Webster (Harvard, 2013)
							Ballein (Virginia Tech, 1990, 1995)
							Kevin Giltner (Wofford, 2012)
			-				Matt Olinger (Liberty, 2007)
	•					•	an Nadeau (Michigan State, 2016)
							Hisham Ziyout (Salisbury, 2015)
							Ace Custis (Virginia Tech, 1997)
							David Land (App State, 2011)
							Garnes (Virginia Tech, 1994, 1996)
							Chakiris Moss (Greensboro, 2013)
Adr	ninistrative Assistan	t	•••••	•••••		Isabelle Sc	chneiderman (Virginia Tech, 2019)
Ro	STER						
No.	Name	Pos.	Ht.	Wt.	CI.	Hometown	High School/Last School
0	Hunter Cattoor	G	6-3	205	Fr.	Orlando, Fla.	Bishop Moore
1	Isaiah Wilkins	G	6-4	225	So.	Winston-Salem, N.C.	Mount Tabor
2	Landers Nolley II	G/F	6-7	225	r-Fr.	Atlanta, Ga.	Langston Hughes
3	Wabissa Bede	G	6-0	200	Jr.	North Andover, Mass.	Cushing Academy
4	Nahiem Alleyne	G	6-3	195	Fr.	Buford, Ga.	Mountain View
10	Jonathan Kabongo	G	6-4	195	So.	Toronto, Canada	Thornlea Secondary
11	Brendan Palmer	G	6-4	195	So.	Winston-Salem, N.C.	Forsythe Country Day
13	Grant Yates	F	6-8	210	So.	Gainesville, Va.	Battlefield/Christopher Newport
14	P.J. Horne	F	6-6	225	Jr.	Tifton, Ga.	Tift County
15	Jalen Cone	G	5-10	170	Fr.	Walkertown, N.C.	Walkertown
21	John Ojiako	F	6-10	240	Fr.	Lagos, Nigeria	Admiral Farragut
22	Keve Aluma	F	6-9	240	Jr.	Berlin, Md.	Stephen Decatur/Wofford
23	Tyrece Radford	G	6-1	205	r-Fr.	Baton Rouge, La.	McKinley
24	Branden Johnson	F	6-8	230	Gr.	Garfield Heights, Ohio	Garfield Heights/Alabama St.
	_	_					

PRONUNCIATIONS

25 Ryan Payne

Nahiem Alleyne	na-HEEM ah-LEAN
Keve Aluma	Kev-aye
Wabissa Bede	wa-BEE-sah BEE-dee
Hunter Cattoor	cuh-TOUR

Jonathan Kabongo	kuh-BONGO
Landers Nolley II	NAH-lee
John Ojiako	OH-gee-ah-co
Tyrece Radford	TIE-reese

Hanover



F 6-8 220 Jr. Mechanicsville, Va.

Game 25 - Pitt General Notes



2019-20 ACC Standings

# 1. 2.	Team No. 5/5 Louisville No. 7/7 Duke	Overall 21-4 21-3	12-2 11-2	Pct. .840 .875
4.	No. 8/8 Florida State [RV/RV] Virginia	20-4 16-7	10-3 8-5	.833
5.	Syracuse	14-10	7-6	.583
6. 7.	NC State Notre Dame	16-8 15-9	7-6 6-7	.667 .625
8.	Pitt	15-10	6-8	.600
	Georgia Tech	12-13	6-8	.480
	Boston College Clemson	12-13 12-12	6-8 6-8	.480
	Virginia Tech	14-10	5-8	.583
	Wake Forest	11-13	4-10	.458
14.	Miami (Fla.)	12-12	4-10	.500
	North Carolina	10-14	3-10	.417

2019-20 Preseason ACC Coaches' Poll

#	Team (First-place votes)	Points
1.	Duke (51)	1564
2.	North Carolina (19)	1493
3.	Louisville (29)	1448
4.	Virginia (12)	1405
5.	Florida State	1157
6.	NC State	1038
7.	Notre Dame	915
8.	Syracuse	910
9.	Miami (Fla.)	768
10.	Pitt	577
11.	Clemson	564
12.	Georgia Tech	437
13.	Boston College	382
14.	. Virginia Tech	334
15.	Wake Forest	328

Preseason All-ACC Team

First Team

Jordan Nwora, Louisville, 95 Tre Jones, Duke, 89 Cole Anthony, North Carolina, 81 John Mooney, Notre Dame, 51 Mamadi Diakite, Virginia, 49

Second Team

Markell Johnson, NC State, 39 Vernon Carey Jr., Duke, 19 Chris Lykes, Miami, 18 Garrison Brooks, North Carolina, 11 Trent Forrest, Florida State, 11

Preseason ACC Freshman of the Year

Cole Anthony, North Carolina, 89 Vernon Carey Jr., Duke, 8 Wendell Moore Jr., Duke, 5 Casey Morsell, Virginia, 3 Cassius Stanley, Duke, 3 Matthew Hurt, Duke, 3

Preseason ACC Player of the Year

Jordan Nwora, Louisville, 55 Cole Anthony, North Carolina, 31 Tre Jones, Duke, 19 John Mooney, Notre Dame, 3 Mamadi Diakite, Virginia, 2 Markell Johnson, NC State, 1

A WIN WOULD

- Snap the Hokies' five-game losing streak and extend their winning streak over Pitt to five games.

 Parach as a holiday Young la furth via a you Pitt and

 On the street of the stre
- Be Tech coach Mike Young's first win over Pitt and Jeff Capel.
- Make the Hokies 11-4 at home and 3-4 at home in ACC games.

THERE IT GOES

- Entering their most recent game, the Hokies were 7-0 when out-rebounding their opponent.
- But this past Saturday they out-rebounded Boston College 33-32 and ended the contest with a loss, marking its first loss this season when out-rebounding an opponent.
- All nine players that played in the game for Tech had a rebound and Landers Nolley turned in a career high with 11 boards, including three offensive.

PRETTY RARE

- Tech, which is averaging 70 points per game, is now 8-2 when it scores 70 or more.
- The Hokies scored 70-plus versus Boston College this past Saturday and loss, marking their first time doing so since Nov. 27 when they took on BYU at the Maui Jim Maui Invitational in a 90-77 setback.

DÉJÀ VU

- The Hokies played Boston College twice this season and in each game they got out to a double-digit lead and would eventually lose it in two defeats.
- In the first matchup in Chestnut Hill last month, Tech went up 10 points at the eight-minute mark in the first half, while the second contest in Blacksburg last Saturday was a 12-point advantage at the 13-minute mark of the first half.
- But it has happened more than twice this year, as Tech got up 12 versus Duke at home in December at the 12-minute mark in the first half and would fall in the end as well.

STEPPING UP

- Guard Tyrece Radford has been putting together his best stretch yet, leading the Hokies in scoring three of their last four games since Miami (Fla.) on Jan. 28 in Coral Gables.
- Radford has been well above his averages over the last four games, especially in scoring, with being more aggressive (hence the uptick in attempts).

Player	PPG	FG%	FGA
Tyrece Radford (First 20 Gs)	8.4	64.1	6.1
Tyrece Radford (Last 4 Gs)	16.0	65.1	10.8

CHECKING IN ON NET

- The NET rankings came out on Monday, Dec. 16 and the Hokies were at No. 62. Tech is 2-5 against quadrant I teams this year and went 4-9 last year.
- Tech's best win of the season came against then-No. 3/3 Michigan State, which ranks 11th in NET.
- As of Friday, Feb. 14, Tech sits at No. 76.
- Last season, the Hokies, after making a run to the Sweet 16, finished in the final NET rankings at 12.
- Ironically, Wofford, which was coached by Mike Young, came in two spots below at No. 14.

DISHIN' IT OUT

- Tech's Wabissa Bede has showed his flashes of being one of the better point guards in the land, racking up seven games of owning eight or more assists this season.
- The mark makes him one of only seven high-major players to do so, and is one of only two in the ACC. He is tied for 18th nationally among all DI players.

Player	8+ AST G
Zavier Simpson (Michigan)	13
Charlie Moore (DePaul)	10
Ashton Hagans (Kentucky)	9
Kendric Davis (SMU)	9
Markell Johnson (NC State)	8
Cam Mack (Nebraska)	8
Wabissa Bede (Virginia Tech)	7
Marcus Carr (Minnesota)	7
Tyrese Haliburton (Iowa State)	7

DIAPER DANDIES

- The ACC has arguably the best two scorers in the nation among the freshman class, with Duke and Tech being in the mix.
- The Hokies' Landers Nolley and the Blue Devils' Vernon Carey Jr. are in the top five.

Player	PPG	PTS	GP
Anthony Edwards (Georgia)	19.5	468	24
Landers Nolley (Virginia Tech)	17.7	424	24
Vernon Carey Jr. (Duke)	17.5	419	24
Isaiah Stewart (Washington)	17.2	430	25
Jordyn Adams (Austin Peay)	17.0	441	26

GET IT GOING FROM DOWNTOWN

- Tech is one of the better shooting teams from beyond the arc in the country and a big reason why is because multiple guys that can stroke it.
- Tech ranks 15th nationally in 3-point field goals made per game with 9.8 and is one of only four schools in a high-major conference to average 9.5 or more makes a game.

Team	3FG	3PG	G
Alabama	256	10.7	24
Marquette	244	10.2	24
Notre Dame	236	9.8	24
Virginia Tech	235	9.8	24

BENCH MAKING STRIDES

- After Tech's bench was essentially non-existent versus Chattanooga on Dec. 11 (season-low five points), it woke up and ripped off three straight games of scoring 30 or more points on Dec. 15, 21 and 29.
- During that stretch, the Hokies' reserves averaged
 40.3 points per game after scoring a combined 121 points, including tying a season-high 49 vs. UMES.
- Tech's bench is made up of four players, with three of the four being freshmen.
- In ACC play, the Hokies' bench is averaging 18.5 points per game, with an ACC-high of 32 points at Boston College on Jan. 25. But they just had nine points in their last outing versus Boston College.



General Notes Game 25 - Pitt

LAST TIME TEAM...

Tech scored 100 points and won: 103-79, vs. Washington, 11-17-17

Tech scored 100 points and lost: 100-104 2OT vs. Maryland, 2-27-10

Tech played in overtime: 79-77, 2OT, vs. North Carolina, 1-22-20

Tech played in consecutive overtime games: 82-77 vs. UAB, 11-28-15 & 79-81 vs. Northwestern. 12-1-15

Tech played 2 OT: 79-77, 2OT, vs. North Carolina, 1-22-20

Tech played 3 OT: 86-90 at WVU, 2-2-83 Tech scored 100+ points: 100-64 vs. Delaware State, 11-20-19

Tech scored 90-99 points: 92-37 vs. Maryland Eastern Shore, 12-29-19

Tech scored 80-89 points: 80-70 at Wake Forest, 1-14-20 Tech scored 70-79 points: 73-77 vs. Boston College, 2-8-20

Tech scored 60-69 points: 63-74 vs. No. 5/6 Florida State, 2-1-20

Tech scored 50-59 points: 56-76 at Georgia Tech, 2-4-20 Tech scored 40-49 points: 47-24 at NC State, 2-2-19

Tech scored 30-39 points: 39-65 at No. 19/19 Virginia, 1-4-20

Tech scored 20-29 points: 27-40 at McGuire Hospital, 2-2-46 Tech scored 10-19 points: 16-45 at Virginia, 1-30-39

Tech scored less than 10 points: 9-29 vs. North Carolina, 1-12-35

Tech allowed 100+ points: 82-103 at North Carolina, 1-21-19 Tech allowed 90-99 points: 77-90 vs. BYU, 11-27-19

Tech allowed 80-89 points: 62-89 vs. Dayton, 11-26-19

Tech allowed 70-79 points: 73-77 vs. Boston College, 2-8-20 Tech allowed 60-69 points: 56-61 at Boston College, 1-25-20

Tech allowed 50-59 points: 72-58 vs. NC State, 1-11-20
Tech allowed 40-49 points: 73-46 vs. Gardner-Webb, 12-15-19
Tech allowed 30-39 points: 92-37 vs. Maryland Eastern Shore, 12-29-19

Tech allowed 20-29 points: 47-24 at NC State, 2-2-19 Tech allowed 10-19 points: 60-19 vs. Lynchburg College, 1-9-46 Tech allowed less than 10 points: 28-9 vs. Hampden-Sydney, 1-17-23

Tech scored at least 60 points in a half: 66, 2nd half, vs. The Citadel, 11-12-17

Largest margin of victory: 83 points vs. Randolph Macon Academy, 87-4, 1-10-1911 Largest margin of victory in an ACC game: 29 points vs. Wake Forest, 94-65, 1-15-11

Tech defeated a ranked opponent on the road: 47-24 at No. 23/22 NC State, 2-2-19 Tech defeated a ranked opponent at home: 77-72 vs. No. 3/2 Duke, 2-26-19

Tech defeated a ranked opponent on a neutral court: 71-66 vs. No. 3 Michigan State, 11-25-19, Maui

Tech defeated a defending national champion: 80-69 vs. North Carolina, 1-22-18
Tech held opponent without a double-figure scorer: 65-47 vs. Miami, ACC Tournament, 3-12-09

No Tech player scored in double figures: 41-57 vs. Temple, 2-25-96

Tech had six players score in double figures: at Boston College, 2-25-17 Tech had seven players score in double figures: vs. The Citadel, 12-17-16 Tech did not make a 3-point field goal: at Providence, 2-1-03

Tech's opponent did not make a 3-point field goal: at NC State, 2-10-10 Tech did not shoot a free throw in the first half: vs. No. 5/6 Florida State, 2-4-20

Tech did not shoot a free throw in the second half: vs. Virginia, 12-5-10

Tech's opponent did not shoot a free throw: vs. VMI, 12-21-19 Tech held an opponent under 10 points in a half: 9 points, vs. Eastern Michigan, 12-22-11

Tech held an opponent under 20 points in a half: 12 points, vs. Coppin State , 11-8-19

Tech had double figures in blocked shots: 13, 87-82, vs. West Virginia, 11-12-13 Tech came back from a double-figure deficit to win: 12 points vs. North Carolina, 1-22-20

Lost a double-digit lead: 12 points vs. Boston College, 2-8-20
Tech led by 20 or more points at half time of a game: 23 points vs. Maryland Eastern Shore, 12-29-19
Tech had 20-29 assists in a game: 20 vs. Maryland Eastern Shore, 12-29-19

Tech had 30 or more assists: 36 vs. The Citadel, 11-12-17 Tech won a neutral-court game (no tourney): 73-61 vs. Washington (Atlantic City, N.J.), 12-15-18 Tech held a team under 20 percent from the field: 16.7% at NC State, 2-2-19

Tech won an NCAA Tournament game: 67-58 vs. Liberty (NCAA Tournament), 3-24-19

LAST TIME PLAYER...

A Tech player recorded a triple-double: Chris Clarke (13 pts./12 rebs./10 ast.) vs. The Citadel, 12-17-16 Two Tech players recorded double-doubles in a game: Kerry Blackshear Jr. (22 pts./15 rebs.) & Chris Clarke (15 pts./10 rebs.) vs. The Citadel, 11-12-17

Two Tech players recorded double-doubles in consecutive games: vs. UNC, ACC Tournament, 3-13-09 and vs. Duquesne, NIT, 3-18-09

Tech player had five or more steals: Nickeil Alexander-Walker (6) vs. Miami (Fla.), 1-30-19 Tech player had 10 or more assists in a game: Wabissa Bede (10) vs. Delaware State, 11-20-19

Tech player had 20 or more rebounds in a game: Jeff Allen (21) vs. Longwood, 12-14-08

Two Tech players had double figures in rebounds: Kerry Blackshear Jr. (15 rebs.) & Chris Clarke (10 rebs.) s. The Citadel, 11-12-17

Two Tech players had five or more assists: Wabissa Bede (6) & Tyrece Radford (5) vs. UMES 12-29-19 Three Tech players had five or more assists: Chris Clarke (10) Justin Robinson (6), Seth Allen (6) vs. The

Four Tech players had five or more assists: Kerry Blackshear (8), Devin Wilson (7), Justin Robinson (7), Chris Clarke (5) vs. The Citadel, 11-12-17

Three Tech players had five or more 3-pointers: Nahiem Alleyne (5), Jalen Cone (5), Isaiah Wilkins (5) vs. Delaware State, 11-20-19

Two Tech players scored 20 or more points: Landers Nolley II (21 points) & Tyrece Radford (21 points) at

Three Tech players scored 20 or more points: Nickeil Alexander-Walker (25 points), Ahmed Hill (23 points) and Justin Robinson (23 points) vs. Purdue, 11-18-18

Same two Tech players scored 20 or more points in consecutive games: Nickeil Alexander-Walker & Kerry Blackshear Jr., 11-10 & 11-12-17
Tech freshman scored 20 or more points in a game: 24, Tyrece Radford, at Miami (Fla.), 1-28-20

Two Tech freshmen scored in double figures in a game: Landers Nolley (29 points), Nahiem Alleyne (16)

and Tyrece Radford (10) vs. Boston College, 2-8-20 Three Tech freshmen scored in double figures in a game: Landers Nolley (29 points), Nahiem Alleyne (16) and Tyrece Radford (10) vs. Boston College, 2-8-20

Four Tech freshmen scored in double figures in a game: Landers Nolley II (21 points), Tyrece Radford (21) Jalen Cone (15) and Nahiem Alleyne (10) at Wake Forest, 1-14-20

Tech player scored 30-39 points in a game: 30, Landers Nolley at Clemson, 11-5-19

Tech player scored 40-49 points in a game: 41, Dorenzo Hudson vs. Seton Hall, 1-2-10 Tech player scored 50+ points in a game: 51, Bimbo Coles vs. Southern Miss., 2-6-88

Tech player had consecutive double-doubles: Kerry Blackshear Jr., 2-18-19, 2-23-19 & 2-26-19 Tech player had three consecutive double-doubles: Kerry Blackshear Jr., 2-18-19, 2-23-19 & 2-26-19 Tech freshman had consecutive double-doubles: Kerry Blackshear Jr., 12-13-15 & 12-19-15

Tech allowed a triple-double: Dennis Smith Jr. (27 pts., 11 rebs., 11 assists), at NC State, 1-4-17 Tech had a walk-on score in double figures: Christian Beyer, 13 pts., vs. Alabama A&M, 12-14-14

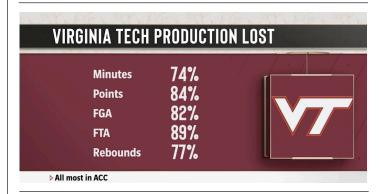
What's a Hokie?



The answer leads all the way back to 1896 when Virginia Agricultural and Mechanical College changed its name to Virginia Polytechnic Institute. With the change came the necessity for writing a new cheer and a contest for such a purpose was held by

Senior O.M. Stull won first prize for his "Hokie" yell which is still used today. Later, when asked if "Hokie" had any special meaning, Stull explained the word was solely the product of his imagination and was used only as an attention-getter for his yell. It soon became a nickname for all Tech teams and for those people loyal to Tech athletics.

The official university school colors - Chicago Maroon and Burnt Orange - also were introduced in 1896. The colors were chosen by a committee because they made a 'unique combination' not worn elsewhere at the time. The official definition of "hokie" is "a loyal Virginia Tech Fan".



'19 CLASS OF HIGH-MAJOR COACHES

- Out of the seven high-major conferences (ACC, American, BIG EAST, B1G, Big 12, Pac-12 and SEC), there are 14 new head coaches for the 2019-20 season.
- Virginia Tech coach Mike Young is just one of six coaches that were a mid-major coach to jump up to the big leagues, joining Alabama's Nate Oats (Buffalo), Arkansas' Eric Musselman (Nevada), Tulane's Ron Hunter (Georgia State) and Washington State's Kyle Smith (San Francisco).
- · Of the 14 new coaches, Young was the longest-tenured coach to leave, following his 17-year stint as the head guy at Wofford.
- The NBA saw three of its coaches jump into the college ranks, with Michigan's Juwon Howard (Miami Heat), Nebraska's Fred Hoiberg (Chicago Bulls) and Vanderbilt's Jerry Stackhouse (Memphis Grizzlies).
- In this cycle, only one assistant coach was promoted from within and that was Temple's Aaron McKie, who served as an assistant under Fran Dunphy for five seasons in Philadelphia.
- While former Hokie coach Buzz Williams, who is now at Texas A&M, was one of just two coaches this offseason to jump ship and go high-major for high-major, with UCLA's Mick Cronin (Cincinnati) being the other.
- A full breakdown of the 14 coaches this cycle is below, with the SEC welcoming the most among the seven leagues with four. The Big 12 was the lone conference not to have a new head coach this offseason.

School	Name	Previous Team
Alabama	Nate Oats	Buffalo (HC)
Arkansas	Eric Musselman	Nevada (HC)
Cal	Mark Fox	*Georgia (HC)
Cincinnati	John Brannen	Northern Kentucky (HC)
Michigan	Juwon Howard	Miami Heat (NBA Assistant)
Nebraska	Fred Hoiberg	Chicago Bulls (NBA HC)
St. John's	Mike Anderson	Arkansas (HC)
Temple	Aaron McKie	Temple (Assistant)
Texas A&M	Buzz Williams	Virginia Tech (HC)
Tulane	Ron Hunter	Georgia State (HC)
UCLA	Mick Cronin	Cincinnati (HC)
Vanderbilt	Jerry Stackhouse	Memphis Grizzlies (NBA Assistant)
Virginia Tech	Mike Young	Wofford (HC)
Washington State	Kyle Smith	San Francisco (HC)

^{*} Coach Mark Fox last coached Georgia in 2017-18.



Game 25 - Pitt General Notes

RECORD WHEN...

Leading at the half:	11-4
Trailing at the half:	3-6
Tied at the half:	0-0
Playing Overtime:	1-1
Shooting 50% or better:	2-1
Shooting between 40-49.9%:	6-7
Shooting less than 40%:	5-2
Opponents shoot 50% or better:	0-3
Opponents shoot less than 50%:	14-7
VT outrebounds its opponent:	7-1
Opponent outrebounds VT:	7-9
Teams are tied in rebounds:	0-0
VT shoots 70% FT or better:	9-2
VT shoots less than 70% FT:	5-8
Scoring less than 50 points:	0-1
Scoring 50-59 points:	0-2
Scoring 60-69 points:	4-5
Scoring 70-79 points:	6-2
Scoring 80-89 points:	2-0 2-0
Scoring 90 or more points:	
Allowing less than 30 points:	0-0
Allowing 30-39 points:	1-0 2-0
Allowing 40-49 points:	
Allowing 50-59 points:	5-0 4-2
Allowing 60-69 points:	. –
Allowing 70-79 points: Allowing 80-89 points:	3-5 0-1
Allowing 90 or more points:	0-1
	2-3
Game decided by 1-4 points or OT: Game decided by 5-10 points:	2-3 5-1
	7-6
Game decided by 11+ points: Playing in the morning:	0-0
Playing at night:	9-4
Playing in the afternoon:	5-6
Playing on Monday:	1-0
Playing on Tuesday:	3-3
Playing on Wednesday:	3-3 4-1
Playing on Thursday:	0-0
Playing on Friday:	1-1
Playing on Saturday:	3-5
Playing on Sunday:	2-0
Playing in November:	6-2
Playing in December	4-1
Playing in January	4-1
Playing in February	0-3
Playing in March	0-0
naying in March	0-0

TEAM AVERAGES

- Of the 14 categories below, the Hokies own nine to their name, with the most glaring being assists a game (+2.4) and 3-point % (+5.4).
- On the other hand, the Panthers are better at causing havoc defensively, tallying more blocks (+0.7) and steals (+1.8) per game.

	Patt	V /
KenPom Ranking	95	97
Points per game	66.2	70.0
Field-goal percentage	41.1	43.1
3-point percentage	30.3	35.7
Free-throw percentage	72.1	69.2
Rebounds per game	34.7	34.8
Assists per game	12.7	15.1
Blocks per game	3.5	2.8
Steals per game	7.6	5.9
Points allowed per game	63.8	64.9
Defensive field-goal perentage	41.9	41.7
Defensive 3-point percentage	35.9	32.3
Rebound margin	-1.2	-0.8
Assist/turnover ratio	1.1	1.5

LAST TIME OUT VS. PITT



Official Basketball Box Score -- Game Totals -- Final Statistics
Virginia Tech vs Pitt
02/16/19 4:30 pm at Petersen Events Center (Pittsburgh, Pa.)



Virginia Tech 70 • (20-5, 9-4 ACC)

			Total	3-Ptr		Rel	ooun	ds .							
##	Player		FG-FGA	FG-FGA	FT-FTA	Off	Def	Tot	PF	TP	Α	TO	Blk	Stl	Min
24	Kerry Blackshear Jr.	f	8-9	3-3	10-11	6	3	9	4	29	3	3	0	0	39
42	Ty Outlaw	f	3-6	1-3	0-0	0	9	9	2	7	0	1	0	1	37
03	Wabissa Bede	g	1-4	0-2	0-2	0	1	1	3	2	7	3	1	2	33
04	N. Alexander-Walker	g	2-5	1-2	4-8	0	1	1	4	9	3	3	0	1	17
13	Ahmed Hill	g	4-11	2-6	4-5	0	4	4	4	14	0	3	0	1	33
01	Isaiah Wilkins		1-3	1-3	0-0	0	1	1	2	3	0	0	0	0	16
10	Jonathan Kabongo		2-3	2-2	0-0	0	2	2	3	6	1	0	0	1	13
14	P.J. Horne		0-0	0-0	0-0	0	0	0	2	0	0	1	0	0	12
	Team					0	0	0							
	Totals		21-41	10-21	18-26	6	21	27	24	70	14	14	1	6	200

FG % 1st Half: 9-20 45.0% 2nd half: 12-21 57.1% Game: 21-41 51.2% Deadball 8FG % 1st Half: 4-11 36.4% 2nd half: 6-10 60.0% Game: 10-21 47.6% Rebounds FT % 1st Half: 9-13 69.2% 2nd half: 9-13 69.2% Game: 18-26 69.2%

Pitt 64 • (12-14,2-11 ACC)

			Total	3-Ptr		Rel	ooun	ıds							
##	Player		FG-FGA	FG-FGA	FT-FTA	Off	Def	Tot	PF	TP	Α	TO	Blk	Stl	Min
15	Chukwuka,Kene	f	2-3	0-0	1-3	2	1	3	4	5	0	2	0	0	18
01	Johnson, Xavier	,	5-9	2-4	6-9	1	2	3	4	18	5	5	0	0	26
02	McGowens,Trey	9	4-6	2-4	0-2	0	2	2	3	10	2	2	0	2	36
05	Toney, Au'Diese	,	2-4	0-1	1-2	1	3	4	3	5	1	0	0	2	37
11	N'Dir,Sidy	9	2-9	0-5	8-9	1	5	6	2	12	3	2	1	3	38
03	Ellison,Malik		0-0	0-0	0-0	0	0	0	1	0	0	1	0	0	2
04	Wilson-Frame, Jared		3-8	1-6	0-0	1	2	3	1	7	0	2	0	0	23
13	Davis,Khameron		2-4	1-2	2-2	0	1	1	2	7	0	1	0	0	13
21	Brown,Terrell		0-0	0-0	0-0	0	0	0	2	0	0	0	1	0	7
	Team					0	2	2							
	Totals	T	20-43	6-22	18-27	6	18	24	22	64	11	15	2	7	200

FG % 1st Half: 8-20 40.0% 2nd half: 12-23 52.2% Game: 20-43 46.5% Deadball 3FG % 1st Half: 4-10 40.0% 2nd half: 2-12 16.7% Game: 6-22 27.3% Rebounds FT % 1st Half: 6-7 85.7% 2nd half: 12-20 60.0% Game: 18-27 66.7%

Officials: Bill Covington, Jr., Mike Roberts, Jerry Heater Technical fouls: Virginia Tech-None. Pitt-None.

Attendance: 10289

Score by periods	1st	2nd	Total
Virginia Tech	31	39	70
Pitt	26	38	64

Last FG - VT 2nd-02:13, UP 2nd-00:13. Largest lead - VT by 12 2nd-04:58, UP by 2 1st-17:48. VT led for 36:16. UP led for 01:41. Game was tied for 02:03.

Score tied - 2 times.

Lead changed - 5 times.

LAST TIME OUT VS. PITT

- Now with the Florida Gators, Kerry Blackshear Jr. put together one of his best games as a Hokie with 29 points and nine rebounds in a near double-double effort, leading Tech to a six-point road win at Pitt.
- One of the major reasons the Hokies won was because of their effectiveness from downtown, as they hit 10 from 3 and shot 47 percent, while the Panthers only shot 27 percent and made six triples.
- Pitt won the battle in most of the specialty stat categories, owning the paint (24-16), transition (12-2) and bench points (14-9) to keep it close.
- Tech guard Wabissa Bede, who is the lone returning starter for Tech from this game, dished out a game-high seven assists and chipped in two points.

SCOUTING PITT

- The Panthers are coming off a 20-point loss at home to Clemson (12-12, 6-8) on Wednesday, falling 72-52 to snap their four-game home winning streak. The 52 points marked their fewest since Dec. 6 (Louisville). Pitt had two players score in double figures Justin Champagnie (11 points) and Toney Au'Diese (10).
- Jeff Capel enters his second season as the head coach in Pittsburgh, following a seven-year stint as an assistant at Duke where helped the Blue Devils to a national title in 2015. With the Panthers, Capel led Pitt to an eight-game win improvement his first year.
- Pitt is paced by Xavier Johnson, who averages a top-50 assists per game mark nationally and is fifth-best in the ACC with a 5.2 clip. He can score, too, averaging the third-most points on the team with 11.8 and has scored in double figures in three of his last four games.
- A few things the Panthers do well are committing very few fouls a game, ranking 39th in the country and sixth in the ACC with 15.4, and their turnover margin (3.7) ranks 21st nationally and second in the league.



General Notes Game 25 - Pitt

THE ONE & ONLY, THE YOUNG HOKIES

- Only one team nationally has four freshmen that are averaging over 7.4 points per game (minimum 10 games played) and that would be Tech.
- The Hokies are led by Landers Nolley (17.7 ppg), Tyrece Radford (9.6) Nahiem Alleyne (9.5) and Jalen Cone (7.4).

WELL DONE, NAW

• Former Hokie and New Orleans Pelicans' Nickeil Alexander-Walker has been name to Team World in the 2020 NBA Rising Stars Game, which he will play on Valentine's Day in Chicago.

COMEBACK KIDS

- Though it's been painful on the fans, with all the ups and downs that come with digging yourself out of a hole, the Hokies have found a way to do so in three of their last four ACC wins, facing double-digit deficits in three of those games and completing the comeback.
- The Hokies came back from a 12-point disadvantage against North Carolina. And then previously double-digit deficits two games in a row (at 'Cuse, vs. NC State), marking the first time doing so since 2017.
- Tech trailed 10-0 to start the NC State contest, then ripped off a 13-0 run to take a lead it would not relent.
- Earlier in the week at Syracuse, the 11-point deficit was Tech's largest comeback of the season and marked its biggest comeback since Nov. 18, 2018 versus then-No. 23 Purdue (12 points).
- The last time Tech had consecutive games of trailing by 10 or more and coming back to win was on Feb. 12, 2017 versus Virginia (14 points) and Feb. 14, 2017 against Pitt (13).

NORTH CAROLINA WIN TIDBITS

- Marked Tech's second straight win over North Carolina in Blacksburg for just the second time in school history and first since 1917 and 1919.
- Marked Tech winning two out of its last three versus Carolina for the first time since 2006-07.
- Made Coach Young 2-2 record against the Tar Heels and Roy Williams.
- Gave the Hokies a 5-3 start to ACC play, marking the eighth time they have won five or more of their first eight league games since they joined the ACC.
- But, it was just the second time they've won at least five games through their first eight ACC contests over the last nine years (2011-present), with it happening last year with a 6-2 start.

RECAPPIN' NORTH CAROLINA

- Numerous players stood out for the Hokies vs. UNC, coming up big in clutch moments, as Carolina, which led for most of the game (39 minutes), let Tech take the lead in the first half (7-minute mark) and not again until the second overtime.
- But it took quite a bit to just even get to overtime, as Tech was trailing by seven points with four minutes left in regulation and held UNC to just one point those four minutes.
- Jalen Cone hit back-to-back 3-pointers to cut it one with three minutes to go and Carolina hit one free throw, setting up P.J. Horne to be the hero and make both from the line with 13 seconds left.
- Trailing by two with 40 seconds left in the first overtime, Tech's Landers Nolley drove and got a shot in the lane to fall to tie it up for overtime No. 2.
- Nolley would answer again to tie the game up with 23 seconds in the second OT with a reverse layup, then Tyrece Radford followed with a floater in the lane to make win it (0.4 seconds left).

OVERTIME HISTORY LESSON

- With the Hokies playing in their first overtime game in 2019-20, it had been a while since they last played some 'free basketball.'
- The extra session marked the first time Tech played OT since the 2019 ACC Tournament in Charlotte against Florida State, a 65-63 loss.
- When the Tar Heels and Hokies went into double overtime, it marked the first time since 2017 versus Virginia, an 80-78 win, that it went into two OTs.
- And if Tyrece Radford's shot didn't fall, it would've gone into a third overtime for the first time for Tech since 1983, a four-point loss at West Virginia, 90-86.

FLOOR GENERALS

- When you break down the best assist-turnover ratios in the country, the majority of the top marks are players with less than 100 assists.
- Which makes Wabissa Bede's numbers even more impressive, with him sitting fourth nationally, as he is one of only four players nationally to own 100 or more assists and still have a greater average of 3.15.

Player	Α	TO	G	A/T R
Grayson Murphy (Belmont)	161	41	26	3.93
Pierre Crockrell II (Pacific)	100	27	28	3.70
Wabissa Bede (Virginia Tech)	144	43	24	3.35
Malachi Flynn (San Diego St.)	127	38	25	3.34

DON'T MESS WITH 'EM

- Tech is one of just three teams in the ACC to boast three (or more) freshmen that have had a 20-point game, with Landers Nolley (9), Nahiem Alleyne (2) and Tyrece Radford (2).
- The other two schools are Duke (Vernon Carey w/ 10, Cassius Stanley w/ 4, Matthew Hurt w/3, Joey Baker w/ 1) and UNC (Cole Anthony w/ 6, Armando Bacot w/ 3, Brandon Robinson w/3).

STARTERS GAME-BY-GAME

Opponent	Date	Guard	Guard	Guard	Guard	Forward	First off the Bench
Clemson (W, 67-60)	Nov. 5	Wabissa Bede	Hunter Cattoor	Isaiah Wilkins	Landers Nolley II	P.J. Horne	Tyrece Radford
Coppin State (W, 74-42)	Nov. 8	Wabissa Bede	Nahiem Alleyne	Isaiah Wilkins	Landers Nolley II	P.J. Horne	4 players
USC Upstate (W, 80-57)	Nov. 13	Wabissa Bede	Nahiem Alleyne	Tyrece Radford	Landers Nolley II	P.J. Horne	2 players
Lehigh (W, 79-53)	Nov. 16	Wabissa Bede	Nahiem Alleyne	Tyrece Radford	Landers Nolley II	P.J. Horne	3 players
Delaware State (W, 100-64)	Nov. 20	Wabissa Bede	Nahiem Alleyne	Tyrece Radford	Landers Nolley II	P.J. Horne	Isaiah Wilkins
No. 3/3 Michigan St. (W, 71-66)	Nov. 25	Wabissa Bede	Nahiem Alleyne	Tyrece Radford	Landers Nolley II	P.J. Horne	2 players
Dayton (L, 89-62)	Nov. 26	Wabissa Bede	Nahiem Alleyne	Tyrece Radford	Landers Nolley II	P.J. Horne	2 players
BYU (L, 90-77)	Nov. 27	Wabissa Bede	Nahiem Alleyne	Tyrece Radford	Landers Nolley II	P.J. Horne	Hunter Cattoor
No. 10/8 Duke (L, 77-63)	Dec. 6	Wabissa Bede	Nahiem Alleyne	Tyrece Radford	Landers Nolley II	P.J. Horne	3 players
Chattanooga (W, 63-58)	Dec. 11	Wabissa Bede	Nahiem Alleyne	Tyrece Radford	Landers Nolley II	P.J. Horne	2 players
Gardner-Webb (W, 73-46)	Dec. 15	Wabissa Bede	Nahiem Alleyne	Tyrece Radford	Landers Nolley II	P.J. Horne	Hunter Cattoor
VMI (W, 64-55)	Dec. 21	Wabissa Bede	Nahiem Alleyne	Tyrece Radford	Landers Nolley II	P.J. Horne	Hunter Cattoor
UMES (W, 92-37)	Dec. 29	Wabissa Bede	Nahiem Alleyne	Tyrece Radford	Landers Nolley II	P.J. Horne	John Ojiako
No. 19/19 Virginia (L, 65-39)	Jan. 4	Wabissa Bede	Nahiem Alleyne	Tyrece Radford	Landers Nolley II	P.J. Horne	3 players
Syracuse (W, 67-63)	Jan. 7	Wabissa Bede	Nahiem Alleyne	Tyrece Radford	Landers Nolley II	P.J. Horne	Hunter Cattoor
NC State (W, 62-58)	Jan. 11	Wabissa Bede	Nahiem Alleyne	Tyrece Radford	Landers Nolley II	P.J. Horne	2 players
Wake Forest (W, 80-70)	Jan. 14	Wabissa Bede	Hunter Cattoor	Tyrece Radford	Landers Nolley II	P.J. Horne	2 players
Syracuse (L, 71-69)	Jan. 18	Wabissa Bede	Jalen Cone	Tyrece Radford	Landers Nolley II	P.J. Horne	Nahiem Alleyne
North Carolina (W, 79-77 2OT)	Jan. 22	Wabissa Bede	Jalen Cone	Tyrece Radford	Landers Nolley II	P.J. Horne	4 players
Boston College (L, 61-56)	Jan. 25	Wabissa Bede	Jalen Cone	Hunter Cattoor	Isaiah Wilkins	P.J. Horne	3 players
Miami (Fla.) (L, 71-61)	Jan. 28	Wabissa Bede	Nahiem Alleyne	Tyrece Radford	Landers Nolley II	P.J. Horne	2 players
No. 5/6 Florida State (L, 74-63)	Feb. 1	Wabissa Bede	Nahiem Alleyne	Tyrece Radford	Landers Nolley II	P.J. Horne	4 players
Georgia Tech (L, 76-57)	Feb. 4	Wabissa Bede	Nahiem Alleyne	Tyrece Radford	Landers Nolley II	P.J. Horne	2 players
Boston College (L, 77-74 OT)	Feb. 8	Wabissa Bede	Nahiem Alleyne	Tyrece Radford	Landers Nolley II	P.J. Horne	2 players



SOMETHING CLICKED

- When Jalen Cone subbed in at the Carrier Dome on Jan. 7, he caught fire and hasn't slowed down since
- Cone went on to score a career-high 19 points on 5-of-7 shooting, with two four-point plays.
- Before he went scoreless at Miami (Fla.), he averaged 13.7 points and shot 50.0 percent over those six games, way up from his season total of 8.1 points per game and 46.4 percent from the field. He scored in double figures in five of the six games.
- So what clicked? Cone said in his postgame interview on ACC Network at Syracuse that he stayed patient and his confidence grew with each shot after preparing for moments like that.

WEEKLY AWARDS AMONG BEST

• Landers Nolley has won the ACC Freshman of the Week award five times this season, which is the second most among high-major players.

Player	Conf.	Н
Kofi Cockburn (Illinois)	B1G	6
Landers Nolley (VT)	ACC	5
Jeremiah Robinson-Earl (Nova)	BIG EAST	5
Isaiah Stewart (Wash.)	Pac-12	4

FIVE-SPOT

• The Hokies are the only high-major school (87 total) to boast three players that have had at least two games of making five or more 3s, with Jalen Cone, who had six triples vs. UNC on Jan. 22, Nahiem Alleyne and Landers Nolley.

DUO THAT CAN SCORE

- When redshirt freshmen Tyrece Radford and Landers Nolley each dropped 21 points on Wake Forest on Jan. 14, it marked the first time two Hokies had 20-point outings in the same game since Jan. 5, 2019.
- On that day, Kerry Blackshear Jr. (now with Florida) and Nickeil Alexander-Walker (now with the Pelicans) both had 20-plus versus Boston College.
- During that span, 37 games had passed before Radford and Nolley accomplished the feat.

20 LIKE IT'S NOTHIN'

- Only 23 players in high-major conferences have racked up eight or more 20-point games this season, including Tech's Landers Nolley.
- Of the 23, three reside in the ACC with Landers Nolley having his most recent one versus UNC.

Player	20+ G	PPG	GP
Jordan Nwora (Louisville)	13	18.8	25
Vernon Carey Jr. (Duke)	10	17.5	24
Elijah Hughes (Syracuse)	10	18.6	24
Landers Nolley (Virginia Tech)	9	17.7	24

EFFICIENT AS THEY GET

• If you throw minimums out the window (at least 20% of possessions used, eg.), redshirt freshman Tyrece Radford ranks No. 3 in the country in offensive efficiency rating with a 133.8 clip, according to KenPom. He is shooting a team-high 65.9 percent.

SHARING IS CARING

• When the Hokies assisted on 20 of 21 made field goals in their win at Syracuse on Jan. 7, it marked the second-highest assist percentage (95.2%) in a DI game this season.

TEAM GAME-BY-GAME

Opponent	Date	Score		FG-FGA	PCT	3FG-FGA	PCT	FT-FTA	PCT	OFF	DFF	тот	AVG	PF	Α	то	BLK	STI	PTS	AVG
at Clemson	11/05/2019	67-60	W	22-57	.386	9-27	.333	14-20	.700	9	35	44	44.0	15	11	13	1	4	67	67.0
Coppin St.	11/08/2019	74-42	W	27-61	.443	11-33	.333	9-12	.750	5	44	49	46.5	13	17	15	- 5	7	74	70.5
USC Upstate	11/13/2019	80-57	W	31-58	.534	13-27	.481	5-7	.714	6	25	31	41.3	11	19	8	6	6	80	73.7
Lehigh	11/16/2019	79-53	W	31-65	.477	14-37	.378	3-4	.750	12	24	36	40.0	8	19	10	4	8	79	75.0
Delaware St.	11/20/2019	100-64	W	35-62	.565	21-37	.568	9-14	.643	9	32	41	40.2	13	29	11	3	4	100	80.0
vs Michigan St.	11/25/2019	71-66	W	23-52	.442	10-21	.476	15-22	.682	8	19	27	38.0	16	16	9	6	8	71	78.5
vs Dayton	11/26/2019	62-89	L	22-51	.431	8-21	.381	10-18	.556	4	17	21	35.6	19	13	10	3	7	62	76.1
vs BYU	11/27/2019	77-90	L	31-58	.534	11-22	.500	4-7	.571	4	24	28	34.6	13	14	8	2	1	77	76.3
Duke	12/06/2019	63-77	L	27-56	.482	5-20	.250	4-6	.667	7	24	31	34.2	6	12	14	2	2	63	74.8
Chattanooga	12/11/2019	63-58	W	23-59	.390	6-21	.286	11-14	.786	13	23	36	34.4	10	12	7	2	5	63	73.6
Gardner-Webb	12/15/2019	73-46	W	25-57	.439	13-32	.406	10-15	.667	6	36	42	35.1	14	15	9	0	7	73	73.5
VMI	12/21/2019	64-55	W	21-61	.344	7-26	.269	15-24	.625	13	22	35	35.1	8	14	7	3	9	64	72.8
UMES	12/29/2019	92-37	W	32-72	.444	12-31	.387	16-19	.842	19	34	53	36.5	9	20	2	4	7	92	74.2
at Virginia	01/04/2020	39-65	L	13-48	.271	4-25	.160	9-11	.818	5	20	25	35.6	12	6	13	0	7	39	71.7
at Syracuse	01/07/2020	67-63	W	21-50	.420	10-36	.278	15-21	.714	8	25	33	35.5	18	20	11	0	6	67	71.4
NC State	01/11/2020	72-58	W	22-59	.373	9-22	.409	19-21	.905	7	34	41	35.8	14	13	8	3	6	72	71.4
at Wake Forest	01/14/2020	80-70	W	27-55	.491	9-25	.360	17-29	.586	5	27	32	35.6	24	13	9	4	11	80	71.9
Syracuse	01/18/2020	69-71	L	25-59	.424	15-37	.405	4-8	.500	7	26	33	35.4	14	22	7	1	1	69	71.8
North Carolina	01/22/2020	79-77	Wot2	24-65	.369	14-37	.378	17-21	.810	8	31	39	35.6	17	16	9	3	4	79	72.2
at Boston College	01/25/2020	56-61	L	22-55	.400	7-21	.333	5-10	.500	8	26	34	35.6	19	11	14	2	8	56	71.4
at Miami (FL)	01/28/2020	61-71	L	24-59	.407	8-22	.364	5-9	.556	7	24	31	35.3	19	14	12	5	11	61	70.9
Florida St.	02/01/2020	63-74	L	25-58	.431	7-30	.233	6-6	1.000	6	24	30	35.1	12	12	10	2	4	63	70.5
at Georgia Tech	02/04/2020	57-76	L	21-55	.382	4-23	.174	11-18	.611	8	22	30	34.9	17	12	10	3	4	57	69.9
Boston College	02/08/2020	73-77	Lot	29-66	.439	8-26	.308	7-11	.636	8	25	33	34.8	21	11	10	2	5	73	70.0
Total		1681		603-1398	.431	235-659	.357	240-347	.692	192	643	835	34.8	342	361	236	66	142	1681	70.0
Opponents		1557		574-1378	.417	193-598	.323	216-329	.657	201	653	854	35.6	350	311	292	70	98	1557	64.9

Virginia Tech Averages

Games Played	Points/ game	FG Pct	3FG Pct	FT Pct	Rebounds/ game	Assists/ game	Turnovers/ game	Assist/Turnover ratio	Steals/ game	Blocks/ game
24	70.0	43.1	35.7	69.2	34.8	15.0	9.8	1.5	5.9	2.8



General Notes Game 25 - Pitt

THE FIRST

- Since the Hokies joined in the ACC in 2004, Mike Young became the first Tech coach to win two of his first three road games.
- Young earned wins on the road at Clemson on Nov. 5 in the season opener and at Syracuse Jan. 7.

Coach	W	L
Mike Young (2019-20)	at CLEM, at 'Cuse	at UVA
Buzz Williams (2014-15)		at FSU, at UofL, at UNC
James Johnson (2012-13)	at Miami (Fla.)	at ND, at UVA
Seth Greenberg (2004-05)	at GT	at Duke, at FSU

DON'T MAKE 'EM LIKE ME ANYMORE

- Landers Nolley is a rare breed when it comes to his stat line, as he is one of only four high-major players to average more than 17.5 points, 5.5 rebounds and 2.5 assists per game.
- He is one of 16 total players nationally with those averages as well.

Player	PTS	REB	AST
Mason Jones (Arkansas)	20.0	6.0	3.3
Tres Tinkle (Oregon State)	18.6	6.8	3.7
Timmy Allen (Utah)	17.9	7.3	2.8
Landers Nolley (Virginia Tech)	17.7	5.9	2.5

ONE OF THE BEST IN 2019

- Tech coach Mike Young fielded one of the better records in the 2019 calendar year, sitting tied for second in Division I versus Division I games.
- Young racked up 20 wins at Wofford, getting 16 in conference play, three in the SoCon tourney and one in the NCAA Tournament, while 10 Ws at Tech.

Coach	Team(s)	R	WP
Mark Few	Gonzaga	33-3	.917
Mike Young	Virginia Tech/Wofford	30-4	.882
Ritchie McKay	Liberty	30-4	.882
Tony Bennett	Virginia	33-5	.868
Mike Krzyzewski	Duke	32-6	.842

HOME SWEET HOME

- Wrapping up nonconference play with a win over Maryland Eastern Shore, the Hokies extended their home nonconference winning streak to 32 games, which is a school record.
- Tech is in elite company among high-major schools, sitting with the third-best win streak.

Team	Conference	Streak
Butler	BIG EAST	58
Florida State	ACC	37
Virginia Tech	ACC	32
Auburn	SEC	28

VERY FEW MISCUES

- Over the last 10 seasons in Division I, there have been 80 games when a team commits two or less turnovers, including Tech's most recent game against Maryland Eastern Shore. It's only happened four times this season.
- Tech played 35 minutes of turnover-free basketball before it coughed up its first miscue, as it was on pace to be just the second team in the last decade to complete a game with zero TOs (Wisconsin, 2015 vs. lowa).

FRESHMEN LEADING THE CHARGE

- Tech has had its freshmen carry the load this year, with the Hokies ranking fourth nationally in highest percentage of minutes played by freshmen (63.0%) and second among high-majors (Memphis).
- The Hokies also rank second nationally in percentage of points scored by freshmen (74.9%), which is first among high-major conference teams.

OPPONENT GAME-BY-GAME

				Total		3-Point	ers	Free th	rows		Rebo	ounds	,							
Opponent	Date	Score		FG-FGA	PCT	3FG-FGA	PCT	FT-FTA	PCT	OFF	DEF	TOT	AVG	PF	Α	то	BLK	STL	PTS	AVG
at Clemson	11/05/2019	67-60	W	22-64	.344	7-29	.241	9-15	.600	8	28	36	36.0	16	9	8	2	4	60	60.0
Coppin St.	11/08/2019	74-42	W	14-71	.197	6-39	.154	8-11	.727	15	30	45	40.5	14	6	16	1	8	42	51.0
USC Upstate	11/13/2019	80-57	W	20-53	.377	3-25	.120	14-18	.778	10	23	33	38.0	10	8	13	2	3	57	53.0
Lehigh	11/16/2019	79-53	W	21-53	.396	7-22	.318	4-5	.800	8	20	28	35.5	9	14	19	1	5	53	53.0
Delaware St.	11/20/2019	100-64	W	26-62	.419	9-27	.333	3-7	.429	7	19	26	33.6	12	15	12	1	5	64	55.2
vs Michigan St.	11/25/2019	71-66	W	24-59	.407	8-23	.348	10-14	.714	17	26	43	35.2	20	13	16	2	3	66	57.0
vs Dayton	11/26/2019	62-89	L	35-55	.636	11-24	.458	8-14	.571	8	30	38	35.6	21	22	14	1	2	89	61.6
vs BYU	11/27/2019	77-90	L	32-59	.542	17-34	.500	9-11	.818	4	25	29	34.8	16	22	6	2	3	90	65.1
Duke	12/06/2019	63-77	L	30-63	.476	7-26	.269	10-10	1.000	8	24	32	34.4	11	14	7	4	8	77	66.4
Chattanooga	12/11/2019	63-58	W	22-53	.415	9-27	.333	5-10	.500	9	24	33	34.3	14	12	10	2	1	58	65.6
Gardner-Webb	12/15/2019	73-46	W	16-55	.291	7-28	.250	7-16	.438	7	27	34	34.3	12	12	11	4	3	46	63.8
VMI	12/21/2019	64-55	W	21-51	.412	13-30	.433	0-0	.000	8	31	39	34.7	19	13	23	4	4	55	63.1
UMES	12/29/2019	92-37	W	14-59	.237	7-26	.269	2-5	.400	12	22	34	34.6	13	10	14	7	1	37	61.1
at Virginia	01/04/2020	39-65	L	25-54	.463	7-21	.333	8-10	.800	6	32	38	34.9	11	14	11	2	6	65	61.4
at Syracuse	01/07/2020	67-63	W	23-53	.434	6-17	.353	11-17	.647	9	25	34	34.8	17	6	9	1	6	63	61.5
NC State	01/11/2020	72-58	W	22-69	.319	6-30	.200	8-12	.667	13	30	43	35.3	16	15	9	5	4	58	61.3
at Wake Forest	01/14/2020	80-70	W	23-55	.418	7-20	.350	17-23	.739	8	29	37	35.4	27	10	18	3	1	70	61.8
Syracuse	01/18/2020	69-71	L	29-60	.483	6-24	.250	7-10	.700	5	30	35	35.4	14	10	4	2	6	71	62.3
North Carolina	01/22/2020	79-77	Wot2	28-64	.438	7-22	.318	14-20	.700	6	37	43	35.8	15	17	13	2	1	77	63.1
at Boston College	01/25/2020	56-61	L	21-48	.438	8-20	.400	11-27	.407	7	29	36	35.8	11	11	11	4	8	61	63.0
at Miami (FL)	01/28/2020	61-71	L	26-53	.491	6-15	.400	13-16	.813	6	30	36	35.8	12	10	16	4	5	71	63.3
Florida St.	02/01/2020	63-74	L	28-57	.491	10-22	.455	8-11	.727	6	27	33	35.7	8	16	9	5	4	74	63.8
at Georgia Tech	02/04/2020	57-76	L	29-55	.527	8-18	.444	10-21	.476	8	29	37	35.7	18	15	10	3	4	76	64.3
Boston College	02/08/2020	73-77	Lot	23-53	.434	11-29	.379	20-26	.769	6	26	32	35.6	14	17	13	6	3	77	64.9
Total		1557		574-1378	.417	193-598	.323	216-329	.657	201	653	854	35.6	350	311	292	70	98	1557	64.9
Virginia Tech		1681		603-1398	.431	235-659	.357	240-347	.692	192	643	835	34.8	342	361	236	66	142	1681	70.0

Opponents Averages

Games Played	Points/ game	FG Pct	3FG Pct	FT Pct	Rebounds/ game	Assists/ game	Turnovers/ game	Assist/Turnover ratio	Steals/ game	Blocks/ game
24	64.9	41.7	32.3	65.7	35.6	13.0	12.2	1.1	4.1	2.9



8



Game 25 - Pitt General Notes

FRESHIES BEYOND THE ARC

- There is only one school that has four freshmen that have made at least 30 3-pointers this season.
- The Hokies are the lone program, with Elon (CAA) and Merrimack (NEC) being the only two teams that have three freshies with 30 triples or more.

Player	Team	Year	3s
Landers Nolley	Virginia Tech	r-Fr.	61
Jalen Cone	Virginia Tech	Fr.	43
Nahiem Alleyne	Virginia Tech	Fr.	40
Hunter Cattoor	Virginia Tech	Fr.	33

ANOTHER ONE

- Landers Nolley earned his fifth ACC Freshman of the Week on Jan. 13, which is the most by a Tech freshman since the school joined the league in '04.
- He averaged 21 points, six rebounds and 2.5 assists per game two weeks ago vs. 'Cuse and NC State.
- It hasn't been that long since an ACC freshman has won the award five times, with Duke's Zion Williamson and North Carolina's Coby White each winning it five times last year.
- The record for most times winning it is 10, with North Carolina's Tyler Hansbrough (2005-06), Georgia Tech's Kenny Anderson (1989-90) and Duke's Jabari Parker (2013-14) all being tied (10).

RECAPPIN' THE MSU WIN

- The win over then-No. 3/3 Michigan State in Maui marked coach Mike Young's first ranked win at Tech, his first win over coach Tom Izzo and the Hokies' first-ever victory over Michigan State.
- It was Tech's second straight win over a ranked Big Ten team, ironically, following its win over then-No. 23/22 Purdue last season at the Charleston Classic in the title game.
- Marked Tech's second straight game of coming up with a win against the AP's No. 3 team, which it hadn't done since 1962 (Kentucky) and '64 (Vandy).
- First win over a top-10 team during a nonconference game since Dec. 3, 1983 vs. No. 7 NC State and its first over a top-five team since Dec. 12, 1964 vs. No. 3 Vanderbilt.

ACC REPPIN' WELL

- When the Hokies took down then-No. 3/3 Michigan State in Maui, they joined two other ACC teams that have taken down a top-10 foe, joining then-No. 4/4 Duke over then-No. 3/3 Kansas and then-[RV/RV] Florida State over then-No. 6/6 Florida.
- However, Tech was the only team of the three to not be in either (AP, Coaches) Top 25 poll or receiving votes, thus the biggest upset.

Team	Opponent	Score	Location
Virginia Tech	#3/3 MSU	71-66	Maui
#4/4 Duke	#3/3 Kansas	68-66	New York
[RV/RV] FSU	#6/6 Florida	63-51	Gainesville

JUST HOLD ON

- When the Hokies went up double digits against then-No. 10/8 Duke, they let it slip away, which is something they haven't done in quite some time.
- The last time Tech blew a double-digit lead in a loss was on March 5, 2019 at Florida State. It held a 14-point lead, which was two more points than it owned versus the Blue Devils (12).

RAINING 3s

- To say the Hokies have been pretty good from downtown might be an understatement.
- On Nov. 20, they broke two records with their 21 triples against Delaware State in Blacksburg.
- The school record, which stood at 18 against Central Connecticut State on Dec. 1, 2018, fell, while the ACC record of 20 set by Florida State against Maine on Dec. 8, 2007, was broken too.
- And, to top it off, Tech did its feat of 21 with a longer way to go, with the new 3-point line distance put into play this season.

Team	3FG	ATT	%	3 Line
Virginia Tech (2019-20)	21	37	56.8	22'11/4"
Florida State (2007-08)	20	35	57.1	19'9"
Virginia Tech (2018-19)	18	33	54.5	20'9"

CARRY THE LOAD

- When Tech had three players (Jalen Cone, Nahiem Alleyne, Isaiah Wilkins) hit five 3-pointers against Delaware State, it marked the first time that three players have hit at least four 3s in a game since Nov. 17, 2017, when Tech beat Washington 103-79 in Madison Square Garden.
- It also was the first time in at least a decade
 Tech had three players with five triples to their name.
- It marked the first time a high-major has had three players with five or more 3s in a game since March 4, 2019, when Virginia had Kyle Guy (8), De'Andre Hunter (5) and Ty Jerome (5) accomplished the feat against Syracuse in the Dome.

CAN THEY OVERCOME IT?

- Tech lacks two things that can be pretty important in basketball a lack of experience and height.
- The Hokies rank near the bottom out of the 353 teams in Division I for those two categories, sitting with shortest roster out of the high-majors (333rd overall) and the second-youngest out of the high-majors (Utah) and No. 349 overall, according to KenPom.
- Be on the lookout for how Tech responds with composure in key situations and winning the boards and paint.

ON COVER OF LETHAL WEAPON

- With the Hokies starting 5-0 in back-to-back seasons, it marked the first time Tech has done that since the falls of 1981 and 1982.
- The starts for those teams were 9-0 ('81) and 7-0 ('82), while Tech began last season 5-0 before falling at Penn State in the ACC/B1G Challenge.
- Tech started this season 6-0 before losing to Dayton in the semifinals of the Maui invite.

557 AND COUNTING

- Tech has hit a 3-pointer in 557 straight games.
- Since the 3-point arc was added for the 1986-87 season, the Hokies have hit at least one 3 in all but three games.
- The last time Tech didn't record a 3-pointer in a game was at Providence on Feb. 1, 2003.

NBA & G-LEAGUE

NOT TOO SHABBY

- Nickeil Alexander-Walker has left his mark on Virginia Tech and has made a name for himself at the next level with the New Orleans Pelicans.
- A first-round draft pick this past summer, the Toronto native has played in 41 games for the Pels this NBA season.
- Now as a role player getting roughly 15 minutes off the bench, Alexander-Walker is finding his groove. He scored a career-high 27 points against the Miami Heat on Saturday, Nov. 16. He followed it up the next game on Sunday, Nov. 17 with 19 points, five rebounds and four assists versus the Warriors.
- The guard had a big summer with the team, starring on its NBA Summer League squad with having numerous 20-point performances in Las Vegas.



 Season
 G
 P
 R
 A
 B
 S
 FG%
 M

 2019-20
 41
 5.1
 2.0
 1.8
 0.2
 0.3
 33.9
 12.2

HANGIN' IN

- It's been a little bit of a whirlwind for Tech alums Justin Robinson and Ahmed Hill, with both each going up and down and all around on their quest to solidifying a roster spot in the NBA.
- Robinson, who signed as an undrafted free agent after the NBA Draft concluded with the Washington Wizards, was waived on Jan. 4.
- Hill signed with the Hornets this summer on a two-way deal, but was released in early November. However, he has landed nicely on his feet, with now playing on the NAZ Suns, the G-League affiliate of the Phoenix Suns. On Wednesday, Dec. 4, he had a career-high 27 points (9-18 FG, 4-9 3PT, 3-3 FT) with 5 boards.
- Justin Bibbs, who plays for the Boston Celtics' affiliate (Maine Red Claws), hit a game-winner on Jan. 19, finishing with 15 points and six assists.



General Notes Game 25 - Pitt

EIGHT-HUNDID

 In November when the Hokies took down USC Upstate, it marked the 800th men's basketball contest in Cassell Coliseum.

DECADE PLUS

- It's been at least over a decade since the last time two Tech freshmen scored in double figures in the Hokies' first two games of the season.
- The two freshmen were Nahiem Alleyne, who had 11 points at Clemson (11/5) and 18 versus Coppin State (11/8), and Landers Nolley, who tallied 30 points at Clemson and 11 vs. Coppin State.

LET'S KEEP IT GOING

- Tech hasn't lost a home nonconference game since Dec. 30, 2015 against West Virginia (88-63), owning a 32-game streak.
- The previous best was 23, which was set twice from 1980-84 and 2005-09. The current streak began on Nov. 11, 2016, against Maine.

	GAME-BY-GAME HIGHS						
Opponent	Date	Points	Rebounds	Assists	Steals	Blocks	
Clemson (W, 67-60)	Nov. 5	30 - Landers Nolley II	8 - Wabissa Bede	6 - Wabissa Bede	2 - Landers Nolley II	1 - Wabissa Bede	
Coppin State (W, 74-42)	Nov. 8	18 - Nahiem Alleyne	9 - Wabissa Bede	10 - Wabissa Bede	2 - Wabissa Bede	2 - Tyrece Radford	
USC Upstate (W, 80-57)	Nov. 13	23 - Landers Nolley II	6 - Landers Nolley II	8 - Wabissa Bede	2 - (2 players)	2 - John Ojiako	
Lehigh (W, 79-53)	Nov. 16	27 - Landers Nolley II	11 - Tyrece Radford	6 - Wabissa Bede	3 - Wabissa Bede	1 - (4 players)	
Delaware State (W, 100-64)	Nov. 20	20 - Nahiem Alleyne	8 - Tyrece Radford	10 - Wabissa Bede	1 - (4 players)	2 - Nahiem Alleyne	
No. 3/3 Michigan St. (W, 71-66)	Nov. 25	22 - Landers Nolley II	7 - P.J. Horne	5 - (2 players)	3 - Landers Nolley II	2 - Landers Nolley II	
Dayton (L, 89-62)	Nov. 26	15- Landers Nolley II	6 - Landers Nolley II	6 - Wabissa Bede	3 - Wabissa Bede	2 - P.J. Horne	
BYU (L, 90-77)	Nov. 27	22 - Landers Nolley II	7 - Landers Nolley II	7 - Wabissa Bede	1 - Landers Nolley II	1 - (2 players)	
No. 10/8 Duke (L, 77-63)	Dec. 6	15 - P.J. Horne	8 - Landers Nolley II	5 - Wabissa Bede	1 - (2 players)	2 - P.J. Horne	
Chattanooga (W, 63-58)	Dec. 11	22 - Nahiem Alleyne	8 - Wabissa Bede	7 - Wabissa Bede	2 - (2 players)	1 - (2 players)	
Gardner-Webb (W, 73-46)	Dec. 15	18 - Landers Nolley II	10 - Tyrece Radford	5 - Wabissa Bede	3 - Hunter Cattoor	None	
VMI (W, 64-55)	Dec. 21	14 - Hunter Cattoor	10 - Tyrece Radford	4 - Tyrece Radford	2 - (3 players)	2 - John Ojiako	
UMES (W, 92-37)	Dec. 29	18 - Landers Nolley II	10 - Landers Nolley II	6 - Wabissa Bede	2 - Tyrece Radford	3 - John Ojiako	
No. 19/19 Virginia (L, 65-39)	Jan. 4	18 Landers Nolley II	5 - (2 players)	2 - (2 players)	2 - (3 players)	None	
Syracuse (W, 67-63)	Jan. 7	19 - Jalen Cone	9 - Tyrece Radford	8 - Wabissa Bede	2 - Wabissa Bede	None	
NC State (W, 72-58)	Jan. 11	29 - Landers Nolley II	9 - Tyrece Radford	7 - Wabissa Bede	2 - Wabissa Bede	2 - Tyrece Radford	
Wake Forest (W, 80-70)	Jan. 14	21 - 2 players	13 - Tyrece Radford	9 - Wabissa Bede	4 - Tyrece Radford	2 - 2 players	
Syracuse (L, 71-69)	Jan. 18	17 - Jalen Cone	6 - 2 players	7 - Landers Nolley II	1 - P.J. Horne	1 - Landers Nolley II	
North Carolina (W, 79-77, 2OT)	Jan. 22	22 - Landers Nolley II	7 - 2 players	8 - Wabissa Bede	2 - Wabissa Bede	1 - 3 players	
Boston College (L, 61-56)	Jan. 25	15 - Landers Nolley II	9 - Tyrece Radford	5 - Wabissa Bede	4 - Wabissa Bede	1 - 2 players	
Miami (Fla.) (L, 71-61)	Jan. 28	24 - Tyrece Radford	8 - Tyrece Radford	8 - Wabissa Bede	3 - Tyrece Radford	2 - 2 players	
No. 5/6 Florida State (L, 74-63)	Feb. 1	18 - Tyrece Radford	7 - Landers Nolley II	6 - Wabissa Bede	2 - Hunter Cattoor	2 - P.J. Horne	
Georgia Tech (L, 76-57)	Feb. 4	12 - Tyrece Radford	7 - Landers Nolley II	3 - Hunter Cattoor	4 - Isaiah Wilkins	2 - Wabissa Bede	
Boston College (L, 77-73 OT)	Feb. 8	29 - Landers Nolley II	11 - Landers Nolley II	4 - Tyrece Radford	2 - (2 players)	1 - (2 players)	

			SPECIALITY ST	ATS		
Opponent	Date	2nd Chance Points	Points in the Paint	Fastbreak Points	Points off TOs	Bench Points
Clemson (W, 67-60)	Nov. 5	10	16	11	<u>3</u>	18
Coppin State (W, 74-42)	Nov. 8	7	22	9	18	26
USC Upstate (W, 80-57)	Nov. 13	4	26	5	18	26
Lehigh (W, 79-53)	Nov. 16	10	26	8	26	21
Delaware State (W, 100-64)	Nov. 20	15	22	15	16	49
No. 3/3 Michigan St. (W, 71-66)	Nov. 25	6	22	9	20	16
Dayton (L, 89-62)	Nov. 26	<u>0</u>	24	5	11	19
BYU (L, 90-77)	Nov. 27	4	30	2	11	10
No. 10/8 Duke (L, 77-63)	Dec. 6	6	40	3	11	11
Chattanooga (W, 63-58)	Dec. 11	18	26	7	7	<u>5</u>
Gardner-Webb (W, 73-46)	Dec. 15	8	16	11	12	34
VMI (W, 64-55)	Dec. 21	14	22	11	26	38
UMES (W, 92-37)	Dec. 29	20	30	22	19	49
No. 19/19 Virginia (L, 65-39)	Jan. 4	2	16	5	5	7
Syracuse (W, 67-63)	Jan. 7	5	<u>14</u>	14	7	27
NC State (W, 72-58)	Jan. 11	4	22	15	10	15
Wake Forest (W, 80-70)	Jan. 14	7	30	19	19	25
Syracuse (L, 71-69)	Jan. 18	6	12	<u>0</u>	3	22
North Carolina (W, 79-77 2 OT)	Jan. 22	10	20	9	4	23
Boston College (L, 61-56)	Jan. 25	9	22	5	13	32
Miami (Fla.) (L, 71-61)	Jan. 28	11	24	4	19	9
No. 5/6 Florida State (L, 74-63)	Feb. 1	5	32	8	18	20
Georgia Tech (L, 76-57)	Feb. 4	10	22	8	11	22
Boston College (L, 77-74 OT)	Feb. 8	4	34	15	18	9



10 -

Game 25 - Pitt General Notes

DOUBLE FIGURES SCORING Landers Nolley 22 Nahiem Alleyne 11 Tyrece Radford 10 Jalen Cone 8 **Hunter Cattoor** 7 P.J. Horne 5 Wahissa Bede 3 Isaiah Wilkins 3 John Ojiako **20-POINT GAMES** Landers Nolley 9 Nahiem Alleyne 2 Tyrece Radford 2 **SCORING LEADER Landers Nolley** 14 Nahiem Alleyne 4 Tyrece Radford 3 P.J. Horne 1 **Hunter Cattoor** Jalen Cone 1 REBOUNDING LEADER **Landers Nolley** 12 Tyrece Radford Wabissa Bede 3 P.I. Horne 2 Jalen Cone 1 **ASSIST LEADER** Wabissa Bede 20 **Landers Nolley** 3 Tyrece Radford 2 **Hunter Cattoor** 1 **BLOCK LEADER** P.J. Horne 8 **Landers Nolley** 5 John Ojiako 4 Wabissa Bede 4 Tyrece Radford 4 Nahiem Alleyne 3 Isaiah Wilkins 1 Branden Johnson 1 **Hunter Cattoor** Jalen Cone **STEAL LEADER** 9 Wabissa Bede Tyrece Radford 8 **Hunter Cattoor** 5 Landers Nolley 3 P.J. Horne 3 Isaiah Wilkins 3 Nahiem Alleyne 2 John Ojiako 1 Jalen Cone **30-PLUS MINUTES Landers Nolley** 15 Wabissa Bede 13 P.J. Horne 11 Nahiem Alleyne 9 Tyrece Radford 5 **Hunter Cattoor** 2 Jalen Cone

2019-20 SUPERLATIVES

MAKE IT RAIN

- Tech was coming off quite the three-game stretch, racking up 47 3s before it went to Maui, with a multitude of players that made 3s.
- Tech had six guys hit a 3 against Coppin State (11/8) and USC Upstate (11/13), marking the first time that has happened in consecutive games since December 2018 versus Central Connecticut State (1st) and VMI (5th).
- Since 2010, the Hokies have had 27 games in which they have had at least six players make a 3. In those games, they are 24-3.
- The most they've had hit a 3 is eight players in a game, which has happened just once since 2010 (Houston Baptist on Nov. 21, 2017).

SHARING THE ROCK

high-majors with a 36.5 assist rate.

 According to KenPom, a Virginia Tech alum by the way, Wabissa Bede is one of the best in the nation in assist rate (assists divided by FGs made by player's teammates while he is on the court.)
 He ranks 23rd nationally and eighth among

SO, WHY ARE THEY PLAYING WELL?

- If you look at how the Hokies have played in the Mike Young era, one thing sticks out few TOs.
- According to KenPom, Tech has a turnover percentage of 14.6, good for fourth nationally.
- Tech gets a good amount of its points from the 3-point line, sitting No. 6 for averaging 41.9 percent of its points distribution from 3-land.

IT'S BEEN A MINUTE

- The last time the Hokies started the season with a conference game was on Nov. 30, 1963 versus Richmond, a 77-53 win, spanning 56 years and making Tech 2-0 its last two instances.
- With Landers Nolley's 30 points against Clemson, it marked the most points scored by a Tech freshman since 2013 (Jalen Hudson, 32 vs. Wake).

HOME IS WHERE THE HEART IS

- Mike Young grew up in Radford, Virginia, which is approximately 20 minutes away from Blacksburg, the home of the Hokies.
- Ironically enough, one of Young's first-ever college basketball games as a kid was a Virginia Tech game inside Cassell Coliseum, a place where Young now calls his home.

THE FEW, THE PROUD

- There are 183 instances that a player has scored 30 or more points in a DI game on the road.
- Of the 183, only 12 players have done it in a high-major road conference game (Nolley).

Player	Opponent	Score
Luka Garza (Iowa)	Michigan	44
Markus Howard (Marquette)	Georgetown	42
Luka Garza (Iowa)	Indiana	38
Jordan Nwora (Louisville)	BC	37
Kira Lewis Jr. (Alabama)	Georgia	37
David Duke (Providence)	Creighton	36
Trevion Williams (Purdue)	Michigan	36
Isaiah Joe (Arkansas)	Ole Miss	34
Elijah Hughes (Syracuse)	Georgia Tech	33
Daniel Oturu (Minnesota)	Penn State	32
Landers Nolley (Virginia Tech)	Clemson	30
Mason Jones (Arkansas)	Alabama	30
Skylar Mays (LSU)	Auburn	30

HE'S MORE THAN A POINT GUARD

- Junior Wabissa Bede, who has only scored in double figures six times in his career out of 76 games, has gotten it done in other ways so far.
- Known as a stocky guy, weighing 200 pounds and being called a fire hydrant by Jay Bilas, Bede has been a force on the boards so far, as well as playing the distributor role, a role he played sparingly the last two years with the all-time assists leader, Justin Robinson, running the point.
- In his game against Coppin State, Bede almost did something that hasn't happened in three years, a double-double with just rebounds and assists, collecting 10 assists and nine rebounds. (Chris Clarke on Dec. 17, 2016, triple-double).
- And speaking of Robinson, the last time a player had 10 assists after Bede's night versus Coppin State was when Robinson tallied the single-game school record with 13 versus Central Connecticut State on Dec. 1, 2018. Bede dished out 10 again a few weeks later vs. Delaware State on Nov. 20.

ELITE COMPANY

- After scoring a little under half of the Hokies' points against Clemson, Landers Nolley found himself in elite company among league peers.
- The small forward scored the fourth-most points by an ACC freshman in a debut, joining preseason ACC Freshman of the Year Cole Anthony of North Carolina this week with each totaling at least 30.

Player	Opponent	Date	PTS
Cole Anthony (UNC)	Notre Dame	Nov. 6, 2019	34
RJ Barrett (Duke)	Kentucky	Nov. 6, 2018	33
J.J. Hickson (NC State)	William & Mary	Nov. 15, 2007	31
Landers Nolley (VT)	Clemson	Nov. 5, 2019	30
Ishua Benjamin (NC State)	Prairie View	Nov. 26, 1994	29
Ivan Wagner (NC State)	VMI	Nov. 25, 1995	29
Zion Williamson (Duke)	Kentucky	Nov. 6, 2018	28
Sylven Landesberg (UVA)	VMI	Nov. 16, 2008	28
Rashad McCants (UNC)	Penn State	Nov. 18, 2002	28

DYNAMIC TRIO

- Against Coppin State, the Hokies had three freshmen in double figures, marking the first time since Feb. 25, 2015, when they took on Duke.
- The three versus the Eagles were Nahiem Alleyne (18 points), Landers Nolley (11) and Tyrece Radford (10).
- The trio against Duke was Jalen Hudson (23 points), Ahmed Hill (10) and Justin Bibbs (10).

YOUNG & PRETTY GOOD

- Tech has had the luxury of having some solid first-year players since freshmen became eligible to play in 1974, and has no shortage this year.
- Landers Nolley's 30 points were tied for the third most by a freshman, trailing Jalen Hudson and Larry Cooke's 32 points. He followed it up with a 29-point performance against NC State, which is tied for the fifth most.

Player	Opponent	Date	Points
Larry Cooke	EKU	Feb. 3, 1975	32
Jalen Hudson	Wake Forest	March 10, 2013	32
Landers Nolley	Clemson	Nov. 5, 2019	30
Russell Davis	Vermont	Dec. 31, 1974	30
Landers Nolley	NC State	Jan. 11, 2020	29
Nickeil Alexander-Walker	The Citadel	Nov. 12, 2017	29



General Notes Game 25 - Pitt

PROGRAM HISTORY First Year 1908 All-Time Record 1,480-1,228 (.547) Conference Record 457-634 (.419) Televised Games 243-226 (.518) Overtime Games 69-52 (.570) 86-42 (.672) VT Ranked NCAA Tournaments 9 (most recent 2018-19) NIT Appearances 13 (most recent 2015-16) Most wins 26 (2018-19) **Highest AP Ranking** No. 8 (1995)

CASSELL COLISEUM

Capacity	9,275
Seasons in Use	59th seasor
Tech Record	612-200 (.754)
ACC Record	74-59 (.556)
vs. Nonconference	421-71 (.856)
vs. Ranked Teams	24-54 (.308)

2019-20 RECRUITING CLASS

- Coach Mike Young signed his first recruiting class in Blacksburg and it sure was a goodie, getting two ESPN top 100 players.
- The class, made up of two consensus fourstar guards, ranks No. 35 in the country according to 247 Sports and No. 33 on Rivals.
- Darius Maddox (top) preps at Oak Hill Academy, a place heq will have a one-year stint at after scoring over 350 points at St. John's High School and leading them to a 27-12 record and top-10 ranking in the state.
- Joe Bamisile (bottom) plays at Monacan High School, where he averaged 28 points, seven rebounds and two assists last year, earning VHSL all-state honors and the Region 4B Co-Player of the Year.
- Maddox ranks No. 93 and Bamisile sits at No. 64 on ESPN's recruiting site.









PLAYER HIGHS & LOWS

Virginia Tech - Individual Game Hi	ghs		
POINTS	30		Landers Nolley II at Clemson (11/05/2019)
	29		Landers Nolley II vs Boston College (02/08/202
	29		Landers Nolley II vs NC State (01/11/2020)
	27		Landers Nolley II vs Lehigh (11/16/2019)
	24		Tyrece Radford at Miami (FL) (01/28/2020)
FIELD GOALS MADE	12		Landers Nolley II vs Boston College (02/08/202
	12		Landers Nolley II at Clemson (11/05/2019)
FIELD GOAL ATTEMPTS	23		Landers Nolley II at Clemson (11/05/2019)
	22	(0.0)	Landers Nolley II vs Boston College (02/08/202
FIELD GOAL PERCENTAGE (min 5 made)	.857	(6-7)	Nahiem Alleyne vs Syracuse (01/18/2020)
3 PT FG MADE	.857	(6-7)	Tyrece Radford vs Duke (12/06/2019) Landers Nolley II vs Lehigh (11/16/2019)
3 FT FG MADE	6		Jalen Cone vs North Carolina (01/22/2020)
3 PT FG ATTEMPTS	13		Landers Nolley II vs Syracuse (01/18/2020)
3 FT TO ATTEMPTS	12		Landers Nolley II vs Lehigh (11/16/2019)
3 PT FG PERCENTAGE (min 2 made)	1.000	(3-3)	Jalen Cone vs USC Upstate (11/13/2019)
3 FT TO FERCENTAGE (IIIII 2 IIIade)	1.000	(2-2)	P.J. Horne vs Michigan St. (N) (11/25/2019)
FREE THROWS MADE	10	(2 2)	Landers Nolley II vs North Carolina (01/22/2020
	9		Landers Nolley II vs NC State (01/11/2020)
FREE THROW ATTEMPTS	12		Tyrece Radford at Wake Forest (01/14/2020)
	11		Landers Nolley II vs North Carolina (01/22/2020
FREE THROW PERCENTAGE (min 3 made)	1.000	(8-8)	Landers Nolley II vs Michigan St. (N) (11/25/20:
	1.000	(7-7)	Jalen Cone at Georgia Tech (02/04/2020)
	1.000	(5-5)	Nahiem Alleyne vs Chattanooga (12/11/2019)
	1.000	(4-4)	Jalen Cone at Syracuse (01/07/2020)
	1.000	(4-4)	Hunter Cattoor at Virginia (01/04/2020)
	1.000	(3-3)	Nahiem Alleyne vs Boston College (02/08/2020
	1.000	(3-3)	Nahiem Alleyne vs UMES (12/29/2019)
	1.000	(3-3)	Jalen Cone vs VMI (12/21/2019)
	1.000	(3-3)	Isaiah Wilkins vs Gardner-Webb (12/15/2019)
REBOUNDS	13		Tyrece Radford at Wake Forest (01/14/2020)
	11 11		Landers Nolley II vs Boston College (02/08/202 Tyrece Radford vs Lehigh (11/16/2019)
ASSISTS	10		Wabissa Bede vs Delaware St. (11/20/2019)
A331313	10		Wabissa Bede vs Coppin St. (11/20/2019)
STEALS	4		Isaiah Wilkins at Georgia Tech (02/04/2020)
STEALS	4		Wabissa Bede at Boston College (01/25/2020)
	4		Tyrece Radford at Wake Forest (01/14/2020)
BLOCKED SHOTS	3		John Ojiako vs UMES (12/29/2019)
	2		Wabissa Bede at Georgia Tech (02/04/2020)
	2		P.J. Horne vs Florida St. (02/01/2020)
	2		Wabissa Bede at Miami (FL) (01/28/2020)
	2		P.J. Horne at Miami (FL) (01/28/2020)
	2		P.J. Horne at Wake Forest (01/14/2020)
	2		John Ojiako at Wake Forest (01/14/2020)
	2		Tyrece Radford vs NC State (01/11/2020)
	2		John Ojiako vs VMI (12/21/2019)
	2		P.J. Horne vs Duke (12/06/2019)
	2		P.J. Horne vs Dayton (N) (11/26/2019)
	2		Landers Nolley II vs Michigan St. (N) (11/25/20: Nahiem Alleyne vs Delaware St. (11/20/2019)
	2		John Ojiako vs USC Upstate (11/13/2019)
	2		Tyrece Radford vs Coppin St. (11/08/2019)
TURNOVERS	9		Landers Nolley II vs Duke (12/06/2019)
	6		Wabissa Bede at Miami (FL) (01/28/2020)
FOULS	5		Nahiem Alleyne vs Boston College (02/08/2020)
			Wabissa Bede at Boston College (01/25/2020)
	3:		
	5		Landers Nolley II at Wake Forest (01/14/2020)
			• • • • • • • • • • • • • • • • • • • •

Opponent - Individual Game Highs	5		
POINTS	28		Garrison Brooks vs North Carolina (01/22/2020
	27		Devin Vassell vs Florida St. (02/01/2020)
	26		Buddy Boeheim vs Syracuse (01/18/2020)
	24		Obi Toppin vs Dayton (N) (11/26/2019)
	23		Jairus Hamilton at Boston College (01/25/2020
FIELD GOALS MADE	11		Garrison Brooks vs North Carolina (01/22/2020
	10		Buddy Boeheim vs Syracuse (01/18/2020)
	10		Obi Toppin vs Dayton (N) (11/26/2019)
FIELD GOAL ATTEMPTS	21		John Crosby vs Delaware St. (11/20/2019)
	20		Buddy Boeheim vs Syracuse (01/18/2020)
FIELD GOAL PERCENTAGE (min 5 made)	1.000	(5-5)	Kolby Lee vs BYU (N) (11/27/2019)
	.857	(6-7)	Dalton Nixon vs BYU (N) (11/27/2019)
3 PT FG MADE	7	, ,	Devin Vassell vs Florida St. (02/01/2020)
	6		Travis Evee vs VMI (12/21/2019)
3 PT FG ATTEMPTS	13		Buddy Boeheim vs Syracuse (01/18/2020)
	12		Travis Evee vs VMI (12/21/2019)
3 PT FG PERCENTAGE (min 2 made)	1.000	(7-7)	Devin Vassell vs Florida St. (02/01/2020)
	1.000	(2-2)	Jonathan Scott vs Chattanooga (12/11/2019)
	1.000	(2-2)	Dalton Nixon vs BYU (N) (11/27/2019)
	1.000	(2-2)	Omari Peek-Green vs Delaware St. (11/20/201
FREE THROWS MADE	9	(2 2)	Steffon Mitchell vs Boston College (02/08/2020
TREE THROWS MADE	7		Kihei Clark at Virginia (01/04/2020)
	7		Everette Hammond vs USC Upstate (11/13/20)
FREE THROW ATTEMPTS	11		Steffon Mitchell vs Boston College (02/08/2020
FREE THROW ATTEMPTS	9		Moses Wright at Georgia Tech (02/04/2020)
FREE THROW PERCENTAGE (min 3 made)	1.000	(7-7)	Everette Hammond vs USC Upstate (11/13/20)
TREE THROW PERCENTAGE (IIIII 3 IIIade)	1.000	(4-4)	Devin Vassell vs Florida St. (02/01/2020)
	1.000	(4-4)	Harlond Beverly at Miami (FL) (01/28/2020)
	1.000	(4-4)	Jairus Hamilton at Boston College (01/25/2020)
	1.000	(4-4)	Wendell Moore vs Duke (12/06/2019)
	1.000	(4-4)	Vernon Carey vs Duke (12/06/2019)
	1.000	(4-4)	Zac Seljaas vs BYU (N) (11/27/2019)
	1.000	(4-4)	John Newman III at Clemson (11/05/2019)
	1.000	(3-3)	Isaiah Wong at Miami (FL) (01/28/2020)
	1.000	(3-3)	Armando Bacot vs North Carolina (01/22/2020)
REBOUNDS	1.000	(5 5)	Steffon Mitchell vs Boston College (02/08/2020
RESOURS	15		Aamir Simms at Clemson (11/05/2019)
ASSISTS	9		Markell Johnson vs NC State (01/11/2020)
7.55.5.5	9		Jalen Crutcher vs Dayton (N) (11/26/2019)
STEALS	4		Dejuan Clayton vs Coppin St. (11/08/2019)
STEALS	3		Harlond Beverly at Miami (FL) (01/28/2020)
BLOCKED SHOTS	3		Devon Daniels vs NC State (01/11/2020)
BEOCKED SHOTS	3		Ty Gibson vs UMES (12/29/2019)
	3		Ludovic Dufeal vs Gardner-Webb (12/15/2019)
TURNOVERS	7		Travis Evee vs VMI (12/21/2019)
IONNOVENS	6		Derryck Thornton vs Boston College (02/08/20
FOULS	5		Jairus Hamilton vs Boston College (02/08/2020
TOULS	5		Luka Kraljevic vs Boston College (02/08/2020)
	5		
	5		Armando Bacot vs North Carolina (01/22/2020
	l i		Marek Dolezaj at Syracuse (01/07/2020)
	5 5		Tyler Creammer vs VMI (12/21/2019)
	5		Malik Hall vs Michigan St. (N) (11/25/2019)
	5		Tevin Mack at Clemson (11/05/2019)

Game 25 - Pitt General Notes

CATEGORY LEADERS

Poir	Points					
##	Player	G	Pts	Pts/G		
2	Nolley II, Landers	24	424	17.7		
23	Radford, Tyrece	24	231	9.6		
4	Alleyne, Nahiem	24	228	9.5		
15	Cone, Jalen	24	177	7.4		
14	Horne, P.J.	24	171	7.1		
0	Cattoor, Hunter	23	138	6.0		
3	Bede, Wabissa	24	134	5.6		
1	Wilkins, Isaiah	24	111	4.6		
21	Ojiako, John	23	61	2.7		
24	Johnson, Branden	8	4	0.5		
11	Palmer, Brendan	2	2	1.0		

Fiel	d Goal Percentage			
##	Player	FG	Att	Pc
23	Radford, Tyrece	94	146	.644
21	Ojiako, John	24	46	.522
14	Horne, P.J.	67	146	.459
15	Cone, Jalen	56	124	.452
2	Nolley II, Landers	149	367	.406
0	Cattoor, Hunter	46	115	.400
4	Alleyne, Nahiem	74	189	.392
3	Bede, Wabissa	51	139	.367
1	Wilkins, Isaiah	39	116	.336
24	Johnson, Branden	2	6	.333
11	Palmer Brendan	1	4	.250

##	Player	3FG	Att	Pct
15	Cone, Jalen	43	83	.518
4	Alleyne, Nahiem	40	104	.385
0	Cattoor, Hunter	33	89	.371
2	Nolley II, Landers	61	174	.351
14	Horne, P.J.	27	83	.325
1	Wilkins, Isaiah	19	65	.292
3	Bede, Wabissa	11	49	.224
23	Radford, Tyrece	1	9	.111

Fouls					
##	Player	G	PF	PF/G	
3	Bede, Wabissa	24	48	2.0	
14	Horne, P.J.	24	48	2.0	
2	Nolley II, Landers	24	47	2.0	
23	Radford, Tyrece	24	38	1.6	
15	Cone, Jalen	24	37	1.5	

Foul Outs					
##	Player	G	FO		
3	Bede, Wabissa	24	1		
2	Nolley II, Landers	24	1		
4	Alleyne, Nahiem	24	1		
21	Ojiako, John	23	1		
1	Wilkins, Isaiah	24	1		

Sco	Scoring Average					
##	Player	G	Pts	Pts/G		
2	Nolley II, Landers	24	424	17.7		
23	Radford, Tyrece	24	231	9.6		
4	Alleyne, Nahiem	24	228	9.5		
15	Cone, Jalen	24	177	7.4		
14	Horne, P.J.	24	171	7.1		
0	Cattoor, Hunter	23	138	6.0		
3	Bede, Wabissa	24	134	5.6		
1	Wilkins, Isaiah	24	111	4.6		
21	Ojiako, John	23	61	2.7		
11	Palmer, Brendan	2	2	1.0		
24	Johnson, Branden	8	4	0.5		

##	DI	G		Att/G
##	Player	G	Att	Att/G
2	Nolley II, Landers	24	367	15.3
4	Alleyne, Nahiem	24	189	7.9
23	Radford, Tyrece	24	146	6.1
14	Horne, P.J.	24	146	6.1
3	Bede, Wabissa	24	139	5.8

Fiel	d Goals Made			
##	Player	G	Made	Made/G
2	Nolley II, Landers	24	149	6.2
23	Radford, Tyrece	24	94	3.9
4	Alleyne, Nahiem	24	74	3.1
14	Horne, P.J.	24	67	2.8
15	Cone, Jalen	24	56	2.3

##	Player	G	Att	Att/G
2	Nolley II, Landers	24	174	7.3
4	Alleyne, Nahiem	24	104	4.3
0	Cattoor, Hunter	23	89	3.9
15	Cone, Jalen	24	83	3.5
14	Horne, P.J.	24	83	3.5

3-P	3-Point FG Made					
##	Player	G	Made	Made/G		
2	Nolley II, Landers	24	61	2.5		
15	Cone, Jalen	24	43	1.8		
4	Alleyne, Nahiem	24	40	1.7		
0	Cattoor, Hunter	23	33	1.4		
14	Horne, P.J.	24	27	1.1		

	Throw Percentage			
##	Player	Made	Att	Pct
15	Cone, Jalen	22	24	.917
2	Nolley II, Landers	65	84	.774
4	Alleyne, Nahiem	40	54	.741
1	Wilkins, Isaiah	14	20	.700
23	Radford, Tyrece	42	63	.667
0	Cattoor, Hunter	13	20	.650
21	Ojiako, John	13	22	.591
14	Horne, P.J.	10	18	.556
3	Bede, Wabissa	21	41	.512

Rebounds					
##	Player	G	Reb	Reb/G	
23	Radford, Tyrece	24	149	6.2	
2	Nolley II, Landers	24	141	5.9	
14	Horne, P.J.	24	108	4.5	
3	Bede, Wabissa	24	92	3.8	
1	Wilkins, Isaiah	24	67	2.8	

Rebounds Average										
##	Player	G	Reb	Reb/G						
23	Radford, Tyrece	24	149	6.2						
2	Nolley II, Landers	24	141	5.9						
14	Horne, P.J.	24	108	4.5						
3	Bede, Wabissa	24	92	3.8						
1	Wilkins, Isaiah	24	67	2.8						

Offensive Rebounds										
##	Player	G	OReb	OReb/G						
23	Radford, Tyrece	24	56	2.3						
21	Ojiako, John	23	23	1.0						
2	Nolley II, Landers	24	20	0.8						
14	Horne, P.J.	24	20	0.8						
1	Wilkins, Isaiah	24	19	0.8						

Defensive Rebounds										
##	Player	G	DReb	DReb/G						
2	Nolley II, Landers	24	121	5.0						
23	Radford, Tyrece	24	93	3.9						
14	Horne, P.J.	24	88	3.7						
3	Bede, Wabissa	24	84	3.5						
4	Alleyne, Nahiem	24	55	2.3						

##	Player	G	Att	Att/G
2	Nolley II, Landers	24	84	3.5
23	Radford, Tyrece	24	63	2.6
4	Alleyne, Nahiem	24	54	2.3
3	Bede, Wabissa	24	41	1.7
15	Cone, Jalen	24	24	1.0

Free	e Throws Made			
##	Player	G	Made	Made/G
2	Nolley II, Landers	24	65	2.7
23	Radford, Tyrece	24	42	1.8
4	Alleyne, Nahiem	24	40	1.7
15	Cone, Jalen	24	22	0.9
3	Bede, Wabissa	24	21	0.9

Assists									
##	Player	G	Ast	Ast/G					
3	Bede, Wabissa	24	144	6.0					
2	Nolley II, Landers	24	60	2.5					
4	Alleyne, Nahiem	24	36	1.5					
23	Radford, Tyrece	24	34	1.4					
0	Cattoor, Hunter	23	33	1.4					

Stea	Steals										
##	Player	G	Stl	StI/G							
3	Bede, Wabissa	24	28	1.2							
23	Radford, Tyrece	24	24	1.0							
0	Cattoor, Hunter	23	22	1.0							
2	Nolley II, Landers	24	18	0.8							
1	Wilkins, Isaiah	24	18	0.8							

Bloc	Blocked Shots										
##	Player	G	Blk	Blk/G							
14	Horne, P.J.	24	16	0.7							
21	Ojiako, John	23	13	0.6							
3	Bede, Wabissa	24	9	0.4							
23	Radford, Tyrece	24	8	0.3							
2	Nolley II, Landers	24	7	0.3							

##	Player	G	Min	Min/G
2	Nolley II, Landers	24	746	31:05
3	Bede, Wabissa	24	720	29:60
14	Horne, P.J.	24	682	28:24
4	Alleyne, Nahiem	24	646	26:54
23	Radford, Tyrece	24	580	24:10

Turi	Turnovers										
##	Player	G	TO	TO/G							
2	Nolley II, Landers	24	70	2.9							
3	Bede, Wabissa	24	43	1.8							
14	Horne, P.J.	24	26	1.1							
15	Cone, Jalen	24	23	1.0							
4	Alleyne, Nahiem	24	16	0.7							

POINTS, REBOUNDS & ASSISTS GAME-BY-GAME

Opponent	Date	Score		0	1	2	3	4	11	14	15	21	23	24
Opponent	Date	Score		CATTOOR,HU	WILKINS,IS	NOLLEY II	BEDE, WABIS	ALLEYNE, NA	PALMER, BRE	HORNE,P.J	CONE, JALEN	OJIAKO,JOH	RADFORD,TY	JOHNSON,BR
at Clem	11/05/2019	67-60	W	0-4-0	4-6-2	30-5-0	7-8-6	11-3-1	DNP	8-7-2	3-1-0	0-1-0	4-4-0	DNP
Coppin	11/08/2019	74-42	W	5-8-3	7-7-0	11-7-1	3-9-10	18-2-0	0-1-0	9-3-2	5-1-0	6-2-0	10-8-1	0-1-0
USCU	11/13/2019	80-57	W	9-0-1	2-4-2	23-6-3	7-2-8	9-2-4	DNP	9-4-0	11-1-0	4-3-0	6-4-1	DNP
Lehigh	11/16/2019	79-53	W	11-1-2	2-4-0	27-5-4	4-3-6	5-2-1	DNP	14-5-0	8-1-4	0-2-0	8-11-2	0-1-0
DSU	11/20/2019	100-64	W	8-6-4	15-6-7	10-1-3	5-5-10	20-4-1	DNP	7-2-1	17-1-1	9-7-0	9-8-2	0-0-0
vs MSU	11/25/2019	71-66	W	10-2-3	2-1-1	22-4-5	11-3-5	10-3-1	DNP	12-7-1	2-2-0	2-2-0	0-1-0	DNP
vs UD	11/26/2019	62-89	L	12-1-0	3-3-1	15-6-1	6-2-6	9-2-3	DNP	7-3-1	0-0-0	4-1-0	6-2-1	DNP
vs BYU	11/27/2019	77-90	L	3-4-0	3-1-0	22-7-1	11-4-7	12-3-4	DNP	13-4-1	2-0-0	2-2-0	9-2-1	DNP
Duke	12/06/2019	63-77	L	0-0-0	7-4-2	7-8-4	12-4-5	6-2-1	DNP	15-6-0	2-0-0	2-0-0	12-7-0	DNP
UTC	12/11/2019	63-58	W	DNP	0-1-1	19-6-3	7-8-7	22-5-0	DNP	2-5-0	3-1-0	2-1-0	8-7-1	DNP
GW	12/15/2019	73-46	W	11-1-2	13-2-3	18-9-3	8-1-5	0-2-1	DNP	3-5-0	6-1-1	4-9-0	10-10-0	0-1-0
VMI	12/21/2019	64-55	W	14-5-1	13-4-2	4-2-2	4-3-2	5-2-2	DNP	6-4-0	9-1-0	2-0-1	7-10-4	0-0-0
UMES	12/29/2019	92-37	W	17-4-1	4-4-2	18-10-3	0-3-6	5-1-2	2-3-0	7-5-0	11-4-1	15-8-0	13-2-5	0-2-0
at UVa	01/04/2020	39-65	L	4-1-1	3-0-1	18-5-2	0-4-2	2-2-0	DNP	4-5-0	0-1-0	0-1-0	8-3-0	DNP
at Syr	01/07/2020	67-63	W	3-0-3	3-3-1	13-5-4	2-3-8	6-3-1	DNP	12-2-0	19-1-1	2-2-0	7-9-2	DNP
NCSU	01/11/2020	72-58	W	5-4-2	0-3-0	29-7-1	2-2-7	5-4-2	DNP	3-6-0	10-1-0	0-1-0	18-9-1	DNP
at Wake	01/14/2020	80-70	W	0-1-0	0-2-1	21-3-2	6-3-9	10-2-0	DNP	7-5-0	15-0-0	0-2-0	21-13-1	0-1-0
Syr	01/18/2020	69-71	L	0-0-0	5-3-2	13-6-7	9-5-3	17-3-4	DNP	9-5-0	14-0-1	DNP	2-6-5	DNP
UNC	01/22/2020	79-77	Wot2	5-2-1	2-1-0	22-7-2	8-5-8	11-2-3	DNP	6-5-0	18-7-2	5-2-0	2-3-0	DNP
at BC	01/25/2020	56-61	L	3-3-2	3-2-0	15-2-2	9-5-5	10-3-0	DNP	3-6-1	6-0-1	0-2-0	7-9-0	DNP
at Miami	01/28/2020	61-71	L	6-4-1	3-1-1	14-5-2	1-2-8	7-2-0	DNP	6-4-1	0-2-0	0-1-0	24-8-1	DNP
FSU	02/01/2020	63-74	L	10-2-2	7-1-0	14-7-2	4-5-6	7-0-1	DNP	0-3-0	3-1-0	0-1-0	18-6-1	DNP
at GaTech	02/04/2020	57-76	L	2-2-3	7-3-1	10-7-2	3-1-2	5-2-2	DNP	5-3-0	7-0-1	2-1-0	12-3-1	4-5-0
BC .	02/08/2020	73.77	Lot	0-1-1	3-1-0	20.11.1	5-2-3	16-5-2	DND	4-4-0	6-1-0	0-1-0	10-4-4	DND

DOUBLE-DOUBLE TRACKER

Opponent	Date	Player	Points	Rebounds	Assists	Blocks	Steals
Gardner-Webb (W, 73-46)	Dec. 15	Tyrece Radford	10	10	0	0	1
UMES (W, 82-37)	Dec. 29	Landers Nolley II	18	10	3	0	0
Wake Forest (W, 80-70)	Jan. 14	Tyrece Radford	21	13	1	0	4
Boston College (L, 77-73 OT)	Feb. 8	Landers Nolley II	29	11	1	1	0



General Notes Game 25 - Pitt

TEAM HIGHS & LOWS

Virginia Tech - Game Highs									
POINTS	100		Delaware St. (11/20/2019)						
	92		UMES (12/29/2019)						
	80		at Wake Forest (01/14/2020)						
	80		USC Upstate (11/13/2019)						
	79		North Carolina (01/22/2020)						
	79		Lehigh (11/16/2019)						
FIELD GOALS MADE	35		Delaware St. (11/20/2019)						
	32		UMES (12/29/2019)						
FIELD GOAL ATTEMPTS	72		UMES (12/29/2019)						
	66		Boston College (02/08/2020)						
FIELD GOAL PERCENTAGE	.565	(35-62)	Delaware St. (11/20/2019)						
	.534	(31-58)	vs BYU (N) (11/27/2019)						
	.534	(31-58)	USC Upstate (11/13/2019)						
3 PT FG MADE	21		Delaware St. (11/20/2019)						
	15		Syracuse (01/18/2020)						
3 PT FG ATTEMPTS	37		North Carolina (01/22/2020)						
	37		Syracuse (01/18/2020)						
	37		Delaware St. (11/20/2019)						
	37		Lehigh (11/16/2019)						
3 PT FG PERCENTAGE	.568		Delaware St. (11/20/2019)						
	.500	(11-22)	vs BYU (N) (11/27/2019)						
FREE THROWS MADE	19		NC State (01/11/2020)						
	17		North Carolina (01/22/2020)						
	17		at Wake Forest (01/14/2020)						
FREE THROW ATTEMPTS	29		at Wake Forest (01/14/2020)						
	24		VMI (12/21/2019)						
FREE THROW PERCENTAGE	1.000	(6-6)	Florida St. (02/01/2020)						
	.905	(19-21)	NC State (01/11/2020)						
REBOUNDS	53		UMES (12/29/2019)						
	49		Coppin St. (11/08/2019)						
ASSISTS	29		Delaware St. (11/20/2019)						
	22		Syracuse (01/18/2020)						
STEALS	11		at Miami (FL) (01/28/2020)						
	11		at Wake Forest (01/14/2020)						
BLOCKED SHOTS	6		vs Michigan St. (N) (11/25/20						
	6		USC Upstate (11/13/2019)						
TURNOVERS	15		Coppin St. (11/08/2019)						
	14		at Boston College (01/25/202						
	14		Duke (12/06/2019)						
FOULS	24		at Wake Forest (01/14/2020)						
	21		Boston College (02/08/2020)						

Virginia Tech - Gar	me Lows
---------------------	---------

Virginia Tech - Game Lov	NS		
POINTS	39		at Virginia (01/04/2020)
	56		at Boston College (01/25/202
	57		at Georgia Tech (02/04/2020
	61		at Miami (FL) (01/28/2020)
	62		vs Dayton (N) (11/26/2019)
FIELD GOALS MADE	13		at Virginia (01/04/2020)
	21		at Georgia Tech (02/04/2020
	21		at Syracuse (01/07/2020)
	21		VMI (12/21/2019)
FIELD GOAL ATTEMPTS	48		at Virginia (01/04/2020)
	50		at Syracuse (01/07/2020)
FIELD GOAL PERCENTAGE	.271	(13-48)	at Virginia (01/04/2020)
	.344	(21-61)	VMI (12/21/2019)
3 PT FG MADE	4		at Georgia Tech (02/04/2020
	4		at Virginia (01/04/2020)
3 PT FG ATTEMPTS	20		Duke (12/06/2019)
	21		at Boston College (01/25/202
	21		Chattanooga (12/11/2019)
	21		vs Dayton (N) (11/26/2019)
	21		vs Michigan St. (N) (11/25/20
3 PT FG PERCENTAGE	.160	(4-25)	at Virginia (01/04/2020)
	.174	(4-23)	at Georgia Tech (02/04/2020
FREE THROWS MADE	3		Lehigh (11/16/2019)
	4		Syracuse (01/18/2020)
	4		Duke (12/06/2019)
	4		vs BYU (N) (11/27/2019)
FREE THROW ATTEMPTS	4		Lehigh (11/16/2019)
	6		Florida St. (02/01/2020)
	6		Duke (12/06/2019)
FREE THROW PERCENTAGE	.500	(5-10)	at Boston College (01/25/202
	.500	(4-8)	Syracuse (01/18/2020)
REBOUNDS	21	,	vs Dayton (N) (11/26/2019)
	25		at Virginia (01/04/2020)
ASSISTS	6		at Virginia (01/04/2020)
	11		Boston College (02/08/2020)
	11		at Boston College (01/25/202
	11		at Clemson (11/05/2019)
STEALS	1		Syracuse (01/18/2020)
-	1		vs BYU (N) (11/27/2019)
BLOCKED SHOTS	0		at Syracuse (01/07/2020)
	0		at Virginia (01/04/2020)
	0		Gardner-Webb (12/15/2019)
TURNOVERS	2		UMES (12/29/2019)
	7		Syracuse (01/18/2020)
	7		VMI (12/21/2019)
	7		Chattanooga (12/11/2019)
FOULS	6		Duke (12/06/2019)
TOOLS	8		VMI (12/21/2019)
	8		Lehigh (11/16/2019)
	0		Lenigh (11/10/2015)

Opponent -	Game	Highs
------------	------	-------

Opponent - Game Highs			
POINTS	90		vs BYU (N) (11/27/2019)
	89		vs Dayton (N) (11/26/2019)
	77		Boston College (02/08/2020)
	77		North Carolina (01/22/2020)
	77		Duke (12/06/2019)
FIELD GOALS MADE	35		vs Dayton (N) (11/26/2019)
	32		vs BYU (N) (11/27/2019)
FIELD GOAL ATTEMPTS	71		Coppin St. (11/08/2019)
	69		NC State (01/11/2020)
FIELD GOAL PERCENTAGE	.636	(35-55)	vs Dayton (N) (11/26/2019)
	.542	(32-59)	vs BYU (N) (11/27/2019)
3 PT FG MADE	17		vs BYU (N) (11/27/2019)
	13		VMI (12/21/2019)
3 PT FG ATTEMPTS	39		Coppin St. (11/08/2019)
	34		vs BYU (N) (11/27/2019)
3 PT FG PERCENTAGE	.500	(17-34)	vs BYU (N) (11/27/2019)
	.458	(11-24)	vs Dayton (N) (11/26/2019)
FREE THROWS MADE	20		Boston College (02/08/2020)
	17		at Wake Forest (01/14/2020)
FREE THROW ATTEMPTS	27		at Boston College (01/25/202
	26		Boston College (02/08/2020)
FREE THROW PERCENTAGE	1.000	(10-10)	Duke (12/06/2019)
	.818	(9-11)	vs BYU (N) (11/27/2019)
REBOUNDS	45		Coppin St. (11/08/2019)
	43		North Carolina (01/22/2020)
	43		NC State (01/11/2020)
	43		vs Michigan St. (N) (11/25/20
ASSISTS	22		vs BYU (N) (11/27/2019)
	22		vs Dayton (N) (11/26/2019)
STEALS	8		at Boston College (01/25/202
	8		Duke (12/06/2019)
	8		Coppin St. (11/08/2019)
BLOCKED SHOTS	7		UMES (12/29/2019)
	6		Boston College (02/08/2020)
TURNOVERS	23		VMI (12/21/2019)
	19		Lehigh (11/16/2019)
FOULS	27		at Wake Forest (01/14/2020)
	21		vs Dayton (N) (11/26/2019)

Opponent - Game Lows

opponent - dame rows									
POINTS	37		UMES (12/29/2019)						
	42		Coppin St. (11/08/2019)						
	46		Gardner-Webb (12/15/2019)						
	53		Lehigh (11/16/2019)						
	55		VMI (12/21/2019)						
FIELD GOALS MADE	14		UMES (12/29/2019)						
	14		Coppin St. (11/08/2019)						
FIELD GOAL ATTEMPTS	48		at Boston College (01/25/202						
	51		VMI (12/21/2019)						
FIELD GOAL PERCENTAGE	.197	(14-71)	Coppin St. (11/08/2019)						
	.237	(14-59)	UMES (12/29/2019)						
3 PT FG MADE	3		USC Upstate (11/13/2019)						
	6		at Miami (FL) (01/28/2020)						
	6		Syracuse (01/18/2020)						
	6		NC State (01/11/2020)						
	6		at Syracuse (01/07/2020)						
	6		Coppin St. (11/08/2019)						
3 PT FG ATTEMPTS	15		at Miami (FL) (01/28/2020)						
	17		at Syracuse (01/07/2020)						
3 PT FG PERCENTAGE	.120	(3-25)	USC Upstate (11/13/2019)						
	.154	(6-39)	Coppin St. (11/08/2019)						
FREE THROWS MADE	0		VMI (12/21/2019)						
	2		UMES (12/29/2019)						
FREE THROW ATTEMPTS	0		VMI (12/21/2019)						
	5		UMES (12/29/2019)						
	5		Lehigh (11/16/2019)						
FREE THROW PERCENTAGE	.400	(2-5)	UMES (12/29/2019)						
REBOUNDS	26		Delaware St. (11/20/2019)						
	28		Lehigh (11/16/2019)						
ASSISTS	6		at Syracuse (01/07/2020)						
	6		Coppin St. (11/08/2019)						
STEALS	1		North Carolina (01/22/2020)						
	1		at Wake Forest (01/14/2020)						
	1		UMES (12/29/2019)						
	1		Chattanooga (12/11/2019)						
BLOCKED SHOTS	1		at Syracuse (01/07/2020)						
	1		vs Dayton (N) (11/26/2019)						
	1		Delaware St. (11/20/2019)						
	1		Lehigh (11/16/2019)						
	1		Coppin St. (11/08/2019)						
TURNOVERS	4		Syracuse (01/18/2020)						
	6		vs BYU (N) (11/27/2019)						
FOULS	8		Florida St. (02/01/2020)						
	9		Lehigh (11/16/2019)						



14 -

Game 25 - Pitt Head Coach Mike Young



Mike YOUNG

- First season at Virginia Tech
- 18th as a head coach in Division I
- Produced three AP All-America selections at Wofford
- Took Wofford to five NCAA Tournament appearances

The Young File

PERSONAL

BORN: May 1, 1963 HOMETOWN: Radford, Virginia FAMILY: Wife (Margaret), Children (Cooper & Davis) COACHING RECORD AT VIRGINIA TECH: 14-10 (1st year) CAREER HEAD COACHING RECORD: 313-254 (.552)

EDUCATION

Emory & Henry (1986)
JOINED TECH STAFF: April 7, 2019
YEARS OF COLLEGIATE HEAD COACHING: 18
YEARS OF COLLEGIATE COACHING: 33

COACHING CAREER

Year	School
1986-88	Assistant Coach, Emory & Henry
1988-89	Assistant Coach, Radford
1989-02	Assistant Coach, Wofford
2002-19	Head Coach, Wofford
2019-present	Head Coach, Virginia Tech

ACCOMPLISHMENTS

Five NCAA Tournaments

2019, 2015, 2014, 2011, 2010

Five SoCon Tournament Championships 2019, 2015, 2014, 2011, 2010

Four SoCon Regular-Season Titles 2019, 2015, 2011, 2010

Two-time National Coach of the Year 2019 (Sporting News), 2010 (Hugh Durham)

Three AP All-America Selections

Fletcher Magee (2018-19) Karl Cochran (2014-15) Noah Dahlman (2009-10)

Four SoCon Player of the Years

Fletcher Magee (2017-18, 2018-19) Karl Cochran (2014-15) & Noah Dahlman (2009-10)

All-SoCon

24 selections (Coaches) 34 selections (media)

Mike Young begins his first season as the head men's basketball coach at Virginia Tech. The veteran head coach comes home to the New River Valley with a wealth of experience and the desire and focus to lead this Hokies program in its quest to be among the best in the ACC and the nation.

Since arriving in Blacksburg, Young has worked diligently to assemble a top-level coaching staff. Along with that staff, Young has devoted countless hours toward putting together a competitive roster for the 2019-20 season and making a noticeable impact on the always evolving national recruiting community.

The Radford, Virginia native joins the Hokies after a record-setting 17-year tenure as the head coach at Wofford. The Terriers posted a 30-5 overall record in 2018-19, including a perfect 18-0 mark in Southern Conference play, and registered a convincing 84-68 win over Seton Hall in the first round of the 2019 NCAA Tournament.

The 2019 Sporting News Coach of the Year, Young finished third in last season's Associated Press Coach of the Year voting behind Texas Tech's Chris Beard and Houston's Kelvin Sampson. In his 17 seasons at the helm as head coach of Wofford College, Young built the Terriers into one of the Southern Conference's preeminent programs and a perennial NCAA Tournament participant. He guided Wofford to five NCAA Tournament berths over the past 10 seasons and five Southern Conference championships. In addition to the on-court success of his teams, 100 percent of Young's student-athletes at Wofford who completed their eligibility graduated.

In addition to owning numerous coaching accolades, Young currently serves as a member of the NCAA's Men's Basketball Ethics Committee.

Young compiled a 299-244 (.551) overall record at Wofford and earned Southern Conference Coach of the Year honors four times (2010, 2014, 2015 and 2019). Under his guidance, the Terriers registered an impressive list of nonconference wins, including ones over the likes of Auburn, Cincinnati, Clemson, Georgia, Georgia Tech, NC State, Purdue, Seton Hall, South Carolina, Virginia Tech, Xavier and Wake Forest. Arguably the most compelling nonconference victory of his tenure at Wofford came on Dec. 20, 2017 when the Terriers faced then-No. 5 North Carolina at the Dean Smith Center in Chapel Hill, North Carolina and registered a 79-75 victory over head coach Roy Williams and the Tar Heels.

Prior to assuming the head coaching reins for the Terriers in 2002-03, Young was an assistant coach to current Wofford Director of Athletics Richard Johnson. Young came to Wofford after serving as a graduate assistant for one year under Oliver Purnell at Radford University.

A 1986 graduate of Emory & Henry College, he was a four-year letterman in basketball for coach Bob Johnson and the team captain his junior and senior seasons. He credits Johnson for having a major influence on his playing and coaching career.

Upon his graduation, Young became a full-time assistant coach for two years at Emory & Henry before moving on to Radford. Another of Young's mentors is Fletcher Arritt, longtime coach of Fork Union (Va.) Military Academy. Young played one season for him before attending Emory & Henry. In the summer of 2015, Young was inducted into the Emory & Henry College Sports Hall of Fame, as well as the Radford High School Hall of Fame.

Young and wife Margaret have a daughter, Cooper, a student at the University of the South, and a son, Davis, who is attending Blacksburg High School.

YEAR BY YEAR

Year	School	Rec.	Conf.	Postseason
2019-20	Virginia Tech	14-10	5-8	
2018-19	Wofford	30-5	18-0	NCAA Round of 32
2017-18	Wofford	21-13	11-7	CIT
2016-17	Wofford	16-17	10-8	
2015-16	Wofford	15-17	11-7	
2014-15	Wofford	28-7	16-2	NCAA First Round
2013-14	Wofford	20-13	11-5	NCAA First Round
2012-13	Wofford	13-19	7-11	
2011-12	Wofford	19-14	12-6	CBI
2010-11	Wofford	21-13	14-4	NCAA First Round
2009-10	Wofford	26-9	15-3	NCAA First Round
2008-09	Wofford	16-14	12-8	
2007-08	Wofford	16-16	8-12	
2006-07	Wofford	10-20	5-13	
2005-06	Wofford	11-18	6-9	
2004-05	Wofford	14-14	7-9	
2003-04	Wofford	9-20	4-12	
2002-03	Wofford	14-15	8-8	






Head Coach Mike Young Game 25 - Pitt

BOUNCE BACK TIME

• When Mike Young loses a basketball game, it rarely spills into the next game, with his teams bouncing back with a W, especially over the last five years with him being .621 by going 36-22.

• Young went 4-0 last year after a loss and 9-3 the year prior with the Terriers. He is 3-6 at Tech.

Season 2002-03	G 14	W 7	L 7	Pct. .500
2003-04	19	7	12	.368
2004-05	13	5	8	.385
2005-06	17	8	9	.471
2006-07	19	6	13	.316
2007-08	15	7	8	.467
2008-09	13	8	5	.615
2009-10	8	5	3	.625
2010-11	12	9	3	.750
2011-12	13	8	5	.615
2012-13	18	9	9	.500
2013-14	12	7	5	.583
2014-15	6	5	1	.833
2015-16	16	9	7	.563
2016-17	16	10	6	.625
2017-18	12	9	3	.750
2018-19	4	4	0	1.000
2019-20	9	3	6	.333
Total	236	126	110	.534



WHEN IT COUNTS


- Mike Young brings a polished resume from his time at Wofford and you can see that in the numbers he carries regarding finishing a lead when his teams have had one over his years of coaching, with 18 season to be exact.
- Over the last six years when Young has had a lead with five minutes to go, he usually holds on to it to preserve the win, boasting a .917 winning percentage to his name.
- Since his arrival to Tech, the Hokies have carried the trend also, owning a 12-1 record.


Year	G	W	L	Pct.
2014-15	25	23	2	.920
2015-16	17	14	3	.824
2016-17	17	15	2	.882
2017-18	21	19	2	.905
2018-19	27	27	0	1.000
2019-20	13	12	1	1.000
Total	120	110	10	.917
Opponent	G	W	L	Pct.
High-Major	10	8	2	.800
Mid-Major	110	102	8	.927
Mid-Major Conference		102 62	8	.927 .886
	110		-	

WHAT THEY'RE SAYING



So much for our No. 1 this week! That was quick. What a win for @HokiesMBB and first-year Virginia Tech coach Mike Young.







Today we saw why many NBA folks felt that Mike Young could be an offensive coordinator at the professional level. Guy is a genius offensively.



The best compliment I could give Mike Young is that when you talk to any coach from the Southern Conference, where he spent the previous 17 seasons, they all say the same thing: He's a GREAT basketball coach.

Ask @ForbesETSUhoops.





Mike Young can coach, people.



16

Game 25 - Pitt Player Pages



HUNTER CATTOOR (cuh-TOUR)

Freshman | 6-3 | 205 G | Orlando, Fla.

High School Bishop Moore

Major: Business



ISAIAH WILKINS

Sophomore | 6-4 | 225 G | Winston-Salem, N.C.

High School Mount Tabor

Major: Communications

1

AT THE RIM

- Has played in 23 games, drawing three starts.
- Swiped two steals and chipped in a rebound and an assist versus Boston College (2/8).
- Recorded two points, two rebounds and three assists at Georgia Tech (2/4).
- Tallied his first double-digit scoring outing since Dec. 29, racking up 10 points off the bench all in the first half against No. 5/6 Florida State (2/1), while collecting two steals.
- Set a career high in points for the second straight game, collecting 17 points, thanks to five 3-pointers, four rebounds, an assist and a steal versus Maryland Eastern Shore (12/29).
- Originally committed to Wofford, but signed with the Hokies after Virginia Tech's hiring of Mike Young.
- Four-year letterwinner at Bishop Moore High School.
- FHSAA 6A first-team All-State and District Player of the Year.
- Scored 1,420 points in high school and a 3-star (247 Sports).
- Also played quarterback on Bishop Moore's football team for one season.

CAREER HIGHS

Statistic	Value	
Points	17	vs UMES 12/29/19
Rebounds	8	vs Coppin St. 11/08/19
Assists	4	vs Delaware St. 11/20/19
Steals	3	vs Gardner-Webb 12/15/19
Blocks	1	4 times
FG Made	6	vs UMES 12/29/19
FG Attempts	9	vs UMES 12/29/19
3FG Made	5	vs UMES 12/29/19
3FG Attempts	7	vs Lehigh 11/16/19, vs UMES 12/29/19
FT Made	4	vs VMI 12/21/19, at Virginia 01/04/20
FT Attempts	7	vs VMI 12/21/19

GAME-BY-GAME STATS

				Tota	al	3-Pointe	ers	Free t	hrows		Rebo	und	5							
Opponent	Date	GS	MIN	FG-FGA	PCT	3FG-3FGA	PCT	FT-FTA	PCT	OFF	DEF	тот	AVG	PF	Α	T/O	BLK	STL	PTS	AVG
at Clemson	11/05/2019	*	27:13	0-3	.000	0-2	.000	0-0	.000	0	4	4	4.0	1	0	1	0	0	0	0.0
Coppin St.	11/08/2019		22:03	2-6	.333	1-5	.200	0-0	.000	1	7	8	6.0	1	3	1	1	1	5	2.5
USC Upstate	11/13/2019		22:36	3-7	.429	3-6	.500	0-0	.000	0	0	0	4.0	0	1	1	0	0	9	4.7
Lehigh	11/16/2019		21:54	4-8	.500	3-7	.429	0-0	.000	0	1	1	3.3	0	2	0	1	2	11	6.3
Delaware St.	11/20/2019		23:07	3-6	.500	2-4	.500	0-0	.000	0	6	6	3.8	1	4	0	0	0	8	6.6
vs Michigan St.	11/25/2019		30:13	4-8	.500	2-5	.400	0-0	.000	0	2	2	3.5	3	3	0	1	1	10	7.2
vs Dayton	11/26/2019		30:30	4-7	.571	4-6	.667	0-2	.000	0	1	1	3.1	3	0	1	0	1	12	7.9
vs BYU	11/27/2019		21:01	1-2	.500	1-2	.500	0-1	.000	0	4	4	3.3	3	0	1	0	0	3	7.3
Duke	12/06/2019		17:36	0-2	.000	0-2	.000	0-0	.000	0	0	0	2.9	1	0	1	0	0	0	6.4
Gardner-Webb	12/15/2019		16:53	4-7	.571	2-4	.500	1-2	.500	0	1	1	2.7	2	2	0	0	3	11	6.9
VMI	12/21/2019		24:37	4-8	.500	2-6	.333	4-7	.571	1	4	5	2.9	1	1	0	0	2	14	7.5
UMES	12/29/2019		22:56	6-9	.667	5-7	.714	0-0	.000	1	3	4	3.0	1	1	0	0	1	17	8.3
at Virginia	01/04/2020		22:37	0-1	.000	0-1	.000	4-4	1.000	0	1	1	2.8	0	1	0	0	2	4	8.0
at Syracuse	01/07/2020		20:09	1-7	.143	1-6	.167	0-0	.000	0	0	0	2.6	2	3	1	0	1	3	7.6
NC State	01/11/2020		19:39	1-5	.200	1-4	.250	2-2	1.000	0	4	4	2.7	0	2	0	0	1	5	7.5
at Wake Forest	01/14/2020	*	18:30	0-2	.000	0-2	.000	0-0	.000	0	1	1	2.6	2	0	1	0	0	0	7.0
Syracuse	01/18/2020		08:41	0-3	.000	0-3	.000	0-0	.000	0	0	0	2.5	1	0	0	0	0	0	6.6
North Carolina	01/22/2020		15:49	1-3	.333	1-2	.500	2-2	1.000	0	2	2	2.4	1	1	0	0	1	5	6.5
at Boston College	01/25/2020	*	18:57	1-3	.333	1-2	.500	0-0	.000	0	3	3	2.5	2	2	1	0	1	3	6.3
at Miami (FL)	01/28/2020		23:18	2-3	.667	2-3	.667	0-0	.000	1	3	4	2.6	3	1	0	1	1	6	6.3
Florida St.	02/01/2020		23:47	4-7	.571	2-5	.400	0-0	.000	0	2	2	2.5	2	2	1	0	2	10	6.5
at Georgia Tech	02/04/2020		18:34	1-5	.200	0-2	.000	0-0	.000	0	2	2	2.5	0	3	0	0	0	2	6.3
Boston College	02/08/2020		15:03	0-3	.000	0-3	.000	0-0	.000	0	1	1	2.4	1	1	1	0	2	0	6.0
Totals		3	485:43	46-115	.400	33-89	.371	13-20	.650	4	52	56	2.4	31	33	11	4	22	138	6.0

CAREER STATS

				Field G	oals	3-Poi	nt	F-Thr	ows		Rebo	und	5						Sco	ring
SEASON	TEAM	GP-GS	MIN/AVG	FG-FGA	FG%	3FG-FGA	3FG%	FT-FTA	FT%	OFF	DEF	тот	AVG	PF-FO	AST	то	BLK	STL	PTS	AVG
2019-20	Hokies	23-3	486/21.1	46-115	.400	33-89	.371	13-20	.650	4	52	56	2.4	31-0	33	11	4	22	138	6.0
тот	AL	23-3	486/21.1	46-115	.400	33-89	.371	13-20	.650	4	52	56	2.4	31-0	33	11	4	22	138	6.0

AT THE RIM

- Has played in all 23 games, starting three contests.
- Hit a 3-pointer and pulled down a rebound versus Boston College (2/8).
- Playing in the middle of the Georgia Tech (2/4) zone, posted seven points, three rebounds and a career-high four steals.
- Went 3 for 4 from the field for seven points and grabbed a board against No. 5/6 Florida State (2/1).
- Posted his second-most points of the season with 13 versus Gardner-Webb (12/15), while recording two rebounds, three assists and two steals.
- Turned in a season-high 15 points thanks to five 3-pointers, while collecting six rebounds and a career-high seven assists against Delaware State (11/20).
- Played in 34 games, starting one of those (Central Connecticut State on Dec 1) in 2018-19.

CAREER HIGHS

Statistic	Value	
Points	21	vs Gardner-Webb 11/09/18
Rebounds	8	vs Saint Francis (PA) 11/24/18
Assists	7	vs Delaware St. 11/20/19
Steals	4	at Georgia Tech 02/04/20
Blocks	2	vs Northeastern 11/16/18
FG Made	7	vs Gardner-Webb 11/09/18
FG Attempts	11	at Georgia Tech 02/04/20
3FG Made	5	vs Gardner-Webb 11/09/18, vs Delaware St. 11/20/19
3FG Attempts	7	vs Gardner-Webb 11/09/18, vs Delaware St. 11/20/19
FT Made	3	5 times
FT Attempts	4	5 times

GAME-BY-GAME STATS

				Tot	al	3-Point	ers	Free ti	rows		Rebo	und	5							
Opponent	Date	GS	MIN	FG-FGA	PCT	3FG-3FGA	PCT	FT-FTA	PCT	OFF	DEF	тот	AVG	PF	Α	T/O	BLK	STL	PTS	AVG
at Clemson	11/05/2019	*	20:35	1-7	.143	1-5	.200	1-3	.333	4	2	6	6.0	5	2	2	0	1	4	4.0
Coppin St.	11/08/2019	*	23:15	3-8	.375	1-3	.333	0-0	.000	1	6	7	6.5	2	0	3	0	1	7	5.5
USC Upstate	11/13/2019		19:37	1-5	.200	0-4	.000	0-0	.000	0	4	4	5.7	1	2	0	0	0	2	4.3
Lehigh	11/16/2019		15:13	1-5	.200	0-3	.000	0-0	.000	0	4	4	5.3	1	0	0	1	0	2	3.8
Delaware St.	11/20/2019		25:47	5-10	.500	5-7	.714	0-0	.000	1	5	6	5.4	1	7	0	0	0	15	6.0
vs Michigan St.	11/25/2019		09:53	1-4	.250	0-1	.000	0-0	.000	1	0	1	4.7	0	1	0	0	1	2	5.3
vs Dayton	11/26/2019		12:59	1-3	.333	0-1	.000	1-2	.500	0	3	3	4.4	1	1	0	1	0	3	5.0
vs BYU	11/27/2019		10:51	1-1	1.000	1-1	1.000	0-0	.000	0	1	1	4.0	1	0	0	0	0	3	4.8
Duke	12/06/2019		16:11	2-6	.333	1-4	.250	2-2	1.000	2	2	4	4.0	0	2	0	0	1	7	5.0
Chattanooga	12/11/2019		06:43	0-2	.000	0-2	.000	0-0	.000	1	0	1	3.7	1	1	0	0	0	0	4.5
Gardner-Webb	12/15/2019		19:32	4-7	.571	2-4	.500	3-3	1.000	0	2	2	3.5	1	3	1	0	2	13	5.3
VMI	12/21/2019		21:34	4-7	.571	2-4	.500	3-4	.750	1	3	4	3.6	1	2	0	0	2	13	5.9
UMES	12/29/2019		13:47	1-4	.250	0-2	.000	2-2	1.000	2	2	4	3.6	0	2	0	0	1	4	5.8
at Virginia	01/04/2020		15:32	1-3	.333	1-3	.333	0-0	.000	0	0	0	3.4	0	1	0	0	0	3	5.6
at Syracuse	01/07/2020		13:56	1-3	.333	1-3	.333	0-0	.000	1	2	3	3.3	0	1	1	0	1	3	5.4
NC State	01/11/2020		07:00	0-4	.000	0-1	.000	0-0	.000	1	2	3	3.3	1	0	0	0	0	0	5.1
at Wake Forest	01/14/2020		07:34	0-2	.000	0-1	.000	0-0	.000	0	2	2	3.2	1	1	1	0	2	0	4.8
Syracuse	01/18/2020		14:36	2-6	.333	1-2	.500	0-0	.000	1	2	3	3.2	3	2	2	0	0	5	4.8
North Carolina	01/22/2020		05:35	1-2	.500	0-1	.000	0-0	.000	0	1	1	3.1	0	0	0	0	0	2	4.6
at Boston College	01/25/2020	*	09:06	1-3	.333	0-2	.000	1-2	.500	1	1	2	3.1	0	0	0	0	0	3	4.6
at Miami (FL)	01/28/2020		13:14	1-8	.125	1-5	.200	0-0	.000	0	1	1	3.0	0	1	0	0	2	3	4.5
Florida St.	02/01/2020		14:39	3-4	.750	1-2	.500	0-0	.000	0	1	1	2.9	0	0	1	0	0	7	4.6
at Georgia Tech	02/04/2020		18:09	3-11	.273	0-3	.000	1-2	.500	1	2	3	2.9	0	1	0	0	4	7	4.7
Boston College	02/08/2020		12:10	1-1	1.000	1-1	1.000	0-0	.000	1	0	1	2.8	1	0	1	0	0	3	4.6
Totals		3	347:28	39-116	.336	19-65	.292	14-20	.700	19	48	67	2.8	21	30	12	2	18	111	4.6

	SON TEAM GP-GS MIN 8-19 Hokies 34-1 486 9-20 Hokies 24-3 34-1			Field G	oals	3-Poi	nt	F-Thr	ows		Rebo	ounds							Scor	ring
SEASON	TEAM	GP-GS	MIN/AVG	FG-FGA	FG%	3FG-FGA	3FG%	FT-FTA	FT%	OFF	DEF	TOT	AVG	PF-FO	AST	TO	BLK	STL	PTS	AVG
2018-19	Hokies	34-1	486/14.3	57-117	.487	22-54	.407	23-31	.742	31	47	78	2.3	37-0	20	20	2	18	159	4.7
2019-20	Hokies	24-3	347/14.5	39-116	.336	19-65	.292	14-20	.700	19	48	67	2.8	21-1	30	12	2	18	111	4.6
тот	AL	58-4	833/14.4	96-233	.412	41-119	.345	37-51	.725	50	95	145	2.5	58-1	50	32	4	36	270	4.7

Player Pages Game 25 - Pitt



LANDERS **NOLLEY II** (NAH-lee)

Redshirt Freshman | 6-7 | 225 G/F | Atlanta, Ga.

High School Langston Hughes

Major: Public Health

2

WABISSA **BEDE** (wa-BEE-sah BEE-dee)

Junior | 6-0 | 200 G | North Andover, Mass.

High School
Cushing Academy

Major: Communications

3

5x ACC Freshman of the Week (Nov. 18, Dec. 2, 16, 30, Jan. 13) Maui Jim Maui Invitational All-Tournament Team 2018-19 ACC Academic Honor Roll

AT THE RIM

- Has played in all 24 games, drawing 23 starts.
- Third in the ACC in scoring (17.7 PPG), 13th in field-goal % (40.6), ninth in free-throw % (77.4), fourth in 3-point field-goal % (35.1), second in 3-pointers made per game (2.54) and 11th in defensive rebounds per game (5.04).
- · Has scored in double figures in 12 straight games.
- Posted his second double-double of the season, tallying 29 points and a career-high 11 rebounds vs. Boston College (2/8).
- Cracked the double-digit plateau at Georgia Tech (2/4) with 10 points, while obtaining seven rebounds and two assists.
- Had the best debut by a freshman in Tech history, breaking the school record of most points in a debut with a career-high 30, the fourth-most by an ACC freshman in a debut.
- · Led Langston Hughes HS to two state titles.
- His father, Landers Nolley Sr., played for Dale Brown at LSU.

CAREER HIGHS

Statistic	Value	
Points	30	at Clemson 11/05/19
Rebounds	11	vs Boston College 02/08/20
Assists	7	vs Syracuse 01/18/20
Steals	3	vs Michigan St. 11/25/19
Blocks	2	vs Michigan St. 11/25/19
FG Made	12	at Clemson 11/05/19, vs Boston College 02/08/20
FG Attempts	23	at Clemson 11/05/19
3FG Made	7	vs Lehigh 11/16/19
3FG Attempts	13	vs Syracuse 01/18/20
FT Made	10	vs North Carolina 01/22/20
FT Attempts	11	vs North Carolina 01/22/20

GAME-BY-GAME STATS

				Tota	1	3-Point	ers	Free t	rows		Rebo	unds								
Opponent	Date	GS	MIN	FG-FGA	PCT	3FG-3FGA	PCT	FT-FTA		OFF	DEF	тот	AVG	PF	Α	T/O	BLK	STL	PTS	AVG
at Clemson	11/05/2019	*	36:57	12-23	.522	4-8	.500	2-4	.500	1	4	5	5.0	3	0	5	0	2	30	30.0
Coppin St.	11/08/2019	*	26:20	3-10	.300	0-5	.000	5-7	.714	0	7	7	6.0	1	1	3	1	1	11	20.5
USC Upstate	11/13/2019	*	33:35	8-14	.571	4-7	.571	3-4	.750	0	6	6	6.0	0	3	2	0	1	23	21.3
Lehigh	11/16/2019	*	29:46	10-19	.526	7-12	.583	0-0	.000	0	5	5	5.8	2	4	5	1	2	27	22.8
Delaware St.	11/20/2019	*	18:25	4-8	.500	2-5	.400	0-0	.000	0	1	1	4.8	1	3	2	0	0	10	20.2
vs Michigan St.	11/25/2019	*	36:30	5-12	.417	4-6	.667	8-8	1.000	0	4	4	4.7	0	5	3	2	3	22	20.5
vs Dayton	11/26/2019	*	24:28	5-13	.385	3-6	.500	2-2	1.000	0	6	6	4.9	3	1	3	0	1	15	19.7
vs BYU	11/27/2019	*	35:30	9-18	.500	3-4	.750	1-1	1.000	0	7	7	5.1	1	1	1	0	1	22	20.0
Duke	12/06/2019	*	29:19	3-7	.429	0-2	.000	1-2	.500	0	8	8	5.4	3	4	9	0	0	7	18.6
Chattanooga	12/11/2019	*	34:03	7-20	.350	1-7	.143	4-5	.800	1	5	6	5.5	1	3	2	0	0	19	18.6
Gardner-Webb	12/15/2019	*	30:13	6-14	.429	5-10	.500	1-2	.500	0	9	9	5.8	2	3	1	0	0	18	18.5
VMI	12/21/2019	*	18:26	1-11	.091	1-5	.200	1-2	.500	1	1	2	5.5	1	2	3	0	1	4	17.3
UMES	12/29/2019	*	22:56	6-13	.462	3-8	.375	3-4	.750	3	7	10	5.8	1	3	0	0	0	18	17.4
at Virginia	01/04/2020	*	33:02	7-16	.438	3-8	.375	1-1	1.000	1	4	5	5.8	2	2	5	0	0	18	17.4
at Syracuse	01/07/2020	*	36:20	4-14	.286	1-11	.091	4-6	.667	1	4	5	5.7	3	4	1	0	1	13	17.1
NC State	01/11/2020	*	33:00	8-19	.421	4-7	.571	9-10	.900	2	5	7	5.8	2	1	3	0	1	29	17.9
at Wake Forest	01/14/2020	*	31:32	7-19	.368	3-9	.333	4-5	.800	1	2	3	5.6	5	2	2	0	2	21	18.1
Syracuse	01/18/2020	*	39:14	5-16	.313	3-13	.231	0-0	.000	0	6	6	5.7	1	7	4	1	0	13	17.8
North Carolina	01/22/2020	*	44:25	5-17	.294	2-8	.250	10-11	.909	1	6	7	5.7	3	2	3	0	0	22	18.0
at Boston College	01/25/2020		32:32	7-17	.412	0-3	.000	1-2	.500	1	1	2	5.6	2	2	4	1	1	15	17.9
at Miami (FL)	01/28/2020	*	26:46	6-15	.400	2-6	.333	0-0	.000	1	4	5	5.5	3	2	1	0	1	14	17.7
Florida St.	02/01/2020	*	29:03	5-16	.313	2-8	.250	2-2	1.000	1	6	7	5.6	2	2	3	0	0	14	17.5
at Georgia Tech	02/04/2020	*	27:17	4-14	.286	1-9	.111	1-2	.500	2	5	7	5.7	3	2	3	0	0	10	17.2
Boston College	02/08/2020	*	36:26	12-22	.545	3-7	.429	2-4	.500	3	8	11	5.9	2	1	2	1	0	29	17.7
Totals		23	746:05	149-367	.406	61-174	.351	65-84	.774	20	121	141	5.9	47	60	70	7	18	424	17.7

CAREER STATS

SEASC	N TEAM	GP-GS	MIN/AVG	FG-FGA	FG%	3FG-FGA	3FG%	FT-FTA	FT%	OFF	DEF	TOT	AVG	PF-FO	AST	то	BLK	STL	PTS	AVG
2019-2	0 Hokies	24-23	746/31.1	149-367	.406	61-174	.351	65-84	.774	20	121	141	5.9	47-1	60	70	7	18	424	17.7
TO	DTAL	24-23	746/31.1	149-367	.406	61-174	.351	65-84	.774	20	121	141	5.9	47-1	60	70	7	18	424	17.7

2018-19 ACC Academic Honor Roll

AT THE RIM

- · Has played in all 24 games, starting each contest.
- Third in the ACC in assists per game (6.00) and first in assist-turnover ratio (3.35). Then he is fourth in ACC-only games with 5.54 assists p/g and first with a 2.57 A/TO ratio.
- Tallied five points, two rebounds, three assists and a steal versus Boston College (2/8).
- Played his fewest minutes in a game this season at Georgia Tech (2/4), playing 16 minutes and getting three points, one rebound, two assists and two steals.
- Recorded four points, five rebounds, six assists and a steal against No. 5/6 Florida State (2/1).
- Put together a near double-double effort versus North Carolina (1/22), posting eight points, eight assists and five rebounds.
- Played in 35 games, starting 28 of those in 2018-19.

CAREER HIGHS

Statistic	Value	
Points	14	vs UMES 12/28/18
Rebounds	9	vs Coppin St. 11/08/19
Assists	10	vs Coppin St. 11/08/19, vs Delaware St. 11/20/19
Steals	4	4 times
Blocks	2	vs The Citadel 11/12/17, at Georgia Tech 02/04/20, at Miami (FL) 01/28/20
FG Made	6	vs Duke 12/06/19
FG Attempts	13	vs BYU 11/27/19
3FG Made	4	vs UMES 12/28/18
3FG Attempts	5	vs Duke 02/26/19, vs BYU 11/27/19
FT Made	6	vs Houston Baptist 11/21/17
FT Attempts	9	vs Michigan St. 11/25/19

GAME-BY-GAME STATS

				Tot	al	3-Point	ers	Free t	hrows		Rebo	und	5							
Opponent	Date	GS	MIN	FG-FGA	PCT	3FG-3FGA	PCT	FT-FTA	PCT	OFF	DEF	тот	AVG	PF	Α	T/O	BLK	STL	PTS	AVG
at Clemson	11/05/2019	*	31:44	2-4	.500	0-1	.000	3-4	.750	0	8	8	8.0	3	6	3	1	0	7	7.0
Coppin St.	11/08/2019	*	24:15	1-4	.250	1-3	.333	0-0	.000	0	9	9	8.5	2	10	2	0	2	3	5.0
USC Upstate	11/13/2019	*	25:44	3-8	.375	1-2	.500	0-0	.000	0	2	2	6.3	2	8	2	1	1	7	5.7
Lehigh	11/16/2019	*	25:14	2-6	.333	0-2	.000	0-0	.000	0	3	3	5.5	1	6	1	0	3	4	5.3
Delaware St.	11/20/2019	*	23:15	2-3	.667	1-2	.500	0-2	.000	0	5	5	5.4	0	10	0	0	1	5	5.2
vs Michigan St.	11/25/2019	*	30:43	3-10	.300	0-3	.000	5-9	.556	0	3	3	5.0	4	5	2	1	0	11	6.2
vs Dayton	11/26/2019	*	33:34	2-9	.222	0-4	.000	2-3	.667	0	2	2	4.6	3	6	1	0	3	6	6.1
vs BYU	11/27/2019	*	34:07	5-13	.385	1-5	.200	0-1	.000	1	3	4	4.5	2	7	2	0	0	11	6.8
Duke	12/06/2019	*	35:03	6-10	.600	0-1	.000	0-0	.000	0	4	4	4.4	0	5	2	0	0	12	7.3
Chattanooga	12/11/2019	*	38:26	3-7	.429	1-1	1.000	0-0	.000	2	6	8	4.8	1	7	2	1	1	7	7.3
Gardner-Webb	12/15/2019	*	24:18	3-5	.600	1-2	.500	1-2	.500	1	0	1	4.5	1	5	2	0	0	8	7.4
VMI	12/21/2019	*	29:36	1-3	.333	0-1	.000	2-2	1.000	0	3	3	4.3	0	2	1	0	0	4	7.1
UMES	12/29/2019	*	19:55	0-4	.000	0-2	.000	0-0	.000	0	3	3	4.2	0	6	0	1	1	0	6.5
at Virginia	01/04/2020	*	30:23	0-2	.000	0-1	.000	0-0	.000	0	4	4	4.2	3	2	2	0	2	0	6.1
at Syracuse	01/07/2020	*	33:38	0-1	.000	0-0	.000	2-2	1.000	0	3	3	4.1	1	8	3	0	2	2	5.8
NC State	01/11/2020	*	27:40	0-3	.000	0-3	.000	2-2	1.000	0	2	2	4.0	2	7	2	0	2	2	5.6
at Wake Forest	01/14/2020	*	28:40	3-5	.600	0-2	.000	0-4	.000	1	2	3	3.9	4	9	2	0	0	6	5.6
Syracuse	01/18/2020	*	25:13	4-7	.571	1-3	.333	0-1	.000	2	3	5	4.0	4	3	0	0	0	9	5.8
North Carolina	01/22/2020	*	44:19	3-9	.333	1-2	.500	1-2	.500	0	5	5	4.1	2	8	1	0	2	8	5.9
at Boston College	01/25/2020	*	36:25	3-8	.375	1-2	.500	2-3	.667	0	5	5	4.1	5	5	2	0	4	9	6.1
at Miami (FL)	01/28/2020	*	37:11	0-5	.000	0-1	.000	1-4	.250	1	1	2	4.0	1	8	6	2	2	1	5.8
Florida St.	02/01/2020	*	32:02	2-6	.333	0-2	.000	0-0	.000	0	5	5	4.0	2	6	2	0	1	4	5.7
at Georgia Tech	02/04/2020	*	15:53	1-1	1.000	1-1	1.000	0-0	.000	0	1	1	3.9	3	2	1	2	0	3	5.6
Boston College	02/08/2020	*	32:36	2-6	.333	1-3	.333	0-0	.000	0	2	2	3.8	2	3	2	0	1	5	5.6
Totals		24	719:55	51-139	.367	11-49	.224	21-41	.512	8	84	92	3.8	48	144	43	9	28	134	5.6

SEASON	TEAM	GP-GS	MIN/AVG	FG-FGA	FG%	3FG-FGA	3FG%	FT-FTA	FT%	OFF	DEF	TOT	AVG	PF-FO	AST	то	BLK	STL	PTS	AVG
2017-18	Hokies	28-0	233/8.3	25-51	.490	9-17	.529	11-18	.611	4	20	24	0.9	27-1	23	9	3	7	70	2.5
2018-19	Hokies	35-26	886/25.3	51-127	.402	23-65	.354	7-13	.538	8	78	86	2.5	58-0	82	37	3	38	132	3.8
2019-20	Hokies	24-24	720/30.0	51-139	.367	11-49	.224	21-41	.512	8	84	92	3.8	48-1	144	43	9	28	134	5.6
TOT		07.50	1020/21 1	127 217	401	42 121	220	20.72	F43	20	100	202	2.2	122.2	240	00	15	73	226	20

Game 25 - Pitt Player Pages



NAHIEM ALLEYNE (na-HEEM ah-LEAN)

Freshman | 6-3 | 195 G | Buford, Ga.

High School Mountain View

Major: University Studies

JONATHAN KABONGO (kuh-BONGO)

Sophomore | 6-4 | 195 G | Toronto, Canada

High School Thornlea Secondary

Major: Creative Writing

10

AT THE RIM

- Has played in all 24 games, drawing 19 starts.
- Scored his most points since Jan. 18 with dropping 16 on Boston College (2/8) with five rebounds and two assists.
- Recorded five points, two rebounds and two assists at Georgia Tech (2/4).
- Recorded seven points and an assist against No. 5/6 Florida State (2/1).
- Turned in his best scoring game, recording a career-high 22 points on 7-of-13 shooting, while going a perfect 5 for 5 from the charity stripe, and five rebounds vs. Chattanooga (12/11).
- Two-year letterwinner at Mountain View High School.
- GHSA All-State and All-Region.
- Averaged 17.2 points per game and made 63 three-pointers in the 2018-19 season.
- · A three-star on 247 Sports.
- Ranked as the 21st-best player in the state of Georgia.

CAREER HIGHS

Statistic	Value	
Points	22	vs Chattanooga 12/11/19
Rebounds	5	vs Boston College 02/08/20, vs Chattanooga 12/11/19
Assists	4	vs USC Upstate 11/13/19, vs Syracuse 01/18/20, vs BYU 11/27/19
Steals	2	vs Michigan St. 11/25/19
Blocks	2	vs Delaware St. 11/20/19
FG Made	7	vs Delaware St. 11/20/19, vs Chattanooga 12/11/19
FG Attempts	16	vs Boston College 02/08/20
3FG Made	5	vs Delaware St. 11/20/19, vs Syracuse 01/18/20
3FG Attempts	10	vs Boston College 02/08/20
FT Made	5	at Clemson 11/05/19, vs Chattanooga 12/11/19, at Wake Forest 01/14/20
FT Attempts	6	at Clemson 11/05/19, at Wake Forest 01/14/20

GAME-BY-GAME STATS

				Tota		3-Point		Free ti			Rebo									
Opponent	Date	GS	MIN	FG-FGA	PCT	3FG-3FGA	PCT	FT-FTA	PCT	OFF	DEF	тот	AVG	PF	Α	T/O	BLK	STL	PTS	AVG
at Clemson	11/05/2019		22:44	2-9	.222	2-6	.333	5-6	.833	0	3	3	3.0	1	1	1		1	11	11.0
Coppin St.	11/08/2019	*	23:28	6-8	.750	4-6	.667	2-2	1.000	0	2	2	2.5	0	0	1	0	0	18	14.5
USC Upstate	11/13/2019	*	25:13	3-6	.500	1-3	.333	2-3	.667	0	2	2	2.3	0	4	0	1	0	9	12.7
Lehigh	11/16/2019	*	20:43	1-7	.143	0-3	.000	3-4	.750	0	2	2	2.3	0	1	0	0	0	5	10.8
Delaware St.	11/20/2019	*	31:15	7-11	.636	5-9	.556	1-1	1.000	0	4	4	2.6	0	1	0	2	1	20	12.6
vs Michigan St.	11/25/2019	*	33:51	3-10	.300	2-4	.500	2-3	.667	0	3	3	2.7	2	1	0	0	2	10	12.2
vs Dayton	11/26/2019	*	30:57	3-8	.375	0-1	.000	3-5	.600	0	2	2	2.6	2	3	1	0	0	9	11.7
vs BYU	11/27/2019	*	36:28	5-8	.625	2-4	.500	0-0	.000	0	3	3	2.6	1	4	2	1	0	12	11.8
Duke	12/06/2019	*	32:25	2-6	.333	1-3	.333	1-2	.500	2	0	2	2.6	0	1	1	0	1	6	11.1
Chattanooga	12/11/2019	*	35:32	7-13	.538	3-7	.429	5-5	1.000	1	4	5	2.8	1	0	2	0	0	22	12.2
Gardner-Webb	12/15/2019	*	23:15	0-4	.000	0-2	.000	0-0	.000	0	2	2	2.7	1	1	1	0	0	0	11.1
VMI	12/21/2019	*	27:43	2-7	.286	0-2	.000	1-3	.333	0	2	2	2.7	0	2	1	0	0	5	10.6
UMES	12/29/2019	*	25:05	1-10	.100	0-5	.000	3-3	1.000	1	0	1	2.5	0	2	1	0	0	5	10.2
at Virginia	01/04/2020	*	22:14	1-9	.111	0-1	.000	0-0	.000	0	2	2	2.5	2	0	0	0	1	2	9.6
at Syracuse	01/07/2020	*	22:55	2-6	.333	2-6	.333	0-2	.000	1	2	3	2.5	3	1	2	0	0	6	9.3
NC State	01/11/2020	*	21:18	1-6	.167	1-1	1.000	2-3	.667	0	4	4	2.6	2	2	0	0	0	5	9.1
at Wake Forest	01/14/2020		17:58	2-3	.667	1-2	.500	5-6	.833	0	2	2	2.6	2	0	0	0	1	10	9.1
Syracuse	01/18/2020		28:32	6-7	.857	5-6	.833	0-0	.000	0	3	3	2.6	1	4	0	0	0	17	9.6
North Carolina	01/22/2020		33:47	4-11	.364	3-9	.333	0-0	.000	0	2	2	2.6	0	3	0	0	0	11	9.6
at Boston College	01/25/2020		23:07	4-9	.444	2-4	.500	0-1	.000	0	3	3	2.6	3	0	1	1	0	10	9.7
at Miami (FL)	01/28/2020	*	17:51	3-4	.750	1-2	.500	0-0	.000	0	2	2	2.6	2	0	0	0	1	7	9.5
Florida St.	02/01/2020	*	21:56	2-6	.333	1-4	.250	2-2	1.000	0	0	0	2.5	3	1	1	0	0	7	9.4
at Georgia Tech	02/04/2020	*	30:03	2-5	.400	1-4	.250	0-0	.000	1	1	2	2.4	3	2	1	0	0	5	9.2
Boston College	02/08/2020	*	37:12	5-16	.313	3-10	.300	3-3	1.000	0	5	5	2.5	5	2	0	0	0	16	9.5
Totals		19	645:33	74-189	.392	40-104	.385	40-54	.741	6	55	61	2.5	34	36	16	5	8	228	9.5

CAREER STATS

				Field G	ioals	3-Poi	nt	F-Thr	ows	1	Rebo	und	5						Sco	ring
SEASON	TEAM	GP-GS	MIN/AVG	FG-FGA	FG%	3FG-FGA	3FG%	FT-FTA	FT%	OFF	DEF	тот	AVG	PF-FO	AST	то	BLK	STL	PTS	AVG
2019-20	Hokies	24-19	646/26.9	74-189	.392	40-104	.385	40-54	.741	6	55	61	2.5	34-1	36	16	5	8	228	9.5
тот	AL	24-19	646/26.9	74-189	.392	40-104	.385	40-54	.741	6	55	61	2.5	34-1	36	16	5	8	228	9.5

AT THE RIM

- Has yet to see action.
- Played in 21 games in 2018-19.
- Hit a 3-pointer, pulled down two rebounds and swatted a shot against Miami (Fla) in the second round of the ACC Tournament.
- Tied a career high and scored an ACC-high six points at Pitt, while collecting ACC highs in three categories—two rebounds, one assist and a steal in his second-most minutes of the season with 13.
- Scored his first points in ACC action, coming off the bench in the final minute and making a layup versus Syracuse.
- · Played in his first league game against Wake Forest.
- Scored his first points as a Hokie against Central Connecticut State, nailing a 3-pointer.
- Played in the season opener against Gardner-Webb, earning his first assist.

CAREER HIGHS

Statistic	Value	
Points	6	at Pittsburgh 02/16/19, vs UMES 12/28/18
Rebounds	2	at Pittsburgh 02/16/19, vs Northeastern 11/16/18, vs Miami (FL) 03/13/19
Assists	1	4 times
Steals	1	at Notre Dame 02/23/19, at Pittsburgh 02/16/19, vs South Carolina St. 12/09/18
Blocks	1	vs Miami (FL) 03/13/19
FG Made	2	at Pittsburgh 02/16/19, vs UMES 12/28/18
FG Attempts	5	vs UMES 12/28/18
3FG Made	2	at Pittsburgh 02/16/19
3FG Attempts	4	vs Central Conn. St. 12/01/18, vs UMES 12/28/18
FT Made	1	vs Virginia 02/18/19, vs UMES 12/28/18
FT Attempts	2	vs UMES 12/28/18

GAME-BY-GAME STATS

				Field G	ioals	3-Poi	nt	F-Thr	ows		Rebo	und	s						Sco	ring
SEASO	N TEAM	GP-GS	MIN/AVG	FG-FGA	FG%	3FG-FGA	3FG%	FT-FTA	FT%	OFF	DEF	тот	AVG	PF-FO	AST	то	BLK	STL	PTS	AVG
2018-1	018-19 Hokies 21-0 102/			11-28	.393	7-22	.318	2-4	.500	0	12	12	0.6	10-0	4	4	1	3	31	1.5
TO	TOTAL 21-0 102/		102/4.8	11-28	.393	7-22	.318	2-4	.500	0	12	12	0.6	10-0	4	4	1	3	31	1.5

Player Pages Game 25 - Pitt



BRENDAN **PALMER**

Sophomore | 6-4 | 195 G | Winston-Salem, N.C.

High School
Forsyth Country Day

Major: Public Health



P.J. HORNE

Junior | 6-6 | 225 F | Tifton, Ga.

High School Tift County

Major: Sociology

14

2018-19 ACC Academic Honor Roll

AT THE RIM

- Has played in two games.
- Scored the first basket of his career versus Maryland Eastern Shore (12/29), making a contested layup and finishing with a career-high three rebounds.
- Came in off the bench in the final two minutes against Coppin State (11/8) in the home opener, earning his first career rebound and a steal.
- Appeared in four games in the 2018-19 season.
- Played in his first ACC game against Miami (Fla.).
- Appeared versus Central Connecticut State.
- Came in against St. Francis (Pa.).
- · College debut was versus Northeastern.
- Member of the National Honor Society.
- Lettered previous season at Calvary Day School, where he also ran track.

CAREER HIGHS

Statistic	Value	
Points	2	vs UMES 12/29/19
Rebounds	3	vs UMES 12/29/19
Steals	1	vs Coppin St. 11/08/19
FG Made	1	vs UMES 12/29/19
FG Attempts	2	vs Coppin St. 11/08/19, vs UMES 12/29/19
3FG Attempts	2	vs Coppin St. 11/08/19

GAME-BY-GAME STATS

				Tota	al	3-Point	ers	Free th	rows	'	Rebo	unds	s							
Opponent	Date	GS	MIN	FG-FGA	PCT	3FG-3FGA	PCT	FT-FTA	PCT	OFF	DEF	тот	AVG	PF	A	T/O	BLK	STL	PTS	AVG
Coppin St.	11/08/2019		02:09	0-2	.000	0-2	.000	0-0	.000	0	1	1	1.0	0	0	0	0	1	0	0.0
UMES	12/29/2019		06:19	1-2	.500	0-1	.000	0-0	.000	1	2	3	2.0	0	0	1	0	0	2	1.0
Totals		0	08:28	1-4	.250	0-3	.000	0-0	.000	1	3	4	2.0	0	0	1	0	1	2	1.0

CAREER STATS

				Field G	ioals	3-Poi	nt	F-Thr	ows		Rebo	unds	5						Sco	ring
SEASON	TEAM	GP-GS	MIN/AVG	FG-FGA	FG%	3FG-FGA	3FG%	FT-FTA	FT%	OFF	DEF	тот	AVG	PF-FO	AST	то	BLK	STL	PTS	AVG
2018-19	Hokies	4-0	3/0.7	0-0	.000	0-0	.000	0-0	.000	0	0	0	0.0	0-0	0	0	0	0	0	0.0
2019-20	Hokies	2-0	8/4.2	1-4	.250	0-3	.000	0-0	.000	1	3	4	2.0	0-0	0	1	0	1	2	1.0
тот	AL	6-0	11/1.9	1-4	.250	0-3	.000	0-0	.000	1	3	4	0.7	0-0	0	1	0	1	2	0.3

2018-19 ACC Academic Honor Roll

AT THE RIM

- Has played in all 24 games, starting each contest.
- Posted four points and four rebounds versus Boston College (2/8).
- Tallied five points, three rebounds and a block at Georgia Tech (2/4).
- Held scoreless for the first time this season, snapping his 21-game streak of owning at least one bucket, and finished with three rebounds and two blocks vs. No. 5/6 Florida State (2/1).
- After only making one 3-pointer last year in 29 games, had his nine-game streak of making at least one this season snapped versus Chattanooga (12/11), with going 0 for 3 from downtown, but had five rebounds and a career-high two steals.
- Played in 29 games last season, starting four contests.

CAREER HIGHS

Statistic	Value	
Points	16	vs Iowa 11/28/17
Rebounds	7	vs Miami (FL) 02/03/18, at Clemson 11/05/19, vs Michigan St. 11/25/19
Assists	3	vs Saint Francis (PA) 11/24/18
Steals	2	vs Chattanooga 12/11/19, vs VMI 12/21/19, at Boston College 01/25/20
Blocks	2	7 times
FG Made	6	4 times
FG Attempts	13	vs Duke 12/06/19
3FG Made	3	vs Coppin St. 11/08/19, vs Duke 12/06/19, vs BYU 11/27/19
3FG Attempts	9	at Virginia 01/04/20
FT Made	4	vs Iowa 11/28/17, vs N.C. A&T 12/28/17, vs Clemson 02/21/18
FT Attempts	7	vs Miami (FL) 02/03/18

GAME-BY-GAME STATS

				Tot	al	3-Point	ers	Free th	rows		Rebo	ounds	;							
Opponent	Date	GS	MIN	FG-FGA	PCT	3FG-3FGA	PCT	FT-FTA	PCT	OFF	DEF	TOT	AVG	PF	Α	T/O	BLK	STL	PTS	AVG
at Clemson	11/05/2019	*	35:41	3-7	.429	1-4	.250	1-1	1.000	0	7	7	7.0	1	2	1	0	0	8	8.0
Coppin St.	11/08/2019	*	22:36	3-5	.600	3-4	.750	0-0	.000	1	2	3	5.0	1	2	1	0	1	9	8.5
USC Upstate	11/13/2019	*	25:00	4-7	.571	1-2	.500	0-0	.000	0	4	4	4.7	3	0	1	1	0	9	8.7
Lehigh	11/16/2019	*	25:50	6-8	.750	2-4	.500	0-0	.000	4	1	5	4.8	1	0	2	0	0	14	10.0
Delaware St.	11/20/2019	*	15:21	3-6	.500	1-3	.333	0-0	.000	1	1	2	4.2	2	1	3	0	0	7	9.4
vs Michigan St.	11/25/2019	*	29:40	5-6	.833	2-2	1.000	0-1	.000	4	3	7	4.7	3	1	1	1	0	12	9.8
vs Dayton	11/26/2019	*	28:03	3-4	.750	1-2	.500	0-0	.000	1	2	3	4.4	2	1	1	2	1	7	9.4
vs BYU	11/27/2019	*	31:23	5-6	.833	3-4	.750	0-0	.000	0	4	4	4.4	1	1	1	1	0	13	9.9
Duke	12/06/2019	*	33:36	6-13	.462	3-8	.375	0-0	.000	0	6	6	4.6	1	0	1	2	0	15	10.4
Chattanooga	12/11/2019	*	32:17	1-6	.167	0-3	.000	0-0	.000	2	3	5	4.6	1	0	0	1	2	2	9.6
Gardner-Webb	12/15/2019	*	18:59	1-4	.250	1-3	.333	0-0	.000	0	5	5	4.6	4	0	2	0	1	3	9.0
VMI	12/21/2019	*	26:43	3-8	.375	0-4	.000	0-0	.000	1	3	4	4.6	1	0	1	0	2	6	8.8
UMES	12/29/2019	*	18:39	3-3	1.000	1-1	1.000	0-0	.000	1	4	5	4.6	0	0	0	0	1	7	8.6
at Virginia	01/04/2020	*	32:03	2-12	.167	0-9	.000	0-0	.000	1	4	5	4.6	3	0	1	0	0	4	8.3
at Syracuse	01/07/2020	*	23:28	5-8	.625	0-3	.000	2-2	1.000	1	1	2	4.5	3	0	1	0	1	12	8.5
NC State	01/11/2020	*	31:44	1-3	.333	1-2	.500	0-0	.000	1	5	6	4.6	4	0	1	0	1	3	8.2
at Wake Forest	01/14/2020	*	23:11	3-5	.600	1-3	.333	0-0	.000	0	5	5	4.6	2	0	2	2	0	7	8.1
Syracuse	01/18/2020	*	27:19	3-5	.600	1-2	.500	2-5	.400	0	5	5	4.6	0	0	0	0	1	9	8.2
North Carolina	01/22/2020	*	42:22	1-5	.200	1-4	.250	3-4	.750	0	5	5	4.6	4	0	2	1	1	6	8.1
at Boston College	01/25/2020	*	35:34	1-6	.167	1-4	.250	0-0	.000	0	6	6	4.7	2	1	1	0	2	3	7.8
at Miami (FL)	01/28/2020	*	36:39	2-7	.286	2-3	.667	0-0	.000	1	3	4	4.7	2	1	1	2	1	6	7.7
Florida St.	02/01/2020	*	26:21	0-6	.000	0-6	.000	0-0	.000	0	3	3	4.6	0	0	0	2	0	0	7.4
at Georgia Tech	02/04/2020	*	26:33	2-4	.500	1-2	.500	0-2	.000	0	3	3	4.5	3	0	1	1	0	5	7.3
Boston College	02/08/2020	*	32:38	1-2	.500	0-1	.000	2-3	.667	1	3	4	4.5	4	0	1	0	0	4	7.1
Totals		24	681:39	67-146	.459	27-83	.325	10-18	.556	20	88	108	4.5	48	10	26	16	15	171	7.1

				Field G	oals	3-Poi	nt	F-Thr	ows		Rebo	unds							Scor	ring
SEASON	TEAM	GP-GS	MIN/AVG	FG-FGA	FG%	3FG-FGA	3FG%	FT-FTA	FT%	OFF	DEF	TOT	AVG	PF-FO	AST	то	BLK	STL	PTS	AVG
2017-18	Hokies	28-1	327/11.7	49-83	.590	2-6	.333	28-42	.667	31	36	67	2.4	40-2	2	18	7	4	128	4.6
2018-19	Hokies	29-4	379/13.1	42-74	.568	1-8	.125	12-16	.750	32	33	65	2.2	49-0	10	26	8	5	97	3.3
2019-20	Hokies	24-24	682/28.4	67-146	.459	27-83	.325	10-18	.556	20	88	108	4.5	48-0	10	26	16	15	171	7.1
тот	AL	81-29	1387/17.1	158-303	.521	30-97	.309	50-76	.658	83	157	240	3.0	137-2	22	70	31	24	396	4.9

Game 25 - Pitt Player Pages



JALEN CONE

Freshman | 5-10 | 170 G | Walkertown, N.C.

High School Walkertown

Major: Undecided

5

AT THE RIM

- Has played in all 24 games, drawing three starts.
- Makes 1.92 triples per game in ACC play, which is 15th.
- Made his most field goals in a game since Jan. 22 with three for a total of six points versus Boston College (2/8).
- Posted seven points all off free throws with a perfect 7-of-7 mark and an assist at Georgia Tech (2/4).
- Had his five-game streak of scoring in double figures snapped at BC (1/25), tallying six points and an assist.
- Hit a career-high six 3-pointers on his way to 18 points and pulled down a career-best seven rebounds vs. UNC (1/22).
- Top 100 prospect, ranked as the No. 8 point guard in the nation and a four-star prospect by 247Sports.com.
- Reclassified from the 2020 class and graduated from high school this past summer a year early.
- Ranked 53rd in the ESPN 100 rankings for the Class of 2020.
- · Has a daughter named Ivy Faithe Cone.

CAREER HIGHS

Statistic	Value	
Points	19	at Syracuse 01/07/20
Rebounds	7	vs North Carolina 01/22/20
Assists	4	vs Lehigh 11/16/19
Steals	1	vs Delaware St. 11/20/19, at Wake Forest 01/14/20
Blocks	1	vs North Carolina 01/22/20
FG Made	6	vs North Carolina 01/22/20
FG Attempts	13	vs North Carolina 01/22/20
3FG Made	6	vs North Carolina 01/22/20
3FG Attempts	11	vs North Carolina 01/22/20
FT Made	7	at Georgia Tech 02/04/20
FT Attempts	7	at Georgia Tech 02/04/20

GAME-BY-GAME STATS

				Tot	al	3-Point	ers	Free t	nrows		Rebo	und	s							
Opponent	Date	GS	MIN	FG-FGA	PCT	3FG-3FGA	PCT	FT-FTA	PCT	OFF	DEF	тот	AVG	PF	Α	T/O	BLK	STL	PTS	AVG
at Clemson	11/05/2019		08:16	1-2	.500	1-1	1.000	0-0	.000	0	1	1	1.0	0	0	0	0	0	3	3.0
Coppin St.	11/08/2019		15:45	2-7	.286	1-4	.250	0-0	.000	0	1	1	1.0	2	0	3	0	0	5	4.0
USC Upstate	11/13/2019		14:16	4-5	.800	3-3	1.000	0-0	.000	0	1	1	1.0	3	0	1	0	0	11	6.3
Lehigh	11/16/2019		14:46	3-5	.600	2-4	.500	0-0	.000	0	1	1	1.0	2	4	1	0	0	8	6.8
Delaware St.	11/20/2019		17:55	5-8	.625	5-7	.714	2-2	1.000	1	0	1	1.0	1	1	2	0	1	17	8.8
vs Michigan St.	11/25/2019		09:17	1-1	1.000	0-0	.000	0-1	.000	0	2	2	1.2	3	0	2	0	0	2	7.7
vs Dayton	11/26/2019		07:20	0-1	.000	0-0	.000	0-0	.000	0	0	0	1.0	2	0	1	0	0	0	6.6
vs BYU	11/27/2019		05:53	0-3	.000	0-2	.000	2-2	1.000	0	0	0	0.9	1	0	0	0	0	2	6.0
Duke	12/06/2019		04:57	1-3	.333	0-0	.000	0-0	.000	0	0	0	0.8	0	0	0	0	0	2	5.6
Chattanooga	12/11/2019		14:26	1-3	.333	1-1	1.000	0-0	.000	0	1	1	0.8	1	0	1	0	0	3	5.3
Gardner-Webb	12/15/2019		15:42	2-6	.333	1-5	.200	1-1	1.000	0	1	1	0.8	0	1	1	0	0	6	5.4
VMI	12/21/2019		12:38	2-6	.333	2-3	.667	3-3	1.000	0	1	1	0.8	1	0	0	0	0	9	5.7
UMES	12/29/2019		25:11	4-7	.571	3-4	.750	0-0	.000	0	4	4	1.1	2	1	0	0	0	11	6.1
at Virginia	01/04/2020		09:30	0-3	.000	0-2	.000	0-0	.000	0	1	1	1.1	2	0	2	0	0	0	5.6
at Syracuse	01/07/2020		18:46	5-7	.714	5-7	.714	4-4	1.000	0	1	1	1.1	1	1	1	0	0	19	6.5
NC State	01/11/2020		21:13	3-8	.375	2-4	.500	2-2	1.000	0	1	1	1.1	2	0	0	0	0	10	6.8
at Wake Forest	01/14/2020		22:14	5-8	.625	4-6	.667	1-2	.500	0	0	0	1.0	0	0	0	0	1	15	7.2
Syracuse	01/18/2020	*	32:08	5-11	.455	4-8	.500	0-0	.000	0	0	0	0.9	2	1	1	0	0	14	7.6
North Carolina	01/22/2020	*	35:15	6-13	.462	6-11	.545	0-0	.000	1	6	7	1.3	3	2	2	1	0	18	8.2
at Boston College	01/25/2020	*	22:48	2-5	.400	2-4	.500	0-0	.000	0	0	0	1.2	4	1	3	0	0	6	8.1
at Miami (FL)	01/28/2020		14:33	0-2	.000	0-2	.000	0-0	.000	0	2	2	1.2	3	0	1	0	0	0	7.7
Florida St.	02/01/2020		12:22	1-3	.333	1-2	.500	0-0	.000	0	1	1	1.2	0	0	0	0	0	3	7.5
at Georgia Tech	02/04/2020		24:28	0-3	.000	0-2	.000	7-7	1.000	0	0	0	1.2	1	1	1	0	0	7	7.4
Boston College	02/08/2020		15:22	3-4	.750	0-1	.000	0-0	.000	1	0	1	1.2	1	0	0	0	0	6	7.4
Totals		3	395:01	56-124	.452	43-83	.518	22-24	.917	3	25	28	1.2	37	13	23	1	2	177	7.4

CAREER STATS

				Field G	oals	3-Poi	int	F-Thr	ows		Rebo	unds							Sco	ring
SEASON	TEAM	GP-GS	MIN/AVG	FG-FGA	FG%	3FG-FGA	3FG%	FT-FTA	FT%	OFF	DEF	тот	AVG	PF-FO	AST	то	BLK	STL	PTS	AVG
2019-20	Hokies	24-3	395/16.5	56-124	.452	43-83	.518	22-24	.917	3	25	28	1.2	37-0	13	23	1	2	177	7.4
тот	AL	24-3	395/16.5	56-124	.452	43-83	.518	22-24	.917	3	25	28	1.2	37-0	13	23	1	2	177	7.4



JOHN **OJIAKO** (OH-gee-ah-co)

Freshman | 6-10 | 240 F | Lagos, Nigeria

High School Admiral Farragut

Major: Undecided

21

AT THE RIM

- Has played in 23 games.
- Grabbed a defensive rebound versus Boston College (2/8).
- Hit a baby hook & pulled down a board at Georgia Tech (2/4).
- Played his most minutes in an ACC game, recording 10 against Florida State (2/1) and finishing with one rebound.
- Exploded for a near double-double in 20 minutes of action versus Maryland Eastern Shore (12/29), collecting a career-high 15 points, eight rebounds and a career-best three blocks.
- Pulled down a career-high nine rebounds and four points versus Gardner-Webb (12/15).
- Had a near double-double against Delaware State (11/20), recording nine points and seven rebounds both career highs.
- Originally from Nigeria, played his high school basketball first in Kentucky and last year in St. Petersburg, Florida.
- Rated as No. 25 center in the nation and No. 10 player in Florida by ESPN.
- Three-star prospect on 247 Sports and Rivals.com.
- · Hopes to become a medical doctor.

CAREER HIGHS

Statistic	Value	
Points	15	vs UMES 12/29/19
Rebounds	9	vs Gardner-Webb 12/15/19
Assists	1	vs VMI 12/21/19
Steals	2	vs USC Upstate 11/13/19
Blocks	3	vs UMES 12/29/19
FG Made	5	vs UMES 12/29/19
FG Attempts	10	vs UMES 12/29/19
FT Made	5	vs UMES 12/29/19
FT Attempts	6	vs UMES 12/29/19

GAME-BY-GAME STATS

				Tot	al	3-Pointe	ers	Free ti	irows		Rebo	unds	5							
Opponent	Date	GS	MIN	FG-FGA	PCT	3FG-3FGA	PCT	FT-FTA	PCT	OFF	DEF	тот	AVG	PF	Α	T/O	BLK	STL	PTS	AVG
at Clemson	11/05/2019		04:19	0-0	.000	0-0	.000	0-0	.000	0	1	1	1.0	0	0	0	0	0	0	0.0
Coppin St.	11/08/2019		14:42	2-4	.500	0-0	.000	2-2	1.000	1	1	2	1.5	2	0	1	1	0	6	3.0
USC Upstate	11/13/2019		15:00	2-2	1.000	0-0	.000	0-0	.000	2	1	3	2.0	1	0	0	2	2	4	3.3
Lehigh	11/16/2019		13:02	0-1	.000	0-0	.000	0-0	.000	2	0	2	2.0	0	0	1	0	0	0	2.5
Delaware St.	11/20/2019		20:09	3-6	.500	0-0	.000	3-5	.600	3	4	7	3.0	4	0	2	1	0	9	3.8
vs Michigan St.	11/25/2019		10:06	1-1	1.000	0-0	.000	0-0	.000	1	1	2	2.8	0	0	0	1	0	2	3.5
vs Dayton	11/26/2019		11:57	2-3	.667	0-0	.000	0-2	.000	1	0	1	2.6	0	0	0	0	0	4	3.6
vs BYU	11/27/2019		04:56	1-2	.500	0-0	.000	0-0	.000	1	1	2	2.5	2	0	1	0	0	2	3.4
Duke	12/06/2019		06:24	1-2	.500	0-0	.000	0-0	.000	0	0	0	2.2	0	0	0	0	0	2	3.2
Chattanooga	12/11/2019		04:56	1-2	.500	0-0	.000	0-0	.000	0	1	1	2.1	1	0	0	0	0	2	3.1
Gardner-Webb	12/15/2019		21:01	1-2	.500	0-0	.000	2-3	.667	2	7	9	2.7	2	0	0	0	0	4	3.2
VMI	12/21/2019		10:44	1-2	.500	0-0	.000	0-1	.000	0	0	0	2.5	3	1	0	2	1	2	3.1
UMES	12/29/2019		20:03	5-10	.500	0-0	.000	5-6	.833	4	4	8	2.9	1	0	0	3	1	15	4.0
at Virginia	01/04/2020		07:57	0-0	.000	0-0	.000	0-0	.000	0	1	1	2.8	0	0	0	0	0	0	3.7
at Syracuse	01/07/2020		06:16	1-2	.500	0-0	.000	0-1	.000	2	0	2	2.7	1	0	0	0	0	2	3.6
NC State	01/11/2020		08:16	0-0	.000	0-0	.000	0-0	.000	0	1	1	2.6	0	0	1	1	1	0	3.4
at Wake Forest	01/14/2020		08:21	0-1	.000	0-0	.000	0-0	.000	1	1	2	2.6	5	0	0	2	0	0	3.2
North Carolina	01/22/2020		07:38	2-2	1.000	0-0	.000	1-2	.500	2	0	2	2.6	4	0	0	0	0	5	3.3
at Boston College	01/25/2020		03:22	0-0	.000	0-0	.000	0-0	.000	0	2	2	2.5	0	0	0	0	0	0	3.1
at Miami (FL)	01/28/2020		03:21	0-2	.000	0-0	.000	0-0	.000	0	1	1	2.5	1	0	1	0	0	0	3.0
Florida St.	02/01/2020		09:57	0-0	.000	0-0	.000	0-0	.000	1	0	1	2.4	0	0	0	0	0	0	2.8
at Georgia Tech	02/04/2020		04:53	1-1	1.000	0-0	.000	0-0	.000	0	1	1	2.3	1	0	0	0	0	2	2.8
Boston College	02/08/2020		06:13	0-1	.000	0-0	.000	0-0	.000	0	1	1	2.3	2	0	1	0	0	0	2.7
Totals		0	223:33	24-46	.522	0-0	.000	13-22	.591	23	29	52	2.3	30	1	8	13	5	61	2.7

					Field G	ioals	3-Poi	nt	F-Thr	ows		Rebo	und	3						Sco	ring
SEA	ASON	TEAM	GP-GS	MIN/AVG	FG-FGA	FG%	3FG-FGA	3FG%	FT-FTA	FT%	OFF	DEF	TOT	AVG	PF-FO	AST	то	BLK	STL	PTS	AVG
201	19-20	Hokies	23-0	224/9.7	24-46	.522	0-0	.000	13-22	.591	23	29	52	2.3	30-1	1	8	13	5	61	2.7
	TOT	AL	23-0	224/9.7	24-46	.522	0-0	.000	13-22	.591	23	29	52	2.3	30-1	1	8	13	5	61	2.7



Player Pages Game 25 - Pitt



TYRECE **RADFORD** (TIE-reese)

Redshirt Freshman | 6-1 | 205 Baton Rouge, La.

High School
Cushing Academy

Major: University Studies

BRANDEN JOHNSON

Graduate Student | 6-8 | 230 F | Garfield Heighs, Ohio

High School / Last School Garfield Heights / Alabama State

Major: Curriculum and Instruction

24

AT THE RIM

- Has played in all 24 games, drawing 21 starts.
- Ranks 13th in the ACC in offensive rebounds per game with a 2.33 average. He has 56 on the year. Is tied with Virginia's Mamadi Diakite for 17th in the conference for rebounds per game with 6.46 in ACC games.
- Has scored in double figures in four straight games.
- Tallied 10 points, four rebounds, four assists and two steals versus Boston College (2/8).
- Led Tech in scoring for the third straight game, netting 12 points and had three rebounds at Georgia Tech (2/4).
- Recorded a career-high 24 points on 10-of-13 shooting with eight rebounds, one assist and three steals at Miami (1/28).
- Redshirted last year after being a four-year starter in the state of Louisana during prep days.
- All-State at McKinley as a senior, averaging 22 points and six rebounds as a senior, leading Panthers to state semifinals.

CAREER HIGHS

Statistic	Value	
Points	24	at Miami (FL) 01/28/20
Rebounds	13	at Wake Forest 01/14/20
Assists	5	vs UMES 12/29/19, vs Syracuse 01/18/20
Steals	4	at Wake Forest 01/14/20
Blocks	2	vs Coppin St. 11/08/19, vs NC State 01/11/20
FG Made	10	at Miami (FL) 01/28/20
FG Attempts	13	at Miami (FL) 01/28/20
3FG Made	1	vs Gardner-Webb 12/15/19
3FG Attempts	2	vs Lehigh 11/16/19, vs Gardner-Webb 12/15/19
FT Made	7	at Wake Forest 01/14/20
FT Attempts	12	at Wake Forest 01/14/20

GAME-BY-GAME STATS

				Tot	al	3-Point	ers	Free ti	rows		Rebo	unds								
Opponent	Date	GS	MIN	FG-FGA	PCT	3FG-3FGA	PCT	FT-FTA	PCT	OFF	DEF	тот	AVG	PF	Α	T/O	BLK	STL	PTS	AVG
at Clemson	11/05/2019		12:31	1-2	.500	0-0	.000	2-2	1.000	1	3	4	4.0	1	0	0	0	0	4	4.0
Coppin St.	11/08/2019		20:36	5-7	.714	0-1	.000	0-1	.000	1	7	8	6.0	2	1	0	2	0	10	7.0
USC Upstate	11/13/2019	*	18:59	3-4	.750	0-0	.000	0-0	.000	2	2	4	5.3	1	1	1	1	2	6	6.7
Lehigh	11/16/2019	*	29:03	4-6	.667	0-2	.000	0-0	.000	6	5	11	6.8	1	2	0	0	1	8	7.0
Delaware St.	11/20/2019	*	20:04	3-4	.750	0-0	.000	3-4	.750	3	5	8	7.0	2	2	1	0	1	9	7.4
vs Michigan St.	11/25/2019	*	09:47	0-0	.000	0-0	.000	0-0	.000	1	0	1	6.0	1	0	0	0	1	0	6.2
vs Dayton	11/26/2019	*	20:12	2-3	.667	0-1	.000	2-2	1.000	1	1	2	5.4	3	1	1	0	1	6	6.1
vs BYU	11/27/2019	*	19:51	4-5	.800	0-0	.000	1-2	.500	2	0	2	5.0	1	1	0	0	0	9	6.5
Duke	12/06/2019	*	24:29	6-7	.857	0-0	.000	0-0	.000	3	4	7	5.2	1	0	0	0	0	12	7.1
Chattanooga	12/11/2019	*	33:37	3-6	.500	0-0	.000	2-4	.500	4	3	7	5.4	3	1	0	0	2	8	7.2
Gardner-Webb	12/15/2019	*	26:35	4-7	.571	1-2	.500	1-2	.500	2	8	10	5.8	1	0	1	0	1	10	7.5
VMI	12/21/2019	*	26:21	3-9	.333	0-1	.000	1-2	.500	7	3	10	6.2	0	4	0	1	1	7	7.4
UMES	12/29/2019	*	18:00	5-8	.625	0-1	.000	3-4	.750	1	1	2	5.8	0	5	0	0	2	13	7.8
at Virginia	01/04/2020	*	26:42	2-2	1.000	0-0	.000	4-6	.667	1	2	3	5.6	0	0	1	0	2	8	7.9
at Syracuse	01/07/2020	*	24:32	2-2	1.000	0-0	.000	3-4	.750	1	8	9	5.9	4	2	1	0	0	7	7.8
NC State	01/11/2020	*	30:10	8-11	.727	0-0	.000	2-2	1.000	2	7	9	6.1	1	1	0	2	0	18	8.4
at Wake Forest	01/14/2020	*	34:33	7-9	.778	0-0	.000	7-12	.583	2	11	13	6.5	2	1	0	0	4	21	9.2
Syracuse	01/18/2020	*	24:17	0-4	.000	0-0	.000	2-2	1.000	2	4	6	6.4	2	5	0	0	0	2	8.8
North Carolina	01/22/2020	*	20:50	1-3	.333	0-0	.000	0-0	.000	1	2	3	6.3	0	0	1	1	0	2	8.4
at Boston College	01/25/2020		18:08	3-4	.750	0-0	.000	1-2	.500	5	4	9	6.4	1	0	2	0	0	7	8.4
at Miami (FL)	01/28/2020	*	27:08	10-13	.769	0-0	.000	4-5	.800	3	5	8	6.5	4	1	1	0	3	24	9.1
Florida St.	02/01/2020	*	29:53	8-10	.800	0-1	.000	2-2	1.000	2	4	6	6.5	3	1	2	0	1	18	9.5
at Georgia Tech	02/04/2020	*	26:18	5-9	.556	0-0	.000	2-4	.500	1	2	3	6.3	1	1	1	0	0	12	9.6
Boston College	02/08/2020	*	37:19	5-11	.455	0-0	.000	0-1	.000	2	2	4	6.2	3	4	1	1	2	10	9.6
Totals		21	579:55	94-146	.644	1-9	.111	42-63	.667	56	93	149	6.2	38	34	14	8	24	231	9.6

CAREER STATS

																	_		-	-
				Field G	oais	3-Poi	nτ	F-Thr	ows		Kebo	ounds	5						Sco	ring
SEASON	TEAM	GP-GS	MIN/AVG	FG-FGA	FG%	3FG-FGA	3FG%	FT-FTA	FT%	OFF	DEF	TOT	AVG	PF-FO	AST	то	BLK	STL	PTS	AVG
2019-20	Hokies	24-21	580/24.2	94-146	.644	1-9	.111	42-63	.667	56	93	149	6.2	38-0	34	14	8	24	231	9.6
TOT	ΓAL	24-21	580/24.2	94-146	.644	1-9	.111	42-63	.667	56	93	149	6.2	38-0	34	14	8	24	231	9.6

AT THE RIM

- Has played in eight games.
- At Georgia Tech (2/4), scored his first points with the Hokies with four and pulled down a career-high five rebounds.
- Played a career-high seven minutes and had a rebound and a steal at Wake Forest (1/14).
- Grabbed a career-best two rebounds in a career-high seven minutes of action versus Maryland Eastern Shore (12/29).
- Came in for the first half for two minutes against VMI (12/21).
- Took his first shot of the season versus Gardner-Webb (12/15), a contested layup on the right block.
- Played five minutes off the bench against Delaware State (11/20).
- Earned his first block as a Hokie versus Lehigh (11/16).
- Came in off the bench and played five minutes against Coppin State (11/8) in the home opener, grabbing a rebound.
- A grad transfer from Alabama State that played in 66 games with 46 starts.
- Averaged four points and four rebounds per game in 2018-19.
- Scored in double-figures in three games last season, including a double-double (11 points, 13 rebounds) against Birmingham-Southern.
- 2018-19 Preseason All-SWAC second team pick.

CAREER HIGHS

Statistic	Value	
Points	16	at Prairie View 02/24/18
Rebounds	17	at Prairie View 02/24/18
Assists	1	11 times
Steals	2	at Iowa 11/12/17, at South Dakota St. 11/14/17, at Jacksonville St. 11/30/17
Blocks	6	vs Jackson St. 03/01/18
FG Made	7	at Prairie View 02/24/18
FG Attempts	9	at Texas Southern 02/26/18
3FG Attempts	1	at ArkPine Bluff 02/05/18, vs Fort Valley St. 12/29/16
FT Made	6	at Alabama A&M 02/10/18
FT Attempts	12	vs Birmingham-So. 11/14/18

GAME-BY-GAME STATS

				Tot	al	3-Point	ers	Free th	rows		Rebo	und	5							
Opponent	Date	GS	MIN	FG-FGA	PCT	3FG-3FGA	PCT	FT-FTA	PCT	OFF	DEF	тот	AVG	PF	Α	T/O	BLK	STL	PTS	AVG
Coppin St.	11/08/2019		04:51	0-0	.000	0-0	.000	0-0	.000	0	1	1	1.0	0	0	0	0	0	0	0.0
Lehigh	11/16/2019		04:29	0-0	.000	0-0	.000	0-0	.000	0	1	1	1.0	0	0	0	1	0	0	0.0
Delaware St.	11/20/2019		04:42	0-0	.000	0-0	.000	0-0	.000	0	0	0	0.7	1	0	0	0	0	0	0.0
Gardner-Webb	12/15/2019		03:32	0-1	.000	0-0	.000	0-0	.000	1	0	1	0.8	0	0	0	0	0	0	0.0
VMI	12/21/2019		01:38	0-0	.000	0-0	.000	0-0	.000	0	0	0	0.6	0	0	0	0	0	0	0.0
UMES	12/29/2019		07:09	0-2	.000	0-0	.000	0-0	.000	1	1	2	0.8	4	0	0	0	0	0	0.0
at Wake Forest	01/14/2020		07:28	0-1	.000	0-0	.000	0-0	.000	0	1	1	0.9	1	0	0	0	1	0	0.0
at Georgia Tech	02/04/2020		07:52	2-2	1.000	0-0	.000	0-1	.000	2	3	5	1.4	2	0	0	0	0	4	0.5
Totals		0	41:41	2-6	.333	0-0	.000	0-1	.000	4	7	11	1.4	8	0	0	1	1	4	0.5

				Field G	oals	3-Poi	int	F-Thre	ows		Rebo	unds							Sco	ring
SEASON	TEAM	GP-GS	MIN/AVG	FG-FGA	FG%	3FG-FGA	3FG%	FT-FTA	FT%	OFF	DEF	TOT	AVG	PF-FO	AST	TO	BLK	STL	PTS	AVG
2016-17	ALST	4-0	8/2.0	0-3	.000	0-1	.000	0-0	.000	1	0	1	0.3	1-0	0	1	0	0	0	0.0
2017-18	ALST	31-31	752/24.3	99-154	.643	0-1	.000	40-108	.370	79	133	212	6.8	74-1	8	37	48	18	238	7.7
2018-19	ALST	31-15	525/16.9	53-85	.624	0-0	.000	27-70	.386	46	68	114	3.7	46-0	3	20	19	7	133	4.3
2019-20	Hokies	8-0	42/5.2	2-6	.333	0-0	.000	0-1	.000	4	7	11	1.4	8-0	0	0	1	1	4	0.5
TOTAL FO	R Hokies	8-0	42/5.2	2-6	.333	0-0	.000	0-1	.000	4	7	11	1.4	8-0	0	0	1	1	4	0.5
тот	AL	74-46	1327/17.9	154-248	.621	0-2	.000	67-179	.374	130	208	338	4.6	129-1	11	58	68	26	375	5.1





Game 25 - Pitt Plaver Pages



GRANT YATES

Sophomore | 6-8 | 210 F | Gainesville, Va.

High School / Last School Battlefield / Christopher Newport

Major: Business



KEVE **ALUMA** ((Kev-aye)

Junior | 6-9 | 240 F | Berline, Md.

High School/Last School Stephen Dcatur / Wofford

Major: Human Development

AT THE RIM

- Due to NCAA transfer rules, will have to sit out this season.
- · Walk-on after transferring from Christopher Newport Univer-
- At Christopher Newport, he appeared in 19 games as a freshman in the 2018-19 season.
- Scored 17 points and grabbed 11 rebounds on the season.

CAREER HIGHS

GAME-BY-GAME STATS



RYAN **PAYNE**

Junior | 6-8 | 220 F | Mechansville , Va.

High School Hanover

Major: Finance

AT THE RIM

- Team manager.
- Three-year letterwinner at Hanover High School under head coach Darren Thornton.
- VHSL 4A first-team all-state.
- Conference 20 Player of the Year.
- Three-time all-academic team.

CAREER HIGHS

GAME-BY-GAME STATS



AT THE RIM

- Due to NCAA transfer rules, will have to sit out this season.
- Played in 68 games, including starting 34 contests his sophomore season at Wofford.
- Averaged seven points and seven rebounds per game in
- Racked up the second-most rebounds on the team with 239.
- · Scored in double figures eight times and recorded two double-doubles
- Had a knack on the offensive glass, ranking fifth in the SoCon with 2.8 offensive rebounds per game in league action.
- In his free time, he enjoys playing soccer.

CAREER HIGHS

Statistic	Value	
Points	14	vs Mars Hill 11/23/18, vs The Citadel 01/03/19
Rebounds	12	vs Samford 01/24/19
Assists	4	at Oklahoma 11/18/18
Steals	3	vs Samford 01/24/19
Blocks	3	at Furman 02/23/19, at ETSU 02/07/19, vs VMI 03/09/19
FG Made	6	vs Chattanooga 01/26/19, vs Samford 01/24/19
FG Attempts	9	vs Samford 01/24/19
3FG Attempts	1	at High Point 11/10/18
FT Made	6	vs Mars Hill 11/23/18, at Mercer 01/31/19, vs Seton Hall 03/21/19
FT Attempts	9	at Mercer 01/31/19

				Field G	oals	3-Poi	nt	F-Thre	ows		Rebo	unds							Sco	ring
SEASON	TEAM	GP-GS	MIN/AVG	FG-FGA	FG%	3FG-FGA	3FG%	FT-FTA	FT%	OFF	DEF	TOT	AVG	PF-FO	AST	то	BLK	STL	PTS	AVG
2017-18	WOF	33-2	439/13.3	30-53	.566	0-0	.000	24-42	.571	45	68	113	3.4	63-2	18	20	13	6	84	2.5
2018-19	WOF	35-34	930/26.6	94-141	.667	0-1	.000	54-94	.574	92	147	239	6.8	81-3	34	36	31	23	242	6.9
TOTAL FOR	Hokies	0-0	0/0.0	0-0	.000	0-0	.000	0-0	.000	0	0	0	0.0	0-0	0	0	0	0	0	0.0
TOTA	\L	68-36	1369/20.1	124-194	.639	0-1	.000	78-136	.574	137	215	352	5.2	144-5	52	56	44	29	326	4.8

NCAA Rankings Game 25 - Pitt

NCAA STATS

Statistic	National Rank	Conference Rank	Value National Leader	Value Conference Leader	Value
3-pt Field Goal Attempts (350 ranked)	30	2	659 North Florida	808 Notre Dame	681
Assist Turnover Ratio (350 ranked)	3	2	1.53 Notre Dame	1.74 Notre Dame	1.74
Assists Per Game (350 ranked)	41	3	15.0 Belmont	18.7 Notre Dame	17.0
Blocked Shots Per Game (350 ranked)	228	13	2.8 FIU	6.7 Duke	5.9
Defensive Rebounds per Game (350 ranked)	89	6	26.79 Yale	30.55 North Carolina	29.21
Fewest Fouls (350 ranked)	13	3	342 Penn	292 Notre Dame	298
Fewest Turnovers (349 ranked)	3	2	236 Cornell	228 Notre Dame	234
Field-Goal Percentage (350 ranked)	214	8	43.1 Dayton	52.3 Duke	48.0
Field-Goal Percentage Defense (350 ranked)	122	10	41.7 Virginia	36.1 Virginia	36.1
Free Throw Attempts (350 ranked)	331	14	347 Arkansas St.	668 Wake Forest	560
Free Throws Made (350 ranked)	332	14	240 Arkansas St.	472 Wake Forest	421
Free-Throw Percentage (350 ranked)	228	11	69.2 Northeastern	80.8 Florida St.	76.9
Offensive Rebounds Per Game (350 ranked)	311	15	8.00 West Virginia	15.21 North Carolina	14.17
Personal Fouls Per Game (350 ranked)	9	3	14.3 Notre Dame	12.4 Notre Dame	12.4
Rebound Margin (350 ranked)	227	11	-0.8 Houston	10.0 North Carolina	8.5
Scoring Defense (350 ranked)	63	5	64.9 Virginia	51.6 Virginia	51.6
Scoring Margin (350 ranked)	107	7	5.2 Gonzaga	21.7 Duke	16.5
Scoring Offense (350 ranked)	215	10	70.0 Gonzaga	88.5 Duke	82.6
Steals Per Game (350 ranked)	222	10	5.9 SFA	10.7 Florida St.	9.3
Three Pt FG Defense (350 ranked)	131	8	32.3 Arkansas	25.1 Duke	28.5
Three-Point Field Goals Per Game (350 ranked)	15	2	9.8 North Florida	11.8 Notre Dame	9.8
Three-Point Field-Goal Percentage (350 ranked)	66	3	35.7 BYU	42.6 Louisville	39.1
Total 3-point FGM (350 ranked)	19	2	235 North Florida	307 Notre Dame	236
Total Assists (350 ranked)	59	3	361 Belmont	467 Notre Dame	407
Total Blocks (350 ranked)	232	13	66 FIU	167 Duke	141
Total Rebounds (350 ranked)	233	10	835 Utah St.	1,087 North Carolina	1,041
Total Rebounds Per Game (350 ranked)	216	10	34.79 North Carolina	43.38 North Carolina	43.38
Total Steals (349 ranked)	235	10	142 SFA	267 Florida St.	223
Turnover Margin (342 ranked)	49	6	2.3 UNC Greensboro	7.2 Florida St.	4.2
Turnovers Forced (350 ranked)	270	10	12.17 SFA	22.28 Florida St.	17.54
Turnovers Per Game (349 ranked)	2	2	9.8 Notre Dame	9.8 Notre Dame	9.8
Won-Lost Percentage (350 ranked)	130	8	58.3 San Diego St.	100.0 Duke	87.5

Statistic	Player	National	Conference	Value	National Leader	Value	Conference	Value
Statistic	riayei	Rank	Rank	value	National Leader	value	Leader	value
3-pt Field Goal Attempts (244 ranked)	Landers Nolley II	53	2	174	Jhivvan Jackson, UTSA	268	Buddy Boeheim, Syracuse	210
Assist Turnover Ratio (250 ranked)	Wabissa Bede	4	1	3.35	Connor McCaffery, Iowa	4.24	Wabissa Bede, Virginia Tech	3.35
Assists Per Game (248 ranked)	Wabissa Bede	21	3	6.0	Javon Levi, UTRGV	8.3	Markell Johnson, NC State	6.7
Blocked Shots Per Game (249 ranked)					Osasumwen Osaghae, FIU	3.96	Manny Bates, NC State	2.95
Defensive Rebounds per Game (250 ranked)	Landers Nolley II	189	11	5.04	John Mooney, Notre Dame	9.35	John Mooney, Notre Dame	9.35
Double Doubles (174 ranked)					Nathan Knight, William & Mary John Mooney, Notre Dame	20 20	John Mooney, Notre Dame	20
Field-Goal Percentage (250 ranked)					Udoka Azubuike, Kansas	75.0	Vernon Carey, Duke	58.3
Free Throw Attempts (249 ranked)					Jayden Gardner, East Carolina	196	Vernon Carey, Duke	163
Free Throws Made (245 ranked)					Markus Howard, Marquette	163	Olivier Sarr, Wake Forest	111
Free-Throw Percentage (250 ranked)	Landers Nolley II	232	9	77.4	Terrell Gomez, CSUN	94.4	Joseph Girard III, Syracuse	92.0
Minutes Per Game (250 ranked)					Jahlil Jenkins, Fairleigh Dickinson	38:39	Kihei Clark, Virginia	37:29
Offensive Rebounds Per Game (246 ranked)	Tyrece Radford	179	14	2.33	Cletrell Pope, Bethune-Cookman	4.48	John Mooney, Notre Dame	3.65
Points Per Game (248 ranked)	Landers Nolley II	87	3	17.7	Markus Howard, Marquette	27.3	Jordan Nwora, Louisville	18.8
Rebounds Per Game (248 ranked)					Kevin Marfo, Quinnipiac	13.3	John Mooney, Notre Dame	13.0
Steals Per Game (248 ranked)					Jacob Gilyard, Richmond	3.17	Steffon Mitchell, Boston College	2.29
Three-Point Field Goals Per Game (238 ranked)	Landers Nolley II	80	2	2.54	Markus Howard, Marquette	4.09	Buddy Boeheim, Syracuse	3.50
Three-Point Field-Goal Percentage (92 ranked)	Landers Nolley II	81	4	35.1	Dru Kuxhausen, McNeese	49.0	Jordan Nwora, Louisville	42.9
Total 3-point FGM (228 ranked)	Landers Nolley II	84	3	61	Dru Kuxhausen, McNeese	97	Buddy Boeheim, Syracuse	84
Total Assists (239 ranked)	Wabissa Bede	20	3	144	Zavier Simpson, Michigan	185	Markell Johnson, NC State	154
Total Blocks (240 ranked)					Osasumwen Osaghae, FIU	99	James Banks III, Georgia Tech Manny Bates, NC State	65 65
Total Field Goal Attempts (248 ranked)	Landers Nolley II	34	1	367	Jhivvan Jackson, UTSA	535	Landers Nolley II, Virginia Tech	367
Total Field Goals Made (250 ranked)	Landers Nolley II	85	3	149	Jhivvan Jackson, UTSA	228	Jordan Nwora, Louisville	158
Total Minutes (250 ranked)					Jordan Ford, Saint Mary's (CA)	972:44	Elijah Hughes, Syracuse	883:13
Total Points (250 ranked)	Landers Nolley II	85	3	424	Jhivvan Jackson, UTSA	675	Jordan Nwora, Louisville	469
Total Rebounds (250 ranked)					Elyjah Goss, IUPUI	304	John Mooney, Notre Dame	299
Total Steals (241 ranked)					Jacob Gilyard, Richmond	76	Steffon Mitchell, Boston College	55
Triple Doubles (1 ranked)					21 players tied	1	Markell Johnson, NC State	1



LAST FOUR BOX SCORES



Virginia Tech at Miami 01/29/20 Watsco Center, Coral Gables, Fla. 2019-20 Men's Basketball

/irgir	nia Tech - 61		Rec	ord: 14-	7 (5-5)														
				FG	3P	FT	Re	bou	ınds	Fo	uls	TP	•	то	O.T.	Blo	cks	+/-	H
NO.	Name		Min	M-A	M-A	M-A	OR	DR	TOT	PF	FD	IP	AS	10	51	BS	BA	+/-	
2	Landers Nolley II	F	26:46	6-15	2-6	0-0	1	4	5	3	0	14	2	1	1	0	0	-2	Н
14	P.J. Horne	F	36:39	2-7	2-3	0-0	1	3	4	2	1	6	1	1	1	2	1	-7	Н
3	Wabissa Bede	G	37:11	0-5	0-1	1-4	1	1	2	1	4	1	8	6	2	2	0	-13	П
4	Nahiem Alleyne	G	17:50	3-4	1-2	0-0	0	2	2	2	1	7	0	0	1	0	0	-4	Н
23	Tyrece Radford	G	27:08	10-13	0-0	4-5	3	5	8	4	4	24	1	1	3	0	1	-3	Н
15	Jalen Cone		14:33	0-2	0-2	0-0	0	2	2	3	0	0	0	1	0	0	1	-8	Н
21	John Ojiako		03:21	0-2	0-0	0-0	0	1	1	1	0	0	0	1	0	0	1	-3	Н
0	Hunter Cattoor		23:18	2-3	2-3	0-0	1	3	4	3	2	6	1	0	1	1	0	-2	Н
1	Isaiah Wilkins		13:14	1-8	1-5	0-0	0	1	1	0	0	3	1	0	2	0	0	-8	١.
Tear	n			•	•	•	0	2	2			0		1					l
Tota	ls			24-59	8-22	5-9	7	24	31	19	12	61	14	12	11	5	4	-10	l
					•	•							1	echi	nical	Fou	ls::N	IONE	

Shooting By Period

1º FG% 9-26 34.6%

3PT% 4-9 44.4%

FT% 3-3 100%

2nd FG% 15-33 45.5%

3PT% 4-13 30.8%

FT% 2-6 33.3%

GM FG% 24-59 40.7%

3PT% 8-22 36.4%

FT% 5-9 55.6%

Miam	i - 71		Re	cord: 11	-9 (3-7)													
NO.	Name		Min	FG M-A	3P M-A	FT M-A		bou DR			uls FD	ΤP	AS	то	ST	Blo	CKS BA	+/-	1:
21	Sam Waardenburg	F	32:18	3-4	1-1	2-3	0	6	6	2	2	9	1	2	1	0	0	7	Н
14	Rodney Miller	C	26:00	5-6	0-0	1-1	1	8	9	3	3	11	0	2	0	1	0	-1	11
1	DJ Vasiljevic	G	37:38	7-16	2-8	2-4	0	7	7	1	3	18	1	2	1	0	1	13	21
2	Isaiah Wong	G	29:00	3-7	1-2	3-3	1	0	1	1	5	10	1	1	0	1	1	7	
5	Harlond Beverly	G	31:45	4-8	1-1	4-4	0	3	3	2	3	13	6	4	3	0	2	10	Н
4	Keith Stone		08:18	0-3	0-1	0-0	0	1	1	1	0	0	0	0	0	0	0	2	G
23	Kameron McGusty		22:12	1-3	1-2	0-0	1	1	2	1	2	3	1	4	0	0	0	-1	Ш
11	Anthony Walker		12:49	3-6	0-0	1-1	2	2	4	1	1	7	0	0	0	2	1	13	11
Tear	n			-	•		1	2	3			0		1					_
Tota	ls			26-53	6-15	13-16	6	30	36	12	19	71	10	16	5	4	5	10	
													Te	ohn	ical	Eaul	eNi	ONE	

Shooti	ng By Pe	riod
1st FG%	16-28	57.1%
3PT%	4-8	50.0%
FT%	8-9	88.9%
2 nd FG%	10-25	40.0%
3PT%	2-7	28.6%
FT%	5-7	71.4%
GM FG%	26-53	49.1%
3PT%	6-15	40.0%
FT%	13-16	81.3%
Dead	Ball Rebo	unds: 0, 0

	VT	MIA
Biggest lead	3 (1 st 16:13)	22 (1 st 4:04)
Best Scoring Run	6(1st 16:38)	13(1st 4:04)
Lead Changes		1
Times Tied		3
Time with Lead	01:55	36:21

oints from	VT	MIA	Period	by P	eriod S	Scoring
urnovers	19	16		1st	2nd	TOT
aint	24	36	VT	-		
econd Chance	11	13	VI	25	36	61
ast Breaks	4	8	MIA	44	27	71
ench	9	10	IVIIA	***	21	/ 1



Florida State at Virginia Tech 02/01/20 Cassell Coliseum, Blacksburg, VA 2019-20 Men's Basketball

HOH	18 State - 74	ne	coru: 10	-3 (0-2)														_			
			FG	3P	FT	Re	bou	ınds	Fo	uls	TD	AS	то	ст	Blo	cks	+/-		Shooti	ng By Pe	riod
NO.	Name	Min	M-A	M-A	M-A	OR	DR	TOT	PF	FD	ir.	AS	10	31	BS	BA	+/-	1 st	FG%	13-27	48.1%
1	RaiQuan Gray F	20:10	3-5	1-1	0-0	1	0	1	0	0	7	0	0	2	0	0	8		3PT%	7-12	58.3%
10	Malik Osborne F	10:13	0-0	0-0	1-2	0	2	2	0	1	1	0	0	0	0	0	1		FT%	1-2	50%
2	Anthony Polite G	26:20	3-9	0-5	1-3	1	3	4	3	3	7	2	2	0	1	1	0	2 nd	FG%	15-30	50.0%
3	Trent Forrest G	34:07	3-7	0-2	1-1	1	8	9	0	4	7	5	1	1	1	1	11		зрт%	3-10	30.0%
24	Devin Vassell G	33:16	8-10	7-7	4-4	0	3	3	2	2	27	3	0	0	1	0	9		FT%	7-9	77.8%
4	Patrick Williams	24:14	3-10	0-2	1-1	1	3	4	2	1	7	1	1	0	0	0	7	GM	FG%	28-57	49.1%
15	Dominik Olejniczak	16:26	2-5	0-0	0-0	0	2	2	1	1	4	0	2	1	2	0	4		3PT%	10-22	45.5%
0	RayQuan Evans	15:05	2-3	0-1	0-0	0	1	1	0	0	4	2	1	0	0	0	7		FT%	8-11	72.7%
5	Balsa Koprivica	10:12	1-3	0-0	0-0	0	0	0	0	0	2	1	0	0	0	0	5		Dead	Ball Rebo	unds: 2, 0
31	Wyatt Wilkes	09:57	3-5	2-4	0-0	0	1	1	0	0	8	2	1	0	0	0	3				
Tear	n					2	4	6			0		1								
Tota	ils		28-57	10-22	8-11	6	27	33	8	12	74	16	9	4	5	2	11				

1 st F	G%	13-27	48.1%
3	BPT%	7-12	58.3%
F	T%	1-2	50%
2 nd F	G%	15-30	50.0%
3	BPT%	3-10	30.0%
F	T%	7-9	77.8%
GM F	G%	28-57	49.1%
3	PT%	10-22	45.5%
F	T%	8-11	72.7%
	Dead I	Ball Reb	ounds: 2, 0

		Technical Fouls::NONE
1 - 63	Record: 14-8 (5-6)	

				FG	3P	FT	Re	bου	ınds	Fo	uls	TP	40	то	ст	Blo	cks	+/-
NO.	Name		Min	M-A	M-A	M-A	OR	DR	TOT	PF	FD	11-	АЗ	10	31	BS	BA	+/-
2	Landers Nolley II	F	29:03	5-16	2-8	2-2	1	6	7	2	4	14	2	3	0	0	1	-6
14	P.J. Horne	F	26:21	0-6	0-6	0-0	0	3	3	0	0	0	0	0	0	2	0	-7
3	Wabissa Bede	G	32:02	2-6	0-2	0-0	0	5	5	2	0	4	6	2	1	0	2	-11
4	Nahiem Alleyne	G	21:56	2-6	1-4	2-2	0	0	0	3	1	7	1	1	0	0	0	-5
23	Tyrece Radford	G	29:53	8-10	0-1	2-2	2	4	6	3	2	18	1	2	1	0	1	-8
0	Hunter Cattoor		23:47	4-7	2-5	0-0	0	2	2	2	1	10	2	1	2	0	0	-10
1	Isaiah Wilkins		14:39	3-4	1-2	0-0	0	1	1	0	0	7	0	1	0	0	0	-6
15	Jalen Cone		12:22	1-3	1-2	0-0	0	1	-1	0	0	3	0	0	0	0	1	1
21	John Ojiako		09:57	0-0	0-0	0-0	1	0	1	0	0	0	0	0	0	0	0	-3
Tear	n						2	2	4			0		0				
Tota	ils			25-58	7-30	6-6	6	24	30	12	8	63	12	10	4	2	5	-11
													-	oob	امماد	East	lau:N	ONE

S	hooti	ng By P	eriod
1 st F	G%	13-30	43.3%
31	PT%	3-13	23.1%
F	Г%	0-0	0%
2 nd F	G%	12-28	42.9%
31	PT%	4-17	23.5%
F	Г%	6-6	100%
GM F	G%	25-58	43.1%
31	PT%	7-30	23.3%
F	T%	6-6	100.0%

	Noles	Hokies			
			Points from	Noles	Hokies
Biggest lead	16 (2 nd 9:25)	2 (1 st 18:00)	Turnovers	11	18
Best Scoring Run	11(1st 11:06)	9(2 nd 6:23)	Paint	30	32
Lead Changes	1		Second Chance	3	5
Times Tied	1		Fast Breaks	4	8
Time with Lead	34:56	02:36	Bench	25	20

				cai i c	ruiov										
s	Hokies	Period by	Period by Period Scoring												
	18		1st	2nd	TOT										
	32		34		74										
	5	Noles	34	40	74										
	8	Hokies	200	0.4	63										
	20	nokies	29	34	63										

NC44

Georgia Tech - 76

NO. Name

4 Jordan Usher
5 Moses Wright
1 James Banks III
0 Michael Devoe
10 Jose Alvarado
11 Bubba Parham
12 Khalid Moore
2 Shambari Phillips

2 Shembari Phillips 14 David Didenko 23 Asanti Price 13 Coleman Boyd 34 Niko Broadway

Min
F 29:09
F 31:56
C 29:18
G 32:04
G 29:14
21:27
16:48
03:06
02:26
01:03
01:03

Official Basketball Box Score - Final
Virginia Tech at Georgia Tech
02/05/20 McCamish Pavilion, Atlanta
2019-20 Men's Basketball

Game Time: 12:00 AM Game Duration: 1:52 Attendance: 4.727

viigii	ila recir-37	ne	colu. I	-9 (3-1	,															
			FG	3P	FT	Re	bou	ınds	Fo	uls	TD	AS	то	от	Blo	cks	+/-	Shooti	ng By Pe	eriod
NO.	Name	Min	M-A	M-A	M-A	OR	DR	TOT	PF	FD	IP	AS	10	51	BS	ВА	+/-	1st FG%	8-26	30.8%
2	Landers Nolley II F	27:17	4-14	1-9	1-2	2	5	7	3	5	10	2	3	0	0	0	-28	3PT%	2-13	15.4%
14	P.J. Horne F	26:33	2-4	1-2	0-2	0	3	3	3	1	5	0	1	0	1	0	-28	FT%	0-4	0%
3	Wabissa Bede G	15:53	1-1	1-1	0-0	0	1	1	3	0	3	2	1	0	2	0	-13	2 nd FG%	13-29	44.8%
4	Nahiem Alleyne G	30:03	2-5	1-4	0-0	1	1	2	3	2	5	2	1	0	0	0	-12	3PT%	2-10	20.0%
23	Tyrece Radford G	26:18	5-9	0-0	2-4	1	2	3	1	4	12	1	1	0	0	2	-24	FT%	11-14	78.6%
0	Hunter Cattoor	18:34	1-5	0-2	0-0	0	2	2	0	1	2	3	0	0	0	0	-2	GM FG%	21-55	38.2%
15	Jalen Cone	24:28	0-3	0-2	7-7	0	0	0	1	3	7	1	1	0	0	0	-3	3PT%	4-23	17.4%
1	Isaiah Wilkins	18:09	3-11	0-3	1-2	1	2	3	0	1	7	1	0	4	0	1	6	FT%	11-18	61.1%
21	John Ojiako	04:53	1-1	0-0	0-0	0	1	1	1	0	2	0	0	0	0	0	2	Dead	Ball Rebo	ounds: 3. 2
24	Branden Johnson	07:52	2-2	0-0	0-1	2	3	5	2	1	4	0	0	0	0	0	7			
Tear	n					1	2	3			0		2							
Tota	ls		21-55	4-23	11-18	8	22	30	17	18	57	12	10	4	3	3	-19			

29-55 8-18 10-21 8 29 37 18 17 76 15 10 4 3 3 19

Technical Fouls::NONE

cks			Shooti	ng By Pe	eriod
ВА	+/-	1 st	FG%	8-26	30.8%
0	-28		3PT%	2-13	15.4%
0	-28		FT%	0-4	0%
0	-13	2 ^{nc}	FG%	13-29	44.8%
0	-12		3PT%	2-10	20.0%
2	-24		FT%	11-14	78.6%
0	-2	GM	IFG%	21-55	38.2%
0	-3		3PT%	4-23	17.4%
1	6		FT%	11-18	61.1%
0	2		Dead	Ball Rebo	ounds: 3, 2
0	7				

FG% 3PT% FT%

nd FG% 3PT% 4-10 FT% 8-19 GM FG% 29-55 3PT% 8-18 FT% 10-21

16-29 4-8 2-2 13-26

55.2% 50.0% 100% 50.0% 40.0% 42.1% 52.7% 44.4% 47.6%

Λ	КДД
•	· ·

Boston College at Virginia Tech

Officials striy from											reuter, boog on	1110113, 003	uni orenies							
on College - 77		Re	cord: 12	-12 (6-7)															
			FG	3P	FT	Re	bou	nds	Fo	uls	TD	•	τ0	СТ	Blo	cks		Shooti	ng By Pe	eriod
. Name		Min	M-A	M-A	M-A	OR	DR	TOT	PF	FD	IP	AS	10	31	BS	ВА	+/-	1 st FG%	12-27	44.4%
Jairus Hamilton	F	33:44	3-9	1-5	4-6	0	5	5	5	5	11	3	0	0	1	1	1	3PT%	5-13	38.5%
Steffon Mitchell	F	43:24	5-10	2-4	9-11	4	11	15	1	7	21	6	0	1	2	1	10	FT%	4-6	66.7%
Jared Hamilton	G	11:05	0-1	0-1	0-0	0	0	0	0	0	0	1	2	0	0	0	-9	2 nd FG%	10-22	45.5%
Jay Heath	G	41:27	6-10	3-7	3-4	0	4	4	2	4	18	4	2	1	0	0	7	3PT%	6-15	40.0%
Derryck Thornton	G	45:00	2-12	2-6	4-5	0	0	0	1	4	10	2	6	0	0	0	4	FT%	7-10	70%
Nik Popovic		17:16	4-6	1-2	0-0	0	4	4	0	1	9	1	2	1	2	0	-7	:OT FG%	1-4	25.0%
Julian Rishwain		04:59	0-1	0-1	0-0	0	1	1	0	0	0	0	0	0	0	0	3	3PT%	0-1	0.0%
Luka Kraljevic		07:02	0-0	0-0	0-0	0	0	0	5	0	0	0	1	0	0	0	1	FT%	9-10	90%
Kamari Williams		21:03	3-4	2-3	0-0	1	0	1	0	0	8	0	0	0	1	0	10	GM FG%	23-53	43.4%
m						1	1	2			0		0					3PT%	11-29	37.9%
als			23-53	11-29	20-26	6	26	32	14	21	77	17	13	3	6	2	4	FT%	20-26	76.9%
												Te	chni	cal	Foul	s::N	ONE	Dead	Ball Rebo	unds: 3, 5
	Steffon Mitchell Jared Hamilton Jay Heath Derryck Thornton Nik Popovic	. Name Jairus Hamilton F Steffon Mitchell F Jarde Hamilton G Jay Heath G Derryck Thornton G Nik Popovic Julian Rishwain Luka Kraljevic Kamari Williams	Name	Name Min Man MA Jairus Hamilton F 33.44 3-9 Stefton Mitchell F 43245 5-10 Jared Hamilton G 1105 0-1 Jay Heath G 41:27 6-10 Derryck Thornton G 4500 2-12 Nik Popovic 17:16 4-6 Julian Rishwain Q 4-59 0-1 Luka Kraljevic 07:02 0-0 Kaman Williams 2 1:03 3-4 m	Name Min F4 MA Jairus Hamilton F 33:44 3:9 1:5 Steffon Mitchel F 43:24 5:10 2:4 Jared Hamilton G 11:05 0:1 0:1 Jay Heath G 41:27 6:10 3:7 Derryck Thornton G 45:00 2:12 2:6 Nik Popovic 17:16 4:6 1:2 Julian Rishwain 04:59 0:1 0:1 Luka Kraijevic 07:02 0:0 0:0 Kamari Williams 21:03 3:4 2:3 Time	Name	Name	Name	Name	Name	Name Min FM BA MA MA MA Rebounds Rebounds Jairus Hamilton F 3344 3-9 1-5 4-6 0 5 6 0 <td< td=""><td> Name</td><td> Name</td><td> Name</td><td> Name</td><td>on College - 77 Name</td><td> Name</td><td> Name</td><td> Name</td><td> Name</td></td<>	Name	Name	Name	Name	on College - 77 Name	Name	Name	Name	Name

Virgir	nia Tech - 73	Re	cord: 14	I-10 (5-	8)															
			FG	3P	FT	Re	bou	nds	Fo	uls	Ŧ	•	то	от.	Blo	cks	+/-	Shooti	ng By Pe	riod
NO.	Name	Min	M-A	M-A	M-A	OR	DR	TOT	PF	FD	IP	AS	10	51	BS	BA	+/-	1st FG%	16-30	53.3%
2	Landers Nolley II	F 36:26	12-22	3-7	2-4	3	8	11	2	3	29	1	2	0	1	2	4	3PT%	4-11	36.4%
14	P.J. Horne	F 32:38	1-2	0-1	2-3	1	3	4	4	4	4	0	1	0	0	0	1	FT%	2-4	50%
3	Wabissa Bede	32:35	2-6	1-3	0-0	0	2	2	2	1	5	3	2	1	0	0	-6	2 nd FG%	11-30	36.7%
4	Nahiem Alleyne	37:12	5-16	3-10	3-3	0	5	5	5	2	16	2	0	0	0	2	3	3PT%	2-10	20.0%
23	Tyrece Radford	37:19	5-11	0-0	0-1	2	2	4	3	1	10	4	1	2	1	1	-15	FT%	4-4	100%
0	Hunter Cattoor	15:04	0-3	0-3	0-0	0	1	1	1	0	0	1	1	2	0	0	2	:OT FG%	2-6	33.3%
1	Isaiah Wilkins	12:10	1-1	1-1	0-0	1	0	1	1	0	3	0	1	0	0	0	-6	3PT%	2-5	40.0%
15	Jalen Cone	15:23	3-4	0-1	0-0	1	0	1	1	2	6	0	0	0	0	0	-1	FT%	1-3	33.3%
21	John Ojiako	06:13	0-1	0-0	0-0	0	1	1	2	1	0	0	1	0	0	1	-2	GM FG%	29-66	43.9%
Tear	n					0	3	3			0		1					3PT%	8-26	30.8%
Tota	ıls		29-66	8-26	7-11	8	25	33	21	14	73	11	10	5	2	6	-4	FT%	7-11	63.6%
_						_			_			_			_			Dood	Rall Raho	nundo: 2

+/-		Shooti	ng By Pe	eriod
+/-	1 st	FG%	16-30	53.3%
4		3PT%	4-11	36.4%
1		FT%	2-4	50%
-6	2 nd	FG%	11-30	36.7%
3		3PT%	2-10	20.0%
15		FT%	4-4	100%
2	:OT	FG%	2-6	33.3%
-6		3PT%	2-5	40.0%
-1		FT%	1-3	33.3%
-2	GM	FG%	29-66	43.9%
		3PT%	8-26	30.8%
-4	П	FT%	7-11	63.6%
NE	_	Dead	Ball Rebo	unds: 2, 2

	Eagles	Hokies			l 1					
Biggest lead	6 (2 nd 11:45)	40 (48) 40 00)		Eagles	Hokies	Period	by F	Perio	d Sc	oring
	- (/	, ,	Turriovers	13	18		1st	2nd	OT1	TOT
Best Scoring Run	12(2 nd 11:45)	13(1st 13:00)	Paint	22	34					
Lead Changes		9	Second Chance	7	4	Eagles	33	33	11	77
Times Tied		3	Fast Breaks	15	15	Hokies	20	28	7	73
Time with Lead	12:41	28:00	Bench	17	9	nokies	5	20		13

2	4		3PT%	4-11	36.4%
0	1		FT%	2-4	50%
0	-6	2 nd	FG%	11-30	36.7%
2	3		3PT%	2-10	20.0%
1	-15		FT%	4-4	100%
0	2	:01	FG%	2-6	33.3%
0	-6		3PT%	2-5	40.0%
0	-1		FT%	1-3	33.3%
1	-2	GM	FG%	29-66	43.9%
			3PT%	8-26	30.8%
6	-4		FT%	7-11	63.6%
::N	ONE		Dead	Ball Rebo	ounds: 2, 2

	VaTech	GaTech	Points from	VoToob	GaTech				
Biggest lead	0 (1st 20:00)	30 (2 nd 13:21)	T	varecii		Period by			
					14		1st	2nd	TOT
Best Scoring Run	6(2 nd 3:12)	10(1 st 7:10)	Paint	22	34	VaTech	18	39	57
Lead Changes		0	Second Chance	10	6	varecn	18	39	5/
Times Tied		0	Fast Breaks	8	8	GaTech	38	38	76
Time with Lead	00:00	39:25	Bench	22	16	Garecii	30	30	76



Season Stats Game 25 - Pitt

COMBINED SEASON STATS

Game Records

Record	Overall	Home	Away	Neutral
ALL GAMES	14-10	10-4	3-4	1-2
CONFERENCE	5-8	2-4	3-4	0-0
NON-CONFERENCE	9-2	8-0	0-0	1-2

Score by Periods

Team	1st	2nd	ОТ	тот
Virginia Tech	783	872	26	1681
Opponents	748	781	28	1557

Team Box Score

Na	Player				Total	l	3-Poi	nt	F-Thre	ow		Rebo	unds									
NO.	riayei	GP-GS	MIN	AVG	FG-FGA	FG%	3FG-FGA	3FG%	FT-FTA	FT%	OFF	DEF	TOT	AVG	PF	DQ	Α	TO	BLK	STL	PTS	AVG
2	NOLLEY II, Landers	24-23	746:05	31.1	149-367	.406	61-174	.351	65-84	.774	20	121	141	5.9	47	1	60	70	7	18	424	17.7
23	RADFORD, Tyrece	24-21	579:55	24.2	94-146	.644	1-9	.111	42-63	.667	56	93	149	6.2	38	0	34	14	8	24	231	9.6
4	ALLEYNE, Nahiem	24-19	645:33	26.9	74-189	.392	40-104	.385	40-54	.741	6	55	61	2.5	34	1	36	16	5	8	228	9.5
15	CONE, Jalen	24-3	395:01	16.5	56-124	.452	43-83	.518	22-24	.917	3	25	28	1.2	37	0	13	23	1	2	177	7.4
14	HORNE, P.J.	24-24	681:39	28.4	67-146	.459	27-83	.325	10-18	.556	20	88	108	4.5	48	0	10	26	16	15	171	7.1
0	CATTOOR, Hunter	23-3	485:43	21.1	46-115	.400	33-89	.371	13-20	.650	4	52	56	2.4	31	0	33	11	4	22	138	6.0
3	BEDE, Wabissa	24-24	719:55	30.0	51-139	.367	11-49	.224	21-41	.512	8	84	92	3.8	48	1	144	43	9	28	134	5.6
1	WILKINS, Isaiah	24-3	347:28	14.5	39-116	.336	19-65	.292	14-20	.700	19	48	67	2.8	21	1	30	12	2	18	111	4.6
21	OJIAKO, John	23-0	223:33	9.7	24-46	.522	0-0	.000	13-22	.591	23	29	52	2.3	30	1	1	8	13	5	61	2.7
11	PALMER, Brendan	2-0	08:28	4.2	1-4	.250	0-3	.000	0-0	.000	1	3	4	2.0	0	0	0	1	0	1	2	1.0
24	JOHNSON, Branden	8-0	41:41	5.2	2-6	.333	0-0	.000	0-1	.000	4	7	11	1.4	8	0	0	0	1	1	4	0.5
Tea	am										28	38	66					12				
To	tal	24	4875		603-1398	.431	235-659	.357	240-347	.692	192	643	835	34.8	342	5	361	236	66	142	1681	70.0
Ор	ponents	24	4875		574-1378	.417	193-598	.323	216-329	.657	201	653	854	35.6	350	7	311	292	70	98	1557	64.9

Team Statistics

	HOKIES	OPF
Scoring	1681	1557
Points per game	70.0	64.9
Scoring margin	+5.2	-
Field goals-att	603-1398	574-1378
Field goal pct	.431	.417
3 point fg-att	235-659	193-598
3-point FG pct	.357	.323
3-pt FG made per game	9.8	8.0
Free throws-att	240-347	216-329
Free throw pct	.692	.657
F-Throws made per game	10.0	9.0
Rebounds	835	854
Rebounds per game	34.8	35.6
Rebounding margin	-0.8	-
Assists	361	311
Assists per game	15.0	13.0
Turnovers	236	292
Turnovers per game	9.8	12.2
Turnover margin	+2.3	-
Assist/turnover ratio	1.5	1.1
Steals	142	98
Steals per game	5.9	4.1
Blocks	66	70
Blocks per game	2.8	2.9
Winning streak	0	-
Home win streak	0	-
Attendance	123868	60411
Home games-Avg/Game	14-8848	7-8630
Neutral site-Avg/Game	-	3-2400

Team Results

Date	Opponent		Score	Att.
11/05/2019	at Clemson	W	67-60	7500
11/08/2019	Coppin St.	W	74-42	9275
11/13/2019	USC Upstate	w	80-57	8536
11/16/2019	Lehigh	W	79-53	9275
11/20/2019	Delaware St.	w	100-64	8421
11/25/2019	vs Michigan St.	w	71-66	2400
11/26/2019	vs Dayton	L	62-89	2400
11/27/2019	vs BYU	L	77-90	2400
12/06/2019	Duke	L	63-77	9275
12/11/2019	Chattanooga	W	63-58	8348
12/15/2019	Gardner-Webb	w	73-46	9275
12/21/2019	VMI	W	64-55	7446
12/29/2019	UMES	w	92-37	7642
01/04/2020	at Virginia	L	39-65	14629
01/07/2020	at Syracuse	w	67-63	16504
01/11/2020	NC State	W	72-58	9275
01/14/2020	at Wake Forest	w	80-70	4873
01/18/2020	Syracuse	L	69-71	9275
01/22/2020	North Carolina	Wot2	79-77	9275
01/25/2020	at Boston College	L	56-61	6981
01/28/2020	at Miami (FL)	L	61-71	5197
02/01/2020	Florida St.	L	63-74	9275
02/04/2020	at Georgia Tech	L	57-76	4727
02/08/2020	Boston College	Lot	73-77	9275



26 **—**

Game 25 - Pitt Conference Season Stats

CONFERENCE SEASON STATS

Game Records

Record	Overall	Home	Away	Neutral
ALL GAMES	5-8	2-4	3-4	0-0
CONFERENCE	5-8	2-4	3-4	0-0
NON-CONFERENCE	0-0	0-0	0-0	0-0

Score by Periods

Team	1st	2nd	ОТ	тот
Virginia Tech	391	429	26	846
Opponents	449	423	28	900

Team Box Score

Na	Player				Tota	I	3-Poi	nt	F-Thr	ow		Reb	ounds	5								
NO.	Player	GP-GS	MIN	AVG	FG-FGA	FG%	3FG-FGA	3FG%	FT-FTA	FT%	OFF	DEF	TOT	AVG	PF	DQ	Α	то	BLK	STL	PTS	AVG
2	NOLLEY II, Landers	13-12	435:53	33.5	85-215	.395	28-99	.283	37-49	.755	15	63	78	6.0	34	1	31	45	3	8	235	18.1
23	RADFORD, Tyrece	13-11	336:50	25.9	58-87	.667	0-1	.000	29-42	.690	26	58	84	6.5	23	0	16	10	4	12	145	11.2
4	ALLEYNE, Nahiem	13-8	332:03	25.5	36-97	.371	23-58	.397	18-25	.720	4	29	33	2.5	27	1	17	7	1	5	113	8.7
15	CONE, Jalen	13-3	241:51	18.6	32-72	.444	25-50	.500	14-15	.933	2	13	15	1.2	19	0	6	11	1	1	103	7.9
14	HORNE, P.J.	13-13	407:09	31.3	30-83	.361	12-51	.235	10-17	.588	5	56	61	4.7	29	0	4	13	10	7	82	6.3
3	BEDE, Wabissa	13-13	410:48	31.6	26-67	.388	5-22	.227	11-22	.500	4	45	49	3.8	32	1	72	28	5	16	68	5.2
1	WILKINS, Isaiah	13-2	168:17	12.9	17-60	.283	8-33	.242	5-9	.556	12	18	30	2.3	11	1	11	8	0	11	47	3.6
0	CATTOOR, Hunter	13-3	249:53	19.2	11-47	.234	8-37	.216	8-8	1.000	1	23	24	1.8	16	0	16	7	1	11	38	2.9
24	JOHNSON, Branden	2-0	15:20	7.7	2-3	.667	0-0	.000	0-1	.000	2	4	6	3.0	3	0	0	0	0	1	4	2.0
21	OJIAKO, John	12-0	76:57	6.4	5-11	.455	0-0	.000	1-3	.333	6	9	15	1.3	14	1	0	3	3	1	11	0.9
Tea	am										16	25	41					8				
To	tal	13	2675		302-742	.407	109-351	.311	133-191	.696	93	343	436	33.5	208	5	173	140	28	73	846	65.1
Op	ponents	13	2675		329-748	.440	96-293	.328	146-218	.670	96	376	472	36.3	190	5	164	138	43	60	900	69.2

Team Statistics

	HOKIES	OPI
Scoring	846	900
Points per game	65.1	69.2
Scoring margin	-4.2	-
Field goals-att	302-742	329-748
Field goal pct	.407	.440
3 point fg-att	109-351	96-293
3-point FG pct	.311	.328
3-pt FG made per game	8.4	7.4
Free throws-att	133-191	146-218
Free throw pct	.696	.670
F-Throws made per game	10.2	11.2
Rebounds	436	472
Rebounds per game	33.5	36.3
Rebounding margin	-2.8	
Assists	173	164
Assists per game	13.3	12.6
Turnovers	140	138
Turnovers per game	10.8	10.6
Turnover margin	-0.2	
Assist/turnover ratio	1.2	1.2
Steals	73	60
Steals per game	5.6	4.6
Blocks	28	43
Blocks per game	2.2	3.3
Winning streak	0	
Home win streak	0	
Attendance	55650	60411
Home games-Avg/Game	6-9275	7-8630
Neutral site-Avg/Game	-	0-0

Team Results

realli nesults				
Date	Opponent	Score	Att.	
11/05/2019	at Clemson	W	67-60	7500
12/06/2019	Duke	L	63-77	9275
01/04/2020	at Virginia	L	39-65	14629
01/07/2020	at Syracuse	w	67-63	16504
01/11/2020	NC State	w	72-58	9275
01/14/2020	at Wake Forest	w	80-70	4873
01/18/2020	Syracuse	L	69-71	9275
01/22/2020	North Carolina	Wot2	79-77	9275
01/25/2020	at Boston College	L	56-61	6981
01/28/2020	at Miami (FL)	L	61-71	5197
02/01/2020	Florida St.	L	63-74	9275
02/04/2020	at Georgia Tech	L	57-76	4727
02/08/2020	Boston College	Lot	73-77	9275



TV/Broadcast Roster Game 25 - Pitt



Hunter CATTOOR G | 6-3 | 205 | Fr. Orlando, Fla. (cuh-TOUR)



Isaiah WILKINS G | 6-4 | 225 | So. Winston-Salem, N.C.



Landers NOLLEY II G/F | 6-7 | 225 | r-Fr. Atlanta, Ga. (NAH-lee)



Wabissa BEDE G | 6-0 | 200 | Jr. North Andover, Mass. (wa-BEE-sah BEE-dee)



Nahiem ALLEYNE G | 6-3 | 195 | Fr. Buford, Ga. (na-HEEM ah-LEAN)



Jonathan KABONGO G | 6-4 | 195 | So. Toronto, Canada (kuh-BONGO)



Brendan PALMER G | 6-4 | 195 | So. Winston-Salem, N.C.



Grant YATES F | 6-8 | 210 | So. Gainesville, Va.



P.J. HORNE F | 6-6 | 225 | Jr. Tifton, Ga.



Jalen CONE G | 5-10 | 170 | Fr. Walkertown, N.C.



John OJIAKO F | 6-10 | 240 | Fr. Lagos, Nigera (OH-gee-ah-co)



Keve ALUMA F | 6-9 | 240 | Jr. Berlin, Md. (Kev-aye)



Tyrece RADFORD G | 6-1 | 205 | r-Fr. Baton Rouge, La. Garfield Heights, Ohio (TIE-reese)



Branden JOHNSON F | 6-8 | 230 | Gr.



Ryan PAYNE F | 6-8 | 220 | Jr. Mechanicsville, Va.



Mike YOUNG Emory & Henry, 1986 First season



Chester FRAZIER Head Coach Associate Head Coach Illinois, 2009 First season



Christian WEBSTER Assistant Coach Harvard, 2013 Fourth season



Antwon JACKSON **Assistant Coach** Pikeville, 1993 First season