

WOMEN'S BASKETBALL 2023-24 GAME NOTES

2023-24 SCHEDULE

RECORD	21-4
ACC	12-2
NON-CONFERENCE	9-2
HOME	14-0
AWAY	5-3
NEUTRAL	2-1

DATE	OPPONENT	TV	TIME
Nov. 6	High Point	ACCN	W, 94-55
Nov. 9	vs. No. 3 Iowa	ESPN2	L, 76-80
Nov. 16	Houston Christian	ACCNX	W, 105-36
Nov. 20	UNC Greensboro	ACCNX	W, 72-51
Nov. 24	vs. Kansas	FloHoops	W, 59-58
Nov. 25	vs. Tulane	FloHoops	W, 76-70
Nov. 30	at No. 7 LSU	ESPN	L, 64-82
Dec. 6	Long Island	ACCNX	W, 98-50
Dec. 10	Radford	ACCNX	W, 85-40
Dec. 17	at Rutgers	FS1	W, 84-59
Dec. 21	William & Mary	ACCNX	W, 76-43
Dec. 31	Pitt*	ACCNX	W, 91-41
Jan. 4	at Wake Forest*	ACCNX	W, 82-73
Jan. 7	No. 3 NC State*	ACCN	W, 63-62
Jan. 11	Miami*	ACCN	W, 76-52
Jan. 14	at No. 21 Florida State*	ESPN	L, 81-89
Jan. 18	at Duke*	ACCN	L, 46-63
Jan. 21	Clemson*	CW	W, 74-62
Jan. 25	Georgia Tech*	ACCNX	W, 87-69
Jan. 28	at No. 22 Syracuse*	ACCN	W, 75-62
Feb. 1	Virginia*	ACCN	W, 76-63
Feb. 4	at No. 24 UNC*	ESPN2	W, 70-61 (OT)
Feb. 8	at No. 3 NC State*	ACCN	W, 72-61
Feb. 11	Boston College*	ACCNX	W, 74-63
Feb. 15	Duke*	ACCN	W, 61-56
Feb. 18	at No. 18 Louisville*	ESPN	2 PM
Feb. 25	North Carolina*	ACCN	2 PM
Feb. 29	at Notre Dame*	ESPN	7 PM
March 3	at Virginia*	ACCN	6 PM



TUNE IN FROM HOME

TELEVISION

ESPN (Courtney Lyle and Debbie Antonelli) **RADIO**

VT Sports Network & 100.7 (Evan Hughes) Sirius XM Channel 83

https://stats.hokiesports.com/wbasketball/live/

CREDENTIALS

Outlets interested in obtaining credentials to cover Virginia Tech women's basketball home games must apply for credentials via email to the program's SID, Carter Brown at cart315@vt.edu.





hokiesports.com

gocards.com

NO. 12 VIRGINIA TECH

21-4, 12-2 ACC

ΑT

NO. 18 LOUISVILLE

21-5, 10-3 ACC

Head Coach: Kenny Brooks (JMU, 1992) Record at VT: 176-78 (8th season) Career Record: 513-200 (22nd season)

Head Coach: Jeff Walz (Northern Kentucky '95) Record at Louisville: 461-130 (17th season) Career Record: same

GAME 26 • FEB. 18 at No. 18 LOUISVILLE • 2 PM TIP • ESPN • KFC YUM! CENTER

VIRGINIA TECH'S LAST STARTING FIVE

Vi	rginia	a Tech Hokies	Ht.	Yr.	Hometown	PPG	RPG	Other
G	5	Georgia Amoore	5-6	Sr.	Ballarat, Australia	17.8	2.8	Owns 307 career 3-pointers
G	22	Cayla King	6-0	Gr.	Greensboro, N.C.	7.6	3.2	Needs six points to record 1,000
G	11	Matilda Ekh	6-0	Jr.	Västerås, Sweden	10.8	3.6	Transfer from Michigan State
F	20	Olivia Summiel	6-2	Gr.	Dayville, Ct.	4.0	6.7	Grad transfer from Wake Forest
C	33	Elizabeth Kitley	6-6	Gr.	Summerfield, N.C.	22.3	11.7	ACC's all-time leader in dbl-dbls (75)

THE SERIES WITH THE CARDINALS

- The Hokies and Cardinals have met 43 previous times with Louisville leading the series 24-19.
- In ACC games, Virginia Tech is 1-8.
- On the road. Virginia Tech is 7-11.
- Coach Brooks is 2-7 against the Cardinals in his eight seasons at VT.
- Tech won both meetings last season, including the ACC title game 75-67 in Greensboro. The total margin between the two games was nine points.

A WIN WOULD...

- Be a ninth in a row after the Hokies suffered their first two-game skid since 2021-22. It would be the longest single-season ACC winning streak in program history. The Hokies won 12 straight league contests from Jan. 29, 2023 to Jan. 14, 2024.
- Extend the program record for best start to an ACC campaign. The Hokies have never been 13-2 before.
- Be the Hokies' first in Louisville since 1995 when the schools met as members of the BIG EAST. The Yum! Center is the one ACC venue that Coach Brooks has not been victorious in so far.

NOTES FROM THE HOKIES' LAST TIME OUT AGAINST DUKE

- Elizabeth Kitley led all scorers with a season-high 34 points on just 17 shots. It was her sixth 30-point, 10-rebound game of the season which is the most in D1 this season. That total is tied for fourth-most in a season over the last 10 seasons (HT Alexa Philippou of ESPN).
- Virginia Tech had just four players score in Thursday's win over Duke: Elizabeth Kitley (34), Georgia Amoore (13), Matilda Ekh (11) and Carys Baker (3). It's the sixth time in program history just four players have scored for the Hokies in a game, and the first time that the Hokies have won.

ABOUT OUR NAME

Our official name is Virginia Polytechnic Institute and State University, but using the full name is cumbersome. Thus, "Virginia Tech" is preferable in all but formal uses. When using the full name of the university, never use an ampersand instead of "and." Never use VPI&SU, VPI and SU, VA Tech, Va. Tech, or Virginia Tech University. "Tech" is acceptable after a first reference to "Virginia Tech," but it should not be used repeatedly or solely. "VT" is acceptable only in limited, informal situations.

"VPI," which was the university's acronym/ nickname from 1896 to 1970, should be used only in historical contexts. The same is true for "VAMC," the university's acronym/nickname before 1896.

QUICK FACTS

THE BASICS

University name: Virginia Tech Location: Blacksburg, Va. Founded: 1872

Enrollment: 36,000+

President: Dr. Timothy Sands Director of Athletics: Whit Babcock

Nickname: Hokies

Colors: Chicago Maroon & Burnt Orange

Affiliation: NCAA Division 1 Conference: Atlantic Coast

FACILITY FACTS

Cassell Coliseum Capacity: 8,925

Record in arena: 475-210 (.688)

TEAM INFORMATION

2022-23 Record: 31-5

Home/Away/Neutral: 16-1/8-3/7-1

Conference Record: 14-4 Home/Away: 8-1/6-3

Conference Finish: T2 (3 seed)
Conference Tournament: Champions

Starters returning/lost: 3/2 Letterwinners returning/lost: 3/9

Newcomers: 9

PROGRAM OVERVIEW

Total seasons: 48
First season: 1976-77
All-Time Record: 797-623
All-Time ACC Record at home: 69-90
All-Time ACC Record on the read: 49

All-Time ACC Record on the road: 49-104 All-Time ACC Championships Record: 12-18

ACC Championship Game Apps: 1 (2023) NCAA Tournament Appearances: 12 All-Time NCAA Tournament Record: 13-12

MEDIA INFORMATION

INTERVIEW POLICY

Gamedays: Head Coach Kenny Brooks and select student-athletes will be available to the media after the game and following a 10-minute cooling off period. For home games at Cassell Coliseum, interviews with Coach Brooks and student-athletes will be conducted in person in the Cassell Coliseum Media Center.

Non-Gamedays: All interview requests for members of the program need to be arranged through the program's SID Carter Brown who can be reached via email at cart315@vt.edu. Coaches, staff members and student-athletes should never be contacted directly for interview opportunities.



2023-24 VIRGINIA TECH ROSTER (NUMERICAL/ALPHABETICAL)

No.	Name	CI.	Pos.	Ht.	Hometown	High School/Previous School
1	Carleigh Wenzel	r-Fr.	G	6-0	San Antonio, Texas	Antonian College Prep
2	Gabby Brooks	Fr.	G	5-10	Harrisonburg, Va.	Blacksburg High
3	Mackenzie Nelson	Fr.	G	5-8	Greenwich, Ct.	St. Luke's
4	Rose Micheaux	Jr.	F	6-2	Wayne, Mich.	Wayne Memorial/Minnesota
5	Georgia Amoore	Sr.	G	5-6	Ballarat, Victoria, Australia	Loretto College Ballarat (Ballarat Rush)
10	Carys Baker	Fr.	F	6-2	West Hartford, Ct.	Loomis Chafee
11	Matilda Ekh	Jr.	G/F	6-0	Västerås, Sweden	Riksbasketgymnasiet Luleå/Mich. St.
12	Samyha Suffren	Fr.	G	5-8	Charlotte, N.C.	Cannon School
13	Clara Strack	Fr.	С	6-5	Buffalo, N.Y.	Hamburg
20	Olivia Summiel	Gr.	G/F	6-2	Dayville, Ct.	Marianapolis Prep/Wake Forest
22	Cayla King	Gr.	G	6-0	Greensboro, N.C.	Northwest Guilford
33	Elizabeth Kitley	Gr.	С	6-6	Summerfield, N.C.	Northwest Guilford
5	Georgia Amoore	Sr.	G	5-6	Ballarat, Victoria, Australia	Loretto College Ballarat (Ballarat Rush)
10	Carys Baker	Fr.	F	6-2	West Hartford, Ct.	Loomis Chafee
2	Gabby Brooks	Fr.	G	5-10	Harrisonburg, Va.	Blacksburg High
11	Matilda Ekh	Jr.	G/F	6-0	Västerås, Sweden	Riksbasketgymnasiet Luleå/Mich. St.
22	Cayla King	Gr.	G	6-0	Greensboro, N.C.	Northwest Guilford
33	Elizabeth Kitley	Gr.	С	6-6	Summerfield, N.C.	Northwest Guilford
4	Rose Micheaux	Jr.	F	6-2	Wayne, Mich.	Wayne Memorial/Minnesota
3	Mackenzie Nelson	Fr.	G	5-8	Greenwich, Ct.	St. Luke's
13	Clara Strack	Fr.	С	6-5	Buffalo, N.Y.	Hamburg
12	Samyha Suffren	Fr.	G	5-8	Charlotte, N.C.	Cannon School
20	Olivia Summiel	Gr.	G/F	6-2	Dayville, Ct.	Marianapolis Prep/Wake Forest
1	Carleigh Wenzel	r-Fr.	G	6-0	San Antonio, Texas	Antonian College Prep

COACHING & SUPPORT STAFF

Head Coach: Kenny Brooks (James Madison, 1992) **Record at VT:** 176-78 (693) (8th Year)

Associate Head Coach: Lindsey Hicks (4th Year)
Associate Head Coach: Lindsey Hicks (4th Year)
Assistant Coach: Radvile Autukaite (2nd Year)
Assistant Coach: Jauwan Scaife (1st Year)
Strength & Conditioning: Greg Werner (8th Year)

Athletic Trainer: Erin Cash (8th Year)
Chief of Staff: Tim Clark (8th Year)

Video Coordinator: Chase Sanchez (3rd Year)
Director of Player Personnel: Will Sims (2nd Year)
Coordinator of S-A Engagement: Maddie Bailey (2nd Year)

Operations Assistant: Kendall Dillard (2nd Year) **Graduate Assistant:** Charlotte Lowndes (1st Year)

PRONUNCIATION GUIDE

Carleigh WENZEL When-zill Rose MICHEAUX Me-shaw Georgia AMOORE Aye-more **CARYS Baker** Care-is Matilda EKH Eck **SUMYHA Suffren** Sum-mv-uh CLARA Strack Claire-uh Olivia SUMMIEL Sum-me-ul Kit-lee Elizabeth KITLEY

RADVILE AUTUKAITE Rad-veal Ow-two-kate-uh
JAWAUN SCAIFE Juh-juan Skay-fe

ALL ABOUT ELIZABETH

ONE OF THE MOST ACCOMPLISHED ACTIVE PLAYERS

- Kitley ranks fourth amongst active players in points scored, third in blocks and second in rebounds.
- She and lowa's Caitlin Clark are the only athletes that have scored 2,500+ points and also have 1,000 or more rebounds.

KITLEY'S 2023-24 HONORS

- · Lisa Leslie Award Watch List
- Preseason AP All-American
- Preseason ACC Player of the Year
- Wade Trophy Watch List
- · Naismith Women's Player of the Year Watchlist
- Wooden Award Preseason Top 50 Watch List
- ACC Player of the Week (Nov. 27)

147 STARTS AND COUNTING

 With her start against LSU, Kitley became the program's all-time leader in games started passing the mark of 128 set by Regan Magarity.

30-POINT PERFORMANCES

- Kitley has scored 30 or more in 12 games in her career, helping the Hokies to a 9-3 record in those contests.
- In ACC play, she has five such games (5-2).
- This season alone she has seven of those performances.
- She has recorded nine of the 16 30-point, 10-rebound double-doubles in program history.
- Only six of those 12 games were contested at Cassell Coliseum.

STACKING DOUBLE FIGURE GAMES

- By scoring 16 points against lowa, Kitley recorded her 99th career double figure scoring game, passing Tere Williams' (class of 2001) previous mark of 98.
- She's now up to 121 such games.

THE ACC'S ALL-TIME LEADER IN REBOUNDS

- Kitley became the conference's all-time leader in rebounds Dec. 21 with her 13th rebound of the game against William & Mary.
- She surpassed former Hokie Regan Magarity's previous record of 1,299.
- Magarity played in 133 career games, Kitley eclipsed her rebound total in her 133rd game.

SPECIALTY CAREER STATS

- Tech is 47-9 when Kitley scores 20+
- Tech is 9-3 when Kitley scores 30+
- Tech is 65-14 when Kitley records 10+ rebounds
- Tech is 62-13 when Kitley records a double-double
- Tech is 76-28 when Kitley shoots 10+ FGs
- Tech is 40-19 when Kitey shoots 5+ FTs
- She owns the program record for 30-point games with 12 in her career and has the only 40-point game in program history.

SCORING IN BUNCHES

- Kitley dropped 23 points in the first half against Miami, the most by a Hokie in a single half in an ACC contest ever.
- Against Clemson, she scored 22 in the second half (11-13 FG).
- She scored 19 in the first half against Georgia Tech, after going 8-8 in the first quarter.
- Kitley scored 20 points in the first half against Virginia on Feb. 1.

RARE STAT LINE

- According to Her Hoop Stats, Kitley is one of three athletes this season to record a game of 20+ points, 18+ rebounds and 4+ blocks (Lauren Betts of UCLA and Cameron Brink of Stanford).
- Kitley had 31 points, 18 rebounds and five blocks in the win over Kansas in the Cayman Islands Classic. It was the first time an ACC athlete had a 30-point, 15-rebound and fiveblock performance in 25 years.
- Kitley also became the first Hokie to ever have consecutive 30 and 10 performances (UNC Greensboro and Kansas games).

THE CENTER OF ATTENTION

- Last season, center Elizabeth Kitley became the tenth woman in ACC history to be named Player of the Year twice
- She can join Alana Beard (Duke) and Alyssa Thomas (Maryland) as the only athletes to win the award three times.
- On the men's basketball side, nine athletes have won the award twice and two, David Thompson (NC State) and Ralph Sampson (Virginia) have won it three times.

ACC DOUBLE-DOUBLE QUEEN

- With her 73rd career double-double at NC State, Kitley became the ACC's all-time leader in that category.
- She now owns 75.

THE GREENSBORO GIRLS, KITLEY AND KING

- Since 2019-20, VT is 58-26 in ACC play (.682) and have won an ACC title. VT's overall ACC record is 118-194 (.357).
- These two are responsible for 48% of the program's wins in ACC play. The Hokies have competed in the ACC since 2004-05.
- In their four completed seasons, VT won 11.5 ACC games, while the previous 15 seasons, the program averaged 4.0.
- King and Kitley are 35-9 in ACC games at Cassell and own a 23-17 record on the road.
- The two have connected on two iconic sideline out of bounds plays to beat the buzzer and the opposition in recent history. The first came at UNC in February of 2023 resulting in a buzzer beating jump shot from Kitley to break a tie in the game. The second occasion was Jan. 7 vs. NC State when King lobbed a pass into the paint that Kitley caught and made a shot with less than a second to play as the Hokies earned a one-point victory over previously unbeaten NC State.

ALL ABOUT AMOORE

AMOORE ON FIRE SINCE RETURN TO THE FLOOR

- No VT player had ever had more than 11 assists in an ACC game before this season. Amoore has eclipsed that mark twice in this span.
- According to Her Hoop Stats, she became the first player since at least 2009-10 to record 20 points and 14 assists in an ACC conference game (vs. Virginia).

AMOORE'S 2023-24 HONORS

- Naismith College Player of the Year Midseason Team
- Nancy Lieberman Award Top 10
- Preseason AP All-American honorable mention
- Preseason All-ACC
- Wade Trophy Watch List
- Naismith Women's Player of the Year Watchlist
- Wooden Award Preseason Top 50 Watch List
- ACC Player of the Week Jan. 29
- AP Player of the Week Jan. 30

CHASING VT'S ASSIST RECORD

- Amoore ranks second at VT with 615 assists.
- Lisa Witherspoon (1999) owns the record with 635.

ASSISTING AT HISTORIC CLIP

- Against Houston Christian, Georgia Amoore dished out 16 assists, a program record for a single game. Against UNC Greensboro she provided eight, and her two-game total of 24 is the most in a two-game span in program history. There have only been six instances of an athlete recording 20 or more in a two-game span in VT WBB history. In those two games, she committed just one turnover for an absurd 24.0 assist to turnover ratio.
- Amoore (9x) and Amy Wetzel (2x) are the only two players in program history to have multiple 10+ assist games where they've also scored 10+ points.

LENDING A HELPING HAND

- While Raven Johnson of South Carolina has had an NCAA season-high 17 assists in a game, no player besides Amoore has had three games with 14 or more assists.
- Amoore is second nationally at 7.4 assists per game.
- The Aussie is sixth among active athletes in career assists.

SETTING HERSELF APART

 According to ENFP Hoops, Amoore became the first Hokie since at least 2009-10 to have three seasons with three or more games with eight or more assists.

COLLECTING DOUBLE-DOUBLES

 Amoore collected three straight double-doubles for the first time in her career after accomplishing the feat vs. Virginia, at UNC and at NC State.

STEPPING UP IN BIG MOMENTS

- VT PG Georgia Amoore has never been afraid of the big stage. Last March she was the ACC Tournament's MVP and also took home Most Outstanding Player honors of the Seattle 3 Region.
- This season in four games against AP top 10 foes, she is averaging 22.3 points per game, shooting 40% from the field in 39.7 minutes.

CHARTING HER OWN PATH

 Per Her Hoop Stats, Amoore became the third Hokie to ever record seven games of 25+ points and three or more 3's since 2009-10. Taylor Emery (11) and Aisha Sheppard (7) are the only athletes with more.

STACKING DOUBLE-DOUBLES

- Against UVA and UNC, she recorded consecutive doubledoubles for the first time in her career.
- She became the third ACC WBB player since 2009-10 to record four games of 20 points and 10+ assists in a season (Tiana Mangakahia and Alexis Peterson).
- No player has done it five times.

VIRGINIA TECH ATHLETES IN THE ACC ANNALS

CAREER POINTS

Rank	Name (School)	Points
1	Barbara Kennedy (Clemson '82)	3,113
2	Alana Beard (Duke '04)	2,687
3	Arike Ogunbowale (ND '19)	2,626
4	Elizabeth Kitley (Virginia Tech)	2,617
5	Monica Wright (Virginia '10)	2,540
6	Asia Durr (Louisville '19)	2,485
7	Genia Beasley (NC State '85)	2,367
8	Alyssa Thomas (Maryland '14)	2,356
9	Jessica Shepard (ND '19)	2,340
10	Linda Page (NC State '85)	2,307

FIELD GOALS MADE

Rank	Name (School)	FGs
1	Barbara Kennedy (Clemson '82)	1,349
2	Elizabeth Kitley (Virginia Tech)	1,073
2	Genia Beasley (NC State '85)	1,017
4	Alana Beard (Duke '04)	1,005
5	Monica Wright (Virginia '10)	962
6	Arike Ogunbowale (ND '19)	954
7	Linda Page (NC State '85)	942
8	Andrea Stinson (NC State '91)	917
9	Alyssa Thomas (Maryland '14)	890
10	Crystal Langhorne (MD '08)	889

BLOCKS

Rank	School	Blks
Naiik		
	Alison Bales (Duke '07)	434
2	Elizabeth Williams (Duke '15)	426
3	Brianna Turner (ND '19)	372
4	LaToya Pringle (UNC '08)	336
5	DeMya Walker (Virginia '99)	330
6	Dawn Royster (UNC '87)	329
7	Elizabeth Kitley (Virginia Tech)	320
8	Jacinta Monroe (FSU '10)	301
9	Peggy Caple (Clemson '85)	298
10	Jessica Breland (UNC '11)	295

THREE POINT FGS

Rank	Name (School)	3FG
1	Aisha Sheppard (VT '22)	402
2	Asia Durr (Louisville '19)	374
3	Ivory Latta (UNC '07)	345
4	Kelly Hughes (Boston College '17)	322
5	Brianna Butler (Syracuse '16)	320
6	Jennifer Howard (NC State 97)	315
7	Georgia Amoore (Virginia Tech)	307
7	Rebecca Greenwell (Duke '18)	301
7	Dara Mabrey (ND '23)	301
10	Kristi Tolliver (Maryland '09)	300

ASSISTS

Rank	Name (School)	Asts
1	Lindsay Allen (ND '17)	841
2	Sharnee Zoll (Virginia '08)	785
3	Kristi Tolliver (Maryland '09)	<u>751</u>
4	Dawn Staley (Virginia '92)	729
5	Nikki Teasley (UNC '02)	728
5	Tiana Mangakahia (Syracuse '21)	728
7	Bobbie Mims (Clemson '80)	617
8	Georgia Amoore (Virginia Tech)	615
9	Angie Armstrong (NC State '83)	608
10	Courtney Ward (FSU '11)	602

REBOUNDS

School	Rebs
Elizabeth Kitley (Virginia Tech)	1,469
Regan Magarity (VT '19)	1,299
Lorela Cubaj (Georgia Tech '22)	1,265
Barbara Kennedy (Clemson '82)	1,252
Bernie McGlade (UNC '80)	1,251
Jessica Shepard (ND '19)	1,248
Genia Beasley (NC State '80)	1,245
Alyssa Thomas (Maryland '14)	1,235
Crystal Langhorne (MD '08)	1,229
Chris Moreland (Duke '88)	1,229
	Elizabeth Kitley (Virginia Tech) Regan Magarity (VT '19) Lorela Cubaj (Georgia Tech '22) Barbara Kennedy (Clemson '82) Bernie McGlade (UNC '80) Jessica Shepard (ND '19) Genia Beasley (NC State '80) Alyssa Thomas (Maryland '14) Crystal Langhorne (MD '08)

KITLEY FINDING MORE RECORDS TO BREAK

• In the game against UVA Feb. 1, Kitley became the first ACC women's basketball player to record 2,500 points and 1,400 rebounds in a career.

FILLING IT UP

• This season Kitley has recorded five of Tech's top 10 scoring performances in an ACC game in program history. The Hokies joined the conference in 2004.

HOKIE NATION SHOWING UP AND SHOWING OUT

- Cassell Coliseum saw the first ever regular season sellout on Jan. 7 against NC State. The capacity crowd of 8,925 helped energize the Hokies down the stretch to collect the victory, Tech's third straight against the Wolfpack.
- Five games at Cassell have been sold out.
- Through 14 home games in 2023-24, the average crowd has been 6,153.

MORE NOTES, TRENDS

ANYTIME YOU CAN BEAT SOMEONE IN BLUE...

 Coach Brooks has said in the past that with so many ACC squads wearing a shade of blue, anytime you can get a win against them, it's a good day. Tech will certainly get their shot with games against UNC, Notre Dame and Virginia.

WHEN AMOORE SCORES 20+

- Georgia Amoore has scored 20+ 32 times in her career.
- VT 27-5 in those games and 9-2 in 2023-24
- Her longest streak of 20+ scoring games is six games in a row in March of 2023.

TWENTY & TWENTY

- Amoore and Kitley have both scored 20+ in the same game 13 times. VT is 12-1 (5-0 in 2023-24)
- They have both scored 20+ in consecutive games twice (Dec. 19 & 30, 2021 and Jan. 4 & 7, 2024)

MORE INSIGHT ON THE HOME WINNING STREAK

- During VT's 24-game home winning streak, the average margin of victory has been 20.9.
- In the 16 ACC games, the margin has been 13.8 including one win by one point, one win by two points and one win by three points.

PROFICIENT AT THE LONG BALL

- VT owns a 274-game streak of making a 3-point FG. The streak began on December 30, 2015 vs. Furman. It is the longest in program histroy since 3FG began in 1987.
- Tech's second-best streak was 87 straight contests (January 14, 1989 January 25, 1992).

MULTIPLE WEAPONS IN THE ARSENAL

• Nine different athletes have scored 10 or more points in a game this season for the Hokies.

CAYLA'S QUEST TO 1,000 CAREER POINTS

 Graduate student Cayla King owns 994 career points, standing six away fom becoming the 31st player in program history to reach 1,000 in a career with the Hokies.

CAYLA KING SHOOTS FROM DISTANCE

- For her career, 279 of her 306 made field goals have come from beyond the arc (91%) where she shoots better than 37%
- VT is 29-3 when King scores 10+ points. The first loss came by two points to No. 2 NC State (Jan. 24, 2021), the second was a five-point game at Clemson (Dec. 29, 2022) and the third was in the Final Four against LSU (March 31, 2023).

GEORGIA & CAYLA'S TRIPLES STARTING TO STACK UP

- According to Her Hoop Stats, guards Georgia Amoore and Cayla King are the third and fourth Hokies since 2009-10 to record seven or more career games with five or more 3's.
- The other Hokies to have accomplished the feat are Aisha Sheppard (22 times in 159 games), Vanessa Panouisis (nine times in 127 games). Cayla King has accomplished it nine times in 146 games while Amoore has played in just 118 career games so far and accomplished it 16 times.

TECH'S IMPRESSIVE SECOND QUARTER VS. HCU

- The Hokies scored the first 26 points of the second quarter on Nov. 16 vs. HCU.
- The run totaled 29 points, including the end of the first quarter.

A WIN FOR WOMEN'S COLLEGE BASKETBALL

- On Nov. 9, the Hokies took on No. 3 lowa in the Ally Tipoff in front of over 15,000, the largest crowd to witness a VT WBB regular season contest.
- 548,000 people watched the game, the most-watched women's basketball game on ESPN2 since 2017.

FRESHMEN FAMILIARITY

 Three of the Hokies' freshmen: Carys Baker, Mackenzie Nelson and Clara Strack competed on the AAU circuit together with Exodus NYC EYBL.

SCORING TRENDS FOR THE HOKIES IN 2023-24

- VT is 21-4 with one or more student-athletes scoring in double figures.
- VT is 20-3 with two or more student-athletes scoring in double figures.
- VT is 16-3 with three or more student-athletes scoring in double figures.
- VT is 9-1 with four or more student-athletes scoring in double figures.
- VT is 3-0 with five or more student-athletes scoring in double figures.
- VT is 3-0 with six or more student-athletes scoring in double figures.

ROSTER NOTES

- With five true freshmen on the roster, the Hokies have one of the youngest groups in the ACC.
- UNC and NC State are the other two schools in the ACC to feature five true freshmen.
- Boston College, Duke and Georgia Tech have four, FSU, Notre Dame, Pitt, Syracuse, Virginia and Wake Forest each have three, while Clemson has two and Louisville and Miami each have two.

BUILDING FOR THE FUTURE

- Lexi Blue, a four star rated prospect ranked 31st by ESPN HoopGurlz committed to the Hokies on July 20. She is a 6-foot wing player from Orlando, Florida. She becomes the highest-ranked VT commit in the Kenny Brooks era (Elizabeth Kitley was 33rd).
- Blue was named to the 2023-24 Jersey Mike's Naismith Trophy Girl's High School Player of the Year preseason 50 watch list on Nov. 16.
- The Hokies' class was ranked sixth by ESPN HoopGurlz.
 The three signees are Blue, Myah Hazelton (Baltimore, Md.) and Clara Silva (Faro, Portugal).
- Tech also picked up a commitment from JUCO forward Amelia Hassett who announced her intentions on social media on Feb. 10.

WHEN THE HOKIES HIT THE CENTURY MARK

- VT scored 105 points to open the season, the 14th game in program history that the team scored 100 or more.
- Six of those occcasions came in the team's first game of the season.
- Tech has topped 100 points in the following seasons: 1980, 1982, 1983 (twice), 1984, 1986, 1993, 1996, 2004, 2007, 2019, 2021, 2022 and 2023.
- Tech has now scored 100+ four times in the Kenny Brooks era, including on two opening nights: 2019 and 2022.

STOUT DEFENSE

- Tech has held five different opponents to less than 50 points this season.
- The defense has allowed just 60.0 points per game.
- Ten times this season the Hokies have held their opposition to their lowest scoring total up until that point in the season.

CONTRIBUTIONS OFF THE BENCH

- On nine occasions this season an athlete come off the bench to score in double figures: Careligh Wenzel vs. Iowa (11), Clara Strack vs. Houston Christian (19), Olivia Summiel (16) vs. Tulane, Carys Baker (18) and Strack (11) vs. LIU, Summiel (18) at Rutgers, Baker (13) vs. William & Mary, Summiel (10) and Wenzel (11) vs. Pitt.
- Summiel's double-double against the Scarlet Knights was her first as a Hokie. She went 4-4 from beyond the arc on the way to scoring 18 a career-best. She also had a doubledouble vs. Pitt leading all athletes with 11 rebounds.

HOKIES RECORD FIRST CUMULATIVE APR SCORE OF 1,000

- In May of 2023, the women's basketball program recorded a perfect APR score of 1,000 for the 2021-22 academic years. APR represents Academic Progress Rate
- The APR provides a real-time look at a team's academic success by tracking the academic progress of each student-athlete during the school year. The APR accounts for eligibility, retention and graduation in the calculation and provides a measure of each team's academic performance.
- It is the first time that the women's basketball program has recorded multiple years with a perfect score of 1,000.
- The Hokies were also a WBCA Academic Honor Roll special mention last year (3.466 team GPA).
- In the fall of 2023, the Hokies posted a 3.42 GPA.

FAMILIAR FACE JOINS THE CONFERENCE

ACC Senior Associate Commissioner for Women's
 Basketball Jackie Carson is in her first year with the
 conference after serving as Furman's head coach for 13
 seasons where she went 205-197 with the Paladins. Carson
 was an assistant and then associate head coach on Kenny
 Brooks' staff at James Madison from 2006-10.

THE ACC IN THE WOMEN'S FINAL FOUR

- VT became the first ACC team to make the Final Four other than Notre Dame and Louisville since 2016 (Syracuse) with their first appearance in 2023.
- VT made its first appearance in the Final Four in 2023. The last team to make its first appearance in the Final Four was Arizona in 2021 (national runner up).

MISCELLANEOUS RECORDS FOR COACH BROOKS

- Coach Brooks has coached two of the top 3-point shooters in NCAA WBB history: Aisha Sheppard's 402 3FG are ninth-most all-time and Dawn Evans (JMU) is T16 with 387.
- VT's 26 points in OT vs. NC State is an NCAA record for an OT period (Jan. 28, 2021) as is Aisha Sheppard's 18 points scored in that OT period.
- In 2019, the Hokies led the nation in free throw percentage 80%.

KENNY GETS TO 20 WINS

- Tech hit 20 wins with the victory over Boston College on Feb. 11. It tied last season as the fewest number of games to reach the mark at VT.
- The last time that Brooks did not secure 20 wins, outside of the COVID season was 2004-05, his third season at JMU.
- In each season of his tenure at VT that was not shortened due to COVID-19, Head Coach Kenny Brooks has guided the Hokies to 20 or more victories.
- In 2022-23, he did so in 24 games, the fastest that his team's have reached the mark at VT. The previous best was 26 games (in 2019-20 & 2021-22).
- He was added to the 2023 Werner Ladder Naismith Coach of the Year Late Season Watch List.

HISTORY AT CASSELL THIS SEASON

- The 69-point margin against Houston Christian marks a program record. Tech scored 105 points in that game which also tied a Cassell Coliseum record.
- The Hokies hit 17 3-pointers vs. LIU, a Cassell record.
- The 30 assists vs. LIU was also a Cassell record.

THE HOKIES IN THE NATIONAL POLLS

AP POLL

Rank	School	Record	Points
1	South Carolina (35)		875
2	Ohio State	21-3	821
3	Stanford	22-3	788
4	lowa	22-3	726
5	Texas	22-3	708
6	NC State	21-3	703
7	Kansas State	21-3	631
8	Colorado	20-4	625
9	UCLA	19-4	565
10	USC	17-4	555
<u>11 </u>	Oregon State	20-3	514
12	Virginia Tech	20-4	509
13	LSU	21-4	472
14	Indiana	20-3	432
<u>15</u>	UConn	20-5	398
<u>16</u>	Notre Dame	18-5	340
<u>17</u>	Gonzaga	24-2	300
<u>18</u>	Louisville	20-5	299
19	Syracuse	20-4	223
20	Creighton	20-3	200
21	Baylor	18-5	172
22	Utah	18-7	142
23	Oklahoma	17-6	135
24	West Virginia	20-3	85
25	Princeton	18-3	71

USA TODAY COACHES

Rank	School	Record	Points
1	South Carolina (32)	23-0	800
2	Ohio State	21-3	760
3	Stanford	22-3	724
4	lowa	22-3	671
5	Texas	22-3	650
6	Kansas State	21-3	624
7	NC State	21-3	615
8	Colorado	20-4	541
9	UCLA	19-4	523
10	USC	18-4	486
<u>11</u>	LSU	21-4	463
12	Indiana	20-3	427
13	Virginia Tech	20-4	415
14	UConn	20-5	411
<u>15</u>	Oregon State	20-3	386
<u>16</u>	Gonzaga	24-2	356
17	Notre Dame	18-5	297
<u>18</u>	Louisville	20-5	272
<u>19</u>	Creighton	20-3	231
20	Syracuse	20-4	206
21	Baylor	18-5	166
22	Utah	18-7	103
23	West Virginia	20-3	<u>85</u>
24	Princeton	18-3	75
<u>25</u>	Oklahoma	17-6	<u>55</u>

TRACKING TECH

Date	AP	Coaches
Preseason	8	5
Nov. 13	9	9
Nov. 20	9	9
Nov. 27	9	9
Dec. 4	15	13
Dec. 11	16	14
Dec. 18	15	14
Dec. 25	14	14
Jan. 1	13	11
Jan. 8	11	11
<u>Jan. 15</u>	14	14
Jan. 22	19	19
Jan. 29	17	18
Feb. 5	16	18
<u>Feb. 12</u>	12	13
Feb. 19	-	
Feb. 26	-	
March 4	-	
March 11	-	-

HOKIES AGAINST RANKED TEAMS IN 2023-24

 Tech is 4-3 so far against ranked opposition, falling to Iowa, LSU and Florida State while defeating NC State twice, Syracuse and North Carolina.

TECH'S HISTORY IN THE AP POLL

- Dating back to last season, the Hokies have been ranked in 38 consecutive polls. That stretch is a program record for consecutive polls ranked, eclipsing the 19-week streak from Dec. 7, 1998 Dec. 6, 1999.
- Tech remained in the top 14 of every AP Poll last season.
- The Hokies' No. 4 ranking earned on March 6, 2023 is the highest in program history. Prior to last season, the highest that the Hokies had been ranked was ninth on Feb. 22, 1999.
- The No. 8 ranking to start the season represents the highest preseason ranking in program history surpassing the 22-23 team's 13 ranking.

CAREER GAMES STARTED

	Streak	23-24	Career	ACC
Georgia Amoore	7	24	116	64
Carys Baker	0	0	0	0
Gabby Brooks	0	0	0	0
Matilda Ekh¹	28	25	82	14
Cayla King	61	25	113	65
Elizabeth Kitley	46	25	147	83
Rose Micheaux ²	0	15	59	6
Mackenzie Nelson	0	0	0	0
Clara Strack	0	0	82	0
Samyha Suffren	0	0	0	0
Olivia Summiel ³	8	9	69	46
Carleigh Wenzel	0	1	1	1

¹ includes games played for Michigan State

NON-CONFERENCE BREAKDOWN

Team	NET	Result
High Point	281	W, 94-55
vs. lowa	5	L, 76-80
Houston Christian	345	W, 105-36
UNC Greensboro	223	W, 72-51
vs. Kansas*	45	W, 59-58
vs. Tulane*	149	W, 76-70
at LSU	8	L, 64-82
LIU	352	W, 98-50
Radford	278	W, 85-40
at Rutgers	147	W, 84-59
William & Mary	171	W, 76-43

² includes games played for Minnesota

³ includes games played for Wake Forest

ON THE NATIONAL STAGE

- After making a Final Four run, the Virginia Tech women's basketball team is set to be featured on national television seven times throughout the 2023-24 season.
- Tech is set to appear on ESPN four times, ESPN2 twice and FS1 once.
- None of those appearances are at home at Cassell Coliseum.

MORE ON TECH IN THE NON-CONFERENCE UNDER KENNY BROOKS

- Since his arrival in 2016, Coach Brooks has owned the non-conference portion of the schedule, accumulating a 102-20 record (.836).
- $\bullet\,$ He has reached the ACC season unbeaten in the non-conference five times at VT
- VT is 20-9 against schools from the other Power Five conferences during his tenure, including an impressive 10-3 mark vs. the Big Ten, 8-4 vs. the SEC and a 2-2 record vs. the Big 12. He is yet to face a squad from the Pac 12.
- In 2022-23, the Hokies went 6-1 against P5 squads outside of the ACC, with four wins vs. the SEC including beating Tennessee twice. The lone loss was to eventual national champion LSU in the Final Four.
- In 2023-24, the Hokies are set to face Iowa (Big Ten), Kansas (Big 12), LSU (SEC) and Rutgers (Big Ten). None of those matchups are at home at Cassell Coliseum.

PRESEASON ACCOLADES STACKING UP FOR THE HOKIES

- For the first time in program history, the Hokies were selected to finish first in the ACC in the preseason. Last season Tech was selected second and went on to win the league and play in Dallas at the Final Four.
- The Hokies once again have the preseason ACC Player of the Year in center Elizabeth Kitley. She is the reigning two-time ACC Player of the Year and has the opportunity to become the third woman in program history to win the honor three times in a career.
- Tech is one of two schools that has two members of the preseason All-ACC team, with the other being Florida State. The Hokies' Kitley and Georgia Amoore were both amongst the three highest vote-getters.



	TEAM	ACC	PCT	OVERALL
1.	Virginia Tech	12-2	.857	21-4
2.	Syracuse	11-3	.786	21-4
3.	NC State	10-3	.769	22-3
3.	Louisville	10-3	.769	21-5
5.	Florida State	9-5	.643	18-8
6.	Notre Dame	8-5	.615	18-6
6.	Duke	8-5	.615	16-8
6.	North Carolina	8-5	.615	16-9
9.	Miami	6-7	.462	16-8
10.	Georgia Tech	6-8	.429	15-11
11.	Virginia	4-9	.308	12-12
11.	Clemson	4-9	.308	11-14
13.	Boston College	3-11	.214	11-16
14.	Pitt	1-12	.077	7-19

23-24 PREDICTED ORDER OF FINISH

0-13 .000 4-21

15. Wake Forest

	TEAM (FIRST-PLACE VOTES)	POINTS
1.	Virginia Tech (46)	1116
2.	Notre Dame	1052
3.	North Carolina	973
4.	Louisville	867
5.	Florida State	855
6.	Miami	702
7.	Duke	686
8.	Nc State	652
9.	Syracuse	504
10.	Virginia	438
11.	Clemson	395
12.	Georgia Tech	342
13.	Boston College	226
14.	Wake Forest	192
15.	Pitt	120

PRESEASON ALL-ACC TEAM

Ten-member Team

Elizabeth Kitley, Virginia Tech (46)
Ta'Niya Latson, Florida State (4)
Georgia Amoore, Virginia Tech (2)
Olivia Miles, Notre Dame (3)
Deja Kelly, North Carolina (1)
Sonia Citron, Notre Dame (1)
Dyaisha Fair, Syracuse (1)
Alyssa Ustby, North Carolina
Makayla Timpson, Florida State
Olivia Cochran, Louisville (1)

PRESEASON ACC PLAYER OF THE YEAR

Elizabeth Kitley, Virginia Tech

NEWCOMER WATCH LIST

Hannah Hidalgo, Notre Dame Kiki Jefferson, Louisville Jayda Curry, Louisville Lexi Donarski, North Carolina Jadyn Donovan, Duke



MILESTONES ACHIEVED IN THE 2023-24 SEASON

KITLEY SETS MARK FOR DOUBLE FIGURE SCORING GAMES

 With her 16 points vs. Iowa in the Ally Tipoff, Elizabeth Kitley became the program record holder for games scoring 10 or more points. She eclipsed Tere Williams' mark of 98.

BIG NIGHT AGAINST HOUSTON CHRISTIAN

- Tech scored 105 points in the win, tying the program record for most in a contest at Cassell Coliseum.
- The 69-point margin of victory, was the largest in program history.
- PG Georgia Amoore dished out 16 assists against the Huskies, which was also a program record.

KITLEY MAKES HISTORY IN THE CAYMAN ISLANDS

- Against Kansas in the Cayman Islands Classic, Kitley led the Hokies to a narrow victory with 31 points, 18 rebounds and five blocks. She became the first Hokie to ever record consecutive 30 & 10 games after also doing so against UNC Greensboro.
- It was the first time in 25 years that an ACC athlete had a statline of 30, 15 and five blocks.

KITLEY SETS MARK FOR CAREER STARTS

 With her start against LSU, Kitley became the program record holder for career starts eclipsing Regan Magarity's mark of 128.

KITLEY SETS MARK FOR CAREER STARTS

 After dishing out 14 assists against LIU, PG Georgia Amoore went over the 500 career assist mark, the second Hokie to do so along with career record holder Lisa Witherspoon.

BROOKS REACHES 500 CAREER WINS

- VT went to New Jersey and handedly beat Rutgers 84-59, securing Coach Brooks his 500th career victory as a head coach.
- He owns 337 wins from 14 seasons at James Madison and 163 and counting at Virginia Tech.

REBOUND QUEEN

- During the win over William & Mary, Kitley pulled down 13 rebounds, pushing her career tally to over 1,300 breaking Magarity's mark of 1,299 set in 2019.
- Not only is Kitley's total a VT record, it is also the ACC mark for most rebounds in a career.

DOMINANT DISPLAY IN ACC OPENER

- Tech opened ACC play with a lopsided 91-41 victory over visiting Pitt. The game saw several VT records set.
- The Hokies won by 50, a program record for an ACC game.
- Tech scored 91 points, a record for an ACC game at Cassell.
- VT scored 57 points in the second half, the most in a half in an ACC game in program history.
- It was the first time that six Hokies scored in double figures in an ACC game.

HOME COURT ADVANTAGE

- During the 2023 calendar year, Tech went 17-0 at home on Carilion Clinic Court at Cassell Coliseum, just the second time ever that the program went undefeated at home in a calendar year.
- Nine of those wins came against ACC competition, the longest such winning streak in program history.
- On Jan. 7, 2024 the Hokies had the first regular season sellout in program history as the capacity crowd of 8,925 cheered the Hokies on to a 63-62 victory over No. 3 NC State.

ANOTHER TOP 5 WIN AT CASSELL

- The win over the Wolfpack was the program's second ever AP top 5 win at home.
- The first came on Jan. 28 against the second-ranked NC State Wolfpack in an overtime contest that the Hokies won 83-71.

AHEAD OF THE PACK OF LATE

- VT is 6-26 all-time against NC State in a series dating back to 1980.
- Five of those victories have come under Coach Brooks in the last four seasons.
- Tech has won each of the last four games against the Wolfpack.

THE PERFECT START

 For the first time in program history, the Hokies began the ACC slate 4-0 after defeating Pitt, Wake Forest, NC State and Miami.

CASSELL FIELD GOAL RECORD FALLS

- Against Clemson on Jan. 21 Kitley scored 15 field goals, setting the program record for the most in a single game at Cassell. She broke her own record of 14 that she had set in 2020.
- She then scored 15 against UVA on Feb. 1.

NOTES FROM THE SWEEP OF NC STATE

- The Hokies defeated the Wolfpack for the fourth consecutive time with a 72-61 victory. As a program alltime, Tech has three wins over an AP top 3 team, all against NC State in the past four seasons.
- Tech snapped a 15-game home winning streak by NC State. The Hokies were also the last visiting team to win at Reynolds Coliseum.
- Elizabeth Kitley led all scorers with 25 points and also had 13 rebounds to record her 73rd career double-double, an ACC record for most in a career.
- Georgia Amoore recorded her third consecutive doubledouble with a 12-point, 10-assist effort. She also had eight rebounds in the game.

THROUGH 14 GAMES IN CONFERENCE PLAY

• The Hokies' 12-2 start to ACC play is the best through 14 games in the program's history in the conference.

A LOOK BACK AT THE 2022-23 SEASON

PROGRAM RECORDS SET IN 2022-23 BY THE TEAM

- Highest seed earned in NCAA Tournament
- First ACC Championship won (first appearance in title game).
- Most ACC games won in a single season (14)
- Longest ACC winning streak (the final eight of the season)
- Highest AP rank achieved (4)
- Longest streak of consecutive appearances in AP Poll (24).
- Most student attendance at a game in Coach Brooks era (1,052 vs. Nebraska regular season) and 1,650 at NCAA games.
- The 24 points that USC Upstate was held to is a program record.
- The six turnovers against Miami in the ACC Tournament tied the program record for the fewest in a single game.

PROGRAM RECORDS SET IN 2022-23 BY INDIVIDUALS

- PG Georgia Amoore recorded the program's first tripledouble against Nebraska on Dec. 1, 2022. She scored 24 points, had 10 rebounds and 11 assists. At the time, all of those figures were career highs.
- Amoore also set the program's record for assists in ACC play for a career.
- Center Elizabeth Kitley became the program's all-time leading scorer and became the first Hokie to score 2,000 in her career.
- Kitley now owns the program record for field goals made.
- Kitley pulled down her 1,000th rebound, becoming the second woman in program history to accomplish the feat.

INDIVIDUAL HONORS EARNED IN 2022-23

- Amoore was named MVP of the ACC Tournament and the Most Outstanding Player of the Seattle 3 Regional.
- Kitley earned ACC Player of the Year for the second straight year. She became the first Hokie to earn three First Team All-ACC honors as well as the first Hokie to earn two All-Defensive Team nods.
- Kitley earned Second Team All-America honors, her second AP recognition of her career after being on the Third Team in 2021-22.
- Kitley was also named the Kay Yow Scholar Athlete of the Year for the second straight year.
- Amoore earned First Team All-ACC distinction as well.
- Amoore was named AP All-American Honorable Mention.
- Forward Taylor Soule was named to the ACC's Second Team. It was her fourth All-ACC honor of her career.
- Kitley was on numerous award watch lists including: the Naismith Award, Wooden Award, Wade Trophy, Lisa Leslie Award. She was named an AP Second Team All-American, CSC Academic All-American and a USBWA Second Team All-American.

OTHER MILESTONES ACHIEVED AT THE ACC TOURNAMENT

- VT held Duke to 37 points in the ACC semifinals. That mark tied a tournament record for fewest points scored.
- Against Miami in the quarterfinals, VT won by 26, a new largest margin of victory in that competition for the program.
- Tech defeated Louisville at home in the regular season, checking the final team that Kenny Brooks had not defeated in ACC play off. The Hokies beat the Cardinals again in the ACC Championship 75-67.

ACC TOURNAMENT HISTORY IN 2023

 VT became the first three seed to win ACC title since 2012 (Maryland).

ACC POSTSEASON AWARDS HAUL FOR THE HOKIES

- Kitley's selection as Player of the Year signals a third consecutive First Team All-ACC nod for the center, as she became the first Hokie to earn the honor three times.
 She was also included on the All-Defensive Team for the second consecutive season.
- PG Georgia Amoore was named to the ACC's First Team as well, the first postseasn All-ACC Team made of her career.
 She was an Honorable Mention pick in 2022.
- Forward Taylor Soule was honored on the league's Second Team. It was her fourth All-ACC selection of her career.
- Forward D'asia Gregg was the third-highest vote getter in the category of Sixth Player of the Year.
- Head Coach Kenny Brooks was the third-highest vote getter for Coach of the Year.

TECH CONSISTENTLY PRODUCING ALL-AMERICANS

- For each of the last three seasons, Virginia Tech has had one or more athletes recognized by the AP.
- In 2021 Aisha Sheppard was an Honorable Mention selection.
- In 2022 Elizabeth Kitley was a Third Team selection.
- In 2023 Elizabeth Kitley was a Second Team selection and Georgia Amoore earned Honorable Mention.

RECAPPING THE ACC SEASON

- Tech earned nine wins in league play by 10 or more points including seven of the eight to close the season.
- The six road wins in ACC play are a program record, one more than the five won in 2021-22.
- VT started the league season 3-3 after a loss at Miami on Jan. 8. Afterwards, the Hokies won 11 of 12 with the lone loss coming to regular season champion Notre Dame.

SUCCESS AGAINST RANKED FOES IN 2022-23

- VT won seven straight games against teams that were ranked from February 6 to March 27.
- at No. 22 NC State (73-61)
- No. 19 FSU (84-70)
- No. 9 Duke (61-45) THESE WERE THREE CONSECUTIVE GAMES
- at No. 22 UNC(61-59)
- No. 13 Duke (58-37)
- No. 24 Tennessee (73-64)
- No. 12 Ohio State (84-74)

CARLEIGH WENZEL



11 (3x), last vs. Pitt (12/31/23) Rebounds 6 (2x), last vs NCSU (1/7/24) **Assists** 5, vs. Radford (12/10/23) Steals 2 (4x), last at NCSU (2/8/24) **Blocks** 4, vs. High Point (11/6/23) FG Made 4, vs. lowa (11/9/23) **3-Pointers** 2 (3x), last at UNC (2/4/24) Free Throws 4, vs. Radford (12/10/23) **Minutes** 31, vs. Miami (1/11/24)

CAREER HIGHS

Points: 11 (3x), last vs. Pitt (12/31/23) Rebounds 6 (2x), last vs NCSU (1/7/24) Assists 5, vs. Radford (12/10/23) Steals 2 (4x), last at NCSU (2/8/24) **Blocks** 4, vs. High Point (11/6/23) **FG Made** 4, vs. Iowa (11/9/23) **3-Pointers** 2 (3x), last at UNC (2/4/24) Free Throws 4, vs. Radford (12/10/23) **Minutes** 31, vs. Miami (1/11/24)

ACC HIGHS

Points: 11, vs. Pitt (12/31/23) Rebounds 6 (2x), last vs NCSU (1/7/24) **Assists** 4 (3x), last at Cuse (1/28/24) 2 (4x), last at NCSU (2/8/24) Blocks 1 (2x), last vs. Duke (2/15/24) **FG Made** 3, vs. Pitt (12/31/23) **3-Pointers** 2 (2x), last at UNC (2/4/24) **Free Throws** 3, vs. Pitt (12/31/23) 31, vs. Miami (1/11/24) Minutes

PRODUCTION TRACKER

	2023-24	Career
Scored 10+ Points	3	3
Scored 20+ Points	0	0
Scored 30+ Points	0	0
Led Tech in Scoring	0	0
Made 5+ 3FGs	0	0
Led Tech in 3FGM	2	2
Shot over 40% on 3FG (min. 4 attempts)	0	0
Had a Double-Double	0	0
Had 5+ Assists	1	1
Had Multiple Steals	4	4

R-FRESHMAN 6-FOOT-0 GUARD

San Antonio, Texas (Antonian College Prep) • Major is criminology

2023-24 SEASON (R-FRESHMAN)

- Saw her first collegiate action in the opener vs. High Point.
- Recorded her first double figure scoring game vs. lowa in the Ally Tipoff (11 points on 4-4 shooting)
- Helped close the NC State game and had a team-best +12 plus/minus in the game.
- Played for 31 minutes vs. Miami chipping in with four points, three rebounds, four assists and two steals.
- Made her first career start in the win over Clemson on Jan. 21. She had seven points and four assists.

2022-23 SEASON (FRESHMAN)

Wenzel earned a redshirt.

PRIOR TO TECH (ANTONIAN PREP)

- In her prep career at O'Connor High School she played for two seasons scoring over 1,000 points with a career-high 37 in the first round of the playoff her sophomore season. Wenzel was named the Express News Newcomer of the Year her freshman season and the team's Offensive MVP the following season. With Antonian, Wenzel reached the 1,500-point plateau and earned a plethora of accolades
- She is a four star, 94-rated talent according to ESPN HoopGurlz. The 44th-highest rated player in the class of 2022, Wenzel is the tenth-highest rated guard.

MISC.

- Brother Brendan plays basketball at Wyoming, where he also wears #1 on his jersey.
- Favorite color is pink.

2023-24 GAME-BY-GAME STATS

OPPONENT	DATE	GP	GS	MIN	FG-FGA	PCT	3FG-FGA	PCT	FT-FTA	PCT	OFF	DEF	TOT	Α	T/O	BLK	STL	PTS
High Point	Nov. 6	Υ	Ν	18:46	3-4	.750	1-2	.500	0-0	.000	0	1	0	0	1	4	0	7
vs. Iowa	Nov. 9	Υ	N	17:24	4-4	1.000	2-2	1.000	1-2	.500	0	1	1	0	1	1	0	11
Houston Christian	Nov. 16	Υ	Ν	25:28	1-2	.500	1-2	.500	2-2	1.000	0	6	6	1	2	1	1	5
UNC Greensboro	Nov. 20	Υ	Ν	22:27	2-3	.667	1-1	1.000	0-0	.000	0	3	3	1	0	0	0	5
vs. Kansas	Nov. 24	Υ	N	26:34	0-3	.000	0-0	.000	1-2	.500	0	2	2	0	1	1	0	1
vs. Tulane	Nov. 25	Υ	N	3:39	0-1	.000	0-1	.000	0-0	.000	0	0	0	1	1	0	0	0
at LSU	Nov. 30	Υ	Ν	9:52	2-3	.666	1-2	.500	0-0	.000	0	0	0	1	2	0	0	5
Long Island	Dec. 6	Υ	N	17:56	2-4	.500	1-1	1.000	0-0	.000	0	2	2	1	0	1	0	5
Radford	Dec. 10	Υ	N	25:52	3-8	.375	1-2	.500	4-7	.571	2	2	4	5	3	1	1	11
at Rutgers	Dec. 17	Υ	Ν	14:10	0-3	.000	0-2	.000	0-0	.000	0	1	1	1	1	1	0	0
William & Mary	Dec. 21	Υ	Ν	13:33	2-3	.666	0-1	.000	1-1	1.000	1	1	2	0	0	0	0	5
Pitt*	Dec. 31	Υ	Ν	19:03	3-5	.600	2-3	.666	3-4	.750	1	2	3	4	4	0	0	11
at Wake Forest*	Jan. 4	Υ	Ν	8:57	0-0	.000	0-0	.000	0-0	.000	0	3	3	0	1	0	0	0
NC State*	Jan. 7	Υ	N	15:17	0-2	.000	0-0	.000	0-0	.000	0	6	6	0	0	1	1	0
Miami*	Jan. 11	Υ	Ν	30:29	1-6	.166	0-2	.000	2-2	1.000	0	3	3	4	1	0	2	4
at Florida State*	Jan. 14	Υ	Ν	18:50	0-2	.000	0-0	.000	0-0	.000	0	1	1	0	1	0	2	0
at Duke*	Jan. 18	Υ	N	21:42	0-4	.000	0-2	.000	2-4	.500	1	2	3	3	4	0	0	2
Clemson*	Jan. 21	Υ	Υ	20:55	2-5	.400	0-3	.000	3-4	.750	1	0	1	4	5	0	2	7
Georgia Tech*	Jan. 25	Υ	Ν	24:50	3-6	.500	0-3	.000	1-1	1.000	0	1	1	1	0	0	0	7
at Syracuse*	Jan. 28	Υ	Ν	18:38	2-3	.666	0-1	.000	2-2	1.000	0	4	4	4	1	0	1	6
Virginia*	Feb. 1	Υ	Ν	9:34	0-2	.000	0-1	.000	0-0	.000	0	3	3	1	0	0	0	0
at North Carolina*	Feb. 4	Υ	Ν	12:08	2-3	.666	2-3	.666	0-0	.000	0	3	3	2	1	0	0	6
at NC State*	Feb. 8	Υ	N	9:30	1-2	.500	1-2	.500	0-0	.000	0	0	0	1	0	0	2	3
Boston College*	Feb. 11	Υ	Ν	8:23	0-1	.000	0-0	.000	0-0	.000	1	1	2	1	0	0	0	0
Duke*	Feb. 15	Υ	Ν	8:08	0-2	.000	0-1	.000	0-0	.000	0	1	1	0	1	1	0	0
at Louisville*	Feb. 18																	
North Carolina*	Feb. 25																	
at Notre Dame*	Feb. 29																	
at Virginia*	March 3																	

	GP-GS	MIN	AVG	FG-FGA	FG%	3FG-FGA	3FG%	FT-FTA	FT%	OFF-DEF-TOT	AVG	AST	AVG	TO	BLK	STL	PTS	AVG
2022-23	0-0	0	0.0	0-0	.000	0-0	.000	0-0	.000	0-0-0	0.0	0	0.0	0	0	0	0	0.0
2023-24	25-1	418	16.7	33-81	.407	13-37	.351	22-31	.710	7-49-56	2.2	36	1.4	31	11	11	101	4.0
TOTAL	25-1	418	16.7	33-81	.407	13-37	.351	22-31	.710	7-49-56	2.2	36	1.4	31	11	11	101	4.0



SEASON HIGHS

Points: Rebounds Assists Steals Blocks FG Made 3-Pointers Free Throws -

CAREER HIGHS

Minutes

Points: Rebounds Assists Steals Blocks FG Made 3-Pointers Free Throws Minutes -

ACC HIGHS

Points: Rebounds Assists Steals Blocks FG Made 3-Pointers Free Throws Minutes -

PRODUCTION TRACKER

	2023-24	Career
Scored 10+ Points	0	0
Scored 20+ Points	0	0
Scored 30+ Points	0	0
Led Tech in Scoring	0	0
Made 5+ 3FGs	0	0
Led Tech in 3FGM	0	0
Shot over 40% on 3FG (min. 4 attempts)	0	0
Had a Double-Double	0	0
Had 5+ Assists	0	0
Had Multiple Steals	0	0

2023-24 SEASON (FRESHMAN)

• Will earn a redshirt.

PRIOR TO TECH (BLACKSBURG)

- Played basketball for four years at Blacksburg.
- Also competed in volleyball for four seasons.

PERSONAL

- Daughter of Kenny and Chrissy Brooks.
- Older sisters Kendyl and Chloe played hoops at Tech.
- Father played at JMU where he is the winningest coach in women's basketball history and a Hall of Famer.
- Plans to major in human nutrition, food and exercise and wants to be a pediatric physician's assistant.

2023-24 GAME-BY-GAME STATS

OPPONENT	DATE	GP	GS	MIN	FG-FGA	PCT	3FG-FGA	PCT	FT-FTA	PCT	OFF DEF	TOT	Α	T/O	BLK S	TL P	τS
High Point	Nov. 6	DNP															
vs. Iowa	Nov. 9	DNP															
Houston Christian	Nov. 16	DNP															
UNC Greensboro	Nov. 20	DNP															
vs. Kansas	Nov. 24	DNP															
vs. Tulane	Nov. 25	DNP															
at LSU	Nov. 30	DNP															Т
Long Island	Dec. 6	DNP															
Radford	Dec. 10	DNP															
at Rutgers	Dec. 17	DNP															
William & Mary	Dec. 21	DNP															
Pitt*	Dec. 31	DNP															
at Wake Forest*	Jan. 4	DNP															Т
NC State*	Jan. 7	DNP															
Miami*	Jan. 11	DNP															
at Florida State*	Jan. 14	DNP															П
at Duke*	Jan. 18	DNP															
Clemson*	Jan. 21	DNP															
Georgia Tech*	Jan. 25	DNP															
at Syracuse*	Jan. 28	DNP															Т
Virginia*	Feb. 1	DNP															
at North Carolina*	Feb. 4	DNP															
at NC State*	Feb. 8	DNP															Т
Boston College*	Feb. 11	DNP															
Duke*	Feb. 15	DNP															
at Louisville*	Feb. 18																_
North Carolina*	Feb. 25																_
at Notre Dame*	Feb. 29																Т
at Virginia*	March 3																

	GP-GS	MIN	AVG	FG-FGA	FG%	3FG-FGA	3FG%	FT-FTA	FT%	OFF-DEF-TOT	AVG	AST	AVG	то	BLK	STL	PTS	AVG
2023-24	0-0	0	0.0	0-0	.000	0-0	.000	0-0	.000	0-0-0	0.0	0	0.0	0	0	0	0	0.0
TOTAL	same	same	same	same	same	same	same	same	same	same	same	same	same	same	same	same	same	same

MACKENZIE NELSON

Hokies

SEASON HIGHS

Points: Rebounds Assists Steals Blocks FG Made 3-Pointers Free Throws -

CAREER HIGHS

Minutes

Points: Rebounds Assists Steals Blocks FG Made 3-Pointers Free Throws Minutes -

ACC HIGHS

Points: Rebounds Assists Steals Blocks FG Made 3-Pointers Free Throws Minutes -

PRODUCTION TRACKER

	2023-24	Career
Scored 10+ Points	0	0
Scored 20+ Points	0	0
Scored 30+ Points	0	0
Led Tech in Scoring	0	0
Made 5+ 3FGs	0	0
Led Tech in 3FGM	0	0
Shot over 40% on 3FG (min. 4 attempts)	0	0
Had a Double-Double	0	0
Had 5+ Assists	0	0
Had Multiple Steals	0	0

FRESHMAN 5-FOOT-8 GUARD

Greenwich, Ct. (St. Luke's) • Major is human nutrition, food and exercise

2023-24 SEASON (FRESHMAN)

• Will earn a redshirt.

NICKNAME

· Goes by Mackie

PERSONAL

- Daughter of Robbie and Drury Nelson
- Studying human nutrition, food and exercise

PRIOR TO TECH (ST. LUKE'S)

- Ranked 65 in 2023 ESPN HoopGurlz recruiting rankings.
- Played club ball for Team Exodus NYC EYBL. Made it to the 2022 EYBL finals and scored 18 points in the game.
- Played for St. Luke's for three seasons, where she was a captain each year. Led her team to NEPSAC championship game where she scored 45 points. Scored 1,000 points her senior season and was FAA All-First Team, All-NEPSAC and was the Connecticut Gatorade Player of the Year. Nelson was selected to be a part of the Jr. NBA Court of Leaders. Also played soccer for two seasons.
- Played for Greenwich for one season with coach Chrys Hernandez. She was first team All-State as a freshman. Totaled 530 points, 136 rebounds and 89 steals in 23 games.

2023-24 GAME-BY-GAME STATS

OPPONENT	DATE	GP	GS	MIN	FG-FGA	PCT	3FG-FGA	PCT	FT-FTA	PCT	OFF	DEF	TOT	Α	T/O	BLK	STL	PTS
High Point	Nov. 6	DNP																
vs. Iowa	Nov. 9	DNP																
Houston Christian	Nov. 16	DNP																
UNC Greensboro	Nov. 20	DNP																
vs. Kansas	Nov. 24	DNP																
vs. Tulane	Nov. 25	DNP																
at LSU	Nov. 30	DNP																
Long Island	Dec. 6	DNP																
Radford	Dec. 10	DNP																
at Rutgers	Dec. 17	DNP																
William & Mary	Dec. 21	DNP																
Pitt*	Dec. 31	DNP																
at Wake Forest*	Jan. 4	DNP																
NC State*	Jan. 7	DNP																
Miami*	Jan. 11	DNP																
at Florida State*	Jan. 14	DNP																
at Duke*	Jan. 18	DNP																
Clemson*	Jan. 21	DNP																
Georgia Tech*	Jan. 25	DNP																
at Syracuse*	Jan. 28	DNP																
Virginia*	Feb. 1	DNP																
at North Carolina*	Feb. 4	DNP																
at NC State*	Feb. 8	DNP																
Boston College*	Feb. 11	DNP																
Duke*	Feb. 15	DNP																
at Louisville*	Feb. 18																	
North Carolina*	Feb. 25																	
at Notre Dame*	Feb. 29																	
at Virginia*	March 3																	

	GP-GS	MIN	AVG	FG-FGA	FG%	3FG-FGA	3FG%	FT-FTA	FT%	OFF-DEF-TOT	AVG	AST	AVG	то	BLK	STL	PTS	AVG
2023-24	0-0	0	0.0	0-0	.000	0-0	.000	0-0	.000	0-0-0	0.0	0	0.0	0	0	0	0	0.0
TOTAL	same	same	same	same	same	same	same	same	same	same	same	same	same	same	same	same	same	same

ROSE MICHEAUX



 Points:
 13, at Wake Forest (1/4/24)

 Rebounds
 8, vs. High Point (11/6/23)

 Assists
 2, vs. HCU (11/16/23)

 Steals
 1, vs. Radford (12/10/23)

 Blocks
 1 (4x), last vs. Pitt (12/31/23)

 FG Made
 6, vs. HCU (11/16/23)

 3-Pointers

Free Throws 4, at Rutgers (12/17/23) **Minutes** 27, vs. High Point (11/6/23)

CAREER HIGHS

 Points:
 31, at Penn State (1/18/23)

 Rebounds
 15, at Purdue (1/8/23)

 Assists
 2 (2x), last vs. LU (11/27/22)

 Steals
 3, vs. Presbyterian (11/20/22)

 Blocks
 3 (2x), last at Mich. St. (2/22/23)

 FG Made
 14, at Penn State (1/18/23)

3-Pointers - **Free Throws** 7, vs. UNC (12/1/21) **Minutes** 35, at Illinois (2/5/23)

ACC HIGHS

 Points:
 13, at Wake Forest (1/4/24)

 Rebounds
 7, at Wake Forest (1/4/24)

 Assists
 1, vs. Miami (1/11/24)

 Steals

 Blocks
 1, vs. Pitt (12/31/23)

 FG Made
 5, at Wake Forest (1/4/24)

3-Pointers - **Free Throws** 3, at Wake Forest (1/4/24)

Minutes 18, at Wake Forest (1/4/24)

PRODUCTION TRACKER

	2023-24	Career
Scored 10+ Points	3	27
Scored 20+ Points	0	5
Scored 30+ Points	0	1
Led Tech in Scoring	0	0
Had 10+ Rebounds	0	11
Led Tech in Rebounds	0	0
Shot over 50% on FG (min. 5 attempts)	3	30
Had a Double-Double	0	9
Had 5+ Assists	0	0
Had Multiple Blocks	0	5

JUNIOR 6-FOOT-2 FORWARD

Wayne, Mich. (Wayne Memorial High/Minnesota) • Major is sociology

2023-24 SEASON (JUNIOR)

- Recorded her first double figure scoring game at VT vs. HCU going 6-7 for 12 points in 17 minutes of action.
- Started 16 of the first 17 games of the season.

PRIOR TO TECH (MINNESOTA)

- Micheaux, a junior, played at Minnesota where she featured in 60 career games, scoring 9.28 points per game shooting 55% from the field. She also pulled down 5.87 rebounds per game.
- This past season, the Wayne, Michigan native was second on the Gophers at 13.8 ppg. and she led the team in rebounds at 7.9, a mark that was fourth in the Big Ten.
- Micheaux stands at 6-foot-2 and was an Honorable Mention Big Ten performer this past season after
 recording nine double-doubles. She scored a career-best 31 points on 14 of 18 shooting from the floor in a
 January 18 victory at Penn State. She also boasts a career best of 15 rebounds in a single contest.

HIGH SCHOOL (WAYNE MEMORIAL)

- A four-star recruit, the No. 75 player overall in the country and the No. 9 power forward according to ProspectNation.com
- Michigan Miss Basketball finalist and First Team All-State as a senior after averaging 23 points and 12 rebounds per contest.
- Named First Team all-state and all-region as a junior as she averaged 26.4 points, 14.0 rebounds, 3.2 blocks,
 2.6 assists and 1.8 steals per contest while shooting 64 percent from the floor ... helped lead her team to
 district and regional championships and an appearance in the Final Four in her first two seasons at Wayne
 and a third district championship a year ago before COVID-19 brought the season to an end ... played AAU for
 1Nation Detroit.

2023-24 GAME-BY-GAME STATS

OPPONENT	DATE	GP	GS	MIN	FG-FGA	PCT	3FG-FGA	PCT	FT-FTA	PCT	OFF	DEF	TOT	Α	T/0	BLK	STL	PTS
High Point	Nov. 6	Υ	Υ	26:11	3-5	.600	0-0	.000	0-0	.000	2	6	8	0	5	1	0	6
vs. Iowa	Nov. 9	Υ	Υ	7:03	0-1	.000	0-0	.000	0-0	.000	0	1	1	0	1	0	0	0
Houston Christian	Nov. 16	Υ	Υ	16:44	6-7	.857	0-0	.000	0-2	.000	3	3	6	2	0	1	0	12
UNC Greensboro	Nov. 20	Υ	Υ	19:46	4-8	.500	0-0	.000	0-0	.000	2	3	5	0	2	0	0	8
vs. Kansas	Nov. 24	Υ	Υ	16:35	2-2	1.000	0-0	.000	2-2	1.000	2	2	4	1	3	0	0	6
vs. Tulane	Nov. 25	Υ	Υ	20:57	1-4	.250	0-0	.000	0-0	.000	0	4	4	1	1	1	0	2
at LSU	Nov. 30	Υ	N	14:21	2-3	.666	0-0	.000	0-0	.000	4	2	6	0	2	0	0	4
Long Island	Dec. 6	Υ	Υ	10:38	0-2	.000	0-0	.000	0-0	.000	2	1	3	1	0	0	0	0
Radford	Dec. 10	Υ	Υ	16:28	2-4	.500	0-0	.000	0-0	.000	1	2	3	2	1	0	1	4
at Rutgers	Dec. 17	Υ	Υ	15:52	2-4	.500	0-0	.000	4-6	.666	2	1	3	1	0	0	0	8
William & Mary	Dec. 21	Υ	Υ	7:39	0-0	.000	0-0	.000	0-0	.000	0	1	1	0	0	0	0	0
Pitt*	Dec. 31	Υ	Υ	12:36	1-2	.500	0-0	.000	0-0	.000	2	0	2	0	0	1	0	2
at Wake Forest*	Jan. 4	Υ	Υ	17:59	5-6	.833	0-0	.000	3-5	.600	4	3	7	1	0	0	0	13
NC State*	Jan. 7	Υ	Υ	6:37	0-0	.000	0-0	.000	0-0	.000	0	0	0	0	0	0	0	0
Miami*	Jan. 11	Υ	Υ	6:41	0-1	.000	0-0	.000	3-4	.750	2	2	4	1	0	0	0	3
at Florida State*	Jan. 14	Υ	Υ	11:54	5-7	.714	0-0	.000	2-2	1.000	1	0	1	0	2	0	0	12
at Duke*	Jan. 18	Υ	Υ	6:50	0-3	.000	0-0	.000	0-0	.000	0	3	3	0	1	0	0	0
Clemson*	Jan. 21	Υ	N	3:10	0-0	.000	0-0	.000	0-0	.000	0	1	1	0	1	0	0	0
Georgia Tech*	Jan. 25	Υ	N	1:35	0-0	.000	0-0	.000	0-0	.000	1	0	1	0	0	0	0	0
at Syracuse*	Jan. 28	DNP																
Virginia*	Feb. 1	DNP																
at North Carolina*	Feb. 4	DNP																
at NC State*	Feb. 8	DNP																
Boston College*	Feb. 11	DNP																
Duke*	Feb. 15	DNP																
at Louisville*	Feb. 18																	
North Carolina*	Feb. 25																	
at Notre Dame*	Feb. 29																	
at Virginia*	March 3																	

CAREER STATS

	GP-GS	MIN	AVG	FG-FGA	FG%	3FG-FGA	3FG%	FT-FTA	FT%	OFF-DEF-TOT	AVG	AST	AVG	то	BLK	STL	PTS	AVG
2021-22	30-16	437	14.5	63-95	.663	0-0	.000	16-25	.640	53-69-122	4.07	7	0.23	43	8	15	142	4.73
2022-23	30-30	815	27.1	174-335	.519	0-0	.000	67-105	.638	90-146-415	7.87	15	0.50	86	22	18	415	13.8
2023-24	19-16	240	12.6	33-59	.559	0-1	.000	14-21	.667	28-35-63	33	10	0.77	19	5	0	80	4.2
TOTAL	79-62	1492	19.9	270-489	.552	0-1	.000	97-151	.642	171-250-421	5.33	32	0.38	148	35	33	637	8.0

#4

GEORGIA AMOORE



31, vs. lowa (11/9/23) Rebounds 8, at NC State (2/8/24) **Assists** 16, vs. HCU (11/16/23) Steals 3, vs. Duke (2/15/24) **Blocks** 3, vs. Radford (12/10/23) **FG Made** 11, at LSU (11/30/23) **3-Pointers** 7, vs. Iowa (11/9/23) Free Throws 6, vs. Miami (1/11/24) **Minutes** 45, at UNC (2/4/24)

CAREER HIGHS

Points: 31, vs. Iowa (11/9/23) Rebounds 10, vs. Nebraska (12/1/22) **Assists** 16, vs. HCU (11/16/23) Steals 4. at Miami (2/11/21) **Blocks** 2 (2x), last vs. LIU (12/6/23) **FG Made** 11, at NC State (2/6/23) 3-Pointers 7 (2x), last vs. lowa (11/9/23) Free Throws 10, vs. Louisville (3/5/23) **Minutes** 45 (2x), last at UNC (2/4/24)

ACC HIGHS

Points: 27, at NC State (2/6/23) Rebounds 6 (2x), last at NC State (1/23/22) **Assists** 14, vs. UVA (2/1/2024) 4, at Miami (2/11/21) Blocks 2, vs. UNC (1/31/21) **FG Made** 11, at NC State (2/6/23) **3-Pointers** 6 (2x), last vs. FSU (2/12/23) Free Throws 6, vs. Miami (1/11/24) 45, at UNC (2/4/24) **Minutes**

PRODUCTION TRACKER

	2023-24	Career
Scored 10+ Points	22	85
Scored 20+ Points	11	32
Scored 30+ Points	1	1
Led Tech in Scoring	8	30
Made 5+ 3FGs	2	16
Led Tech in 3FGM	10	48
Shot over 40% on 3FG	6	51
Had a Double-Double	7	10
Had 5+ Assists	16	64
Had Multiple Steals	4	22

SENIOR 5-FOOT-6 GUARD

Ballarat, Victoria, Australia (Ballarat Rush) • Majoring in sociology

CLIMBING THE CHARTS

- Ranks second at VT in total assists (615)
- Ranks second at VT in 3FG (307)
- Ranks seventh at VT in scoring (1,674)
- Ranks ninth at VT in FG made (581)
- Seventh at VT in 10+ scoring games (85)

PROGRAM RECORDS HELD

- Dished out a single-game program record 16 assists vs. HCU on Nov. 16, 2023.
- Owns the most assists in a two-game span in program history (24 vs. HCU and UNCG).
- Recorded the program's first triple-double on Dec. 1, 2022 vs. Nebraska. She finished with 24 points, 10 rebounds and 11 assists, career highs in each category at the time.

MISC.

- Co-host of The Queens of Cassell podcast with her roommate Elizabeth Kitley.
- Younger sister Jemma signed an NLI to play at Sacramento State.
- Named Top Dawg at Kelsey Plum's Dawg Class (April 2023).

CAREER HONORS

- Seattle 3 Region Most Outstanding Player
- MVP of ACC Tournament in 2023
- First Team All-ACC 2023
- 2023 AP All-America Honorable Mention
- Two-time ACC All-Tournament Team First Team
- Scored her 1,000th career point vs. FSU (Feb. 12, 2023)
- Had her first career double-double on Dec.
 11, 2022 vs. UNC Asheville.
- 2022 Honorable Mention All-ACC
- 2021 ACC All-Freshman Team
- Two-time ACC All-Academic Team

2023-24 SEASON (SENIOR)

- Scored a career best 31 points in the Ally Tipoff vs. lowa in the second game of the season.
- Between the HCU & UNCG games, had an assist to turnover ratio of 24.0.
- Became the second woman in VT history to record 500 assists.
- Missed the first game of her career Jan. 21.
- ACC Player of the Week Jan. 29
- AP Player of the Week Jan. 30
- Recorded consecutive dbl-dbls for first time vs.
 UVA and at UNC. Then made it three straight at NC State on Feb. 8.

2023-24 GAME-BY-GAME STATS

OPPONENT	DATE	GP	GS	MIN	FG-FGA	PCT	3FG-FGA	PCT	FT-FTA	PCT	OFF	DEF	TOT	Α	T/O	BLK	STL	PTS
High Point	Nov. 6	Υ	Υ	31:21	6-13	.461	2-7	.285	0-0	.000	0	3	3	9	1	0	1	14
vs. Iowa	Nov. 9	Υ	Υ	39:58	10-23	.434	7-14	.500	4-4	1.000	0	1	1	3	3	0	0	31
Houston Christian	Nov. 16	Υ	Υ	27:26	4-8	.500	2-5	.400	0-0	.000	0	2	2	16	1	0	0	10
UNC Greensboro	Nov. 20	Υ	Υ	36:47	4-15	.266	1-8	.125	0-0	.000	0	4	4	8	0	1	1	9
vs. Kansas	Nov. 24	Υ	Υ	38:38	6-16	.375	2-7	.285	0-0	.000	0	3	3	7	9	0	0	14
vs. Tulane	Nov. 25	Υ	Υ	40:00	9-16	.562	3-8	.375	3-4	.750	1	4	5	7	4	0	1	24
at LSU	Nov. 30	Υ	Υ	40:00	11-24	.458	1-9	.111	2-2	1.000	0	2	2	3	3	0	0	25
Long Island	Dec. 6	Υ	Υ	31:24	3-8	.375	2-5	.400	2-2	1.000	0	3	3	14	2	2	1	10
Radford	Dec. 10	Υ	Υ	25:07	6-13	.460	1-6	.166	2-2	1.000	0	1	1	3	1	3	0	15
at Rutgers	Dec. 17	Υ	Υ	31:34	6-14	.428	5-10	.500	1-2	.500	0	4	4	8	2	2	0	18
William & Mary	Dec. 21	Υ	Υ	34:47	4-14	.285	2-7	.285	2-2	1.000	1	4	5	7	3	1	1	12
Pitt*	Dec. 31	Υ	Υ	30:15	7-13	.538	3-8	.375	3-3	1.000	1	2	3	3	3	0	2	20
at Wake Forest*	Jan. 4	Υ	Υ	38:47	8-18	.444	3-8	.375	1-2	.500	1	0	1	10	2	0	1	20
NC State*	Jan. 7	Υ	Υ	40:00	9-24	.375	3-11	.272	0-0	.000	0	2	2	7	5	0	2	21
Miami*	Jan. 11	Υ	Υ	34:13	4-13	.307	2-10	.200	6-7	.857	0	3	3	6	7	0	2	16
at Florida State*	Jan. 14	Υ	Υ	32:00	6-17	.352	1-6	.166	0-0	.000	0	0	0	8	4	0	0	13
at Duke*	Jan. 18	Υ	Υ	20:25	2-8	.250	2-7	.285	0-0	.000	0	0	0	0	4	0	0	6
Clemson*	Jan. 21	DNP																
Georgia Tech*	Jan. 25	Υ	Υ	34:31	9-16	.562	4-7	.571	2-2	1.000	0	1	1	13	2	0	1	24
at Syracuse*	Jan. 28	Υ	Υ	28:37	10-17	.588	3-7	.428	6-6	1.000	0	4	4	3	4	0	1	29
Virginia*	Feb. 1	Υ	Υ	40:00	8-19	.421	2-9	.222	2-2	1.000	1	1	2	14	2	0	1	20
at North Carolina*	Feb. 4	Υ	Υ	45:00	6-21	.285	3-9	.333	6-8	.750	1	3	4	11	3	0	1	21
at NC State*	Feb. 8	Υ	Υ	38:49	4-14	.285	2-7	.285	2-2	1.000	0	8	8	10	4	0	1	12
Boston College*	Feb. 11	Υ	Υ	40:00	9-18	.500	4-7	.571	4-4	1.000	1	2	3	4	5	0	0	26
Duke*	Feb. 15	Υ	Υ	40:00	4-21	.190	2-9	.222	3-3	1.000	2	2	4	3	6	0	3	13
at Louisville*	Feb. 18																	
North Carolina*	Feb. 25																	
at Notre Dame*	Feb. 29																	
at Virginia*	March 3																	

	GP-GS	MIN	AVG	FG-FGA	FG%	3FG-FGA	3FG%	FT-FTA	FT%	OFF-DEF-TOT	AVG	AST	AVG	TO	BLK	STL	PTS	AVG
2020-21	25-23	788	31.5	102-262	.389	57-144	.396	34-41	.829	8-52-60	2.4	115	4.6	75	4	20	295	11.8
2021-22	33-33	1095	33.2	129-320	.403	70-175	.400	40-50	.800	4-75-79	2.3	145	4.4	76	1	32	368	11.1
2022-23	36-36	1321	36.6	195-514	.379	118-342	.345	80-100	.800	9-98-107	3.0	178	4.9	100	3	25	588	16.3
2023-24	24-24	842	35.0	155-383	.405	62-191	.325	51-57	.895	9-59-68	2.8	177	7.4	80	10	21	423	17.6
TOTAL	118-116	4049	34.0	581-1479	.396	307-852	.360	205-248	.827	30-284-314	2.7	615	5.2	331	18	98	1674	14.2

CARYS BAKER

CARTS BAREK



SEASON HIGHS

Points: 18, vs. LIU (12/6/23)
Rebounds 4, vs. Radford (12/10/23)
Assists 2, vs. William & Mary (12/21/23)
Steals 2, vs. Radford (12/10/23)
Blocks 3, vs. Duke (2/15/24)
FG Made 7, vs. LIU (12/6/23)
3-Pointers 4, vs. LIU (12/6/23)

Free Throws 4, vs. William & Mary (12/21/23) **Minutes** 21, vs. Radford (12/10/23)

CAREER HIGHS

 Points:
 18, vs. LIU (12/6/23)

 Rebounds
 4, vs. Radford (12/10/23)

 Assists
 2, vs. William & Mary (12/21/23)

 Steals
 2, vs. Radford (12/10/23)

 Blocks
 3, vs. Duke (2/15/24)

 FG Made
 7, vs. LIU (12/6/23)

 3-Pointers
 4, vs. LIU (12/6/23)

Free Throws 4, vs. William & Mary (12/21/23)

Minutes 21, vs. Radford (12/10/23)

ACC HIGHS

Minutes

 Points:
 9, vs. Pitt (12/31/23)

 Rebounds
 3 (2x), last vs. UVA (2/1/24)

 Assists
 1, vs. UVA (2/1/24)

 Steals
 1, vs. Duke (2/15/24)

 Blocks
 3, vs. Duke (2/15/24)

 FG Made
 3, vs. Pitt (12/31/23)

 3-Pointers
 3, vs. Pitt (12/31/23)

 Free Throws

PRODUCTION TRACKER

	2023-24	Career
Scored 10+ Points	2	2
Scored 20+ Points	0	0
Scored 30+ Points	0	0
Led Tech in Scoring	0	0
Made 5+ 3FGs	0	0
Led Tech in 3FGM	4	4
Shot over 40% on 3FG (min. 4 attempts)	2	2
Had a Double-Double	0	0
Had 5+ Assists	0	0
Had Multiple Steals	1	1

15, vs. Pitt (12/31/23)

FRESHMAN 6-FOOT-2 FORWARD

West Hartford, Ct. (Loomis Chaffee) • Major is communications

2023-24 SEASON (FRESHMAN)

- Made her first appearance in the season opener vs. High Point scoring a 3-point basket.
- Recorded her first double figure scoring game vs. LIU scoring 18 points on a night where she hit four 3's.

PRIOR TO TECH (LOOMIS CHAFFEE)

- Ranked 58 in 2023 ESPN HoopGurlz recruiting rankings.
- Played club ball for Team Exodus NYC EYBL for three years with coach Thomas Davis.
- Played for Loomis Chaffee for five years and was an NEPSAC Class A champion in 2021-22. Also played volleyball for two years in high school.

PERSONAL

- Birthday is March 15
- Daughter of Maura Rodgers and Vin Baker
- Plans to major in sports media and analytics and wants to be a sports broadcaster
- Father Vin played hoops at Hartford (class of 1993) and is in that school's Hall of Fame. He played 15 seasons in the NBA and was a four-time All-Star. Baker is currently an assistant coach for the Milwaukee Bucks.
- Mother Maura played hoops at Hartford (class of 1993).

2023-24 GAME-BY-GAME STATS

OPPONENT	DATE	GP	GS	MIN	FG-FGA	PCT	3FG-FGA	PCT	FT-FTA	PCT	OFF	DEF	TOT	Α	T/O	BLK	STL	PTS
High Point	Nov. 6	Υ	Ν	10:03	1-3	.333	1-2	.500	0-0	.000	0	0	0	0	0	0	0	3
vs. Iowa	Nov. 9	Υ	N	13:22	1-1	1.000	1-1	1.000	0-0	.000	0	0	0	0	2	0	0	3
Houston Christian	Nov. 16	Υ	Ν	14:01	2-3	.666	2-3	.666	2-2	1.000	0	1	1	0	0	1	0	8
UNC Greensboro	Nov. 20	Υ	Ν	5:57	2-3	.666	1-1	1.000	0-0	.000	0	1	1	0	0	0	0	5
vs. Kansas	Nov. 24	Υ	N	10:04	0-0	.000	0-0	.000	0-0	.000	0	0	0	0	0	1	0	0
vs. Tulane	Nov. 25	Υ	N	4:54	0-0	.000	0-0	.000	0-0	.000	0	0	0	0	0	0	1	0
at LSU	Nov. 30	Υ	N	17:03	0-1	.000	0-0	.000	0-0	.000	2	0	2	0	1	0	0	0
Long Island	Dec. 6	Υ	N	18:28	7-9	.777	4-6	.666	0-1	.000	2	1	3	1	1	1	1	18
Radford	Dec. 10	Υ	Ν	21:04	3-8	.375	2-6	.333	1-2	.500	3	1	4	0	0	2	2	9
at Rutgers	Dec. 17	Υ	Ν	9:37	0-1	.000	0-1	.000	0-0	.000	0	1	1	0	1	0	0	0
William & Mary	Dec. 21	Υ	Ν	16:16	3-5	.600	3-5	.600	4-4	1.000	0	1	1	2	0	0	0	13
Pitt*	Dec. 31	Υ	Ν	14:05	3-3	1.000	3-3	1.000	0-0	.000	1	2	3	0	0	1	0	9
at Wake Forest*	Jan. 4	Υ	Ν	12:24	1-1	1.000	1-1	1.000	0-0	.000	0	1	1	0	0	0	0	3
NC State*	Jan. 7	Υ	N	24:01	2-6	.333	2-6	.333	0-0	.000	0	2	2	0	0	1	1	6
Miami*	Jan. 11	Υ	N	12:32	0-1	.000	0-1	.000	0-0	.000	0	2	2	0	0	0	0	0
at Florida State*	Jan. 14	Υ	Ν	5:36	1-2	.500	1-2	.500	0-0	.000	0	1	1	0	0	0	0	3
at Duke*	Jan. 18	Υ	Ν	14:28	0-2	.000	0-2	.000	0-0	.000	0	0	0	0	1	0	0	0
Clemson*	Jan. 21	Υ	Ν	4:11	0-1	.000	0-1	.000	0-0	.000	0	0	0	0	2	0	0	0
Georgia Tech*	Jan. 25	Υ	Ν	6:53	1-3	.333	1-3	.333	0-0	.000	1	0	0	0	0	0	0	3
at Syracuse*	Jan. 28	Υ	Ν	4:08	0-1	.000	0-0	.000	0-0	.000	0	0	0	0	0	0	0	0
Virginia*	Feb. 1	Υ	N	9:31	2-5	.400	1-4	.250	0-0	.000	1	2	3	1	0	0	0	5
at North Carolina*	Feb. 4	Υ	Ν	1:49	0-0	.000	0-0	.000	0-0	.000	0	0	0	0	0	0	0	0
at NC State*	Feb. 8	Υ	Ν	2:31	0-1	.000	0-1	.000	0-0	.000	0	0	0	0	0	0	0	0
Boston College*	Feb. 11	Υ	N	4:40	0-0	.000	0-0	.000	0-0	.000	0	0	0	0	0	0	0	0
Duke*	Feb. 15	Υ	Ν	10:57	1-3	.333	1-3	.333	0-0	.000	0	1	1	0	0	3	1	3
at Louisville*	Feb. 18																	
North Carolina*	Feb. 25																	
at Notre Dame*	Feb. 29																	
at Virginia*	March 3																	

CAREER STATS

	GP-GS	MIN	AVG	FG-FGA	FG%	3FG-FGA	3FG%	FT-FTA	FT%	OFF-DEF-TOT	AVG	AST	AVG	то	BLK	STL	PTS	AVG
2023-24	25-0	266	10.6	30-63	.476	24-52	.462	7-9	.778	10-17-27	1.1	4	0.2	8	10	6	91	3.6
TOTAL	25-0	266	10.6	30-63	.476	24-52	.462	7-9	.778	10-17-27	1.1	4	0.2	8	10	6	91	3.6

#10

MATILDA EKH



SEASON HIGHS

Points: 25, at Rutgers (12/17/23) Rebounds 8, at UNC (2/4/24) Assists 6, at Rutgers (12/17/23) **Steals** 1 (4x), last at Rutgers (12/17/23) **Blocks** 2 (2x), last vs. UNCG (11/20/23) **FG Made** 9, at Rutgers (12/17/23) 3-Pointers 7, at Rutgers (12/17/23) **Free Throws** 4 (2x), last vs. UNCG (11/20/23) **Minutes** 36, vs. Kansas (11/24/23)

CAREER HIGHS

Points: 27, at Ohio State (1/12/22) Rebounds 8 (3x), last at UNC (2/4/24) **Assists** 6 (2x), last at Rutgers (12/17/22) Steals 4 (2x), last vs. NW (1/16/22) **Blocks** 3, vs. Minnesota (1/23/22) 9, at Ohio State (1/12/22) **FG Made** 7, at Rutgers (12/17/23) **3-Pointers** 10, vs. Minnesota (2/22/23) Free Throws 49, vs. FGCU (12/20/21) **Minutes**

ACC HIGHS

Points: 16 (2x), last vs. CU (1/21/24) Rebounds 8, at UNC (2/4/24) **Assists** 3 (2x), last vs. Duke (2/15/24) Steals 2, at Duke (1/18/24) Blocks 1 (2x), last at FSU (1/14/24) FG Made 6, vs. Pitt (12/31/23) **3-Pointers** 4 (3x), last vs. CU (1/21/24) 2, at FSU (1/14/24) Free Throws **Minutes** 37 (2x), last vs. CU (1/21/24)

PRODUCTION TRACKER

	2023-24	Career
Scored 10+ Points	16	54
Scored 20+ Points	1	10
Scored 30+ Points	0	0
Led Tech in Scoring	1	1
Made 5+ 3FGs	1	10
Led Tech in 3FGM	14	14
Shot over 40% on 3FG	13	43
Had a Double-Double	0	0
Had 5+ Assists	1	4
Had Multiple Steals	0	10

JUNIOR 6-FOOT-0 GUARD/FORWARD

Västerås, Sweden (Riksbasketgymnasiet Luleå/Michigan State) • Major is PPE

2023-24 SEASON (JUNIOR)

- Recorded 25 points and a career-high seven 3-pointers at Rutgers.
- The Jan. 7 contest against No. 3 NC State was the first time this season that she didn't score a 3-point basket.

#11

• Scored in doubloe figures in five of the last six games.

PRIOR TO TECH (MICHIGAN STATE)

- Ekh, a Västerås, Sweden native played for two seasons at Michigan State where started 57 of 59 career games. The 6-foot-0 wing player averaged 11.8 points per game in both of her seasons in East Lansing and contributed three rebounds a game and two assists as well.
- A career 39% shooter from beyond the arc, Ekh made 69 in both seasons for a total of 138.
- In 2022 she was a Big Ten All-Freshman Team selection and has twice been an All-Big Ten Honorable Mention

PERSONAL

- · Birthday is April 19
- Daughter of Jonah Ekh and Anna-Karin Klang
- Has two siblings who play basketball in Sweden

2023-24 GAME-BY-GAME STATS

OPPONENT	DATE	GP	GS	MIN	FG-FGA	PCT	3FG-FGA	PCT	FT-FTA	PCT	OFF	DEF	TOT	Α	T/O	BLK	STL	PTS
High Point	Nov. 6	Υ	Υ	28:03	4-8	.500	3-7	.428	4-5	.800	0	5	5	1	0	0	1	15
vs. lowa	Nov. 9	Υ	Υ	31:16	3-11	.272	1-7	.142	0-0	.000	3	4	7	3	1	0	1	7
Houston Christian	Nov. 16	Υ	Υ	24:33	4-7	.571	3-6	.500	0-0	.000	0	7	7	2	1	1	0	11
UNC Greensboro	Nov. 20	Υ	Υ	25:37	2-4	.500	1-3	.333	4-4	1.000	0	4	4	1	1	2	1	9
vs. Kansas	Nov. 24	Υ	Υ	36:57	1-5	.200	0-1	.000	0-0	.000	1	2	3	0	1	0	0	2
vs. Tulane	Nov. 25	Υ	Υ	28:43	1-6	.166	1-5	.200	2-2	1.000	0	1	1	3	0	0	0	5
at LSU	Nov. 30	Υ	Υ	35:16	4-10	.400	1-5	.200	0-0	.000	_1	2	3	1	1	0	0	11
Long Island	Dec. 6	Υ	Υ	20:39	5-9	.550	3-6	.500	0-0	.000	2	1	3	3	1	0	0	13
Radford	Dec. 10	Υ	Υ	20:27	4-8	.500	2-6	.333	2-2	1.000	0	0	0	0	0	0	0	12
at Rutgers	Dec. 17	Υ	Υ	32:03	9-15	.600	7-13	.538	0-0	.000	2	3	5	6	0	0	1	25
William & Mary	Dec. 21	Υ	Υ	22:21	1-8	.125	1-7	.142	0-0	.000	1	2	3	1	1	0	0	3
Pitt*	Dec. 31	Υ	Υ	27:15	6-10	.600	3-6	.500	1-1	1.000	0	0	0	4	0	0	0	16
at Wake Forest*	Jan. 4	Υ	Υ	36:49	4-7	.571	3-5	.600	0-0	.000	0	4	4	1	1	1	1	11
NC State*	Jan. 7	Υ	Υ	24:43	3-5	.600	0-1	.000	0-0	.000	1	4	5	0	0	0	0	6
Miami*	Jan. 11	Υ	Υ	23:38	4-7	.571	4-7	.571	0-0	.000	0	1	1	1	0	0	0	12
at Florida State*	Jan. 14	Υ	Υ	33:50	4-7	.571	4-6	.666	2-2	1.000	0	1	1	2	2	1	0	14
at Duke*	Jan. 18	Υ	Υ	20:11	0-3	.000	0-2	.000	0-0	.000	0	1	1	2	1	0	2	0
Clemson*	Jan. 21	Υ	Υ	36:27	4-11	.363	4-9	.444	4-4	1.000	0	3	3	3	0	0	1	16
Georgia Tech*	Jan. 25	Υ	Υ	30:52	2-6	.333	1-5	.200	1-2	.500	0	3	3	2	1	1	1	6
at Syracuse*	Jan. 28	Υ	Υ	32:15	5-10	.500	4-7	.571	0-0	.000	0	4	4	0	1	0	1	14
Virginia*	Feb. 1	Υ	Υ	35:56	5-12	.416	3-10	.300	0-0	.000	1	1	2	1	0	1	2	13
at North Carolina*	Feb. 4	Υ	Υ	45:00	5-10	.500	4-9	.444	0-0	.000	3	5	8	1	2	1	0	14
at NC State*	Feb. 8	Υ	Υ	35:23	4-11	.363	4-10	.400	2-2	1.000	2	5	7	1	3	0	0	14
Boston College*	Feb. 11	Υ	Υ	32:00	3-13	.230	3-11	.272	0-0	.000	0	6	6	3	1	0	0	9
Duke*	Feb. 15	Υ	Υ	38:07	4-5	.800	2-2	1.000	1-2	.500	0	4	4	3	0	0	1	11
at Louisville*	Feb. 18																	
North Carolina*	Feb. 25																	
at Notre Dame*	Feb. 29																	
at Virginia*	March 3																	

	GP-GS	MIN	AVG	FG-FGA	FG%	3FG-FGA	3FG%	FT-FTA	FT%	OFF-DEF-TOT	AVG	AST	AVG	TO	BLK	STL	PTS	AVG
2021-22	30-29	1020	34.0	123-288	.427	69-175	.394	38-48	.792	8-88-96	3.2	63	2.1	58	15	30	353	11.8
2022-23	29-28	801	27.6	110-258	.426	69-179	.385	53-56	.946	9-77-86	3.0	59	2.0	38	4	18	342	11.8
2023-24	25-25	759	30.3	91-208	.437	62-156	.397	25-28	.892	17-73-90	3.6	45	1.8	19	9	13	269	10.7
TOTAL	84-82	2579	30.2	324-754	.429	200-510	.392	116-132	.878	34-238-272	3.24	167	1.9	115	28	61	964	11.4

Charlotte, N.C. (Cannon School) • Major is sport media and analytics



SEASON HIGHS

 Points:
 9, at Duke (1/18/24)

 Rebounds
 3 (2x), last vs. LIU (12/6/23)

 Assists
 4 (2x), last vs. CU (1/21/24)

 Steals
 1 (3x), last vs. Radford (12/10/23)

 Blocks

FG Made 2 (2x), last at Duke (1/18/24) **3-Pointers** -

Free Throws 5, at Duke (1/18/24) **Minutes** 23, vs. Clemson (1/21/24)

CAREER HIGHS

 Points:
 9, at Duke (1/18/24)

 Rebounds
 3 (2x), last vs. LIU (12/6/23)

 Assists
 4 (2x), last vs. CU (1/21/24)

 Steals
 1 (3x), last vs. Radford (12/10/23)

 Blocks

FG Made 2 (2x), last at Duke (1/18/24)

3-Pointers - **Free Throws** 5, at Duke (1/18/24) **Minutes** 23, vs. Clemson (1/21/24)

ACC HIGHS

Points: 9, at Duke (1/18/24)
Rebounds 2, at Duke (1/18/24)
Assists 4, vs. Clemson (1/21/24)
Steals 2, at Duke (1/18/24)
Blocks -

FG Made 2, at Duke (1/18/24) **3-Pointers** -

Free Throws 5, at Duke (1/18/24)

Minutes 5, at Duke (1/18/24)

23, vs. Clemson (1/21/24)

PRODUCTION TRACKER

	2023-24	Career
Scored 10+ Points	0	0
Scored 20+ Points	0	0
Scored 30+ Points	0	0
Led Tech in Scoring	0	0
Made 5+ 3FGs	0	0
Led Tech in 3FGM	0	0
Shot over 40% on 3FG (min. 4 attempts)	0	0
Had a Double-Double	0	0
Had 5+ Assists	0	0
Had Multiple Steals	1	1

2027-24 Caroor

2023-24 SEASON (FRESHMAN)

FRESHMAN 5-FOOT-8 GUARD

- Saw her first minutes in the season opener vs. High Point.
- Scored her first FG in the win over HCU.

PRIOR TO TECH (CANNON SCHOOL)

- Ranked 69 in 2023 ESPN HoopGurlz recruiting rankings.
- Played club ball for Team Curry where she was a top five scorer in the Under Armour circuit.
- Played for Cannon School as an upperclassman under Kelvin Drakeford. She was all-conference twice, first team once and won a conference championship. Also ran track at Cannon and is a part of the team that set a school record in the 4x100.
- Played at Mallard Creek for two years under Clarence Johnson. Suffren won a conference championship and was all-conference.

PERSONAL

- Birthday is March 3
- Daughter of Samantha and Adrian Suffren

2023-24 GAME-BY-GAME STATS

OPPONENT	DATE	GP	GS	MIN	FG-FGA	PCT	3FG-FGA	PCT	FT-FTA	PCT	OFF	DEF	TOT	Α	T/O	BLK	STL	PTS
High Point	Nov. 6	Υ	Ν	3:17	0-0	.000	0-0	.000	2-2	1.000	1	0	1	0	0	0	0	2
vs. Iowa	Nov. 9	DNP																
Houston Christian	Nov. 16	Υ	N	12:47	2-2	1.000	0-0	.000	2-2	1.000	0	3	3	1	1	0	1	6
UNC Greensboro	Nov. 20	DNP																
vs. Kansas	Nov. 24	DNP																
vs. Tulane	Nov. 25	Υ	N	5:57	0-0	.000	0-0	.000	0-0	.000	1	0	1	0	0	0	0	0
at LSU	Nov. 30	Υ	N	4:35	0-0	.000	0-0	.000	0-2	.000	0	0	0	0	0	0	0	0
Long Island	Dec. 6	Υ	N	9:22	0-1	.000	0-1	.000	0-0	.000	0	3	3	4	2	0	1	0
Radford	Dec. 10	Υ	N	6:39	0-0	.000	0-0	.000	1-2	.500	0	0	0	0	1	0	1	1
at Rutgers	Dec. 17	DNP																
William & Mary	Dec. 21	Υ	Ν	2:55	0-1	.000	0-0	.000	2-2	1.000	0	1	1	0	0	0	0	2
Pitt*	Dec. 31	Υ	N	3:16	0-0	.000	0-0	.000	0-0	.000	0	0	0	1	0	0	0	0
at Wake Forest*	Jan. 4	DNP																
NC State*	Jan. 7	DNP																
Miami*	Jan. 11	Υ	N	4:57	0-1	.000	0-0	.000	0-0	.000	0	0	0	1	0	0	0	0
at Florida State*	Jan. 14	DNP																
at Duke*	Jan. 18	Υ	Ν	17:08	2-4	.500	0-0	.000	5-8	.625	0	2	2	1	2	0	2	9
Clemson*	Jan. 21	Υ	Ν	22:27	1-2	.500	0-0	.000	1-2	.500	1	1	2	4	4	0	1	3
Georgia Tech*	Jan. 25	Υ	Ν	4:57	0-1	.000	0-0	.000	0-0	.000	0	1	1	1	1	0	0	0
at Syracuse*	Jan. 28	DNP																
Virginia*	Feb. 1	DNP																
at North Carolina*	Feb. 4	DNP																
at NC State*	Feb. 8	DNP																
Boston College*	Feb. 11	DNP																
Duke*	Feb. 15	DNP																
at Louisville*	Feb. 18																	
North Carolina*	Feb. 25																	
at Notre Dame*	Feb. 29																	
at Virginia*	March 3																	

	GP-GS	MIN	AVG	FG-FGA	FG%	3FG-FGA	3FG%	FT-FTA	FT%	OFF-DEF-TOT	AVG	AST	AVG	то	BLK	STL	PTS	AVG
2023-24	12-0	98	8.2	5-12	.417	0-1	.000	13-20	.650	3-11-14	1.2	13	1.1	11	0	6	23	1.9
TOTAL	12-0	98	8.2	5-12	.417	0-1	.000	13-20	.650	3-11-14	1.2	13	1.1	11	0	6	23	1.9

CLARA STRACK



19, vs. HCU (11/16/23) Rebounds 10, vs. Radford (12/10/23) **Assists** 2 (4x), last vs. BC (2/11/24)

Steals 1 (3x), last vs. BC (2/11/24) **Blocks** 3 (2x), last vs. CU (1/21/24) FG Made 8, vs. HCU (11/16/23)

1, vs. Wiliam & Mary (12/21/23) Free Throws 3, vs. HCU (11/16/23) **Minutes** 22, at UNC (2/4/24)

CAREER HIGHS

3-Pointers

19, vs. HCU (11/16/23) Points: Rebounds 10, vs. Radford (12/10/23) **Assists** 2 (4x), last vs. BC (2/11/24) Steals 1 (3x), last vs. BC (2/11/24) **Blocks** 3 (2x), last vs. CU (1/21/24) **FG Made** 8, vs. HCU (11/16/23) **3-Pointers**

1, vs. Wiliam & Mary (12/21/23) 3, vs. HCU (11/16/23) Free Throws **Minutes** 22, at UNC (2/4/24)

ACC HIGHS

Minutes

Points: 7, vs. Boston College (2/11/24) Rebounds 8, at NC State (2/8/24) **Assists** 2 (3x), last vs. BC (2/11/24) 1 (2x), last vs. BC (2/11/24) Blocks 3, vs. Clemson (1/21/24) **FG Made** 3, vs. Georgia Tech (1/25/24) **3-Pointers** Free Throws 1 (3x), last vs. BC (2/11/24) 22, at UNC (2/4/24)

PRODUCTION TRACKER

	2023-24	Career
Scored 10+ Points	2	2
Scored 20+ Points	0	0
Scored 30+ Points	0	0
Led Tech in Scoring	0	0
Had 10+ Rebounds	1	1
Led Tech in Rebounds	1	1
Shot over 50% on FG (min. 5 attempts)	2	2
Had a Double-Double	0	0
Had 5+ Assists	0	0
Had Multiple Blocks	4	4

FRESHMAN 6-FOOT-5 CENTER

Buffalo, N.Y. (Hamburg) • Major is biology

2023-24 SEASON (FRESHMAN)

• Scored 19 points (8-9 FG) vs. HCU and became the third ACC freshman since 2009-10 to record 18+ points, 85% FG, 8+ rebounds and 2+ blocks (HT ENFP Hoops).

#13

- Secured her first 10-rebound game vs. Radford on Dec. 10, 2023.
- Has recorded three blocks in a game twice.

PRIOR TO TECH (HAMBURG)

- Ranked 95 in 2023 ESPN HoopGurlz recruiting rankings.
- Played club ball for Team Exodus NYC EYBL
- Played for Hamburg for four years under Amy Steger. While there, she earned All-ECIC, All-WNY, All-State and set records for most points in a game (47), most points in a season and most points all-time for girl's

PERSONAL

- Birthday is November 27
- Daughter of Betsy and Ron Strack
- January 12 is 'Clara Strack Day' in Hamburg, N.Y.

2023-24 GAME-BY-GAME STATS

OPPONENT	DATE	GP	GS	MIN	FG-FGA	PCT	3FG-FGA	PCT	FT-FTA	PCT	OFF	DEF	TOT	Α	T/O	BLK	STL	PTS
High Point	Nov. 6	Υ	Ν	10:04	1-2	.500	0-0	.000	0-0	.000	1	1	2	0	2	0	0	2
vs. Iowa	Nov. 9	Υ	N	0:21	0-0	.000	0-0	.000	0-0	.000	1	0	1	0	0	0	0	0
Houston Christian	Nov. 16	Υ	Ν	19:55	8-9	.888	0-0	.000	3-3	1.000	4	4	8	1	2	2	0	19
UNC Greensboro	Nov. 20	Υ	Ν	14:17	1-2	.500	0-0	.000	0-0	.000	2	1	3	2	2	0	0	2
vs. Kansas	Nov. 24	Υ	Ν	0:48	0-0	.000	0-0	.000	0-0	.000	0	0	0	0	0	0	0	0
vs. Tulane	Nov. 25	Υ	Ν	2:03	0-0	.000	0-0	.000	0-0	.000	0	0	0	0	0	0	0	0
at LSU	Nov. 30	Υ	Ν	4:39	0-0	.000	0-0	.000	0-0	.000	0	1	1	0	2	0	0	0
Long Island	Dec. 6	Υ	Ν	20:48	5-6	.830	0-0	.000	0-0	.000	2	4	6	1	2	1	0	11
Radford	Dec. 10	Υ	Ν	20:01	3-6	.500	0-0	.000	3-4	.750	2	8	10	0	2	3	0	9
at Rutgers	Dec. 17	Υ	Ν	10:12	0-2	.000	0-0	.000	0-0	.000	2	3	5	0	2	1	0	0
William & Mary	Dec. 21	Υ	Ν	11:45	2-5	.400	1-1	1.000	2-2	1.000	0	4	4	0	2	1	1	7
Pitt*	Dec. 31	Υ	Ν	12:05	1-3	.333	0-0	.000	0-0	.000	0	2	2	1	1	1	0	2
at Wake Forest*	Jan. 4	Υ	Ν	4:44	1-2	.500	0-0	.000	0-0	.000	2	0	2	1	1	0	0	2
NC State*	Jan. 7	Υ	Ν	1:30	0-0	.000	0-0	.000	0-0	.000	0	0	0	0	0	0	0	0
Miami*	Jan. 11	Υ	Ν	10:21	1-5	.200	0-0	.000	0-0	.000	4	1	5	2	0	0	0	2
at Florida State*	Jan. 14	Υ	Ν	3:49	1-2	.500	0-0	.000	0-1	.000	1	3	4	2	0	1	0	2
at Duke*	Jan. 18	Υ	Ν	11:36	0-0	.000	0-0	.000	0-0	.000	0	1	1	0	0	0	0	0
Clemson*	Jan. 21	Υ	Ν	19:49	2-4	.500	0-1	.000	0-2	.000	0	4	4	1	1	3	0	4
Georgia Tech*	Jan. 25	Υ	Ν	14:01	3-6	.500	0-0	.000	0-0	.000	2	1	3	1	0	2	1	6
at Syracuse*	Jan. 28	Υ	Ν	14:08	1-3	.333	0-0	.000	0-0	.000	2	4	6	1	0	2	0	2
Virginia*	Feb. 1	Υ	Ν	5:15	0-0	.000	0-0	.000	0-0	.000	2	1	3	0	0	1	0	0
at North Carolina*	Feb. 4	Υ	Ν	22:14	1-1	.000	0-0	.000	1-2	.500	3	1	4	0	2	2	0	3
at NC State*	Feb. 8	Υ	N	18:35	2-3	.666	0-0	.000	1-2	.500	5	3	8	1	0	2	0	5
Boston College*	Feb. 11	Υ	Ν	13:50	3-5	.600	0-0	.000	1-1	1.000	4	2	6	2	2	2	1	7
Duke*	Feb. 15	Υ	N	15:30	0-1	.000	0-0	.000	0-0	.000	1	2	3	0	1	1	0	0
at Louisville*	Feb. 18																	
North Carolina*	Feb. 25																	
at Notre Dame*	Feb. 29																	
at Virginia*	March 3																	

	GP-GS	MIN	AVG	FG-FGA	FG%	3FG-FGA	3FG%	FT-FTA	FT%	OFF-DEF-TOT	AVG	AST	AVG	то	BLK	STL	PTS	AVG
2023-24	25-0	282	11.2	36-67	.537	1-2	.500	12-18	.667	40-51-91	3.6	16	0.6	24	26	3	85	3.4
TOTAL	25-0	282	11.2	36-67	.537	1-2	.500	12-18	.667	40-51-91	3.6	16	0.6	24	26	3	85	3.4

OLIVIA SUMMIEL

GRADUATE STUDENT 6-FOOT-2 GUARD/FORWARD

Dayville, Ct. (Marianapolis Prep) • Major is curriculum and instruction

2023-24 SEASON (GRADUATE)

- Scored a career-high 16 points vs. Tulane in the Cayman Islands Classic. She was 6-9 from the field and hit
 three 3's in the game. Summiel also tied Kitley for the team lead in rebounds with eight.
- Earned her first start for the Hokies at LSU in the ACC/SEC Challenge.
- Reset her career high with an 18-point effort at Rutgers on Dec. 17. She went 6-7 from the field and hit all four
 of her 3-point attempts. She also recorded her first double-double as a Hokie in the game.

PRIOR TO TECH (WAKE FOREST)

- Summiel joins the Hokies as a graduate student after a four-year career at ACC rival Wake Forest. For her
 career she has started 60 of 102 games played, averaging 5.1 points and 5.1 rebounds per game. She shoots it
 at nearly 40% for her career and 34% from beyond the arc, connecting on 70 triples in her career.
- This past season in Winston-Salem, she started all 33 contests, averaging a career-high 7.4 points per game, while grabbing 5.6 rebounds. She posted 11 games in double figures, with a high of 14 points (5-11 FG) vs.
 Miami in February.
- Summiel is heavily involved in SAAC (student-athlete advisory committee) at the campus, conference and
 nation level where she is a Division 1 rep. At the 2023 Final Four in Dallas, she sat next to and conversed with
 First Lady Jill Biden and other prominent women's leaders.

PERSONAL

- Daughter of David and Tammy Summiel
- Has two older brothers, David and Devin, and a pair of younger siblings, sister Maya and brother Ty
- Brother Devin played collegiate football at Fitchburg State and is the program's all-time leading receiver



 Points:
 18, at Rutgers (12/17/23)

 Rebounds
 12, vs. William & Mary (12/21/23)

 Assists
 2, vs. High Point (11/6/23)

 Steals
 2, vs. Pitt (12/31/23)

 Blocks
 2, vs. Pitt (12/31/23)

 FG Made
 6 (2x), last at Rutgers (12/17/23)

 3-Pointers
 4, at Rutgers (12/17/23)

2 (2x), last at Rutgers (12/17/23)

34, vs. lowa (11/9/23)

CAREER HIGHS

Free Throws

Minutes

18, at Rutgers (12/17/23) Points: 16, vs. High Point (12/3/22) Rebounds **Assists** 6, at Syracuse (12/18/22) Steals 4, vs. Notre Dame (1/13/22) **Blocks** 6. vs. Longwood (12/15/22) FG Made 6 (4x), last at Rutgers (12/17/22) **3-Pointers** 4 (4x), last at Rutgers (12/17/22) **Free Throws** 6, vs. Davidson (11/28/20) 40 (2x), last vs. FSU (3/2/23) **Minutes**

ACC HIGHS

Points: 14 (3x), last vs. UM (1/29/23) 11 (4x), last vs. BC (2/11/24) Rebounds **Assists** 6, at Syracuse (12/18/22) Steals 4, vs. Notre Dame (1/13/22) **Blocks** 4, at Pitt (1/16/22) **FG Made** 6, vs. Miami (1/29/23) 3-Pointers 4 (3x), last vs. UM (1/29/23) 4, vs. Clemson (2/5/23) Free Throws 40 (2x), last vs. Clemson (2/5/23)

PRODUCTION TRACKER

	2023-24	Career
Scored 10+ Points	4	20
Scored 20+ Points	0	0
Scored 30+ Points	0	0
Led Tech in Scoring	0	0
Had 10+ Rebounds	5	16
Led Tech in Rebounds	6	6
Shot over 40% on 3FG	4	28
Had a Double-Double	2	4
Had 5+ Assists	0	4
Had Multiple Blocks	1	18

2027-24 Caron

2023-24 GAME-BY-GAME STATS

OPPONENT	DATE	GP	GS	MIN	FG-FGA	PCT	3FG-FGA	PCT	FT-FTA	PCT	OFF	DEF	TOT	Α	T/0	BLK	STL	PTS
High Point	Nov. 6	Υ	Ν	20:06	1-2	.500	0-1	.000	2-4	.500	1	7	8	2	0	1	0	4
vs. Iowa	Nov. 9	Υ	Ν	33:16	1-7	.142	0-4	.000	0-0	.000	1	7	8	0	1	1	0	2
Houston Christian	Nov. 16	Υ	Ν	14:47	0-1	.000	0-1	.000	0-0	.000	0	5	5	1	1	0	0	0
UNC Greensboro	Nov. 20	Υ	Ν	8:20	0-0	.000	0-0	.000	0-0	.000	2	1	3	0	1	0	0	0
vs. Kansas	Nov. 24	Υ	N	6:28	0-0	.000	0-0	.000	0-0	.000	1	0	1	0	1	0	0	0
vs. Tulane	Nov. 25	Υ	N	22:12	6-9	.666	3-5	.600	1-1	1.000	3	5	8	0	2	1	0	16
at LSU	Nov. 30	Υ	Υ	11:05	0-0	.000	0-0	.000	0-0	.000	0	1	1	0	0	1	0	0
Long Island	Dec. 6	Υ	Ν	9:14	1-1	1.000	0-0	.000	1-2	.500	0	5	5	1	1	1	0	3
Radford	Dec. 10	Υ	N	17:01	0-2	.000	0-2	.000	0-0	.000	3	2	5	0	2	0	0	0
at Rutgers	Dec. 17	Υ	Ν	22:22	6-7	.857	4-4	1.000	2-2	1.000	5	6	11	0	0	0	0	18
William & Mary	Dec. 21	Υ	N	25:40	1-2	.500	0-1	.000	0-0	.000	4	8	12	0	2	0	0	2
Pitt*	Dec. 31	Υ	N	19:36	4-4	1.000	0-0	.000	2-2	1.000	3	8	11	1	0	2	2	10
at Wake Forest*	Jan. 4	Υ	N	24:44	0-2	.000	0-2	.000	0-0	.000	2	2	4	0	5	0	0	0
NC State*	Jan. 7	Υ	N	13:48	0-0	.000	0-0	.000	0-0	.000	1	2	3	2	0	0	0	0
Miami*	Jan. 11	Υ	N	16:36	2-4	.500	1-1	1.000	0-0	.000	2	1	3	0	0	0	0	5
at Florida State*	Jan. 14	Υ	N	15:34	1-1	1.000	0-0	.000	0-0	.000	2	5	7	0	0	1	0	2
at Duke*	Jan. 18	Υ	N	19:51	1-2	.500	0-1	.000	0-0	.000	3	5	8	0	2	0	0	2
Clemson*	Jan. 21	Υ	Υ	25:40	2-3	.666	1-2	.500	0-0	.000	3	6	9	2	3	1	1	5
Georgia Tech*	Jan. 25	Υ	Υ	25:40	5-5	1.000	2-2	1.000	0-0	.000	2	7	9	0	1	1	1	12
at Syracuse*	Jan. 28	Υ	Υ	34:01	1-4	.250	1-4	.250	2-2	1.000	3	9	12	1	1	0	0	5
Virginia*	Feb. 1	Υ	Υ	32:19	0-2	.000	0-0	.000	0-0	.000	1	6	7	3	0	2	0	0
at North Carolina*	Feb. 4	Υ	Υ	21:58	1-4	.250	1-3	.333	2-2	1.000	2	4	6	1	0	1	0	5
at NC State*	Feb. 8	Υ	Υ	22:11	0-1	.000	0-1	.000	0-0	.000	0	4	4	3	1	1	0	0
Boston College*	Feb. 11	Υ	Υ	27:59	1-2	.500	0-1	.000	0-0	.000	4	7	11	3	3	1	1	2
Duke*	Feb. 15	Υ	Υ	24:27	0-3	.000	0-0	.000	0-0	.000	2	1	3	2	2	0	0	0
at Louisville*	Feb. 18																	
North Carolina*	Feb. 25																	
at Notre Dame*	Feb. 29																	
at Virginia*	March 3																	

	GP-GS	MIN	AVG	FG-FGA	FG%	3FG-FGA	3FG%	FT-FTA	FT%	OFF-DEF-TOT	AVG	AST	AVG	то	BLK	STL	PTS	AVG
2019-20	19-0	124	6.5	8-18	.444	1-6	.167	7-8	.875	7-28-35	1.8	1	0.05	8	7	2	24	1.3
2020-21	25-2	415	16.6	28-66	.424	5-16	.313	15-25	.600	53-65-118	4.7	19	0.7	16	9	9	76	3.0
2021-22	27-25	771	28.6	70-166	.422	25-66	.379	13-17	.765	56-128-184	6.8	44	1.6	36	16	29	178	6.6
2022-23	33-33	957	29.0	95-257	.370	39-210	.325	16-20	.800	37-147-184	5.6	63	1.9	58	46	18	245	7.4
2023-24	25-9	515	20.6	34-68	.500	13-35	.371	12-15	.800	50-114-164	6.56	23	0.78	29	15	5	93	3.7
TOTAL	129-69	2782	21.7	235-575	.408	83-243	.341	63-85	.741	203-482-685	5.3	150	1.2	147	93	63	616	4.7

CAYLA KING



Points: 21, vs. LIU (12/6/23) Rebounds 6, at FSU (1/14/24) **Assists** 9, vs. Clemson (1/21/24) Steals 3 (2x), last vs. LIU (12/6/23) **Blocks** 2, vs. HCU (11/16/23) FG Made 7, vs. LIU (12/6/23) **3-Pointers** 7, vs. LIU (12/6/23) **Free Throws** 2, vs. High Point (11/6/23) **Minutes** 39, at FSU (1/14/24)

CAREER HIGHS

33, vs. Mount St. Mary's (11/7/22) Points: 8 (2x), last vs. UNC (1/1/23) Rebounds Assists 9, vs. Clemson (1/21/24) Steals 4, vs. BC Eagles (2/6/22) 2 (3x), last vs. HCU (11/16/23) Blocks 10, vs. Mount St. Mary's (11/7/22) **FG Made** 9, vs. Mount St. Mary's (11/7/22) 3-Pointers 9. at Miami (1/8/23) Free Throws 40, vs. NC State (3/5/21) **Minutes**

ACC HIGHS

29, vs. Pitt (12/10/20) Points: Rebounds 8, vs. UNC (1/1/23) 9, vs. Clemson (1/21/24) **Assists** 4, vs. BC Eagles (2/6/22) Blocks 2, vs. Cuse (2/2/23) FG Made 7, vs. Pitt (12/10/20) **3-Pointers** 7, vs. Pitt (12/10/20) **Free Throws** 9, at Miami (1/8/23) 39 (5x), last at FSU (1/14/22) Minutes

PRODUCTION TRACKER

	2023-24	Career
Scored 10+ Points	7	32
Scored 20+ Points	1	3
Scored 30+ Points	0	1
Led Tech in Scoring	1	4
Made 5+ 3FGs	1	9
Led Tech in 3FGM	11	33
Shot over 40% on 3FG	9	36
Had a Double-Double	0	0
Had 5+ Assists	3	3
Had Multiple Steals	3	14

GRADUATE STUDENT 6-FOOT-0 GUARD

Greensboro, NC (Northwest Guilford) • Major is curriculum and instruction

CAREER HONORS

• Three-time ACC All-Academic Team

PROGRAM RECORDS HELD

 Owns the program record with nine 3FGs in a single contest (Nov. 7, 2022 vs. Mount St. Mary's)

CLIMBING THE CHARTS

• Ranks third all-time at VT in 3FG with 279.

2023-24 HIGHLIGHTS (GRADUATE)

- Dropped seven triples vs. LIU at Cassell Coliseum. It was her third 20-point game of her career.
- Became the fourth woman in program history to record 250 career 3's at Rutgers Dec. 17.

2022-23 HIGHLIGHTS (SENIOR YEAR)

- King posted 12 games in double figures and made five or more 3's five times.
- Averaged 8.3 ppg, shooting 37.6% from beyond the arc.
- Posted the fifth-best season in program history in made 3's with 80.

PERSONAL

- Born on Jan. 9, King is the daughter of Tom and Elda King. She has one brother, Ryan.
- King earned her degree in human nutrition, foods and exercise in May of 2023.

2023-24 GAME-BY-GAME STATS

OPPONENT	DATE	GP	GS	MIN	FG-FGA	PCT	3FG-FGA	PCT	FT-FTA	PCT	OFF	DEF	TOT	Α	T/O	BLK	STL	PTS
High Point	Nov. 6	Υ	Υ	26:36	4-7	.571	4-7	.571	2-2	1.000	1	1	2	3	0	2	0	14
vs. Iowa	Nov. 9	Υ	Υ	17:41	2-9	.222	2-6	.333	0-0	.000	0	0	0	1	1	1	0	6
Houston Christian	Nov. 16	Υ	Υ	22:53	4-9	.444	3-8	.375	0-0	.000	1	0	1	0	0	2	0	11
UNC Greensboro	Nov. 20	Υ	Υ	33:48	1-5	.200	1-5	.200	0-0	.000	0	2	2	5	1	1	0	<u>3</u> 5
vs. Kansas	Nov. 24	Υ	Υ	24:44	2-5	.400	1-4	.250	0-0	.000	2	1	3	4	2	0	3	5
vs. Tulane	Nov. 25	Υ	Υ	38:05	3-13	.230	3-13	.230	2-2	1.000	0	4	4	0	0	0	1	11
at LSU	Nov. 30	Υ	Υ	29:48	1-7	.142	1-5	.200	0-0	.000	2	1	3	1	2	0	0	3
Long Island	Dec. 6	Υ	Υ	32:31	7-17	.411	7-16	.437	0-0	.000	1	1	2	4	1	1	3	21
Radford	Dec. 10	Υ	Υ	23:15	3-6	.500	2-5	.400	0-0	.000	0	2	2	2	1	0	0	8
at Rutgers	Dec. 17	Υ	Υ	34:46	1-10	.100	1-7	.142	1-2	.500	1	3	4	6	3	0	1	4
William & Mary	Dec. 21	Υ	Υ	30:08	3-7	.428	3-7	.428	0-0	.000	1	2	3	1	0	1	2	9
Pitt*	Dec. 31	Υ	Υ	28:54	4-11	.363	3-9	.333	0-0	.000	2	1	3	3	0	0	2	11
at Wake Forest*	Jan. 4	Υ	Υ	24:03	2-5	.400	2-4	.500	0-0	.000	0	1	1	1	0	0	0	6
NC State*	Jan. 7	Υ	Υ	35:34	1-4	.250	1-4	.250	0-0	.000	2	3	5	2	1	0	0	3
Miami*	Jan. 11	Υ	Υ	26:43	1-4	.250	1-4	.250	0-0	.000	0	5	5	2	0	0	1	3
at Florida State*	Jan. 14	Υ	Υ	39:22	1-4	.250	1-4	.250	2-2	1.000	1	5	6	6	1	0	0	5
at Duke*	Jan. 18	Υ	Υ	34:19	3-7	.428	3-5	.600	0-0	.000	1	1	2	1	2	1	0	9
Clemson*	Jan. 21	Υ	Υ	28:24	3-5	.600	2-4	.500	0-0	.000	2	2	4	9	1	0	1	8
Georgia Tech*	Jan. 25	Υ	Υ	22:58	0-2	.000	0-2	.000	0-0	.000	0	2	2	1	0	0	1	0
at Syracuse*	Jan. 28	Υ	Υ	36:22	4-11	.363	4-10	.400	1-4	.250	2	2	4	1	1	0	1	13
Virginia*	Feb. 1	Υ	Υ	27:25	1-7	.142	1-6	.166	2-2	1.000	3	2	5	0	1	0	0	5
at North Carolina*	Feb. 4	Υ	Υ	32:52	2-11	.181	2-10	.200	0-0	.000	2	3	5	3	3	0	0	6
at NC State*	Feb. 8	Υ	Υ	34:18	4-11	.363	4-10	.400	1-2	.500	2	2	4	0	2	0	1	13
Boston College*	Feb. 11	Υ	Υ	34:57	2-14	.142	2-14	.142	0-0	.000	2	3	5	2	1	0	1	6
Duke*	Feb. 15	Υ	Υ	22:52	0-2	.000	0-2	.000	0-0	.000	0	1	1	0	1	1	0	0
at Louisville*	Feb. 18																	
North Carolina*	Feb. 25																	
at Notre Dame*	Feb. 29																	
at Virginia*	March 3																	

	GP-GS	MIN	AVG	FG-FGA	FG%	3FG-FGA	3FG%	FT-FTA	FT%	OFF-DEF-TOT	AVG	AST	AVG	то	BLK	STL	PTS	AVG
2019-20	30-0	413	13.7	28-90	.311	26-80	.325	5-7	.714	21-19-40	1.3	13	0.4	17	3	9	87	2.9
2020-21	25-23	773	30.9	66-171	.386	60-156	.385	25-32	.781	20-55-75	3.0	29	1.2	19	6	18	217	8.7
2021-22	30-29	830	27.6	67-171	.392	59-148	.398	17-20	.850	20-68-88	2.9	47	1.5	25	5	21	210	7.0
2022-23	36-36	1108	30.8	88-238	.370	80-213	.376	41-53	.774	30-89-119	3.3	50	1.3	27	15	32	297	8.3
2023-24	25-25	744	29.7	59-193	.306	54-171	.316	11-16	.688	28-50-78	3.1	60	2.4	24	9	19	183	7.3
TOTAL	146-113	3868	26.0	308-863	.357	279-768	.363	99-128	.773	119-281-400	2.7	199	1.4	112	38	99	994	6.8

Summerfield, NC (Northwest Guilford) • Major is curriculum and instruction

SEASON HIGHS

Points: 34, vs. Duke (2/15/24) 18 (2x), last vs. UVA (12/1/24) Rebounds 5 (2x), last at FSU (1/14/24) **Assists** Steals 4, vs. Clemson (1/21/24) **Blocks** 5. vs. Kansas (11/24/23) 15 (2x), last vs. UVA (12/1/24) **FG Made** 1 (2x), last vs. Miami (1/11/24) 3-Pointers Free Throws 9, vs. Kansas (11/24/23) 44, at UNC (2/4/24) **Minutes**

CAREER HIGHS

Points: 42, vs. FGCU (3/18/22) Rebounds 21, vs. Wake Forest (1/17/21) **Assists** 7, at High Point (12/21/22) Steals 4, vs. Clemson (1/21/24) **Blocks** 8, at Notre Dame (2/20/20) 17, at George Wash. (11/11/21) **FG Made** 3-Pointers 1 (8x), last vs. Miami (1/11/24) **Free Throws** 11, vs. BC Eagles (2/6/22) **Minutes** 44, at UNC (2/4/24)

ACC HIGHS

34 (2x), last vs. Duke (2/15/24) **Points:** Rebounds 21, vs. Wake Forest (1/17/21) Assists 6, vs. Pitt (12/10/20) **Steals** 4, vs. Clemson (1/21/24) **Blocks** 8, at Notre Dame (2/20/20) **FG Made** 15 (2x), last vs. UVA (12/1/24) 3-Pointers 1 (4x), last vs. Miami (1/11/24) Free Throws 11, vs. BC Eagles (2/6/22) **Minutes** 44, at UNC (2/4/24)

PRODUCTION TRACKER

	2023-24	Career
Scored 10+ Points	24	121
Scored 20+ Points	15	57
Scored 30+ Points	7	12
Led Tech in Scoring	16	70
Had 10+ Rebounds	18	78
Led Tech in Rebounds	20	98
Shot over 50% on FG	19	99
Had a Double-Double	18	75
Had 5+ Assists	2	4
Had Multiple Blocks	19	80

NICKNAME

• Known around the program as "Liz"

CLIMBING THE CHARTS

- First in ACC history in double-doubles (75)
- First in ACC history in rebounds (1,469)
- First in VT history in points (2,617)
- First in VT history in FG made (1.073)
- First in VT history in blocks (320)
- First in VT history in 30-point games (12)
- First in VT history in 40-point games (1)
- First in VT history in double figure games (121)
- First in VT history in starts (147)
- Second in VT history in FT made (463)

CAREER HONORS

- Two-time ACC Player of the Year (22 & 23)
- Three-time First Team All-ACC member (21-23)
- Two-time All-Defensive Team member (22 & 23)
- Two-time Kay Yow Scholar Athlete of the Year Award recipient. (22 & 23)
- Three-time Lisa Leslie Award Finalist (21-23)
- ACC All-Tournament Team First Team 2023
- AP Second Team All-America 2023
- AP Third Team All-American 2022
- Naismith Women's College Player of the Year Semifinalist 2022
- 2020 ACC Freshman of the Year

PROGRAM RECORDS HELD

- Most points in a game (42 vs. FGCU March
- Most FG made in a game (17 at George Washington Nov. 11, 2021
- Most defensive rebounds in a game (17, twice, last vs. Notre Dame Dec. 18, 2022
- Most total rebounds in a game (tied) 21, vs. Wake Forest Jan 17, 2021.
- Owns nine of the 16 30-point, 10-rebound games in program history. She recorded two in back-to-back games becoming the first to do so. She is the only VT athlete to accomplish the feat more than once.
- Set the program record for FGs made in a game at Cassell with 15 vs. Clemson Jan. 21. Tied it on Feb. 1 vs. UVA.

MISC.

- Co-host of The Queens of Cassell podcast with her roommate Georgia Amoore.
- Noted 'Swiftie', she attended the Eras Tour in Atlanta in 2023.
- Is Coach Brooks' second favorite Kitley, behind her older sister Raven who is Liz's best friend. Raven, who is autistic inspired the Hokies' Autism Friendly game which is in its third year.

2023-24 GAME-BY-GAME STATS DATE

OPPONENT	DATE	GP	GS	MIN	FG-FGA	PCT	3FG-FGA	PCT	FT-FTA	PCT	OFF	DEF	TOT	Α	T/O	BLK	STL	PTS
High Point	Nov. 6	Υ	Υ	25:33	12-17	.705	0-0	.000	3-3	1.000	5	6	11	2	3	2	0	27
vs. Iowa	Nov. 9	Υ	Υ	39:39	7-16	.437	0-0	.000	2-2	1.000	5	11	16	3	2	3	1	16
Houston Christian	Nov. 16	Υ	Υ	21:26	9-14	.642	1-2	.500	3-3	1.000	2	4	6	2	0	2	0	23
UNC Greensboro	Nov. 20	Υ	Υ	33:01	13-22	.590	0-1	.000	5-6	.833	2	8	10	0	3	3	0	31
vs. Kansas	Nov. 24	Υ	Υ	39:12	11-22	.500	0-0	.000	9-10	.900	3	15	18	3	3	5	0	31
vs. Tulane	Nov. 25	Υ	Υ	33:30	9-12	.750	0-0	.000	0-0	.000	1	7	8	3	2	2	0	18
at LSU	Nov. 30	Υ	Υ	33:21	6-16	.375	0-0	.000	4-5	.800	5	6	11	0	1	0	1	16
Long Island	Dec. 6	Υ	Υ	29:00	7-11	.636	0-0	.000	3-3	1.000	4	6	10	0	1	2	0	17
Radford	Dec. 10	Υ	Υ	24:07	6-10	.600	0-0	.000	4-5	.800	5	8	13	5	0	2	0	16
at Rutgers	Dec. 17	Υ	Υ	29:24	5-12	.416	0-0	.000	1-2	.500	1	7	8	0	0	1	0	11
William & Mary	Dec. 21	Υ	Υ	34:56	9-18	.500	0-0	.000	5-6	.830	5	12	17	3	3	2	1	23
Pitt*	Dec. 31	Υ	Υ	32:56	5-15	.333	0-0	.000	0-0	.000	1	8	9	2	0	1	0	10
at Wake Forest*	Jan. 4	Υ	Υ	31:33	10-15	.666	0-0	.000	7-10	.700	4	8	12	1	7	4	1	27
NC State*	Jan. 7	Υ	Υ	38:30	12-24	.500	0-0	.000	3-4	.750	3	9	12	2	2	2	0	27
Miami*	Jan. 11	Υ	Υ	33:50	11-19	.578	1-1	1.000	8-10	.800	3	8	11	1	4	0	1	31
at Florida State*	Jan. 14	Υ	Υ	39:05	14-28	.500	0-0	.000	2-3	.666	4	8	12	5	1	2	0	30
at Duke*	Jan. 18	Υ	Υ	33:30	9-18	.500	0-0	.000	0-2	.000	1	9	10	3	2	2	1	18
Clemson*	Jan. 21	Υ	Υ	38:57	15-22	.681	0-0	.000	1-2	.500	2	6	8	1	2	2	4	31
Georgia Tech*	Jan. 25	Υ	Υ	33:44	13-20	.650	0-0	.000	3-4	.750	1	8	9	1	1	2	1	29
at Syracuse*	Jan. 28	Υ	Υ	31:52	3-13	.230	0-0	.000	0-0	.000	3	6	9	2	5	2	2	6
Virginia*	Feb. 1	Υ	Υ	40:00	15-25	.600	0-0	.000	3-4	.750	6	12	18	0	3	3	0	33
at North Carolina*	Feb. 4	Υ	Υ	43:59	7-21	.333	0-1	.000	1-2	.500	4	11	15	1	5	1	1	15
at NC State*	Feb. 8	Υ	Υ	38:35	12-24	.500	0-0	.000	1-3	.333	5	8	13	2	0	2	3	25
Boston College*	Feb. 11	Υ	Υ	38:11	9-14	.642	0-0	.000	6-8	.750	8	7	15	2	4	2	0	24
Duke*	Feb. 15	Υ	Υ	40:00	13-17	.764	0-0	.000	8-9	.888	7	5	12	1	1	1	3	34
at Louisville*	Feb. 18																	
North Carolina*	Feb. 25																	
at Notre Dame*	Feb. 29																	
at Virginia*	March 3																	

	GP-GS	MIN	AVG	FG-FGA	FG%	3FG-FGA	3FG%	FT-FTA	FT%	OFF-DEF-TOT	AVG	AST	AVG	то	BLK	STL	PTS	AVG
2019-20	30-30	802	26.7	154-274	.562	1-5	.200	66-99	.667	64-162-226	7.5	22	0.7	65	63	6	375	12.5
2020-21	25-25	892	35.7	180-339	.531	3-7	.429	92-118	.780	61-198-259	10.4	49	2.0	69	47	13	455	18.2
2021-22	32-32	1024	32.0	237-430	.551	1-6	.167	105-145	.724	84-231-315	9.8	48	1.6	64	77	17	580	18.1
2022-23	35-35	1217	34.8	260-466	.558	1-5	.200	117-162	.722	102-274-376	10.7	51	1.4	77	84	22	638	18.2
2023-24	25-25	859	34.3	242-445	.544	2-5	.400	83-109	.761	90-203-293	11.7	45	1.8	55	50	17	569	22.8
TOTAL	147-147	4798	32.3	1073-1954	.549	8-28	.286	463-633	.731	401-1068-1469	10.0	215	1.5	330	321	75	2617	17.8

THE HOKIES' RECORD WHEN	
	2023-24
Overall	21-4
ACC	12-2
At home	14-0
On the road	
At neutral sites	2-
After a win	17-3
After a loss	3-
<u>In overtime</u>	1-0
vs. ranked opponents	4-3
Winning the opening tip	14-2
Losing the opening tip	
Decided by 1-4 points	3-
Decided by 5-10 points	3-
Decided by 11-15 points	5-0
Decided by 16-20 points	1-2
Decided by 10-20 points Decided by 21+ points	9-0
Leading at half	10.0
Leading at half	
Tied at half	0-0
Trailing at half	2-2
VT shoots 50% or better	
VT shoots 40-49.9%	11-2
VT shoots less than 40%	2-2
VT out-shoots opponent	18-0
Opp. out-shoots VT	1-2
Opp. shoots 40% or better	5-4
Opp. shoots less than 40%	15-0
VT out-rebounds opponent	19-
Opp. out-rebounds VT	1-3
Rebounds are tied	1-0
VT has more FT attempts	1-0 6-
Opp. has more FT attempts	17 7
FT attempts tied	2-0
VT makes more 3-pointers	18-3
Opp. makes more 3-pointers	2-
3-pointers made tied	
VT wins turnover battle	11-0
Opp. wins turnover battle	8-3
Turnovers are tied	
VT scores 100+	1-0
VT scores 90-99 points	3-0
VT scores 80-89 points	4-
VT scores 70-79 points	10-
VT scores 60-69 points	2-
VT scores 50-59 points	1-0
VT scores < 50 points	0-
Opp. scores > 99 points	
Opp. scores 90-99 points	0-0
Opp. scores 80-89 points	
Opp. scores 70-79 points	2-0
Opp. scores 60-69 points	
Opp. scores 50-59 points	
Opp. scores < FO points	4-0
Opp. scores < 50 points	4-0
Playing on Monday	
Playing on Tuesday	0-0
Playing on Wednesday	
Playing on Thursday	8-3
Playing on Friday	1-0
Playing on Saturday	1-0
Playing on Sunday	8-
In November	5-2
In December	5-0
In January	5-2
In February	5-0
In March	0-0
Playing during the day	9-
Playing at night (after 5 p.m. tip)	
Wearing White Uniforms	7-0
Wearing Throwback White Uniforms	
Wearing Marcan Uniforms	7 -
Wearing Maroon Uniforms	3-2
Wearing Maroon Script Uniforms	2-0
Wearing Gray Uniforms	
Wearing Black Uniforms	3-

STARTING LINEUPS

W/L

13-3 Amoore/King/Ekh/Micheaux/Kitley
 6-1 Amoore/King/Ekh/Summiel/Kitley
 1-0 Wenzel/King/Ekh/Summiel/Kitley

Margin of Victory/Defeat

	1-5	6-10	11-15	16-20	21+
Wins	3	3	5	1	9
Losses	1	1		2	

Largest Scoring Run of the Season

Virginia Tech 29 (Houston Christian) Opponents 15 (Florida State)

MISCELLANEOUS STAT LEADERS: *WHEN TWO OR MORE ATHLETES TIE FOR THE LEAD, BOTH RECEIVE A TALLY

Scored VT's 1st Points

Amoore (3x) Ekh (3x) King (3x) Kitley (12x) Micheaux (4x)

First Off VT Bench

Baker (3x)
Micheaux (1x)
Strack (9x)
Suffren (1x)
Summiel (9x)
Wenzel (9x)

Double-Doubles

Amoore (7x) Kitley (18x) Summiel (2x)

Lead VT in scoring

Amoore (7x) Ekh (1x) King (1x) Kitley (16x)

10+ Points

Amoore (22x)
Baker (2x)
Ekh (16x)
King (7x)
Kitley (24x)
Micheaux (3x)
Strack (2x)
Summiel (4x)
Wenzel (3x)

20+ Points

Amoore (11x) Ekh (1x) King (1x) Kitley (15x)

30+ Points

Amoore (1x) Kitley (7x)

Lead VT in rebounds

Kitley (20x) Strack (1x) Summiel (6x)

10+ Rebounds

Kitley (18x) Strack (1x) Summiel (5x)

15+ Rebounds

Kitley (6x)

Lead VT in blocks

Amoore (3x)
Baker (1x)
Ekh (1x)
King (1x)
Kitley (16x)
Strack (8x)
Summiel (3x)
Wenzel (1x)

5+ Blocks

Kitley (1x)

Lead VT in assists

Amoore (20x) Ekh (3x) King (1x) Kitley (3x) Wenzel (4x)

5+ Assists

Amoore (15x) Ekh (1x) King (4x) Kitley (2x) Wenzel (1x)

10+ Assists

Amoore (7x)

15+ Assists

Amoore (1x)

Lead VT in steals

Amoore (10x)
Baker (2x)
Ekh (7x)
King (8x)
Kitley (8x)
Strack (2x)
Suffren (2x)
Summiel (3x)
Wenzel (3x)



CAREER RECORDS

Overall Record	513-200
Conference Games	266-115
Non-Conference Games	247-85
Conference Tournament	34-15
ACC Tournament	8-6
NCAA Tournament	<u>5-8</u>
WNIT	20-7
Overtime Games	19-12

KENNY VS. ACC FOES (ALL COMPETITIONS)

(ALL C	71'II - 1111	0110)
School	Record	Streak
Boston College	7-0	W7
Clemson	7-4	W1
Duke	7-5	W1
Florida State	2-6	L1
Georgia Tech	5-3	W3
Louisville	2-7	W2
Miami	7-6	W2
NC State	5-10	W4
North Carolina	11-3	W5
Notre Dame	1-7	L4
Pitt	8-1	W8
Syracuse	6-3	W4
Virginia	7-6	W5
Wake Forest	7-3	W2
Total	81-64	W8

KENNY AT CASSELL

Year	Record	ACC
2016-17	14-6	2-6
2017-18	15-9	4-4
2018-19	13-5	3-5
2019-20	13-2	7-2
2020-21	9-5	4-5
2021-22	12-2	8-1
2022-23	16-1	8-1
2023-24	14-0	8-0
Total	106-25	44-24
Overall Record		106-25 (.809)
Conference Gam	es	44-24 (.647)
Non-Conference	Games	62-1 (.982)

► COACH BROOKS' CAREER BREAKDOWN

Season	School	Ove	erall	Confe	rence	Finish	Postseason	Final AP	RPI/NET
2002-03	JMU	16-10	.615	11-7	.611	4th	-	-	134
2003-04	JMU	13-18	.419	7-11	.389	7th	-	-	170
2004-05	JMU	18-11	.620	10-8	.556	4th	-	-	105
2005-06	JMU	24-7	.774	14-4	.778	2nd	WNIT First Round	-	55
2006-07	JMU	27-6	.818	16-2	.889	2nd	NCAA First Round	-	26
2007-08	JMU	24-10	.705	14-4	.778	2nd	WNIT Round of 16	-	45
2008-09	JMU	24-10	.705	14-4	.778	3rd	WNIT Second Round	-	57
2009-10	JMU	26-7	.787	13-5	.722	2nd	NCAA First Round	-	44
2010-11	JMU	26-8	.764	16-2	.889	1st	NCAA First Round	-	37
2011-12	JMU	29-8	.783	14-4	.778	2nd	WNIT Finals	-	29
2012-13	JMU	25-11	.694	15-3	.824	2nd	WNIT Quarterfinals	-	63
2013-14	JMU	29-6	.828	15-1	.938	1st	NCAA Second Round	-	38
2014-15	JMU	29-4	.878	17-1	.944	1st	NCAA First Round	-	31
2015-16	JMU	27-6	.818	17-1	.944	1st	NCAA First Round	-	34
<u>Totals</u>	14 Seasons	337-122	.734	193-57	.772				
2016-17	Virginia Tech	20-14	.588	4-12	.250	T11th	WNIT Round of 16	-	77
2017-18	Virginia Tech	23-14	.621	6-10	.375	T9th	WNIT Finals	-	47
2018-19	Virginia Tech	22-12	.647	6-10	.375	T10th	WNIT Round of 16	-	66
2019-20	Virginia Tech	21-9	.700	11-7	.611	T4th	*No postseason played	-	<u>38</u>
2020-21	Virginia Tech	15-10	.600	8-8	.500	7th	NCAA Second Round	-	33
2021-22	Virginia Tech	23-10	.696	13-5	.722	T3rd	NCAA First Round	16	9
2022-23	Virginia Tech	31-5	.861	14-4	.777	T2nd	NCAA Final Four	4	7
2023-24	Virginia Tech	21-4	.840	12-2	.857		-		
<u>Totals</u>	8 Seasons	176-78	.693	74-58	.561				
Overall	22 Seasons 5	513-200	(710	265-115	694				

► THE BROOKS FILE

Born		12/20/1968
Hometown	Waynes	boro, Virginia
Wife		Chrissy
Children	Kendyl, Chloe, Ga	bby, Nicholas
Education		JMU, 1992
Joined Tech St	aff	3/28/2016
Years as College	ge Head Coach	22
Years as College	ge Coach	30

Coaching Career

1994-98	Assistant Coach, VMI (men's)
1998-02	Assistant Coach, JMU
2002-03	Interim Head Coach, JMU
2003-16	Head Coach, JMU
2016-pr.	Head Coach, Virginia Tech

► ACCOMPLISHMENTS

Nine NCAA Tournaments

2007, 2010, 2011, 2014, 2015, 2016, 2021, 2022, 2023

Five CAA Tournament Championships

2010, 2011, 2014, 2015, 2016

Four CAA Regular Season Titles

2011, 2014, 2015, 2016


Four-time CAA Coach of the Year

2007, 2014, 2015, 2016

One ACC Tournament Championship

Seven Conference Players of the Year

CAA: Meredith Alexis (07), Tamera Young (08), Dawn Evans (11), Kirby Burkholder (14), Precious Hall (15), Jazmon Gwathmey (16) ACC: Elizabeth Kitley (22 & 23)



VIRGINIA TECH TRENDS UNDER KENNY BROOKS

- From 2004-2016 prior to Brooks' arrival, the VT program was 44-136 (.244) in ACC play, 24-66 (.267) at home and 20-70 (.222).
- Since his arrival in 2016-17 the Hokies are 74-58 in the league, 44-24 at Cassell Coliseum and 30-34 on the road.
- The last three seasons, Tech has gone 39-11 in the league and 24-2 at home in ACC play.

KENNY'S FORTRESS IS CASSELL COLISEUM

- In his eight seasons in Blacksburg, Coach Brooks has enjoyed a 106-25 (.809) record in home games played on Carilion Clinic Court at Cassell Coliseum.
- He owns 31 victories by 30+ points against non-conference foes at home and is 62-1 against them in all competitions at Cassell.

SCORING NOTES ON THE HOKIES' PROGRAM

- In the ACC era, VT WBB has scored 90 or more points on 26 occasions, winning each time. Kenny Brooks has been the head coach for 19 of those games, including five of the six instances in ACC play.
- Brooks has had at least one such game in each of his eight seasons in Blacksburg, including four each during the 2017-18, 2018-19 and 2023-24 seasons.

COMMONWEALTH COMPETITION

- Brooks is 24-8 against the eight in-state foes that he has faced while at VT. This season, William & Mary will become the ninth.
- He is 3-0 vs. George Mason, 0-1 vs. JMU, 3-1 vs. Liberty, 2-0 vs. Longwood, 5-0 vs. Radford, 2-0 vs. Richmond, 1-0 vs. VCU, 7-6 vs. UVA and 1-0 vs. William & Mary.
- Including games played at Cassell, Brooks is 112-30 (.772) in the state of Virginia as the head coach of the Hokies.

CLIMBING THE VT CHARTS

- Brooks passed Bonnie Hendrickson earlier this season for second all-time in wins at VT with his 176 and counting.
- Only Carol Alfano who coached from 1978-1997 has more. She was 278-262 (.514).

IF AN EXTRA PERIOD IS NEEDED

 Brooks' career record after regulation is 20-13. He has posted a 5-4 record at VT in overtime. The Hokies have won four straight overtime games.

MR. FEBRUARY

- Brooks' career record in the month of February is 127-43 (.739).
- In his 22 completed seasons of being a head coach he has finished February unbeaten twice (2015-16 with James Madison and 2022-23 with VT).

BROOKS' HOKIES A MIXTURE OF YOUTH, EXPERIENCE

- The Hokies' roster features six athletes who have played D1 basketball before (Amoore, King, Kitley, Micheaux, Ekh and Summiel).
- The rest of the Hokies are all freshmen, including Carleigh Wenzel who earned a redshirt last season.

COACH BROOKS GETTING HIS MOMENT

 Despite being the third-highest vote getter for ACC Coach of the Year in late February, Kenny Brooks was a finalist for the Werner Ladder Naismith Coach of the Year Award.

STATISTICALLY THE BEST

 Brooks has coached his team to leading the nation in a statistical category at both schools: JMU led D1 in rebound margin (+12.9) in 2008 and VT led D1 in free throw percentage in 2019 at 80%.

VIRGINIA TECH TEAM RANKING SUMMARY

NCAA Statistics

Virginia Tech - 2023-24 Women's Basketball Ranking Summary thru games 02/15/2024

Statistic	National	Conference	Volue	National Leader	Volue	Conference	Value
Statistic	Rank	Rank	value	National Leader	value	Conference Leader	value
Assist/Turnover Ratio (349 ranked)	16	1	1.40	Michigan St.	1.74	Virginia Tech	1.40
Assists Per Game (349 ranked)	29	1	17.2	lowa	21.2	Virginia Tech	17.2
Bench Points Per Game (349 ranked)	269	14	14.4	Murray St.	38.3	Miami (FL)	26.7
Blocks Per Game (349 ranked)	9	2	5.8	South Carolina	8.4	Duke	6.4
Field Goal Percentage (349 ranked)	34	3	45.5	Indiana	51.9	Louisville	46.0
Field Goal Percentage Defense (349 ranked)	24	3	36.7	South Carolina	31.2	NC State	34.5
Fouls Per Game (349 ranked)	79	6	15.4	Dartmouth	10.6	NC State	13.0
Free Throw Attempts Per Game (349 ranked)	316	15	12.96	LSU	28.68	Louisville	20.92
Free Throw Percentage (349 ranked)	27	2	77.2	Creighton	82.7	Virginia	77.9
Free Throws Made Per Game (349 ranked)	283	14	10.00	LSU	21.04	Louisville	15.81
Rebound Margin (349 ranked)	13	1	9.1	LSU	15.4	Virginia Tech	9.1
Rebounds (Defensive) Per Game (349 ranked)	31	4	28.8	South Carolina	33.1	NC State	32.3
Rebounds (Offensive) Per Game (349 ranked)	87	7	12.8	Ga. Southern	18.0	Syracuse	16.6
Rebounds Per Game (349 ranked)	28	6	41.60	LSU	47.48	NC State	43.88
Scoring Defense (349 ranked)	78	3	60.0	UAlbany	50.8	Duke	57.8
Scoring Margin (349 ranked)	22	3	16.6	South Carolina	33.2	Notre Dame	19.1
Scoring Offense (349 ranked)	30	3	76.7	lowa	92.7	Notre Dame	81.3
Steals Per Game (349 ranked)	349	15	4.0	Niagara	14.4	Boston College	12.1
Three Point Attempts Per Game (349 ranked)	15	1	26.0	Marshall	31.0	Virginia Tech	26.0
Three Point Percentage (349 ranked)	38	1	35.5	Indiana	41.4	Virginia Tech	35.5
Three Point Percentage Defense (349 ranked)	73	3	28.7	vcu	23.3	Notre Dame	27.7
Three Pointers Per Game (349 ranked)	11	1	9.2	Utah	11.2	Virginia Tech	9.2
Turnover Margin (349 ranked)	185	11	0.12	West Virginia	9.21	Boston College	5.70
Turnovers Forced Per Game (349 ranked)	341	15	12.40	Niagara	26.33	Boston College	21.33
Turnovers Per Game (349 ranked)	12	2	12.3	Colorado St.	9.2	Florida St.	12.0
Winning Percentage (349 ranked)	24	2	84.0	South Carolina	100.0	NC State	88.0

VIRGINIA TECH INDIVIDUALS RANKING SUMMARY

Statistic	Player	National Rank	Conference Rank	Value	National Leader	Value Conference Leader	Value
Assist/Turnover Ratio (250 ranked)	Georgia Amoore	42	2	2.21	Maya McDermott, UNI	3.22 Kaylah Ivey, Boston College	3.02
Assists (150 ranked)	Georgia Amoore	2	1	177	Caitlin Clark, Iowa	220 Georgia Amoore, Virginia Tech	177
Assists Per Game (250 ranked)	Georgia Amoore	2	1	7.4	Caitlin Clark, Iowa	8.5 Georgia Amoore, Virginia Tech	7.4
Blocks (146 ranked)	Elizabeth Kitley	24	. 2	49	Cameron Brink, Stanford	86 Makayla Timpson, Florida St.	68
Blocks Per Game (248 ranked)	Elizabeth Kitley Clara Strack	31 196			Cameron Brink, Stanford	3.58 Makayla Timpson, Florida St.	2.62
Double Doubles (42 ranked)	Elizabeth Kitley	3	1	18	Lauren Gustin, BYU	24 Elizabeth Kitley, Virginia Tech	18
Field Goal Attempts (150 ranked)	Elizabeth Kitley Georgia Amoore	9 23	5		Caitlin Clark, Iowa	591 Dyaisha Fair, Syracuse	453
Field Goal Percentage (250 ranked)	Elizabeth Kitley Georgia Amoore	37 226			Lauren Betts, UCLA	68.4 Makayla Timpson, Florida St.	58.6
Field Goals (148 ranked)	Elizabeth Kitley Georgia Amoore	2 60			Caitlin Clark, Iowa	281 Elizabeth Kitley, Virginia Tech	242
Free Throw Attempts (148 ranked)	Elizabeth Kitley	121	10	109	Angel Reese, LSU	191 Deja Kelly, North Carolina	185
Free Throw Percentage (250 ranked)	Elizabeth Kitley	206	10	76.1	Mara Braun, Minnesota	95.0 Kiki Jefferson, Louisville	90.4
Free Throws (150 ranked)	Elizabeth Kitley	115	9	83	Izzy Higginbottom, Arkansas St.	164 Deja Kelly, North Carolina	133
Minutes Per Game (150 ranked)	Georgia Amoore Elizabeth Kitley	53 93			Benthe Versteeg, Sacramento St.	38.32 Dyaisha Fair, Syracuse	36.70
Points (200 ranked)	Elizabeth Kitley Georgia Amoore	4 61			Caitlin Clark, Iowa	852 Hannah Hidalgo, Notre Dame	588
Points Per Game (250 ranked)	Elizabeth Kitley Georgia Amoore	8 73			Caitlin Clark, Iowa	32.8 Hannah Hidalgo, Notre Dame	24.5
Rebounds (150 ranked)	Elizabeth Kitley	5	1	293	Lauren Gustin, BYU	399 Elizabeth Kitley, Virginia Tech	293
Rebounds (Defensive) Per Game (29 ranked)	Elizabeth Kitley	7	1	8.1	Lauren Gustin, BYU	10.4 Elizabeth Kitley, Virginia Tech	8.1
Rebounds (Offensive) Per Game (29 ranked)					Angel Reese, LSU	5.8	
Rebounds Per Game (250 ranked)	Elizabeth Kitley	7	1	11.7	Lauren Gustin, BYU	15.3 Elizabeth Kitley, Virginia Tech	11.7
Steals (139 ranked)					Hannah Hidalgo, Notre Dame	121 Hannah Hidalgo, Notre Dame	121
Steals Per Game (241 ranked)					Hannah Hidalgo, Notre Dame	5.04 Hannah Hidalgo, Notre Dame	5.04
Three Point Attempts (146 ranked)	Georgia Amoore Cayla King Matilda Ekh	11 26 71	3	171	Caitlin Clark, Iowa	351 Dyaisha Fair, Syracuse	236
Three Point Percentage (171 ranked)	Matilda Ekh Georgia Amoore Cayla King	47 150 156	5	32.5		49.0 Matilda Ekh, Virginia Tech	39.7
Three Pointers (147 ranked)	Georgia Amoore Matilda Ekh Cayla King	28 28 78	2	62		140 Dyaisha Fair, Syracuse	91
Three Pointers Per Game (247 ranked)	Georgia Amoore Matilda Ekh Cayla King	32 40 113	3	2.48		5.38 Dyaisha Fair, Syracuse	3.64
Triple Doubles (6 ranked)					Caitlin Clark, Iowa	4 Zoe Brooks, NC State Alyssa Ustby, North Carolina	1

COMBINED TEAM STATISTICS



2023-24 Virginia Tech Women's Basketball **Combined Team Statistics** All games

Page 1/1 as of Feb 16, 2024

Game Records					Sc
Record	Overall	Home	Away	Neutral	Τe
ALL GAMES	21-4	14-0	5-3	2-1	\ \ \ \ \ \ \ \ \ \ \ \ \ \ \ \ \ \ \
CONFERENCE	12-2	8-0	4-2	0-0	V
NON-CONFERENCE	9-2	6-0	1-1	2-1	0

Score by Periods						
Team	1st	2nd	3rd	4th	ОТ	тот
Virginia Tech	490	451	479	481	16	1917
Opponents	341	353	405	395	7	1501

Tea	m Box Score																					
NI.	Diavas				Tota	I	3-Poi	nt	F-Thre	ow		Reb	ounds									
NO.	Player	GP-GS	MIN	AVG	FG-FGA	FG%	3FG-3FGA	3FG%	FT-FTA	FT%	OFF	DEF	TOT	AVG	PF	DQ	Α	то	BLK	STL	PTS	AVG
33	KITLEY, Elizabeth	25-25	857:49	34.3	242-445	.544	2-5	.400	83-109	.761	90	203	293	11.7	42	1	45	55	49	17	569	22.8
5	AMOORE, Georgia	24-24	839:39	35.0	155-383	.405	62-191	.325	51-57	.895	9	59	68	2.8	45	1	177	80	10	21	423	17.6
11	EKH, Matilda	25-25	758:21	30.3	91-208	.438	62-156	.397	25-28	.893	17	73	90	3.6	42	0	45	19	9	13	269	10.8
22	KING, Cayla	25-25	743:18	29.7	59-193	.306	54-171	.316	11-16	.688	28	50	78	3.1	70	1	60	24	10	19	183	7.3
4	MICHEAUX, Rose	19-16	239:35	12.6	33-59	.559	0-1	.000	14-21	.667	28	35	63	3.3	27	0	10	19	5	0	80	4.2
1	WENZEL, Carleigh	25-1	422:12	16.9	33-81	.407	13-37	.351	22-31	.710	7	49	56	2.2	39	1	36	31	11	11	101	4.0
20	SUMMIEL, Olivia	25-9	514:56	20.6	34-68	.500	13-35	.371	12-15	.800	50	114	164	6.6	53	0	23	29	15	5	93	3.7
10	BAKER, Carys	25-0	268:34	10.7	30-63	.476	24-52	.462	7-9	.778	10	17	27	1.1	18	0	4	8	10	6	91	3.6
13	STRACK, Clara	25-0	282:19	11.3	36-67	.537	1-2	.500	12-18	.667	40	51	91	3.6	32	1	16	24	26	3	85	3.4
12	SUFFREN, Samyha	12-0	98:17	8.2	5-12	.417	0-1	.000	13-20	.650	3	11	14	1.2	17	0	13	11	0	6	23	1.9
Tea	am										37	59	96					7				
Tot	tal	25	5025		718-1579	.455	231-651	.355	250-324	.772	319	721	1040	41.6	385	5	429	307	145	101	1917	76.7
Op	ponents	25	5025		541-1476	.367	123-428	.287	296-395	.749	248	564	812	32.5	413	8	213	310	60	154	1501	60.0

Team Statistics

	VT	OPP
Scoring	1917	1501
Points per game	76.7	60.0
Scoring margin	+16.6	-
Field goals-att	718-1579	541-1476
Field goal pct	.455	.367
3 point fg-att	231-651	123-428
3-point FG pct	.355	.287
3-pt FG made per game	9.2	4.9
Free throws-att	250-324	296-395
Free throw pct	.772	.749
F-Throws made per game	10.0	11.8
Rebounds	1040	812
Rebounds per game	41.6	32.5
Rebounding margin	+9.1	-
Assists	429	213
Assists per game	17.2	8.5
Turnovers	307	310
Turnovers per game	12.3	12.4
Turnover margin	+0.1	-
Assist/turnover ratio	1.4	0.7
Steals	101	154
Steals per game	4.0	6.2
Blocks	145	60
Blocks per game	5.8	2.4
Winning streak	8	-
Home win streak	14	-
Attendance	86139	39206
Home games-Avg/Game	14-6153	8-4901
Neutral site-Avg/Game	-	3-5599

Team Results

Date	Opponent		Score	Att.
11/06/2023	High Point	W	94-55	6113
11/09/2023	vs Iowa	L	76-80	15196
11/16/2023	Houston Christian	w	105-36	4226
11/20/2023	UNC Greensboro	W	72-51	4154
11/24/2023	vs Kansas	w	59-58	1100
11/25/2023	vs Tulane	w	76-70	500
11/30/2023	at LSU	L	64-82	10790
12/06/2023	LIU	l w	98-50	3849
12/10/2023	Radford	w	85-40	5062
12/17/2023	at Rutgers	W	84-59	4731
12/21/2023	William & Mary	w	76-43	4887
12/31/2023	Pittsburgh	W	91-41	6078
01/04/2024	at Wake Forest	w	82-73	1303
01/07/2024	NC State	W	63-62	8925
01/11/2024	Miami (FL)	w	76-52	4672
01/14/2024	at Florida St.	L	81-89	3044
01/18/2024	at Duke	L	46-63	2217
01/21/2024	Clemson	W	74-62	6427
01/25/2024	Georgia Tech	w	87-69	4971
01/28/2024	at Syracuse	W	75-62	6003
02/01/2024	Virginia	w	76-63	8925
02/04/2024	at North Carolina	Wot	70-61	5618
02/08/2024	at NC State	w	72-61	5500
02/11/2024	Boston College	W	74-63	8925
02/15/2024	Duke	w	61-56	8925



COMBINED TEAM STATISTICS IN ACC PLAY



2023-24 Virginia Tech Women's Basketball Combined Team Statistics In Conference games

Page 1/1 as of Feb 16, 2024

Game Records

Record	Overall	Home	Away	Neutral
ALL GAMES	12-2	8-0	4-2	0-0
CONFERENCE	12-2	8-0	4-2	0-0
NON-CONFERENCE	0-0	0-0	0-0	0-0

Score by Periods						
Team	1st	2nd	3rd	4th	ОТ	тот
Virginia Tech	259	244	251	258	16	1028
Opponents	196	205	240	229	7	877

Team Box Score

·cu	III DOX SCOLE																					
NI.	Diaves				Tota	ıl	3-Poi	nt	F-Thr	ow		Rebo	ounds									
NO.	Player	GP-GS	MIN	AVG	FG-FGA	FG%	3FG-3FGA	3FG%	FT-FTA	FT%	OFF	DEF	TOT	AVG	PF	DQ	Α	то	BLK	STL	PTS	AVG
33	KITLEY, Elizabeth	14-14	514:41	36.8	148-275	.538	1-2	.500	43-63	.683	52	113	165	11.8	23	0	24	37	25	14	340	24.3
5	AMOORE, Georgia	13-13	462:36	35.6	86-219	.393	34-105	.324	35-39	.897	7	28	35	2.7	25	1	92	51	1	15	241	18.5
11	EKH, Matilda	14-14	452:27	32.3	53-117	.453	39-90	.433	11-13	.846	7	42	49	3.5	23	0	24	12	5	9	156	11.1
22	KING, Cayla	14-14	429:03	30.6	28-98	.286	26-88	.295	6-10	.600	19	33	52	3.7	42	1	33	13	2	9	88	6.3
4	MICHEAUX, Rose	8-6	67:22	8.4	11-19	.579	0-0	.000	8-11	.727	10	9	19	2.4	7	0	2	4	1	0	30	3.8
20	SUMMIEL, Olivia	14-8	324:25	23.2	18-37	.486	6-17	.353	6-6	1.000	30	67	97	6.9	32	0	19	18	10	5	48	3.4
1	WENZEL, Carleigh	14-1	226:31	16.2	14-43	.326	5-21	.238	13-17	.765	4	30	34	2.4	17	0	25	19	1	9	46	3.3
13	STRACK, Clara	14-0	167:25	12.0	16-35	.457	0-1	.000	3-8	.375	26	25	51	3.6	13	0	12	8	17	2	35	2.5
12	SUFFREN, Samyha	5-0	52:45	10.6	3-8	.375	0-0	.000	6-10	.600	1	4	5	1.0	9	0	8	7	0	3	12	2.4
10	BAKER, Carys	14-0	127:45	9.1	11-29	.379	10-27	.370	0-0	.000	3	11	14	1.0	7	0	1	3	5	2	32	2.3
Tea	am										17	36	53					6				
Tot	tal	14	2825		388-880	.441	121-351	.345	131-177	.740	176	398	574	41.0	198	2	240	178	67	68	1028	73.4
Оp	ponents	14	2825		324-831	.390	76-243	.313	153-206	.743	129	324	453	32.4	228	2	135	166	39	98	877	62.6

Team Statistics

	VT	OPF
Scoring	1028	877
Points per game	73.4	62.6
Scoring margin	+10.8	-
Field goals-att	388-880	324-831
Field goal pct	.441	.390
3 point fg-att	121-351	76-243
3-point FG pct	.345	.313
3-pt FG made per game	8.6	5.4
Free throws-att	131-177	153-206
Free throw pct	.740	.743
F-Throws made per game	9.4	10.9
Rebounds	574	453
Rebounds per game	41.0	32.4
Rebounding margin	+8.6	
Assists	240	135
Assists per game	17.1	9.6
Turnovers	178	166
Turnovers per game	12.7	11.9
Turnover margin	-0.9	-
Assist/turnover ratio	1.3	0.8
Steals	68	98
Steals per game	4.9	7.0
Blocks	67	39
Blocks per game	4.8	2.8
Winning streak	8	
Home win streak	8	
Attendance	57848	23685
Home games-Avg/Game	8-7231	6-3948
Neutral site-Avg/Game	-	0-0

Team Results

ream Results				
Date	Opponent		Score	Att.
12/31/2023	Pittsburgh	W	91-41	6078
01/04/2024	at Wake Forest	w	82-73	1303
01/07/2024	NC State	w	63-62	8925
01/11/2024	Miami (FL)	w	76-52	4672
01/14/2024	at Florida St.	L	81-89	3044
01/18/2024	at Duke	L	46-63	2217
01/21/2024	Clemson	w	74-62	6427
01/25/2024	Georgia Tech	W	87-69	4971
01/28/2024	at Syracuse	w	75-62	6003
02/01/2024	Virginia	W	76-63	8925
02/04/2024	at North Carolina	Wot	70-61	5618
02/08/2024	at NC State	w	72-61	5500
02/11/2024	Boston College	W	74-63	8925
02/15/2024	Duke	W	61-56	8925



THE LAST TIME IN VIRGINIA TECH WOMEN'S BASKETBALL HISTORY

VIRGINIA TECH ATHLETE

VIRGINIA IECH AINLEIE	
Scored 20 points	24, Elizabeth Kitley vs. Boston College (2/11/24)
Scored 25 points	26, Georgia Amoore vs. Boston College (2/11/24)
Scored 30 points	34, Elizabeth Kitley vs. Duke (2/15/24)
Scored 35 points	35, Taylor Emery vs. Clemson (3/7/19)
Scored 40 points	42, Elizabeth Kitley vs. FGCU (3/18/22)
Two players scored 20 points	Elizabeth Kitley 24 & Georgia Amoore 26 vs. Boston College (2/11/24)
Three players scored 20 points	Elizabeth Kitley (25), Taylor Soule (24) & Kayana Traylor (22) at High Point (12/21/22)
Two players scored 25 points	Dara Mabrey (26) & Regan Magarity (30) at Boston College (2/3/19)
Five in double figures	vs. USC Upstate (11/14/22), Kayana Traylor (17), Elizabeth Kitley (13), Georgia Amoore (11) Taylor Soule (10), Ashley Owusu (10)
Six in double figures	vs. Pitt (12/31/23), Georgia Amoore (20), Matilda Ekh (16), Cayla King (11), Carleigh Wenzel (11), Liz Kitley (10), Olivia Summiel (10)
Seven or more in double figures	vs. Wagner (11/10/17), Taylor Emery (20), Aisha Sheppard (10), Kendyl Brooks (12), Regan Magarity 912), Michelle Berry (11), Rachel Camp (10), Alexis Jean (16)
100% on FG (min. of 7 attempts)	(7-for-7) Elizabeth Kitley vs. George Washington (12/1/20)
100% on 3FG (min. of 4 attempts)	at Rutgers (12/17/23), 4-4 Olivia Summiel
Made 5 3FG in a game	Georgia Amoore at Rutgers (12/17/23)
Made 6 3FG in a game	Georgia Amoore vs. Duke (3/4/23)
Made 7 3FG in a game	Matilda Ekh at Rutgers (12/17/23)
Made 8 or more 3FG in a game	vs. Mount St. Mary's (11/7/22), Cayla King (9)
Attempted 10 or more 3FG in a game	Cayla King (14) & Matilda Ekh (11) vs. Boston College (2/11/24)
100% on FT (min. 10 attempts)	vs. Louisville (3/5/23), Georgia Amoore (10-10)
Player had 15 rebounds	at UNC (2/4/24), Elizabeth Kitley (15)
Player had 20 rebounds	vs. Notre Dame (12/18/22), Elizabeth Kitley (20)
Two players with 10+ rebounds	vs. Boston College (2/11/24), Elizabeth Kitley (15) & Olivia Summiel (11)
Three players with 10+ rebounds	vs. Miami (3/3/23), D'asia Gregg (13), Elizabeth Kitley (10), Taylor Soule (10)
Four players with 10+ rebounds	vs. Mercer (2/22/86), Stephanie Green (10), Joyce Waddy (11), Michelle Bain (10), Susan Walvius (10)
Player had 10 assists	at NC State (2/8/24), Georgia Amoore (10)
Player had 15 assists	vs. HCU (11/16/23) Georgia Amoore (16)
Player blocked 5 shots	Elizabeth Kitley vs. Kansas (11/24/23)
Player blocked 6 or more shots	vs. LSU (3/31/23), Elizabeth Kitley (7)
Player had 5 steals	at Notre Dame (2/20/20), Taja Cole
Player had 6 steals	vs. High Point (12/16/17), Chanette Hicks
Player had 7 steals	vs. Louisville (2/9/17), Chanette Hicks
Player had 8 or more steals	vs. Radford (1221/16), Chanette Hicks (8)
Double-double with points & rebounds	Elizabeth Kitley 34-12 vs. Duke (2/15/24)
Double-double with points & assists	Georgia Amoore 12-10 at NC State (2/8/24)
Two players had double-doubles	at NC State (2/8/24), Elizabeth Kitley 25 & 13 rebounds and Georgia Amoore 12 & 10 assists
Three players had double-doubles	vs. Wichita State (12/21/19), Trinity Baptiste 14-10, Taja Cole 15-10 assists, Lydia Rivers 11-12
Recorded a triple-double	vs. Nebraska (12/1/22), Georgia Amoore 24-10-11

VIRGINIA TECH TEAM

Defeated an AP Top 5 team	72-61 at No. 3 NC State (2/8/24)
Defeated an AP Top 10 team	61-45 vs. No. 9 Duke (2/16/23)
Defeated an AP Top 25 team	84-74 vs. No. 12 Ohio State (3/27/23)
Defeated a ranked team at home	63-62 vs. No. 3 NC State (1/7/24)
Defeated a ranked team on road	72-61 at No. 3 NC State (2/8/24)
Defeated a ranked team at neutral site	84-74 vs. No. 12 Ohio State (3/27/23)
Unranked Hokies beat ranked opp	66-61 vs. No. 23 North Carolina (2/13/22)
Scored 100 or more points	105-36, vs. HCU (11/16/23)
Scored fewer than 50 points	46-63 at Duke (1/18/24)
Won an overtime game	70-61 (OT) at UNC (2/4/24)
Lost an overtime game	67-72 (OT) at Duke (1/12/20)

OPPOSING TEAM

Scored 100 or more points	62-107 at No. 13 Florida State (1/14/18)
Scored 49 points or fewer	41-91, vs. Pitt (12/31/23)
Unranked opp beat ranked Hokies	46-63 No. 14 VT lost at Duke (1/18/24)
Unranked Hokies heat ranked onn	66-61 vs. No. 23 North Carolina (2/13/22)

VIRGINIA TECH WOMEN'S BASKETBALL INDIVIDUAL RECORDS FOR A SINGLE GAME

INDIVIDUAL HIGHS

Most points scored	42, Elizabeth Kitley vs. FGCU (3/18/22)
Most points scored at home	34 (2x), last by Elizabeth Kitley vs. Duke (2/15/24)
Most points scored on the road	36, Brittany Cook at Miami (2/11/08)
Field goals made	17, Elizabeth Kitley at George Washington (11/11/21)
Field goals attempted	30, Renee Dennis vs. Memphis (2/7/87)
Most FG made without a miss	9 (2x), last by Nicole Jones vs. Fordham (1/2/1999)
3FG made	9, Cayla King vs. Mount St. Mary's (11/7/22)
3FG attempts	20, Aisha Sheppard vs. Notre Dame (1/21/21)
Free throws made	16, Amy Wetzel vs. Wisconsin (3/14/1998)
Free throws attempted	18, Nikki Davis at Miami (1/24/10)
Free throws made without a miss	13, Sue Logsdon vs. William & Mary (1/2/91)
Offensive rebounds (since 1987-88)	11, Utaha Drye vs. USC Upstate (2/2/09)
Defensive rebounds (since 1987-88)	17 (2x), last Elizabeth Kitley vs. Notre Dame (12/18/22)
Total rebounds	21 (4x), last by Elizabeth Kitley vs. Wake Forest (1/17/21)
Assists	16, Georgia Amoore, vs. HCU (11/16/23)
Turnovers	13, Sherry Banks vs. George Washington (1/21/97)
Steals	9, Taiqua Brittingham vs. Northwestern (12/22/83)
Blocks	9 (3x), last by Susan Walvius vs. FSU (1/4/86)
Minutes Played	54 (2x), last by Katie O'Connor & Amy Wetzel vs. Dayton (2/27/1999)

VIRGINIA TECH TEAM

Most points scored	117 at Mercer (2/16/87)
Most points combined	201 (2x), last at Dayton (1/18/97)
Most points scored at home	105 (4x), last vs. HCU (11/16/23)
Most points scored on the road	117 at Mercer (2/16/87)
Most points scored in a quarter	39 vs. Maryland Eastern Shore (12/6/17) in 3Q
Most points scored in a half	67 at Charleston (12/14/84) in 2H
Fewest points scored in a quarter	2 at Virginia (1/26/17) in 3Q
Fewest points scored in a half	8 (2x), last at Miami (2/5/15) in 1H
Fewest points combined	73 (2x), last at Boston College (1/5/12)
Largest margin of victory	69, vs. HCU (11/16/23)
Worst defeat	60, vs. Old Dominion (1/27/78)
Most points in a loss	90, at Clemson (12/29/84)
Fewest points scored	26, at Duke (1/16/13)
Fewest points allowed	24, vs. USC Upstate (11/14/22)
Most points allowed	108, vs. Old Dominion (1/27/78)
FG made	51, at Mercer (2/16/87)
FG attempted	94, vs. Appalachian State (11/17/79)
FG percentage	66.1 ,vs. Appalachian State (11/17/79)
3FG made	18, vs. Wichita State (12/21/19)
3FG attempted	39, vs. Notre Dame (1/21/21)
3FG made (both teams)	26, at NC State (1/24/21)
3FG attempted (both teams)	70, vs. USC Upstate (11/6/18)
Free throws made	43, vs. Yale (1/9/82)
Free throws attempted	58, vs. Yale (1/9/82)
Most FT made without a miss	20, vs. Duke (12/30/21)
Offensive rebounds (since 1987-88)	43, vs. Liberty (1/8/90)
Defensive rebounds (since 1987-88)	49, vs. Gardner-Webb (12/6/20)
Total rebounds	75, vs. Liberty (1/8/90)
Assists	38, at Mercer (2/16/87)
Fewest turnovers	6 (6x), last vs. Miami (1/11/24)
Most turnovers	46, at James Madison (2/16/78)
Steals	23, at Florida State (12/17/79)
Blocks	14, vs. East Tennessee State (12/21/92)

VIRGINIA TECH WOMEN'S BASKETBALL INDIVIDUAL RECORDS FOR A SINGLE ACC GAME

INDIVIDUAL HIGHS

Most points scored	36, Brittany Cook at Miami (2/11/08)
Most points scored at home	32 (2x), last by Aisha Sheppard vs. Virginia (2/23/20)
Most points scored on the road	36, Brittany Cook at Miami (2/11/08)
Field goals made	15 (3x), last by Elizabeth Kitley vs. Virginia (2/1/24)
Field goals attempted	28, Elizabeth Kitley at Duke (1/18/24)
Most FG made without a miss	7, Taijah Campbell vs. Virginia (2/28/2016)
3FG made	8 (2x), last by Aisha Sheppard vs. Virginia (2/23/20)
3FG attempts	20, Aisha Sheppard vs. Notre Dame (1/21/21)
Free throws made	14 (2x), last by Sidney Cook at Miami (2/21/2106)
Free throws attempted	18, Nikki Davis at Miami (1/24/10)
Free throws made without a miss	12, Dara Mabrey at North Carolina (2/9/20)
Offensive rebounds	10, (2x), last by LaTorri Hines-Allen vs. Clemson (2/3/12)
Defensive rebounds	17, Elizabeth Kitley vs. Notre Dame (12/18/22)
Total rebounds	21 (2x), last by Elizabeth Kitley vs. Wake Forest (1/17/21)
Assists	11 (3x), last by Georgia Amoore, vs. NC State (2/19/23)
Turnovers	8 (8x), last by Aisha Sheppard at Clemson (2/25/21)
Steals	7 (2x), last by Channette Hicks vs. Louisville (2/9/17)
Blocks	8, Elizabeth Kitley at Notre Dame (2/20/20)
Minutes Played	50, Carrie Mason at Florida State (2/19/2005)

VIRGINIA TECH TEAM

VII.C.II./. 12011 12/11	
Most points scored	102, at Syracuse (2/17/22)
Most points combined	181, at Boston College (2/3/19)
Most points scored at home	91, vs. Pitt (12/31/23)
Most points scored on the road	102, at Syracuse (2/17/22)
Most points scored in a quarter	34, vs. Florida State (2/12/23) in 1Q
Most points scored in a half	57, vs. Pitt (12/31/23) in 2H
Fewest points scored in a quarter	2, at Virginia (1/26/17) in 3Q
Fewest points scored in a half	8, at Miami (2/5/15) in 1H
Fewest points combined	73, at Boston College (1/5/12)
Largest margin of victory	50, vs. Pitt (12/31/23)
Worst defeat	50, at Duke (2/21/11)
Most points in a loss	87, at NC State (1/24/21)
Fewest points scored	26, at Duke (1/16/03)
Fewest points allowed	33 (2x), last vs. Boston College (1/3/16)
Most points allowed	107, at Florida State (1/14/18)
FG made	36 (2x), last at Syracuse (2/17/22)
FG attempted	88, at Florida State (2/19/05)
FG percentage	65.2, vs. Wake Forest (2/22/09)
3FG made	15 (2x), last vs. Pitt (12/10/20)
3FG attempted	39, vs. Notre Dame (1/21/21)
3FG made (both teams)	26, at NC State (1/24/21)
3FG attempted (both teams)	68, at Syracuse (2/1/18)
Free throws made	31, at Boston College (2/6/22)
Free throws attempted	34, vs. Wake Forest (1/23/15)
Most FT made without a miss	20, vs. Duke (12/30/21)
Offensive rebounds	28, vs. Clemson (2/3/12)
Defensive rebounds	39 (2x), last at Syracuse (2/17/22)
Total rebounds	59, at Clemson (1/2/15)
Assists	25, at Miami (2/11/08)
Fewest Turnovers	6 (2x), last vs. Wake Forest (1/16/17)
Steals	17 (3x), last vs. Maryland (2/4/08)
Blocks	10 (2x), last vs. Virginia (1/9/14)

GAME ONE: NO. 8 VT 94 - HIGH POINT 55

| Official Baskehal Box Soore - Final | High Point at Virginia Tech | 1 to 0.00 | 1 to 0.0

n g	nia Tech - 94		- 110	cord: 1-	3P	FT	Re	hou	ınds	Fo	uls					Blo	rke		Shoo	tina By Pe
NO.	Name		Min	M-A	M-A	M-A			тот	PF		TP	AS	то	ST	BS	BA	+/-	1st FG%	14-16
4	Rose Micheaux	F	26:11	3-5	0-0	0-0	2	6	8	3	0	6	0	5	0	1	0	22	3PT%	4-6
33	Elizabeth Kitley	С	25:33	12-17	0-0	3-3	5	6	11	2	2	27	2	3	0	2	0	35	FT%	6-7
5	Georgia Amoore	G	31:21	6-13	2-7	0-0	0	3	3	2	0	14	9	1	1	0	0	39	2 nd FG%	6-15
11	Matilda Ekh	G	28:03	4-8	3-7	4-5	0	5	5	2	5	15	1	0	1	0	0	31	3PT%	3-7
22	Cayla King	G	26:36	4-7	4-7	2-2	1	1	2	3	2	14	3	0	0	2	0	27	FT%	3-4
1	Carleigh Wenzel		18:46	3-4	1-2	0-0	0	1	1	2	2	7	0	1	0	4	0	12	ard FG%	8-17
20	Olivia Summiel		20:06	1-2	0-1	2-4	1	7	8	2	4	4	2	0	0	1	0	20	3PT%	3-8
13	Clara Strack		10:04	1-2	0-0	0-0	1	1	2	1	0	2	0	2	0	0	0	7	FT%	1-1
12	Samyha Suffren		03:17	0-0	0-0	2-2	1	0	1	2	1	2	0	0	0	0	0	0	4th FG%	7-13
10	Carys Baker		10:03	1-3	1-2	0-0	0	0	0	1	1	3	0	0	0	0	0	2	3PT%	
Tear	m						1	2	3			0		0					FT%	3-4
Tota	als			35-61	11-26	13-16	12	32	44	20	17	94	17	12	2	10	0	39	GM FG%	35-61
													Te	chni	cal	Foul	s::N	ONE	3PT%	11-26
																			FT%	13-16

	HPU	Hokies	Points from	HDII	Hokies			_		_	_
Biggest lead	0 (1 st 10:00)	41 (4 th 3:35)	Turnovers	11	TORIES	Perio					
Best Scoring Run	E(200 4-10)	10(15 2-15)		26	32		1st	2nd	3rd	4th	TOT
Lead Changes	3(2 4.10)	0 0.10	Second Chance		17	HPU	15	15	15	10	55
Times Tied		0	Fast Breaks	*	3	\vdash				_	
	00.00	20.44		46	18	Hokies	38	18	20	18	94
Time with Lead	00:00	39:41	Bench	15							

GAME TWO: NO. 8 VT 76 - NO. 3 IOWA 80

owa - 8	80																Officia	ls: Joe	Vaszily.	Tiara Cru	se. Brian
			Res	cord: 2-	n																
NO. N		_		FG	3P	FT	Re	boun	is F	ouls	ТР	AS	то	СТ	Blo	cks	+/-		Shootii	ng By P	eriod
	Name		Min	M-A	M-A	M-A	OR	DR T		FD				31	BS	BA		1 st	FG%	7-23	30.4
	Hannah Stuelke	F		6-8	0-0	0-0	1		1 5		12	0	2	1	0	1	7		3PT%	1-9	11.1
	Molly Davis		15:53	0-2	0-0	0-0	1		2 2		0	2	0	1	0	0	1		FT%	0-0	0
	Kate Martin	G		4-9	0-1	2-2	0		1 2		10	1	2	1	0	0	-4	2 nd	FG%	6-16	37.5
	Caitlin Clark	G	40:00	13-31	5-16	13-17	0	8				6	1	0	1	3	4		3PT%	0-6	0.0
	Gabbie Marshall	G		0-6	0-6	0-0	0		1 1		0	1	2	2	0	0	9		FT%	6-8	75
	Sydney Affolter		25:56	1-4	0-1	0-0	4				2	0	1	2	0	1	4	3 rd	FG%	6-16	37.5
	Sharon Goodman		22:34	2-4	0-0	0-0	2		3 3		4	0	2	0	0	1	-4	1	3PT%	3-5	60.0
4 K	Kylie Feuerbach		17:08	2-4	1-2	3-3	2		3 2	3	8	1	1	1	1	0	3		FT%	5-5	100
Team							5	6 1	1		0		1					4 th	FG%	9-13	69.2
Totals	3			28-68	6-26	18-22	15	32 4	7 1	3 24	80	11	12	8	2	6	4		3PT%	2-6	33.3
												Te	echn	ical	Fou	ls::N	ONE		FT%	7-9	77.8
																		GM	FG%	28-68	41.2
																			3PT%	6-26	23.1
'irginia	a Tech - 76		Rei	cord: 1-	1														FT%	6-26 18-22 Ball Rebi	23.1° 81.8° ounds: 2
				FG	3P	FT		oound		uls	TP	AS	то	ST	Blo		+/-		FT% Dead	18-22 Ball Rebi	81.8 ounds: 2 eriod
NO. N	Name		Min	FG M-A	3P M-A	M-A	OR	DR TO	T PF	FD				٠.	BS	ВА		1 st	FT% Dead Shootii FG%	18-22 Ball Rebi	81.8 ounds: 2 eriod 38.9
NO. N	Name Rose Micheaux	F	Min 07:03	FG M-A 0-1	3P M-A 0-0	M-A 0-0	OR 0	DR TO	r PF	FD 0	0	0	1	0	BS 0	BA O	-9	1 st	PT% Dead Shootii FG% 3PT%	18-22 Ball Rebi ng By Pi 7-18 3-9	81.8 ounds: 2 eriod 38.9 33.3
NO. N 4 R 33 E	Name Rose Micheaux Elizabeth Kitley	С	Min 07:03 39:39	FG M-A 0-1 7-16	3P M-A 0-0 0-0	M-A 0-0 2-2	OR 0 5	DR TO	0 1	FD 0	0	0	1 2	0	8S 0 3	0 0	-9 -4	1 st	FT% Dead Shootii FG% 3PT% FT%	18-22 Ball Rebo ng By Po 7-18 3-9 1-1	81.8 ounds: 2 eriod 38.9 33.3 100
NO. N 4 R 33 E 5 G	Name Rose Micheaux Elizabeth Kitley Georgia Amoore	C	Min 07:03 39:39 39:58	FG M-A 0-1 7-16 10-23	3P M-A 0-0 0-0 7-14	M-A 0-0 2-2 4-4	0 5 0	DR TO 1 1 11 16 1 1	0 1 3	0 6 4	0 16 31	0 3 3	1 2 3	0 1 0	0 3 0	0 0 0	-9 -4 -4	1 st	FT% Dead Shootii FG% 3PT% FT% FG%	18-22 Ball Rebi ng By Pi 7-18 3-9 1-1 4-14	81.8 ounds: 2 eriod 38.9 33.3 100 28.6
NO. N 4 R 33 E 5 G 11 N	Name Rose Micheaux Elizabeth Kitley Georgia Amoore Matilda Ekh	G G	Min 07:03 39:39 39:58 31:16	FG M-A 0-1 7-16 10-23 3-11	3P M-A 0-0 0-0 7-14 1-7	M-A 0-0 2-2 4-4 0-0	0 5 0 3	DR TO 1 1 11 16 1 1 4 7	0 1 3 4	0 6 4 4	0 16 31 7	0 3 3 3	1 2 3 1	0 1 0	0 3 0	0 0 0 0	-9 -4 -4 5	1 st 2 nd	Dead Shootii FG% 3PT% FG% 3PT%	18-22 Ball Rebi ng By Pi 7-18 3-9 1-1 4-14 2-7	81.8 punds: 2 punds:
NO. N 4 R 33 E 5 G 11 N 22 C	Name Rose Micheaux Elizabeth Kitley Georgia Amoore Matilda Ekh Cayla King	C	Min 07:03 39:39 39:58 31:16 17:41	FG M-A 0-1 7-16 10-23 3-11 2-9	3P M-A 0-0 0-0 7-14 1-7 2-6	M-A 0-0 2-2 4-4 0-0 0-0	0 5 0 3 0	DR TO 1 1 11 16 1 1 4 7 0 0	0 1 3 4 4	0 6 4 4	0 16 31 7 6	0 3 3 3	1 2 3 1 1	0 1 0 1 0	0 3 0 0	0 0 0 0	-9 -4 -4 5	1 st 2 nd	Dead Shootin FG% 3PT% FG% 3PT% FG% 5PT% FF%	18-22 Ball Rebi 7-18 3-9 1-1 4-14 2-7 4-5	81.8 punds: 2 eriod 38.9 33.3 100 28.6 28.6 80
NO. N 4 R 33 E 5 G 11 M 22 C 20 C	Name Rose Micheaux Elizabeth Kitley Georgia Amoore Matilda Ekh Cayla King Olivia Summiel	G G	Min 07:03 39:39 39:58 31:16 17:41 33:16	FG M-A 0-1 7-16 10-23 3-11 2-9 1-7	3P M-A 0-0 0-0 7-14 1-7 2-6 0-4	M-A 0-0 2-2 4-4 0-0 0-0 0-0	0R 0 5 0 3 0 1	DR TO 1 1 11 14 1 7 0 0 7 8	0 1 3 4 4 3	0 6 4 4 1	0 16 31 7 6	0 3 3 3 1 0	1 2 3 1 1 1	0 1 0 1 0	0 3 0 0 1	BA 0 0 0 0 0 1 1 1	-9 -4 -4 5 -2 -3	1 st 2 nd	PT% Dead Shootii FG% 3PT% FG% 3PT% FF% FF% FF%	18-22 Ball Rebi 7-18 3-9 1-1 4-14 2-7 4-5 6-18	81.8 bunds: 2 briod 38.9 33.3 100 28.6 80 33.3
NO. N 4 R 33 E 5 G 11 M 22 C 20 C	Name Rose Micheaux Elizabeth Kitley Georgia Amoore Matilda Ekh Cayla King Diivia Summiel Carleigh Wenzel	G G	Min 07:03 39:39 39:58 31:16 17:41 33:16 17:24	FG M-A 0-1 7-16 10-23 3-11 2-9 1-7 4-4	3P M-A 0-0 0-0 7-14 1-7 2-6 0-4 2-2	M-A 0-0 2-2 4-4 0-0 0-0 0-0 1-2	0R 0 5 0 3 0 1 0	DR TO 1 1 11 1 11 1 4 7 0 0 7 8 1 1	0 1 3 4 4 3 5	FD 0 6 4 4 1 1 2	0 16 31 7 6 2	0 3 3 3 1 0	1 2 3 1 1 1	0 1 0 1 0 0 0	0 3 0 0 1 1	BA 0 0 0 0 0 1 1 0 0	-9 -4 -4 5 -2 -3 7	1 st 2 nd	FT% Dead Shootin FG% 3PT% FG% 3PT% FT% FG% 3PT% FG% 3PT%	18-22 Ball Rebo 7-18 3-9 1-1 4-14 2-7 4-5 6-18 2-6	81.8 bunds: 2 briod 38.9 33.3 100 28.6 80 33.3 33.3 33.3
NO. N 4 R 33 E 5 G 11 M 22 C 20 C 1 C	Name Rose Micheaux Elizabeth Kitley Georgia Amoore Matilda Ekh Cayla King Divia Summiel Carleigh Wenzel Carys Baker	G G	Min 07:03 39:39 39:58 31:16 17:41 33:16 17:24 13:22	FG M-A 0-1 7-16 10-23 3-11 2-9 1-7 4-4 1-1	3P M-A 0-0 0-0 7-14 1-7 2-6 0-4 2-2 1-1	M-A 0-0 2-2 4-4 0-0 0-0 0-0 1-2 0-0	0 5 0 3 0 1 0 0 0	DR TO 1 1 11 14 1 1 4 7 0 0 0 7 8 1 1 1 0 0	0 1 3 4 4 3 5 4	FD 0 6 4 4 1 1 2 0	0 16 31 7 6 2 11 3	0 3 3 3 1 0 0	1 2 3 1 1 1 1 1 2	0 1 0 1 0 0 0	0 3 0 0 1 1 1 0	BA 0 0 0 0 0 1 1 0 0 0	-9 -4 -4 5 -2 -3 7 -10	1 st 2 nd	FT% Dead Shootin FG% 3PT% FG% 3PT% FT% FG% 3PT% FF% FF% FF% FF% FF% FF% FF% FF% FF% F	18-22 Ball Rebo 7-18 3-9 1-1 4-14 2-7 4-5 6-18 2-6 2-2	81.8 punds: 2 punds:
NO. N 4 R 33 E 5 G 11 M 22 C 20 C 1 C 10 C 13 C	Name Rose Micheaux Eizabeth Kitley Georgia Amoore Matilda Ekh Cayla King Dlivia Summiel Carleigh Wenzel Carys Baker Clara Strack	G G	Min 07:03 39:39 39:58 31:16 17:41 33:16 17:24	FG M-A 0-1 7-16 10-23 3-11 2-9 1-7 4-4	3P M-A 0-0 0-0 7-14 1-7 2-6 0-4 2-2	M-A 0-0 2-2 4-4 0-0 0-0 0-0 1-2	0 5 0 3 0 1 0 0	DR TO 1 1 11 1 11 1 1 4 7 0 0 7 8 1 1 0 0 0 1	0 1 3 4 4 3 5	FD 0 6 4 4 1 1 2	0 16 31 7 6 2 11 3	0 3 3 3 1 0	1 2 3 1 1 1 1 2 0	0 1 0 1 0 0 0	0 3 0 0 1 1	BA 0 0 0 0 0 1 1 0 0	-9 -4 -4 5 -2 -3 7	1 st 2 nd 3 rd	FT% Dead Shootii FG% 3PT% FG% 3PT% FT% FG% 3PT% FG% 3PT% FG% FF% FG%	18-22 Ball Rebi 7-18 3-9 1-1 4-14 2-7 4-5 6-18 2-6 2-2 11-22	81.8* bunds: 2 eriod 38.9* 33.3* 100* 28.6* 80* 33.3* 100* 50.0*
NO. N 4 R 33 E 5 G 11 M 22 C 20 C 1 C 10 C 13 C	Name Rose Micheaux Elizabeth Kitley Georgia Amoore Matilda Ekh Cayla King Dilvia Summiel Carleigh Wenzel Carys Baker Clara Strack	G G	Min 07:03 39:39 39:58 31:16 17:41 33:16 17:24 13:22	FG M-A 0-1 7-16 10-23 3-11 2-9 1-7 4-4 1-1 0-0	3P M-A 0-0 0-0 7-14 1-7 2-6 0-4 2-2 1-1 0-0	M-A 0-0 2-2 4-4 0-0 0-0 1-2 0-0 0-0	OR 0 5 0 3 0 1 0 0 1 3	DR TO 1 1 1 11 16 1 1 4 7 0 0 0 7 8 1 1 1 0 0 0 0 1 2 5	0 1 3 4 4 3 5 4 0	0 6 4 4 1 1 2 0	0 16 31 7 6 2 11 3 0	0 3 3 3 1 0 0 0	1 2 3 1 1 1 1 1 2 0	0 1 0 1 0 0 0 0	BS 0 3 0 0 1 1 1 0 0 0	BA 0 0 0 0 1 1 0 0 0 0	-9 -4 -4 5 -2 -3 7 -10	1 st 2 nd 3 rd	FT% Dead Shootii FG% 3PT% FF% 5P% FF% FG% 3PT% FF% FG% 3PT% FG% 3PT%	18-22 Ball Rebi 7-18 3-9 1-1 4-14 2-7 4-5 6-18 2-6 2-2 11-22 6-12	81.8* bunds: 2 eriod 38.9* 33.3* 100* 28.6* 80* 33.3* 100* 50.0* 50.0*
NO. N 4 R 33 E 5 G 11 M 22 C 20 C 1 C 10 C 13 C	Name Rose Micheaux Elizabeth Kitley Georgia Amoore Matilda Ekh Cayla King Dilvia Summiel Carleigh Wenzel Carys Baker Clara Strack	G G	Min 07:03 39:39 39:58 31:16 17:41 33:16 17:24 13:22	FG M-A 0-1 7-16 10-23 3-11 2-9 1-7 4-4 1-1	3P M-A 0-0 0-0 7-14 1-7 2-6 0-4 2-2 1-1	M-A 0-0 2-2 4-4 0-0 0-0 1-2 0-0 0-0	OR 0 5 0 3 0 1 0 0 1 3	DR TO 1 1 11 1 11 1 1 4 7 0 0 7 8 1 1 0 0 0 1	0 1 3 4 4 3 5 4 0	FD 0 6 4 4 1 1 2 0	0 16 31 7 6 2 11 3	0 3 3 3 1 0 0 0 0	1 2 3 1 1 1 1 2 0 0	0 1 0 1 0 0 0 0 0	BS 0 3 0 0 1 1 1 0 0 0	BA 0 0 0 0 1 1 0 0 0 0 0	-9 -4 -4 5 -2 -3 7 -10 0	1 st 2 nd 3 rd	FT% Dead Shootii FG% 3PT% FT% FF%	18-22 Ball Rebi ring By Pr 7-18 3-9 1-1 4-14 2-7 4-5 6-18 2-6 2-2 11-22 6-12 0-0	81.8' punds: 2 punds:
NO. N 4 R 33 E 5 G 11 M 22 C 20 C 1 C 10 C 13 C	Name Rose Micheaux Elizabeth Kitley Georgia Amoore Matilda Ekh Cayla King Dilvia Summiel Carleigh Wenzel Carys Baker Clara Strack	G G	Min 07:03 39:39 39:58 31:16 17:41 33:16 17:24 13:22	FG M-A 0-1 7-16 10-23 3-11 2-9 1-7 4-4 1-1 0-0	3P M-A 0-0 0-0 7-14 1-7 2-6 0-4 2-2 1-1 0-0	M-A 0-0 2-2 4-4 0-0 0-0 1-2 0-0 0-0	OR 0 5 0 3 0 1 0 0 1 3	DR TO 1 1 1 11 16 1 1 4 7 0 0 0 7 8 1 1 1 0 0 0 0 1 2 5	0 1 3 4 4 3 5 4 0	0 6 4 4 1 1 2 0	0 16 31 7 6 2 11 3 0	0 3 3 3 1 0 0 0 0	1 2 3 1 1 1 1 2 0 0	0 1 0 1 0 0 0 0 0	BS 0 3 0 0 1 1 1 0 0 0	BA 0 0 0 0 1 1 0 0 0 0	-9 -4 -4 5 -2 -3 7 -10 0	1 st 2 nd 3 rd 4 th	FT% Dead Shootin FG% 3PT% FF% FG% 3PT% FG% 5PT% FG% 5PT% FG%	18-22 Ball Rebi ng By Pi 7-18 3-9 1-1 4-14 2-7 4-5 6-18 2-6 2-2 11-22 6-12 0-0 28-72	81.8' punds: 2 punds:
NO. N 4 R 33 E 5 G 11 M 22 C 20 C 1 C 10 C 13 C	Name Rose Micheaux Elizabeth Kitley Georgia Amoore Matilda Ekh Cayla King Dilvia Summiel Carleigh Wenzel Carys Baker Clara Strack	G G	Min 07:03 39:39 39:58 31:16 17:41 33:16 17:24 13:22	FG M-A 0-1 7-16 10-23 3-11 2-9 1-7 4-4 1-1 0-0	3P M-A 0-0 0-0 7-14 1-7 2-6 0-4 2-2 1-1 0-0	M-A 0-0 2-2 4-4 0-0 0-0 1-2 0-0 0-0	OR 0 5 0 3 0 1 0 0 1 3	DR TO 1 1 1 11 16 1 1 4 7 0 0 0 7 8 1 1 1 0 0 0 0 1 2 5	0 1 3 4 4 3 5 4 0	0 6 4 4 1 1 2 0	0 16 31 7 6 2 11 3 0	0 3 3 3 1 0 0 0 0	1 2 3 1 1 1 1 2 0 0	0 1 0 1 0 0 0 0 0	BS 0 3 0 0 1 1 1 0 0 0	BA 0 0 0 0 1 1 0 0 0 0 0	-9 -4 -4 5 -2 -3 7 -10 0	2 nd 3 rd 4 th	FT% Dead Shootin FG% 3PT% FF% FG% 3PT% FF% FF% FF% FF% FF% FF% FF% FF% FF% F	18-22 Ball Rebi 7-18 3-9 1-1 4-14 2-7 4-5 6-18 2-6 2-2 11-22 6-12 0-0 28-72 13-34	81.8* punds: 2 eriod 38.9* 33.3* 100* 28.6* 80* 33.3* 100* 50.0* 50.0* 0* 38.9* 38.2*
NO. N 4 R 33 E 5 G 11 M 22 C 20 C 1 C 10 C 13 C	Name Rose Micheaux Elizabeth Kitley Georgia Amoore Matilda Ekh Cayla King Dilvia Summiel Carleigh Wenzel Carys Baker Clara Strack	G G	Min 07:03 39:39 39:58 31:16 17:41 33:16 17:24 13:22	FG M-A 0-1 7-16 10-23 3-11 2-9 1-7 4-4 1-1 0-0	3P M-A 0-0 0-0 7-14 1-7 2-6 0-4 2-2 1-1 0-0	M-A 0-0 2-2 4-4 0-0 0-0 1-2 0-0 0-0	OR 0 5 0 3 0 1 0 0 1 3	DR TO 1 1 1 11 16 1 1 4 7 0 0 0 7 8 1 1 1 0 0 0 0 1 2 5	0 1 3 4 4 3 5 4 0	0 6 4 4 1 1 2 0	0 16 31 7 6 2 11 3 0	0 3 3 3 1 0 0 0 0	1 2 3 1 1 1 1 2 0 0	0 1 0 1 0 0 0 0 0	BS 0 3 0 0 1 1 1 0 0 0	BA 0 0 0 0 1 1 0 0 0 0 0	-9 -4 -4 5 -2 -3 7 -10 0	2 nd 3 rd 4 th	FT% Dead Shootii FG% 3PT% FF% FG% 3PT% FT% FG% 3PT% FT% FG% 3PT% FF% FG% 3PT% FF% FG% 5PT% FF%	18-22 Ball Rebi ng By Pi 7-18 3-9 1-1 4-14 2-7 4-5 6-18 2-6 2-2 11-22 6-12 0-0 28-72	81.8's support of the state of



GAME THREE: NO. 9 VT 105 - HCU 36

NC	'дд					Hou	ton /16/23	Baskett Christ Cassell C 23-24 W	tian :	at V	irgin acksbu	ia Te	ech								uration: 1 dance: 4,
loue	ton Christian - 3	is.	D.	cord: 1-	3										Off	licials:	Mark F	Resch,	Ashlee G	ioode, Kels	ey Reyn
1003	ion omistion - o			FG	3P	FT	Reb	ounds	Fo	uls	II				Blo	cks			Shootii	ng By P	eriod
NO.	Name		Min	M-A	M-A	M-A	OR D	R TOT	PF	FD	TP	AS	то	ST	BS	BA	+/-	1st	FG%	6-14	42.99
11	Jo Oly	F	22:06	0-5	0-0	0-0	1 () 1	3	0	0	1	1	0	0	3	-44		3PT%	2-4	50.0
12	Amy Cotton	F	21:43	1-3	0-1	2-2	1 1	2	1	1	4	1	2	1	0	1	-40		FT%	2-2	100
14	N'Denasija Co	ollins F	21:44	2-10	1-1	2-2	0 0	0 (0	1	7	0	2	0	0	1	-44	2 nd	FG%	3-19	15.8
0	Enya Maguire		26:56	5-13	3-10	0-0	0 1	1	0	2	13	0	0	1	0	1	-40		3PT%	1-6	16.7
5	Kennedy Wils	on G	23:09	1-8	0-2	0-2	0 0		2	1	2	1	0	0	0	2	-44		FT%	0-0	0
10	Hannah Fields	3	17:30	1-4	0-1	0-0	0 2	2 2	3	2	2	0	1	0	0	2	-38	3rd	FG%	2-15	13.3
3	Erin Maguire		16:51	0-3	0-1	0-0	1 (1	0	0	0	1	0	0	0	-25	Ľ	3PT%	0-4	0.0
	Tove Caesar		09:24		0-2	0-0	1 (1	0	0	0	0	0	0	1	-29	1	FT%	2-2	100
22	Makolla Baga		09:36		0-0	0-0	0 (0	0	0	1	1	0	0	0	-9	4 th	FG%	2-10	20.0
40	Elizabeth Mat	adi	21:15		0-0	0-0	1 1		4	1	6	0	2	0	1	0	-29	T.	3PT%	1-4	25.0
23	Lyric Barr		09:46	0-0	0-0	2-2	0 2	2 2	0	1	2	0	0	0	0	0	-3		FT%	2-4	50
Tear	n						2 5	7			0		0					GM	IFG%	13-58	22.4
Tota	ils			13-58	4-18	6-8	7 1	2 19	15	9	36	4	10	2	1	11	-69		3PT%	4-18	22.2
				•																6-8	75.0
/irgir	nia Tech - 105		R	cord: 2-	1 3P	FT	Re	bound	ls F	ouls	3				DI	ls::N	ONE			Ball Reb	ounds: 2
	nia Tech - 105		Min			FT M-A		bound DR TO		ouls				ST	DI	ocks	+/-	1st	Dead	Ball Reb	ounds: 2
		ıx F	Min	FG	3P				T PI	FE	TP				. Bi	ocks		1 st	Dead Shootii	Ball Reb	eriod 66.7
NO.	Name		Min 16:44	FG M-A	3P M-A	M-A	OR	DR TO	T PI	2 FD	12	AS	тс	ST	. Bl	ocks BA	+/-	1 st	Dead Shootii FG%	Ball Rebo	eriod 66.7 ⁴ 50.0 ⁶
NO.	Name Rose Micheau	y C	Min 16:44 21:26	FG M-A 6-7	3P M-A 0-0	M-A 0-2	OR 3	DR TO	OT PI	2 4	12	AS 2	TC	ST 0	BI BS	ocks BA	+/-	ľ	Shootii FG% 3PT%	ng By Pi 12-18 4-8	eriod 66.7 ⁴ 50.0 ⁶
NO. 4 33	Name Rose Micheau Elizabeth Kitle	y C	Min 16:44 21:26 27:26	FG M-A 6-7 9-14	3P M-A 0-0 1-2	M-A 0-2 4-4	OR 3 2	3 6 4 6	6 0 6 1 2 0	2 4	12 23	2 2	0 0	0 0	. Ble BS	ocks BA 0	+/- 38 38	ľ	Shootin FG% 3PT% FT%	ng By Pr 12-18 4-8 2-2	eriod 66.7 ⁴ 50.0 ⁴ 100 ⁴ 60.0 ⁴
NO. 4 33 5 11	Name Rose Micheau Elizabeth Kitle Georgia Amoo	y Core G	Min 16:44 21:26 27:26 24:33	FG M-A 6-7 9-14 4-8	3P M-A 0-0 1-2 2-5	M-A 0-2 4-4 0-0	OR 3 2 0	3 6 4 6 2 2	DT PI	4 0 1 0	12 23 10	2 2 16	0 0 1	0 0 0	. Ble BS	OCKS BA 0 1	+/- 38 38 53	ľ	Shootii FG% 3PT% FT%	ng By Pe 12-18 4-8 2-2 12-20	eriod 66.7° 50.0° 100° 60.0°
NO. 4 33 5 11 22	Name Rose Micheau Elizabeth Kitle Georgia Amoo Matilda Ekh	y Core G	Min 16:44 21:26 27:26 24:33	FG M-A 6-7 9-14 4-8 4-7	3P M-A 0-0 1-2 2-5 3-6	M-A 0-2 4-4 0-0 0-0	3 2 0	DR TO 3 6 4 6 2 2 7 7	5 0 6 1 2 0 7 0	4 0 1 0	12 23 10 11	2 2 16 2	0 0 1	0 0 0 0	BI BS	0 1 0 0	+/- 38 38 53 52	2 nd	Shootii FG% 3PT% FT% FG% 3PT%	ng By Pr 12-18 4-8 2-2 12-20 3-8	eriod 66.7 ⁴ 50.0 ⁶ 100 ⁶ 60.0 ⁷ 37.5 ⁶
NO. 4 33 5 11 22 20 1	Name Rose Micheau Elizabeth Kitle Georgia Amoo Matilda Ekh Cayla King Olivia Summie Carleigh Wenz	y Core G G G	Min 16:44 21:26 27:26 24:33 22:53 14:47 25:28	FG M-A 6-7 9-14 4-8 4-7 4-9 0-1 1-2	3P M-A 0-0 1-2 2-5 3-6 3-8 0-1 1-2	M-A 0-2 4-4 0-0 0-0 0-0 0-0 2-2	OR 3 2 0 0 1 0 0 0 0	3 6 4 6 2 2 7 7 0 1 5 5 6 6	6 0 6 1 2 0 7 0 1 1 5 2 6 0	4 0 1 0 1 0 2	12 23 10 11 11 0 5	2 2 16 2 0 1	0 0 1 1 0 1 2	0 0 0 0 0 0 0	1 2 0 2 2 0 1	0 1 0 0 0 0 0 0 0	+/- 38 38 53 52 37 13 39	2 nd	Shootii FG% 3PT% FT% FG% 3PT% FT%	ng By Pe 12-18 4-8 2-2 12-20 3-8 4-5	eriod 66.7 ¹ 50.0 ¹ 100 ¹ 60.0 ¹ 37.5 ¹ 80 ¹ 83.3 ¹
NO. 4 33 5 11 22 20 1 13	Name Rose Micheau Elizabeth Kitle Georgia Amoc Matilda Ekh Cayla King Olivia Summie Carleigh Wenz Clara Strack	y Core G G G	Min 16:44 21:26 27:26 24:33 22:53 14:47 25:28 19:55	FG M-A 6-7 9-14 4-8 4-7 4-9 0-1 1-2 8-9	3P M-A 0-0 1-2 2-5 3-6 3-8 0-1 1-2 0-0	M-A 0-2 4-4 0-0 0-0 0-0 0-0 2-2 3-3	OR 3 2 0 0 1 0 0 4	DR TO 3 6 4 6 2 2 7 7 0 1 5 5 6 6 4 8	OT PI 6 0 6 1 2 0 7 0 1 1 5 2 6 0 8 1	4 0 1 0 0 2 3	12 23 10 11 11 0 5	2 2 16 2 0 1 1	0 0 1 1 0 1 2	0 0 0 0 0 0 0	. Bl. BS 1 2 0 2 2 0 1 2	0 1 0 0 0 0 0 0 0 0	+/- 38 38 53 52 37 13 39 32	2 nd	Dead Shootii FG% 3PT% FT% 3PT% FT% FT%	ng By Po 12-18 4-8 2-2 12-20 3-8 4-5 10-12	eriod 66.7 ¹ 50.0 ¹ 100 ² 60.0 ¹ 37.5 ¹ 80 ² 83.3 ¹ 66.7 ¹
NO. 4 33 5 11 22 20 1 13 10	Name Rose Micheau Elizabeth Kitle Georgia Amod Matilda Ekh Cayla King Olivia Summie Carleigh Wenz Clara Strack Carys Baker	y Core G G G G	Min 16:44 21:26 27:26 24:33 22:53 14:47 25:28 19:55 14:01	FG M-A 6-7 9-14 4-8 4-7 4-9 0-1 1-2 8-9 2-3	3P M-A 0-0 1-2 2-5 3-6 3-8 0-1 1-2 0-0 2-3	M-A 0-2 4-4 0-0 0-0 0-0 0-0 2-2 3-3 2-2	0R 3 2 0 0 1 0 0 4 0	DR TO 3 6 4 6 2 2 7 7 0 1 5 5 6 6 4 8 1 1	OT PI 6 0 6 1 2 0 7 0 1 1 5 2 6 0 8 1 1 2	4 4 0 1 0 1 0 2 3	12 23 10 11 11 0 5 19 8	2 2 16 2 0 1 1 1	0 0 0 1 1 0 1 2 2	0 0 0 0 0 0 0 0 0 0	BI BS 1 2 0 2 2 0 1 2 1	0 1 0 0 0 0 0 0 0 0 0 0 0 0 0 0 0 0 0 0	+/- 38 38 53 52 37 13 39 32 20	2 nd	Dead Shootin FG% 3PT% FT% 3PT% FT% FG% 3PT%	Ball Rebo ng By Po 12-18 4-8 2-2 12-20 3-8 4-5 10-12 2-3	eriod 66.7' 50.0' 100' 60.0' 37.5' 80' 83.3' 66.7' 83.3'
NO. 4 33 5 11 22 20 1 13 10 12	Name Rose Micheau Elizabeth Kitle Georgia Amoo Matilda Ekh Cayla King Olivia Summie Carleigh Wenz Clara Strack Carys Baker Samyha Suffre	y Core G G G G	Min 16:44 21:26 27:26 24:33 22:53 14:47 25:28 19:55	FG M-A 6-7 9-14 4-8 4-7 4-9 0-1 1-2 8-9	3P M-A 0-0 1-2 2-5 3-6 3-8 0-1 1-2 0-0	M-A 0-2 4-4 0-0 0-0 0-0 0-0 2-2 3-3	OR 3 2 0 0 1 0 0 4 0 0 0	DR TO 3 6 4 6 2 2 7 7 0 1 5 5 6 6 4 8 1 1 3 3	OT PI 6 0 6 1 2 0 7 0 1 1 1 2 6 0 8 1 1 2 8 2 8 3 8 4 8 4 8 5 8 6 8 7 8 7 8 7 8 7 8 7 8 7 8 7 8 7	4 4 0 1 0 1 0 2 3	12 23 10 11 11 0 5 19 8 6	2 2 16 2 0 1 1	0 0 1 1 0 1 2 2 0	0 0 0 0 0 0 0	. Bl. BS 1 2 0 2 2 0 1 2	0 1 0 0 0 0 0 0 0 0	+/- 38 38 53 52 37 13 39 32	2 nd	Dead Shootin FG% 3PT% FT% 3PT% FT% FG% 3PT% FF%	ng By Pr 12-18 4-8 2-2 12-20 3-8 4-5 10-12 2-3 5-6 6-12 3-8	eriod 66.7' 50.0' 100' 80.0' 83.3' 66.7' 83.3' 50.0' 37.5'
NO. 4 33 5 11 22 20 1 13 10 12 Tear	Name Rose Micheau Elizabeth Kitle Georgia Amoo Matilda Ekh Cayla King Olivia Summie Carleigh Wenz Clara Strack Carys Baker Samyha Suffre	y Core G G G G	Min 16:44 21:26 27:26 24:33 22:53 14:47 25:28 19:55 14:01	FG M-A 6-7 9-14 4-8 4-7 4-9 0-1 1-2 8-9 2-3 2-2	3P M-A 0-0 1-2 2-5 3-6 3-8 0-1 1-2 0-0 2-3 0-0	M-A 0-2 4-4 0-0 0-0 0-0 0-0 2-2 3-3 2-2 2-2	OR 3 2 0 0 1 1 0 0 4 0 0 0 2	DR TO 3 6 4 6 2 2 7 7 0 1 5 5 6 6 4 8 1 1 3 3	OT PI G 0 G 1 PI G 0 G 1 1 1 1 1 1 1 1 1 2 0 0 1 1 1 1 1 1 1 1 1 1 1 1 1	2 4 0 0 1 1 0 2 3 3 1 1 2	12 23 10 11 11 0 5 19 8 6	2 2 16 2 0 1 1 1 1 0	0 0 0 1 1 0 1 2 2 0 1	0 0 0 0 0 0 0 0 1 0 0 0	Bli BSS 1 2 0 2 2 2 0 1 2 1 0	0 1 0 0 0 0 0 0 0 0 0 0 0 0 0 0 0 0 0 0	+/- 38 38 53 52 37 13 39 32 20 23	2 nd 3 rd	Shootii FG% 3PT% FT% 3PT% FG% 3PT% FG% 3PT% FG% 3PT% FG% 3PT% FG%	Ball Rebi ng By Pr 12-18 4-8 2-2 12-20 3-8 4-5 10-12 2-3 5-6 6-12 3-8 2-2	eriod 66.7' 50.0' 100' 80.0' 83.3' 66.7' 83.3' 50.0' 37.5'
NO. 4 33 5 11 22 20 1 13 10 12	Name Rose Micheau Elizabeth Kitle Georgia Amoo Matilda Ekh Cayla King Olivia Summie Carleigh Wenz Clara Strack Carys Baker Samyha Suffre	y Core G G G G	Min 16:44 21:26 27:26 24:33 22:53 14:47 25:28 19:55 14:01	FG M-A 6-7 9-14 4-8 4-7 4-9 0-1 1-2 8-9 2-3	3P M-A 0-0 1-2 2-5 3-6 3-8 0-1 1-2 0-0 2-3	M-A 0-2 4-4 0-0 0-0 0-0 0-0 2-2 3-3 2-2	OR 3 2 0 0 1 1 0 0 4 0 0 0 2	DR TO 3 6 4 6 2 2 7 7 0 1 5 5 6 6 4 8 1 1 3 3	OT PI G 0 G 1 PI G 0 G 1 1 1 1 1 1 1 1 1 2 0 0 1 1 1 1 1 1 1 1 1 1 1 1 1	2 4 0 0 1 1 0 2 3 3 1 1 2	12 23 10 11 11 0 5 19 8 6	2 2 166 2 0 1 1 1 0 1 1 0 1	0 0 0 1 1 0 1 2 2 0 1 0 8	0 STT 0 0 0 0 0 0 0 1 0 0 0 1 1 2	Bli BS 1 2 0 2 2 0 1 2 1 0 0	0 1 0 0 0 0 0 0 0	+/- 38 38 53 52 37 13 39 32 20 23	2 nd 3 rd	Shootin FG% 3PT% FT% 3PT% FG% 3PT% FG% 3PT% FG% 3PT% FT%	ng By Pr 12-18 4-8 2-2 12-20 3-8 4-5 10-12 2-3 5-6 6-12 3-8 2-2 40-62	eriod 66.7' 50.0' 100' 87.5' 80.0' 83.3' 50.0' 37.5' 100' 64.5'
NO. 4 33 5 11 22 20 1 13 10 12 Tear	Name Rose Micheau Elizabeth Kitle Georgia Amoo Matilda Ekh Cayla King Olivia Summie Carleigh Wenz Clara Strack Carys Baker Samyha Suffre	y Core G G G G	Min 16:44 21:26 27:26 24:33 22:53 14:47 25:28 19:55 14:01	FG M-A 6-7 9-14 4-8 4-7 4-9 0-1 1-2 8-9 2-3 2-2	3P M-A 0-0 1-2 2-5 3-6 3-8 0-1 1-2 0-0 2-3 0-0	M-A 0-2 4-4 0-0 0-0 0-0 0-0 2-2 3-3 2-2 2-2	OR 3 2 0 0 1 1 0 0 4 0 0 0 2	DR TO 3 6 4 6 2 2 7 7 0 1 5 5 6 6 4 8 1 1 3 3	OT PI G 0 G 1 PI G 0 G 1 1 1 1 1 1 1 1 1 2 0 0 1 1 1 1 1 1 1 1 1 1 1 1 1	2 4 0 0 1 1 0 2 3 3 1 1 2	12 23 10 11 11 0 5 19 8 6	2 2 166 2 0 1 1 1 0 1 1 0 1	0 0 0 1 1 0 1 2 2 0 1 0 8	0 STT 0 0 0 0 0 0 0 1 0 0 0 1 1 2	Bli BS 1 2 0 2 2 0 1 2 1 0 0	0 1 0 0 0 0 0 0 0 0 0 0 0 0 0 0 0 0 0 0	+/- 38 38 53 52 37 13 39 32 20 23	2 nd 3 rd	Dead Shootin FG% 3PT%	Ball Rebs ng By Pr 12-18 4-8 2-2 12-20 3-8 4-5 10-12 2-3 5-6 6-12 3-8 2-2 40-62 12-27	eriod 66.7' 50.0' 100' 87.5' 80' 83.3' 50.0' 37.5' 100' 64.5' 44.4'
NO. 4 33 5 11 22 20 1 13 10 12 Tear	Name Rose Micheau Elizabeth Kitle Georgia Amoo Matilda Ekh Cayla King Olivia Summie Carleigh Wenz Clara Strack Carys Baker Samyha Suffre	y Core G G G G	Min 16:44 21:26 27:26 24:33 22:53 14:47 25:28 19:55 14:01	FG M-A 6-7 9-14 4-8 4-7 4-9 0-1 1-2 8-9 2-3 2-2	3P M-A 0-0 1-2 2-5 3-6 3-8 0-1 1-2 0-0 2-3 0-0	M-A 0-2 4-4 0-0 0-0 0-0 0-0 2-2 3-3 2-2 2-2	OR 3 2 0 0 1 1 0 0 4 0 0 0 2	DR TO 3 6 4 6 2 2 7 7 0 1 5 5 6 6 4 8 1 1 3 3	OT PI G 0 G 1 PI G 0 G 1 1 1 1 1 1 1 1 1 2 0 0 1 1 1 1 1 1 1 1 1 1 1 1 1	2 4 0 0 1 1 0 2 3 3 1 1 2	12 23 10 11 11 0 5 19 8 6	2 2 166 2 0 1 1 1 0 1 1 0 1	0 0 0 1 1 0 1 2 2 0 1 0 8	0 STT 0 0 0 0 0 0 0 1 0 0 0 1 1 2	Bli BS 1 2 0 2 2 0 1 2 1 0 0	0 1 0 0 0 0 0 0 0	+/- 38 38 53 52 37 13 39 32 20 23	2 nd 3 rd	Dead Shootin FG% 3PT% FT% 3PT% FG% 3PT% FT% FG% 3PT% FG% 3PT% FG% 3PT% FFG% 3PT% FFG% 3PT% FFG% 3PT% FFG% 3PT% FFG% 3PT%	Ball Rebs ng By Pr 12-18 4-8 2-2 12-20 3-8 4-5 10-12 2-3 5-6 6-12 3-8 2-2 40-62 12-27 13-15	eriod 66.7' 50.0' 100' 87.5' 80' 83.3' 66.7' 83.3' 50.0' 37.5' 100' 64.5' 44.4' 86.7'
NO. 4 33 5 11 22 20 1 13 10 12 Tear	Name Rose Micheau Elizabeth Kitle Georgia Amoo Matilda Ekh Cayla King Olivia Summie Carleigh Wenz Clara Strack Carys Baker Samyha Suffre	y Core G G G G	Min 16:44 21:26 27:26 24:33 22:53 14:47 25:28 19:55 14:01 12:47	FG M-A 6-7 9-14 4-8 4-7 4-9 0-1 1-2 8-9 2-3 2-2 40-62	3P M-A 0-0 1-2 2-5 3-6 3-8 0-1 1-2 0-0 2-3 0-0	M-A 0-2 4-4 0-0 0-0 0-0 0-0 2-2 3-3 2-2 2-2	OR 3 2 0 0 1 1 0 0 4 0 0 0 2	DR TO 3 6 4 6 2 2 7 7 0 1 5 5 6 6 4 8 1 1 3 3	OT PI G 0 G 1 PI G 0 G 1 1 1 1 1 1 1 1 1 2 0 0 1 1 1 1 1 1 1 1 1 1 1 1 1	2 4 0 0 1 1 0 2 3 3 1 1 2	12 23 10 11 11 0 5 19 8 6	2 2 166 2 0 1 1 1 0 1 1 0 1	0 0 0 1 1 0 1 2 2 0 1 0 8	0 STT 0 0 0 0 0 0 0 1 0 0 0 1 1 2	Bli BS 1 2 0 2 2 0 1 2 1 0 0	0 1 0 0 0 0 0 0 0	+/- 38 38 53 52 37 13 39 32 20 23	2 nd 3 rd	Dead Shootin FG% 3PT% FT% 3PT% FG% 3PT% FT% FG% 3PT% FG% 3PT% FG% 3PT% FFG% 3PT% FFG% 3PT% FFG% 3PT% FFG% 3PT% FFG% 3PT%	Ball Rebs ng By Pr 12-18 4-8 2-2 12-20 3-8 4-5 10-12 2-3 5-6 6-12 3-8 2-2 40-62 12-27	eriod 66.75 50.05 1005 60.05 37.55 805 83.35 66.75 83.35 1005 64.55 44.45 86.75
NO. 4 33 5 11 22 20 1 13 10 12 Tear	Name Rose Micheau Elizabeth Kitle Georgia Amoc Matilida Ekh Cayla King Olivia Summie Carleigh Wenz Clara Strack Carys Baker Samyha Suffre	y Core G G G G Sel zel	Min 16:44 21:26 27:26 24:33 22:53 14:47 25:28 19:55 14:01 12:47	FG M-A 6-7 9-14 4-8 4-7 4-9 0-1 1-2 8-9 2-3 2-2 40-62	3P M-A 0-0 1-2 2-5 3-6 3-8 0-1 1-2 0-0 2-3 0-0	M-A 0-2 4-4 0-0 0-0 0-0 0-0 2-2 3-3 2-2 2-2	OR 3 2 0 0 1 0 0 4 0 0 2 2 5 12	DR TO 3 6 4 6 2 2 7 7 0 1 5 5 6 6 4 8 1 1 3 3	PP	4 4 0 0 1 0 2 3 3 1 1 1 1	12 23 10 11 11 11 0 5 19 8 6 0	2 2 16 2 0 1 1 1 0 1 Te	0 0 0 1 1 0 1 2 2 0 1 0 1 8	0 ST 0 0 0 0 0 0 0 0 1 0 0 0 1 2 2 iical	Bloss 1 2 0 2 2 0 1 1 2 1 0 0 111 Four	0 1 0 0 0 0 0 0 0	+/- 38 38 53 52 37 13 39 32 20 23	2 nd 3 rd	Dead Shootin FG% 3PT% FT% 3PT% FG% 3PT% FT% FG% 3PT% FG% 3PT% FG% 3PT% FFG% 3PT% FFG% 3PT% FFG% 3PT% FFG% 3PT% FFG% 3PT%	Ball Rebs ng By Pr 12-18 4-8 2-2 12-20 3-8 4-5 10-12 2-3 5-6 6-12 3-8 2-2 40-62 12-27 13-15	eriod 66.7' 50.0' 100' 87.5' 80' 83.3' 66.7' 83.3' 50.0' 37.5' 100' 64.5' 44.4' 86.7'
NO. 4 33 5 11 22 20 1 13 10 12 Tear	Name Rose Micheau Elizabeth Kitle Georgia Amoc Mailda Ekh Cayla King Olivia Summin Carleigh Weny Clara Strack Carys Baker Samyha Suffrin n	y Core G G G G al zel en HCU 0 (1 st 10:00)	Min 16:44 21:26 27:26 24:33 22:53 14:47 25:28 19:55 14:01 12:47	FG M-A 6-7 9-14 4-8 4-7 4-9 0-1 1-2 8-9 2-3 2-2 40-62	3P M-A 0-0 1-2 2-5 3-6 3-8 0-1 1-2 0-0 2-3 0-0	M-A 0-2 4-4 0-0 0-0 0-0 0-0 0-0 2-2 3-3 2-2 2-2 13-1	OR 3 2 0 0 1 0 0 4 0 0 2 2 5 12	DR TO 3 6 4 6 2 2 7 7 7 0 1 5 5 6 6 4 8 1 1 3 3 2 4 37 4	PP	4 4 0 0 1 0 2 3 3 1 1 1 1	12 23 10 11 11 11 0 5 19 8 6 0	2 2 16 2 0 1 1 1 0 0 1 Te	0 0 0 1 1 0 1 2 2 0 1 1 0 8 8 ecchr	0 ST 0 0 0 0 0 0 0 0 1 0 0 1 2 2 inical	Bis 1 2 0 2 2 2 0 1 1 2 1 1 Four	0 1 0 0 0 0 0 0 0 0 0	+/- 38 38 53 52 37 13 39 32 20 23	2 nd 3 rd	Dead Shootin FG% 3PT% FT% 3PT% FG% 3PT% FT% FG% 3PT% FG% 3PT% FG% 3PT% FFG% 3PT% FFG% 3PT% FFG% 3PT% FFG% 3PT% FFG% 3PT%	Ball Rebs ng By Pr 12-18 4-8 2-2 12-20 3-8 4-5 10-12 2-3 5-6 6-12 3-8 2-2 40-62 12-27 13-15	eriod 66.7' 50.0' 100' 87.5' 80' 83.3' 66.7' 83.3' 50.0' 37.5' 100' 64.5' 44.4' 86.7'
NO. 4 33 5 11 22 20 1 13 10 12 Tear	Name Rose Micheau Elizabeth Kitle Georgia Amoc Matilida Ekh Cayla King Olivia Summie Carleigh Wenz Clara Strack Carys Baker Samyha Suffre	y Core G G G G al zel en HCU 0 (1 st 10:00)	Min 16:44 21:26 27:26 24:33 22:53 14:47 25:28 19:55 14:01 12:47	FG M-A 6-7 9-14 4-8 4-7 4-9 0-1 1-2 8-9 2-3 2-2 40-62	3P M-A 0-0 1-2 2-5 3-6 3-8 0-1 1-2 0-0 2-3 0-0 12-27	M-A 0-2 4-4 0-0 0-0 0-0 0-0 0-0 2-2 3-3 2-2 2-2 13-1	OR 3 2 0 0 1 0 0 4 0 0 2 2 5 12	DR TO	Pi	4 4 0 0 1 0 2 3 3 1 1 1 1	12 23 10 11 11 0 5 19 8 6 0 0 Peri	AS 2 2 2 166 2 0 1 1 1 1 0 0 1 1 5 266 Te	0 0 1 1 0 1 2 2 0 1 1 0 8 8 echr	0 ST 0 0 0 0 0 0 0 0 1 0 0 1 2 2 mical	BII 2 0 0 2 2 2 1 1 0 11 Four I Scot d 4t	0 0 0 0 0 0 0 0 0 0 0 0 0 0 0 0 0 0 0	+/- 38 38 53 52 37 13 39 32 20 23 ONE	2 nd 3 rd	Dead Shootin FG% 3PT% FT% 3PT% FG% 3PT% FT% FG% 3PT% FG% 3PT% FG% 3PT% FFG% 3PT% FFG% 3PT% FFG% 3PT% FFG% 3PT% FFG% 3PT%	Ball Rebs ng By Pr 12-18 4-8 2-2 12-20 3-8 4-5 10-12 2-3 5-6 6-12 3-8 2-2 40-62 12-27 13-15	eriod 66.7' 50.0' 100' 87.5' 80' 83.3' 66.7' 83.3' 50.0' 37.5' 100' 64.5' 44.4' 86.7'
NO. 4 33 5 11 22 20 1 13 10 12 Tear Tota	Name Rose Micheau Elizabeth Kille Georgia Amo Malidia Ekh Cayla King Olivia Summie Carleigh Wenz Clara Strack Carys Baker Samyha Suffri II Is Jest lead E Scoring Run I Changes	y C G G G G G G G G G G G G G G G G G G	Min 16:44 21:26 27:26 24:33 22:53 14:47 25:28 19:55 14:01 12:47	FG M-A 6-7 9-14 4-8 4-7 4-9 0-1 1-2 8-9 2-3 2-2 40-62	3P M-A 0-0 1-2 2-5 3-6 3-8 0-1 1-2 0-0 0-0 12-27 Points Furnov Paint Second	M-A 0-2 4-4 0-0 0-0 0-0 0-0 0-0 2-2 2-2 2-2 13-1:	0R 3 2 0 0 1 1 0 0 4 0 0 2 2 5 5 12	DR TO 3 6 4 6 2 2 7 7 7 0 1 5 5 6 6 8 1 1 3 3 2 4 37 4 4 4 CU HCU H 2 8 2	Picket P	4 4 0 0 1 0 2 3 3 1 1 1 1	12 23 10 11 11 11 0 5 19 8 6 0	AS 2 2 2 166 2 0 1 1 1 1 0 0 1 1 5 266 Te	0 0 1 1 0 1 2 2 0 1 0 8 8 eechr	0 ST 0 0 0 0 0 0 0 0 1 0 0 1 2 2 mical	BII 2 0 0 2 2 2 1 1 0 11 Four I Scot d 4t	0 0 0 0 0 0 0 0 0 0 0 0 0 0 0 0 0 0 0	+/- 38 38 53 52 37 13 39 32 20 23 ONE	2 nd 3 rd	Dead Shootin FG% 3PT% FT% 3PT% FG% 3PT% FT% FG% 3PT% FG% 3PT% FG% 3PT% FFG% 3PT% FFG% 3PT% FFG% 3PT% FFG% 3PT% FFG% 3PT%	Ball Rebs ng By Pr 12-18 4-8 2-2 12-20 3-8 4-5 10-12 2-3 5-6 6-12 3-8 2-2 40-62 12-27 13-15	eriod 66.7' 50.0' 100' 87.5' 80' 83.3' 66.7' 83.3' 50.0' 37.5' 100' 64.5' 44.4' 86.7'
NO. 4 33 5 11 22 20 1 13 10 12 Tear Tota Bigg Best Leac Time	Name Rose Micheau Rose Micheau Elizabeth Kitle Georgia Amou Mailda Ekh Cayla King Olivia Surmin Carleigh Wenz Carleigh Wenz Carles Strack Carys Baker Samyha Suffri Isla	y C ore G G G G al stel HCU 0 (1st 10:00) (5(1st 5:54) (1st 5:54) (1st 5:54)	Min 16:44 21:26 27:26 24:33 22:53 14:47 25:28 19:55 14:01 12:47	FG M-A 6-7 9-14 4-8 4-7 4-9 0-1 1-2 8-9 2-2 40-62 40-62	3P M-A 0-0 1-2 2-5 3-6 3-8 0-1 1-2 0-0 2-3 0-0 12-27	M-A 0-2 4-4 0-0 0-0 0-0 0-0 0-0 2-2 2-2 2-2 13-1:	0R 3 2 0 0 1 1 0 0 4 0 0 2 2 5 5 12	DR TO	Pi	2 4 4 0 0 1 1 0 0 0 1 2 3 3 1 1 1 5 1 5 1 5 1 5 1 5 1 5 1 5 1 5	12 23 10 11 11 0 5 19 8 6 0 0 Peri	AS 2 2 16 2 0 1 1 1 0 1 Telephone Is	0 0 1 1 0 1 2 2 0 1 0 8 8 echr	0 ST 0 0 0 0 0 0 0 1 0 0 1 2 2 inical d 3r	Bli BSS 1 2 0 0 2 2 2 0 0 1 2 1 5 COUNTY 1 S COUNTY 1	0 1 0 0 0 0 0 0 0 0 0 0 0 0 0 0 0 0 0 0	+/- 38 38 53 52 37 13 39 32 20 23 ONE	2 nd 3 rd	Dead Shootin FG% 3PT% FT% 3PT% FG% 3PT% FT% FG% 3PT% FG% 3PT% FG% 3PT% FFG% 3PT% FFG% 3PT% FFG% 3PT% FFG% 3PT% FFG% 3PT%	Ball Rebs ng By Pr 12-18 4-8 2-2 12-20 3-8 4-5 10-12 2-3 5-6 6-12 3-8 2-2 40-62 12-27 13-15	eriod 66.7' 50.0' 100' 87.5' 80' 83.3' 66.7' 83.3' 50.0' 37.5' 100' 64.5' 44.4' 86.7'

LIVESTATS

NC	744					UNC	Gr /20/2	al Bask eensi 3 Casse 2023-24	bor	o al	t Vii	rgini cksbu	ia Te	ch							Game D	ime: 6:02 uration: 1 dance: 4,
100	Greensboro - 51			cord: 3-												Of	ficials	: Brian	Brune	tte, Daryl F	lumphrey	, Kara Hur
JINC	Greensboro - 5		He	FG.	3P	FT	Re	hound	de	Fo	ule					Blo	rke			Shootii	na Bv P	eriod
NO.	. Name		Min	M-A	M-A	M-A			от		FD	TP	AS	то	ST	BS	BA	+/-	15		8-16	50.09
15		F	28:44	2-3	0-0	0-0	1	4	5	1	2	4	0	0	0	0	0	-15	П	3PT%	0-2	0.09
1	Javde Gambl	le G	34:16	12-19	1-3	0-0	0	3	3	1	2	25	0	4	0	0	0	-16		FT%	0-0	09
22	Isys Grady	G	28:02	0-7	0-1	2-2	1	3	4	3	3	2	2	3	0	0	1	-9	2n	d FG%	4-15	26.79
35	Ayanna Khalf	ani G	30:12	4-12	0-0	0-0	2	2	4	4	2	8	1	1	1	0	3	-13	1	3PT%	1-2	50.09
44	Nia Howard	G	23:04	1-5	0-0	1-2	1	1 :	2	1	2	3	0	1	0	0	2	-18		FT%	0-0	09
5	Yacine N'Diay	ye	08:24	1-2	0-0	0-0	0	0	0	3	0	2	0	0	1	0	0	-6	310	FG%	4-14	28.69
14	Kennedy Sim	pson	17:10	0-5	0-3	2-2	0	3	3	1	1	2	1	0	0	1	0	-9	ľ	3PT%	0-3	0.09
3	Nasia Powell		16:07	1-6	0-2	3-4	1	0	1	1	2	5	0	0	0	0	1	-7		FT%	8-10	809
13	Joelle Davis		02:36	0-0	0-0	0-0	0	1	1	0	0	0	0	1	0	0	0	-5	4tt	FG%	5-15	33.39
45	Jay'lin Hastin	gs	02:52	0-0	0-0	0-0	0		0	0	0	0	0	0	0	0	0	0	1	3PT%	0-3	0.09
0	Kelly Boyle		08:04	0-1	0-1	0-0	0	0	0	0	1	0	1	0	0	0	0	-9		FT%	0-0	0.01
23	Jailah Clark-J	lones	00:29	0-0	0-0	0-0	0	0	0	0	0	0	0	0	0	0	0	2	GN	M FG%	21-60	35.09
Tear	m						2	5	7			0		0						3PT%	1-10	10.09
Tota	als			21-60	1-10	8-10	8	22 3	30	15	15	51	5	10	2	1	7	-21		FT%	8-10	80.09
/irgir	nia Tech - 72		Re	cord: 3-	1 3P	FT	Re	houn	ds	Fo	uls				_	Fou	ncks	ONE				
	nia Tech - 72		Re			FT M-A			ds ot	Fo	uls	TP	AS	TO	ST			+/-	155		ng By P	eriod 37.59
		шх Е	Min	FG	3P			DR T		1		TP			_	Blo	ocks		151	Shootii	ng By P	eriod
NO.	. Name		Min 19:46	FG M-A	3P M-A	M-A	OR	DR T	от	PF	FD		AS	то	ST	Blo	ocks BA	+/-	151	Shootii	ng By P 6-16	97.59
NO.	. Name Rose Michea	ву С	Min 19:46 33:01	FG M-A 4-8	3P M-A 0-1	M-A 0-0	OR 2	3 8	от 5	PF 2	FD 0	8	AS	TO	ST 0	BIG BS	DCKS BA	+/-	Ĺ	Shootii FG% 3PT%	ng By P 6-16 1-6	97.59 16.79 1009
NO. 4 33	. Name Rose Michea Elizabeth Kitle	ву С	Min 19:46 33:01 36:47	FG M-A 4-8 13-22	3P M-A 0-1 0-1	M-A 0-0 5-6	OR 2 2	3 8 4	от 5 10	PF 2 1	FD 0 9	8	0 0	TO 2 3	ST 0 0	BIG BS 0 3	BA 0 0	+/- 16 26	Ĺ	Shootii FG% 3PT% FT%	ng By P 6-16 1-6 4-4	97.59 16.79 1009 50.09
NO. 4 33 5	. Name Rose Michea Elizabeth Kitle Georgia Amo Matilda Ekh	ey C	Min 19:46 33:01 36:47 25:37	FG M-A 4-8 13-22 4-15	3P M-A 0-1 0-1 1-8	M-A 0-0 5-6 0-0	OR 2 2 0	DR T	5 10 4	PF 2 1 2	0 9 2	8 31 9	0 0 8	TO 2 3 0	0 0 1	BIG BS 0 3	DCKS BA 0 0 0	+/- 16 26 17	Ĺ	Shootii FG% 3PT% FT%	ng By P 6-16 1-6 4-4 9-18	37.59 16.79 1009 50.09 28.69
NO. 4 33 5	. Name Rose Michea Elizabeth Kitle Georgia Amo Matilda Ekh Cayla King Olivia Summi	ey Core G	Min 19:46 33:01 36:47 25:37 33:48 08:20	FG M-A 4-8 13-22 4-15 2-4 1-5 0-0	3P M-A 0-1 0-1 1-8 1-3	M-A 0-0 5-6 0-0 4-4 0-0 0-0	OR 2 2 0 0 0 2	DR T 3 8 4 4 2 1	5 10 4 4 2 3	PF 2 1 2 1 2 1	0 9 2 3 1	8 31 9 9	0 0 8 1	TO 2 3 0 1 1	0 0 1 1 0 0	BIG BS 0 3 1 2 1	0 0 0 0 0 0	+/- 16 26 17 13	2 ⁿ	Shootii FG% 3PT% FT% d FG% 3PT%	ng By P 6-16 1-6 4-4 9-18 2-7	eriod 37.5%
NO. 4 33 5 11 22 20 1	Rose Michea Elizabeth Kitle Georgia Amo Matilda Ekh Cayla King Olivia Summi Carleigh Wen	ey Core G	Min 19:46 33:01 36:47 25:37 33:48 08:20 22:27	FG M-A 4-8 13-22 4-15 2-4 1-5 0-0 2-3	3P M-A 0-1 1-8 1-3 1-5 0-0 1-1	M-A 0-0 5-6 0-0 4-4 0-0 0-0 0-0	OR 2 2 0 0 0 2 0	DR T 3 8 4 4 2 1 3	5 10 4 4 2 3	PF 2 1 2 1 4	9 2 3 1 0	8 31 9 9 3 0 5	0 0 8 1 5 0	TO 2 3 0 1 1 1 0	0 0 1 1 0 0	Bic 88 0 3 1 2 1 0	0 0 0 0 0 0 0	+/- 16 26 17 13 25 -8	2 ⁿ	Shootii FG% 3PT% FT% d FG% 3PT% FT%	ng By P 6-16 1-6 4-4 9-18 2-7 2-2	97.59 16.79 1009 50.09 28.69 1009 50.09
NO. 4 33 5 11 22 20 1 13	Rose Michea Elizabeth Kitle Georgia Amo Matilda Ekh Cayla King Olivia Summi Carleigh Wen Clara Strack	ey Core G	Min 19:46 33:01 36:47 25:37 33:48 08:20 22:27 14:17	FG M-A 4-8 13-22 4-15 2-4 1-5 0-0 2-3 1-2	3P M-A 0-1 0-1 1-8 1-3 1-5 0-0 1-1 0-0	M-A 0-0 5-6 0-0 4-4 0-0 0-0 0-0	OR 2 2 0 0 0 2 0 2	DR T 3 8 4 4 2 1 3 1	5 10 4 4 2 3 3	PF 2 1 2 1 4 2	9 2 3 1 0 0	8 31 9 9 3 0 5	0 0 8 1 5 0 1 2	TO 2 3 0 1 1 1 0 2	0 0 1 1 0 0 0	Bic BS 0 3 1 2 1 0 0	0 0 0 0 0 0 0 0	+/- 16 26 17 13 25 -8 11 3	2 ⁿ	Shootii FG% 3PT% FT% d FG% 3PT% FT%	ng By P 6-16 1-6 4-4 9-18 2-7 2-2 7-14	97.59 16.79 1009 50.09 28.69 1009 50.09
NO. 4 33 5 11 22 20 1 13 10	Rose Michea Elizabeth Kitli Georgia Amo Matilda Ekh Cayla King Olivia Summi Carleigh Wen Clara Strack Carys Baker	ey Core G	Min 19:46 33:01 36:47 25:37 33:48 08:20 22:27	FG M-A 4-8 13-22 4-15 2-4 1-5 0-0 2-3	3P M-A 0-1 1-8 1-3 1-5 0-0 1-1	M-A 0-0 5-6 0-0 4-4 0-0 0-0 0-0	OR 2 2 0 0 2 0 2 0	DR T 3 8 4 4 2 1 3 1 1	5 10 4 4 2 3 3 3	PF 2 1 2 1 4	9 2 3 1 0	8 31 9 3 0 5 2	0 0 8 1 5 0	TO 2 3 0 1 1 1 0 2	0 0 1 1 0 0	Bic 88 0 3 1 2 1 0	0 0 0 0 0 0 0	+/- 16 26 17 13 25 -8	2 ^m	Shootii FG% 3PT% FT% d FG% 3PT% FT% 1 FG% 3PT%	9-18 2-7 2-2 7-14 1-5	97.5% 16.7% 100% 50.0% 28.6%
NO. 4 33 5 11 22 20 1 13	Rose Michea Elizabeth Kitli Georgia Amo Matilda Ekh Cayla King Olivia Summi Carleigh Wen Clara Strack Carys Baker	ey Core G	Min 19:46 33:01 36:47 25:37 33:48 08:20 22:27 14:17	FG M-A 4-8 13-22 4-15 2-4 1-5 0-0 2-3 1-2 2-3	3P M-A 0-1 1-8 1-3 1-5 0-0 1-1 0-0 1-1	M-A 0-0 5-6 0-0 4-4 0-0 0-0 0-0 0-0	OR 2 2 0 0 2 0 2 0 4	DR T 3 8 4 4 2 1 3 1 1 5	5 10 4 4 2 3 3 3 1	PF 2 1 2 1 4 2 0	9 2 3 1 0 0 0	8 31 9 3 0 5 2 5	0 0 8 1 5 0 1 2	TO 2 3 0 1 1 1 0 2 0 0 0	ST 0 0 1 1 1 0 0 0 0 0 0 0	Bid BS 0 3 1 2 1 0 0 0	0 0 0 0 0 0 0 0	+/- 16 26 17 13 25 -8 11 3 2	2 ^m	Shooting FG% 3PT% FT% 3PT% FT% 4 FG% 3PT% FG% 3PT% FF% 3PT% FF% FF%	9-18 2-7 2-2 7-14 1-5 2-2	97.59 16.79 1009 50.09 28.69 1009 50.09 1009
NO. 4 33 5 11 22 20 1 13 10	Rose Michea Elizabeth Kitl Georgia Amo Matilda Ekh Cayla King Olivia Summi Carleigh Wen Clara Strack Carys Baker	ey Core G	Min 19:46 33:01 36:47 25:37 33:48 08:20 22:27 14:17	FG M-A 4-8 13-22 4-15 2-4 1-5 0-0 2-3 1-2	3P M-A 0-1 1-8 1-3 1-5 0-0 1-1 0-0 1-1	M-A 0-0 5-6 0-0 4-4 0-0 0-0 0-0	OR 2 2 0 0 2 0 2 0	DR T 3 8 4 4 2 1 3 1 1 5	5 10 4 4 2 3 3 3	PF 2 1 2 1 4 2 0	9 2 3 1 0 0	8 31 9 3 0 5 2	0 0 8 1 5 0 1 2	TO 2 3 0 1 1 1 0 2	0 0 1 1 0 0 0	Bic BS 0 3 1 2 1 0 0	0 0 0 0 0 0 0 0	+/- 16 26 17 13 25 -8 11 3	2 ^m	Shootii FG% 3PT% FT% 4 FG% 3PT% FT% 3PT% FT% 1 FG%	ng By P 6-16 1-6 4-4 9-18 2-7 2-2 7-14 1-5 2-2 7-14	9eriod 37.59 16.79 1009 50.09 28.69 1009 50.09 50.09 50.09
NO. 4 33 5 11 22 20 1 13 10 Tear	Rose Michea Elizabeth Kitl Georgia Amo Matilda Ekh Cayla King Olivia Summi Carleigh Wen Clara Strack Carys Baker	ey Core G	Min 19:46 33:01 36:47 25:37 33:48 08:20 22:27 14:17	FG M-A 4-8 13-22 4-15 2-4 1-5 0-0 2-3 1-2 2-3	3P M-A 0-1 1-8 1-3 1-5 0-0 1-1 0-0 1-1	M-A 0-0 5-6 0-0 4-4 0-0 0-0 0-0 0-0	OR 2 2 0 0 2 0 2 0 4	DR T 3 8 4 4 2 1 3 1 1 5	5 10 4 4 2 3 3 3 1	PF 2 1 2 1 4 2 0	9 2 3 1 0 0 0	8 31 9 3 0 5 2 5	0 0 8 1 5 0 1 2 0	TO 2 3 0 1 1 1 0 2 0 0 10	ST 0 0 1 1 1 0 0 0 0 0 0 0 0 2	Bid BS 0 3 1 2 1 0 0 0 0 0 7	0 0 0 0 0 0 0 0 1	+/- 16 26 17 13 25 -8 11 3 2	2 ^m 3 ^{rc}	Shootin FG% 3PT% FF% 4 FG% 3PT% FT% 5 FF% 5 FF% 3PT% FG% 3PT% 3PT% 3PT%	9-18 2-7 2-2 7-14 1-5 2-2 7-14 1-5	900 37.5% 16.7% 100% 50.0% 28.6% 100% 50.0% 50.0% 50.0% 50.0%
NO. 4 33 5 11 22 20 1 13 10 Tear	Rose Michea Elizabeth Kitl Georgia Amo Matilda Ekh Cayla King Olivia Summi Carleigh Wen Clara Strack Carys Baker	ey Core G	Min 19:46 33:01 36:47 25:37 33:48 08:20 22:27 14:17	FG M-A 4-8 13-22 4-15 2-4 1-5 0-0 2-3 1-2 2-3	3P M-A 0-1 1-8 1-3 1-5 0-0 1-1 0-0 1-1	M-A 0-0 5-6 0-0 4-4 0-0 0-0 0-0 0-0	OR 2 2 0 0 2 0 2 0 4	DR T 3 8 4 4 2 1 3 1 1 5	5 10 4 4 2 3 3 3 1	PF 2 1 2 1 4 2 0	9 2 3 1 0 0 0	8 31 9 3 0 5 2 5	0 0 8 1 5 0 1 2 0	TO 2 3 0 1 1 1 0 2 0 0 10	ST 0 0 1 1 1 0 0 0 0 0 0 0 0 2	Bid BS 0 3 1 2 1 0 0 0 0 0 7	0 0 0 0 0 0 0 0 1	+/- 16 26 17 13 25 -8 11 3 2	2 ^m 3 ^{rc}	Shootin FG% 3PT% FT% 4 FG% 3PT% FT% 5 FT% 5 FG% 3PT% FG% 3PT% FG% 3PT% FG% 5 FT%	9-18 2-7 2-2 7-14 1-5 2-2 7-14 1-2 1-2 29-62 5-20	16.79 16.79 1009 50.09 28.69 1009 50.09 50.09 50.09 50.09 50.09 50.09 50.09
NO. 4 33 5 11 22 20 1 13 10 Tear	Rose Michea Elizabeth Kitl Georgia Amo Matilda Ekh Cayla King Olivia Summi Carleigh Wen Clara Strack Carys Baker	ey Core G	Min 19:46 33:01 36:47 25:37 33:48 08:20 22:27 14:17	FG M-A 4-8 13-22 4-15 2-4 1-5 0-0 2-3 1-2 2-3	3P M-A 0-1 1-8 1-3 1-5 0-0 1-1 0-0 1-1	M-A 0-0 5-6 0-0 4-4 0-0 0-0 0-0 0-0	OR 2 2 0 0 2 0 2 0 4	DR T 3 8 4 4 2 1 3 1 1 5	5 10 4 4 2 3 3 3 1	PF 2 1 2 1 4 2 0	9 2 3 1 0 0 0	8 31 9 3 0 5 2 5	0 0 8 1 5 0 1 2 0	TO 2 3 0 1 1 1 0 2 0 0 10	ST 0 0 1 1 1 0 0 0 0 0 0 0 0 2	Bid BS 0 3 1 2 1 0 0 0 0 0 7	0 0 0 0 0 0 0 0 1	+/- 16 26 17 13 25 -8 11 3 2	2 ^m 3 ^{rc}	Shootiit FG% 3PT% FT% d FG% 3PT% FT% 3PT% FT% 3PT% FT% FT% 4 FG% 3PT% FT% 4 FG% 3PT% FT% 4 FG% 3PT% FT%	ng By P 6-16 1-6 4-4 9-18 2-7 2-2 7-14 1-5 2-2 7-14 1-2 1-2 29-62 5-20 9-10	16.7° 16.7° 100° 50.0° 28.6° 100° 50.0° 50.0° 50.0° 50.0° 46.8° 25.0° 90.0°
NO. 4 33 5 11 22 20 1 13 10 Tear	Rose Michea Elizabeth Kitl Georgia Amo Matilda Ekh Cayla King Olivia Summi Carleigh Wen Clara Strack Carys Baker	ore G G G iel	Min 19:46 33:01 36:47 25:37 33:48 08:20 22:27 14:17 05:57	FG M-A 4-8 13-22 4-15 2-4 1-5 0-0 2-3 1-2 2-3	3P M-A 0-1 1-8 1-3 1-5 0-0 1-1 0-0 1-1	M-A 0-0 5-6 0-0 4-4 0-0 0-0 0-0 0-0	OR 2 2 0 0 2 0 2 0 4	DR T 3 8 4 4 2 1 3 1 1 5	5 10 4 4 2 3 3 3 1	PF 2 1 2 1 4 2 0	9 2 3 1 0 0 0	8 31 9 3 0 5 2 5	0 0 8 1 5 0 1 2 0	TO 2 3 0 1 1 1 0 2 0 0 10	ST 0 0 1 1 1 0 0 0 0 0 0 0 0 2	Bid BS 0 3 1 2 1 0 0 0 0 0 7	0 0 0 0 0 0 0 0 1	+/- 16 26 17 13 25 -8 11 3 2	2 ^m 3 ^{rc}	Shootiit FG% 3PT% FT% d FG% 3PT% FT% 3PT% FT% 3PT% FT% FT% 4 FG% 3PT% FT% 4 FG% 3PT% FT% 4 FG% 3PT% FT%	ng By P 6-16 1-6 4-4 9-18 2-7 2-2 7-14 1-5 2-2 7-14 1-2 1-2 29-62 5-20 9-10	9eriod 37.59 16.79 1009 50.09 28.69 1009 50.09 1009 50.09
NO. 4 33 5 11 22 20 1 13 10 Tear	. Name Rose Michea Elizabeth Kitl Georgia Amo Matilda Ekh Cayla King Olivia Summi Carleigh Wen Clara Strack Cays Baker m	ore G G G G G UNCG	Min 19:46 33:01 36:47 25:37 33:48 08:20 22:27 14:17 05:57	FG M-A 4-8 13-22 4-15 2-4 1-5 0-0 2-3 1-2 2-3	3P M-A 0-1 1-8 1-3 1-5 0-0 1-1 0-0 1-1	M-A 0-0 5-6 0-0 4-4 0-0 0-0 0-0 0-0 0-0	OR 2 2 0 0 0 2 0 2 0 4 12	DR T 3 8 4 4 2 1 3 1 1 5	5 10 4 4 2 3 3 3 1 9	PF 2 1 2 1 2 1 4 2 0 15	9 2 3 1 0 0 0 0	8 31 9 9 3 0 5 2 5 0 72	AS 0 0 8 1 5 0 1 2 0	TO 2 3 0 1 1 1 0 2 0 0 10 echr	ST 0 0 0 1 1 0 0 0 0 0 0 0 0 2 nical	88 0 3 1 2 1 0 0 0 0 7	0 0 0 0 0 0 0 0 1	+/- 16 26 17 13 25 -8 11 3 2	2 ^m 3 ^{rc}	Shootiit FG% 3PT% FT% d FG% 3PT% FT% 3PT% FT% 3PT% FT% FT% 4 FG% 3PT% FT% 4 FG% 3PT% FT% 4 FG% 3PT% FT%	ng By P 6-16 1-6 4-4 9-18 2-7 2-2 7-14 1-5 2-2 7-14 1-2 1-2 29-62 5-20 9-10	16.7° 16.7° 100° 50.0° 28.6° 100° 50.0° 50.0° 50.0° 50.0° 46.8° 25.0° 90.0°
NO. 4 33 5 11 22 20 1 13 10 Tear	Name Rose Michea Rose Michea Elizabeth Käli Georgia Amo Matilida Ekh Cayla King Olivia Summi Carleigh Wen Clara Strack Carys Baker m als	ore G G G iel izel UNCG 2 (1st 8:32) 26	Min 19:46 33:01 36:47 25:37 33:48 08:20 22:27 14:17 05:57	FG M-A 4-8 13-22 4-15 2-4 1-5 0-0 2-3 1-2 2-3 29-62	3P M-A 0-1 0-1 1-8 1-3 1-5 0-0 1-1 0-0 1-1 5-20	M-A 0-0 5-6 0-0 4-4 0-0 0-0 0-0 0-0 0-0 0-0	OR 2 2 0 0 0 2 0 2 0 4 12	DR T 3 8 4 4 2 1 3 1 1 5 32 4	5 10 4 4 2 3 3 3 1 9	PF 2 1 2 1 2 1 4 2 0 15	9 2 3 1 0 0 0 0	8 31 9 9 3 0 5 2 5 0 72	AS 0 0 8 1 5 0 1 2 0 17 To	TO 2 3 0 1 1 1 0 2 0 0 10 echr	ST 0 0 0 1 1 0 0 0 0 0 0 0 0 0 0 0 0 0 0	Blo BS 0 3 1 2 1 0 0 0 0	0 0 0 0 0 0 0 0 0 1	+/- 16 26 17 13 25 -8 11 3 2	2 ^m 3 ^{rc}	Shootiit FG% 3PT% FT% d FG% 3PT% FT% 3PT% FT% 3PT% FT% FT% 4 FG% 3PT% FT% 4 FG% 3PT% FT% 4 FG% 3PT% FT%	ng By P 6-16 1-6 4-4 9-18 2-7 2-2 7-14 1-5 2-2 7-14 1-2 1-2 29-62 5-20 9-10	16.7° 16.7° 100° 50.0° 28.6° 100° 50.0° 50.0° 50.0° 50.0° 46.8° 25.0° 90.0°
NO. 4 33 5 11 22 20 1 13 10 Tear	. Name Rose Michea Elizabeth Kitl Georgia Amo Matilda Ekh Cayla King Olivia Summi Carleigh Wen Clara Strack Cays Baker m	ore G G G iel izel UNCG 2 (1st 8:32) 26	Min 19:46 33:01 36:47 25:37 33:48 08:20 22:27 14:17 05:57	FG M-A 4-8 13-22 4-15 2-4 1-5 0-0 2-3 1-2 2-3 29-62	3P M-A 0-1 1-8 1-3 1-5 0-0 1-1 0-0 1-1 5-20	M-A 0-0 5-6 0-0 4-4 0-0 0-0 0-0 0-0 0-0 0-0	OR 2 2 0 0 0 2 0 2 0 4 12	DR T 3 8 4 4 2 1 3 1 1 5 32 4	5 10 4 4 2 3 3 3 1 9	PF 2 1 2 1 2 1 4 2 0 15	0 9 2 3 1 0 0 0 0 15	8 31 9 9 3 0 5 2 5 0 72	AS 0 0 0 8 1 5 0 1 2 0 To	TO 2 3 0 1 1 1 0 2 0 0 10 echr	ST 0 0 1 1 1 0 0 0 0 0 0 0 0 0 0 0 0 0 0	Bld BS 0 3 1 2 1 0 0 0 0 7	0 0 0 0 0 0 0 0 0 1 1 1 1 1 1 1 1 1 1 1	+/- 16 26 17 13 25 -8 11 3 2	2 ^m 3 ^{rc}	Shootiit FG% 3PT% FT% d FG% 3PT% FT% 3PT% FT% 3PT% FT% FT% 4 FG% 3PT% FT% 4 FG% 3PT% FT% 4 FG% 3PT% FT%	ng By P 6-16 1-6 4-4 9-18 2-7 2-2 7-14 1-5 2-2 7-14 1-2 1-2 29-62 5-20 9-10	16.7° 16.7° 100° 50.0° 28.6° 100° 50.0° 50.0° 50.0° 50.0° 46.8° 25.0° 90.0°
NO. 4 33 5 11 22 20 1 13 10 Tear Tota	Name Rose Michea Rose Michea Elizabeth Käli Georgia Amo Matilida Ekh Cayla King Olivia Summi Carleigh Wen Clara Strack Carys Baker m als	UNCG 2 (1st 8.32) 26 5(3std 0.10) 7 4	Min 19:46 33:01 36:47 25:37 33:48 08:20 22:27 14:17 05:57	FG M-A 4-8 13-22 4-15 2-4 1-5 0-0 2-3 1-2 2-3 29-62	3P M-A 0-1 0-1 1-8 1-3 1-5 0-0 1-1 0-0 1-1 5-20	M-A 0-0 5-6 0-0 4-4 0-0 0-0 0-0 0-0 0-0 0-0	OR 2 2 0 0 0 2 0 2 0 4 12	3 8 4 4 4 2 1 3 1 1 5 32 4 4 5 5 32 4 5 6 6 6 6 6 6 6 6 6 6 6 6 6 6 6 6 6 6	5 10 4 4 2 3 3 3 1 9	PF 2 1 2 1 2 1 4 2 0 15	0 9 2 3 1 0 0 0 0 15	8 31 9 9 3 0 5 2 5 0 72	AS 0 0 0 8 1 5 0 1 2 0 17 To	TO 2 3 0 1 1 1 0 2 0 0 10 echr	ST 0 0 1 1 1 0 0 0 0 0 0 0 0 0 0 0 0 0 0	Bld BS 0 3 1 2 1 0 0 0 0 7	0 0 0 0 0 0 0 1 1 1 1 IIs::N	+/- 16 26 17 13 25 -8 11 3 2	2 ^m 3 ^{rc}	Shootiit FG% 3PT% FT% d FG% 3PT% FT% 3PT% FT% 3PT% FT% FT% 4 FG% 3PT% FT% 4 FG% 3PT% FT% 4 FG% 3PT% FT%	ng By P 6-16 1-6 4-4 9-18 2-7 2-2 7-14 1-5 2-2 7-14 1-2 1-2 29-62 5-20 9-10	16.7° 16.7° 100° 50.0° 28.6° 100° 50.0° 50.0° 50.0° 50.0° 46.8° 25.0° 90.0°
NO. 4 33 5 11 22 20 1 13 10 Tear Tota	Name Rose Michea Rose Michea Elizabeth Kill Georgia Amo Matilda Eki Cayla King Olivia Summi Carleigh Wen Clara Strack Carys Baker m als gest lead t Scoring Run	UNCG 2 (1 st 8:32) 26 5 (3 rd 0:10) 7	Min 19:46 33:01 36:47 25:37 33:48 08:20 22:27 14:17 05:57	FG M-A 4-8 13-22 4-15 2-4 1-15 0-0 2-3 1-2 2-3 29-62 FG Tu FT Tu FS Se	3P M-A 0-1 0-1 1-8 1-3 1-5 0-0 1-1 0-0 1-1 5-20	M-A 0-0 5-6 0-0 4-4 0-0 0-0 0-0 0-0 0-0 0-0 0-0 0-0	OR 2 2 0 0 0 2 0 2 0 4 12	DR T 3 8 4 4 2 1 3 1 1 5 32 4 JUNCG 10 26	5 10 4 4 2 3 3 1 9	PF 2 1 2 1 2 1 4 2 0 15	0 9 2 3 1 0 0 0 0 15	8 31 9 9 3 0 5 2 5 0 72	AS 0 0 0 8 1 5 0 1 2 0 17 To	TO 2 3 0 1 1 1 0 2 0 0 10 echr	ST 0 0 1 1 0 0 0 0 0 0 0 0 0 0 0 0 0 0 0	Bic 88 0 3 1 2 1 0 0 0 0 0 7 Four d 4t 6 10	0 0 0 0 0 0 0 0 0 0 0 0 0 0 0 0 0 0 0	+/- 16 26 17 13 25 -8 11 3 2 21 OONE	2 ^m 3 ^{rc}	Shootiit FG% 3PT% FT% d FG% 3PT% FT% 3PT% FT% 3PT% FT% FT% 4 FG% 3PT% FT% 4 FG% 3PT% FT% 4 FG% 3PT% FT%	ng By P 6-16 1-6 4-4 9-18 2-7 2-2 7-14 1-5 2-2 7-14 1-2 1-2 29-62 5-20 9-10	16.7° 16.7° 100° 50.0° 28.6° 100° 50.0° 50.0° 50.0° 50.0° 46.8° 25.0° 90.0°

GAME FOUR: NO. 9 VT 72 - UNCG 51





GAME FIVE: NO. 9 VT 59 - KANSAS 58

| Collect Basehold flow Score - Final | Control | Collect | Collec

/irgir	iia Tech - 59		Re	cord: 4-	1													
				FG	3P	FT	Re	bou	nds	Fo	uls	τ.	AS		~~	Blo	cks	,
NO.	Name		Min	M-A	M-A	M-A	OR	DR	TOT	PF	FD	IP	AS	10	51	BS	BA	+/-
4	Rose Micheaux	F	16:35	2-2	0-0	2-2	2	2	4	4	2	6	1	3	0	0	0	4
33	Elizabeth Kitley	C	39:12	11-22	0-0	9-10	3	15	18	2	6	31	3	3	0	5	0	-1
5	Georgia Amoore	G	38:38	6-16	2-7	0-0	0	3	3	0	3	14	7	9	1	0	1	-3
11	Matilda Ekh	G	36:57	1-5	0-1	0-0	1	2	3	3	0	2	0	1	0	0	0	-4
22	Cayla King	G	24:44	2-5	1-4	0-0	2	1	3	4	1	5	4	2	3	0	0	4
1	Carleigh Wenzel		26:34	0-3	0-0	1-2	0	2	2	2	2	1	0	1	0	1	0	3
20	Olivia Summiel		06:28	0-0	0-0	0-0	1	0	1	0	0	0	0	1	0	0	0	-1
13	Clara Strack		00:48	0-0	0-0	0-0	0	0	0	0	0	0	0	0	0	0	0	2
10	Carys Baker		10:04	0-0	0-0	0-0	0	0	0	1	1	0	0	0	0	1	0	1
Tean	n			•	•	•	3	2	5			0		1				
Tota	ls			22-53	3-12	12-14	12	27	39	16	15	59	15	21	4	7	1	1

	KAN	VAT	Points from	MAN	VAT	_				_	
Biggest lead	5 (1 st 7:48)	7 (2 nd 8:51)	Turnovers	17	10	Perio					
Best Scoring Run							1st	2nd	3rd	4th	TOT
	8(4" 8:15)	8(2 8:51)		32	22	KAN	16	15	16	11	58
Lead Changes	1	17	Second Chance	_	10						
Times Tied		7	Fast Breaks	3	3	VAT	10	13	18	۵	59
Time with Load	00.35	20-40	Ronoh	14	1	TAI	19	13	10	0	29

Shooti
t FG%
3PT%
FT%
id FG%
3PT%
FT%
d FG%
3PT%
FT%
FF%
SPT%
SPT%
FF%
SPT%
FF%

ng By Period
8-14 57.1%
2-5 40.0%
5-12 41.7%
0-2 0.0%
6-16 37.5%
0-3 0.0%
6-6 100%
3-11 27.3%
1-2 50.0%
3-12 50.0%
3-12 50.0%

GAME SIX: NO. 9 VT 76 - TULANE 70

	*																	cials: (vier Trimb	
ulan	e - 70		Red	ord: 3-	3																,	
				FG	3P	FT	Re	ebou	ınds	Fo	uls	ΤP			ST	Blo	cks	+/-		Shootii	ng By Pe	eriod
NO.	Name		Min	M-A	M-A	M-A	OR	DR	TOT	PF	FD	IP	AS	то	51	BS	ВА	+/-	1 st	FG%	6-18	33.39
12	Hannah Pratt	F	32:59	6-15	4-9	0-0	1	0	1	1	3	16	0	3	0	0	1	-3		3PT%	3-10	30.0
21	Irina Parau	F	29:23	1-5	0-2	0-0	1	5	6	2	3	2	2	0	0	0	0	-1		FT%	0-0	0
0	Kyren Whittington	G	29:32	9-13	1-2	7-8	0	2	2	5	5	26	1	2	2	0	1	2	2 nd	FG%	7-12	58.3
1	Kaylah Rainey	G	30:13	1-6	1-4	0-0	0	- 1	1	5	3	3	3	1	0	0	0	-2		3PT%	2-3	66.7
3	Marta Galic	G	31:17	4-10	1-3	3-4	1	5	6	2	3	12	1	2	1	0	0	-7		FT%	2-2	100
	Amira Mabry		24:34	3-7	1-2	4-4	1	6	7	2	3	11	2	0	1	1	1	-8	3 rd	FG%	6-16	37.59
	Chiara Grattini		04:02	0-1	0-0	0-0	0	0	0	0	1	0	0	0	0	0	1	-3		3PT%	1-3	33.39
	Lily Ba		04:15	0-0	0-0	0-0	0	0	0	1	0	0	0	1	0	0	0	-4	1	FT%	5-6	83.39
8	Joy Madison-Key		13:47	0-1	0-0	0-0	0	-1	1	0	0	0	1	1	0	0	0	-4	4 th	FG%	5-12	41.79
Tean	n						2	4	6			0		1					1	3PT%	2-6	33.39
Tota	ls			24-58	8-22	14-16	6	24	30	18	21	70	10	11	4	1	4	-6		FT%	7-8	87.5
													Te	echn	ical	Foul	s::N	ONE	GM	FG%	24-58	41.49
													Te	echn	ical	Foul	s::N	ONE		FG% 3PT%	24-58 8-22	
													Te	echn	ical	Foul	s::N	ONE				41.49 36.49 87.59
	-												Te	echn	ical	Foul	s::N	ONE		3PT% FT%	8-22	36.4° 87.5°
'irgin	aia Tech - 76		Res	cord: 5-									Te	echn	ical			ONE	L	3PT% FT% Dead	8-22 14-16 Ball Rebo	36.4° 87.5° ounds: 1
				FG	3P	FT		bou		Fou		TP	AS		ical	Blo	cks	DNE		3PT% FT% Dead Shootii	8-22 14-16 Ball Rebo	36.4° 87.5° ounds: 1
NO.	Name		Min	FG M-A	3P M-A	M-A	OR	DR	тот	PF	FD	•••	AS	то	ST	Blo BS	cks BA	+/-	1 st	3PT% FT% Dead Shootii FG%	8-22 14-16 Ball Rebo ng By Pe 8-18	36.4 87.5 ounds: 1 eriod 44.4
NO.	Name Rose Micheaux	F	Min 20:57	FG M-A 1-4	3P M-A 0-0	M-A 0-0	OR 0	DR 4	тот 4	PF 3	FD 0	2	AS 1	TO	ST 0	Blo BS	cks BA	+/-	1 st	3PT% FT% Dead Shootii FG% 3PT%	8-22 14-16 Ball Rebo ng By Pe 8-18 2-8	36.4 87.5 ounds: 1 eriod 44.4 25.0
NO. 4 33	Name Rose Micheaux Elizabeth Kitley	С	Min 20:57 33:30	FG M-A 1-4 9-12	3P M-A 0-0 0-0	M-A 0-0 0-0	OR 0	DR 4 7	тот 4 8	9F 3 4	0 6	2	AS 1 3	TO 1 2	ST 0 0	Blo BS 1 2	cks BA 0	+/- 4 12	1st	3PT% FT% Dead Shootii FG% 3PT% FT%	8-22 14-16 Ball Rebo ng By Pe 8-18 2-8 1-1	36.4° 87.5° bunds: 1 eriod 44.4° 25.0°
NO. 4 33 5	Name Rose Micheaux Elizabeth Kitley Georgia Amoore	C G	Min 20:57 33:30 40:00	FG M-A 1-4 9-12 9-16	3P M-A 0-0 0-0 3-8	M-A 0-0 0-0 3-4	OR 0 1 1	DR 4 7 4	тот 4 8 5	3 4 3	0 6 7	2 18 24	1 3 7	TO 1 2 4	ST 0 0 1	Blo BS 1 2	cks BA 0 0	+/- 4 12 6	1 st	3PT% FT% Dead Shootli FG% 3PT% FT%	8-22 14-16 Ball Rebo ng By Pe 8-18 2-8 1-1 5-12	36.4° 87.5° bunds: 1 eriod 44.4° 25.0° 100° 41.7°
NO. 4 33 5	Name Rose Micheaux Elizabeth Kitley Georgia Amoore Matilda Ekh	G G	Min 20:57 33:30 40:00 28:43	FG M-A 1-4 9-12 9-16 1-6	3P M-A 0-0 0-0 3-8 1-5	M-A 0-0 0-0 3-4 2-2	OR 0 1 1 0	DR 4 7 4 1	4 8 5 1	3 4 3 2	0 6 7 2	2 18 24 5	1 3 7 3	TO 1 2 4 0	ST 0 0 1 0	Blo BS 1 2 0	Cks BA 0 0 0	+/- 4 12 6 0	1 st 2 nd	3PT% FT% Dead Shootli FG% 3PT% FG% 3PT%	8-22 14-16 Ball Rebo ng By Pe 8-18 2-8 1-1 5-12 0-4	36.4° 87.5° bunds: 1 eriod 44.4° 25.0° 100° 41.7° 0.0°
NO. 4 33 5 11 22	Name Rose Micheaux Elizabeth Kitley Georgia Amoore Matilda Ekh Cayla King	C G	Min 20:57 33:30 40:00 28:43 38:05	FG M-A 1-4 9-12 9-16 1-6 3-13	3P M-A 0-0 0-0 3-8 1-5 3-13	M-A 0-0 0-0 3-4 2-2 2-2	OR 0 1 1 0 0 0	DR 4 7 4 1 4	TOT 4 8 5 1 4	3 4 3 2 3	0 6 7 2	2 18 24 5	1 3 7 3 0	TO 1 2 4 0 0	ST 0 0 1 0 1	Blo BS 1 2 0 0	0 0 0 0 0	+/- 4 12 6 0	1 st 2 nd	3PT% FT% Dead Shootii FG% 3PT% FG% 3PT% FT%	8-22 14-16 Ball Rebo 8-18 2-8 1-1 5-12 0-4 2-2	36.4° 87.5° punds: 1 eriod 44.4° 25.0° 100° 41.7° 0.0°
NO. 4 33 5 11 22 1	Name Rose Micheaux Elizabeth Kitley Georgia Amoore Matilda Ekh Cayla King Carleigh Wenzel	G G	Min 20:57 33:30 40:00 28:43 38:05 03:39	FG M-A 1-4 9-12 9-16 1-6 3-13 0-1	3P M-A 0-0 0-0 3-8 1-5 3-13 0-1	M-A 0-0 0-0 3-4 2-2 2-2 0-0	OR 0 1 1 0 0 0 0	DR 4 7 4 1 4 0	TOT 4 8 5 1 4 0	3 4 3 2 3 0	0 6 7 2 1	2 18 24 5 11 0	1 3 7 3 0	TO 1 2 4 0 0	ST 0 0 1 0 1 0	Blo BS 1 2 0 0 0	0 0 0 0 0	+/- 4 12 6 0 10 -2	1 st 2 nd	3PT% FT% Dead Shootin FG% 3PT% FG% 3PT% FT% FF% FF%	8-22 14-16 Ball Rebo 8-18 2-8 1-1 5-12 0-4 2-2 9-16	36.4° 87.5° bunds: 1 eriod 44.4° 25.0° 100° 41.7° 0.0° 100° 56.3°
NO. 4 33 5 11 22 1 20	Name Rose Micheaux Elizabeth Kitley Georgia Amoore Matilda Ekh Cayla King Carleigh Wenzel Olivia Summiel	G G	Min 20:57 33:30 40:00 28:43 38:05 03:39 22:12	FG M-A 1-4 9-12 9-16 1-6 3-13 0-1 6-9	3P M-A 0-0 0-0 3-8 1-5 3-13 0-1 3-5	M-A 0-0 0-0 3-4 2-2 2-2 0-0 1-1	OR 0 1 1 0 0 0 3	DR 4 7 4 1 4 0 5	TOT 4 8 5 1 4 0 8	9F 3 4 3 2 3 0 4	0 6 7 2 1 0	2 18 24 5 11 0	1 3 7 3 0 1 0	TO 1 2 4 0 0 1 2	0 0 1 0 1 0	Blo BS 1 2 0 0 0 0	0 0 0 0 0 0	+/- 4 12 6 0 10 -2 4	1 st 2 nd	3PT% FT% Dead Shootii FG% 3PT% FG% 3PT% FT% FG% 3PT%	8-22 14-16 Ball Rebo ng By Pe 8-18 2-8 1-1 5-12 0-4 2-2 9-16 5-10	36.4° 87.5° punds: 1 eriod 44.4° 25.0° 100° 41.7° 0.0° 100° 56.3° 50.0°
NO. 4 33 5 11 22 1 20 12	Name Rose Micheaux Elizabeth Kitley Georgia Amoore Matilda Ekh Cayla King Carleigh Wenzel Olivia Summiel Samyha Suffren	G G	Min 20:57 33:30 40:00 28:43 38:05 03:39 22:12 05:57	FG M-A 1-4 9-12 9-16 1-6 3-13 0-1 6-9 0-0	3P M-A 0-0 0-0 3-8 1-5 3-13 0-1 3-5 0-0	M-A 0-0 0-0 3-4 2-2 2-2 0-0 1-1 0-0	OR 0 1 1 0 0 0 3 1	DR 4 7 4 1 4 0 5 0	TOT 4 8 5 1 4 0 8 1	9F 3 4 3 2 3 0 4 2	0 6 7 2 1 0 1	2 18 24 5 11 0 16 0	1 3 7 3 0 1 0 0	TO 1 2 4 0 1 1 2 0 1 2 0	ST 0 0 1 0 1 0 0 0 0	Blo BS 1 2 0 0 0 0 1 0	0 0 0 0 0 0 0	+/- 4 12 6 0 10 -2 4 -1	1 st 2 nd	3PT%	8-22 14-16 Ball Rebo ng By Pe 8-18 2-8 1-1 5-12 0-4 2-2 9-16 5-10 2-2	36.4° 87.5° sunds: 1 eriod 44.4° 25.0° 100° 41.7° 0.0° 56.3° 50.0° 100°
NO. 4 33 5 11 22 1 20 12 13	Name Rose Micheaux Elizabeth Kitley Georgia Amoore Matilda Ekh Cayla King Carleigh Wenzel Olivia Summiel Samyha Suffren Clara Strack	G G	Min 20:57 33:30 40:00 28:43 38:05 03:39 22:12 05:57 02:03	FG M-A 1-4 9-12 9-16 1-6 3-13 0-1 6-9 0-0 0-0	3P M-A 0-0 0-0 3-8 1-5 3-13 0-1 3-5 0-0 0-0	M-A 0-0 0-0 3-4 2-2 2-2 0-0 1-1 0-0 0-0	OR 0 1 1 0 0 0 3 1 0	DR 4 7 4 1 4 0 5 0 0 0	TOT 4 8 5 1 4 0 8 1 0	3 4 3 2 3 0 4 2 0	0 6 7 2 1 0 1 1	2 18 24 5 11 0 16 0	1 3 7 3 0 1 0 0	TO 1 2 4 0 0 1 2 0 0 0	ST 0 0 1 0 1 0 0 0 0 0	Blo BS 1 2 0 0 0 0 1 0 0 0	0 0 0 0 0 0 0 0 0	+/- 4 12 6 0 10 -2 4 -1 -4	1 st 2 nd 3 rd	3PT% FT% Dead Shootin FG% 3PT% FG% 3PT% FG% 3PT% FF% FG% FF% FF% FF% FG%	8-22 14-16 Ball Rebo eng By Pe 8-18 2-8 1-1 5-12 0-4 2-2 9-16 5-10 2-2 7-15	36.4° 87.5° sunds: 1 eriod 44.4° 25.0° 100° 41.7° 0.0° 56.3° 50.0° 100°
NO. 4 33 5 11 22 1 20 12 13 10	Name Rose Micheaux Elizabeth Kitley Georgia Amoore Matilida Ekh Cayla King Carleigh Wenzel Olivia Summiel Samyha Suffren Clara Strack Carys Baker	G G	Min 20:57 33:30 40:00 28:43 38:05 03:39 22:12 05:57	FG M-A 1-4 9-12 9-16 1-6 3-13 0-1 6-9 0-0	3P M-A 0-0 0-0 3-8 1-5 3-13 0-1 3-5 0-0	M-A 0-0 0-0 3-4 2-2 2-2 0-0 1-1 0-0	OR 0 1 1 0 0 0 3 1 0 0	DR 4 7 4 1 4 0 5 0 0 0 0	TOT 4 8 5 1 4 0 8 1 0 0	9F 3 4 3 2 3 0 4 2	0 6 7 2 1 0 1	2 18 24 5 11 0 16 0	1 3 7 3 0 1 0 0	TO 1 2 4 0 0 1 2 0 0 0 0 0 0	ST 0 0 1 0 1 0 0 0 0	Blo BS 1 2 0 0 0 0 1 0	0 0 0 0 0 0 0	+/- 4 12 6 0 10 -2 4 -1	1 st 2 nd 3 rd	3PT% FT% Dead Shootii FG% 3PT% FF% FF% 5PT% FF% 5PT% FF% 5PT% 5PT% 5PF%	8-22 14-16 Ball Rebo ng By Pe 8-18 2-8 1-1 5-12 0-4 2-2 9-16 5-10 2-2 7-15 3-10	36.4° 87.5° punds: 1 eriod 44.4° 25.0° 100° 41.7° 0.0° 56.3° 50.0° 100°
NO. 4 33 5 11 22 1 20 12 13 10 Tean	Name Rose Micheaux Elizabeth Kitley Georgia Amoore Matilda Ekh Cayla King Carleigh Wenzel Olivia Summiel Samyha Suffren Clara Strack Carys Baker	G G	Min 20:57 33:30 40:00 28:43 38:05 03:39 22:12 05:57 02:03	FG M-A 1-4 9-12 9-16 1-6 3-13 0-1 6-9 0-0 0-0 0-0	3P M-A 0-0 0-0 3-8 1-5 3-13 0-1 3-5 0-0 0-0	M-A 0-0 3-4 2-2 2-2 0-0 1-1 0-0 0-0	OR 0 1 1 0 0 0 3 1 0 0 1	DR 4 7 4 1 4 0 5 0 0 0 0 4	TOT 4 8 5 1 4 0 8 1 0 0 5	9F 3 4 3 2 3 0 4 2 0 0 0	0 6 7 2 1 0 1 1 0 0	2 18 24 5 11 0 16 0 0	AS 1 3 7 3 0 1 0 0 0 0 0	1 2 4 0 0 1 2 0 0 0 0 0 0	ST 0 0 1 0 1 0 0 0 0 1 1	Blo BS 1 2 0 0 0 0 1 0 0 0 0 0	0 0 0 0 0 0 0 0 0	+/- 4 12 6 0 10 -2 4 -1 -4 1	1 st 2 nd 3 rd	3PT% FT% Dead Shootii FG% 3PT% FF% FF% FF% FF% FF% FF% FF% FF% FF% F	8-22 14-16 Ball Rebo 8-18 2-8 1-1 5-12 0-4 2-2 9-16 5-10 2-2 7-15 3-10 3-4	36.4° 87.5° punds: 1 eriod 44.4° 25.0° 100° 41.7° 0.0° 56.3° 50.0° 100° 46.7° 30.0°
NO. 4 33 5 11 22 1 20 12 13 10	Name Rose Micheaux Elizabeth Kitley Georgia Amoore Matilda Ekh Cayla King Carleigh Wenzel Olivia Summiel Samyha Suffren Clara Strack Carys Baker	G G	Min 20:57 33:30 40:00 28:43 38:05 03:39 22:12 05:57 02:03	FG M-A 1-4 9-12 9-16 1-6 3-13 0-1 6-9 0-0 0-0	3P M-A 0-0 0-0 3-8 1-5 3-13 0-1 3-5 0-0 0-0	M-A 0-0 3-4 2-2 2-2 0-0 1-1 0-0 0-0	OR 0 1 1 0 0 0 3 1 0 0	DR 4 7 4 1 4 0 5 0 0 0 0	TOT 4 8 5 1 4 0 8 1 0 0	9F 3 4 3 2 3 0 4 2 0 0 0	0 6 7 2 1 0 1 1	2 18 24 5 11 0 16 0	AS 1 3 7 3 0 1 0 0 0 0 15	TO 1 2 4 0 0 1 2 0 0 0 0 0 0	ST 0 0 1 0 0 0 0 0 1 1 3	Blo BS 1 2 0 0 0 0 1 0 0 0 0 0 0 0 0 0 0 0 0 0	0 0 0 0 0 0 0 0 0 1	+/- 4 12 6 0 10 -2 4 -1 -4 1	1 st 2 nd 3 rd 4 th	3PT% FT% Dead Shootii FG% 3PT% FF% FF% 5PT% FF% 5PT% FF% 5PT% 5PT% 5PF%	8-22 14-16 Ball Rebo ng By Pe 8-18 2-8 1-1 5-12 0-4 2-2 9-16 5-10 2-2 7-15 3-10	36.4° 87.5° punds: 1 eriod 44.4° 25.0° 100° 41.7° 0.0°

	TUL	VT									
E	_		Points from	TUL	VT	Peri	od b	v Pe	riod	Sco	orina
	6 (2 nd 6:11)			10	14		1st	2nd	3rd	4th	TOT
Best Scoring Run	12(2 nd 6:11)	8(2 nd 3:10)	Paint	26	18	TUL	15	18	18	40	70
Lead Changes	12	2	Second Chance	5	14	IUL	15	18	18	19	70
Times Tied	7		Fast Breaks	6	5	VT	19	10	25	20	76
Time with Lead	13:14	23:02	Bench	11	16	٧.	2	12	23	20	76

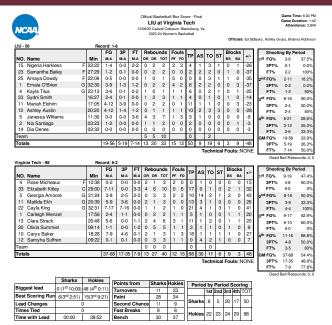




GAME SEVEN: NO. 9 VT 64 - NO. 7 LSU 82

NC	дд						Vi 23 Ma	l Basket Irginia ravich As 023-24 W	Tec	h at y Cent	LSU ter, Ba	J	uge			Officia	ls: Kevi	n Pethte	ol, Talisa	Game Til Game Du Attenda Green, Na	ration: 1 ance: 10,
/irgin	ia Tech - 64		Re	cord: 5-	2 3P	FT	Dal	nound	. In	ouls	_				Blo	alra		_	01	ng By Pe	
NO.	Name		Min	M-A	M-A	M-A		DR TO		FD	TP	AS	то	ST	BS	BA	+/-		FG%	8-19	42.19
	Olivia Summie	el F		0-0	0-0	0-0	0	1 1	2	0	0	0	0	0	1	0	-1		3PT%	2-8	25.09
	Elizabeth Kitler			6-16	0-0	4-5	5	6 11	5		16	0	1	1	0	2	-19		FT%	2-2	1009
	Georgia Amoo			11-24	1-9	2-2	0	2 2	1	1	25	3	3	0	0	0	-18	and	FG%	3-16	18.89
	Matilda Ekh	G		4-10	1-5	2-2		2 3	2	3	11	1	1	0	0	0	-14	-	3PT%	1-6	16.79
22	Cavla King	G	29:48	1-7	1-5	0-0	2	1 3	2	1	3	1	2	0	0	1	-13		FT%	2-2	1009
4	Rose Micheau	IX	14:21	2-3	0-0	0-0	4	2 6	4	1	4	0	2	0	0	1	-6	bre	FG%	8-17	47 19
13	Clara Strack		04:39	0-0	0-0	0-0	0	1 1	5	1	0	0	2	0	1	0	-2		3PT%	1-5	20.09
1	Carleigh Wenz	rel	09:52	2-3	1-2	0-0	0	0 0	0	0	5	1	2	0	0	0	-10		FT%	2-3	66.79
10	Carys Baker		17:03	0-1	0-0	0-0	2	0 2	0	0	0	0	1	0	0	0	-6		FG%	7-12	58.39
																					50.0
	Samyha Suffre	en	04:35	0-0	0-0	0-2	0	0 0	0	1	0	0	0	0	0	0	-1	Ι.	20.79/	0.2	0.00
	Samyha Suffre	en	04:35	0-0	0-0	0-2	0	0 0	0	1	0	0	0	0	0	0	-1		3PT%	0-2	
12	Samyha Suffre	en	04:35	0-0 26-64	0-0 4-21	0-2 8-11	0					6		1	2	4	-18		3PT% FT% FG%	0-2 2-4 26-64	509
12 Team	Samyha Suffre	en	04:35				0	0 0			0	6	0	1	2	4	-18	GM	FT%	2-4	50°
12 Team	Samyha Suffre	en	04:35				0	0 0			0	6	0	1	2	4		GM	FT% FG%	2-4 26-64	0.0° 50° 40.6° 19.0° 72.7°
12 Team Total	Samyha Suffre 1 Is	en		26-64	4-21		0	0 0			0	6	0	1	2	4	-18	GM	FT% FG% 3PT% FT%	2-4 26-64 4-21	40.65 19.05 72.75
12 Team	Samyha Suffre 1 Is	en		26-64 cord: 8-	4-21	8-11	14	0 0 15 29	21	13	0 64	6	0	1	2 Fou	4 Is::N	-18	GM	FT% FG% 3PT% FT% Dead	2-4 26-64 4-21 8-11 Ball Rebo	40.65 19.05 72.75 punds: 1
Team Total	Samyha Suffre	en	Re	26-64 cord: 8-	4-21	8-11	0 14	0 0 15 29	21 s F	13	0 64	6 T	0 14 echr	1 iical	2 Fou	4 Is::N	-18 ONE	GM	FT% FG% 3PT% FT% Dead	2-4 26-64 4-21 8-11 Ball Rebo	40.65 19.05 72.75 punds: 1
Team Total	Samyha Suffre		Re	26-64 cord: 8- FG M-A	4-21 1 3P M-A	8-11 FT M-A	0 14 Re or	0 0 15 29 bound	Is F	ouls	0 64	6 To	0 14 echr	1 sical	Fou Blo	4 Is::N	-18 ONE	GM	FT% FG% 3PT% FT% Dead Shootii	2-4 26-64 4-21 8-11 Ball Rebo	505 40.65 19.05 72.75 punds: 1 eriod 26.75
Total SU-I	Samyha Suffre	F	Re Min 29:34	26-64 cord: 8- FG M-A 5-10	4-21 1 3P M-A 0-0	8-11 FT M-A 9-16	0 14 Re or 6	0 0 15 29 bound DR TO	Is F	Fouls	0 64 TP	6 To	0 14 echr	1 iical ST	Fou Bio	4 Is::N	-18 ONE +/-	GM 1 st	FT% FG% 3PT% Dead Shootii FG% 3PT%	2-4 26-64 4-21 8-11 Ball Rebo ng By Pe 4-15 0-2	505 40.65 19.05 72.75 punds: 1 eriod 26.75 0.05
Total SU - I NO. 10 24	Samyha Suffre Is 82 Name Angel Reese Aneesah Morr	F Fow F	Re Min 29:34 39:20	26-64 cord: 8- FG M-A 5-10 8-17	4-21 3P M-A 0-0 0-2	FT M-A 9-16 3-4	0 14 Re or 6 3	0 0 15 29 8bound DR TO 3 9	1 21 S F F F F F F F F F F F F F F F F F F	Fouls F FD 4 8	0 64 TP 19	6 To AS 2 1	0 14 echr	1 sical	Fou Bio BS 0 2	4 Is::N	-18 ONE +/- 12 16	GM 1 st	FT% FG% 3PT% Dead Shootii FG% 3PT% FT%	2-4 26-64 4-21 8-11 Ball Rebo 9-15 0-2 5-10	505 40.65 19.05 72.75 punds: 1 eriod 26.75 0.05 505
Team Total SU - I	Samyha Suffrei Is 82 Name Angel Reese Aneesah Morri	Frow F	Min 29:34 39:20 37:57	26-64 cord: 8- FG M-A 5-10 8-17 6-13	4-21 3P M-A 0-0 0-2 1-4	FT M-A 9-16 3-4 0-1	0 14 Re or 6 3 5	0 0 15 29 bound DR Tr 3 9 12 1 3 1	1 21 S F F F F F F F F F F F F F F F F F F	Fouls F FD 4 8 3 4	0 64 19 19	6 To AS 2 1 1	0 14 echr 4 2 0	ST 1 3 1	Blo BS 0 2	4 Is::N Dcks BA 1 0	-18 ONE +/- 12 16 16	GM	FT% FG% 3PT% FT% Dead Shootin FG% 3PT% FT% FG%	2-4 26-64 4-21 8-11 Ball Rebo ng By Pe 4-15 0-2	505 40.65 19.05 72.75 punds: 1 eriod 26.75 0.05
Team Total SU-I	Samyha Suffrei Is 82 Name Angel Reese Aneesah Morn Flau'jae Johns Hailey Van Lith	Frow Foon G	Min 29:34 39:20 37:57 35:46	26-64 cord: 8- FG M-A 5-10 8-17 6-13 3-7	4-21 3P M-A 0-0 0-2 1-4 1-2	FT M-A 9-16 3-4 0-1 0-0	0 14 Re or 6 3 5 0	0 0 15 29 bound DR TO 3 1 12 1 3 1	1 21 S F P P P P P P P P P P P P P P P P P P	Fouls F FD 4 8 3 4 1 4 1 1	0 64 19 19 13 7	6 To AS 2 1 1 5	0 14 echr 4 2 0 1	ST 1 3 1 1	Blo BS 0 2 1	4 Is::N Dcks BA 1 0 1	-18 ONE +/- 12 16 16 17	GM 1 st	FT% FG% 3PT% Dead Shootin FG% 3PT% FT% FG% 3PT%	2-4 26-64 4-21 8-11 Ball Rebo ng By Pe 4-15 0-2 5-10 8-16 1-5	50° 40.6° 19.0° 72.7° punds: 1 eriod 26.7° 0.0° 50.0° 50.0°
12 Team Total SU - 1 NO. 10 24 4 11 12	Samyha Suffrei Is 82 Name Angel Reese Aneesah Morrr Flau'jae Johns Hailey Van Litt Mikaylah Willia	Frow F Foon G h G ams G	Min 29:34 39:20 37:57 35:46 36:01	26-64 FG M-A 5-10 8-17 6-13 3-7 9-15	4-21 3P M-A 0-0 0-2 1-4 1-2 1-5	FT M-A 9-16 3-4 0-1 0-0 1-1	0 14 Re or 6 3 5 0 2	0 0 0 15 29 15 20	is F F F F F F F F F F F F F F F F F F F	Fouls F FD F F	0 64 TP 19 19 13 7 20	6 AS 2 1 1 5 5	0 14 echr 4 2 0 1 3	1 ST 1 3 1 1 2	2 Bld BS 0 2 1 0 0	4 Is::N Dcks BA 1 0 1 0 0	-18 ONE +/- 12 16 16 17 18	GM 1 st	FT% FG% 3PT% Dead Shootii FG% 3PT% FT% FG% 3PT% FF%	2-4 26-64 4-21 8-11 Ball Rebo ng By Pe 4-15 0-2 5-10 8-16	50° 40.6° 19.0° 72.7° punds: 1 eriod 26.7° 0.0° 50.0° 50.0°
12 Team Total NO. 10 24 4 11 12 13	Samyha Suffrei Is 82 Name Angel Reese Aneesah Morri Flau'jae Johns Hailey Van Litil Mikaylah Willia Mikaylah Willia Last-Tear Poa	Frow From Gh G	Min 29:34 39:20 37:57 35:46 36:01 10:53	26-64 FG M-A 5-10 8-17 6-13 3-7 9-15 0-0	4-21 3P M-A 0-0 0-2 1-4 1-2 1-5 0-0	FT M-A 9-16 3-4 0-1 0-0 1-1 4-4	0 14 0R 6 3 5 0 2	0 0 0 15 29 20 20 20 20 20 20 20 20 20 20 20 20 20	Is F F F F F F F F F F F F F F F F F F F	Fouls F FD 4 8 3 4 1 1 1 1 2 2	0 64 TP 19 19 13 7 200 4	6 To AS 2 1 1 5 5 1	0 14 TO 4 2 0 1 3 2	1 str 1 3 1 1 2 0	2 Fou BIG BS 0 2 1 0 0	4 Is::N Ocks BA 1 0 1 0 0	+/- 12 16 16 17 18 3	GM 1 st	FT% FG% 3PT% Dead Shootin FG% 3PT% FT% FG% 3PT%	2-4 26-64 4-21 8-11 Ball Rebo ng By Pe 4-15 0-2 5-10 8-16 1-5	505 40.65 19.05 72.75 punds: 1 eriod 26.75 0.05 505
12 Team Total NO. 10 24 4 11 12 13	Samyha Suffrei Is 82 Name Angel Reese Angel Reese Aneesah Morr Flau'jae Johns Hailey Van Litt Mikaylah Willia Last-Tear Poa Aalyah Del Ro	Frow From Gh G	Min 29:34 39:20 37:57 35:46 36:01	26-64 FG M-A 5-10 8-17 6-13 3-7 9-15	4-21 3P M-A 0-0 0-2 1-4 1-2 1-5	FT M-A 9-16 3-4 0-1 0-0 1-1	0 14 Re or 6 3 5 0 2 0	0 0 0 15 29 15 20	21 21 21 21 21 21 21 21	Fouls F FD F F	0 64 19 19 13 7 20 4 0	6 AS 2 1 1 5 5	0 14 echr 4 2 0 1 3 2 0	1 ST 1 3 1 1 2	2 Bld BS 0 2 1 0 0	4 Is::N Dcks BA 1 0 1 0 0	-18 ONE +/- 12 16 16 17 18	GM 1 st 2 nd	FT% FG% 3PT% Dead Shootii FG% 3PT% FT% FG% 3PT% FF%	2-4 26-64 4-21 8-11 Ball Rebo 4-15 0-2 5-10 8-16 1-5 5-5	50° 40.6° 19.0° 72.7° punds: 1 eriod 26.7° 0.0° 50.0° 20.0° 100° 66.7°
12 Team Total NO. 10 24 4 11 12 13	Samyha Suffrei Is 82 Name Angel Reese Angel Reese Aneesah Morr Flau'jae Johns Hailey Van Litt Mikaylah Willia Last-Tear Poa Aalyah Del Ro	Frow From Gh G	Min 29:34 39:20 37:57 35:46 36:01 10:53	26-64 FG M-A 5-10 8-17 6-13 3-7 9-15 0-0 0-0	4-21 3P M-A 0-0 0-2 1-4 1-2 1-5 0-0 0-0	FT M-A 9-16 3-4 0-1 0-0 1-1 4-4 0-0	0 14 Re or 6 3 5 0 2 0 1 0	0 0 0 15 29 15 20 15 20 15 20 15 20 15 20 15 20 15 20 15 20 15 20 15 20	21 21 21 3 3 3 3 3 3 3 3 3	Fouls F FD 4 8 8 4 1 4 1 1 1 1 2 2 3 3 0	0 64 19 19 13 7 20 4 0	6 To AS 2 1 1 5 5 1 0	0 14 echr 2 0 1 3 2 0	1 sical straight 1 1 2 0 1	2 Fou BIG BS 0 2 1 0 0	4 Is::N	-18 ONE +/- 12 16 16 17 18 3 8	GM 1 st 2 nd	FT% FG% 3PT% Dead Shootii FG% 3PT% FG% 3PT% FG% FF% FG%	2-4 26-64 4-21 8-11 Ball Rebo ng By Pe 4-15 0-2 5-10 8-16 1-5 5-5 12-18	509 40.69 19.09 72.79 punds: 1 eriod 26.79 0.09 50.09 1009 66.79 40.09
12 Team Total NO. 10 24 4 11 12 13	Samyha Suffre Is 82 Name Angel Reese Aneesah Morr Flau'iyae Johns Hailey Van Litt Mikaylah Willia Last-Tear Poa Aalyah Del Ro	Frow From Gh G	Min 29:34 39:20 37:57 35:46 36:01 10:53	26-64 FG M-A 5-10 8-17 6-13 3-7 9-15 0-0	4-21 3P M-A 0-0 0-2 1-4 1-2 1-5 0-0 0-0	FT M-A 9-16 3-4 0-1 0-0 1-1 4-4 0-0	0 14 Re or 6 3 5 0 2 0 1 0	0 0 0 15 29 15 20 15 20 15 20 15 20 15 20 15 20 15 20 15 20 15 20 15 20	21 21 21 3 3 3 3 3 3 3 3 3	Fouls F FD 4 8 3 4 1 1 1 1 2 2	0 64 19 19 13 7 20 4 0	6 To AS 2 1 1 5 5 1	0 14 echr 4 2 0 1 3 2 0	1 str 1 3 1 1 2 0	2 Fou BIG BS 0 2 1 0 0	4 Is::N Ocks BA 1 0 1 0 0	+/- 12 16 16 17 18 3	GM 1st 2 nd	FT% FG% 3PT% Dead Shootii FG% 3PT% FT% FG% 3PT% FT% FG% 3PT%	2-4 26-64 4-21 8-11 Ball Rebo ng By Pe 4-15 0-2 5-10 8-16 1-5 5-5 12-18 2-5	50° 40.6° 19.0° 72.7° sunds: 1 eriod 26.7° 0.0° 50.0° 100°
NO. 10 24 4 11 12 23 Team	Samyha Suffre Is 82 Name Angel Reese Aneesah Morr Flau'iyae Johns Hailey Van Litt Mikaylah Willia Last-Tear Poa Aalyah Del Ro	Frow From Gh G	Min 29:34 39:20 37:57 35:46 36:01 10:53	26-64 FG M-A 5-10 8-17 6-13 3-7 9-15 0-0 0-0	4-21 3P M-A 0-0 0-2 1-4 1-2 1-5 0-0 0-0	FT M-A 9-16 3-4 0-1 0-0 1-1 4-4 0-0	0 14 Re or 6 3 5 0 2 0 1 0	0 0 0 15 29 15 20 15 20 15 20 15 20 15 20 15 20 15 20 15 20 15 20 15 20	21 21 21 3 3 3 3 3 3 3 3 3	Fouls F FD 4 8 8 4 1 4 1 1 1 1 2 2 3 3 0	0 64 19 19 13 7 20 4 0	6 To AS 2 1 1 5 5 1 0 15	0 14 echr 4 2 0 1 3 2 0 1 1 3	1 sical st	2 Four Bld BS 0 2 1 0 0 1 0	4 dis::N	-18 ONE +/- 12 16 16 17 18 3 8	GM 1st 2 nd 3rd	FT% FG% 3PT% Dead Shootii FG% 3PT% FT% FG% 3PT% FT% FG% 3PT% FF% FF%	2-4 26-64 4-21 8-11 Ball Rebo eng By Pe 4-15 0-2 5-10 8-16 1-5 5-5 12-18 2-5 0-0 7-13 0-1	509 40.69 19.09 72.79 bunds: 1 26.79 0.09 50.09 20.09 1009 66.79 40.09 0.99
NO. 10 24 4 11 12 23 Team	Samyha Suffre Is 82 Name Angel Reese Aneesah Morr Flau'iyae Johns Hailey Van Litt Mikaylah Willia Last-Tear Poa Aalyah Del Ro	Frow From Gh G	Min 29:34 39:20 37:57 35:46 36:01 10:53	26-64 FG M-A 5-10 8-17 6-13 3-7 9-15 0-0 0-0	4-21 3P M-A 0-0 0-2 1-4 1-2 1-5 0-0 0-0	FT M-A 9-16 3-4 0-1 0-0 1-1 4-4 0-0	0 14 Re or 6 3 5 0 2 0 1 0	0 0 0 15 29 15 20 15 20 15 20 15 20 15 20 15 20 15 20 15 20 15 20 15 20	21 21 21 3 3 3 3 3 3 3 3 3	Fouls F FD 4 8 8 4 1 4 1 1 1 1 2 2 3 3 0	0 64 19 19 13 7 20 4 0	6 To AS 2 1 1 5 5 1 0 15	0 14 echr 4 2 0 1 3 2 0 1 1 3	1 sical st	2 Four Bld BS 0 2 1 0 0 1 0	4 dis::N	-18 ONE +/- 12 16 16 17 18 3 8	GM 1st 2nd 3rd 4th	FT% FG% 3PT% FT% Dead Shootii FG% 3PT% FG% 3PT% FF% FG% 3PT% FF% FG% FF% FG% FF% FG%	2-4 26-64 4-21 8-11 Ball Rebo 4-15 0-2 5-10 8-16 1-5 5-5 12-18 2-5 0-0 7-13	509 40.69 19.09 72.79 punds: 1 eriod 26.79 0.09 50.09 1009 66.79 40.09 053.89
NO. 10 24 4 11 12 23 Team	Samyha Suffre Is 82 Name Angel Reese Aneesah Morr Flau'iyae Johns Hailey Van Litt Mikaylah Willia Last-Tear Poa Aalyah Del Ro	Frow From Gh G	Min 29:34 39:20 37:57 35:46 36:01 10:53	26-64 FG M-A 5-10 8-17 6-13 3-7 9-15 0-0 0-0	4-21 3P M-A 0-0 0-2 1-4 1-2 1-5 0-0 0-0	FT M-A 9-16 3-4 0-1 0-0 1-1 4-4 0-0	0 14 Re or 6 3 5 0 2 0 1 0	0 0 0 15 29 15 20 15 20 15 20 15 20 15 20 15 20 15 20 15 20 15 20 15 20	21 21 21 3 3 3 3 3 3 3 3 3	Fouls F FD 4 8 8 4 1 4 1 1 1 1 2 2 3 3 0	0 64 19 19 13 7 20 4 0	6 To AS 2 1 1 5 5 1 0 15	0 14 echr 4 2 0 1 3 2 0 1 1 3	1 sical st	2 Four Bld BS 0 2 1 0 0 1 0	4 dis::N	-18 ONE +/- 12 16 16 17 18 3 8	GM 1st 2nd 3rd 4th	FT% FG% 3PT% Dead Shooti FG% 3PT% FG% 5FT% FG% 5FT% FG% 3PT% FF% FF% FG% 3PT% FF% FG% 3PT% FF% FG% 3PT% FF% FG% 3PT% FF% FG%	2-4 26-64 4-21 8-11 Ball Rebo eng By Pe 4-15 0-2 5-10 8-16 1-5 5-5 12-18 2-5 0-0 7-13 0-1	509 40.69 19.09 72.79 bunds: 1 26.79 0.09 50.09 20.09 1009 66.79 40.09 0.99
NO. 10 24 4 11 12 23 Team	Samyha Suffre Is 82 Name Angel Reese Aneesah Morr Flau'iyae Johns Hailey Van Litt Mikaylah Willia Last-Tear Poa Aalyah Del Ro	Frow From Gh G	Min 29:34 39:20 37:57 35:46 36:01 10:53	26-64 FG M-A 5-10 8-17 6-13 3-7 9-15 0-0 0-0	4-21 3P M-A 0-0 0-2 1-4 1-2 1-5 0-0 0-0	FT M-A 9-16 3-4 0-1 0-0 1-1 4-4 0-0	0 14 Re or 6 3 5 0 2 0 1 0	0 0 0 15 29 15 20 15 20 15 20 15 20 15 20 15 20 15 20 15 20 15 20 15 20	21 21 21 3 3 3 3 3 3 3 3 3	Fouls F FD 4 8 8 4 1 4 1 1 1 1 2 2 3 3 0	0 64 19 19 13 7 20 4 0	6 To AS 2 1 1 5 5 1 0 15	0 14 echr 4 2 0 1 3 2 0 1 1 3	1 sical st	2 Four Bld BS 0 2 1 0 0 1 0	4 dis::N	-18 ONE +/- 12 16 16 17 18 3 8	GM 1st 2nd 3rd 4th	FT% FG% 3PT% Dead Shootii FG% 3PT% FG% 3PT% FG% 3PT% FG% 3PT% FF% FF% FF%	2-4 26-64 4-21 8-11 Ball Rebo ng By Pe 4-15 0-2 5-10 8-16 1-5 5-5 12-18 2-5 0-0 7-13 0-1 7-11	505 40.65 19.05 72.75 punds: 1 26.75 0.05 50.05 50.06 40.05 66.75 40.05 66.75 40.05 66.75 40.05 66.75 66.75

GAME EIGHT: NO. 15 VT 98 - LIU 50





Lead Changes
Times Tied
Time with Lead



GAME NINE: NO. 15 VT 85 - RADFORD 40



Official Basketball Box Score - Final
Radford at Virginia Tech

43.89 37.59 69.29 60.09 50.09 1009 28.69 0.09 62.59 46.29 29.69

dfa	rd - 40	Re	cord: 2-	8																	
			FG	3P	FT	Re	bou	nds	Fo	uls	ΤD	AS	то.	СТ	Blo	cks	+/-		Shootin	g By Pe	riod
0.	Name	Min	M-A	M-A	M-A	OR	DR	тот	PF	FD	112	AS	10	31	BS	BA	+/-	1 st F	G%	2-13	15.4%
5	Terissa Lavoile-Brice F	18:50	0-2	0-0	0-0	1	0	1	2	1	0	0	1	0	0	1	-36	3	PT%	0-7	0.0%
2	Taniya Hanner F	27:35	3-9	1-2	0-0	2	2	4	4	0	7	0	4	0	3	1	-38	F	T%	0-0	0%
1	Pa'Shence Traylor-Walker G	23:33	1-7	1-1	2-2	2	2	4	2	2	5	1	1	1	0	2	-37	2 nd I	FG% BPT%	4-17 3-5	23.5%
5	Olivia Wagner G	20:03	0-5	0-3	0-0	0	2	2	1	0	0	1	1	0	0	1	-28		FT%	7-8	87.5%
3	Ellie Taylor G	21:30	0-2	0-1	0-0	1	1	2	1	1	0	1	3	0	0	1	-20	3rd I		0-15	0.0%
1	Ashlyn Traylor-Walker	29:17	2-16	1-4	11-12	4	1	5	4	7	16	1	2	0	0	5	-21			0-15	
4	Joi Williams	14:16	3-9	1-6	0-0	0	0	0	1	1	7	0	1	1	0	0	-18		PT%	0-4 4-4	0.0%
3	Maci Rhoades	16:27	2-4	1-1	0-2	1	5	6	1	2	5	0	2	0	1	0	-11				
0	Bria Beverly	10:59	0-0	0-0	0-0	0	1	1	0	0	0	0	1	0	0	0	-9	4 th I		5-12	41.7%
13	Kirby Brown	07:53	0-1	0-0	0-0	0	1	1	2	0	0	0	0	0	0	0	-8		BPT%	2-3	66.7%
2	Reniva Jones	05:41	0-2	0-1	0-0	0	0	0	1	0	0	0	1	0	0	1	1		FT%	2-4	50%
2	Arshae Jackson	01:58	0-0	0-0	0-0	0	0	0	0	0	0	0	0	0	0	0	0	GM I		11-57	19.3%
	Emma Fox	01:58	0-0	0-0	0-0	0	1	1	2	0	0	0	0	0	0	0	0		BPT%	5-19	26.3%
ear	0					7	2	9			0		3		_				-T%	13-16	81.3%
ota			11-57	5-19	13-16		_	_	21	14	40	4	20	2	4	12	-45		Dead E	Sall Rebo	unds: 2,

Virgi	ia Tech - 85		Re	cord: 7-	2																	
				FG	3P	FT	Re	bou	nds	Fo	uls				~~	Blo	cks		Sł	nootii	ng By Pe	eriod
NO.	Name		Min	M-A	M-A	M-A	OR	DR	тот	PF	FD	IP	AS	10	51	BS	BA	+/-	1 st FC	3%	10-20	50.0
4	Rose Micheaux	F	16:28	2-4	0-0	0-0	1	2	3	1	0	4	2	1	0	1	-1	17	3F	PT%	2-8	25.0
33	Elizabeth Kitley	C	24:07	6-10	0-0	4-5	5	8	13	0	6	16	5	0	0	2	0	41	FI	F%	0-0	0
5	Georgia Amoore	G	25:07	6-13	1-6	2-2	0	1	1	1	1	15	3	1	0	3	1	41	2 nd FC	3%	7-16	43.8
11	Matilda Ekh	G	20:27	4-8	2-6	2-2	0	0	0	3	1	12	0	0	0	0	0	33	3F	PT%	3-8	37.5
22	Cayla King	G	23:15	3-6	2-5	0-0	0	2	2	2	2	8	2	1	0	0	0	30	FI	F%	9-13	69.2
13	Clara Strack		20:01	3-6	0-0	3-4	2	8	10	1	4	9	0	2	0	3	1	13	3rd FC	3%	9-15	60.0
1	Carleigh Wenzel		25:52	3-8	1-2	4-7	2	2	4	3	4	11	5	3	1	1	1	24	3F	PT%	3-6	50.0
10	Carys Baker		21:04	3-8	2-6	1-2	3	1	4	2	1	9	0	0	2	2	0	23	FI	F%	3-3	100
20	Olivia Summiel		17:01	0-2	0-2	0-0	3	2	5	1	1	0	0	2	0	0	0	9	4 th FC	3%	4-14	28.6
12	Samyha Suffren		06:39	0-0	0-0	1-2	0	0	0	0	1	1	0	1	1	0	0	-6		PT%	0-5	0.0
Tear	1						4	2	6			0		0						F%	5-8	62.5
Tota	ls			30-65	8-27	17-24	20	28	48	14	21	85	17	11	4	12	4	45	GM FC	3%	30-65	46.2
													Te	chn	ical	Foul	s::N	ONE	3F	PT%	8-27	29.6
																			FI	F%	17-24	70.8
	Bu	_	Uelde																	Dead	Ball Rebo	unds: 4

	RU	Hokies	Points from	RU	Hokies	Perio					• • • •
Biggest lead	0 (1 st 10:00)	49 (4 th 6:20)	Turnovers	11	25						TOT
Best Scoring Run	5(2 nd 4:17)	27(3 rd 2:48)	Paint	12	32		130		Siu	401	
Lead Changes		0	Second Chance	11	21	RU	4	18	4	14	40
Times Tied		0	Fast Breaks	0	2	Hokies	20	ne	0.4	10	oc.

GAME 10: NO. 16 VT 84 - RUTGERS 59



Game Time: 5:30 PM Game Duration: 1:47 Attendance: 4:731

5-18 1-7 2-4 9-19 7-11 0-0 5-15 3-9 5-8 10-16 6-10 2-2 29-68 17-37

				FG	3P	FT	Re	bou	nds	Fo	uls	ΤD	AS	то.	СТ	Blo	cks	+/-	
NO.	Name		Min	M-A	M-A	M-A	OR	DR	TOT	PF	FD	110	AS	10	31	BS	BA	+/-	1 st
4	Rose Micheaux	F	15:52	2-4	0-0	4-6	2	1	3	1	3	8	1	0	0	0	1	3	
33	Elizabeth Kitley	C	29:24	5-12	0-0	1-2	1	7	8	3	2	11	0	0	0	1	0	22	
5	Georgia Amoore	G	31:34	6-14	5-10	1-2	0	4	4	4	2	18	8	2	0	2	0	22	2 nd
11	Matilda Ekh	G	32:03	9-15	7-13	0-0	2	3	5	2	2	25	6	0	1	0	1	25	
22	Cayla King	G	34:46	1-10	1-7	1-2	1	3	4	2	4	4	6	3	1	0	1	25	
13	Clara Strack		10:12	0-2	0-0	0-0	2	3	5	4	0	0	0	2	0	1	0	4	3rd
10	Carys Baker		09:37	0-1	0-1	0-0	0	1	1	0	0	0	0	1	0	0	0	-2	Г
1	Carleigh Wenzel		14:10	0-3	0-2	0-0	0	-1	1	2	2	0	1	1	0	1	1	5	
20	Olivia Summiel		22:22	6-7	4-4	2-2	5	6	11	4	2	18	0	0	0	0	0	21	4th
Tear	n					•	2	1	3			0		0					1
Tota	ls			29-68	17-37	9-14	15	30	45	22	17	84	22	9	2	5	4	25	
				•	•	•							Te	chn	ical	Foul	s::N	ONE	GN
																			П

				FG	3P	FT	Re	-por	ınds	Fo	uls					Blo	ocks	
NO.	Name		Min	M-A	M-A	M-A			тот			TP	AS	то	ST	BS	BA	+/-
1	Destiny Adams	F	21:32	1-3	0-0	0-0	2	3	5	3	1	2	1	1	1	1	0	-8
4	Antonia Bates	F	23:45	1-4	1-1	0-0	0	1	1	0	0	3	0	5	1	0	0	-1
54	Chyna Cornwell	F	31:48	2-4	0-0	5-7	2	9	11	4	5	9	0	1	1	0	0	-2
2	Kaylene Smikle	G	40:00	5-15	1-3	11-14	2	2	4	3	8	22	1	3	1	1	1	-2
24	Lisa Thompson	G	30:55	2-13	0-1	4-5	0	3	3	3	3	8	1	0	0	0	2	-1
22	Kassondra Brown		38:53	4-9	1-3	6-8	2	4	6	4	5	15	0	1	1	2	1	-2
0	Jillian Huerter		09:41	0-2	0-0	0-0	0	0	0	0	0	0	1	0	0	0	1	-1
20	Erica Lafayette		03:26	0-0	0-0	0-0	0	0	0	0	0	0	0	1	0	0	0	-3
Tean	n						1	4	5		\neg	0		0				
Tota	ls			15-50	3-8	26-34	9	26	35	17	22	59	4	12	5	4	5	-2
					_								T	echr	nical	Fou	ıls::N	101

	2	FG 76	2-10	20.076
25		3PT%	0-1	0.0%
13		FT%	7-12	58.3%
23	3 rd	FG%	3-11	27.3%
8		3PT%	0-0	0.0%
2		FT%	9-11	81.8%
	4 th	FG%	5-13	38.5%
25		3PT%	1-3	33.3%
NE		FT%	9-10	90%
	GM	FG%	15-50	30.0%
		3PT%		37.5%
		FT%	26-34	76.5%
		Dead	Ball Rebo	unds: 4, 0

Shooti FG% 3PT% FT%

	VT	RU									
	V I	nυ	Points from	VT	RU	Dav		L. D.		10-	oring
gest lead	25 (4th 0:34)	0.4510.470		•••							
igeot ieuu	25 (4 0.34)	3 (1 0.4/)	Turnovers	11	10		1st	2nd	3rd	4th	TOT
st Scoring Run	11(2 nd 6:38)	6(2 nd 2:52)		16	22	_	-	25			84
d Changes	6	;	Second Chance	22	10	V I	13	25	18	28	84
nes Tied	4		Fast Breaks	8	17	DII	10	11	15	20	59
ne with Lead	32-17	03:11	Bench	18	15	ηU	13	1.1	15	20	39



GAME 11: NO. 15 VT 76 - WILLIAM & MARY 43



Official Basketball Box Score - Final William and Mary at Virginia Tech

/illis	m and Mary - 43		Re	cord: 4-									_					_			
				FG	3P	FT	Re	bou	nds	Fo	uls	ΤP	۸.	то	ет	Blo	cks	+/-		ng By Pe	riod
NO.	Name		Min	M-A	M-A	M-A	OR	DR	TOT	PF	FD		AS	.0	31	BS	BA	4/-	1st FG%	5-17	29.4%
14	Rebekah Frisby-Smith	F	17:02	0-4	0-1	0-0	0	1	1	3	0	0	0	0	1	0	1	-5	3PT%	3-8	37.5%
20	Nylah Young	F	05:30	0-5	0-3	0-0	1	0	1	1	0	0	0	0	0	0	0	-3	FT%	1-1	100%
23	Kayla Rolph	F	19:25	1-3	0-0	0-0	0	3	3	1	0	2	1	1	2	0	0	-12	2 nd FG%	4-16	25.0%
0	Alexa Mikeska	G	26:21	0-0	0-0	0-0	0	4	4	1	2	0	3	2	1	0	0	-11	3PT%	1-5	20.0%
5	Bella Nascimento	G	30:22	8-20	4-9	2-3	1	3	4	2	2	22	2	4	2	0	1	-27	FT%	1-2	50%
3	Kayla Beckwith		25:42	0-3	0-0	0-0	2	4	6	5	0	0	0	1	0	0	0	-19	3rd FG%	3-15	20.0%
1	Cassidy Geddes		25:33	3-8	1-4	2-2	0	1	1	2	2	9	1	0	0	0	1	-24	3PT%	1-3	33.3%
35	Anahi-Lee Cauley		25:08	1-7	0-0	0-0	0	2	2	4	1	2	0	1	1	0	1	-24	FT%	2-2	100%
24	Cate Carlson		13:25	1-6	0-4	4-4	0	2	2	2	3	6	1	0	1	0	0	-19	4th FG%	2-11	18.2%
2	Monet Dance		05:21	0-2	0-0	0-0	0	1	1	0	0	0	0	1	0	0	1	-12	3PT%	0-5	0.0%
31	Madison Magee		04:15	0-1	0-0	2-2	1	0	1	0	2	2	0	1	0	0	0	-8	FT%	6-6	100%
12	Ruthie Montella		01:56	0-0	0-0	0-0	0	1	1	0	1	0	0	0	0	0	0	-1	GM FG%	14-59	23.7%
ear	п						2	3	5			0		1					3PT%	5-21	23.8%
Tota	ls			14-59	5-21	10-11	7	25	32	21	13	43	8	12	8	0	5	-33	FT%	10-11	90.9%

Virgi	nia Tech - 76	Re	cord: 9	2														
			FG	3P	FT	Re	bοι	ınds	Fo	uls	ΤP	AS	т0	СТ	Blo	cks	+/-	ı
NO.	Name	Min	M-A	M-A	M-A	OR	DR	TOT	PF	FD	112	AS	10	31	BS	BA	+/-	ı
4	Rose Micheaux F	07:39	0-0	0-0	0-0	0	1	1	0	0	0	0	0	0	0	0	-2	ı
33	Elizabeth Kitley C	34:56	9-18	0-0	5-6	5	12	17	0	10	23	3	3	1	2	0	28	ı
5	Georgia Amoore G	34:47	4-14	2-7	2-2	1	4	5	2	3	12	7	3	1	1	0	33	ı
11	Matilda Ekh G	22:21	1-8	1-7	0-0	1	2	3	0	0	3	1	1	0	0	0	2	ı
22	Cayla King G	30:08	3-7	3-7	0-0	1	2	3	4	3	9	1	0	2	1	0	22	ı
20	Olivia Summiel	25:40	1-2	0-1	0-0	4	8	12	1	0	2	0	2	0	0	0	22	ı
10	Carys Baker	16:16	3-5	3-5	4-4	0	1	1	0	2	13	2	0	0	0	0	26	ı
13	Clara Strack	11:45	2-5	1-1	2-2	0	4	4	2	1	7	0	2	1	1	0	18	ı
1	Carleigh Wenzel	13:33	2-3	0-1	1-1	1	1	2	3	1	5	0	0	0	0	0	13	ı
12	Samyha Suffren	02:55	0-1	0-0	2-2	0	1	1	1	1	2	0	0	0	0	0	3	ı
Tea	п					0	3	3			0		0					i
Tota	ils		25-63	10-29	16-17	13	39	52	13	21	76	14	11	5	5	0	33	ı

	Tribe	Hokies	Points from	Tribo	Hokies	D					
Biggest lead	8 (1 st 3:47)	33 (4 th 1:32)	Turnovers	8	19	Perio		2nd			
Best Scoring Run	6(1 st 6:18)	15(4 th 1:58)	Paint	16	26						
Lead Changes		7	Second Chance	3	15	Tribe	14	10	9	10	43
Times Tied		2	Fast Breaks	2	5	Hokies	10	14	20	20	70
Time with I end	08-56	28:13	Rench	19	20	nokies	13	140	20	29	70

LIVESTATS

GAME 12: NO. 14 VT 91 - PITT 41

NC44

1st FG%
3PT%
FT%
2nd FG%
3PT%
FT%
3rd FG%
3PT%
FT%
4th FG%
3PT%
GM FG%
3PT%
FT%
FT% 9-20 4-10 0-0 5-18 1-7 1-1 10-14 5-6 6-6 10-14 4-6 2-3 34-66 14-29

itt -	**		ne	ord: 6-		_	-		-									_		_	
				FG	3P	FT	Re	bou	ınds	Fo	uls	тр	AS	то	ет	Blo	cks	+/-		ng By P	eriod
NO.	Name		Min	M-A	M-A	M-A	OR	DR	TOT	PF	FD		AS	.0	31	BS	BA	Ψ/-	1st FG%	2-11	18.29
2	Liatu King	П	31:43	7-10	0-0	5-6	1	3	4	3	4	19	2	2	1	0	2	-39	3PT%	0-3	0.09
13	Lauren Rust	F	08:19	0-1	0-0	0-0	0	2	2	1	0	0	0	2	0	0	1	-19	FT%	1-2	50%
10	Bella Perkins	G	33:04	1-9	1-5	1-2	0	1	1	0	1	4	2	3	0	0	1	-40	2 nd FG%	5-13	38.5%
11	Marley Washenitz	G	31:35	0-4	0-1	0-0	1	5	6	4	2	0	1	4	2	0	0	-42	3PT%	1-3	33.39
20	Aislin Malcolm	G	24:52	4-11	0-2	1-2	0	1	1	2	2	9	2	3	0	0	2	-43	FT%	0-0	09
0	Gabby Hutcherson		27:59	3-9	2-3	0-0	0	1	1	1	1	8	0	1	0	1	0	-24	ard FG%	5-14	35.79
1	Aaryn Battle		19:57	0-1	0-0	0-0	2	4	6	1	0	0	1	3	1	0	0	-12	3PT%	1-5	20.09
14	Jala Jordan		09:36	0-5	0-2	0-0	0	1	1	3	0	0	0	0	0	1	0	-12	FT%	2-4	509
15	Rapuluchi Ayodele		06:24	0-0	0-0	0-0	0	1	1	1	0	0	0	0	0	1	0	-11	4th FG%	3-13	23.19
3	Jasmine Timmerson		03:16	0-0	0-0	0-0	0	0	0	0	0	0	0	0	0	0	0	-4	3PT%	1-2	50.09
55	Raeven Boswell		03:16	0-1	0-0	1-2	0	0	0	0	2	1	0	0	0	0	0	-4	FT%	5-6	83.3%
Tear	n				•		3	2	5			0		0					GM FG%	15-51	29.4%
Γota	ls			15-51	3-13	8-12	7	21	28	16	12	41	8	18	4	3	6	-50	3PT%	3-13	23.19
_													-	oobr	sical	Eau	le:-N	ONE	FT%	8-12	66.7%

				FG	3P	FT	Re	bou	ınds	Fo	uls					Blo	cks	Π.
NO.	Name		Min	M-A	M-A	M-A	OR	DR	тот	PF	FD	TP	AS	то	ST	BS	BA	+/
4	Rose Micheaux	F	12:36	1-2	0-0	0-0	2	0	2	2	0	2	0	0	0	1	0	18
33	Elizabeth Kitley	С	32:56	5-15	0-0	0-0	1	8	9	0	2	10	2	0	0	1	1	4
5	Georgia Amoore	G	30:15	7-13	3-8	3-3	1	2	3	3	5	20	3	3	2	0	0	3
11	Matilda Ekh	G	27:15	6-10	3-6	1-1	0	0	0	0	2	16	4	0	0	0	0	4
22	Cayla King	G	28:54	4-11	3-9	0-0	2	1	3	0	0	11	3	0	2	0	0	4
20	Olivia Summiel		19:36	4-4	0-0	2-2	3	8	11	2	2	10	1	0	2	2	0	3
1	Carleigh Wenzel		19:03	3-5	2-3	3-4	1	2	3	1	4	11	4	4	0	0	1	1
13	Clara Strack		12:05	1-3	0-0	0-0	0	2	2	1	1	2	1	1	0	1	1	5
10	Carys Baker		14:05	3-3	3-3	0-0	1	2	3	2	0	9	0	0	0	1	0	8
12	Samyha Suffren		03:16	0-0	0-0	0-0	0	0	0	1	0	0	1	0	0	0	0	4
Tear	n						0	4	4			0		0				Т
Tota	ls			34-66	14-29	9-10	11	29	40	12	16	91	19	8	6	6	3	5

	UP	Hokies	Points from		hr						
Biggest lead	0.(151.10-00)	51 (4 th 0:43)		UP	Hokies	Perio					
	,		Tuttiovers	-/	24		1st	2nd	3rd	4th	TOT
Best Scoring Run	9(2 nd 7:23)	12(3 rd 9:21)	Paint	16	24		1_				
Lead Changes	-	0	Second Chance	4	10	UP	5	11	13	12	41
Times Tied		0	Fast Breaks	2	0	Hokies	- 00	10	24	00	91
Time with Lead	00:00	38:58	Bench	9	32	nokies	122	12	31	26	91

ET SENSES SYMPTS



GAME 13: NO. 13 VT 82 - WAKE FOREST 73

NC44

Official Basketball Box Score - Final
Virginia Tech at Wake Forest

				FG	3P	FT	Re	bou	ınds	Fo	uls	ΤP	•	то	~~	Blo	cks	,	Н
NO.	Name		Min	M-A	M-A	M-A	OR	DR	тот	PF	FD	IP	AS	10	51	BS	ВА	+/-	Н
4	Rose Micheaux	F	17:59	5-6	0-0	3-5	4	3	7	0	3	13	1	0	0	0	0	14	Н
33	Elizabeth Kitley	C	31:33	10-15	0-0	7-10	4	8	12	3	8	27	1	7	1	4	1	-2	Н
5	Georgia Amoore	G	38:47	8-18	3-8	1-2	1	0	1	2	3	20	10	2	1	0	0	9	П
11	Matilda Ekh	G	36:49	4-7	3-5	0-0	0	4	4	1	3	11	1	1	1	1	0	0	Н
22	Cayla King	G	24:03	2-5	2-4	0-0	0	1	1	4	1	6	1	0	0	0	0	14	Н
20	Olivia Summiel		24:44	0-2	0-2	0-0	2	2	4	2	0	0	1	5	0	0	0	-1	П
1	Carleigh Wenzel		08:57	0-0	0-0	0-0	0	3	3	0	1	0	0	1	0	0	0	-1	ı
13	Clara Strack		04:44	1-2	0-0	0-0	2	0	2	1	0	2	1	1	0	0	0	9	Н
10	Carys Baker		12:24	1-1	1-1	0-0	0	1	1	1	1	3	0	0	0	0	0	3	П
Tear	n		•		•	•	0	3	3			0		0					Н
Tota	ls			31-56	9-20	11-17	13	25	38	14	20	82	16	17	3	5	1	9	Н
				•									Te	chn	ical	Foul	s::N	ONE	

Shoo	ting By P	eriod
1 st FG%	6-14	42.9%
3PT%	3-8	37.5%
FT%	4-4	100%
2 nd FG%	9-16	56.3%
3PT%	3-5	60.0%
FT%	3-7	42.9%
3rd FG%	9-17	52.9%
3PT%	2-6	33.3%
FT%	1-2	50%
4th FG%	7-9	77.8%
3PT%	1-1	100.0%
FT%	3-4	75%
GM FG%	31-56	55.4%
3PT%	9-20	45.0%
FT%	11-17	64.7%

Wake	Forest - 73		He	cord: 4-	10 (0-2)													
				FG	3P	FT	Re	ebou	ınds	Fo	uls		AS		~~	Blo	cks	,	ıſ
NO.	Name		Min	M-A	M-A	M-A	OR	DR	TOT	PF	FD	IP	AS	10	51	BS	BA	+/-	H
5	Malaya Cowles	F	19:50	1-2	0-0	2-2	0	2	2	4	1	4	2	1	1	0	0	2	Н
2	Kaia Harrison	G	32:26	6-10	0-1	1-3	0	1	1	3	3	13	2	0	1	0	1	-4	Н
11	Raegyn Conley	G	07:44	0-2	0-1	0-0	0	0	0	2	0	0	0	0	1	0	0	-7	
21	Elise Williams	G	36:27	10-18	3-5	6-6	0	2	2	2	5	29	3	1	3	0	0	-9	П
32	Alexandria Scruggs	G	28:54	5-9	0-1	1-2	2	1	3	4	2	11	0	3	1	1	2	-11	П
0	Alyssa Andrews		25:32	2-3	1-1	0-0	1	2	3	1	0	5	0	1	1	0	0	6	١.
22	Madisyn Jordan		13:17	0-7	0-4	0-0	2	2	4	1	1	0	0	0	1	0	0	-10	ıľ
12	Kate Deeble		24:19	4-8	3-6	0-0	1	1	2	1	2	11	1	2	1	0	2	-7	Н
14	Rylie Theuerkauf		03:39	0-1	0-1	0-0	0	0	0	1	0	0	0	1	0	0	0	-11	Į,
4	Aliah McWhorter		07:52	0-0	0-0	0-0	0	0	0	1	0	0	0	0	0	0	0	6	ıľ
Tear	n				•		2	1	3			0		0					П
Tota	ils			28-60	7-20	10-13	8	12	20	20	14	73	8	9	10	1	5	-9	l
					•								To	echn	ical	Fou	ls::N	ONE	П
													-						

ш		Shooti	ing By Pe	eriod
H	st	FG%	5-16	31.3%
Ш		3PT%	2-7	28.6%
Ш		FT%	3-4	75%
H	nd	FG%	5-18	27.8%
Ш		3PT%	1-6	16.7%
Ш		FT%	0-0	0%
Ш	rd	FG%	10-12	83.3%
П		3PT%	2-3	66.7%
ш		FT%	7-9	77.8%
4	th	FG%	8-14	57.1%
Ш		зрт%	2-4	50.0%
11		FT%	0-0	0%
J١	ЗM	FG%	28-60	46.7%
Ξl		зрт%	7-20	35.0%
		FT%	10-13	76.9%

	VAT	WFU	1	Points from	WAT	WFU	1			_		
Biggest lead	21 (2 nd 1:55)	0 (45) 4 54)					1	Perio				
					14	24			1st	2nd	3rd	Ī
Best Scoring Run	15(2 nd 6:25)	10(1 st 4:51)		Paint	30	30	1	VAT			21	t
Lead Changes	2		1	Second Chance	23	5	1	VAI	19	24	21	ı
Times Tied	3		1	Fast Breaks	11	4	1	WFU	15		29	Ī
Time with Lead	36:47	00:34	1	Bench	5	16	1	WFU	15		29	ı

GAME 14: NO. 13 VT 63 - NO. 3 NCSU 62



Official Basketball Box Score - Final NC State at Virginia Tech 01/07/24 Cassell Collseum, Blacksburg, Va 2023-24 Women's Basketball

				FG	3P	FT	Re	bou	nds	Fo	uls	ΤP	•	то	~~	Blo	cks	,	Shooti	ng By Pe	eriod
10.1	Name		Min	M-A	M-A	M-A	OR	DR	тот	PF	FD	IP	AS	10	51	BS	BA	+/-	1st FG%	7-17	41.2%
2 N	Mimi Collins	П	30:04	4-12	1-4	0-0	1	4	5	4	1	9	0	0	0	0	1	0	3PT%	4-11	36.4%
10 A	Aziaha James	G	18:57	2-7	0-2	0-0	0	2	2	4	0	4	1	1	0	0	0	1	FT%	1-2	50%
21 N	Madison Hayes	G	37:49	7-9	4-5	3-4	1	8	9	0	3	21	1	0	1	1	1	5	2 nd FG%	4-12	33.3%
22 5	Saniya Rivers	G	40:00	5-15	1-5	1-2	0	6	6	0	2	12	3	3	1	2	1	-1	3PT%	1-6	16.7%
35 Z	Zoe Brooks	G	40:00	3-9	0-2	2-2	1	3	4	1	2	8	5	4	1	0	1	-1	FT%	0-0	0%
24 L	Laci Steele		21:03	3-6	2-5	0-0	0	2	2	0	0	8	0	2	0	0	0	-2	3rd FG%	10-16	62.5%
42 N	Mallory Collier		02:24	0-0	0-0	0-0	0	1	1	0	0	0	0	0	0	0	0	-4	3PT%	1-2	50.0%
11 N	Maddie Cox		02:11	0-0	0-0	0-0	0	0	0	0	0	0	0	1	0	0	0	-6	FT%	3-4	75%
15 L	Lizzy Williamson		07:32	0-1	0-0	0-0	1	1	2	0	0	0	1	0	0	0	0	3	4th FG%	3-14	21.4%
eam							2	4	6			0		2					3PT%	2-4	50.0%
otals	3			24-59	8-23	6-8	6	31	37	9	8	62	11	13	3	3	4	-1	FT%	2-2	100%
						•							Т	echr	nical	Foul	s::N	ONE	GM FG%	24-59	40.7%
																			3PT%	8-23	34.8%
																			FT%	6-8	75.0%

				FG	3P	FT	Re	bou	ınds	Fo	uls	<u> </u>		то		Blo	ocks	
NO.	Name		Min	M-A	M-A	M-A	OR	DR	тот	PF	FD	TP	AS	10	Si	BS	BA	+/-
4	Rose Micheaux	F	06:37	0-0	0-0	0-0	0	0	0	0	0	0	0	0	0	0	0	-10
33	Elizabeth Kitley	С	38:30	12-24	0-0	3-4	3	9	12	0	4	27	2	2	0	2	0	2
5	Georgia Amoore	G	40:00	9-24	3-11	0-0	0	2	2	2	1	21	7	5	2	1	1	1
11	Matilda Ekh	G	24:43	3-5	0-1	0-0	1	4	5	0	1	6	0	0	0	0	1	-1
22	Cayla King	G	35:34	1-4	1-4	0-0	2	3	5	3	2	3	2	1	0	0	1	2
20	Olivia Summiel		13:48	0-0	0-0	0-0	1	2	3	3	0	0	2	0	0	0	0	0
1	Carleigh Wenzel		15:17	0-2	0-0	0-0	0	6	6	0	0	0	0	0	0	0	0	13
10	Carys Baker		24:01	2-6	2-6	0-0	0	2	2	0	1	6	0	0	1	1	0	10
13	Clara Strack	- 1	01:30	0-0	0-0	0-0	0	0	0	0	0	0	0	0	0	0	0	-
Tean	n						0	0	0			0		0		1		
Tota	ls	3-4	7	28	35	8	9	63	13	8	3	4	3	1				

	Shooti	ng By Pe	eriod
1 st	FG%	5-15	33.3%
	3PT%	1-4	25.0%
	FT%	2-2	100%
2 nd	FG%	5-15	33.3%
	3PT%	2-9	22.2%
	FT%	0-0	0%
3 rd	FG%	9-17	52.9%
	3PT%	2-2	100.0%
	FT%	0-0	0%
4 th	FG%	8-18	44.4%
	3PT%	1-7	14.3%
	FT%	1-2	50%
GM	FG%	27-65	41.5%
	3PT%	6-22	27.3%
	FT%	3-4	75.0%

	Pack	Hokies									
			Points from	Pack	Hokies	Perior	d by	Per	iod \$	Scor	ing
	13 (3 rd 5:22)			5	10		1st	2nd	3rd	4th	TOT
Best Scoring Run	7(1 st 4:38)	12(4 th 1:28)	Paint	24	26		19	9	24	40	62
Lead Changes	3	3	Second Chance	3	8	Pack	19	9	24	10	62
Times Tied	3		Fast Breaks	6	0	Hokies	10	10	20	10	co
Time with Lead	35:27	01:27	Bench	8	6	nukles	13	12	20	18	63





GAME 15: NO. 11 VT 76 - MIAMI 52



Official Basketball Box Score - Final **Miami at Virginia Tech** 01/11/24 Cassell Collseum, Blacksburg, Va.

Game Time: 8:02 PM Game Duration: 1:50 Attendance: 4,672

	Min 14:53 24:18	FG M-A 1-2	3P M-A 0-0	FT M-A 0-0	OR		nds	Fo	uls					Blo	cke			ng By Pe	riod
G	14:53	1-2				DR						то				+/-	3110011		
G			0-0				101	PF	FD		AS	.0	31	BS	BA	Ψ/-	1st FG%	6-15	40.0%
	24:18			0-0	1	1	2	2	0	2	1	2	0	1	0	-20	3PT%	1-4	25.0%
		4-10	1-2	0-0	2	2	4	0	0	9	0	3	0	0	0	-20	FT%	1-3	33.3%
	23:17	0-8	0-2	0-0	0	4	4	3	0	0	1	2	1	0	0	-18	2nd FG%	5-12	41.7%
G	33:16	5-8	0-1	0-1	0	8	8	2	1	10	2	2	0	0	0	-18	3PT%	0-5	0.0%
G	28:40	6-11	2-6	5-6	0	2	2	2	4	19	4	1	0	0	0	-18	FT%	0-0	0%
	11:02	1-3	0-0	0-0	1	1	2	2	1	2	0	2	0	2	0	4	ard FG%	6-19	31.6%
	16:47	0-3	0-2	0-0	0	3	3	2	0	0	0	1	0	0	0	-2	3PT%	1-5	20.0%
	23:57	4-8	0-1	0-0	3	3	6	3	1	8	2	1	5	0	0	-16	FT%	2-2	100%
	07:32	1-3	0-0	0-1	2	0	2	5	2	2	0	1	0	1	0	1	4th FG%	5-15	33.3%
	16:18	0-5	0-4	0-0	0	0	0	1	0	0	0	1	0	0	0	-13			25.0%
					3	2	5			0		1					FT%	2-3	66.7%
		22-61	3-18	5-8	12	26	38	22	9	52	10	17	6	4	0	-24	GM FG%	22-61	36.1%
			•			Tec	hnic	al Fr	nule	·Snc	arms	n 3 ^{rc}	3-17	Dian	or 4	กลาด	3PT%	3-18	16.7%
									Julo	.ope	w ////		0.17	_ wy	U. 4	0.00	FT%	5-8	62.5%
		16:47 23:57 07:32	G 28:40 6-11 11:02 1-3 16:47 0-3 23:57 4-8 07:32 1-3 16:18 0-5	G 28:40 6-11 2-6 11:02 1-3 0-0 16:47 0-3 0-2 23:57 4-8 0-1 07:32 1-3 0-0 16:18 0-5 0-4	G 28:40 6-11 2-6 5-6 11:02 1-3 0-0 0-0 16:47 0-3 0-2 0-0 23:57 4-8 0-1 0-0 07:32 1-3 0-0 0-1 16:18 0-5 0-4 0-0	G 28:40 6-11 2-6 5-6 0 11:02 1-3 0-0 0-0 1 16:47 0-3 0-2 0-0 0 0 0-0 12:57 4-8 0-1 0-0 13 07:32 1-3 07:32 1-3 0-0 0-1 12:58 0-5 0-1 0-1 12:58 0-5 0-1 0-1 0-1 0-1 0-1 0-1 0-1 0-1 0-1 0-1	G 28:40 6-11 2-6 5-8 0 2 11:02 1-3 0-0 0-0 1 1 16:47 0-3 0-2 0-0 0-3 3 23:57 4-8 0-1 0-0 3 3 07:32 1-3 0-0 0-1 2 0 16:18 0-5 0-4 0-0 0 0 16:18 3-18 5-8 12 26	G 2840 6.11 2-6 5-6 0 2 2 2 11:02 13:30 0.00 0.0 10 1 2 2 2 2 2 2 2 2 2 2 2 2 2 2 2 2 2	G 28:40 6:11 2-6 6 0 2 2 2 2 1 1:02 1:30 0 0 0 0 0 0 1 1 2 2 2 2 1 6:47 0 3 0 2 0 0 0 3 3 3 2 2 25:57 4-8 0 10 10 13 3 6 3 3 10 10:12 10:1	G 2840 6-11 24 65 0 2 2 2 4 1 11:02 1-3 0-0 0-0 0 1 1 2 2 2 1 1 16:47 0-3 0-2 0-0 0 3 3 6 0 3 1 2 2 1 1 16:48 0-5 0-0 0 1 1 1 1 1 1 1 1 1 1 1 1 1 1 1 1 1	G 28:40 6-11 2-6 5-6 0 2 2 2 2 4 19 11:02 1-3 0-0 0-0 1 1 2 2 2 1 2 2 16:47 0-3 0-2 0-0 1 3 3 3 2 2 0 22:57 4-8 0-1 0-0 1 3 3 6 3 1 8 07:32 1-3 0-0 0-1 2 5 5 2 5 2 16:18 0-5 0-4 0-0 0 0 0 0 1 0 1 0 0 07:32 1-3 0-0 0-1 2 5 5 2 2 16:18 0-5 0-4 0-0 1 0 0 0 0 1 0 1 0 0 07:32 1-3 0-0 0-1 0 0 0 0 0 0 0 0 0 07:32 1-3 0-0 0-1 0 0 0 0 0 0 0 0 0 0 07:32 1-3 0-0 0-1 0 0 0 0 0 0 0 0 0 0 0 0 07:32 1-3 0-0 0-1 0 0 0 0 0 0 0 0 0 0 0 0 0 0 0 0	G 2840 611 28 5 6 0 2 2 2 2 1 19 4 19 4 19 1102 130 60 0 1 1 2 2 1 1 2 1 2 1 1 1 2 1 1 1 2 1 1 1 2 1 1 1 2 1 1 1 1 2 1 1 1 2 1	G 28x0	G 28x0 6-11 26 5c8 0 2 2 2 2 4 19 4 1 2 2 2 2 2 2 1 19 4 1 1 2 2 5c8 0 2 2 2 2 2 2 1 19 4 1 1 2 2 2 1 1 2 2 2 1 2 2 2 2 2 2 2 2	G 2840 611 26 56 50 2 2 2 4 19 4 1 0 0 0 0 1 100 100 100 100 100 1 0 1	G 2840 6-11 26 5-6 0 2 2 2 4 19 4 1 0 0 0 0 0 0 0 1 1 1 100 1-36 5 6 1 0 2 2 2 4 1 19 4 1 1 0 0 0 0 0 0 1 1 1 1 100 1-36 5 6 1 1 1 1 1 1 1 1 1 1 1 1 1 1 1 1 1	G 2840 6-11 24 5-6 6 0 2 2 2 2 4 19 4 1 10 0 0 0 1-18 1102 1-3 0 0 0 0 1 14 1102 1-3 0 0 0 0 1 14 1102 1-3 0 10 0 1 0 1 14 1102 1-3 0 1 0 1 0 1 1 1 1 1 1 1 1 1 1 1 1 1 1	G 2840 6-11 2-6 5-6 0 2 2 2 4 19 4 1 10 0 0 0 1-18 1102 1-30 0 0 0 0 0 1 10 1 102 1-30 1 102 1-30 1 102 1-30 1 102	G 2840 6-11 24 5-6 0 2 2 2 4 19 4 1 0 0 0 18 FT% 0.0 100 18 1102 13.3 0 0 0 0 1 18 2 1 2 1 2 0 2 0 2 0 2 0 2 0 2 0 18 2 19 1102 13.3 0 10 0 1 0 1 18 1647 0.3 0.2 0 0 0 0 1 1 0 0 0 0 1 2 18 1647 0.3 0.2 0.2 0 0 0 3 3 2 0 0 0 0 1 0 0 0 0 0 0 0 1 0 0 0 0 1 0 0 0 0 1 0 0 0 0 1 0 0 0 0 1 0 0 0 0 1 0 0 0 0 0 0 1 0 0 0 0 0 1 0 0 0 0 0 0 0 1 0

				FG	3P	FT	Re	bou	ınds	Fo	uls	ΤD	40	то	СТ	Blo	cks	+/-	Shoo	ting By Pe	eriod
NO.	Name		Min	M-A	M-A	M-A	OR	DR	TOT	PF	FD	112	AS	10	31	BS	BA	+/-	1st FG%	6-15	40.0%
44	Kyla Oldacre	С	14:53	1-2	0-0	0-0	1	1	2	2	0	2	1	2	0	1	0	-20	3PT%	1-4	25.0%
4	Jasmyne Roberts	G	24:18	4-10	1-2	0-0	2	2	4	0	0	9	0	3	0	0	0	-20	FT%	1-3	33.3%
5	Jaida Patrick	G	23:17	0-8	0-2	0-0	0	4	4	3	0	0	1	2	1	0	0	-18	2nd FG%	5-12	41.7%
12	Ja'Leah Williams	G	33:16	5-8	0-1	0-1	0	8	8	2	1	10	2	2	0	0	0	-18	3PT%	0-5	0.0%
30	Shayeann Day-Wilson	G	28:40	6-11	2-6	5-6	0	2	2	2	4	19	4	1	0	0	0	-18	FT%	0-0	0%
35	Latasha Lattimore		11:02	1-3	0-0	0-0	1	-1	2	2	1	2	0	2	0	2	0	4	ard FG%	6-19	31.6%
1	Lemyah Hylton		16:47	0-3	0-2	0-0	0	3	3	2	0	0	0	1	0	0	0	-2	3PT%	1-5	20.0%
13	Lashae Dwyer		23:57	4-8	0-1	0-0	3	3	6	3	1	8	2	1	5	0	0	-16	FT%	2-2	100%
32	Lazaria Spearman		07:32	1-3	0-0	0-1	2	0	2	5	2	2	0	1	0	1	0	1	4th FG%	5-15	33.3%
21	Ally Stedman		16:18	0-5	0-4	0-0	0	0	0	1	0	0	0	1	0	0	0	-13	3PT%		25.0%
Tear	n				•	•	3	2	5			0		1		•			FT%	2-3	66.7%
Tota	ls			22-61	3-18	5-8	12	26	38	22	9	52	10	17	6	4	0	-24	GM FG%	22-61	36.1%
					•			Tor	hnic	ol F	nule	·Snc	arm	an 3 ^{ll}	d3-1	7Пил	or A	th 9:08	3PT%	3-18	16.7%
											Jui 3	·opc			0.11		,	0.00	FT%	5-8	62.5%
Virgir	nia Tech - 76		Rec	ord: 13-	-2 (4-0)														Dea	d Ball Rebo	unds: 1, 0

Virgir	nia Tech - 76		Re	cord: 13	-2 (4-0)													
				FG	3P	FT	Re	bou	ınds	Fo	uls	TD	AS	τ0	ст	Blo	cks	+/-	ı
NO.	Name		Min	M-A	M-A	M-A	OR	DR	TOT	PF	FD	112	АЗ	10	31	BS	BA	+/-	ı
4	Rose Micheaux	F	06:41	0-1	0-0	3-4	2	2	4	0	2	3	1	0	0	0	0	3	ı
33	Elizabeth Kitley	C	33:50	11-19	1-1	8-10	3	8	11	2	7	31	1	4	1	0	1	24	ı
5	Georgia Amoore	G	34:13	4-13	2-10	6-7	0	3	3	1	6	16	6	7	2	0	0	25	ı
11	Matilda Ekh	G	23:38	4-7	4-7	0-0	0	1	1	0	0	12	1	0	0	0	0	23	ı
22	Cayla King	G	26:43	1-4	1-4	0-0	0	5	5	2	1	3	2	0	1	0	0	7	ı
10	Carys Baker		12:32	0-1	0-1	0-0	0	2	2	0	1	0	0	0	0	0	0	4	ı
1	Carleigh Wenzel		30:29	1-6	0-2	2-2	0	3	3	1	2	4	4	1	2	0	1	21	ı
20	Olivia Summiel		16:36	2-4	1-1	0-0	2	1	3	1	1	5	0	0	0	0	0	9	ı
12	Samyha Suffren		04:57	0-1	0-0	0-0	0	0	0	1	0	0	1	0	0	0	0	-4	ı
13	Clara Strack		10:21	1-5	0-0	0-0	4	1	5	1	0	2	2	0	0	0	2	8	ı
Tear	n			•	•		1	3	4			0		0					ı
Tota	ls			24-61	9-26	19-23	12	29	41	9	20	76	18	12	6	0	4	24	i

•	Ivallic	141111	mr-A	M-M	m-A	Un	DI	101	PF	FD					00	DA		1-1	FG 76	4-10	21.170
	Rose Micheaux F	06:41	0-1	0-0	3-4	2	2	4	0	2	3	1	0	0	0	0	3		3PT%	0-8	0.0%
ŧ	Elizabeth Kitley C	33:50	11-19	1-1	8-10	3	8	11	2	7	31	1	4	1	0	1	24		FT%	6-8	75%
	Georgia Amoore G	34:13	4-13	2-10	6-7	0	3	3	1	6	16	6	7	2	0	0	25	2 ^{nc}	FG%	11-17	64.7%
	Matilda Ekh G	23:38	4-7	4-7	0-0	0	1	1	0	0	12	1	0	0	0	0	23		3PT%	3-5	60.0%
	Cayla King G	26:43	1-4	1-4	0-0	0	5	5	2	1	3	2	0	1	0	0	7		FT%	1-1	100%
١	Carys Baker	12:32	0-1	0-1	0-0	0	2	2	0	1	0	0	0	0	0	0	4	3rd	FG%	3-11	27.3%
	Carleigh Wenzel	30:29	1-6	0-2	2-2	0	3	3	1	2	4	4	1	2	0	1	21		3PT%	3-8	37.5%
١	Olivia Summiel	16:36	2-4	1-1	0-0	2	1	3	1	1	5	0	0	0	0	0	9		FT%	8-10	80%
	Samyha Suffren	04:57	0-1	0-0	0-0	0	0	0	1	0	0	1	0	0	0	0	-4	4th	FG%	6-14	42.9%
	Clara Strack	10:21	1-5	0-0	0-0	4	1	5	1	0	2	2	0	0	0	2	8	1	3PT%	3-5	60.0%
1	n					1	3	4			0		0						FT%	4-4	100%
ε	ls		24-61	9-26	19-23	12	29	41	9	20	76	18	12	6	0	4	24	GN	FG%	24-61	39.3%
												Te	chni	ical	Foul	s::N	ONE		3PT%	9-26	34.6%
																			FT%	19-23	82.6%
																			Dead B	Ball Rebo	unds: 3, 0

	Canes	Hokies	Points from	-							
Biggest lead		th		Canes	Hokies	Perio	d by	Per	iod S	Scor	ing
33		29 (4 th 1:30)		10	18		1st	2nd	3rd	4th	TOT
Best Scoring Run	5(4 th 0:02)	15(2 nd 2:36)	Paint	30	18						
Lead Changes		9	Second Chance	10	10	Canes	14	10	15	13	52
Times Tied		7	Fast Breaks	8	6	Hokies	14	00	17	10	76
Time with Lead	05:04	29:34	Bench	12	11	nokies	146	20	17	19	76

GAME 16: NO. 11 VT 81 - NO. 21 FSU 89



Official Basketball Box Score - Final Virginia Tech at Florida State 01/14/24 Donald L. Tucker Center, Tallahasser 2023-24 Women's Basketball

	ila recii - o i		cora. Io																		
			FG	3P	FT	Re	bou	ınds	Fo	uls	тв	AS	то	ет	Blo	cks	+/-	- :	Shootin	ng By Pe	riod
NO.	Name	Min	M-A	M-A	M-A	OR	DR	TOT	PF	FD		AS	1.0	31	BS	BA		1 st I	FG%	8-15	53.3%
4	Rose Micheaux F	11:54	5-7	0-0	2-2	1	0	- 1	3	1	12	0	2	0	0	1	-9		3PT%	1-3	33.3%
33	Elizabeth Kitley C	39:05	14-28	0-0	2-3	4	8	12	3	6	30	5	1	0	2	3	-10		FT%	2-2	100%
5	Georgia Amoore G	31:60	6-17	1-6	0-0	0	0	0	5	1	13	8	4	0	0	0	-17	2nd I	FG%	11-19	57.9%
11	Matilda Ekh G	33:50	4-7	4-6	2-2	0	1	1	3	1	14	2	2	0	1	0	-2		3PT%	5-8	62.5%
22	Cayla King G	39:22	1-4	1-4	2-2	1	5	6	4	4	5	6	1	0	0	0	-11	- 1	FT%	0-1	0%
1	Carleigh Wenzel	18:50	0-2	0-0	0-0	0	1	1	3	0	0	0	1	2	0	0	-4	3rd	FG%	8-20	40.0%
10	Carys Baker	05:36	1-2	1-2	0-0	0	1	1	1	0	3	0	0	0	0	0	4	Γ.	3PT%	1-5	20.0%
20	Olivia Summiel	15:34	1-1	0-0	0-0	2	5	7	1	0	2	0	0	0	1	0	4		FT%	2-2	100%
13	Clara Strack	03:49	1-2	0-0	0-1	1	3	4	0	2	2	2	0	0	1	0	5	4th	FG%	6-16	37.5%
Tear	n	•	•		•	1	2	3			0		0		•				3PT%	0-2	0.0%
Tota	ls		33-70	7-18	8-10	10	26	36	23	15	81	23	11	2	5	4	-8		FT%	4-5	80%
												T	echr	nical	Fou	ls::N	IONE	GM	FG%	33-70	47.1%
																			3PT%	7-18	38.9%
																			FT%	8-10	80.0%
																		_	D	0.110.1	

lori	da State - 89		He	cord: 1	4-4 (5-1)																	
				FG	3P	FT	Re	bou	ınds	Fo	ouls	ΤD	AS	т0	СТ	Blo	cks	+/-	lΓ	Shooti	ng By Pe	eriod
NO.	. Name		Min	M-A	M-A	M-A	OR	DR	тот	PF	FD	IP	AS	10	51	BS	BA	+/-	1	# FG%	10-17	58.8
21	Makayla Timpson	F	33:47	9-15	0-0	0-0	1	4	5	1	1	18	0	0	1	4	1	4	Ш	3PT%	2-5	40.0
00	Ta'Niya Latson	G	33:27	5-12	1-2	9-14	1	2	3	2	9	20	8	2	1	0	2	20	Ш	FT%	5-6	83.3
1	Brianna Turnage	G	30:02	0-1	0-1	0-0	0	6	6	2	0	0	3	0	2	0	0	18	2	nd FG%	5-17	29.4
3	O'Mariah Gordon	G	36:48	7-12	3-3	0-0	1	3	4	2	1	17	4	3	0	0	1	9	Ш	3PT%	2-5	40.0
4	Sara Bejedi	G	40:00	9-15	5-9	8-12	0	8	8	3	10	31	3	3	0	0	0	8	Ш	FT%	1-2	50
2	Alexis Tucker		07:58	0-1	0-0	0-0	2	0	2	1	1	0	1	0	0	0	0	-7	31	d FG%	9-13	69.2
22	Sakyia White		04:57	0-0	0-0	0-0	0	2	2	3	1	0	0	0	0	0	0	3	Ш	3PT%	3-5	60.0
32	Avery Treadwell		01:16	0-0	0-0	0-0	0	0	0	0	0	0	0	0	0	0	0	1	Ш	FT%	3-8	37.5
24	Amaya Bonner		07:56	0-1	0-0	0-0	0	0	0	1	0	0	0	0	0	0	1	-11	4	h FG%	7-13	53.8
13	Carla Viegas		03:49	1-3	1-3	0-0	0	0	0	0	0	3	0	0	0	0	0	-5	П	3PT%	3-3	100.0
Tear	m						0	2	2			0		0					Ш	FT%	8-10	80
Tota	als			31-60	10-18	17-26	5	27	32	15	23	89	19	8	4	4	5	8	G	M FG%	31-60	51.7
													Te	echr	ical	Fou	ls::N	ONE	ï	3PT%	10-18	55.6
																				FT%	17-26	65.4
																			_			

VI	rau	Points from	VT	FSU	Davi		D.	-1	C	
o cord coops	10 (15) 4.01)			_						
		Turnovers	5	8		1st	2nd	3rd	4th	TOT
7(2 nd 1:13)	15(4 th 7:39)	Paint	30	38	1		-			
	2	Second Chance	11	5	VI	19	2/	19	16	81
	2	Fast Breaks	0	5	ECH	07	10	0.4	oe.	89
11:47	27:33	Bench	7	3	FSU	21	13	24	25	69
	7(2 nd 1:13)	8 (3 rd 6:32) 12 (1 st 4:31) 7(2 nd 1:13) 15(4 th 7:39) 2 2	8 (3 rd 6:32) 12 (1 st 4:31) 7(2 rd 1:13) 15(4 st 7:39) 2 Paint Second Chance Fast Breaks	8 (3 rd 6:32) 12 (1 st 4:31)	R (3 rd 6·32) 12 (1 st 4·31) Turnovers 5 8 7(2 nd 1·13) 15(4 th 7·39) 2 Second Chance 11 5 5 5 5 5 5 5 5	Points from	R (3 rd 6:32) 12 (1 rd 4:31) Points from VT FSU Period bt T(2 rd 1:13) 15(4 ^{fh} 7:39) Paint 30 38	Roints from VT FSU Period by Pe	8 (3 rd 6:32) 12 (1 rd 4:31) Points from VT FSU Period by Period P	Royard 6:32 12 (1 ⁴⁴ -431)





GAME 17: NO. 14 VT 46 - DUKE 63

Duke - 63

Officials: Karen Preato), Pualani	Spurlock	-Welsh,	Ed	Sidlask
			_		

			FG	3P	FT	Re	ebou	ınds	Fo	uls		AS		~-	Blo	cks		Sho	oting B	y I
NO.	Name	Min	M-A	M-A	M-A	OR	DR	тот	PF	FD	IP	AS	10	51	BS	BA	+/-	1 st FG ^c	6 7-1	12
4	Rose Micheaux F	06:50	0-3	0-0	0-0	0	3	3	0	1	0	0	1	0	0	1	9	3P1	% 4-	-7
33	Elizabeth Kitley C	33:30	9-18	0-0	0-2	1	9	10	1	3	18	3	2	1	2	2	-16	FT9	6 0-	2
5	Georgia Amoore G	20:25	2-8	2-7	0-0	0	0	0	1	0	6	0	4	0	0	0	-4	2 nd FG	% 4-	14
11	Matilda Ekh G	20:11	0-3	0-2	0-0	0	1	1	1	1	0	2	1	2	0	0	-1	3P1	F% 0-	-5
22	Cayla King G	34:19	3-7	3-5	0-0	1	1	2	3	1	9	1	2	0	1	0	-19	FT9	6 0-	-0
20	Olivia Summiel	19:51	1-2	0-1	0-0	3	5	8	2	0	2	0	2	0	0	0	-16	3rd FG	% 3-1	14
1	Carleigh Wenzel	21:42	0-4	0-2	2-4	1	2	3	0	4	2	3	4	0	0	1	-10	3P1	P6 1-	4
13	Clara Strack	11:36	0-0	0-0	0-0	0	1	-1	2	1	0	0	0	0	0	0	-6	FT9	6 1-	-2
10	Carys Baker	14:28	0-2	0-2	0-0	0	0	0	1	0	0	0	1	0	0	0	-6	4th FG	% 3-1	11
12	Samyha Suffren	17:08	2-4	0-0	5-8	0	2	2	2	6	9	1	2	2	0	1	-16	3P1		
Tea	m			•	•	2	2	4			0		1					FT ^s		
Tota	als		17-51	5-19	7-14	8	26	34	13	17	46	10	20	5	3	5	-17	GM FG		
_			_	_	_	_			_		_	_	_		_					

												Te	echn	ical	Fou	ls::N	ONE		3PT%	5-19	26.3%
																		L	FT%	7-14	50.0%
																			Dead	Ball Reb	ounds: 4, 0
		Re	ord: 12			-		-	-	_	_	_									
			FG	3P	FT					uls	ΤP	ΔS	то	ST		cks	+/-	ш		ng By P	
		Min	M-A	M-A	M-A	OR	DR		PF			ľ		٠.	BS	BA	**	15	FG%	3-15	20.0%
Brown	F	29:23	2-8	0-2	2-2	2	8	10	4	2	6	0	1	1	1	1	-1	Ш	3PT%	0-3	0.0%
ackson	G	25:09	4-9	2-5	3-4	0	4	4	1	2	13	1	3	0	0	0	6	Ш	FT%	1-2	50%
onovan	G	18:44	2-4	0-0	0-0	0	3	3	4	1	4	0	1	2	1	1	15	2 ^E	d FG%	6-12	50.0%
úr	G	35:37	2-11	0-2	0-0	0	2	2	2	0	4	4	1	0	0	0	12		3PT%	2-2	100.0%
tichardson	G	30:49	10-15	0-1	2-3	1	1	2	2	5	22	2	3	3	0	1	15		FT%	0-0	0%
Thomas		15:22	0-0	0-0	0-0	1	1	2	0	0	0	2	1	0	0	0	2	35	FG%	10-16	62.5%
kananwa		23:50	3-6	1-2	0-1	3	6	9	4	1	7	1	1	1	0	0	14	I۲	3PT%	2-5	40.0%
msbo		10:37	1-2	0-0	2-2	1	1	2	0	1	4	3	0	2	3	0	18	Ш	FT%	5-6	83.3%
oabel		10:30	1-4	1-2	0-0	1	0	1	0	1	3	0	1	1	0	0	4	45	FG%	6-16	37.5%
						0	3	3			0		0					1	3PT%	0-4	0.0%
			25-59	4-14	9-12	9	29	38	17	13	63	13	12	10	5	3	17	Ш	FT%	3-4	75%
						_			_	_	_	Ti	ochn	ical	Four	ls::N	ONE	G	M FG%	25-59	42.4%
													COIIII	.cai	. Ju		U.4L	ľ	3PT%	4-14	28.6%
																			FT%	9-12	75.0%
																		_	Dead	Rall Reb	nunds: 2.0
VT	\neg	DII							_										Deno		

NO.	Name	Min	M-A	M-A	M-A	OR	DR	TOT	PF	FD	IP	AS	то	51	BS	BA	+/-
42	Kennedy Brown	29:23	2-8	0-2	2-2	2	8	10	4	2	6	0	1	1	1	1	-1
3	Ashlon Jackson G	25:09	4-9	2-5	3-4	0	4	4	1	2	13	1	3	0	0	0	6
4	Jadyn Donovan	18:44	2-4	0-0	0-0	0	3	3	4	1	4	0	1	2	1	1	15
22	Taina Mair C	35:37	2-11	0-2	0-0	0	2	2	2	0	4	4	1	0	0	0	12
24	Reigan Richardson C	30:49	10-15	0-1	2-3	1	1	2	2	5	22	2	3	3	0	1	15
12	Delaney Thomas	15:22	0-0	0-0	0-0	1	1	2	0	0	0	2	1	0	0	0	2
5	Oluchi Okananwa	23:50	3-6	1-2	0-1	3	6	9	4	1	7	1	1	1	0	0	14
21	Camilla Emsbo	10:37	1-2	0-0	2-2	1	-1	2	0	1	4	3	0	2	3	0	18
15	Emma Koabel	10:30	1-4	1-2	0-0	1	0	1	0	1	3	0	1	1	0	0	4
Tear	п					0	3	3			0		0				
Tota	ls	9-12	9	29	38	17	13	63	13	12	10	5	3	17			
									Te	echn	ical	Foul	ls::N	ONE			

	VT	DU	Points from	VT	DU			by P			
Biggest lead	12 (1st 5:10)	20 (4 th 3:21)	Turnovers	9	20	Pe		by P			
Best Scoring Run	11(1 st 5:39)	12(3 rd 7:08)		14	30	\vdash	_	_			
Lead Changes	, , , , ,	1	Second Chance	5	7	V	18	8	8	12	46
Times Tied	-	0	Fast Breaks	0	19	DI		14	27	15	63

GAME 18: NO. 14 VT 74 - CLEMSON 62



Official Basketball Box Score - Final Clemson at Virginia Tech

Jems	on - 62		He	cord: 8-								_	_		_			_	_	_	
				FG	3P	FT			nds			тр	AS	то	ST	Blo	cks	+/-		ng By P	
NO.	Name		Min	M-A	M-A	M-A	OR	DR	TOT	PF	FD	:	Ĉ	?	٠.	BS	BA	**	1st FG%	6-20	30.0%
3	MaKayla Elmore	F	26:10	3-5	0-1	0-0	2	2	4	4	0	6	0	0	3	0	1	-9	3PT%	0-5	0.0%
5 .	Amari Robinson	F	36:40	7-17	1-5	4-5	5	4	9	2	4	19	0	5	0	0	2	-8	FT%	0-0	0%
0	Mackenzie Kramer	G	31:39	1-5	0-3	0-0	0	2	2	0	1	2	0	1	1	0	0	-11	2 nd FG%	6-14	42.9%
1	Dayshanette Harris	G	36:44	9-22	1-2	6-8	2	3	5	3	7	25	8	5	6	0	3	-15	3PT%	0-3	0.0%
22	Ruby Whitehorn	G	25:41	2-5	1-3	3-3	1	1	2	2	3	8	0	4	0	0	0	-7	FT%	5-6	83.3%
34	Amani Freeman		05:08	0-0	0-0	0-0	0	0	0	1	0	0	0	0	0	0	0	-4	3rd FG%	4-11	36.4%
30	Madi Ott		19:56	0-2	0-2	0-0	0	2	2	3	1	0	1	0	0	0	0	-6	3PT%	1-3	33.3%
21	Eno Inyang		11:59	1-2	0-0	0-0	0	1	1	3	0	2	1	0	0	0	0	-3	FT%	7-9	77.8%
2	Nya Valentine		06:04	0-2	0-2	0-0	0	1	1	0	0	0	0	0	0	0	0	3	4th FG%	7-15	46.7%
Team	1						3	1	4			0		0					3PT%	2-7	28.6%
Total	s			23-60	3-18	13-16	13	17	30	18	16	62	10	15	10	0	6	-12	FT%	1-1	100%
												Tec	hnic	al Fo	uls:	Harr	is 2 ⁿ	9:38	GM FG%	23-60	38.3%
																			3PT%	3-18	16.7%
																			FT%	13-16	81.3%

irgir	nia Tech - 74	Re	cord: 14						_								
			FG	3P	FT	Re	bou	ınds	Fo	uls	TP	AS	то	ет	Blo	cks	+/-
NO.	Name	Min	M-A	M-A	M-A	OR	DR	TOT	PF	FD		AS	.0	31	BS	BA	Ψ/-
20	Olivia Summiel	25:40	2-3	1-2	0-0	3	6	9	4	2	5	2	3	1	1	0	7
33	Elizabeth Kitley (38:57	15-22	0-0	1-2	2	6	8	2	7	31	1	2	4	2	0	12
1	Carleigh Wenzel (20:55	2-5	0-3	3-4	1	0	1	4	2	7	4	5	2	0	0	0
11	Matilda Ekh	36:27	4-11	4-9	4-4	0	3	3	1	3	16	3	0	1	0	0	10
22	Cayla King (28:24	3-5	2-4	0-0	2	2	4	2	1	8	9	1	1	0	0	16
10	Carys Baker	04:11	0-1	0-1	0-0	0	0	0	0	0	0	0	2	0	0	0	-1
12	Samvha Suffren	22:27	1-2	0-0	1-2	1	1	2	2	1	3	4	4	1	0	0	13

3PT% 3-5 60.0% FT% 2-4 55% 3PT% 3-4 75.0% FT% 1-2 55% 4PT% 6-7 55% 5PT% 6-7 5-6 83.3% FT% 5-6 83.3% SPT% 7-20 35.0% 3PT% 7-20 35.0%		FT%	1-2	50%
FT% 2-4 50% 3rd FG% 9-15 60.0% 5FT% 1-2 50% 4th FG% 8-12 66.7% 3FT% 5-6 83.3% GM FG% 29-53 54.7% 5FT% 7-20 35.0%	2 ^{nc}	FG%	5-11	45.5%
3 rd FG% 9-15 60.0% 3PT% 3-4 75.0% FT% 1-2 50% 4 th FG% 8-12 66.7% 3PT% 0-4 0.0% FT% 5-6 83.3% GM FG% 29-53 54.7% 3PT% 7-20 35.0%		3PT%	3-5	60.0%
3PT% 3-4 75.0% FT% 1-2 50% 4th FG% 8-12 66.7% 3PT% 0-4 0.0% FT% 5-6 83.3% GM FG% 29-53 54.7% 3PT% 7-20 35.0%		FT%	2-4	50%
FT% 1-2 50% 4 th FG% 8-12 66.7% 3PT% 0-4 0.0% FT% 5-6 83.3% GM FG% 29-53 54.7% 3PT% 7-20 35.0%	3 rd	FG%	9-15	60.0%
4 th FG% 8-12 68.7% 3PT% 0-4 0.0% FT% 5-6 83.3% GM FG% 29-53 54.7% 3PT% 7-20 35.0%		3PT%	3-4	75.0%
3PT% 0-4 0.0% FT% 5-6 83.3% GM FG% 29-53 54.7% 3PT% 7-20 35.0%		FT%	1-2	50%
FT% 5-6 83.3% GM FG% 29-53 54.7% 3PT% 7-20 35.0%	4 th	FG%	8-12	66.7%
GM FG% 29-53 54.7% 3PT% 7-20 35.0%		3PT%	0-4	0.0%
3PT% 7-20 35.0%		FT%	5-6	83.3%
	GN	IFG%	29-53	54.7%
FT% 9-14 64.3%		3PT%	7-20	35.0%
		FT%	9-14	64.3%

	Tigers	Hokies									
	J		Points from	Tigers	Hokies	Perio	d hu	Dor	od (2nnr	ina
Biggest lead	5 (2nd 2-29)	13 (4th 1:13)	Turnovers	19	14						
			Turriovers				1st	2nd	3rd	4th	TOT
Best Scoring Run	10(2 nd 5:03)	7(1 st 7:50)	Paint	28	24	Tigers	-				62
ead Changes	4	4	Second Chance	8	8	ligers	12	17	16	17	62
imes Tied	- 2	2	Fast Breaks	3	0	Hokies	10	15	20	01	74
ime with Lead	03:58	34:31	Bench	2	7	nokies	10	15	22	21	/4





GAME 19: NO. 19 VT 87 - GEORGIA TECH 69



Official Basketball Box Score - Final
Georgia Tech at Virginia Tech

3PT% FT% 3PT% FT% 4 FG% 3PT% FT% 5 FT% M FG% 3PT% FT%

66.7% 0% 50.0% 20.0% 50% 42.9% 42.9% 40.0% 66.7% 55.4% 36.4%

				FG	3P	FT	Re	bou	nds	Fo	uls		AS		^=	Blo	cks	,	Shooti	ng By P	eriod
NO.	Name		Min	M-A	M-A	M-A	OR	DR	тот	PF	FD	ΤP	AS	10	ST	BS	ВА	+/-	1st FG%	6-16	37.5%
11	Aixa Wone Aranaz	F	06:53	0-0	0-0	0-0	0	0	0	2	0	0	0	0	0	0	0	-14	3PT%	1-2	50.0%
13	Kayla Blackshear	F	15:37	2-3	0-0	0-0	1	1	2	1	0	4	0	2	0	0	0	-6	FT%	0-0	0%
5	Tonie Morgan	G	30:18	9-18	0-1	8-9	1	3	4	3	9	26	2	3	3	1	2	-22	2 nd FG%	7-10	70.0%
22	Ines Noguero	G	32:49	1-5	0-1	0-0	1	4	5	1	0	2	1	1	1	0	0	-20	3PT%	2-3	66.7%
25	Kara Dunn	G	33:29	1-10	0-2	3-4	0	2	2	1	3	5	3	1	0	0	4	-25	FT%	6-8	75%
20	Ariadna Termis		25:12	3-7	2-5	0-0	0	2	2	4	1	8	1	0	0	1	0	-4	3rd FG%	3-15	20.0%
23	Rusne Augustinaite		27:41	7-10	3-4	0-0	1	4	5	2	0	17	0	2	0	1	0	-4	3PT%	1-7	14.3%
15	Avyonce Carter		09:34	1-1	0-0	2-3	0	0	0	0	2	4	0	0	0	0	0	-5	FT%	3-4	75%
21	Sydney Johnson		13:46	1-1	1-1	0-0	0	2	2	0	0	3	4	0	0	0	0	7	4th FG%	9-14	64.3%
32	D'Asia Thomas-Harris		04:41	0-0	0-0	0-0	0	0	0	1	0	0	0	0	0	0	0	3	3PT%	2-2	100.0%
Tear	n				•		2	1	3			0		0					FT%	4-4	100%
Tota	ls			25-55	6-14	13-16	6	19	25	15	15	69	11	9	4	3	6	-18	GM FG%	25-55	45.5%
					•								Te	chn	ical	Foul	s::N	ONE	3PT%	6-14	42.9%
																			FT%	13-16	81.3%

Virgir	ia Tech - 87		Rec	ord: 15	4 (6-2)													
NO	Name		Min	FG M-A	3P M-A	FT M·A			nds	Fo		ΤP	AS	то	ST	Blo	CKS	+/-
20	Olivia Summiel	F		5-5	2-2	0-0		7	9	2	1	12	0	1	1	1	0	22
33	Elizabeth Kitlev	C		13-20		3-4	1	8	9	1	7	29	1	1	1	2	0	25
5	Georgia Amoore	G	34:31	9-16	4-7	2-2	0	1	1	1	3	24	13	2	1	0	2	18
11	Matilda Ekh	G	30:52	2-6	1-5	1-2	0	3	3	3	2	6	2	1	1	1	0	24
22	Cayla King	G	22:58	0-2	0-2	0-0	0	2	2	2	0	0	1	0	1	0	0	17
1	Carleigh Wenzel		24:50	3-6	0-3	1-1	0	1	1	1	2	7	1	0	0	0	0	4
13	Clara Strack		14:01	3-6	0-0	0-0	2	1	3	0	0	6	1	0	1	2	0	-5
10	Carys Baker		06:53	1-3	1-3	0-0	1	0	1	0	0	3	0	0	0	0	0	-8
4	Rose Micheaux		01:35	0-0	0-0	0-0	1	0	1	2	0	0	0	0	0	0	0	-3
12	Samyha Suffren		04:57	0-1	0-0	0-0	0	1	1	3	0	0	1	1	0	0	1	-4
Tean	n						4	2	6			0		0				
Tota	ls			36-65	8-22	7-9	11	26	37	15	15	87	20	6	6	6	3	18

	GT	Hokies	Points from	GT	Hokies	_					
Biggest lead		6		Ğ	nokies	Perio	d by	Per	iod S	Sco	ing
55		23 (4 th 6:29)	Turnovers	2	13		1st	2nd	3rd	4th	TOT
Best Scoring Run	5(2 nd 8:49)	9(3 rd 8:10)	Paint	24	30						
Lead Changes	-	0	Second Chance	5	13	GT	13	22	10	24	69
Times Tied		0	Fast Breaks	0	0	Hokies	20	10	17	0.4	87
Time with Lead	00:00	39:37	Bench	32	16	nokies	20	10	17	24	0/

GAME 20: NO. 19 VT 75 - NO. 22 SYRACUSE 62



Virginia Tech at Syracuse

1st FG%
3PT%
FT%
2nd FG%
3PT%
FT%
3rd FG%
3PT%
FT%
4th FG%
3PT%
FT%
GM FG%
3PT%
FT%
FT% 3-13 1-6 2-2 10-18 3-6 0-0 4-15 0-4 7-11 5-20 1-6 4-4 22-66 5-22 13-17

/irgir	nia Tech - 75	Re	cord: 16																		
			FG	3P	FT	Re	bou	nds	Fo	uls	TD	46	то	7.	Blo	cks	+/-	5	hootin	ng By Pe	riod
NO.	Name	Min	M-A	M-A	M-A	OR	DR	тот	PF	FD	li-	AJ	10	٥.	BS	BA	+/-	1 st F	G%	9-16	56.3%
20	Olivia Summiel F	34:01	1-4	1-4	2-2	3	9	12	3	1	5	1	1	0	0	0	11	3	PT%	5-7	71.4%
33	Elizabeth Kitley C	31:52	3-13	0-0	0-2	3	6	9	4	3	6	2	5	2	2	0	16	F	T%	0-0	0%
5	Georgia Amoore G	28:37	10-17	3-7	6-6	0	4	4	2	5	29	3	4	1	0	0	21	2 nd F	G%	4-15	26.7%
11	Matilda Ekh G	32:15	5-10	4-7	0-0	0	4	4	3	2	14	0	1	1	0	1	8	3	BPT%	3-7	42.9%
22	Cayla King G	36:22	4-11	4-10	1-4	2	2	4	2	5	13	1	1	1	0	0	6	F	-T%	2-2	100%
1	Carleigh Wenzel	18:38	2-3	0-1	2-2	0	4	4	1	1	6	4	1	1	0	0	4	3rd F	G%	7-17	41.2%
13	Clara Strack	14:08	1-3	0-0	0-0	2	4	6	3	0	2	1	0	0	2	1	-1	3	BPT%	2-9	22.2%
10	Carys Baker	04:08	0-1	0-0	0-0	0	0	0	0	0	0	0	0	0	0	0	0	F	-T%	3-6	50%
Tear	n					0	4	4			0		0					4th F	G%	6-14	42.9%
Tota	ils		26-62	12-29	11-16	10	37	47	18	17	75	12	13	6	4	2	13	3	BPT%	2-6	33.3%
					•							Te	chni	cal i	Foul	s::N	ONE	F	T%	6-8	75%
																		GM F	G%	26-62	41.9%

				FG	3P	FT	Re	bou	ınds	Fo	uls					Blo	cks	
NO.	Name		Min	M-A	M-A	M-A					FD	TP	AS	то	SI	BS	ВА	+/
22	Kyra Wood	F	33:28	2-8	0-0	2-3	5	7	12	2	3	6	1	2	1	1	2	-5
23	Alyssa Latham	F	20:02	1-8	0-2	0-0	0	2	2	1	0	2	0	0	0	0	1	-13
2	Dyaisha Fair	G	38:04	6-15	3-8	1-1	0	4	4	1	4	16	4	3	2	1	0	-1
5	Georgia Woolley	G	35:33	6-13	2-7	2-4	0	7	7	4	4	16	4	4	3	0	0	-1
25	Alaina Rice	G	31:41	5-14	0-3	4-4	2	4	6	4	3	14	1	1	0	0	1	-4
21	Saniaa Wilson		25:26	2-4	0-0	4-5	2	0	2	4	4	8	0	2	2	0	0	-9
4	Sophie Burrows		08:26	0-3	0-2	0-0	0	0	0	0	0	0	0	0	1	0	0	-8
1	Kennedi Perkins		07:20	0-1	0-0	0-0	0	0	0	1	0	0	1	1	0	0	0	-4
Tean	n						2	4	6			0		0				
Tota	ls			22-66	5-22	13-17	11	28	39	17	18	62	11	13	9	2	4	-1

	VAT	SYR	Points from	WAT	SYR	_				_	
Biggest lead	14 (1 st 0:14)	o usto on				Per		y Pe			
55		2 (1"9:22)	Turnovers	12	9		1st	2nd	3rd	4th	TOT
Best Scoring Run	8(1 st 4:45)	7(2 nd 8:23)	Paint	24	28						
Lead Changes	3		Second Chance	7	10	VA	1 23	13	19	20	/5
Times Tied	1		Fast Breaks	11	6	SY	8 9	22	15	15	62
Time with Load	26-67	95.50	Ronoh	۰	0	31	n 9	23	15	15	02





GAME 21: NO. 17 VT 76 - VIRGINIA 63

NC44

Official Basketball Box Score - Final Virginia at Virginia Tech 02/01/24 Cassell Collseum, Blacksburg, Va

Virgin	nia - 63	Re	cord: 10	0-11 (2	-8)															
			FG	3P	FT	Re	bou	nds	Fo	uls		AS		~~	Blo	cks	,	Shootii	ng By P	eriod
NO.	Name	Min	M-A	M-A	M-A	OR	DR	тот	PF	FD	IP	AS	10	51	BS	BA	+/-	1st FG%	7-19	36.8%
33	Sam Brunelle F	20:57	0-5	0-5	0-0	0	4	4	0	0	0	0	0	1	0	0	-16	3PT%	2-6	33.3%
34	London Clarkson F	20:01	1-2	0-0	1-2	0	1	1	3	1	3	0	1	0	0	1	-4	FT%	2-2	100%
0	Olivia McGhee G	05:22	0-3	0-1	0-0	0	0	0	0	0	0	0	0	0	0	0	-6	2 nd FG%	7-15	46.7%
1	Paris Clark G	28:10	6-13	1-3	5-8	0	8	8	2	6	18	0	1	1	0	2	-11	3PT%	2-4	50.0%
21	Kymora Johnson G	35:43	7-20	4-7	4-4	1	2	3	2	3	22	3	3	0	0	4	-15	FT%	7-7	100%
12	Edessa Noyan	29:25	3-5	0-0	3-3	2	1	3	2	3	9	0	0	1	0	0	-7	3rd FG%	2-14	14.3%
4	Jillian Brown	28:15	3-7	0-0	0-0	0	4	4	1	0	6	1	2	0	0	0	1	3PT%	1-5	20.0%
23	Alexia Smith	22:30	0-1	0-0	2-4	1	1	2	0	2	2	2	0	1	0	0	-8	FT%	0-0	0%
41	Taylor Lauterbach	02:49	0-0	0-0	0-0	0	0	0	0	0	0	0	0	0	0	0	3	4th FG%	5-9	55.6%
14	Kaydan Lawson	06:48	1-1	1-1	0-0	0	1	1	2	0	3	0	1	0	1	0	-2	3PT%	1-2	50.0%
Tear	n					4	1	5			0		1					FT%	6-12	50%
Tota	ils		21-57	6-17	15-21	8	23	31	12	15	63	6	9	4	1	7	-13	GM FG%	21-57	36.8%
									_			т.	achr	ical	Ear	le:-N	ONE	3PT%	6-17	35.3%
													CIII	licai	· ou	1514	OIVE	0. 170	0 17	00.070

	+/-	1	st FG%	7-19	36.8%
	-16	Ш	3PT%	2-6	33.3%
	-4	Ш	FT%	2-2	100%
	-6	2	nd FG%	7-15	46.7%
	-11	Ш	3PT%	2-4	50.0%
	-15	Ш	FT%	7-7	100%
	-7	13	rd FG%	2-14	14.3%
	1	Ш	3PT%	1-5	20.0%
	-8	Ш	FT%	0-0	0%
	3	4	th FG%	5-9	55.6%
	-2	Ш	3PT%	1-2	50.0%
		Ш	FT%	6-12	50%
	-13	G	M FG%	21-57	36.8%
Ų	ONE	П	3PT%	6-17	35.3%
		П	FT%	15-21	71.4%
			Dead	Ball Reb	ounds: 4, 1

				FG	3P	FT	Re	bou	nds	Fo	uls	-	AS	τ0	~~	Blo	cks	+/-
NO.	Name		Min	M-A	M-A	M-A	OR	DR	TOT	PF	FD	IP	AS	10	51	BS	BA	+/-
20	Olivia Summiel	F	32:19	0-2	0-0	0-0	1	6	7	3	0	0	3	0	0	2	0	11
33	Elizabeth Kitley	C	40:00	15-25	0-0	3-4	6	12	18	1	5	33	0	3	0	3	0	13
5	Georgia Amoore	G	40:00	8-19	2-9	2-2	1	1	2	1	2	20	14	2	1	0	1	13
11	Matilda Ekh	G	35:56	5-12	3-10	0-0	1	1	2	2	1	13	1	0	2	1	0	17
22	Cayla King	G	27:25	1-7	1-6	2-2	3	2	5	4	2	5	0	1	0	0	0	16
1	Carleigh Wenzel		09:34	0-2	0-1	0-0	0	3	3	3	0	0	1	0	0	0	0	-5
13	Clara Strack		05:15	0-0	0-0	0-0	2	1	3	0	1	0	0	0	0	1	0	0
10	Carys Baker		09:31	2-5	1-4	0-0	1	2	3	1	1	5	1	0	0	0	0	0
Tear	n				•		2	2	4			0		0				
Tota	ls			31-72	7-30	7-8	17	30	47	15	12	76	20	6	3	7	1	13

- 1		Shooti	ng By Pe	eriod
ш	1 st	FG%	8-17	47.1%
1		3PT%	3-8	37.5%
ı		FT%	2-2	100%
1	2 nd	FG%	11-21	52.4%
		3PT%	3-9	33.3%
Н		FT%	0-0	0%
ı	3 rd	FG%	8-20	40.0%
Т		3PT%	1-8	12.5%
1		FT%	0-0	0%
1	4 th	FG%	4-14	28.6%
		3PT%	0-5	0.0%
Е		FT%	5-6	83.3%
	GM	FG%	31-72	43.1%
			7-30	
	1	FT%	7-8	87.5%

		Hokies	1										
	Cavs		ł	Points from	Cavs	Hokies	ſ	Period	l by	Peri	od 9	nos	ina
Biggest lead	2 (1 st 8:54)	19 (4 th 9:13)	l	Turnovers	6	8	ł						TOT
Best Scoring Run	5(1st 2:07)	8(3 rd 8:25)	ı	Paint	24	28	ł			23	5		63
Lead Changes		1	1	Second Chance	10	19	۱	Cavs	18	23	5	17	63
Times Tied		1	1	Fast Breaks	2	4	Ì	Hokies	01	O.F.	17	10	70
Time with Lead	00:20	38:01	1	Bench	20	5	۱	nokies	21	25	17	13	/6

GAME 22: NO. 17 VT 70 - NO. 24 UNC 61 (IN OT)



Official Basketball Box Score - Final Virginia at Virginia Tech 02/01/24 Cassell Colsoum, Blacksburg, Va 2023 24 Monacir Basketball

				FG	3P	FT	Re	bou	nds	Fo	uls	TD	AS	τ0	СТ	Blo	cks	+/-	Shoo	ting I
NO.	Name		Min	M-A	M-A	M-A	OR	DR	TOT	PF	FD	112	AS	10	31	BS	BA	+/-	1st FG%	7-
33	Sam Brunelle	F	20:57	0-5	0-5	0-0	0	4	4	0	0	0	0	0	1	0	0	-16	3PT%	. 2
34	London Clarkson	F	20:01	1-2	0-0	1-2	0	1	1	3	1	3	0	1	0	0	1	-4	FT%	2
0	Olivia McGhee	G	05:22	0-3	0-1	0-0	0	0	0	0	0	0	0	0	0	0	0	-6	2 nd FG%	7-
-1	Paris Clark	G	28:10	6-13	1-3	5-8	0	8	8	2	6	18	0	1	1	0	2	-11	3PT%	. 2
21	Kymora Johnson	G	35:43	7-20	4-7	4-4	1	2	3	2	3	22	3	3	0	0	4	-15	FT%	7
12	Edessa Noyan		29:25	3-5	0-0	3-3	2	1	3	2	3	9	0	0	1	0	0	-7	3rd FG%	2-
4	Jillian Brown		28:15	3-7	0-0	0-0	0	4	4	1	0	6	1	2	0	0	0	1	3PT%	. 1
23	Alexia Smith		22:30	0-1	0-0	2-4	1	1	2	0	2	2	2	0	1	0	0	-8	FT%	0
41	Taylor Lauterbach		02:49	0-0	0-0	0-0	0	0	0	0	0	0	0	0	0	0	0	3	4th FG%	5
14	Kaydan Lawson		06:48	1-1	1-1	0-0	0	1	1	2	0	3	0	1	0	1	0	-2	3PT%	. 1
Tear	n		•	•	•	•	4	1	5			0		1					FT%	6-
Tota	ils			21-57	6-17	15-21	8	23	31	12	15	63	6	9	4	1	7	-13	GM FG%	21
					•								T	echr	ical	Fou	ls::N	ONE	3PT%	6-
																			FT%	15

				FG	3P	Ŧ	Re	bou	nds	Fo	uls	ΤP	••	то	~~	Blo	cks	٠,
NO.	Name		Min	M-A	M-A	M-A	OR	DR	TOT	PF	FD	IP	AS	10	51	BS	BA	+/-
20	Olivia Summiel	F	32:19	0-2	0-0	0-0	1	6	7	3	0	0	3	0	0	2	0	11
33	Elizabeth Kitley	C	40:00	15-25	0-0	3-4	6	12	18	1	5	33	0	3	0	3	0	13
5	Georgia Amoore	G	40:00	8-19	2-9	2-2	1	1	2	1	2	20	14	2	1	0	1	13
11	Matilda Ekh	G	35:56	5-12	3-10	0-0	1	1	2	2	1	13	1	0	2	1	0	1
22	Cayla King	G	27:25	1-7	1-6	2-2	3	2	5	4	2	5	0	1	0	0	0	16
1	Carleigh Wenzel		09:34	0-2	0-1	0-0	0	3	3	3	0	0	1	0	0	0	0	-5
13	Clara Strack		05:15	0-0	0-0	0-0	2	1	3	0	1	0	0	0	0	1	0	C
10	Carys Baker		09:31	2-5	1-4	0-0	1	2	3	1	1	5	1	0	0	0	0	0
Tear	n						2	2	4			0		0				_
Tota	ls			31-72	7-30	7-8	17	30	47	15	12	76	20	6	3	7	1	13

8-17 3-8 2-2 11-21 3-9 0-0 8-20 1-8 0-0 4-14 0-5 5-6 31-72 7-30 7-8 Shooti
1st FG%
3PT%
FT%
2nd FG%
3PT%
FT%

st FG%
3PT%
FT%
2nd FG%
3PT%
FT%
3PT%
FT%
3PT%
FT%
3PT%
FT%
3PT%
SM FG%
3PT%
5T%
5T%
5T%
5T%
5T%
5T% 6-20 2-10 1-2 10-19 2-9 0-0 5-16 3-9 2-3 6-12 2-5 8-8 27-67 9-33

	Cavs	Hokies	Points from	Cave	Hokies						
Biggest lead	2 (1 st 8:54)	19 (4 th 9:13)	Turnovers	6	8	Perio					TOT
Best Scoring Run			Paint	24	28			Ė			
ead Changes		1	Second Chance	10	19	Cavs	18	23	5	17	63
imes Tied		1	Fast Breaks	2	4	Hokies	01	O.E.	17	10	70
ime with Lead	00:20	38:01	Bench	20	5	nukles	21	25	17	13	/6





GAME 23: NO. 16 VT 72 - NO. 3 NC STATE 61



Official Basketball Box Score - Final Virginia Tech at NC State 02/08/24 Reynolds Collseum, Raleigh 2023-24 Women's Basketball

virgii	nia recn - 72	He	cora: 19	-4 (10-2	,																
			FG	3P	FT	Re	bou	nds	Fo	uls	τn	46	то	СТ	Blo	cks	+/-		Shootin	ng By Pe	eriod
NO.	Name	Min	M-A	M-A	M-A	OR	DR	тот	PF	FD	115	МЭ	10	31	BS	ВА	+/-	1 st	FG%	9-16	56.3%
20	Olivia Summiel F	22:11	0-1	0-0	0-0	0	4	4	1	1	0	3	1	0	1	0	4		3PT%	2-4	50.0%
33	Elizabeth Kitley C	38:35	12-24	0-0	1-3	5	8	13	2	4	25	2	0	3	2	1	11		FT%	1-2	50%
5	Georgia Amoore G	38:49	4-14	2-7	2-2	0	8	8	1	1	12	10	4	1	0	0	13	2 nd	FG%	6-18	33.3%
11	Matilda Ekh G	35:23	4-11	4-10	2-2	2	5	7	3	3	14	1	3	0	0	0	6		3PT%	4-9	44.4%
22	Cayla King G	34:18	4-11	4-10	1-2	2	2	4	3	3	13	0	2	1	0	0	11		FT%	0-0	0%
13	Clara Strack	18:35	2-3	0-0	1-2	5	3	8	1	1	5	1	0	0	2	1	9	3 rd	FG%	7-20	35.0%
1	Carleigh Wenzel	09:38	1-2	1-2	0-0	0	0	0	1	0	3	1	0	2	0	0	5	Г	3PT%	5-13	38.5%
10	Carys Baker	02:31	0-1	0-1	0-0	0	0	0	0	0	0	0	0	0	0	0	-4		FT%	1-1	100%
Tear	n					1	3	4			0		2					4 th	FG%	5-13	38.5%
Tota	ils		27-67	11-30	7-11	15	33	48	12	13	72	18	12	7	5	2	11		3PT%	0-4	0.0%
												Te	chn	ical	Foul	s::N	ONE		FT%	5-8	62.5%
																		GM	FG%	27-67	40.3%
																			3PT%	11-30	36.7%

C S	ate - 61		Re	cord: 20	-3 (8-3)												
				FG	3P	FT	Re	bou		Fo		TP	ΔS	то	ST	Blo	cks	+/-
NO.	Name		Min	M-A	M-A	M-A	OR	DR	TOT	PF	FD		~~		٠.	BS	BA	**
2	Mimi Collins	F	32:46	0-9	0-2	2-2	1	5	6	4	1	2	0	1	1	1	1	-15
1	River Baldwin	C	24:14	1-2	0-0	2-2	0	2	2	3	1	4	0	1	1	0	0	-15
10	Aziaha James	G	40:00	7-16	3-6	0-0	0	2	2	1	3	17	2	2	0	1	0	-11
21	Madison Hayes	G	32:56	4-11	3-4	9-9	1	6	7	0	6	20	0	1	1	0	1	-2
22	Saniya Rivers	G	35:29	6-12	0-4	0-0	0	6	6	3	0	12	2	4	3	0	0	-3
35	Zoe Brooks		23:55	3-7	0-0	0-0	0	4	4	1	1	6	0	1	1	0	3	-9
11	Maddie Cox		02:02	0-0	0-0	0-0	0	0	0	0	0	0	0	0	0	0	0	0
24	Laci Steele		08:38	0-2	0-2	0-0	0	1	1	1	0	0	0	0	0	0	0	0
Tear	n						3	0	3			0		0				
Tota	ls			21-59	6-18	13-13	5	26	31	13	12	61	4	10	7	2	5	-11

-15	3PT%	1-3	33.3%
-15	FT%	6-6	100%
-11	2 nd FG%	6-17	35.3%
-2	3PT%	2-7	28.6%
-3	FT%	0-0	0%
-9	3rd FG%	4-14	28.6%
0	3PT%	1-3	33.3%
0	FT%	2-2	100%
	4th FG%	5-14	35.7%
-11	3PT%	2-5	40.0%
ONE	FT%	5-5	100%
	GM FG%	21-59	35.6%
	3PT%	6-18	33.3%
	FT%	13-13	100.0%

	VT	NCSU	Points from	VT	NCSU	B					
Biggest lead	13 (3 rd 0:02)	4 (2 nd 7:32)	Turnovers	6	10	Perio					TOT
Best Scoring Run	8(1 st 2:20)	10(2 nd 7:32)	Paint	24	18	-					
Lead Changes		7	Second Chance	11	8	VT	21	16	20	15	72
Times Tied		5	Fast Breaks	6	10	NCSU	10	1.4	44	17	01
Time with Lead	27:02	08:20	Bench	8	6	NCSU	19	14		17	61

GAME 24: NO. 16 VT 74 - BOSTON COLLEGE 63

NC	74 7						sto	n C		e al	Vir m, Bl	gini acksb	a Teo		icials:	Fatou	ı Cisso	ko-Step	hens, Bryan Bri		uration: dance: 8
osto	n College - 63		Rec	ord: 11-	15 (3-1 3P	(0) FT	D.	.	nds	Fo	ula					DI-	cks	_	Chast	ng By P	orlad
NΩ	Name		Min	M-A		M-A				PF		TP	AS	то	ST	BS.	RA	+/-	1st FG%	6-19	31 6
0	Nene Ndiave	F	14:06	0-0	0-0	0-0	2	1	3	2	0	0	0	0	0	1	0	-1	3PT%	0-1	0.0
32	Teya Sidberry	F	25:19	6-15	1-5	2-3	1	4	5	2	2	15	3	0	1	0	2	0	FT%	0-1	- 1
2	Kaylah Ivey	G	17:56	2-5	2-3	0-0	0	0	0	3	0	6	3	1	0	0	0	-6	2nd FG%	8-15	53.
24	Dontavia Waggoner	G	22:14	0-2	0-0	0-2	1	2	3	4	1	0	0	2	2	0	0	-3	3PT%	1-4	25.
30	T'yana Todd	G	31:60	7-16	1-3	0-0	2	3	5	2	1	15	1	2	1	0	0	-14	FT%	0-0	
1	JaKayla Thompson		18:48	2-4	0-0	0-0	0	1	1	1	0	4	1	1	2	0	1	-1	3rd FG%	7-17	41.
4	JoJo Lacey		24:32	2-7	1-2	0-0	1	3	4	1	3	5	0	0	2	2	0	-11	3PT%	3-5	60.
21	Andrea Daley		23:30	5-10	0-1	1-1	1	0	1	2	2	11	0	2	1	0	2	-14	FT%	0-2	
16	Lili Krasovec		13:14	2-6	0-1	1-2	2	0	2	0	1	5	0	0	0	0	0	-8	4th FG%	6-15	40.
14	Kayla Lezama		08:21	1-1	0-0	0-0	0	0	0	0	0	2	1	0	1	0	0	3	3PT%	1-5	20.
Tean	n						1	4	5			0		0					FT%	4-5	8
Γota	ls			27-66	5-15	4-8	11	18	29	17	10	63	9	8	10	3	5	-11	GM FG%	27-66	40.
													To	echr	nical	Fou	ls::N	ONE	3PT%	5-15	33.
																			FT%	4-8	50.

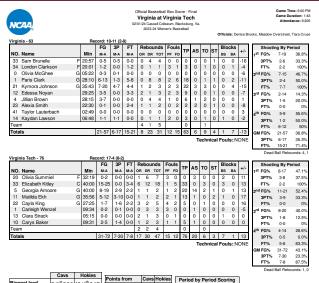
				FG	3P	FT	Re	bou	nds	Fo	uls	TD	AS	Τ0	13	Blo	cks	+/
NO.	Name		Min	M-A	M-A	M-A	OR	DR	TOT	PF	FD	112	AS	10	31	BS	BA	+/
20	Olivia Summiel	F	27:59	1-2	0-1	0-0	4	7	11	0	0	2	3	3	1	1	0	15
33	Elizabeth Kitley	С	38:11	9-14	0-0	6-8	8	7	15	2	12	24	2	4	0	2	0	11
5	Georgia Amoore	G	40:00	9-18	4-7	4-4	1	2	3	3	2	26	4	5	0	0	1	1
11	Matilda Ekh	G	32:00	3-13	3-11	0-0	0	6	6	0	1	9	3	1	0	0	0	1
22	Cayla King	G	34:57	2-14	2-14	0-0	2	3	5	5	0	6	2	1	1	0	1	12
1	Carleigh Wenzel		08:23	0-1	0-0	0-0	1	1	2	0	0	0	1	0	0	0	0	1
13	Clara Strack		13:50	3-5	0-0	1-1	4	2	6	0	2	7	2	2	1	2	1	-4
10	Carys Baker		04:40	0-0	0-0	0-0	0	0	0	0	0	0	0	0	0	0	0	-6
Tean	n				•		0	3	3			0		1				
Γota	ls			27-67	9-33	11-13	20	31	51	10	17	74	17	17	3	5	3	1

	Eagles	Hokies	Points from	Englos	Hokies	-		_		_	
Biggest lead	4 (45) 7 400	12 (3 rd 7:13)		-	HORIES	I CI IUI					
55			Turnovers	16	4		1st	2nd	3rd	4th	TOT
Best Scoring Run	6(1st 1:30)	7(1st 3:07)	Paint	34	32						
Lead Changes		1	Second Chance	11	20	Eagles	12	17	17	17	63
Times Tied		3	Fast Breaks	6	0	Hokies	15	20	15	20	74
Time with Lead	01:39	33:51	Bench	27	7	nukles	15	22	15	22	74

LIVESTATS



GAME 25: NO. 12 VT 61 - DUKE 56



	Cavs	Hokies									
			Points from	Cavs	Hokies	Perio	d h	Pori	nd 9	Scot	nni
Biggest lead	2 (1 st 8:54)	19 (4 th 9:13)	Turnovers	6	8						TOT
Best Scoring Run	5(1st 2:07)	8(3 rd 8:25)	Paint	24	28					_	
Lead Changes		1	Second Chance	10	19	Cavs	18	23	5	17	63
Times Tied		1	Fast Breaks	2	4	Hokies	01	oe.	17	10	70
Time with Lead	00:20	38:01	Bench	20	5	nokies	121	25	17	13	76



		VIRGINIA 1	TECH GAME-	BY-GAME ST	TARTERS		
OPPONENT	RESULT	GUARD	GUARD	GUARD	FORWARD	CENTER	
High Point	W, 94-55	Amoore	King	Ekh	Micheaux	Kitley	
vs. No. 3 Iowa	L, 76-80	Amoore	King	Ekh	Micheaux	Kitley	
Houston Christian	W, 105-36	Amoore	King	Ekh	Micheaux	Kitley	
UNC Greensboro	W, 72-51	Amoore	King	Ekh	Micheaux	Kitley	
vs. Kansas	W, 59-58	Amoore	King	Ekh	Micheaux	Kitley	
vs. Tulane	W, 76-70	Amoore	King	Ekh	Micheaux	Kitley	
at No. 7 LSU	L, 64-82	Amoore	King	Ekh	Summiel	Kitley	
Long Island	W, 98-50	Amoore	King	Ekh	Micheaux	Kitley	
Radford	W, 85-40	Amoore	King	Ekh	Micheaux	Kitley	
at Rutgers	W, 84-59	Amoore	King	Ekh	Micheaux	Kitley	
William & Mary	W, 76-43	Amoore	King	Ekh	Micheaux	Kitley	
Pitt*	W, 91-41	Amoore	King	Ekh	Micheaux	Kitley	
at Wake Forest*	W, 82-73	Amoore	King	Ekh	Micheaux	Kitley	
No. 3 NC State*	W, 63-62	Amoore	King	Ekh	Micheaux	Kitley	
Miami*	W, 76-52	Amoore	King	Ekh	Micheaux	Kitley	
at No. 21 Florida State*	L, 81-89	Amoore	King	Ekh	Micheaux	Kitley	
at Duke*	L, 46-63	Amoore	King	Ekh	Micheaux	Kitley	
Clemson*	W, 74-62	Wenzel	King	Ekh	Summiel	Kitley	
Georgia Tech*	W, 87-69	Amoore	King	Ekh	Summiel	Kitley	
at No. 22 Syracuse*	W, 75-62	Amoore	King	Ekh	Summiel	Kitley	
Virginia*	W, 76-63	Amoore	King	Ekh	Summiel	Kitley	
at No. 24 North Carolina	* W, 70-61 (OT)	Amoore	King	Ekh	Summiel	Kitley	
at No. 3 NC State*	W, 72-61	Amoore	King	Ekh	Summiel	Kitley	
Boston College*	W, 74-63	Amoore	King	Ekh	Summiel	Kitley	
Duke*	W, 61-56	Amoore	King	Ekh	Summiel	Kitley	

		VIRGIN	IA TECH G	AME-BY	-GAME ST	TAT LEAD	DERS	
OPPONENT	RESULT	POINTS	REBOUNDS	ASSISTS	STEALS	BLOCKS	MINUTES	+/-
High Point	W, 94-55	Kitley (33)	Kitley (11)	Amoore (9)	Amoore/Ekh (1)	Wenzel (4)	Amoore (31:21)	Amoore (+39)
vs. No. 3 Iowa	L, 76-80	Amoore (31)	Kitley (16)	Three athletes (3)	Ekh/Kitley (1)	Kitley (3)	Amoore (39:58)	Wenzel (+7)
Houston Christian	W, 105-36	Kitley (23)	Strack (8)	Amoore (16)	Suffren/Wenzel (1)	Four athletes (2)	Amoore (27:26)	Amoore (+53)
UNC Greensboro	W, 72-51	Kitley (31)	Kitley (10)	Amoore (8)	Amoore/Ekh (1)	Kitley (3)	Amoore (36:47)	Kitley (+26)
vs. Kansas	W, 59-58	Kitley (31)	Kitley (18)	Amoore (7)	King (3)	Kitley (5)	Kitley (39:12)	King/Micheaux (+4)
vs. Tulane	W, 76-70	Amoore (24)	Kitley/Summiel (8)	Amoore (7)	Three athletes (1)	Kitley (2)	Amoore (40:00)	Kitley (+12)
at No. 7 LSU	L, 64-82	Amoore (25)	Kitley (11)	Amoore (3)	Kitley (1)	Strack/Summiel (1)	Amoore (40:00)	Summiel/Suffren (-1)
Long Island	W, 98-50	King (21)	Kitley (10)	Amoore (14)	King (3)	Amoore/Kitley (2)	King (32:31)	Amoore (+43)
Radford	W, 85-40	Kitley (16)	Kitley (13)	Kitley (5)	Baker (2)	Amoore/Strack (3)	Wenzel (25:52)	Amoore/Kitley (+41)
at Rutgers	W, 84-59	Ekh (25)	Summiel (11)	Amoore (8)	Ekh/King (1)	Amoore (2)	King (34:46)	Ekh/King (+25)
William & Mary	W, 76-43	Kitley (23)	Kitley (17)	Amoore (7)	King (2)	Kitley (2)	Kitley (34:56)	Amoore (+33)
Pitt*	W, 91-41	Amoore (20)	Summiel (11)	Ekh/Wenzel (4)	Three athletes (2)	Summiel (2)	Kitley (32:56)	Ekh (+47)
at Wake Forest*	W, 82-73	Kitley (27)	Kitley (12)	Amoore (10)	Three athletes (1)	Kitley (4)	Amoore (38:47)	Micheaux/King (+14)
No. 3 NC State*	W, 63-62	Kitley (27)	Kitley (12)	Amoore (7)	Amoore (2)	Kitley (2)	Amoore (40:00)	Wenzel (+12)
Miami*	W, 76-52	Kitley (31)	Kitley (11)	Amoore (6)	Amoore/Wenzel (2)	none	Amoore (34:13)	Amoore (+25)
at No. 21 Florida State*	L, 81-89	Kitley (30)	Kitley (12)	Amoore (8)	Wenzel (2)	Kitley (2)	King (39:22)	Strack (+5)
at Duke*	L, 46-63	Kitley (18)	Kitley (10)	Kitley/Wenzel (3)	Suffren/Ekh (2)	Kitley (2)	King (34:19)	Micheaux (+9)
Clemson*	W, 74-62	Kitley (31)	Summiel (9)	King (9)	Kitley (4)	Strack (3)	Kitley (38:57)	King (+16)
Georgia Tech*	W, 87-69	Kitley (29)	Kitley/Summiel (9)	Amoore (13)	multiple (1)	Kitley/Strack (2)	Amoore (34:31)	Kitley (+25)
at No. 22 Syracuse*	W, 75-62	Amoore (29)	Summiel (12)	Wenzel (4)	Kitley (2)	Kitley/Strack (2)	King (36:22)	Amoore (+21)
Virginia*	W, 76-63	Kitley (33)	Kitley (18)	Amoore (14)	Ekh (2)	Kitley (3)	Kitley/Amoore (40:00)	Ekh (+17)
at No. 24 North Carolina*	W, 70-61 (OT)	Amoore (21)	Kitley (15)	Amoore (11)	Kitley/Amoore (1)	Strack (2)	Amoore/Ekh (45:00)	Summiel (+13)
at No. 3 NC State*	W, 72-61	Kitley (25)	Kitley (13)	Amoore (10)	Kitley (3)	Kitley/Strack (2)	Amoore (38:49)	Amoore (+13)
Boston College*	W, 74-63	Amoore (26)	Kitley (15)	Amoore (4)	Three athletes (1)	Kitley/Strack (2)	Amoore (40:00)	Summiel (+15)
Duke*	W, 61-56	Kitley (34)	Kitley (12)	Amoore/Ekh (3)	Amoore (3)	Baker (2)	Amoore/Kitley (40:00)	Ekh/Baker (+9)

		VIR	GINIA 1	TECH SI	PECIAL'	TY SCO	RING ST.	ATS		
	Points of	f Turnovers	Points in	the paint	2nd chan	ice points	Fastbrea	ak Points	Benc	h Points
OPPONENT	VT-OPP	Margin	VT-OPP	Margin	VT-OPP	Margin	VT-OPP	Margin	VT-OPP	Margin
High Point	11-11	0	32-26	+6	17-4	+13	3-4	-1	18-15	+3
vs. No. 3 Iowa	19-12	+7	20-42	-22	13-10	-3	0-21	-21	16-14	+2
Houston Christian	14-2	+12	36-8	+28	22-2	+20	0-0	0	38-10	+28
JNC Greensboro	13-10	+3	34-26	+8	15-4	+11	4-2	+2	12-9	+3
rs. Kansas	10-17	-7	22-32	-10	10-8	+2	3-3	0	1-14	-13
s. Tulane	14-12	+2	18-26	-8	14-5	+9	5-6	-1	16-11	+5
t No. 7 LSU	11-12	-1	30-32	-2	8-17	-9	4-12	-8	9-4	+5
ong Island	23-11	+12	34-28	+6	9-11	-2	8-9	-1	37-30	+7
Radford	25-11	+14	32-12	+20	21-11	+10	2-0	+2	30-28	+2
t Rutgers	11-10	+1	16-22	-6	22-10	+12	8-17	-9	18-15	+3
Villiam & Mary	19-8	+11	26-16	+10	15-3	+12	5-2	+3	29-19	+10
Pitt*	24-7	+17	24-16	+8	10-4	+6	0-2	-2	32-9	+23
it Wake Forest*	14-24	-10	30-30	0	23-5	+18	11-4	+7	5-16	-11
No. 3 NC State*	10-5	+5	26-24	+2	8-3	+5	0-6	-6	6-8	-2
1iami*	18-10	+8	18-30	-12	10-10	0	6-8	-2	11-12	-1
t No. 21 Florida State*	5-8	-3	30-38	-8	11-5	+6	0-5	-5	7-3	+4
at Duke*	9-20	-11	14-30	-16	5-7	-2	0-19	-19	13-14	-1
Clemson*	14-19	-5	24-28	-4	8-8	0	3-0	-3	7-2	+5
Georgia Tech*	13-2	+11	30-24	+6	13-5	+8	0-0	0	16-32	-16
t No. 22 Syracuse*	12-9	+3	24-28	-4	7-10	-3	11-6	+5	8-8	0
/irginia*	8-6	+2	28-24	+4	19-10	+9	4-2	+2	5-20	-15
lo. 24 North Carolina*	10-6	+4	6-24	-18	20-8	+12	5-10	-5	9-11	-2
No. 3 NC State*	6-10	-4	24-18	+6	11-8	+3	6-10	-4	8-6	+2
Boston College*	4-16	-12	32-34	-2	20-11	+9	0-6	-6	7-27	-20
Duke*	10-9	+1	28-14	+14	19-20	-1	0-3	-3	3-18	-15
TOTALS		+61		+6		+145		-75		+6

		VI	RGINI	A TE	CH LI	EAD/	DEFIC	IT B	REAKDO	OWNS	<u> </u>		
	1Q SC		HALFTIME		3Q SC		4Q/FIN		Largest Lead	Largest Deficit	Times Tied	Lead Changes	Time Led (Min)
OPPONENT	VT-OPP	Margin	VT-OPP	Margin	VT-OPP	Margin	VT-OPP	Margin					
High Point	38-15	+23	56-30	+26	76-45	+31	94-55	+39	41 (4Q 3:35)	0	0	0	39:41
No. 3 Iowa	18-15	+3	32-33	-1	48-53	-5	76-80	-4	7 (2Q 4:53)	12 (4Q 4:05)	5	11	7:28
Houston Christian	30-16	+14	61-23	+38	88-29	+59	105-36	+69	72 (4Q 2:12)	0	0	0	39:33
UNC Greensboro	17-16	+1	39-25	+14	56-41	+15	72-51	+21	26 (4Q 5:51)	2 (1Q 8:32)	5	4	35:08
Kansas	19-16	+3	32-31	+1	50-47	+3	59-58	+1	7 (2Q 8:51)	5 (1Q 7:48)	7	7	28:40
Tulane	19-15	+4	31-33	-2	56-51	+5	76-70	+6	7 (3Q 0:08)	6 (2Q 6:11)	7	12	23:02
No. 7 LSU	20-13	+7	35-29	-6	48-61	-13	64-82	-18	9 (1Q 3:27)	22 (4Q 1:01)	4	1	12:59
LIU	22-8	+14	45-13	+32	69-33	+36	98-50	+48	48 (4Q 0:11)	0	0	0	39:52
Radford	22-4	+18	48-22	+26	72-26	+46	85-40	+45	49 (4Q 6:20)	0	0	0	39:48
Rutgers	13-13	0	38-24	+14	56-39	+17	84-59	+25	25 (4Q 0:34)	3 (1Q 6:47)	4	6	32:17
William & Mary	13-14	-1	27-24	+3	47-33	+14	76-43	+33	33 (4Q 1:32)	8 (1Q 3:47)	2	7	28:13
Pitt*	22-5	+17	34-16	+18	65-29	+36	91-41	+50	51 (4Q 0:43)	0	0	0	38:58
Wake Forest*	19-15	+4	43-26	+17	64-55	+9	82-73	+9	21 (2Q 1:55)	2 (1Q 4:51)	3	2	36:47
NC State*	13-19	-6	25-28	-3	45-52	-7	63-62	+1	1 (4Q 1:28)	13 (3Q 5:22)	3	3	1:27
Miami*	14-14	0	40-24	+16	57-39	+18	76-52	+24	29 (4Q 1:30)	3 (1Q 2:22)	7	9	29:34
No. 21 Florida State*	19-27	-8	46-40	+6	65-64	+1	81-89	-8	8 (3Q 6:32)	12 (1Q 4:31)	2	2	11:47
at Duke*	18-7	+11	26-21	+5	34-48	-14	46-63	-17	12 (1Q 5:10)	20 (4Q 3:21)	0	1	21:24
Clemson*	16-12	+4	31-29	+2	53-45	+8	74-62	+12	13 (4Q 1:13)	5 (2Q 2:29)	2	4	34:31
Georgia Tech*	28-13	+15	46-35	+11	63-45	+18	87-69	+18	23 (4Q 6:29)	0	0	0	39:37
at No. 22 Syracuse*	23-9	+14	36-32	+4	55-47	+8	75-62	+13	14 (1Q 0:14)	2 (1Q 9:22)	1	3	36:57
Virginia*	21-18	+3	46-41	+5	63-46	+17	76-63	+13	19 (4Q 9:13)	2 (1Q 8:54)	1	1	38:01
No. 24 North Carolina*	15-12	+3	26-20	+6	39-39	0	70-61 (OT)	+9	9 (OT 0:32)	4 (1Q 2:56)	5	6	32:57
No. 3 NC State*	21-19	+2	37-33	+4	57-44	+13	72-61	+11	13 (3Q 0:02)	4 (2Q 7:32)	5	7	27:02
Boston College*	15-12	+3	37-29	+8	52-46	+6	74-63	+11	12 (3Q 7:13)	4 (1Q 7:46)	3	1	33:51
Duke*	15-14	+1	30-27	+3	42-42	0	61-56	+5	6 (1Q 2:12)	5 (2Q 7:54)	10	12	21:54

		VI	RGII	NIA	TE	СH	GAI	ME-	BY-GAI	ME	BRE	A	(D(NWC	
OPPONENT	DATE	RESULT	FG-A	PCT	3FG-A	PCT	FT-A	PCT	OFF-DEF-TOTAL	PF	AST	то	STL	BLK	HALFTIME POINTS
High Point			18-58	.310	3-16	.188	16-16	1.000	8-15-23	17	6	10	2	0	30
Virginia Tech	Nov. 6	W, 94-55	35-61	.574	11-26	.423	13-16	.813	12-32-44	20	17	12	2	10	56
lowa			28-68	.412	6-26	.231	18-22	.818	15-32-47	18	11	12	8	2	33
Virginia Tech	Nov. 9	L, 76-80	28-72	.389	13-34	.382	7-8	.875	13-27-40	24	10	12	2	6	32
Houston Christian			13-58	.224	4-18	.222	6-8	.750	7-12-19	15	4	10	2	1	23
Virginia Tech	Nov. 16	W, 105-36	40-62	.645	12-27	.444	13-15	.867	12-37-49	9	26	8	2	11	61
UNC Greensboro			21-60	.350	1-10	.100	8-10	.800	8-22-30	15	5	10	2	1	25
Virginia Tech	Nov. 20	W, 72-51	29-62	.468	5-20	.250	9-10	.900	12-32-44	15	17	10	2	7	39
Kansas			23-59	.390	4-13	.308	8-16	.500	11-20-31	16	2	15	8	1	31
Virginia Tech	Nov. 24	W, 59-58	22-53	.415	3-12	.250	12-14	.857	12-27-39	16	15	21	4	7	32
Tulane			24-58	.414	8-22	.364	14-16	.875	6-24-30	18	10	11	4	1	33
Virginia Tech	Nov. 25	W, 76-70	29-61	.475	10-32	.313	8-9	.889	7-29-36	21	15	11	3	4	31
LSU			31-62	.500	3-13	.231	17-26	.654	17-26-43	13	15	13	9	4	35
Virginia Tech	Nov. 30	L, 64-82	26-64	.406	4-21	.190	8-11	.727	14-15-29	21	6	14	1	2	29
LIU			19-56	.339	5-19	.263	7-14	.500	13-20-33	15	9	2	6	3	13
Virginia Tech	Dec. 6	W, 98-50	37-68	.544	17-35	.486	7-9	.778	13-27-40	12	30	11	6	9	45
Radford			11-57	.193	5-19	.263	13-16	.813	18-18-36	21	4	20	2	4	22
Virginia Tech	Dec. 10	W, 85-40	30-65	.462	8-27	.296	17-24	.708	20-28-48	14	17	11	4	12	48
Rutgers			15-50	.300	3-8	.375	26-34	.765	9-26-35	17	4	12	5	4	24
Virginia Tech	Dec. 17	W, 84-59	29-68	.426	17-37	.459	9-14	.643	15-30-45	22	22	9	2	5	38
William & Mary			14-59	.237	5-21	.238	10-11	.909	7-25-32	21	8	12	8	0	22
Virginia Tech	Dec. 21	W, 76-43	25-63	.397	10-29	.345	16-17	.941	13-39-52	13	14	11	5	5	27
Pitt*			15-51	.294	3-13	.231	8-12	.667	7-21-28	16	8	18	4	3	16
Virginia Tech	Dec. 31	W, 91-41	34-66	.515	14-29	.483	9-10	.900	11-29-40	12	19	8	6	6	34
Wake Forest*			28-60	.467	7-20	.350	10-13	.769	8-12-20	20	8	9	10	1	26
Virginia Tech	Jan. 4	W, 82-73	31-56	.554	9-20	.450	11-17	.647	13-25-38	14	16	17	3	5	43
NC State*			24-59	.407	8-23	.348	6-8	.750	6-31-37	9	11	13	3	3	28
Virginia Tech	Jan. 7	W, 63-62	27-65	.415	6-22	.273	3-4	.750	7-28-35	8	13	8	3	4	25
Miami*			22-61	.361	3-18	.167	5-8	.625	12-26-38	22	10	17	6	4	24
Virginia Tech	Jan. 11	W, 76-52	24-61	.393	9-26	.346	19-23	.826	12-29-41	9	18	12	6	0	40
FSU*			33-70	.471	7-18	.389	8-10	.800	10-26-36	23	23	11	2	5	46
Virginia Tech	Jan. 14	L, 81-89	31-60	.517	10-18	.556	17-26	.654	5-27-32	15	19	8	4	4	40
Duke*			25-59	.424	4-14	.286	9-12	.750	9-29-38	17	13	12	10	5	21
Virginia Tech	Jan. 18	L, 46-63	17-51	.333	5-19	.263	7-14	.500	8-26-34	13	10	20	5	3	26
Clemson*			23-60	.383	3-18	.167	13-16	.813	13-17-30	18	10	15	10	0	29
Virginia Tech	Jan. 21	W, 74-62	29-53	.547	7-20	.350	9-14	.643	9-24-33	16	24	20	10	6	31
Georgia Tech*			25-55	.455	6-14	.429	13-16	.813	6-19-25	15	11	9	4	3	35
Virginia Tech	Jan. 25	W, 87-69	36-65	.554	8-22	.364	7-9	.778	11-26-37	15	20	6	6	6	46
Syracuse*			22-66	.333	5-22	.227	13-17	.765	11-28-39	17	11	13	9	2	32
Virginia Tech	Jan. 28	W, 75-62	26-62	.419	12-29	.414	11-16	.688	10-37-47	18	12	13	6	4	36
Virginia*			21-57	.368	6-17	.353	15-21	.714	8-23-31	12	6	9	4	1	41
Virginia Tech	Feb. 1	W, 76-63	31-72	.431	7-30	.233	7-8	.875	17-30-47	15	20	6	7	3	46
North Carolina*			21-66	.318	5-15	.333	14-16	.875	10-30-40	18	8	11	8	2	20
Virginia Tech	Feb. 4	W, 70-61 (OT)	24-71	.338	12-35	.343	10-14	.714	18-34-52	16	19	17	2	5	26
NC State*			21-59	.356	6-18	.333	13-13	1.000	5-26-31	13	4	10	7	2	33
Virginia Tech	Feb. 8	W, 72-61	27-67	.403	11-30	.367	7-11	.636	15-33-48	12	18	12	7	5	37
Boston College*			27-66	.409	5-15	.333	4-8	.500	11-18-29	17	9	8	10	3	29
Virginia Tech	Feb. 11	W, 74-63	27-67	.403	9-33	.273	11-13	.846	20-31-51	10	17	17	3	5	37
Duke*			19-52	.365	5-18	.278	13-20	.650	18-17-35	19	7	14	9	6	27
Virginia Tech	Feb. 15	W, 61-56	22-54	.407	5-18	.278	12-14	.857	15-20-35	17	11	11	6	6	30

2023-24 PHOTO ROSTER



CARLEIGH WENZEL R-FR · GUARD · 6-0



GABBY BROOKS FR · GUARD · 5-10



MACKENZIE NELSON FR · GUARD · 5-8



ROSE MICHEAUX JR · FORWARD · 6-2



GEORGIA AMOORE SR · GUARD · 5-6



CARYS BAKER FR · FORWARD · 6-2



MATILDA EKH JR · G/F · 6-0



SAMYHA SUFFREN FR · GUARD · 5-8



CLARA STRACK FR · CENTER · 6-5



OLIVIA SUMMIEL GRAD · G/F · 6-2



CAYLA KING GRAD · GUARD · 6-0



ELIZABETH KITLEY GRAD · CENTER · 6-6



KENNY BROOKS HEAD COACH



LINDSEY HICKS ASSOCIATE HEAD COACH



RADVILE AUTUKAITE ASSISTANT COACH



JAUWAN SCAIFE ASSISTANT COACH



GREG WERNER STRENGTH COACH



ERIN CASH ATHLETIC TRAINER



TIM CLARK CHIEF OF STAFF



CHASE SANCHEZ VIDEO COORDINATOR



WILL SIMS PLAYER PERSONNEL



MADDIE BAILEY S-A ENGAGEMENT



KENDALL DILLARD OPERATIONS ASSISTANT



CHARLOTTE LOWNDES GRADUATE ASSISTANT