
ARGINIA TECH

13 NCAA APPEARANCES / 14 NIT APPEARANCES (2 CHAMPIONSHIPS) / 19 ALL-ACC SELECTIONS / 10 ALL-AMERICANS / 20 NBA DRAFT PICKS



Virginia Tech

- G3Sean PedullaG0Hunter CattoorG2MJ CollinsF31Robbie Beran
- F 15 Lynn Kidd



Ht. Wt. Yr.

6-1 195 Jr.

6-3

6-4 195 So

6-9 215 Gr.

6-10

200

Gr.



Hometown

Edmond, Okla.

Richmond, Va.

Orlando, Fla.

Clover, S.C.



PPG RPG

16.1

13.9 3.0

56 24

5.5 3.4

4.2





4th in ACC with 4.4 apg

296 career 3FG (VT record)

36 assists (2nd-most on team)

48.3 3FG% in last 10 games (14-29)

Other

KEY STORYLINES

THE SERIES

- Virginia Tech dropped its lone meeting with Georgia Tech last season, 77-70, in Atlanta. Hunter Cattoor and Sean Pedulla contributed 11 points apiece in the loss.
- The Hokies still maintain a 22-9 lead in the series with the Yellow Jackets.
- The Hokies have won eight of the last 11 in the series, including the last matchup in Blacksburg, 81-66, on Feb. 2, 2022. Three of the last four have been double-digit VT wins.
- Virginia Tech is 11-2 all-time against GT in Blacksburg and 17-7 since joining the ACC.
- The first game of the series was played on Feb. 16, 1921

in Blacksburg – a 31-15 win for the Hokies.

BROKE THE BC CURSE

• With the Hokies' 76-71 win over Boston College Tuesday night, Mike Young now has a win over each ACC foe.

Mike	vs. BC	vs. Rest
Young		of ACC
Record	1-5	38-37

 Any of these ACC wins, I don't give a damn who it is, what it is, where it is, sign me up," Young said.

#LOVE AND BASKETBALL

• Saturday's showdown with Georgia Tech is Virginia Tech's #LOVE game in preparation for Black History Month.

- Virginia Tech's annual #LOVE initiative started during the 2020-21 season to encourage love, unity, and equality. The initiative was signified by the #LOVE logo, featuring a VT embedded within the word LOVE. We believe that LOVE conquers hate, LOVE respects and empowers, LOVE conquers all, and LOVE simply 'does'.
 The game will focus on
 - increasing awareness and education around Black History Month by highlighting trailblazers, leaders, community members, organizations, talent, and resources for all Hokie fans.

2023-24 SCHEDULE

RECO	IRD		12-7
ΑСС			4-4
NON-CO	INFERENCE		8-3
HOME			9-1
AWAY			1-4
NEUTR/	1L		2-2
Date	Opponent	TV	Time/Result
11/6	Coppin State	ACCNX	W, 100-55
11/10	South Carolina ¹	ACCN	L, 77-79
11/15	Campbell	ACCNX	W, 60-44
11/19	Wofford	ACCNX	W, 98-76
11/23	Boise State ²	ESPNU	W, 82-75
11/24	lowa State ²	ESPN2	W, 71-62
11/26	#19 Florida Atlantic ²	ESPN	L, 50-84
11/29	at Auburn ³	ESPN2	L, 57-74
12/3	Louisville *	ACCN	W, 75-68
12/9	Valparaiso	CW	W, 71-50
12/16	Vermont	ACCN	W, 73-51
12/21	American	ACCNX	W. 77-55
12/30	at Wake Forest *	ESPN2	L, 63-86
1/6	at Florida State *	ACCN	L, 74-77
1/10	#21 Clemson *	ESPN2	W, 87-72
1/13	Miami *	ACCN	L, 71-75
1/17	at Virginia *	ESPNU	L, 57-65
1/20	at NC State *	CW	W, 84-78
1/23	Boston College *	ACCN	W, 76-71
1/27 1/29	Georgia Tech [*] Duke [*]	ACCN ESPN	5 PM 7 PM
1/28	DUKC	EOLIN	
2/3	at Miami *	-	12 PM
2/10	at Notre Dame *	CW	5:30 PM
2/13	Florida State *	-	9 PM
2/17	at North Carolina *	ACCN	2 PM
2/19	Virginia *	ESPN	7 PM
2/24	at Pitt *	CW	5:30 PM
2/27	at Syracuse *	-	7 PM
3/2	Wake Forest *	CW	5:30 PM
3/5	at Louisville *	-	7 PM
3/9	Notre Dame *	ESPNEWS	2 PM
3/12-16	ACC Tournament ⁴	ESPN	

All Times Eastern

* - ACC Game

1 - Hall of Fame Series Charlotte (Charlotte, N.C.)

- 2 ESPN Events Invitational (Orlando, Fla.) 3 - ACC/SEC Challenge (Auburn, Ala.)
- 4 New York Life ACC Tournament (Washington, D.C.)



CONTACT INFO

Brian Cox | Phone: (540) 250-0624 Email: bcox90@vt.edu Associate AD, Creative Communications

Will Copeland | Phone: (757) 814-0930 Email: cwill99@vt.edu Associate Director, Creative Communications

QUICK FACTS

THE BASICS

University Name: Virginia Tech Location: Blacksburg, Va. Founded : 1872 Enrollment: 37,000 President: Dr. Tim Sands Director of Athletics: Whit Babcock Nickname: Hokies Mascot: Hokie Bird Colors: Chicago Maroon and Burnt Orange Affiliation: NCAA Division I Conference: Atlantic Coast (18th Season)

FACILITY FACTS

CASSELL COLISEUM Capacity: 8,925 Record in Arena: 657-213 (.755) First Game: VT vs. Alabama (Jan. 3, 1962) Largest Crowd: 11,500 (vs. Purdue; Dec. 3, 1966)

TEAM INFORMATION

2022-23 Record: 19-15 Home/Away/Neutral: 13-4/2-10/4-1 Conference Record: 8-12 Home/Away: 6-4/2-8 Conference Finish: 11th Conference Tournament: Second Round Starters Returning/Lost: 2/3 Letterwinners Returning/Lost: 5/3 Newcomers: 7

Total seasons: 116 First season: 1908-09 All-Time Record: 1,549-1,279 All-Time ACC Record: 150-185 All-Time ACC Tournament Record: 15-18 ACC Championship Game Appearances (Titles): 1 (1 - 2022) NCAA Tournament Appearances (Last): 13 (2022) All-Time NCAA Record: 8-13



MEDIA INFORMATION

CREDENTIALS

Outlets interested in obtaining credentials to cover Virginia Tech basketball home games must apply for credentials via: media.hokiesports.com/credentials.

You may also email: bcox90@vt.edu.

All credentials for Virginia Tech home games this season will be issued on a single-game basis, and media seating is extremely limited.

INTERVIEW POLICY

During ACC play, Mike Young conducts weekly media press conferences, via Zoom. To request the Zoom link for a particular week, please email Brian Cox (bcox90@vt.edu).

Gamedays: Coach Mike Young and select players will be available to the media following a 10-minute cooling off period after the game. For home games, interviews of Coach Young and players will be conducted in-person in the Cassell Coliseum media center.

Non-Gamedays: All coach and player interview requests need to be arranged through the Virginia Tech Creative Communications Office - contact Brian Cox (c: 540-250-0624; e: bcox90@vt.edu). Players and coaches should not be contacted directly under any circumstances.



2023-24 VIRGINIA TECH NUMERICAL ROSTER

No.	Name	CI.	Pos.	Ht.	Wt.	Hometown	Previous School
0	Hunter Cattoor	Gr.	G	6-3	200	Orlando, Fla.	Bishop Moore
2	MJ Collins	So.	G	6-4	195	Clover, S.C.	Combine Academy
3	Sean Pedulla	Jr.	G	6-1	195	Edmond, Okla.	Edmond Memorial
4	Mekhi Long	Gr.	F	6-7	200	Bryans Road, Md.	Old Dominion
5	Patrick Wessler	r-Fr.	С	7-0	255	Matthews, N.C.	Combine Academy
10	Brandon Rechsteiner	Fr.	G	6-1	185	Acworth, Ga.	Etowah
11	John Camden	r-So.	F	6-8	220	Downingtown, Pa.	Memphis
13	Jaydon Young	Fr.	G	6-4	205	Goldsboro, N.C.	Greensboro Day School
15	Lynn Kidd	Sr.	С	6-10	235	Gainesville, Fla.	Clemson
23	Tyler Nickel	So.	G/F	6-7	220	Harrisonburg, Va.	North Carolina
31	Robbie Beran	Gr.	F	6-9	215	Richmond, Va.	Northwestern
33	Michael Ward	So.	G	6-2	175	Bethesda, Md.	Walt Whitman
34	Mylyjael Poteat	Sr.	F	6-9	265	Reidsville, N.C.	Rice
55	Conner Venable	Fr.	G	6-3	190	Washington, D.C.	The Heights School

COACHING & SUPPORT STAFF

Head Coach: Mike Young (Emory & Henry, 1986) Record at VT: 85-58 (5th Year) Overall Record: 384-302 (22nd Year) Assistant Coach: J.D. Byers (1st Year) Assistant Coach: Kevin Giltner (5th Year) Assistant Coach: Christian Webster (8th Year) Chief of Staff: Stephanie Ballein (5th Year) Special Assistant for Recruiting: Matt Olinger (5th Year) Director of Player Personnel: Ryan Nadeau (6th Year) Special Assistant to the Head Coach: Ace Custis (5th Year) Strength & Conditioning: David Jackson (16th Year) Athletic Trainer: Hisham Ziyout (5th Year)

PRONUNCIATION GUIDE

Hunter Cattoor	cuh-TOUR
Sean Pedulla	puh-DOOL-uh
Patrick Wessler	WES-lerr
Brandon Rechsteiner	WRECK-stein-er
Robbie Beran	BARE-in
Mylyjael Poteat	Muh-LIE-juhl POH-teet

ROSTER BY CLASS				
Freshmen (4)	Sophomores (4)	Juniors (1)	Seniors (5)	
Brandon Rechsteiner	John Camden*	Sean Pedulla	Robbie Beran^	
Jaydon Young	MJ Collins		Hunter Cattoor [^]	
Conner Venable	Tyler Nickel		Lynn Kidd	
Patrick Wessler*	Michael Ward		Mekhi Long^	
			Mylyjael Poteat	

* = Redshirt ^ = Graduate Student



BY THE NUMBERS



Sean Pedulla is 23 points away from joining the 1,000-point club at Virginia Tech. The junior point guard would become the 52nd Hokie to reach the mark in program history.



Through eight ACC games, Virginia Tech has the best FG% in the league at 47.8% (205-429). 300

Hunter Cattoor is four 3-pointers shy of **300 career threes made**. He would become the **13th ACC player** to eclipse the mark, and only the second active player, joining Clemson's Joe Girard III.

NOTEWORTHY

GRANDPA HUNT

- Hunter Cattoor played in his 137th career game Tuesday vs. Boston College, setting a new program record. He passed Malcolm Delaney at 136 games played.
- "It's pretty cool, especially the whole kind of journey that I've had," Cattoor said. "And I wasn't supposed to be here. Early in my senior year, I thought I was going to be playing in the SoCon (originally committed to Wofford), so to have the most games at an ACC school is pretty cool and I feel super blessed."

ALL GAS, NO BRAKES FOR PEDULLA

- Sean Pedulla ranks second among ACC players in conference-only scoring.
- He averages 18.9 points per game in ACC play, second only to North Carolina's RJ Davis.

Player	School	Points
RJ Davis	North Carolina	167
Sean Pedulla	Virginia Tech	151
Hunter Sallis	Wake Forest	139
PJ Hall	Clemson	130
Kevin Miller	Wake Forest	130

- Mike Young joked that Pedulla is "all gas, there's not a brake on that boy."
- Sean Pedulla dialed up back-to-back 30-balls two weeks ago vs. No. 21 Clemson and Miami, earning him ACC player of the week honors.
- He joined former teammate Grant Basile as the only two Tech men's basketball players since 2004 to have back-to-back games of at least 30 points.
- Pedulla's 13 made field goals against the Hurricanes tied Basile for the Virginia Tech single-game record for a player in an ACC game.
- The Edmond, Okla., native is averaging 40% from three in ACC games alone (22-55).

PERFECT FROM THE LINE

- The Hokies went 16 for 16 from the freethrow line against Boston College. It was the first time since Nov. 13, 2022 Tech did not miss a free throw with double-digit attempts.
- The last time Tech hit at least 16 free throws without a miss was March 4, 2009 against No. 1 North Carolina in the ACC tournament in Atlanta, Ga. (17-17).
- VT leads the ACC and ranks second

nationally in free-throw percentage at 79.9.

Rank	School	FT%
1	Villanova	.816
2	Virginia Tech	.799
3	Princeton	.798
	Wake Forest	.798
5	Stetson	.797

DIALING IT UP FROM DEEP

- Tech hit 11 3-pointers against Virginia on Jan. 17, marking the ninth time this season it has reached double-digit threes.
- The Hokies are 6-3 this season when knocking down at least 10 triples in a game.

Opponent	3FG/A	Score
Coppin State	13/31	W, 100-55
Wofford	10/20	W, 98-76
vs. Iowa State	11/28	W, 71-62
Valparaiso	10/27	W, 71-50
Vermont	10/29	W, 73-51
at Florida State	11/23	L, 74-77
Clemson	13/24	W, 87-72
Miami	10/33	L, 71-75
at Virginia	11/30	L, 57-65

• Under Mike Young, Tech is 41-11 when hitting double-digit threes in a game. Five of those losses came in Young's first season at the helm.

WE DON'T TURN THE BALL OVER HERE

- If one attends a VT men's basketball practice, you are almost guaranteed to hear head coach Mike Young say at some point: "We don't turn the ball over here."
- Over the last six seasons, only one Mike Young team has ranked outside the top 65 in the nation for turnovers per game – this one.

Season	Turnovers Per Game	Rank
2023-24	12.6	223
2022-23	9.9	12
2021-22	10.9	37
2020-21	11.6	63
2019-20	9.9	4
2018-19	10.9	30

• Tech is averaging 15 turnovers in its seven losses this season.

DOUBLE-DOUBLE KINGS

- Lynn Kidd registered his fourth doubledouble of the season, totaling 31 points and 11 rebounds in a 77-55 win over American.
- The senior is tied for eighth among ACC players in double-doubles recorded this

season.

NOT KIDDING AROUND

• Lynn Kidd is one of the breakout stories in the ACC early on. From a player who only saw action in seven games his freshman season at Clemson*, to averaging 13.8 points and 6.7 rebounds per game as a senior at Virginia Tech, Mike Young and his staff have developed a force to be reckoned with down low.

Season	PPG	RPG	MPG	FG%
2020-21*	1.1	1.0	4.7	.333
2021-22	0.7	1.1	2.5	.375
2022-23	5.0	3.4	12.7	.664
2023-24	13.8	6.7	24.4	.656

• Entering this weekend, here's where Kidd ranks among ACC players in a few statistical categories.

Stat	Avg./%	Rank
Rebounding	6.7	12th
FG%	.656	1st
FT%	.875	6th
Double-Doubles	4	8th

HISTORY MADE IN HIS HOMETOWN

 Hunter Cattoor surpassed A.D. Vassallo for the most 3-pointers made in a career in program history against Boise State on Nov.
 23. The record came in Cattoor's hometown of Orlando and was achieved in nine fewer games than Vassallo.

Seasons	Name	GP	3FG
2019-pr.	Hunter Cattoor	137	296
2005-09	A.D. Vassallo	133	267
2007-11	Malcolm Delaney	136	264
1986-89	Wally Lancaster	82	257
2014-18	Justin Bibbs	128	254

HUNT IN HIS BAG OFF THE COURT, TOO

- This past June, Hunter Cattoor and longtime girlfriend Chloe Brooks got engaged.
- His IG caption read: "Added another ring to our collection." Cattoor won the 2022 ACC title, while Brooks, a guard for VT women's basketball, won the 2023 ACC championship en route to the program's first-ever Final Four.
- Chloe Brooks is the second of Tech women's basketball head coach Kenny Brooks' three daughters.

YOUNG MOVING UP THE RANKS

• Mike Young is in his fifth season in Blacksburg and ranks eighth in all-time wins at VT.

Name	Seasons	Record
Charles Moir	11 (1976-87)	213-119 (.642)
Seth Greenberg	9 (2003-12)	170-123 (.580)
Chuck Noe	7 (1955-62)	109-51 (.681)
Howie Shannon	7 (1964-71)	104-68 (.605)
Bill Foster	6 (1991-97)	101-78 (.564)
Buzz Williams	5 (2014-19)	100-69 (.592)
Don DeVoe	5 (1971-76)	88-45 (.662)
Mike Young	5 (2019-pr.)	85-58 (.594)

NON-CON NO JOKE

• According to the KenPom rankings, Tech played the second-toughest nonconference schedule since the service began keeping the metric.

Season	Nonconference Schedule Ranking	
2006-07	13	
2023-24	141	
2007-08	150	
2011-12	152	
2010-11	158	
2021-22	174	

FUN TO PLAY WITH

- Tech freshman point guard Brandon Rechsteiner dished out 11 assists against American, becoming the first Hokie with an 11-assist game since Justyn Mutts on Feb. 12, 2022 vs. Syracuse.
- He's Tech's first true freshman to rack up that many assists in a single game since Devin Wilson on Nov. 26, 2013.
- Rechsteiner is one of seven freshmen in the country to post at least 11 assists in a single game this season.

Player	School	Assists
Brock Harding	lowa	12
Brandon Rechsteiner	Virginia Tech	11
Nait George	Georgia Tech	11
Bailey Nunn	Sacramento State	11
Alex Odam	Jacksonville State	11
K'Jei Parker	Florida A&M	11
Reed Sheppard	Kentucky	11

SEVEN STRAIGHT TRIPS TO THE POSTSEASON

• With the Hokies' selection into the 2023 NIT, they have now been selected for a postseason tournament in seven consecutive seasons.

Year	Postseason Tournament	Head Coach
2023	NIT	Mike Young
2022	NCAA	Mike Young
2021	NCAA	Mike Young
2019	NCAA	Buzz Williams
2018	NCAA	Buzz Williams
2017	NCAA	Buzz Williams
2016	NIT	Buzz Williams

• A pretty remarkable turnaround for a program that prior to 2017 had only gone to the NCAA Tournament once (2007) in 20 years. Tech has been to the Big Dance a total of 13 times in program history and 14 times to the NIT.

SHENANDOAH VALLEY STAND UP!

- Tyler Nickel hails from Harrisonburg, Va., in the Shenandoah Valley, the home region of two other Commonwealth basketball greats in Dell Curry and Ralph Sampson. Curry went on to play at Virginia Tech, finishing as the program's No. 2 all-time leading scorer with 2,385 career points and was drafted by the Utah Jazz in 1986. Sampson was a three-time national player of the year at Virginia, before being drafted as the No. 1 overall pick in the 1983 NBA Draft.
- However, it is Nickel who is the Virginia High School League's all-time leading scorer with 2,909 career points, passing the likes of Mac McClung, J.J. Redick, Moses Malone, Alonzo Mourning, Grant Hill and Allen Iverson on the way to the top.



ACC ACTIVE CAREER 3FG LEADERS

NAME (SCHOOL)	3FG	GP
Joe Girard III (Clemson)	349	143
Darin Green, Jr. (Florida State)	347	133
DJ Horne (NC State)	304	139
Hunter Cattoor (Virginia Tech)	296	137
Nijel Pack (Miami)	278	105
Blake Hinson (Pitt)	252	115
Cormac Ryan (North Carolina)	239	134
RJ Davis (North Carolina)	219	120
Damari Monsanto (Wake Forest)	179	71
Casey Morsell (NC State)	160	136
	Joe Girard III (Clemson) Darin Green, Jr. (Florida State) DJ Horne (NC State) Hunter Cattoor (Virginia Tech) Nijel Pack (Miami) Blake Hinson (Pitt) Cormac Ryan (North Carolina) RJ Davis (North Carolina) Damari Monsanto (Wake Forest)	Joe Girard III (Clemson) 349 Darin Green, Jr. (Florida State) 347 DJ Horne (NC State) 304 Hunter Cattoor (Virginia Tech) 296 Nijel Pack (Miami) 278 Blake Hinson (Pitt) 252 Cormac Ryan (North Carolina) 239 D Davis (Morth Carolina) 219 Damari Monsanto (Wake Forest) 179

ACC ACTIVE CAREER 3FG% LEADERS

	NAME (SCHOOL)	3FG-3FGA	3FG%
1.	Alex Hemenway (Clemson)	124-289	42.9
2.	Isaac McKneely (Virginia)	97-229	42.4
3.	Hunter Cattoor (Virginia Tech)	296-706	41.9
4.	Nijel Pack (Miami)	278-670	41.5
5.	Jake Heidbreder (Clemson)	119-304	39.1
6.	Wooga Poplar (Miami)	87-223	39.0
7.	Damari Monsanto (Wake Forest)	179-461	38.8
	Jaeden Zackery (Boston College)	95-245	38.8
9.	Bensley Joseph (Miami)	75-194	38.7
10.	DJ Horne (NC State)	304-787	38.6

VT CAREER GAMES PLAYED

	NAME (YEARS)	GP
1.	Hunter Cattoor (2019-pr.)	137
2.	Malcolm Delaney (2007-11)	136
3.	Dorenzo Hudson (2007-12)	135
4.	Ahmed Hill (2014-19)	134
	Jeff Allen (2007-11)	134
6.	Terrell Bell (2007-11)	133
	A.D. Vassallo (2005-09)	133
8.	Devin Wilson (2013-18)	129
	Erick Green (2009-13)	129
10.	Justin Bibbs (2014-18)	128
	Bobby Beecher (1982-86)	128

VT CAREER 3FG%

	NAME (YEARS)	3FG-3FGA	3FG%
1.	Ty Outlaw (2015-19)	136-291	46.7
2.	Justin Bibbs (2014-18)	254-599	42.4
3.	Hunter Cattoor (2019-pr.)	296-706	41.9
4.	Eddie Lucas (1997-99)	121-294	41.2
5.	Jalen Cone (2019-21)	101-246	41.1

TEAM COMPARISON

VT	Stat	GT
73.8	Points Per Game	73.1
68.3	Opponents Points Per Game	75.1
+5.6	Scoring Margin	-2.0
33.4	Rebounds Per Game	38.5
+2.5	Rebounding Margin	+2.9
.462	FG Percentage	.430
.437	FG Percentage Defense	.426
.361	3FG Percentage	.320
.320	3FG Percentage Defense	.321
8.3	3FG Made Per Game	7.9
.799	FT Percentage	.673
15.1	Assists Per Game	13.4
12.6	Turnovers Per Game	12.5

DANCIN' IN BACK-TO-BACK SEASONS

- In previous seasons in Virginia Tech history, the fastest head coach to make the NCAA Tournament was in Year Three. Those Hokies were Howie Shannon, Charlie Moir and Buzz Williams.
- Therefore, with Mike Young doing so in Year Two, he became the fastest Tech coach to make The Dance.
- The Hokies have also never had a head coach lead them to the NCAA Tournament in two of their first three seasons.
- Mike Young becomes just the third head coach in program history to register multiple trips to the NCAA Tournament, joining Charlie Moir and Buzz Williams.
- Here's a rundown of the head coaches who have guided Tech to the NCAA Tournament.

Head Coach	NCAAT Years	# of App.
Charlie Moir	1979, 1980, 1985,	4
	1986	
Buzz Williams	2017, 2018, 2019	3
Mike Young	2021, 2022	2
Don DeVoe	1976	1
Bill Foster	1996	1
Seth Greenberg	2007	1
Howie Shannon	1967	1

ONE BIG FAMILY

- The camaraderie between the VT men's and women's basketball teams as described by Hunter Cattoor:
- "I'd say it's like a whole big family there. We play and practice in the same facility, so we see them every day, whether that's working out on our own time or during lift and practice. We see them all around. We're saying hey to them. I know Coach Brooks is doing a great job over there with that team. But I look at them as family. ... I think it's great for both programs to be together and support each other and want each other to do well."

50 SPOT

- Tech shot over 50% in a game five times during the 2020-21 season going 5-0.
- Since Young got to Blacksburg, the Hokies are 39-5 in contests shooting 50% or greater only losses: vs. BYU (11/27/19), vs.

Miami (1/26/22), at College of Charleston (11/20/22), at Miami (1/31/23), vs. South Carolina (11/10/23).

• Since the 2010-11 season, Tech is 110-16 when shooting 50% or better.

COACH HUNT

- Mike Young had never let a player install a play before in his 38 years of coaching. He'd never had a player like Hunter Cattoor before, though.
- "He wants to be a coach," Young said on Oct. 3. "I had him install [a play] yesterday.
 I don't think I've ever done that in 38 years as a coach.
- "He commands a great deal of admiration and respect for what he's done here. [It] permeates throughout the program. I think he has embraced that and has done quite a good job thus far, and it'll be very important for this bunch."
- With defense being a point of emphasis for the entire Tech team heading into the season, Cattoor's tutelage will be crucial — and the teaching role is one he hopes to continue into the future. H/T Jack Brizendine

FOCUSED ON TEAM SUCCESS

- As Cattoor wraps up his career in Blacksburg this season, his focus will be on getting the team back to the top of the ACC

 and he knows everyone's personal goals will come to fruition in the process.
- "At the end of the day, you want to go out on a high note. You want to compete for another ACC championship. You want to make it to the big dance and make a run," he said.
- "I think that's just the main thing to worry about — team success — and the individual success will come along." H/T Jack Brizendine

BYERS BOUGHT IN ON DEFENSIVE END

- J.D. Byers was hired as an assistant coach in April, bringing 13 years of experience at the Division I level with him to Blacksburg. He worked three stints with current Penn State head coach Mike Rhoades, most recently at VCU from 2017 to 2023.
- According to KenPom, VCU ranked 15th in adjusted defensive efficiency last season. Its three rankings the previous four seasons: seventh, 14th, 45th and seventh. Tech has only posted a top-40 defense five times since joining the ACC in 2004, the last time being 2019-20 under Buzz Williams (No. 20). H/T David Cunningham
- Though he wasn't necessarily the main reason why the Rams were so stingy on defense, Byers brought those lessons to Blacksburg. He watched Tech's games from last season through a unique lens since he wasn't involved, and the players said his feedback in specific areas has really helped.



SPECIALTY STAT TRACKER

Opponent	Off TOs	Paint	2nd Chance	FB	Bench
Coppin State	30	36	8	10	50
South Carolina	11	36	7	6	17
Campbell	12	30	11	6	9
Wofford	23	44	18	19	33
Boise State	27	32	2	19	22
Iowa State	7	16	10	5	15
Florida Atlantic	11	32	6	2	17
at Auburn	5	14	14	3	29
Louisville	17	36	10	5	31
Valparaiso	17	22	11	4	15
Vermont	17	24	8	7	24
American	15	48	6	4	28
at Wake Forest	7	30	0	5	25
at Florida State	8	22	11	2	14
Clemson	19	34	8	6	39
Miami	12	32	11	8	2
at Virginia	6	20	6	17	12
at NC State	22	32	5	14	20
Boston College	19	28	4	6	13
Georgia Tech					
Duke					
at Miami					
at Notre Dame					
Florida State					
at North Carolina					
Virginia					
at Pitt					
at Syracuse					
Wake Forest					
at Louisville					
Notre Dame					
Total +/-	+37	-34	-49	+30	+58
Season Highs	30	48	18	19	50

FAST BREAK

Tech has registered **two** wins over **top five** programs under head coach Mike Young - most recently an 81-73 win over No. 3 Villanova on Nov. 28, 2020.

SCHOOL RECORDS

INDIVIDUAL

INDIVIDUAL	
Games Played (Season)	36, by 5 players
Games Started (Season)	36, by 5 players
Games Played (Career)	137, Hunter Cattoor (2019-pr.)
Games Started (Career)	126, Dell Curry (1982-86);
	Bobby Beecher (1982-86)
Consecutive Starts	123, Ace Custis (1993-97)
Minutes Played (Game)	55, by 3 players
Minutes Played (Season)	1,300, Malcolm Delaney (2010-11), 34 games
Minutes Played (Highest Season Average)	38.6, Jay Purcell (1991-92), 28 games
Minutes Played (Career)	4,688, Malcolm Delaney (2007-11)
Minutes Played (Highest Career Average)	35.1, Dale Solomon, 1978-82
Points (Overall Game)	52, Allan Bristow vs. George Washington (2-21-73)
Points (ACC Game)	37, Malcolm Delaney vs. Clemson (1-29-09)
Points (ACC Tournament Game)	32, Jalen Hudson vs. Wake Forest (3-10-15)
Points (NCAA Tournament)	29, Glen Combs vs. Indiana (3-17-67)
Points (NIT)	33, A.D. Vasallo vs. Duquesne (3-18-09)
Points (Season)	801, Erick Green (2012-13), 32 games
Points (ACC Season)	469, Erick Green (2012-13), 18 games
Points (Season Average)	26.6, Bimbo Coles (1988-89), 27 games
Points (Double-Figure Games, Season)	34, Dell Curry (1983-84), 35 games
Points (Career)	2,484, Bimbo Coles (1986-90)
Points (Career Average)	23.1, Allan Bristow (1970-73)
Points (Double-Figure Games, Career)	115, Dell Curry (1982-86)
Field Goals Made (Game)	22, Allan Bristow vs. George Washington
Tield Goals Made (Game)	(2-21-73)
3-Pointers Made (Game)	9, Hunter Cattoor at Florida State (1-29-22);
o Folitero Flade (Game)	Justin Robinson vs. Syracuse (1-26-19)
Field Goals Made (Season)	305, Dell Curry (1985-86), 30 games
3-Pointers Made (Season)	106, Wally Lancaster (1987-88), 29 games
Field Goals Made (Career)	1,021, Dell Curry (1982-86)
3-Pointers Made (Career)	296, Hunter Cattoor (2019-pr.)
Free Throws Made (Game)	20, by 3 players
Free Throws Made (Season)	230, Malcolm Delaney (2009-10), 33 games
Free Throws Made (Career)	721, Malcolm Delaney (2007-11)
Rebounds (Game)	36, Chris Smith vs. Washington & Lee (1-9-59)
Rebounds (Season)	495, Chris Smith (1959-60), 26 games
Rebounds (Career)	1,508, Chris Smith (1957-61)
Assists (Game)	12, by 3 players
Assists (Season)	192, Dave Sensibaugh (1975-76), 28 games
Assists (Career)	547, Bimbo Coles (1986-90)
Steals (Game)	8, by 3 players
Steals (Season)	94, Jamon Gordon (2006-07), 34 games
Steals (Career)	295, Dell Curry (1982-86)
Blocks (Game)	9, Roy Brow vs. James Madison (12-6-86); vs.
	Baptist College (12-12-87)
Blocks (Season)	100, Roy Brow (1987-88), 28 games
Blocks (Career)	251, Roy Brow (1984-88)
TEAM	
Points (Game)	141, vs. Southern Miss (2-6-88)
Points (Season)	2,646, 1987-88, 29 games
Field Goals Made (Game)	52, vs. VMI (2-20-59)
Field Goals Made (Season)	1,058, 1983-84, 35 games
FG Percentage (Game)	.722 (39-54), vs. Syracuse (1-28-76)
FG Percentage (Season)	.517 (1,030-1,993), 1981-82
3-Pointers Made (Game)	21, vs. Delaware State (11-20-19)
3-Pointers Made (Season)	327, 2018-19, 35 games
3FG Percentage (Game)	.720 (18-25), at Florida State (1-29-22)
3FG Percentage (Season)	.403 (290-720), 2016-17
Rebounds (Game)	83, vs. VMI (2-19-61)
Assists (Game)	36, vs. The Citadel (11-12-17)
Steals (Game)	21, at Clemson (2-8-06)
Blocks (Game)	15 (2x), last vs. VMI (12-9-09)
blocks (dame)	IJ (2x), Iast VS. VIII (12-9-09)

2023-24 HONORS WATCH



Sean Pedulla The Almanac Top 100 • Ranked No. 96

ACC Player of the Week


• Jan. 15, 2024

Hunter Cattoor

ESPN Events Invitational • All-Tournament team


Lynn Kidd

ACC Co-Player of the Week • Dec. 26, 2023



BLUE COLLAR MENTALITY

• Fifth-year guard Hunter Cattoor talks about the work ethic and mentality a Coach Young team possesses.




EMBRACING ALL ASPECTS OF LIFE

- Robbie Beran has a deep connection with animals. He's pursuing a master's degree in applied animal behavior and welfare at Virginia Tech. Under his roof, Beran has his two dogs – Smokey (chihuahua) and Stella (a Labrador retriever/mutt mix) – then his girlfriend's dog, Ivy (golden retriever).
- The COVID-19 pandemic allowed Beran to embrace his connection with them and the emotional support they have to offer.
- Beran is also thrilled to be playing his final season of college basketball in the Commonwealth. The Richmond, Va., native is reunited with his sister, Annemarie, who attends the Edward Via College of Osteopathic Medicine (VCOM) in Blacksburg.

LEADING AT THE BREAK

- Over the last four seasons, Tech is 62-12 when leading at halftime.
- The Hokies are 74-17 in the Mike Young era when up at half.



NATIONAL POLLS

ASSOCIATED PRESS POLL

Updated: Jan. 22

Updat	'ea: Jan. 22		
Rank	School	Record	Points
1	UConn (44)	17-2	1508
2	Purdue (17)	17-2	1472
3	North Carolina	15-3	1391
4	Houston	16-2	1309
5	Tennessee	14-4	1237
6	Kentucky	14-3	1205
7	Kansas	15-3	1157
8	Auburn	16-2	1094
9	Arizona	14-4	1060
10	Illinois	14-4	862
<u>11</u>	Oklahoma	15-3	849
12	Duke	13-4	832
<u>13</u>	Wisconsin	14-4	801
14	Marquette	13-5	747
<u>15</u>	Baylor	14-4	645
16	Dayton	15-2	546
17	Creighton	14-5	505
18	Utah State	17-2	381
19	Memphis	15-4	329
20	Texas Tech	15-3	304
21	BYU	14-4	294
22	Florida Atlantic	15-4	290
23	Iowa State	14-4	253
24	Colorado State	15-3	214
25	New Mexico	16-3	177

Receiving Votes: Seton Hall 84, San Diego State 64, Kansas State 39, Alabama 30, TCU 27, Ole Miss 25, Princeton 21, Utah 20, Texas 16, Boise State 9, Gonzaga 6, Florida 6, Grand Canyon 5, Michigan State 3, Saint Mary's 2, San Francisco 1, Samford 1, McNeese 1, Indiana State 1, NC State 1, Colorado 1

Dropped from Rankings: TCU 19, Ole Miss 22

USA TODAY COACHES' POLL

Updat	ed: Jan. 22		
Rank	School	Record	Points
1	UConn (24)	17-2	791
2	Purdue (8)	17-2	769
3	North Carolina	15-3	734
4	Houston	16-2	678
5	Tennessee	14-4	671
6	Kentucky	14-3	609
	Auburn	16-2	609
8	Kansas	15-3	576
9	Arizona	14-4	528
10	Wisconsin	14-4	480
<u>11</u>	Illinois	14-4	437
12	Duke	13-4	421
13	Oklahoma	15-3	401
14	Baylor	14-4	362
<u>15</u>	Marquette	13-5	360
16	Creighton	14-5	299
17	Dayton	15-2	277
18	Iowa State	14-4	220
19	BYU	14-4	181
20	Utah State	17-2	176
<u>21</u>	Texas Tech	15-3	148
22	Memphis	15-4	130
23	Colorado State	15-3	119
24	Florida Atlantic	15-4	101
<u>25</u>	New Mexico	16-3	54

Receiving Votes: Alabama 43, San Diego State 43, Seton Hall 33, Gonzaga 30, TCU 26, Texas 18, Clemson 15, Kansas State 14, Princeton 13, Utah 10, Saint Mary's 6, Boise State 5, Grand Canyon 4, Indiana State 4, James Madison 2, Ole Miss 2, Michigan State 1

Dropped from Rankings: Ole Miss 21, TCU 22, San Diego State 24

TRACKING TECH

	AP	Coaches
Preseason	-	-
11/13	-	-
11/20	-	-
11/27	-	-
12/4	-	-
12/11	-	-
12/18	-	-
12/25	-	-
1/1 1/8	-	-
1/8	-	-
1/22	-	-
1/29	2	-
2/5	-	-
2/12	-	-
2/19	-	-
2/26	-	-
3/4	-	-
3/11	-	-
3/18	-	-
Final	-	-
Ratings Tracke ESPN.com BPI KenPom.com Massey NCAA NET Ran Bart Torvik		gh Jan. 24) 44 60 64 54 59
Virginia Tech's lowa State Clemson Boise State NC State Vermont	"Best"	NET Wins: 10 33 55 77 124

2023-24 RANKING SUMMARY

04-41-41-	National	National Conference		Netional London	Value Conference Leader Value		
Statistic	Rank	Rank	value	National Leader	value	Leader	value
Assist/Turnover Ratio (351 ranked)	131	8	1.20	lowa	1.90	Virginia	1.82
Assists Per Game (351 ranked)	82	5	15.1	Kansas	20.8	Duke	16.3
Bench Points per game (351 ranked)	145	4	21.84	Cornell	40.35	Florida St.	28.63
Blocks Per Game (351 ranked)	271	13	2.7	Bryant	6.7	Pittsburgh	5.1
Effective FG pct (351 ranked)	78	5	0.538	Indiana St.	0.615	Miami (FL)	0.567
Fastbreak Points (351 ranked)	262	10	8.00	TCU	21.58	NC State	14.32
Field Goal Percentage (351 ranked)	109	5	46.2	Wright St.	53.5	Miami (FL)	49.1
Field Goal Percentage Defense (351 ranked)	193	12	43.7	Houston	34.8	Virginia	39.4
Fouls Per Game (351 ranked)	93	8	15.8	Creighton	11.3	Miami (FL)	12.8
Free Throw Attempts Per Game (351 ranked)	180	8	19.4	Tulane	27.8	North Carolina	24.8
Free Throw Percentage (351 ranked)	2	1	79.9	Villanova	81.6	Virginia Tech	79.9
Free Throws Made Per Game (351 ranked)	85	6	15.5	High Point	21.0	North Carolina	18.9
Rebound Margin (351 ranked)	125	8	2.5	Arizona	13.1	North Carolina	7.4
Rebounds (Defensive) Per Game (351 ranked)	179	10	25.47	App State	31.26	North Carolina	29.47
Rebounds (Offensive) Per Game (351 ranked)	327	15	7.95	Texas A&M	18.68	Pittsburgh	12.74
Rebounds Per Game (351 ranked)	296	14	33.42	Florida	44.47	North Carolina	41.26
Scoring Defense (351 ranked)	101	5	68.3	Houston	51.9	Virginia	57.8
Scoring Margin (351 ranked)	125	9	5.6	Houston	22.1	Duke	14.7
Scoring Offense (351 ranked)	200	11	73.8	Kentucky	89.9	North Carolina	83.5
Steals Per Game (351 ranked)	293	12	5.6	UTEP	11.9	Florida St.	9.2
Three Point Attempts Per Game (351 ranked)	143	6	22.9	North Florida	34.9	Pittsburgh	27.3
Three Point Percentage (351 ranked)	77	4	36.1	Indiana St.	41.0	Miami (FL)	39.1
Three Point Percentage Defense (351 ranked)	105	6	32.0	SMU	25.6	North Carolina	28.5
Three Pointers Per Game (351 ranked)	103	6	8.3	North Florida	12.7	Miami (FL) Pittsburgh	9.3 9.3
Turnover Margin (351 ranked)	212	11	-0.1	Purdue Fort Wayne	7.7	Virginia	4.9
Turnovers Forced Per Game (351 ranked)	160	7	12.47	UTEP	19.26	Florida St.	15.47
Turnovers Per Game (351 ranked)	223	13	12.6	UNCW	8.5	i Virginia	8.6
Winning Percentage (350 ranked)	106	9	63.2	Princeton	93.8	North Carolina	84.2

GAMES STARTED

	Streak	23-24	Career	ACC
Hunter Cattoor	3	18	89	46
MJ Collins	5	13	29	19
Sean Pedulla	7	17	51	28
Mekhi Long	-	5	69	2
Patrick Wessler	-	-	-	
Brandon Rechsteir	ner -	2	2	
John Camden	-	-	-	
Jaydon Young	-	-	-	_
Lynn Kidd	19	19	24	11
Tyler Nickel	-	7	7	3
Robbie Beran	5	14	114	6
Michael Ward	-	-	-	
Mylyjael Poteat	-	-	3	-
Conner Venable	-	-	-	



NON-CONFERENCE BREAKDOWN

Team	NET	Result
Coppin State	360	W, 100-55
South Carolina	43	L, 77-79
<u>Campbell</u>	294	W, 60-44
Wofford	162	W, 98-76
Boise State	75	W, 82-75
lowa State	5	W, 71-62
<u>#19 Florida Atlantic</u>	6	L, 50-84
Auburn	21	L, 57-74
Valparaiso	317	W, 71-50
Vermont	116	W, 73-51
American	301	W, 77-55



Hunter Cattoor is first all-time at VT in career 3-pointers made with 296.



SEASON BREAKDOWN

TECH'S RECORD WHEN...

	2023-24
Overall	12-7
ACC	4-4
<u>At home</u>	9-1
On the road	1-4
At neutral sites	2-2
After a win	7-4
After a loss	4-3
In overtime	0-0
vs. ranked opponents	
Winning the opening tip	
Decided by 1-4 points or OT	<u> </u>
Decided by 1-4 points of OT Decided by 5-10 points	
Decided by 5-10 points Decided by 11-20 points	3-1
Decided by 11-20 points Decided by 21+ points	4-2
Leading at half	12-2
Tied at half	0-0
Trailing at half	0-5
VT shoots 50% or better	5-1
VT shoots 40-49.9%	6-3
VT shoots less than 40%	1-3
VT out-shoots opponent	9-3
Opp. out-shoots VT	3-4
Opp. shoots 40% or better	
Opp. shoots less than 40%	4-1
VT out-rebounds opponent	7-3
Opp. out-rebounds VT	5-4
Rebounds are tied	0-0
VT has more FT attempts	
Opp. has more FT attempts	2-5
VT makes more 3-pointers	7-4
Opp. makes more 3-pointers	5-3
VT wins turnover battle	8-2
Opp. wins turnover battle	
Turnovers are tied	1-0
VT scores 100+	1-0
VT scores 90-99 points	1-0
VT scores 80-89 points	
VT scores 70-79 points	6-3
VT scores 60-69 points	
VT scores 50-59 points	0-3
VT scores < 50 points	0-0
Opp. scores > 99 points	0-0
Opp. scores 90-99 points	0-0
Opp. scores 80-89 points	<u> </u>
Opp. scores 70-79 points	
Opp. scores 60-69 points	2-1
Opp. scores 50-59 points	<u> </u>
Opp. scores < 50 points	1-0
Playing on Monday Playing on Tuesday	1-0
Playing on Wednesday	2-2
Playing on Thursday	2-2
Playing on Thursday Playing on Friday	<u> </u>
Playing on Saturday	3-3
Playing on Sunday	
In November	5-3
In December	<u> </u>
In January	3-3
In February	0-0
In March	0-0
Playing during the day	3-3
Playing at night	
Wearing White	8-2
Wearing Maroon	0-2
Wearing Orange	<u>2-2</u> 2-1

STARTING LINEUPS

W/L	
8-3	Sean Pedulla, Hunter Cattoor, MJ Collins, Robbie Beran, Lynn Kidd
0-1	Sean Pedulla, Hunter Cattoor, MJ Collins, Mekhi Long, Lynn Kidd
1-1	Sean Pedulla, Hunter Cattoor, Tyler Nickel, Robbie Beran, Lynn Kidd
1-1	Sean Pedulla, Hunter Cattoor, Tyler Nickel, Mekhi Long, Lynn Kidd
0-1	Sean Pedulla, MJ Collins, Tyler Nickel, Robbie Beran, Lynn Kidd
2-0	Brandon Rechsteiner, Hunter Cattoor, Tyler Nickel, Mekhi Long, Lynn Kidd

Margin of Victory/Defeat

	1	2	3	4	5	6	7	8	9	10	11-19	20+
Wins	-	-	-	-	1	1	2	-	1	-	3	4
Losses	-	1	1	1	-	-	-	1	-	-	1	2

Most First Half Points

53 vs. Clemson (1/10/24) Virginia Tech Opponents 44 (2x), last by Clemson (1/10/24) Opponents

Fewest First Half Points

Virginia Tech 18 at Virginia (1/17/24) Opponents 16 by Campbell (11/15/23)

Largest Halftime Lead

Virginia Tech 26 vs. Coppin State (11/6/23) Opponents 20 by Wake Forest (12/30/23)

Most Second Half Points

55 (2x), last vs. Wofford (11/19/23) Virginia Tech 52 by FAU (11/26/23)

15+ Rebounds

1

Lynn Kidd

Fewest Second Half Points

Virginia Tech	26 vs. FAU (11/26/23)
Opponents	26 by American (12/21/23)

Largest Margin of Victory

Virginia Tech	45 vs. Coppin State (11/6/23)
Opponents	34 by FAU (11/26/23)

12

3

5

2

2

1 3

MISCELLANEOUS

How 1st Points Were S	cored	Re
Layup	4	Ro
3FG	7	Hu
Jumper	3	Ly
Dunk	2	Me
Free Throw	3	Se
Tip-in	-	Му
Scored VT's 1st Po	ints	As
Robbie Beran	1	Ro
Hunter Cattoor	6	Hu
MJ Collins	1	M.
Lynn Kidd	5	Ly
Tyler Nickel	1	Me
Sean Pedulla	5	Ty
		6.

First Off VT Bench

Robbie Beran	2
MJ Collins	1
Mekhi Long	11
Tyler Nickel	4
Mylyjael Poteat	12
Brandon Rechsteiner	2

8

1

6

7

Points Leader

Hunter Cattoor
MJ Collins
Lynn Kidd
Sean Pedulla

Rebounds Leader	_
Robbie Beran	2
Hunter Cattoor	1
J	10
Mekhi Long	5
Sean Pedulla	5
Mylyjael Poteat	1
Assists Leader	
Robbie Beran	2
Hunter Cattoor	2
MJ Collins	3
Lynn Kidd	3
Mekhi Long	1
Tyler Nickel	3
Sean Pedulla	12
Mylyjael Poteat	1
Brandon Rechsteiner	5
Patrick Wessler	1
Jaydon Young	1
Steals Leader	
Robbie Beran	5
Hunter Cattoor	5 7
MJ Collins	4
Lynn Kidd	4
Mekhi Long	3
Tyler Nickel	4
Sean Pedulla	5
Brandon Rechsteiner	2
Jaydon Young	2

Blocks Leader Robbie Beran Hunter Cattoor Lynn Kidd Mekhi Long Tyler Nickel Sean Pedulla Mylyjael Poteat Patrick Wessler
10+ Points
Robbie Beran
Hunter Cattoor
MJ Collins
Lynn Kidd
Tyler Nickel

Patrick Wessler	1	Sean Pedul Brandon Re
10+ Points		Jaydon You
Robbie Beran	2	
Hunter Cattoor	16	10+ Assists
MJ Collins	4	Sean Pedul
Lynn Kidd	14	Brandon Re
Tyler Nickel	9	
Brandon Rechstei	ner 1	5+ Steals
Sean Pedulla	12	-
20+ Points		5+ Blocks
MJ Collins	1	-

3

1

4

1

2

4

1

Lynn Kidd Tyler Nickel

- Sean Pedulla 30+ Points
- Lynn Kidd Sean Pedulla

10+ Rebounds Lynn Kidd Sean Pedulla

20+ Rebounds -	-
5+ Assists MJ Collins Sean Pedulla Brandon Rechstein Jaydon Young	1 8 er 1 1
10+ Assists Sean Pedulla Brandon Rechstein	1 er 1
5+ Steals -	-
5+ Blocks -	-
Double-Doubles Lynn Kidd Sean Pedulla	4 2

THE LAST TIME

LAST TIME VIRGINIA TECH...

THE LINE ATVOTATE LEGU"	
Scored 100+ points and won	100-55, vs. Coppin State, 11/6/23
Scored 100+ points and lost	100-104 (20T), vs. Maryland, 2/27/10
Played in OT	65-70 (OT), at Boston College, 12/21/22
Played in consecutive OTs	82-77 (OT), vs. UAB, 11/28/15;
	79-81 (OT), vs. Northwestern, 12/1/15
Played in 20T	79-77 (20T), vs. North Carolina, 1/22/20
Played in 3OT	95-102 (30T), vs. Miami (Fla.), 2/19/20
Scored 100+ points	100-55, vs. Coppin State, 11/6/23
Scored 90-99 points	98-76, vs. Wofford, 11/19/23
Scored 80-89 points	84-78, at NC State, 1/20/24
Scored 70-79 points	76-71, vs. Boston College, 1/23/24
Scored 60-69 points	63-86, at Wake Forest, 12/30/23
Scored 50-59 points	57-65, at Virginia, 1/17/24
Scored 40-49 points	47-24, at #23 NC State, 2/2/19
Scored 30-39 points	39-65, at #19 Virginia, 1/4/20
Scored 20-29 points	27-40, at McGuire Hospital, 2/2/46
Scored 10-19 points	16-45, at Virginia, 1/30/39
Scored less than 10 points	9-29, vs. North Carolina, 1/12/35
Allowed 100+ points	95-102 (30T), vs. Miami (Fla.), 1/19/20
Allowed 90-99 points	77-97, vs. NC State, 3/8/23
Allowed 80-89 points	63-86, at Wake Forest, 12/30/23
Allowed 70-79 points	76-71, vs. Boston College, 1/23/24
Allowed 60-69 points	57-65, at Virginia, 1/17/24
Allowed 50-59 points	77-55, vs. American, 12/21/23
Allowed 40-49 points	60-44, vs. Campbell, 11/15/23
Allowed 30-39 points	65-39, vs. Radford, 11/15/21
Allowed 20-29 points	47-24, at #23 NC State, 2/2/19
Allowed 10-19 points	60-19, vs. Lynchburg, 1/9/46
Allowed less than 10 points	28-9, vs. Hampden-Sydney, 1/17/1923
Scored at least 60 points in a half	66, 2nd Half, vs. The Citadel, 11/12/17
Largest margin of victory	83, vs. Randolph-Macon (87-4), 1/10/1911
Largest margin of victory in ACC	38, vs. Wake Forest (84-46), 2/27/21
Defeated a ranked opponent on the road	47-24, at #23 NC State, 2/2/19
Defeated a ranked opponent at home	87-72, vs. #21 Clemson, 1/10/24
Defeated a ranked opponent on a neutral court	82-67, vs. #7 Duke, 3/12/22
Defeated a defending national champion	65-51, vs. #8 Virginia, 1/30/21
Held opponent without a double-figure scorer	
	65-39, vs. Radford, 11/15/21
Failed to have a double-figure scorer	65-39, vs. Radford, 11/15/21 41-57, vs. Temple, 2/25/96
Had 5 or more players score in double figures	65-39, vs. Radford, 11/15/21 41-57, vs. Temple, 2/25/96 5, at NC State, 1/20/24
Had 5 or more players score in double figures Had 6 or more players score in double figures	65-39, vs. Radford, 11/15/21 41-57, vs. Temple, 2/25/96 5, at NC State, 1/20/24 vs. Cornell, 12/8/21
Had 5 or more players score in double figures Had 6 or more players score in double figures Had 7 or more players score in double figures	65-39, vs. Radford, 11/15/21 41-57, vs. Temple, 2/25/96 5, at NC State, 1/20/24 vs. Cornell, 12/8/21 vs. Cornell, 12/8/21
Had 5 or more players score in double figures Had 6 or more players score in double figures Had 7 or more players score in double figures Did not make a 3FG	65-39, vs. Radford, 11/15/21 41-57, vs. Temple, 2/25/96 5, at NC State, 1/20/24 vs. Cornell, 12/8/21 vs. Cornell, 12/8/21 at Providence, 2/1/03
Had 5 or more players score in double figures Had 6 or more players score in double figures Had 7 or more players score in double figures Did not make a 3FG Opponent did not make a 3FG	65-39, vs. Radford, 11/15/21 41-57, vs. Temple, 2/25/96 5, at NC State, 1/20/24 vs. Cornell, 12/8/21 vs. Cornell, 12/8/21 at Providence, 2/1/03 vs. Virginia, 2/14/22
Had 5 or more players score in double figures Had 6 or more players score in double figures Had 7 or more players score in double figures Did not make a 3FG Opponent did not make a 3FG Did not shoot a FT in the first half	65-39, vs. Radford, 11/15/21 41-57, vs. Temple, 2/25/96 5, at NC State, 1/20/24 vs. Cornell, 12/8/21 vs. Cornell, 12/8/21 at Providence, 2/1/03 vs. Virginia, 2/14/22 vs. Miami, 1/13/24
Had 5 or more players score in double figures Had 6 or more players score in double figures Had 7 or more players score in double figures Did not make a 3FG Opponent did not make a 3FG Did not shoot a FT in the first half Did not shoot a FT in the second half	65-39, vs. Radford, 11/15/21 41-57, vs. Temple, 2/25/96 5, at NC State, 1/20/24 vs. Cornell, 12/8/21 vs. Cornell, 12/8/21 at Providence, 2/1/03 vs. Virginia, 2/14/22 vs. Miami, 1/13/24 at #10 Virginia, 1/18/23
Had 5 or more players score in double figuresHad 6 or more players score in double figuresHad 7 or more players score in double figuresDid not make a 3FGOpponent did not make a 3FGDid not shoot a FT in the first halfDid not shoot a FT in the second halfOpponent did not shoot a FT	65-39, vs. Radford, 11/15/21 41-57, vs. Temple, 2/25/96 5, at NC State, 1/20/24 vs. Cornell, 12/8/21 vs. Cornell, 12/8/21 at Providence, 2/1/03 vs. Virginia, 2/14/22 vs. Miami, 1/13/24 at #10 Virginia, 1/18/23 vs. Merrimack, 11/21/21
Had 5 or more players score in double figuresHad 6 or more players score in double figuresHad 7 or more players score in double figuresDid not make a 3FGOpponent did not make a 3FGDid not shoot a FT in the first halfDid not shoot a FT in the second halfOpponent did not shoot a FTOpponent did not make a FT	65-39, vs. Radford, 11/15/21 41-57, vs. Temple, 2/25/96 5, at NC State, 1/20/24 vs. Cornell, 12/8/21 vs. Cornell, 12/8/21 at Providence, 2/1/03 vs. Virginia, 2/14/22 vs. Miami, 1/13/24 at #10 Virginia, 1/18/23 vs. Merrimack, 11/21/21 vs. Florida State, 3/4/23
Had 5 or more players score in double figuresHad 6 or more players score in double figuresHad 7 or more players score in double figuresDid not make a 3FGOpponent did not make a 3FGDid not shoot a FT in the first halfDid not shoot a FT in the second halfOpponent did not make a FTOpponent did not make a FTHeld an opponent under 10 points in a half	65-39, vs. Radford, 11/15/21 41-57, vs. Temple, 2/25/96 5, at NC State, 1/20/24 vs. Cornell, 12/8/21 vs. Cornell, 12/8/21 at Providence, 2/1/03 vs. Virginia, 2/14/22 vs. Miami, 1/13/24 at #10 Virginia, 1/18/23 vs. Merrimack, 11/21/21 vs. Florida State, 3/4/23 9, vs. Eastern Michigan (1H), 12/22/11
Had 5 or more players score in double figuresHad 6 or more players score in double figuresHad 7 or more players score in double figuresDid not make a 3FGOpponent did not make a 3FGDid not shoot a FT in the first halfDid not shoot a FT in the second halfOpponent did not make a FTOpponent did not make a FTHeld an opponent under 10 points in a halfHeld an opponent under 20 points in a half	65-39, vs. Radford, 11/15/21 41-57, vs. Temple, 2/25/96 5, at NC State, 1/20/24 vs. Cornell, 12/8/21 vs. Cornell, 12/8/21 at Providence, 2/1/03 vs. Virginia, 2/14/22 vs. Miami, 1/13/24 at #10 Virginia, 1/18/23 vs. Merrimack, 11/21/21 vs. Florida State, 3/4/23 9, vs. Eastern Michigan (1H), 12/22/11 17, vs. Pitt (1H), 2/7/22
Had 5 or more players score in double figuresHad 6 or more players score in double figuresHad 7 or more players score in double figuresDid not make a 3FGOpponent did not make a 3FGDid not shoot a FT in the first halfDid not shoot a FT in the second halfOpponent did not make a FTOpponent did not make a FTHeld an opponent under 10 points in a halfHad double-figure blocked shots	65-39, vs. Radford, 11/15/21 41-57, vs. Temple, 2/25/96 5, at NC State, 1/20/24 vs. Cornell, 12/8/21 vs. Cornell, 12/8/21 at Providence, 2/1/03 vs. Virginia, 2/14/22 vs. Miami, 1/13/24 at #10 Virginia, 1/18/23 vs. Merrimack, 11/21/21 vs. Florida State, 3/4/23 9, vs. Eastern Michigan (1H), 12/22/11 17, vs. Pitt (1H), 2/7/22 10, vs. Wake Forest, 2/27/21
Had 5 or more players score in double figuresHad 6 or more players score in double figuresHad 7 or more players score in double figuresDid not make a 3FGOpponent did not make a 3FGDid not shoot a FT in the first halfDid not shoot a FT in the second halfOpponent did not make a FTOpponent did not make a FTHeld an opponent under 10 points in a halfHad double-figure blocked shotsCame back from a double-figure deficit to win	65-39, vs. Radford, 11/15/21 41-57, vs. Temple, 2/25/96 5, at NC State, 1/20/24 vs. Cornell, 12/8/21 at Providence, 2/1/03 vs. Virginia, 2/14/22 vs. Miami, 1/13/24 at #10 Virginia, 1/18/23 vs. Merrimack, 11/21/21 vs. Florida State, 3/4/23 9, vs. Eastern Michigan (1H), 12/22/11 17, vs. Pitt (1H), 2/7/22 10, vs. Wake Forest, 2/27/21 12, vs. Boise State, 11/23/23
Had 5 or more players score in double figuresHad 6 or more players score in double figuresHad 7 or more players score in double figuresDid not make a 3FGOpponent did not make a 3FGDid not shoot a FT in the first halfDid not shoot a FT in the second halfOpponent did not make a FTOpponent did not make a FTHeld an opponent under 10 points in a halfHad double-figure blocked shotsCame back from a double-figure deficit to winLost a double-digit lead	65-39, vs. Radford, 11/15/21 41-57, vs. Temple, 2/25/96 5, at NC State, 1/20/24 vs. Cornell, 12/8/21 at Providence, 2/1/03 vs. Virginia, 2/14/22 vs. Miami, 1/13/24 at #10 Virginia, 1/18/23 vs. Merrimack, 11/21/21 vs. Florida State, 3/4/23 9, vs. Eastern Michigan (1H), 12/22/11 17, vs. Pitt (1H), 2/7/22 10, vs. Wake Forest, 2/27/21 12, vs. Boise State, 11/23/23 11, at Boston College, 1/22/22
Had 5 or more players score in double figures Had 6 or more players score in double figures Had 7 or more players score in double figures Did not make a 3FG Opponent did not make a 3FG Did not shoot a FT in the first half Did not shoot a FT in the second half Opponent did not shoot a FT Opponent did not make a FT Held an opponent under 10 points in a half Had double-figure blocked shots Came back from a double-figure deficit to win Lost a double-digit lead Led by 20 or more points at halftime	65-39, vs. Radford, 11/15/21 41-57, vs. Temple, 2/25/96 5, at NC State, 1/20/24 vs. Cornell, 12/8/21 at Providence, 2/1/03 vs. Virginia, 2/14/22 vs. Miami, 1/13/24 at #10 Virginia, 1/18/23 vs. Merrimack, 11/21/21 vs. Florida State, 3/4/23 9, vs. Eastern Michigan (1H), 12/22/11 17, vs. Pitt (1H), 2/7/22 10, vs. Wake Forest, 2/27/21 12, vs. Boise State, 11/23/23 11, at Boston College, 1/22/22 26, vs. Coppin State, 11/6/23
Had 5 or more players score in double figuresHad 6 or more players score in double figuresHad 7 or more players score in double figuresDid not make a 3FGOpponent did not make a 3FGDid not shoot a FT in the first halfDid not shoot a FT in the second halfOpponent did not make a FTOpponent did not make a FTHeld an opponent under 10 points in a halfHad double-figure blocked shotsCame back from a double-figure deficit to winLost a double-digit leadLed by 20 or more points in a game	65-39, vs. Radford, 11/15/21 41-57, vs. Temple, 2/25/96 5, at NC State, 1/20/24 vs. Cornell, 12/8/21 at Providence, 2/1/03 vs. Virginia, 2/14/22 vs. Miami, 1/13/24 at #10 Virginia, 1/18/23 vs. Merrimack, 11/21/21 vs. Florida State, 3/4/23 9, vs. Eastern Michigan (1H), 12/22/11 17, vs. Pitt (1H), 2/7/22 10, vs. Wake Forest, 2/27/21 12, vs. Boise State, 11/23/23 11, at Boston College, 1/22/22 26, vs. Coppin State, 11/6/23 23, vs. American, 12/21/23
Had 5 or more players score in double figuresHad 6 or more players score in double figuresHad 7 or more players score in double figuresDid not make a 3FGOpponent did not make a 3FGDid not shoot a FT in the first halfDid not shoot a FT in the second halfOpponent did not make a FTOpponent did not make a FTHeld an opponent under 10 points in a halfHad double-figure blocked shotsCame back from a double-figure deficit to winLost a double-digit leadLed by 20 or more points at halftimeHad 30 or more assists	65-39, vs. Radford, 11/15/21 41-57, vs. Temple, 2/25/96 5, at NC State, 1/20/24 vs. Cornell, 12/8/21 vs. Cornell, 12/8/21 at Providence, 2/1/03 vs. Virginia, 2/14/22 vs. Miami, 1/13/24 at #10 Virginia, 1/18/23 vs. Merrimack, 11/21/21 vs. Florida State, 3/4/23 9, vs. Eastern Michigan (1H), 12/22/11 17, vs. Pitt (1H), 2/7/22 10, vs. Wake Forest, 2/27/21 12, vs. Boise State, 11/23/23 11, at Boston College, 1/22/22 26, vs. Coppin State, 11/6/23 23, vs. American, 12/21/23 36, vs. The Citadel, 11/12/17
Had 5 or more players score in double figuresHad 6 or more players score in double figuresHad 7 or more players score in double figuresDid not make a 3FGOpponent did not make a 3FGDid not shoot a FT in the first halfDid not shoot a FT in the second halfOpponent did not make a FTOpponent did not make a FTHeld an opponent under 10 points in a halfHad double-figure blocked shotsCame back from a double-figure deficit to winLost a double-digit leadLed by 20 or more points at halftimeHad 30 or more assistsHeld a team under 20 percent from the floor	65-39, vs. Radford, 11/15/21 41-57, vs. Temple, 2/25/96 5, at NC State, 1/20/24 vs. Cornell, 12/8/21 at Providence, 2/1/03 vs. Virginia, 2/14/22 vs. Miami, 1/13/24 at #10 Virginia, 1/18/23 vs. Merrimack, 11/21/21 vs. Florida State, 3/4/23 9, vs. Eastern Michigan (1H), 12/22/11 17, vs. Pitt (1H), 2/7/22 10, vs. Wake Forest, 2/27/21 12, vs. Boise State, 11/23/23 11, at Boston College, 1/22/22 26, vs. Coppin State, 11/6/23 23, vs. American, 12/21/23 36, vs. The Citadel, 11/12/17 16.7%, at No. 23/22 NC State, 2/2/19
Had 5 or more players score in double figuresHad 6 or more players score in double figuresHad 7 or more players score in double figuresDid not make a 3FGOpponent did not make a 3FGDid not shoot a FT in the first halfDid not shoot a FT in the second halfOpponent did not make a FTOpponent did not make a FTHeld an opponent under 10 points in a halfHeld an opponent under 20 points in a halfHad double-figure blocked shotsCame back from a double-figure deficit to winLost a double-digit leadLed by 20 or more points at halftimeHad 30 or more assistsHeld a team under 20 percent from the floorHeld a team under three made FGs in a half	65-39, vs. Radford, 11/15/21 41-57, vs. Temple, 2/25/96 5, at NC State, 1/20/24 vs. Cornell, 12/8/21 at Providence, 2/1/03 vs. Virginia, 2/14/22 vs. Miami, 1/13/24 at #10 Virginia, 1/18/23 vs. Merrimack, 11/21/21 vs. Florida State, 3/4/23 9, vs. Eastern Michigan (1H), 12/22/11 17, vs. Pitt (1H), 2/7/22 10, vs. Wake Forest, 2/27/21 12, vs. Boise State, 11/23/23 11, at Boston College, 1/22/22 26, vs. Coppin State, 11/6/23 23, vs. American, 12/21/23 36, vs. The Citadel, 11/12/17 16.7%, at No. 23/22 NC State, 2/2/19 2, vs. Notre Dame, 1/10/21
Had 5 or more players score in double figures Had 6 or more players score in double figures Had 7 or more players score in double figures Did not make a 3FG Opponent did not make a 3FG Did not shoot a FT in the first half Did not shoot a FT in the second half Opponent did not shoot a FT Opponent did not make a FT Held an opponent under 10 points in a half Had double-figure blocked shots Came back from a double-figure deficit to win Lost a double-digit lead Led by 20 or more points at halftime Had 30 or more assists Held a team under 20 percent from the floor	65-39, vs. Radford, 11/15/21 41-57, vs. Temple, 2/25/96 5, at NC State, 1/20/24 vs. Cornell, 12/8/21 at Providence, 2/1/03 vs. Virginia, 2/14/22 vs. Miami, 1/13/24 at #10 Virginia, 1/18/23 vs. Merrimack, 11/21/21 vs. Florida State, 3/4/23 9, vs. Eastern Michigan (1H), 12/22/11 17, vs. Pitt (1H), 2/7/22 10, vs. Wake Forest, 2/27/21 12, vs. Boise State, 11/23/23 11, at Boston College, 1/22/22 26, vs. Coppin State, 11/6/23 23, vs. American, 12/21/23 36, vs. The Citadel, 11/12/17 16.7%, at No. 23/22 NC State, 2/2/19

WHAT'S A HOKIE?

The answer leads all the way back to 1896 when Virginia Agricultural and Mechanical College changed its name to Virginia Polytechnic Institute. With the change came the necessity for writing a new cheer and a contest for such a purpose was held by the student body.

Senior O.M. Stull won first prize for his "Hokie" yell which is still used today. Later, when asked if "Hokie" had any special meaning, Stull explained the word was solely the product of



his imagination and was used only as an attention-getter for his yell. It soon became a nickname for all Tech teams and for those people loyal to Tech athletics.

The official university school colors -Chicago Maroon and Burnt Orange - also were introduced in 1896. The colors were chosen by a committee because they made a 'unique combination' not worn elsewhere at the time. The official definition of "Hokie" is "a loyal Virginia Tech Fan."



OUR NAME

When referring to our name, we ask that you use Virginia Tech, Hokies or Tech - and not 'Vah Tech.' Thank you!

THE LAST TIME

LAST TIME A VIRGINIA TECH PLAYER...

Recorded a double-double	Sean Pedulla (33 pts./10 rebs.), vs. Miami, 1/13/24
Recorded a triple-double	Justyn Mutts (12 pts./14 rebs./11 ast.), vs. Syracuse, 2/12/22
Two Tech players recorded double-doubles in same game	Sean Pedulla (15 pts./10 asts.) & Lynn Kidd (14 pts./11 rebs.), vs. Coppin State,
	11/6/23
Two Tech players recorded double-doubles in consecutive games	vs. North Carolina (ACC Tournament), 3/13/09;
	vs. Duquesne (NIT), 3/18/09
Had five or more steals	Sean Pedulla (5), at Georgia Tech, 2/15/23
Had 10 or more assists in a game	Brandon Rechsteiner (11), vs. American, 12/21/23
Had 20 or more rebounds in a game	Jeff Allen (21), vs. Longwood, 12/14/08
Two Tech players with double-figure rebounds	Grant Basile (10) and Lynn Kidd (10), vs. Delaware State, 11/7/22
Two Tech players had five or more assists	Sean Pedulla (7) & MJ Collins (7), vs. #21 Clemson, 1/10/24
Three Tech players had five or more assists	Justyn Mutts (8), Hunter Cattoor (8) & Grant Basile (5),
	vs. Syracuse, 1/28/23
Four Tech players had five or more assists	Kerry Blackshear Jr. (8), Devin Wilson (7), Justin Robinson (7) &
	Chris Clarke (5), vs. The Citadel, 11/12/17
Three Tech players made five or more 3FG	Nahiem Alleyne (5), Jalen Cone (5) & Isaiah Wilkins (5),
	vs. Delaware State, 11/20/19
Eight or more Tech players made a 3FG	8 players, at Pitt, 2/5/22
Two Tech players scored 20 or more points	Sean Pedulla (32) & Tyler Nickel (24), vs. #21 Clemson, 1/10/24
Three Tech players scored 20 or more points	Nickeil Alexander-Walker (25), Ahmed Hill (23) & Justin Robinson (23),
The Task algorithm and 20 an areas a sinte in a second time as a second	vs. #23 Purdue, 11/18/18
Two Tech players scored 20 or more points in consecutive games	Nickeil Alexander-Walker & Kerry Blackshear Jr., 11/10/17 & 11/12/17
Tech player scored 30 or more points in consecutive games	Sean Pedulla, 1/10/24 & 1/13/24
Tech freshman scored 20 or more points in a game	Sean Pedulla (20), at Florida State, 1/29/22
Three Tech freshmen scored in double figures in a game	Hunter Cattoor (14), Jalen Cone (11) & Lander Nolley II (10),
Four Tech freshmen scored in double figures in a game	vs. North Carolina, 3/10/20 Landers Nolley II (21), Tyrece Radford (21), Jalen Cone (15) &
Four recit restimen scored in double figures in a game	Nahiem Alleyne (10), at Wake Forest, 1/14/20
Tech player scored 30-39 points in a game	Sean Pedulla (33), vs. Miami, 1/13/24
Tech player scored 40-49 points in a game	Dorenzo Hudson (41), vs. Seton Hall, 1/2/10
Tech player scored 50+ points in a game	Bimbo Coles (51), vs. Southern Miss, 2/6/88
Tech player had consecutive double-doubles	Justyn Mutts, 11/17/22, 11/18/22
Tech player had three consecutive double-doubles	Keve Aluma, 1/27/21, 1/30/21, 2/3/21
Tech freshman had consecutive double-doubles	Keve Aldina, 1/2//21, 1/30/21, 2/3/21 Kerry Blackshear Jr., 12/13/15, 12/19/15
Tech allowed a triple-double	Dennis Smith Jr. (27 pts./11 rebs./11 ast.), at NC State, 1/4/17
Tech had a walk-on score double figures	Christian Beyer (13), vs. Alabama A&M, 12/14/14





CAREER RECORDS

Overall Record	384-302
Conference Games	214-166
Non-Conference Games	165-133
Conference Tournament	25-15
NCAA Tournament	1-7
Overtime Games	20-17
One-Point Games	12-15
vs. AP Top 25	10-30

vs. CURRENT ACC HEAD COACHES

Coach	All	VT	Wofford
Earl Grant	1-3	1-3	-
Brad Brownell	5-5	5-3	0-2
Jon Scheyer	1-1	1-1	-
Leonard Hamilton	2-2	2-2	-
Josh Pastner	3-4	2-3	1-1
Kenny Payne	2-0	2-0	-
Jim Larrañaga	4-7	3-6	1-1
Kevin Keatts	3-3	3-3	-
Hubert Davis	2-2	2-2	-
Micah Shrewsberry	1-0	1-0	-
Jeff Capel III	4-1	4-1	-
Jim Boeheim	3-3	3-3	-
Tony Bennett	3-6	3-5	0-1
Steve Forbes	8-6	2-3	6-3
Total	42-43	34-35	8-8

vs. Coach Young

Earl Grant	3-1 at BC
Brad Brownell	5-5 at Clemson
Jon Scheyer	1-1 at Duke
Leonard Hamilton	2-2 at Florida State
Josh Pastner	4-3 at Georgia Tech
Kenny Payne	0-2 at Louisville
Jim Larrañaga	0-1 at GMU; 7-3 at Miami
Kevin Keatts	3-3 at NC State
Hubert Davis	2-2 at UNC
Micah Shrewsberry	0-1 at Penn State
Jeff Capel III	1-4 at Pitt
Jim Boeheim	3-3 at Syracuse
Tony Bennett	6-3 at UVA
Steve Forbes	3-6 at ETSU; 3-2 at Wake

► COACH YOUNG: CAREER BREAKDOWN

	a .11	•							
Season	School		erall		rence	Finish	Postseason	Ranking	RPI/NET
2002-03	Wofford	14-15	.483	8-8	.500	T6th	-		219
2003-04	Wofford	9-20	.310	4-12	.250	T10th	-		273
2004-05	Wofford	14-14	.500	7-9	.438	8th	-	-/-	225
2005-06	Wofford	11-18	.379	6-9	.400	9th	-		287
2006-07	Wofford	10-20	.333	5-13	.278	T9th	-	-/-	295
<u>2007-08</u>	Wofford	16-16	.500	8-12	.400	8th	-	-/-	191
<u>2008-09</u>	Wofford	16-14	.533	12-8	.600	4th	-	-/-	177
<u>2009-10</u>	Wofford	26-9	.743	15-3	.833	1st	NCAA First Round	-/-	73
<u>2010-11</u>	Wofford	21-13	.618	14-4	.778	T1st	NCAA First Round	-/-	105
<u>2011-12</u>	Wofford	19-14	.576	12-6	.667	T2nd	CBI	-/-	178
2012-13	Wofford	13-19	.406	7-11	.389	T8th	-	-/-	253
2013-14	Wofford	20-13	.606	11-5	.688	T3rd	NCAA First Round	-/-	152
2014-15	Wofford	28-7	.800	16-2	.889	1st	NCAA First Round	RV/-	49
2015-16	Wofford	15-17	.469	11-7	.611	T3rd	-	-/-	202
2016-17	Wofford	16-17	.485	10-8	.556	T4th	-	-/-	189
2017-18	Wofford	21-13	.618	11-7	.611	T4th	CIT	-/-	141
2018-19	Wofford	30-5	.857	18-0	1.000	1st	NCAA Second Round	19/18	14
Totals	17 Seasons 2	99-244	.551	175-124	.585				
2019-20	Virginia Tech	16-16	.500	7-13	.350	T10th	-	-/-	92
2020-21	Virginia Tech	15-7	.682	9-4	.692	3rd	NCAA First Round	25/RV	51
2021-22	Virginia Tech	23-13	.639	11-9	.550	7th	NCAA First Round	RV/RV	27
2022-23	Virginia Tech	19-15	.559	8-12	.400	11th	NIT First Round	-/-	75
2023-24	Virginia Tech	12-7	.632	4-4	.500	-	-	-/-	54
Totals	5 Seasons	85-58	.594	39-42	.481				

Overall 22 Seasons 384-302 .560 214-166 .563

► THE YOUNG FILE

Born	5/1/1963
Hometown	Radford, Virginia
Wife	Margaret
Children	Cooper, Davis
Education	Emory & Henry, 1986
Joined Tech Staff	4/7/2019
Years as College Head C	<u>oach 22</u>
Years as College Coach	38

Coaching Career

<u>1986-88</u>	Assistant Coach, Emory & Henry
<u>1988-89</u>	Graduate Assistant, Radford
<u>1989-98</u>	Assistant Coach, Wofford
1998-02	Associate Head Coach, Wofford
2002-19	Head Coach, Wofford
2019-pr.	Head Coach, Virginia Tech

► ACCOMPLISHMENTS

Seven NCAA Tournaments 2022, 2021, 2019, 2015, 2014, 2011, 2010

One ACC Tournament Championship 2022

Five SoCon Tournament Championships 2019, 2015, 2014, 2011, 2010

Four SoCon Regular-Season Titles 2019, 2015, 2011, 2010

Two-time National Coach of the Year 2019 (Sporting News), 2010 (Hugh Durham)

Three AP All-America Selections Fletcher Magee (2018-19), Karl Cochran (2014-15), Noah Dahlman (2009-10)

O HUNTER CATTOOR



SEASON/CAREER BESTS

FIELD GOAL	S MADE
MINUTES Season Career	40 vs. South Carolina (11/10/23) 40 (4x), last vs. South Car. (11/10/23)
STEALS Season Career	3 (2x), last vs. Boston College (1/23/24) 4 (2x), last vs. Miami (2/21/23)
BLOCKS Season Career	1(4x), last vs. Boston College (1/23/24) 3 vs. Wake Forest (2/27/21)
ASSISTS Season Career	4 vs. Coppin State (11/6/23) 8 vs. Syracuse (1/28/23)
REBOUNDS Season Career	6 (2x), last at Wake Forest (12/30/23) 9 vs. Radford (11/15/21)
Points Season Career	19 (4x), last at NC State (1/20/24) 31 vs. Duke (3/12/22)

Season 6 at Florida State (1/6/24) 11 vs. Duke (3/12/22) Career

FTELD GOALS ATTEMPTED

Season	13 vs. FAU (11/26/23)
Career	16 vs. Duke (3/12/22)

3-PT. FIELD GOALS MADE

Season	5 (2x), last at Florida State (1/6/24)
Career	9 at Florida State (1/29/22)

3-PT. FIELD GOALS ATTEMPTED

Season	10 (2x), last vs. Boise State (11/23/23)
Career	11 at Florida State (1/29/22)

FREE THROWS MADE

Season	8 at NC State (1/20/24)	
Career	8 at NC State (1/20/24)	

FREE THROWS ATTEMPTED

Season	10 at NC State (1/20/24)
Career	10 at NC State (1/20/24)

CAREER STATS

GRADUATE STUDENT Guard | 6-3 | 200 | M.A. in Education, Liberal Arts and Human Sciences Orlando, Florida | Bishop Moore

Got engaged to Chloe Brooks in June 2023.

Last name pronounced: cuh-TOUR

- 2022 ACC Tournament MVP; 31 points vs. Duke in title game. MVP of Basketball Hall of Fame Shootout vs. St. Bonaventure. •
- · One of Tech's top threats from three.
- Had 12 games of hitting three or more 3FGs in back-to-back seasons (2020-22).
- Reached double-figure scoring 17 times as a junior.
- Erupted for nine 3-pointers (tied single-game program record) at Florida State, which was the turning point in the Hokies' 2021-22 season.
- Originally committed to Wofford, but signed with the Hokies after Virginia Tech's hiring of Mike Young.
- Four-year letterwinner at Bishop Moore High School.
- Scored 1,420 points in high school. Was a 3-star recruit (247 Sports).
- Also played guarterback on Bishop Moore's football team. •
- Wants to coach basketball when playing career is over.

2023-24 GAME-BY-GAME STATS

				Tota	al	3-Point	ers	Free t	hrows		Rebo	und	s							
Opponent	Date	GS	MIN	FG-FGA	PCT	3FG-3FGA	РСТ	FT-FTA	PCT	OFF	DEF	тот	AVG	PF	Α	то	BLK	STL	PTS	AVG
Coppin St.	11/06/2023	*	26:17	3-5	.600	3-5	.600	4-4	1.000	0	2	2	2.0	2	4	1	1	1	13	13.0
vs South Carolina	11/10/2023	*	40:00	4-12	.333	3-10	.300	2-2	1.000	0	4	4	3.0	3	0	0	0	0	13	13.0
Campbell	11/15/2023	*	35:01	4-11	.364	4-9	.444	0-0	.000	0	4	4	3.3	0	0	0	0	0	12	12.7
Wofford	11/19/2023	*	28:48	5-8	.625	4-7	.571	3-3	1.000	0	2	2	3.0	2	3	2	0	1	17	13.8
vs Boise St.	11/23/2023	*	36:51	5-11	.455	5-10	.500	4-5	.800	0	1	1	2.6	3	1	1	0	1	19	14.8
vs Iowa St.	11/24/2023	*	25:42	4-9	.444	3-7	.429	7-8	.875	0	3	3	2.7	5	1	1	0	1	18	15.3
vs Fla. Atlantic	11/26/2023	*	30:55	4-13	.308	0-8	.000	3-3	1.000	0	0	0	2.3	2	0	2	0	0	11	14.7
at Auburn	11/29/2023	*	31:57	4-11	.364	1-6	.167	7-9	.778	1	5	6	2.8	3	1	3	0	0	16	14.9
Louisville	12/03/2023	*	38:27	3-6	.500	1-3	.333	5-5	1.000	1	2	3	2.8	2	2	2	0	3	12	14.6
Valparaiso	12/09/2023	*	33:26	5-9	.556	3-6	.500	6-6	1.000	0	3	3	2.8	1	3	2	0	1	19	15.0
Vermont	12/16/2023	*	21:44	3-8	.375	2-5	.400	2-2	1.000	0	2	2	2.7	2	1	1	1	2	10	14.5
American	12/21/2023	*	27:26	3-6	.500	2-5	.400	1-2	.500	0	2	2	2.7	3	2	1	1	2	9	14.1
at Wake Forest	12/30/2023	*	32:36	5-7	.714	1-3	.333	3-3	1.000	0	6	6	2.9	3	2	1	0	0	14	14.1
at Florida St.	01/06/2024	*	37:42	6-8	.750	5-6	.833	2-2	1.000	1	4	5	3.1	1	1	2	0	1	19	14.4
Clemson	01/10/2024	*	13:52	0-0	.000	0-0	.000	0-0	.000	0	0	0	2.9	1	1	1	0	1	0	13.5
at Virginia	01/17/2024	*	38:23	5-10	.500	2-5	.400	0-0	.000	0	4	4	2.9	4	3	1	0	2	12	13.4
at NC State	01/20/2024	*	33:22	4-8	.500	3-6	.500	8-10	.800	0	4	4	3.0	1	2	1	0	1	19	13.7
Boston College	01/23/2024	*	35:32	4-6	.667	3-5	.600	6-6	1.000	0	3	3	3.0	1	3	2	1	3	17	13.9
Totals		18	568:01	71-148	.480	45-106	.425	63-70	.900	3	51	54	3.0	39	30	24	4	20	250	13.9

Plaver Averages

Games Played	Minutes/ game	Points/ game	FG Pct	3FG Pct	FT Pct	Rebounds/ game	Assists/ game	Turnovers/ game	Assist/Turnover ratio	Steals/ game	Blocks/ game
18	31.6	13.9	48.0	42.5	90.0	3.0	1.7	1.3	1.3	1.1	0.2

	This Season	Career
Scored 10+ Points	16	71
Scored 20+ Points	-	6
Led Tech in Scoring	8	19
Made 3+ 3FGs	10	50
Led Tech in 3FGM	10	56
Shot over 40% from 3	12	77
Had a Double-Double	-	-
Had Multiple Assists	9	66
Had Multiple Steals	5	38



SEASON	TEAM	GP-GS	MIN/AVG	FG-FGA	FG%	3FG-3FGA	3FG%	FT-FTA	FT%	OFF	DEF	тот	AVG	PF-FO	Α	то	BLK	STL	PTS	AVG
2019-20	VT	31-3	628/20.3	69-165	.418	51-127	.402	14-22	.636	4	73	77	2.5	44-0	35	16	4	31	203	6.5
2020-21	VT	22-2	492/22.3	57-125	.456	39-90	.433	34-43	.791	2	39	41	1.9	34-1	30	26	11	20	187	8.5
2021-22	VT	36-36	1183/32.9	121-278	.435	83-199	.417	36-50	.720	12	131	143	4.0	80-0	73	36	6	39	361	10.0
2022-23	VT	30-30	1024/34.1	104-242	.430	78-184	.424	39-51	.765	8	104	112	3.7	56-0	71	28	4	30	325	10.8
2023-24	VT	18-18	568/31.6	71-148	.480	45-106	.425	63-70	.900	3	51	54	3.0	39-1	30	24	4	20	250	13.9
тот	AL	137-89	3895/28.4	422-958	.441	296-706	.419	186-236	.788	29	398	427	3.1	253-2	239	130	29	140	1326	9.7

2 MJ COLLINS



SEASON/CAREER BESTS

POINTS Season Career	20 vs. Louisville (12/3/23) 20 vs. Louisville (12/3/23)
REBOUNDS Season Career	7 vs. Miami (1/13/24) 8 vs. UNC (12/4/22)
Assists Season Career	7 vs. Clemson (1/10/24) 7 vs. Clemson (1/10/24)
BLOCKS Season Career	1 vs. Campbell (11/15/23) 1 vs. Campbell (11/15/23)
steals Season Career	4 vs. Iowa State (11/24/23) 4 vs. Iowa State (11/24/23)
MINUTES Season Career	35 vs. Miami (1/13/24) 36 vs. Pitt (2/18/23)
FIELD GOAL	S MADE
Season	5 (3x), last vs. Boston College (1/23/24)
Career	5 (3x), last vs. Boston College (1/23/24)
FIELD GOAL	S ATTEMPTED
Season	12 vs. Boston College (1/23/24)
Career	12 vs. Boston College (1/23/24)
3-PT. FIELD	SOALS MADE
Season	3 vs. Louisville (12/3/23)
Career	3 (2x), last vs. Louisville (12/3/23)
3-PT. FIELD	SOALS ATTEMPTED
Season	6 vs. Boston College (1/23/24)
Career	6 vs. Boston College (1/23/24)
FREE THRO	WS MADE
Season	7 vs. Louisville (12/3/23)
Career	7 vs. Louisville (12/3/23)
FREE THRO	NS ATTEMPTED
Season	7 vs. Louisville (12/3/23)
Career	7 vs. Louisville (12/3/23)

Career 7 vs. Louisville (12/3/23)

CAREER STATS

SOPHOMORE Guard 6-4 195 Communication
Clover, South Carolina Combine Academy

- Should see a jump in production as a sophomore; has focused a great deal of time on his 3-point shot in the offseason.
- Coach Young would like to see MJ defend the opponent's best guard, taking that load off Cattoor.
- Hit the game-winning shot against Duke on Jan. 23, 2023.
- A two-year letterwinner at Westminster Catawba before transferring to Combine Academy for his senior season.
- Combine ended the season ranked No. 20 in the country with a 25-5 record and a state championship in 2021-22.
- All-state, all-conference and the Male Athlete of the Year after averaging 23 points per game as a junior.
- Tabbed the second-best player in the state of South Carolina and the 27th-best combo guard nationally, according to 247Sports.
- Four-star recruit and ranked 22nd at his position by ESPN.
- Chose the Hokies over Clemson, Oklahoma, Providence, South Florida and East Tennessee State.
- His sister, Reneazia, won three state championships in track.

2023-24 GAME-BY-GAME STATS

				Tota	al	3-Point	ers	Free th	irows		Rebo	und	5							
Opponent	Date	GS	MIN	FG-FGA	РСТ	3FG-3FGA	РСТ	FT-FTA	PCT	OFF	DEF	тот	AVG	PF	A	то	BLK	STL	PTS	AVG
Coppin St.	11/06/2023	*	21:31	1-8	.125	0-3	.000	4-4	1.000	1	1	2	2.0	2	2	0	0	1	6	6.0
vs South Carolina	11/10/2023	*	17:51	1-3	.333	0-0	.000	0-0	.000	0	0	0	1.0	1	2	0	0	2	2	4.0
Campbell	11/15/2023	*	32:44	2-10	.200	0-3	.000	0-0	.000	0	3	3	1.7	0	4	1	1	2	4	4.0
Wofford	11/19/2023	*	26:23	2-5	.400	0-0	.000	2-2	1.000	0	3	3	2.0	1	3	0	0	0	6	4.5
vs Boise St.	11/23/2023	*	08:19	0-3	.000	0-1	.000	0-0	.000	0	0	0	1.6	3	0	0	0	0	0	3.6
vs Iowa St.	11/24/2023	*	27:46	1-8	.125	0-3	.000	2-2	1.000	1	4	5	2.2	1	3	2	0	4	4	3.7
vs Fla. Atlantic	11/26/2023	*	18:24	1-6	.167	0-1	.000	0-0	.000	0	0	0	1.9	0	0	2	0	3	2	3.4
Louisville	12/03/2023		23:49	5-10	.500	3-3	1.000	7-7	1.000	2	2	4	2.1	3	4	1	0	0	20	5.5
Valparaiso	12/09/2023		18:13	0-4	.000	0-2	.000	0-0	.000	0	1	1	2.0	1	1	2	0	0	0	4.9
American	12/21/2023		22:02	5-8	.625	1-3	.333	1-1	1.000	1	2	3	2.1	0	2	1	0	0	12	5.6
at Wake Forest	12/30/2023	*	19:33	0-3	.000	0-0	.000	0-0	.000	0	2	2	2.1	0	0	1	0	0	0	5.1
at Florida St.	01/06/2024		22:04	4-8	.500	2-5	.400	0-1	.000	1	3	4	2.3	1	1	1	0	0	10	5.5
Clemson	01/10/2024	*	32:39	1-5	.200	0-2	.000	0-0	.000	1	1	2	2.2	1	7	2	0	0	2	5.2
Miami (FL)	01/13/2024	*	34:17	1-6	.167	1-5	.200	3-4	.750	1	6	7	2.6	1	1	1	0	0	6	5.3
at Virginia	01/17/2024	*	33:59	1-3	.333	1-3	.333	0-0	.000	0	1	1	2.5	2	2	0	0	1	3	5.1
at NC State	01/20/2024	*	29:24	3-9	.333	1-3	.333	0-0	.000	1	2	3	2.5	1	1	3	0	1	7	5.3
Boston College	01/23/2024	*	33:10	5-12	.417	1-6	.167	0-0	.000	0	1	1	2.4	0	3	1	0	1	11	5.6
Totals		13	422:08	33-111	.297	10-43	.233	19-21	.905	9	32	41	2.4	18	36	18	1	15	95	5.6

Player Averages

Games Played	Minutes/ game	Points/ game	FG Pct	3FG Pct	FT Pct	Rebounds/ game	Assists/ game	Turnovers/ game	Assist/Turnover ratio	Steals/ game	Blocks/ game
17	24.8	5.6	29.7	23.3	90.5	2.4	2.1	1.1	2.0	0.9	0.1

	This Season	Career
Scored 10+ Points	4	7
Scored 20+ Points	1	1
Led Tech in Scoring	1	1
Made multiple 3FGs	2	6
Led Tech in 3FGM	1	3
Shot over 40% from 3	2	11
Had a Double-Double	-	-
Had Multiple Assists	9	25
Had Multiple Steals	4	6



SEASON	TEAM	GP-GS	MIN/AVG	FG-FGA	FG%	3FG-3FGA	3FG%	FT-FTA	FT%	OFF	DEF	тот	AVG	PF-FO	Α	то	BLK	STL	PTS	AVG
2022-23	VT	34-16	840/24.7	49-141	.348	18-68	.265	24-30	.800	16	64	80	2.4	46-0	49	18	0	12	140	4.1
2023-24	VT	17-13	422/24.8	33-111	.297	10-43	.233	19-21	.905	9	32	41	2.4	18-0	36	18	1	15	95	5.6
ΤΟΤΑ	AL	51-29	1262/24.7	82-252	.325	28-111	.252	43-51	.843	25	96	121	2.4	64-0	85	36	1	27	235	4.6

3 SEAN PEDULLA



JEAJUN/	GAREER DESTS
Points Season Career	33 vs. Miami (1/13/24) 33 vs. Miami (1/13/24)
REBOUNDS Season Career	10 vs. Miami (1/13/24) 10 vs. Miami (1/13/24)
Assists Season Career	10 vs. Coppin State (11/6/23) 8 vs. Delaware State (11/7/22)
BLOCKS Season Career	1 vs. Boston College (1/23/24) 1 (8x), last vs. Boston College (1/23/24)
STEALS Season Career	4 vs. Clemson (1/10/24) 5 at Georgia Tech (2/15/23)
MINUTES Season Career	38 (2x), last vs. Miami (1/13/24) 44 at Boston College (12/21/22)
FIELD GOAI Season Career	L s made 13 vs. Miami (1/13/24) 13 vs. Miami (1/13/24)
FIELD GOAI Season Career	L S ATTEMPTED 23 vs. Miami (1/13/24) 23 vs. Miami (1/13/24)
3-PT. FIELD Season Career	6 vs. Clemson (1/10/24) 6 (3x), last vs. Clemson (1/10/24)
3-PT. FIELD Season Career	1 GOALS ATTEMPTED 13 vs. Miami (1/13/24) 13 vs. Miami (1/13/24)
F REE THRO Season Career	WS MADE 9 vs. South Carolina (11/10/23) 10 vs. Texas (3/18/22)
FREE THRO	WS ATTEMPTED

	ALL PRICES
Season	11 vs. South Carolina (11/10/23)
Career	11 vs. South Carolina (11/10/23)

CAREER STATS

JUNIOR Guard 6-1 195	Sports Media and Analytics
Edmond, Oklahoma Edm	ond Memorial

- Enters Year 2 of starting at point guard for the Hokies.
 Last name pronounced: puh-DOOL-uh
- Should emerge as a key leader on and off the court for Tech.
- Averaged 35.6 minutes per game as a sophomore a lot of responsibility and experience gained.
- Solid sharpshooter from downtown shot over 40% from three 18 times as a freshman.
- Posted a career-high 25 points vs. Florida State on March 4, 2023.
- Guided Edmond Memorial to three state tournaments.
- Two-time all-state selection and COAC Offensive Player of the Year that averaged 17.6 points a game as a senior.
 - Rated the 165th-best prospect in the 2021 class on 247Sports.
- Tabbed the second-best player in the state of Oklahoma and the 25th-best point guard nationally, according to 247Sports.
- Chose the Hokies over Minnesota and Oklahoma State.
- One of Dominic and Bernadette Pedulla's nine children. His siblings JJ, Edmund and Claire won state championships in high school basketball, while Brendan won a state championship in rugby.

2023-24 GAME-BY-GAME STATS

				Tota	al	3-Point	ers	Free t	hrows		Rebo	und	5							
Opponent	Date	GS	MIN	FG-FGA	PCT	3FG-3FGA	РСТ	FT-FTA	РСТ	OFF	DEF	тот	AVG	PF	Α	то	BLK	STL	PTS	AVG
Coppin St.	11/06/2023	*	26:16	5-11	.455	3-7	.429	2-2	1.000	1	3	4	4.0	2	10	2	0	2	15	15.0
vs South Carolina	11/10/2023	*	38:29	7-13	.538	3-6	.500	9-11	.818	1	8	9	6.5	1	5	2	0	1	26	20.5
Campbell	11/15/2023	*	25:50	2-9	.222	0-3	.000	1-2	.500	0	2	2	5.0	4	5	1	0	2	5	15.3
Wofford	11/19/2023	*	23:01	9-16	.563	0-0	.000	1-2	.500	1	4	5	5.0	2	2	1	0	0	19	16.3
vs Boise St.	11/23/2023	*	36:08	5-16	.313	1-3	.333	7-8	.875	0	6	6	5.2	1	7	3	0	2	18	16.6
vs Iowa St.	11/24/2023	*	32:56	5-9	.556	5-7	.714	2-2	1.000	0	4	4	5.0	2	6	5	0	1	17	16.7
vs Fla. Atlantic	11/26/2023	*	27:02	5-16	.313	0-4	.000	1-1	1.000	0	1	1	4.4	2	1	2	0	0	11	15.9
at Auburn	11/29/2023	*	27:42	0-9	.000	0-2	.000	4-6	.667	1	1	2	4.1	1	1	7	0	1	4	14.4
Louisville	12/03/2023	*	26:19	2-6	.333	0-3	.000	4-6	.667	1	4	5	4.2	4	4	4	0	0	8	13.7
Vermont	12/16/2023	*	16:21	2-5	.400	1-4	.250	2-2	1.000	0	2	2	4.0	1	1	0	0	0	7	13.0
at Wake Forest	12/30/2023	*	19:26	2-8	.250	1-4	.250	0-0	.000	0	2	2	3.8	2	2	6	0	0	5	12.3
at Florida St.	01/06/2024	*	33:42	9-17	.529	3-6	.500	5-8	.625	0	2	2	3.7	4	2	4	0	0	26	13.4
Clemson	01/10/2024	*	34:33	9-16	.563	6-10	.600	8-8	1.000	0	4	4	3.7	0	7	2	0	4	32	14.8
Miami (FL)	01/13/2024	*	38:30	13-23	.565	5-13	.385	2-2	1.000	3	7	10	4.1	3	4	6	0	1	33	16.1
at Virginia	01/17/2024	*	32:47	6-16	.375	4-9	.444	2-2	1.000	1	5	6	4.3	2	5	7	0	0	18	16.3
at NC State	01/20/2024	*	36:11	5-10	.500	1-3	.333	2-3	.667	0	2	2	4.1	3	9	7	0	0	13	16.1
Boston College	01/23/2024	*	36:48	5-13	.385	2-7	.286	4-4	1.000	0	6	6	4.2	5	4	6	1	1	16	16.1
Totals		17	512:01	91-213	.427	35-91	.385	56-69	.812	9	63	72	4.2	39	75	65	1	15	273	16.1

Player Averages

Games Played	Minutes/ game	Points/ game	FG Pct	3FG Pct	FT Pct	Rebounds/ game	Assists/ game	Turnovers/ game	Assist/Turnover ratio	Steals/ game	Blocks/ game
17	30.1	16.1	42.7	38.5	81.2	4.2	4.4	3.8	1.2	0.9	0.1

PRODUCTION TRACKER

	This Season	Career
Scored 10+ Points	12	48
Scored 20+ Points	4	11
Led Tech in Scoring	7	22
Made 3+ 3FGs	7	19
Led Tech in 3FGM	6	16
Shot over 40% from 3	6	39
Had a Double-Double	2	2
Had Multiple Assists	14	59
Had Multiple Steals	4	20



SEASON TEAM GP-GS MIN/AVG | FG-FGA FG% | 3FG-3FGA 3FG% | FT-FTA | FT% | OFF DEF | TOT | AVG | PF-FO | A | TO | BLK STL | PTS | AVG | 2021-22 5.4 VT 36-0 464/12.9 62-145 .428 34-76 .447 36-40 .900 6 36 42 1.2 54-2 47 31 1 21 194 2022-23 VT 34-34 1212/35.6 179-430 .416 67-195 .344 85-99 .859 14 109 123 3.6 95-4 130 71 6 41 510 15.0 2023-24 17-17 512/30.1 35-91 .385 56-69 .812 9 39-1 75 65 1 15 273 16.1 VT 91-213 .427 63 72 4.2 TOTAL 87-51 2187/25.1 332-788 .421 136-362 .376 177-208 .851 29 208 237 2.7 188-7 252 167 8 77 977 11.2

4 MEKHI LONG



SEASUN/	CAREER BESTS	
POINTS Season Career	8 vs. Clemson (1/10/24) 25 vs. UMES (11/7/22)	
REBOUNDS Season Career	9 vs. FAU (11/26/23) 19 at Coastal Carolina (1/28/23)	
ASSISTS Season Career	3 vs. Coppin State (11/6/23) 4 (3x), last vs. Va. Wesleyan (11/14/22)	
BLOCKS Season Career	2 (2x), last vs. Clemson (1/10/24) 4 vs. Longwood (11/26/21)	
STEALS Season Career	2 (3x), last vs. Louisville (12/3/23) 5 vs. UAB (2/13/22)	
MINUTES Season Career	27 vs. Louisville (12/3/23) 42 at Georgia Southern (1/7/23)	
FIELD GOA Season Career		
FIELD GOA Season Career	LS ATTEMPTED 9 vs. Clemson (1/10/24) 14 at App State (2/18/23)	
3-PT. FIELD Season Career	GOALS MADE - 3 (3x), last vs. Gardner-Webb (12/10/22)	
3-PT. FIELD Season Career	GOALS ATTEMPTED 2 (2x), last vs. Iowa State (11/24/23) 6 vs. James Madison (2/2/23)	
FREE THRO Season Career	3 at Auburn (11/29/23)	
FREE THRO Season	WS ATTEMPTED 5 at Auburn (11/29/23)	

Season	5 at Auburn (11/29/23)
Career	11 at Georgia Southern (1/7/23)

CAREER STATS

GRADUATE STUDENT Forward | 6-7 | 200 | Leadership Bryans Road, Md. | Old Dominion

- Versatile wing who has a knack for rebounding. •
- Led the Sun Belt in double-doubles last season with 11.
- Averaged 10.7 points and 8.7 rebounds per game at ODU in 2022-23.
- Totaled 10 points and 11 rebounds against the Hokies in the Charleston Classic.

2023-24 GAME-BY-GAME STATS

				Tot	al	3-Point	ers	Free t	hrows	I	Rebo	und	5							
Opponent	Date	GS	MIN	FG-FGA	PCT	3FG-3FGA	РСТ	FT-FTA	PCT	OFF	DEF	тот	AVG	PF	Α	то	BLK	STL	PTS	AVG
Coppin St.	11/06/2023		22:06	2-4	.500	0-1	.000	2-4	.500	1	3	4	4.0	3	3	0	0	2	6	6.0
vs South Carolina	11/10/2023		22:51	3-5	.600	0-0	.000	0-1	.000	1	0	1	2.5	3	2	0	0	2	6	6.0
Campbell	11/15/2023		13:05	0-2	.000	0-0	.000	1-2	.500	1	1	2	2.3	2	0	1	0	0	1	4.3
Wofford	11/19/2023		18:08	2-5	.400	0-2	.000	2-2	1.000	0	3	3	2.5	5	1	2	0	1	6	4.8
vs Boise St.	11/23/2023		11:55	2-2	1.000	0-0	.000	0-0	.000	1	4	5	3.0	3	1	1	0	0	4	4.6
vs Iowa St.	11/24/2023		23:59	1-4	.250	0-2	.000	2-2	1.000	1	7	8	3.8	2	1	2	0	0	4	4.5
vs Fla. Atlantic	11/26/2023		22:59	1-5	.200	0-0	.000	0-0	.000	2	7	9	4.6	2	1	2	0	0	2	4.1
at Auburn	11/29/2023		18:23	1-2	.500	0-0	.000	3-5	.600	3	4	7	4.9	5	0	2	0	0	5	4.3
Louisville	12/03/2023		27:20	1-3	.333	0-1	.000	2-4	.500	2	6	8	5.2	0	1	1	0	2	4	4.2
Valparaiso	12/09/2023	*	20:50	3-4	.750	0-0	.000	0-2	.000	4	2	6	5.3	1	2	2	0	1	6	4.4
Vermont	12/16/2023	*	15:45	1-5	.200	0-1	.000	0-0	.000	1	6	7	5.5	4	1	0	0	0	2	4.2
American	12/21/2023	*	19:23	1-1	1.000	0-0	.000	0-0	.000	0	4	4	5.3	1	2	1	0	0	2	4.0
at Wake Forest	12/30/2023	*	18:58	2-3	.667	0-1	.000	1-4	.250	2	3	5	5.3	2	0	2	1	0	5	4.1
at Florida St.	01/06/2024	*	18:58	1-3	.333	0-1	.000	2-4	.500	0	4	4	5.2	3	1	1	2	0	4	4.1
Clemson	01/10/2024		20:29	4-9	.444	0-1	.000	0-0	.000	3	4	7	5.3	1	0	2	2	0	8	4.3
Miami (FL)	01/13/2024		15:03	0-0	.000	0-0	.000	0-0	.000	0	3	3	5.2	1	1	1	1	0	0	4.1
at Virginia	01/17/2024		08:39	1-3	.333	0-1	.000	0-0	.000	0	2	2	5.0	0	0	0	0	0	2	3.9
at NC State	01/20/2024		13:42	0-2	.000	0-1	.000	0-0	.000	0	3	3	4.9	3	1	0	0	0	0	3.7
Totals		5	332:34	26-62	.419	0-12	.000	15-30	.500	22	66	88	4.9	41	18	20	6	8	67	3.7

Player Averages

Games Played	Minutes/ game	Points/ game	FG Pct	3FG Pct	FT Pct	Rebounds/ game	Assists/ game	Turnovers/ game	Assist/Turnover ratio	Steals/ game	Blocks/ game
18	18.5	3.7	41.9	0.0	50.0	4.9	1.0	1.1	0.9	0.4	0.3

PRODUCTION TRACKER

	This Season	Career
Scored 10+ Points	-	29
Led Tech in Scoring	-	-
Had 10+ Rebounds	-	19
Led Tech in Rebounding	5	5
Had a Double-Double	-	13
Had Multiple Blocks	2	14
Led Tech in Blocks	2	2
Shot over 50% from the floor	7	31
Shot 5+ Free Throws	1	13



SEASON	TEAM	GP-GS	MIN/AVG	FG-FGA	FG%	3FG-3FGA	3FG%	FT-FTA	FT%	OFF	DEF	тот	AVG	PF-FO	Α	то	BLK	STL	PTS	AVG
2019-20	URI	30-1	395/13.2	31-93	.333	7-24	.292	23-42	.548	28	41	69	2.3	55-2	5	20	7	21	92	3.1
2020-21	ODU	19-3	329/17.3	31-79	.392	7-25	.280	20-31	.645	20	44	64	3.4	28-0	12	9	5	13	89	4.7
2021-22	ODU	32-31	1046/32.7	89-207	.430	9-36	.250	77-118	.653	78	141	219	6.8	83-3	46	46	25	52	264	8.3
2022-23	ODU	30-29	981/32.7	106-242	.438	28-78	.359	82-124	.661	73	188	261	8.7	78-1	38	50	16	46	322	10.7
2023-24	VT	18-5	333/18.5	26-62	.419	0-12	.000	15-30	.500	22	66	88	4.9	41-2	18	20	6	8	67	3.7
TOTAL F	OR VT	18-5	333/18.5	26-62	.419	0-12	.000	15-30	.500	22	66	88	4.9	41-2	18	20	6	8	67	3.7
тоти	۹L	129-69	3083/23.9	283-683	.414	51-175	.291	217-345	.629	221	480	701	5.4	285-8	119	145	59	140	834	6.5

4 VIRGINIA TECH MEN'S BASKETBALL / HOKIESPORTS.COM / @HOKIESMBB

• Has made great strides in his conditioning.

5 PATRICK WESSLER



<u>SEASUN</u>	CAREER BESIS
POINTS Season Career	4 vs. American (12/21/23) 4 vs. American (12/21/23)
REBOUNDS Season Career	2 (3x), last vs. American (12/21/23) 2 (3x), last vs. American (12/21/23)
Assists Season Career	1 vs. FAU (11/26/23) 1 vs. FAU (11/26/23)
BLOCKS Season Career	1 (3x), last at Wake Forest (12/30/23) 1 (3x), last at Wake Forest (12/30/23)
steals Season Career	:
MINUTES Season Career	7 vs. American (12/21/23) 7 vs. American (12/21/23)
FIELD GOA Season Career	L s MADE 2 vs. American (12/21/23) 2 vs. American (12/21/23)
FIELD GOA Season Career	L S ATTEMPTED 3 vs. American (12/21/23) 3 vs. American (12/21/23)
3-PT. FIELI Season Career) GOALS MADE - -
3-PT. FIELI Season Career) GOALS ATTEMPTED 1 at Wake Forest (12/30/23) 1 at Wake Forest (12/30/23)
FREE THRO Season Career	WS MADE 1 (2x), last vs. Vermont (12/16/23) 1 (2x), last vs. Vermont (12/16/23)
FREE THRO Season Career	WS ATTEMPTED 2 (2x), last vs. Vermont (12/16/23) 2 (2x), last vs. Vermont (12/16/23)

R-FRESHMAN Center | 7-0 | 245 | Marketing Management Matthews, North Carolina | Combine Academy

Last name pronounced: WES-lerr

- Redshirted the 2022-23 season.
- Invited to the Allen Iverson 24K Showcase game in Memphis.
- Played his final two seasons at Combine Academy where he guided the program to a state championship in 2021-22.
- Averaged 18 points, 14 rebounds and 2.3 blocks as a senior, while Combine ended the season ranked No. 20 in the country with a 25-5 record.
- Named 2020-21 HoopState Network Sixth Man of the Year.
- Played his freshman and sophomore seasons at David W. Butler High School in Matthews, N.C.
- Southwestern 4A Conference Player of the Year.
- Competed for CC Elite on the AAU circuit.
- Rated the 148th-best prospect in the 2022 class by 247Sports; Tabbed the third-best player in the state of North Carolina and the 24th-best center nationally, according to 247Sports.
- Chose the Hokies over Providence, Southern Cal, NC State and Ole Miss.

2023-24 GAME-BY-GAME STATS

				Tota	al	3-Point	ers	Free th	rows	I	Rebo	ound	5							
Opponent	Date	GS	MIN	FG-FGA	РСТ	3FG-3FGA	РСТ	FT-FTA	РСТ	OFF	DEF	тот	AVG	PF	A	то	BLK	STL I	PTS	AVG
vs Fla. Atlantic	11/26/2023		01:46	0-0	.000	0-0	.000	1-2	.500	0	1	1	1.0	0	1	0	0	0	1	1.0
at Auburn	11/29/2023		01:32	0-1	.000	0-0	.000	0-0	.000	0	1	1	1.0	0	0	0	0	0	0	0.5
Valparaiso	12/09/2023		01:51	0-1	.000	0-0	.000	0-0	.000	1	1	2	1.3	0	0	0	0	0	0	0.3
Vermont	12/16/2023		05:49	1-2	.500	0-0	.000	1-2	.500	0	2	2	1.5	0	0	0	1	0	3	1.0
American	12/21/2023		06:53	2-3	.667	0-0	.000	0-0	.000	1	1	2	1.6	1	0	0	1	0	4	1.6
at Wake Forest	12/30/2023		03:57	0-1	.000	0-1	.000	0-0	.000	0	0	0	1.3	1	0	0	1	0	0	1.3
Totals		0	21:48	3-8	.375	0-1	.000	2-4	.500	2	6	8	1.3	2	1	0	3	0	8	1.3

Player Averages

Games Played	Minutes/ game	Points/ game	FG Pct	3FG Pct	FT Pct	Rebounds/ game	Assists/ game	Turnovers/ game	Assist/Turnover ratio	Steals/ game	Blocks/ game
6	3.6	1.3	37.5	0.0	50.0	1.3	0.2	0.0	1.0	0.0	0.5

PRODUCTION TRACKER

	This Season
Scored 10+ Points	-
Had 5+ Rebounds	-
Had Multiple Blocks	-
Led Tech in Blocks	1
Had Multiple Steals	-
Shot over 50% from the floor	2
Played 10+ Minutes	-
Shot 5+ Free Throws	-
Had Multiple Dunks	-



CAREER STATS

SEASON TEA	M GP-GS	MIN/AVG	FG-FGA	FG%	3FG-3FGA	3FG%	FT-FTA	FT%	OFF DE	F TOT AVG	PF-FO A TO	BLK STL	PTS AVG
2023-24 VT	6-0	22/3.6	3-8	.375	0-1	.000	2-4	.500	2	6 8 1.3	2-0 1 0	30	8 1.3
TOTAL	6-0	22/3.6	3-8	.375	0-1	.000	2-4	.500	2	6 8 1.3	2-0 1 0	3 0	8 1.3

10 BRANDON RECHSTEINER

٠



SEASON/CAREER BESTS

Puints Season Career	12 vs. Coppin State (11/6/23) 12 vs. Coppin State (11/6/23)
REBOUNDS Season Career	4 at Wake Forest (12/30/23) 4 at Wake Forest (12/30/23)
Assists Season Career	11 vs. American (12/21/23) 11 vs. American (12/21/23)
BLOCKS Season Career	:
steals Season Career	1 (4x), last at Florida State (1/6/24) 1 (4x), last at Florida State (1/6/24)
MINUTES Season Career	30 vs. American (12/21/23) 30 vs. American (12/21/23)
FIELD GOAL Season Career	S MADE 3 vs. Coppin State (11/6/23) 3 vs. Coppin State (11/6/23)
FIELD GOAL Season Career	S ATTEMPTED 6 vs. Valparaiso (12/9/23) 6 vs. Valparaiso (12/9/23)
3-PT. FIELD Season Career	SOALS MADE 2 (2x), last vs. Wofford (11/19/23 2 (2x), last vs. Wofford (11/19/23
3-PT. FIELD Season Career	GOALS ATTEMPTED 6 vs. Valparaiso (12/9/23) 6 vs. Valparaiso (12/9/23)
FREE THRON Season Career	NS MADE 4 vs. Coppin State (11/6/23) 4 vs. Coppin State (11/6/23)
FREE THRON Season Career	NS ATTEMPTED 4 vs. Coppin State (11/6/23) 4 vs. Coppin State (11/6/23)
CAREER S [.]	TATS

FRESHMAN Guard | 6-1 | 185 | Business Acworth, Georgia | Etowah

Last name pronounced: WRECK-stine-er

- Sharpshooter who should flourish on the offensive side in Coach Young's system.
- A four-year letterwinner at Etowah where he was coached by Jason Dasinger
- All-state and team captain as a junior and senior.

Wakes up at 4:50 a.m. almost every day

- Averaged 18 points, 5.3 rebounds, 5.1 assists and 2.8 steals per game as a senior, guiding Etowah to the GHSA Class 6A Final Four.
- GACA/GBCA 6A North Player of the Year.
- Reached 1,000 career points on Jan. 14, 2023.
- Consensus four-star recruit.
- Rated the 87th-best prospect in the 2023 class on 247Sports.
- Tabbed the second-best point guard in the state of Georgia and the 15th-best point guard nationally, according to 247Sports.
- Chose the Hokies over Gonzaga, Tennessee, Miami (Fla.), LSU, Xavier, Clemson and Notre Dame.
- Father, Scott, is a professional wrestler; goes by Scott Steiner and Big Poppa Pump.
- Brother, Brock, is a wide receiver for Jacksonville State.

2023-24 GAME-BY-GAME STATS

				Tota	al	3-Point	ers	Free t	nrows		Rebo	und	5							
Opponent	Date	GS	MIN	FG-FGA	РСТ	3FG-3FGA	PCT	FT-FTA	PCT	OFF	DEF	тот	AVG	PF	Α	то	BLK	STL	PTS	AVG
Coppin St.	11/06/2023		11:24	3-4	.750	2-3	.667	4-4	1.000	1	1	2	2.0	0	3	0	0	1	12	12.0
vs South Carolina	11/10/2023		01:31	0-1	.000	0-1	.000	0-0	.000	0	0	0	1.0	0	0	0	0	0	0	6.0
Campbell	11/15/2023		14:10	0-1	.000	0-0	.000	0-0	.000	0	0	0	0.7	1	2	0	0	0	0	4.0
Wofford	11/19/2023		15:32	2-4	.500	2-4	.500	0-0	.000	0	1	1	0.8	0	2	0	0	0	6	4.5
vs Boise St.	11/23/2023		03:52	0-0	.000	0-0	.000	0-0	.000	0	1	1	0.8	0	0	0	0	0	0	3.6
vs lowa St.	11/24/2023		07:04	0-1	.000	0-1	.000	0-0	.000	0	0	0	0.7	1	1	0	0	0	0	3.0
vs Fla. Atlantic	11/26/2023		09:14	1-2	.500	1-1	1.000	0-1	.000	0	0	0	0.6	1	1	1	0	0	3	3.0
at Auburn	11/29/2023		12:18	1-2	.500	0-1	.000	0-0	.000	1	0	1	0.6	2	2	1	0	0	2	2.9
Louisville	12/03/2023		03:31	0-0	.000	0-0	.000	0-0	.000	0	0	0	0.6	0	1	0	0	0	0	2.6
Valparaiso	12/09/2023	*	27:57	1-6	.167	1-6	.167	2-2	1.000	0	1	1	0.6	1	3	3	0	1	5	2.8
Vermont	12/16/2023		23:39	2-4	.500	1-3	.333	0-0	.000	0	2	2	0.7	2	3	0	0	1	5	3.0
American	12/21/2023	*	30:22	1-4	.250	0-2	.000	0-1	.000	0	0	0	0.7	2	11	2	0	0	2	2.9
at Wake Forest	12/30/2023		20:34	2-3	.667	0-1	.000	0-0	.000	0	4	4	0.9	1	1	3	0	0	4	3.0
at Florida St.	01/06/2024		06:18	0-1	.000	0-1	.000	0-0	.000	0	0	0	0.9	1	0	1	0	1	0	2.8
Clemson	01/10/2024		05:27	1-2	.500	0-1	.000	0-0	.000	0	1	1	0.9	0	0	0	0	0	2	2.7
Miami (FL)	01/13/2024		03:56	0-0	.000	0-0	.000	0-0	.000	0	0	0	0.8	1	0	2	0	0	0	2.6
at Virginia	01/17/2024		07:13	0-1	.000	0-1	.000	0-0	.000	0	2	2	0.9	0	0	0	0	0	0	2.4
at NC State	01/20/2024		02:24	0-0	.000	0-0	.000	0-0	.000	0	1	1	0.9	0	0	4	0	0	0	2.3
Totals		2	206:27	14-36	.389	7-26	.269	6-8	.750	2	14	16	0.9	13	30	17	0	4	41	2.3

Player Averages

Games Played	Minutes/ game	Points/ game	FG Pct	3FG Pct	FT Pct	Rebounds/ game	Assists/ game	Turnovers/ game	Assist/Turnover ratio	Steals/ game	Blocks/ game
18	11.5	2.3	38.9	26.9	75.0	0.9	1.7	0.9	1.8	0.2	0.0

PRODUCTION TRACKER

	This Season
Scored 10+ Points	1
Made Multiple 3FGs	2
Made 3+ 3FGs	-
Led Tech in 3FGM	1
Shot over 40% from 3	3
Played 10+ Minutes	8
Had Multiple Assists	7
Led Tech in Assists	5
Had Multiple Steals	-



CAREER STATS

SEASON	TEAM	GP-GS	MIN/AVG	FG-FGA	FG%	3FG-3FGA	3FG%	FT-FTA	FT%	OFF DEF	TOT AVG	PF-FO A	то	BLK S	TL	PTS	AVG
2023-24	VT	18-2	206/11.5	14-36	.389	7-26	.269	6-8	.750	2 14	16 0.9	13-0 3	0 17	0	4	41	2.3
TOTA	AL	18-2	206/11.5	14-36	.389	7-26	.269	6-8	.750	2 14	16 0.9	13-0 3	0 17	0	4	41	2.3

11 JOHN CAMDEN



SEASON	<u>CAREER BESTS</u>
POINTS Season Career	9 at Auburn (11/29/23) 9 at Auburn (11/29/23)
REBOUNDS Season Career	6 at Auburn (11/29/23) 6 (2x), last at Auburn (11/29/23)
ASSISTS Season Career	1 at Auburn (11/29/23) 3 vs. Syracuse (1/28/23)
BLOCKS Season Career	- 1 (2x), last at Virginia (1/18/23)
STEALS Season Career	1 at Auburn (11/29/23) 1 at Auburn (11/29/23)
MINUTES Season Career	15 at Auburn (11/29/23) 27 vs. Syracuse (1/28/23)
FIELD GOA Season Career	2 at Auburn (11/29/23)
FIELD GOA Season Career	L S ATTEMPTED 4 at Auburn (11/29/23) 8 vs. Syracuse (1/28/23)
3-PT. FIELI Season Career	I GOALS MADE 2 at Auburn (11/29/23) 2 (2x), last at Auburn (11/29/23)
3-PT. FIELI Season Career	SCALS ATTEMPTED 3 (2x), last vs. Vermont (12/16/23) 5 vs. Syracuse (1/28/23)
FREE THRO Season Career	WS MADE 3 at Auburn (11/29/23) 3 (2x), last at Auburn (11/29/23)
FREE THRO Season Career	WS ATTEMPTED 5 at Auburn (11/29/23) 5 (2x), last at Auburn (11/29/23)

CAREER STATS

R-SOPHOMORE Forward | 6-8 | 220 | Business Management Downingtown, Pennsylvania | Memphis

- Will be a versatile wing for Coach Young, who can play the 3 and the 4. ٠
- Transferred from Memphis; battled a right foot injury most of freshman season.
- Chose the Hokies over LSU during the transfer process.
- Played senior season at Brewster Academy in Wolfeboro, N.H.
- Was rated a four-star recruit and the 90th-ranked player in the nation by Rivals.
- Averaged 15.8 points per game as a junior at Archbishop Carroll (Pa.) in 2019-20. •
- Father, Tex, graduated from Virginia Tech in 1993.
- Sisters, Meg and Heather, played lacrosse at Ohio State and Drexel, respectively.
- Other older sister, Anna, plays basketball at Richmond.

2023-24 GAME-BY-GAME STATS

				Tota	al	3-Point	ers	Free th	rows		Rebo	und	5							
Opponent	Date	GS	MIN	FG-FGA	РСТ	3FG-3FGA	PCT	FT-FTA	РСТ	OFF	DEF	тот	AVG	PF	A	то	BLK	STL	PTS	AVG
Coppin St.	11/06/2023		05:36	1-2	.500	1-1	1.000	0-0	.000	0	2	2	2.0	0	0	1	0	0	3	3.0
Wofford	11/19/2023		03:13	1-2	.500	1-2	.500	0-0	.000	0	1	1	1.5	0	0	0	0	0	3	3.0
vs Fla. Atlantic	11/26/2023		04:29	1-2	.500	1-1	1.000	0-0	.000	0	0	0	1.0	0	0	1	0	0	3	3.0
at Auburn	11/29/2023		15:01	2-4	.500	2-3	.667	3-5	.600	2	4	6	2.3	2	1	1	0	1	9	4.5
Valparaiso	12/09/2023		02:32	0-2	.000	0-1	.000	0-0	.000	2	0	2	2.2	1	0	0	0	0	0	3.6
Vermont	12/16/2023		13:51	1-3	.333	1-3	.333	0-0	.000	0	2	2	2.2	0	0	1	0	0	3	3.5
American	12/21/2023		05:34	0-1	.000	0-1	.000	0-0	.000	0	0	0	1.9	0	0	1	0	0	0	3.0
Totals		0	50:16	6-16	.375	6-12	.500	3-5	.600	4	9	13	1.9	3	1	5	0	1	21	3.0

Player Averages

Games Played	Minutes/ game	Points/ game	FG Pct	3FG Pct	FT Pct	Rebounds/ game	Assists/ game	Turnovers/ game	Assist/Turnover ratio	Steals/ game	Blocks/ game
7	7.2	3.0	37.5	50.0	60.0	1.9	0.1	0.7	0.2	0.1	0.0

PRODUCTION TRACKER

	This Season	Career
Scored 5+ Points	1	4
Scored 10+ Points	-	-
Made Multiple 3FGs	1	2
Made 3+ 3FGs	-	-
Led Tech in 3FGM	1	1
Shot over 40% from 3	4	7
Played 5+ Minutes	4	16
Had Multiple Assists	-	1
Had Multiple Steals	-	-



SEASON	TEAM	GP-GS	MIN/AVG	FG-FGA	FG%	3FG-3FGA	3FG%	FT-FTA	FT%	OFF	DEF	тот	AVG	PF-FO	A	то	BLK	STL	PTS	AVG
2021-22	Mem	1-0	2/1.7	0-0	.000	0-0	.000	0-0	.000	0	1	1	1.0	0-0	0	0	0	0	0	0.0
2022-23	VT	23-0	183/8.0	9-36	.250	6-26	.231	5-9	.556	6	16	22	1.0	17-0	4	2	2	0	29	1.3
2023-24	VT	7-0	50/7.2	6-16	.375	6-12	.500	3-5	.600	4	9	13	1.9	3-0	1	5	0	1	21	3.0
TOTAL F	OR VT	30-0	233/7.8	15-52	.288	12-38	.316	8-14	.571	10	25	35	1.2	20-0	5	7	2	1	50	1.7
тоти	4L	31-0	235/7.6	15-52	.288	12-38	.316	8-14	.571	10	26	36	1.2	20-0	5	7	2	1	50	1.6

13 JAYDON YOUNG



<u>SEASUN/</u>	<u>CAREER BESTS</u>
POINTS Season Career	9 at Auburn (11/29/23) 9 at Auburn (11/29/23)
REBOUNDS Season Career	3 vs. Valparaiso (12/9/23) 3 vs. Valparaiso (12/9/23)
Assists Season Career	5 vs. Coppin State (11/6/23) 5 vs. Coppin State (11/6/23)
BLOCKS Season Career	-
STEALS Season Career	2 vs. Coppin State (11/6/23) 2 vs. Coppin State (11/6/23)
MINUTES Season Career	24 at Auburn (11/29/23) 24 at Auburn (11/29/23)
FIELD GOAL Season Career	S MADE 3 at Auburn (11/29/23) 3 at Auburn (11/29/23)
FIELD GOAL Season Career	S ATTEMPTED 6 at Auburn (11/29/23) 6 at Auburn (11/29/23)
3-PT. FIELD Season Career	GOALS MADE 3 at Auburn (11/29/23) 3 at Auburn (11/29/23)
3-PT. FIELD Season Career	GOALS ATTEMPTED 4 at Auburn (11/29/23) 4 at Auburn (11/29/23)
FREE THROW Season Career	VS MADE 2 vs. Coppin State (11/6/23) 2 vs. Coppin State (11/6/23)
FREE THRON Season Career	VS ATTEMPTED 2 vs. Coppin State (11/6/23) 2 vs. Coppin State (11/6/23)

CAREER STATS

FRESHMAN Guard 6-4 205 Sports Media and Analytics
Goldsboro, North Carolina Greensboro Day

- A four-year letterwinner at Greensboro Day under the winningest coach in North Carolina basketball history, Freddy Johnson.
- Three-time all-state, four-time all-conference and three-time conference player of the year.
- Eclipsed 2,000 career points in November 2022.
- Guided Greensboro Day to its 12th NCISAA state title as a senior.
- Four-star recruit according to ESPN.
- Rated the eighth-best player in the state of North Carolina, according to 247Sports.
- Chose the Hokies over Clemson, Virginia, Pitt, NC State and North Carolina A&T.
- Father, Victor, played college basketball at Mount Olive, advancing to the Elite 8 in 2005; played
 professionally overseas as well.

2023-24 GAME-BY-GAME STATS

				Tota	al	3-Pointe	ers	Free t	hrows		Rebo	unds	5							
Opponent	Date	GS	MIN	FG-FGA	РСТ	3FG-3FGA	PCT	FT-FTA	PCT	OFF	DEF	тот	AVG	PF	Α	то	BLK	STL	PTS	AVG
Coppin St.	11/06/2023		13:39	2-4	.500	2-3	.667	2-2	1.000	0	2	2	2.0	0	5	1	0	2	8	8.0
Campbell	11/15/2023		12:15	0-4	.000	0-2	.000	0-0	.000	0	0	0	1.0	0	1	0	0	0	0	4.0
Wofford	11/19/2023		03:57	0-1	.000	0-1	.000	0-0	.000	0	1	1	1.0	1	1	0	0	0	0	2.7
vs Boise St.	11/23/2023		03:09	0-0	.000	0-0	.000	0-0	.000	0	0	0	0.8	0	0	0	0	0	0	2.0
vs Fla. Atlantic	11/26/2023		05:32	0-1	.000	0-1	.000	0-0	.000	0	0	0	0.6	1	1	1	0	0	0	1.6
at Auburn	11/29/2023		24:22	3-6	.500	3-4	.750	0-0	.000	0	1	1	0.7	1	1	1	0	1	9	2.8
Louisville	12/03/2023		03:06	0-0	.000	0-0	.000	0-0	.000	0	0	0	0.6	0	0	0	0	0	0	2.4
Valparaiso	12/09/2023		11:17	0-2	.000	0-1	.000	0-0	.000	0	3	3	0.9	1	0	1	0	1	0	2.1
Vermont	12/16/2023		18:44	2-4	.500	2-3	.667	0-0	.000	0	1	1	0.9	0	1	0	0	0	6	2.6
American	12/21/2023		05:08	0-1	.000	0-1	.000	0-0	.000	0	0	0	0.8	0	1	0	0	0	0	2.3
at Wake Forest	12/30/2023		03:40	0-0	.000	0-0	.000	0-0	.000	0	1	1	0.8	0	1	0	0	0	0	2.1
Clemson	01/10/2024		05:30	0-0	.000	0-0	.000	0-0	.000	0	1	1	0.8	0	0	0	0	0	0	1.9
Miami (FL)	01/13/2024		06:27	0-2	.000	0-2	.000	0-0	.000	0	0	0	0.8	0	0	1	0	0	0	1.8
Totals		0	116:46	7-25	.280	7-18	.389	2-2	1.000	0	10	10	0.8	4	12	5	0	4	23	1.8

Player Averages

Games Played	Minutes/ game	Points/ game	FG Pct	3FG Pct	FT Pct	Rebounds/ game	Assists/ game	Turnovers/ game	Assist/Turnover ratio	Steals/ game	Blocks/ game
13	9.0	1.8	28.0	38.9	100.0	0.8	0.9	0.4	2.4	0.3	0.0

	This Season
Scored 10+ Points	-
Made Multiple 3FGs	3
Made 3+ 3FGs	1
Led Tech in 3FGM	2
Shot over 40% from 3	3
Played 10+ Minutes	5
Had Multiple Assists	1
Led Tech in Assists	1
Had Multiple Steals	1



SEASON TEAM	GP-GS M	1IN/AVG	FG-FGA	FG%	3FG-3FGA	3FG%	FT-FTA	FT%	OFF DEF TOT	AVG	PF-FO A	то	BLK	STL	PTS AVG
2023-24 VT	13-0	117/9.0	7-25	.280	7-18	.389	2-2	1.000	0 10 10	0.8	4-0 12	2 5	0	4	23 1.8
TOTAL	13-0	117/9.0	7-25	.280	7-18	.389	2-2	1.000	0 10 10	0.8	4-0 12	2 5	0	4	23 1.8

15 LYNN KIDD



SEASUN/	CAREER BESIS
POINTS Season Career	31 vs. American (12/21/23) 31 vs. American (12/21/23)
REBOUNDS Season Career	15 vs. Campbell (11/15/23) 15 vs. Campbell (11/15/23)
Assists Season Career	3 (4x), last at NC State (1/20/24) 3 (5x), last at NC State (1/20/24)
BLOCKS Season Career	2 (2x), last vs. Clemson (1/10/24) 2 (6x), last vs. Clemson (1/10/24)
STEALS Season Career	2 (4x), last vs. Boston College (1/23/24) 2 (5x), last vs. Boston College (1/23/24)
MINUTES Season Career	29 (2x), last at Wake Forest (12/30/23) 29 (2x), last at Wake Forest (12/30/23)
FIELD GOAI Season Career	L S MADE 14 vs. American (12/21/23) 14 vs. American (12/21/23)
FIELD GOAI Season Career	LS ATTEMPTED 15 (2x), last at Wake Forest (12/30/23) 15 (2x), last at Wake Forest (12/30/23)
3-PT. FIELD Season Career	I GOALS MADE - -
3-PT. FIELD Season Career) GOALS ATTEMPTED - -
FREE THRO	WS MADE

Season	9 vs. Vermont (12/16/23)	
Career	9 vs. Vermont (12/16/23)	

FREE THROWS ATTEMPTED

Season	11 vs. Vermont (12/16/23)
Career	11 vs. Vermont (12/16/23)

CAREER STATS

ENIOR Center	6-10	235	Sociology
iainesville, Flor	rida C	lemso	on

- Has had two terrific summers of offseason development.
- Rebounding continues to be a point of emphasis for him.
- Played in seven games, totaling eight points in 33 minutes of action as a freshman at Clemson.
- Reclassified from the 2021 recruiting class to 2020.
- No. 77 overall prospect on ESPN's Top-100 list of high school juniors; four-star recruit.
- Chose Clemson over Virginia Tech, Miami, Wake Forest, Auburn and Florida during his initial recruitment.

2023-24 GAME-BY-GAME STATS

	Total 3-Pointers Free throw		hrows		Rebo	ounds	5													
Opponent	Date	GS	MIN	FG-FGA	РСТ	3FG-3FGA	РСТ	FT-FTA	РСТ	OFF	DEF	тот	AVG	PF	Α	то	BLK	STL	PTS	AVG
Coppin St.	11/06/2023	*	22:53	6-6	1.000	0-0	.000	2-5	.400	3	8	11	11.0	1	0	3	1	0	14	14.0
vs South Carolina	11/10/2023	*	26:28	5-7	.714	0-0	.000	2-2	1.000	1	5	6	8.5	2	2	2	0	2	12	13.0
Campbell	11/15/2023	*	24:48	9-12	.750	0-0	.000	6-7	.857	5	10	15	10.7	2	1	2	0	0	24	16.7
Wofford	11/19/2023	*	20:55	6-8	.750	0-0	.000	8-8	1.000	2	5	7	9.8	1	3	0	1	0	20	17.5
vs Boise St.	11/23/2023	*	28:52	6-8	.750	0-0	.000	7-7	1.000	1	5	6	9.0	2	1	1	0	1	19	17.8
vs Iowa St.	11/24/2023	*	28:32	5-6	.833	0-0	.000	3-3	1.000	1	3	4	8.2	2	2	3	0	1	13	17.0
vs Fla. Atlantic	11/26/2023	*	23:02	4-8	.500	0-0	.000	1-2	.500	1	6	7	8.0	1	0	2	0	0	9	15.9
at Auburn	11/29/2023	*	29:17	2-6	.333	0-0	.000	2-2	1.000	2	5	7	7.9	1	1	2	1	2	6	14.6
Louisville	12/03/2023	*	24:39	8-13	.615	0-0	.000	3-4	.750	0	4	4	7.4	4	1	1	0	0	19	15.1
Valparaiso	12/09/2023	*	22:05	4-7	.571	0-0	.000	6-6	1.000	1	5	6	7.3	0	1	1	0	0	14	15.0
Vermont	12/16/2023	*	23:35	4-7	.571	0-0	.000	9-11	.818	4	7	11	7.6	1	1	3	0	1	17	15.2
American	12/21/2023	*	23:58	14-15	.933	0-0	.000	3-3	1.000	2	9	11	7.9	1	1	0	2	0	31	16.5
at Wake Forest	12/30/2023	*	29:20	7-15	.467	0-0	.000	0-0	.000	1	4	5	7.7	3	3	3	0	0	14	16.3
at Florida St.	01/06/2024	*	25:17	1-5	.200	0-0	.000	0-0	.000	3	5	8	7.7	4	3	3	1	0	2	15.3
Clemson	01/10/2024	*	23:23	3-6	.500	0-0	.000	0-0	.000	0	2	2	7.3	2	1	0	2	1	6	14.7
Miami (FL)	01/13/2024	*	24:30	8-8	1.000	0-0	.000	0-0	.000	1	3	4	7.1	4	2	0	0	1	16	14.8
at Virginia	01/17/2024	*	16:13	1-3	.333	0-0	.000	0-0	.000	0	2	2	6.8	0	2	1	0	0	2	14.0
at NC State	01/20/2024	*	23:57	6-8	.750	0-0	.000	2-2	1.000	0	6	6	6.8	1	3	1	0	2	14	14.0
Boston College	01/23/2024	*	24:59	4-9	.444	0-0	.000	2-2	1.000	0	5	5	6.7	2	0	1	1	2	10	13.8
Totals		19	466:42	103-157	.656	0-0	.000	56-64	.875	28	99	127	6.7	34	28	29	9	13	262	13.8

Player Averages

Games Played	Minutes/ game	Points/ game	FG Pct	3FG Pct	FT Pct	Rebounds/ game	Assists/ game	Turnovers/ game	Assist/Turnover ratio	Steals/ game	Blocks/ game
19	24.6	13.8	65.6	0.0	87.5	6.7	1.5	1.5	1.0	0.7	0.5

	This Season	Career
Scored 10+ Points	14	18
Scored 20+ Points	3	3
Had 10+ Rebounds	4	5
Had Multiple Blocks	2	6
Led Tech in Blocks	5	11
Had Multiple Steals	4	5
Shot over 50% from the floor	14	43
Shot 5+ Free Throws	6	8
Had Multiple Dunks	10	14



SEA	ASON	TEAM	GP-GS	MIN/AVG	FG-FGA	FG%	3FG-3FGA	3FG%	FT-FTA	FT%	OFF	DEF	тот	AVG	PF-FO	Α	то	BLK	STL	PTS	AVG
202	20-21	CU	7-0	32/4.6	2-6	.333	0-0	.000	4-4	1.000	4	3	7	1.0	6-0	1	2	2	0	8	1.1
202	21-22	VT	10-0	25/2.5	3-8	.375	0-0	.000	1-1	1.000	6	5	11	1.1	0-0	0	3	2	0	7	0.7
202	22-23	VT	34-5	429/12.6	77-116	.664	0-0	.000	17-29	.586	34	82	116	3.4	53-0	21	21	15	9	171	5.0
202	23-24	VT	19-19	467/24.6	103-157	.656	0-0	.000	56-64	.875	28	99	127	6.7	34-0	28	29	9	13	262	13.8
тот	TAL FO	OR VT	63-24	920/14.6	183-281	.651	0-0	.000	74-94	.787	68	186	254	4.0	87-0	49	53	26	22	440	7.0
	TOTA	۱L	70-24	953/13.6	185-287	.645	0-0	.000	78-98	.796	72	189	261	3.7	93-0	50	55	28	22	448	6.4

23 TYLER NICKEL



JEAJUN,	GAREER DESTS
POINTS Season Career	24 vs. Clemson (1/10/24) 24 vs. Clemson (1/10/24)
REBOUNDS Season Career	7 vs. Coppin State (11/6/23) 3 vs. The Citadel (12/13/22)
Assists Season Career	4 vs. Miami (1/13/24) 4 vs. Miami (1/13/24)
BLOCKS Season Career	1 (4x), last vs. Clemson (1/10/24) 1 (7x), last vs. Clemson (1/10/24)
steals Season Career	2 vs. Wofford (11/19/23) 2 (2x), last vs. Wofford (11/19/23)
MINUTES Season Career	37 vs. Miami (1/13/24) 37 vs. Miami (1/13/24)
FIELD GOA Season Career	LS MADE 8 vs. Clemson (1/10/24) 8 vs. Clemson (1/10/24)
FIELD GOA Season Career	LS ATTEMPTED 11 vs. Clemson (1/10/24) 11 vs. Clemson (1/10/24)
3-PT. FIEL Season Career	D GOALS MADE 5 vs. Clemson (1/10/24) 5 vs. Clemson (1/10/24)
3-PT. FIEL Season Career	D GOALS ATTEMPTED 8 vs. Miami (1/13/24) 8 (2x), last vs. Miami (1/13/24)
FREE THRO Season Career	WS MADE 6 at Wake Forest (12/30/23) 6 at Wake Forest (12/30/23)
FREE THRO Season Career	WS ATTEMPTED 7 (2x), last at Wake Forest (12/30/23) 7 (2x), last at Wake Forest (12/30/23)

SOPHOMORE Guard | 6-7 | 220 | Sociology Harrisonburg, Virginia | North Carolina

- Every time he shoots the ball, Coach Young believes it's going in.
- Has a sneaky good pull-up jumper.

٠

- Averaged 2.1 points in 25 games for North Carolina in 2022-23.
- Scored a season-high 16 points (all in the second half), the most off the bench by a Tar Heel on the season, vs. The Citadel; was 5 for 10 from the floor, including 3 for 8 3FGs vs. the Bulldogs.
- Virginia High School League's all-time leading scorer with 2,909 points in 102 games.
- Virginia Player of the Year in 2022.
- Is the first player from East Rockingham High School to play at a Division I school.
- Four-star prospect in the class of 2022 and ranked third in Virginia; picked UNC over Tech in his initial recruitment.
- Son of Eric and Jacki Nickel; both played basketball in college.

2023-24 GAME-BY-GAME STATS

				Tot	al	3-Point	ers	Free t	hrows		Rebo	und	5							
Opponent	Date	GS	MIN	FG-FGA	PCT	3FG-3FGA	РСТ	FT-FTA	РСТ	OFF	DEF	тот	AVG	PF	Α	то	BLK	STL	PTS	AVG
Coppin St.	11/06/2023		20:06	4-9	.444	2-6	.333	2-2	1.000	3	4	7	7.0	1	1	0	1	0	12	12.0
vs South Carolina	11/10/2023		22:09	0-3	.000	0-2	.000	2-2	1.000	0	0	0	3.5	0	1	0	0	0	2	7.0
Wofford	11/19/2023		22:19	3-3	1.000	3-3	1.000	5-7	.714	1	0	1	2.7	2	2	0	0	2	14	9.3
vs Boise St.	11/23/2023		31:41	5-10	.500	1-4	.250	3-5	.600	1	3	4	3.0	0	2	1	1	1	14	10.5
vs Iowa St.	11/24/2023		27:10	3-7	.429	3-6	.500	1-2	.500	2	1	3	3.0	1	1	2	0	0	10	10.4
vs Fla. Atlantic	11/26/2023		24:24	1-2	.500	0-1	.000	0-0	.000	0	1	1	2.7	1	1	0	0	0	2	9.0
at Auburn	11/29/2023	*	19:29	0-5	.000	0-3	.000	0-0	.000	1	0	1	2.4	3	0	3	0	0	0	7.7
Louisville	12/03/2023	*	24:48	1-6	.167	1-6	.167	0-0	.000	0	2	2	2.4	2	2	0	1	1	3	7.1
Valparaiso	12/09/2023	*	25:43	4-7	.571	4-7	.571	0-0	.000	0	2	2	2.3	1	3	0	0	1	12	7.7
Vermont	12/16/2023	*	29:41	4-9	.444	2-7	.286	3-3	1.000	0	2	2	2.3	2	2	1	0	0	13	8.2
American	12/21/2023	*	29:03	2-7	.286	1-4	.250	0-0	.000	0	0	0	2.1	2	0	1	0	0	5	7.9
at Wake Forest	12/30/2023		28:31	2-4	.500	1-2	.500	6-7	.857	0	2	2	2.1	1	1	0	0	1	11	8.2
at Florida St.	01/06/2024	*	20:14	2-4	.500	1-2	.500	4-5	.800	1	0	1	2.0	1	1	2	0	0	9	8.2
Clemson	01/10/2024		27:59	8-11	.727	5-7	.714	3-4	.750	0	4	4	2.1	1	1	1	1	1	24	9.4
Miami (FL)	01/13/2024	*	37:17	2-10	.200	2-8	.250	0-0	.000	0	1	1	2.1	2	4	2	0	1	6	9.1
at Virginia	01/17/2024		23:57	2-8	.250	2-7	.286	2-2	1.000	0	4	4	2.2	0	1	3	0	0	8	9.1
at NC State	01/20/2024		21:12	4-6	.667	3-5	.600	1-1	1.000	0	0	0	2.1	2	0	0	0	0	12	9.2
Boston College	01/23/2024		20:08	2-4	.500	1-2	.500	0-0	.000	0	0	0	1.9	1	3	0	0	0	5	9.0
Totals		7	455:50	49-115	.426	32-82	.390	32-40	.800	9	26	35	1.9	23	26	16	4	8	162	9.0

Player Averages

i luyer z	weruges										
Games Played	Minutes/ game	Points/ game	FG Pct	3FG Pct	FT Pct	Rebounds/ game	Assists/ game	Turnovers/ game	Assist/Turnover ratio	Steals/ game	Blocks/ game
18	25.3	9.0	42.6	39.0	80.0	1.9	1.4	0.9	1.6	0.4	0.2

PRODUCTION TRACKER

This Season	Career
8	9
-	-
9	10
5	6
3	3
8	11
7	8
-	-
1	2
	8 - 9 5 3



CAREER STATS

SEASON	TEAM	GP-GS	MIN/AVG	FG-FGA	FG%	3FG-3FGA	3FG%	FT-FTA	FT%	OFF	DEF	тот	AVG	PF-FO	Α	то	BLK	STL	PTS	AVG
2022-23	UNC	25-0	150/6.0	15-40	.375	6-27	.222	16-19	.842	9	7	16	0.6	10-0	7	3	3	3	52	2.1
2023-24	VT	18-7	456/25.3	49-115	.426	32-82	.390	32-40	.800	9	26	35	1.9	23-0	26	16	4	8	162	9.0
TOTAL F	OR VT	18-7	456/25.3	49-115	.426	32-82	.390	32-40	.800	9	26	35	1.9	23-0	26	16	4	8	162	9.0
ΤΟΤΑ	۱L	43-7	606/14.1	64-155	.413	38-109	.349	48-59	.814	18	33	51	1.2	33-0	33	19	7	11	214	5.0

31 ROBBIE BERAN



<u> JEHJUN</u>	GAREER DEJIJ
POINTS Season Career	11 at NC State (1/20/24) 20 (2x), last vs. Prairie View (12/11/22)
REBOUNDS Season Career	8 vs. Clemson (1/10/24) 12 vs. Prairie View (12/11/22)
ASSISTS Season Career	3 vs. Valparaiso (12/9/23) 4 (3x), last vs. Illinois (1/7/21)
BLOCKS Season Career	3 vs. Wofford (11/19/23) 3 (4x), last vs. Wofford (11/19/23)
STEALS Season Career	2 (5x), last at NC State (1/20/24) 5 vs. Eastern Illinois (11/9/21)
MINUTES Season Career	34 vs. Boston College (1/23/24) 38 vs. Maryland (1/12/22)
FIELD GOA Season Career	L S MADE 4 at Virginia (1/17/24) 6 (5x), last vs. Prairie View (12/11/22)
FIELD GOA Season Career	L S ATTEMPTED 7 (3x), last at Virginia (1/17/24) 14 at Illinois (1/18/20)
3-PT. FIELI Season Career) GOALS MADE 2 (5x), last at Virginia (1/17/24) 4 vs. Prairie View (12/11/22)
3-PT. FIELI Season Career) GOALS ATTEMPTED 5 vs. Miami (1/13/24) 11 vs. Indiana (2/15/23)
FREE THRO Season Career	WS MADE 4 at NC State (1/20/24) 10 vs. Chicago State (11/7/22)
FREE THRO Season Career	WS ATTEMPTED 4 at NC State (1/20/24) 11 vs. Chicago State (11/7/22)

CAREER STATS

GRADUATE STUDENT Forward | 6-9 | 215 | Agricultural and Life Sciences Richmond, Virginia | Northwestern

- Stretch four that will greatly impact winning with the Hokies.
 Last name pronounced: bear-IN
- Strong defender and vocal leader.
- Has learned over the course of his career how to win and close out games.
- Veteran player who has competed in over 100 career games.
- Led Northwestern to its second-ever NCAA tournament appearance in 2023.
- Owner of two dogs: Smokey (chihuahua) and Stella (Labrador retriever/mutt mix); girlfriend owns lvy (golden retriever), so three dogs total in their household.
- Sister, Annemarie, attends VCOM in Blacksburg.
- Earned undergraduate degree in learning and organization change in 2022 from Northwestern.
- Close to finishing first master's degree in sports administration from Northwestern.
- Pursuing a master's degree in applied animal behavior and welfare.

2023-24 GAME-BY-GAME STATS

				Tot	al	3-Point	ers	Free t	hrows		Rebo	und	5							
Opponent	Date	GS	MIN	FG-FGA	РСТ	3FG-3FGA	РСТ	FT-FTA	PCT	OFF	DEF	тот	AVG	PF	Α	то	BLK	STL	PTS	AVG
Coppin St.	11/06/2023	*	14:47	1-4	.250	0-2	.000	0-0	.000	1	1	2	2.0	4	0	3	1	0	2	2.0
vs South Carolina	11/10/2023	*	17:11	3-5	.600	1-3	.333	0-0	.000	1	0	1	1.5	0	1	0	1	0	7	4.5
Campbell	11/15/2023	*	27:49	2-5	.400	0-2	.000	2-2	1.000	0	3	3	2.0	1	1	0	2	2	6	5.0
Wofford	11/19/2023	*	23:25	1-3	.333	0-1	.000	1-2	.500	0	4	4	2.5	4	1	3	3	1	3	4.5
vs Boise St.	11/23/2023	*	28:22	1-3	.333	0-0	.000	2-2	1.000	0	3	3	2.6	4	1	1	2	1	4	4.4
vs Iowa St.	11/24/2023	*	15:54	1-4	.250	0-2	.000	2-2	1.000	1	1	2	2.5	4	0	0	0	0	4	4.3
vs Fla. Atlantic	11/26/2023	*	17:01	0-2	.000	0-0	.000	0-0	.000	1	1	2	2.4	0	1	0	0	2	0	3.7
at Auburn	11/29/2023	*	10:48	0-1	.000	0-1	.000	2-2	1.000	0	2	2	2.4	5	0	1	1	0	2	3.5
Louisville	12/03/2023	*	12:47	1-7	.143	0-4	.000	0-0	.000	0	1	1	2.2	0	0	0	1	0	2	3.3
Valparaiso	12/09/2023		21:13	3-6	.500	2-4	.500	1-2	.500	1	3	4	2.4	1	3	3	1	0	9	3.9
Vermont	12/16/2023		18:43	1-4	.250	1-3	.333	0-0	.000	1	6	7	2.8	2	2	1	1	2	3	3.8
American	12/21/2023		20:37	3-3	1.000	1-1	1.000	0-0	.000	1	3	4	2.9	2	2	0	1	2	7	4.1
at Wake Forest	12/30/2023		16:42	3-6	.500	2-4	.500	0-0	.000	0	2	2	2.8	4	2	2	2	0	8	4.4
at Florida St.	01/06/2024		25:14	1-3	.333	0-2	.000	0-0	.000	0	3	3	2.9	4	0	2	1	0	2	4.2
Clemson	01/10/2024	*	18:06	3-4	.750	2-3	.667	0-0	.000	2	6	8	3.2	2	0	2	0	0	8	4.5
Miami (FL)	01/13/2024	*	24:58	3-7	.429	2-5	.400	0-0	.000	2	3	5	3.3	5	0	1	0	1	8	4.7
at Virginia	01/17/2024	*	18:39	4-7	.571	2-4	.500	0-0	.000	0	6	6	3.5	4	0	2	1	0	10	5.0
at NC State	01/20/2024	*	24:44	3-4	.750	1-1	1.000	4-4	1.000	0	3	3	3.4	3	0	1	1	2	11	5.3
Boston College	01/23/2024	*	34:28	3-5	.600	1-2	.500	2-2	1.000	1	1	2	3.4	3	2	1	0	1	9	5.5
Totals		14	391:29	37-83	.446	15-44	.341	16-18	.889	12	52	64	3.4	52	16	23	19	14	105	5.5

Player Averages

Games Played	Minutes/ game	Points/ game	FG Pct	3FG Pct	FT Pct	Rebounds/ game	Assists/ game	Turnovers/ game	Assist/Turnover ratio	Steals/ game	Blocks/ game
19	20.6	5.5	44.6	34.1	88.9	3.4	0.8	1.2	0.7	0.7	1.0

PRODUCTION TRACKER

	This Season	Career
Scored 10+ Points	2	26
Scored 20+ Points	-	2
Led Tech in Scoring	-	-
Had 10+ Rebounds	-	3
Led Tech in Rebounding	2	2
Had a Double-Double	-	2
Shot over 50% from the floor	8	37
Made 3+ 3FGs	-	7
Shot 5+ Free Throws	-	2



SEAS	ON '	TEAM	GP-GS	MIN/AVG	FG-FGA	FG%	3FG-3FGA	3FG%	FT-FTA	FT%	OFF	DEF	тот	AVG	PF-FO	Α	то	BLK	STL	PTS	AVG
2019-	-20	NU	31-18	590/19.0	55-141	.390	20-50	.400	26-40	.650	26	78	104	3.4	73-3	19	26	17	5	156	5.0
2020-	-21	NU	24-18	485/20.2	48-108	.444	20-57	.351	20-30	.667	10	55	65	2.7	62-3	26	15	10	7	136	5.7
2021-	-22	NU	31-30	677/21.8	73-156	.468	30-82	.366	21-28	.750	29	103	132	4.3	75-5	20	21	23	21	197	6.4
2022-	-23	NU	34-34	875/25.7	80-217	.369	39-113	.345	56-66	.848	39	114	153	4.5	69-0	21	21	24	18	255	7.5
2023-	-24	VT	19-14	391/20.6	37-83	.446	15-44	.341	16-18	.889	12	52	64	3.4	52-2	16	23	19	14	105	5.5
ΤΟΤΑ	LFC	DR VT	19-14	391/20.6	37-83	.446	15-44	.341	16-18	.889	12	52	64	3.4	52-2	16	23	19	14	105	5.5
- т	ота	L	139-114	3019/21.7	293-705	.416	124-346	.358	139-182	.764	116	402	518	3.7	331-13	102	106	93	65	849	6.1

2023-24 VIRGINIA TECH MEN'S BASKETBALL / HOKIESPORTS.COM / @HOKIESMBB

33 MICHAEL WARD



SEASON/CAREER BESTS

POINTS	
Season	_
Career	-
curcer	
REBOUNDS	1
Season	-
Career	-
ASSISTS	
Season	-
Career	-
BLOCKS	
Season	
	-
Career	-
STEALS	
Season	-
Career	-
04.00.	
MINUTES	
Season	1 vs. Valparaiso (12/9/23)
Career	2 vs. Dayton (12/7/22)
FIELD GOA	LS MADE
Season	-
Career	-
ETEL D COA	LS ATTEMPTED
Season	LOATICMPIED
Career	- 2 at Louisville (2/28/23)
Career	2 at LOUISVIIIe (2/20/23)
3-PT. FIEL	D GOALS MADE
Season	-
Career	-
3-PT. FIEL	D GOALS ATTEMPTED
Season	-

Season -Career 1 at Louisville (2/28/23)

FREE THROWS MADE Season -

Career -

FREE THROWS ATTEMPTED

Season -Career -

Career

CAREER STATS

SOPHOMORE Guard | 6-2 | 175 | Business Bethesda, Maryland | Walt Whitman

- Recruited as a preferred walk-on.
- Appeared in six games, logging a total of six minutes in 2022-23.
- Averaged 15.1 points, 5.7 rebounds, 1.9 assists, and 1.4 steals per game for Whitman in 2021-22.
- Shot 38% from 3-point range (57-149) and helped lead the Vikings to a 13-9 overall record and a berth in the 4A West Regional semifinals.
- Named First-Team 4A South Division and to the Montgomery County 4A South All-Division Team.

2023-24 GAME-BY-GAME STATS

				Tota	al	3-Pointe	ers	Free th	rows	R	ebo	unds	5							
Opponent	Date	GS	MIN	FG-FGA	РСТ	3FG-3FGA	РСТ	FT-FTA	PCT	OFF D)EF	тот	AVG	PF	A	то	BLK	STL	PTS	AVG
Valparaiso	12/09/2023		00:52	0-0	.000	0-0	.000	0-0	.000	0	0	0	0.0	0	0	0	0	0	0	0.0
American	12/21/2023		00:13	0-0	.000	0-0	.000	0-0	.000	0	0	0	0.0	0	0	0	0	0	0	0.0
Totals		0	01:05	0-0	.000	0-0	.000	0-0	.000	0	0	0	0.0	0	0	0	0	0	0	0.0

Player Averages

Games	Minutes/	Points/	FG	3FG	FT	Rebounds/	Assists/	Turnovers/	Assist/Turnover	Steals/	Blocks/
Played	game	game	Pct	Pct	Pct	game	game	game	ratio	game	game
2	0.5	0.0	0.0	0.0	0.0	0.0	0.0	0.0	0.0	0.0	

	This Season
Scored 5+ Points	-
Scored 10+ Points	-
Made Multiple 3FGs	-
Made 3+ 3FGs	-
Led Tech in 3FGM	-
Shot over 40% from 3	-
Played 5+ Minutes	-
Had Multiple Assists	-
Had Multiple Steals	-



SEASON TEAM	GP-GS	MIN/AVG	FG-FGA	FG%	3FG-3FGA	3FG%	FT-FTA	FT%	OFF DEF	TOT AV	GPF-FO	Α .	то в	ILK ST		5 AVG
2022-23 VT	6-0	6/1.0	0-2	.000	0-1	.000	0-0	.000	0 0	0 0.0	0-0	0	1	0	0 C	0.0
2023-24 VT	2-0	1/0.5	0-0	.000	0-0	.000	0-0	.000	0 0	0 0.0	0-0	0	0	0	o c	0.0
TOTAL	8-0	7/0.9	0-2	.000	0-1	.000	0-0	.000	0 0	0.0	0-0	0	1	0	0 0	0.0

34 MYLYJAEL POTEAT



SEASON/CAREER BESTS

Season Career	9 (2x), last vs. South Carolina (11/10/23) 18 vs. UAB (1/8/22)
REBOUNDS Season Career	6 (2x), last at Florida State (1/6/24) 11 vs. Ohio (3/19/22)
Assists Season Career	2 (3x), last vs. American (12/21/23) 3 vs. Jarvis Christian (2/8/22)
BLOCKS Season Career	2 vs. Miami (1/13/24) 2 vs. Miami (1/13/24)
STEALS Season Career	1 (4x), last at NC State (1/20/24) 2 at Western Kentucky (2/13/21)
LITHUTTO	

MINUTES

 Season
 21 at Virginia (1/17/24)

 Career
 25 vs. Clemson (1/4/23)

FIELD GOALS MADE

Season	4 vs. Coppin State (11/6/23)
Career	7 at Western Kentucky (1/13/22)

FIELD GOALS ATTEMPTED

Season	5 vs. Coppin State (11/6/23)
Career	10 at Western Kentucky (1/13/22)

3-PT. FIELD GOALS MADE

Season Career

3-PT. FIELD GOALS ATTEMPTED

Season

Career 1 at UAB (1/23/21)

FREE THROWS MADE

Season	6 at NC State (1/20/24)
Career	9 at Louisiana Tech (1/27/22)

FREE THROWS ATTEMPTED

Season8 at NC State (1/20/24)Career10 at Louisiana Tech (1/27/22)

CAREER STATS

SENIOR Forward 6-9 265 Sociology
Reidsville, North Carolina Rice

- Has drawn high praise from Coach Young since arriving Name pronounced: muh-LIE-juhl POH-teet in Blacksburg credits his footwork and hands.
- Going into his senior season in the best shape he's ever been.
- Dialed up a season-high 15 points in Tech's 79-72 win over Pitt in 2022-23.
- All-ACC Academic Team honoree in 2022-23.
- Finished with a 64.2% field-goal percentage in his first season in Blacksburg.
- Tallied 311 career points and 172 career rebounds at Rice.
- Averaged 6.8 points and 3.7 rebounds per game for his career as an Owl.
- Recorded a pair of double-doubles in 2021-22.
- Connected on 70.2% (87-124) of his attempts from the floor in two seasons at Rice.
- One of five players to play all 33 games for the Owls in 2021-22.
- His 62.0 field-goal percentage was the seventh-highest in a season in program history in 2021-22.
 - Reached double-figure scoring 14 times in 2021-22, leading the Owls in scoring and rebounding five times.

2023-24 GAME-BY-GAME STATS

				Tot	al	3-Point	ers	Free t	hrows		Rebo	und	5							
Opponent	Date	GS	MIN	FG-FGA	РСТ	3FG-3FGA	РСТ	FT-FTA	РСТ	OFF	DEF	тот	AVG	PF	Α	то	BLK	STL	PTS	AVG
Coppin St.	11/06/2023		15:25	4-5	.800	0-0	.000	1-2	.500	1	2	3	3.0	1	1	0	0	0	9	9.0
vs South Carolina	11/10/2023		13:30	3-3	1.000	0-0	.000	3-4	.750	1	0	1	2.0	2	0	1	0	1	9	9.0
Campbell	11/15/2023		14:18	3-4	.750	0-0	.000	2-2	1.000	2	1	3	2.3	1	0	1	0	0	8	8.7
Wofford	11/19/2023		14:19	2-3	.667	0-0	.000	0-0	.000	3	2	5	3.0	2	2	2	0	1	4	7.5
vs Boise St.	11/23/2023		10:51	2-2	1.000	0-0	.000	0-0	.000	1	0	1	2.6	3	1	0	1	0	4	6.8
vs lowa St.	11/24/2023		10:57	0-1	.000	0-0	.000	1-2	.500	2	0	2	2.5	0	1	0	1	0	1	5.8
vs Fla. Atlantic	11/26/2023		15:12	2-3	.667	0-0	.000	2-4	.500	0	2	2	2.4	0	1	1	0	1	6	5.9
at Auburn	11/29/2023		09:11	1-4	.250	0-0	.000	2-2	1.000	1	1	2	2.4	2	0	0	0	0	4	5.6
Louisville	12/03/2023		15:13	3-4	.750	0-0	.000	1-1	1.000	0	2	2	2.3	2	1	0	0	0	7	5.8
Valparaiso	12/09/2023		13:09	3-4	.750	0-0	.000	0-0	.000	2	4	6	2.7	2	2	0	0	0	6	5.8
Vermont	12/16/2023		10:36	2-3	.667	0-0	.000	0-0	.000	0	1	1	2.5	1	1	0	0	0	4	5.6
American	12/21/2023		09:09	1-1	1.000	0-0	.000	3-5	.600	0	2	2	2.5	2	2	0	0	0	5	5.6
at Wake Forest	12/30/2023		06:43	1-2	.500	0-0	.000	0-0	.000	0	1	1	2.4	1	0	0	0	0	2	5.3
at Florida St.	01/06/2024		10:31	1-2	.500	0-0	.000	0-0	.000	1	5	6	2.6	5	0	0	0	0	2	5.1
Clemson	01/10/2024		18:02	2-4	.500	0-0	.000	1-2	.500	1	2	3	2.7	2	0	1	0	0	5	5.1
Miami (FL)	01/13/2024		15:03	1-2	.500	0-0	.000	0-0	.000	1	2	3	2.7	1	0	0	2	0	2	4.9
at Virginia	01/17/2024		20:10	1-3	.333	0-0	.000	0-0	.000	3	2	5	2.8	2	1	1	0	0	2	4.7
at NC State	01/20/2024		15:04	1-2	.500	0-0	.000	6-8	.750	1	1	2	2.8	2	0	0	0	1	8	4.9
Boston College	01/23/2024		14:55	3-4	.750	0-0	.000	2-2	1.000	3	1	4	2.8	2	1	0	1	0	8	5.1
Totals		0	252:18	36-56	.643	0-0	.000	24-34	.706	23	31	54	2.8	33	14	7	5	4	96	5.1

Player Averages

Games Played	Minutes/ game	Points/ game	FG Pct	3FG Pct	FT Pct	Rebounds/ game	Assists/ game	Turnovers/ game	Assist/Turnover ratio	Steals/ game	Blocks/ game
19	13.3	5.1	64.3	0.0	70.6	2.8	0.7	0.4	2.0	0.2	0.3

	This Season	Career
Scored 10+ Points	-	17
Had 10+ Rebounds	-	2
Had Multiple Blocks	1	1
Led Tech in Blocks	3	4
Had Multiple Steals	-	1
Shot over 50% from the floor	16	59
Played 10+ Minutes	16	61
Shot 5+ Free Throws	2	13
Had Multiple Dunks	-	3



SEASON	TEAM	GP-GS	MIN/AVG	FG-FGA	FG%	3FG-3FGA	3FG%	FT-FTA	F1%	OFF	DEF	TOT	AVG	PF-FO	Α	10	BLK	STL	PTS	AVC
2020-21	Rice	13-0	131/10.1	19-29	.655	0-1	.000	20-25	.800	11	24	35	2.7	25-0	6	15	4	3	58	4.5
2021-22	Rice	33-3	454/13.8	93-150	.620	0-0	.000	67-99	.677	58	79	137	4.2	67-1	12	40	8	4	253	7.7
2022-23	VT	34-0	297/8.7	34-53	.642	0-0	.000	49-66	.742	28	39	67	2.0	49-0	10	16	5	5	117	3.4
2023-24	VT	19-0	252/13.3	36-56	.643	0-0	.000	24-34	.706	23	31	54	2.8	33-1	14	7	5	4	96	5.1
TOTAL F	OR VT	53-0	549/10.4	70-109	.642	0-0	.000	73-100	.730	51	70	121	2.3	82-1	24	23	10	9	213	4.0
тот	AL	99-3	1134/11.5	182-288	.632	0-1	.000	160-224	.714	120	173	293	3.0	174-2	42	78	22	16	524	5.3

55 CONNER VENABLE



SEASON/CAREER BESTS

	-	-	-	-
- T (11	11	11	١.
		44		r

- Season
- Career

Career	-
REBOUNDS Season Career	1 vs. Valparaiso (12/9/23) 1 vs. Valparaiso (12/9/23)
Assists Season Career	:
BLOCKS Season Career	:
STEALS Season Career	:
MINUTES Season Career	2 vs. Vermont (12/16/23) 2 vs. Vermont (12/16/23)
FIELD GOAL Season Career	S MADE - -
FIELD GOAL Season Career	S ATTEMPTED 1 vs. Valparaiso (12/9/23) 1 vs. Valparaiso (12/9/23)
3-PT. FIELD Season Career	GOALS MADE - -
3-PT. FIELD Season Career	GOALS ATTEMPTED - -
FREE THRON Season Career	VS MADE

FREE THROWS ATTEMPTED

Season	3 vs. Vermont (12/16/23)
Career	3 vs. Vermont (12/16/23)

CAREER STATS

SEASON TEAM	GP-GS	MIN/AVG	FG-FGA	FG%	3FG-3FGA	3FG%	FT-FTA	FT%	OFF D)EF ⁻	TOT AVG	PF-FO A	то	BLK ST	L P	TS AVC
2023-24 VT	3-0	3/0.9	0-1	.000	0-0	.000	0-3	.000	1	0	1 0.3	0-0 0	0	0	0	0 0.0
TOTAL	3-0	3/0.9	0-1	.000	0-0	.000	0-3	.000	1	0	1 0.3	0-0 0	0	0	D	0.0

FRESHMAN Guard | 6-3 | 190 | Multimedia Journalism and Architecture Washington, D.C. | The Heights School

- Recruited as a preferred walk-on.
- Two-time WCAC All-Conference Honorable Mention in 2021-22 and 2022-2023 at The Heights School in Potomac, Md.
- As the Cavaliers' leading scorer, averaged 25.5 points, 7.2 rebounds, 6.5 assists, 4.1 steals per game across a three-year career at The Heights School.
- Led the Cavaliers to their first WCAC win in two years.
- Brother Ra'Mond Hines played at Georgetown (2014-18) and competed in the 2015 NCAA tournament.

2023-24 GAME-BY-GAME STATS

				Tota	al	3-Pointe	ers	Free th	rows	R	Rebounds									
Opponent	Date	GS	MIN	FG-FGA	РСТ	3FG-3FGA	РСТ	FT-FTA	РСТ	OFF C	DEF	тот	AVG	PF	A	то	BLK	STL	PTS	AVG
Valparaiso	12/09/2023		00:52	0-1	.000	0-0	.000	0-0	.000	1	0	1	1.0	0	0	0	0	0	0	0.0
Vermont	12/16/2023		01:32	0-0	.000	0-0	.000	0-3	.000	0	0	0	0.5	0	0	0	0	0	0	0.0
American	12/21/2023		00:13	0-0	.000	0-0	.000	0-0	.000	0	0	0	0.3	0	0	0	0	0	0	0.0
Totals		0	02:36	0-1	.000	0-0	.000	0-3	.000	1	0	1	0.3	0	0	0	0	0	0	0.0

Player Averages

Games	Minutes/	Points/	FG	3FG	FT	Rebounds/	Assists/	Turnovers/	Assist/Turnover	Steals/	Blocks/
Played	game	game	Pct	Pct	Pct	game	game	game	ratio	game	game
3	0.9	0.0	0.0	0.0	0.0	0.3	0.0	0.0	0.0	0.0	

	This Season
Scored 5+ Points	-
Scored 10+ Points	-
Made Multiple 3FGs	-
Made 3+ 3FGs	-
Led Tech in 3FGM	-
Shot over 40% from 3	-
Played 5+ Minutes	-
Had Multiple Assists	-
Had Multiple Steals	-



COMBINED TEAM STATS

Game Records					_ Score by Periods									
Record	Overall	Home	Away	Neutral	Team	1st	2nd	ОТ	тот					
ALL GAMES	12-7	9-1	1-4	2-2	Virginia Tech	649	754	0	1403					
CONFERENCE	4-4	3-1	1-3	0-0	5		-	0						
NON-CONFERENCE	8-3	6-0	0-1	2-2	Opponents	576	721	0	1297					

Теа	m Box Score																					
Na	Diaver				Tota	l	3-Poir	nt	F-Thr	ow		Rebo	ounds	;								
NO.	Player	GP-GS	MIN	AVG	FG-FGA	FG%	3FG-3FGA	3FG%	FT-FTA	FT%	OFF	DEF	тот	AVG	PF	DQ	Α	то	BLK	STL	PTS	AVG
3	PEDULLA, Sean	17-17	512:01	30.1	91-213	.427	35-91	.385	56-69	.812	9	63	72	4.2	39	1	75	65	1	15	273	16.1
0	CATTOOR, Hunter	18-18	568:01	31.6	71-148	.480	45-106	.425	63-70	.900	3	51	54	3.0	39	1	30	24	4	20	250	13.9
15	KIDD, Lynn	19-19	466:42	24.6	103-157	.656	0-0	.000	56-64	.875	28	99	127	6.7	34	0	28	29	9	13	262	13.8
23	NICKEL, Tyler	18-7	455:50	25.3	49-115	.426	32-82	.390	32-40	.800	9	26	35	1.9	23	0	26	16	4	8	162	9.0
2	COLLINS, MJ	17-13	422:08	24.8	33-111	.297	10-43	.233	19-21	.905	9	32	41	2.4	18	0	36	18	1	15	95	5.6
31	BERAN, Robbie	19-14	391:29	20.6	37-83	.446	15-44	.341	16-18	.889	12	52	64	3.4	52	2	16	23	19	14	105	5.5
34	POTEAT, Mylyjael	19-0	252:18	13.3	36-56	.643	0-0	.000	24-34	.706	23	31	54	2.8	33	1	14	7	5	4	96	5.1
4	LONG, Mekhi	18-5	332:34	18.5	26-62	.419	0-12	.000	15-30	.500	22	66	88	4.9	41	2	18	20	6	8	67	3.7
11	CAMDEN, John	7-0	50:16	7.2	6-16	.375	6-12	.500	3-5	.600	4	9	13	1.9	3	0	1	5	0	1	21	3.0
10	RECHSTEINER, Brandon	18-2	206:27	11.5	14-36	.389	7-26	.269	6-8	.750	2	14	16	0.9	13	0	30	17	0	4	41	2.3
13	YOUNG, Jaydon	13-0	116:46	9.0	7-25	.280	7-18	.389	2-2	1.000	0	10	10	0.8	4	0	12	5	0	4	23	1.8
5	WESSLER, Patrick	6-0	21:48	3.6	3-8	.375	0-1	.000	2-4	.500	2	6	8	1.3	2	0	1	0	3	0	8	1.3
33	WARD, Michael	2-0	01:05	0.5	0-0	.000	0-0	.000	0-0	.000	0	0	0	0.0	0	0	0	0	0	0	0	0.0
55	VENABLE, Conner	3-0	02:36	0.9	0-1	.000	0-0	.000	0-3	.000	1	0	1	0.3	0	0	0	0	0	0	0	0.0
Tea	im										27	25	52					10				
Tot	al	19	3800		476-1031	.462	157-435	.361	294-368	.799	151	484	635	33.4	301	7	287	239	52	106	1403	73.8
Op	ponents	19	3800		475-1088	.437	122-381	.320	225-316	.712	169	419	588	30.9	320	5	232	237	54	132	1297	68.3

Team Statistics

	VT	OPP
Scoring	1403	1297
Points per game	73.8	68.3
Scoring margin	+5.6	-
Field goals-att	476-1031	475-1088
Field goal pct	.462	.437
3 point fg-att	157-435	122-381
3-point FG pct	.361	.320
3-pt FG made per game	8.3	6.4
Free throws-att	294-368	225-316
Free throw pct	.799	.712
F-Throws made per game	15.5	11.8
Rebounds	635	588
Rebounds per game	33.4	30.9
Rebounding margin	+2.5	-
Assists	287	232
Assists per game	15.1	12.2
Turnovers	239	237
Turnovers per game	12.6	12.5
Turnover margin	-0.1	-
Assist/turnover ratio	1.2	1.0
Steals	106	132
Steals per game	5.6	6.9
Blocks	52	54
Blocks per game	2.7	2.8
Winning streak	2	-
Home win streak	1	-
Attendance	71017	54598
Home games-Avg/Game	10-7102	5-10920
Neutral site-Avg/Game		4-3587

Team Results Date Opponent Score Att. 11/06/2023 100-55 8925 Coppin St. W 11/10/2023 vs South Carolina L 77-79 6783 60-44 11/15/2023 Campbell W 5899 11/19/2023 Wofford W 98-76 4582 82-75 2458 11/23/2023 vs Boise St. W vs lowa St. 11/24/2023 W 71-62 2579 11/26/2023 vs Fla. Atlantic L 50-84 2528 11/29/2023 at Auburn 57-74 9121 L 12/03/2023 Louisville W 75-68 8925 71-50 12/09/2023 Valparaiso W 6107 12/16/2023 Vermont W 73-51 4918 77-55 12/21/2023 American W 4886 12/30/2023 at Wake Forest 63-86 10055 L 01/06/2024 at Florida St. L 74-77 5025 01/10/2024 Clemson W 87-72 8925 01/13/2024 Miami (FL) L 71-75 8925 at Virginia 01/17/2024 57-65 14547 1 01/20/2024 at NC State W 84-78 15850 Boston College 76-71 8925 01/23/2024 W

COMBINED TEAM STATS (ACC ONLY)

Game Records					Score by Periods				
Record	Overall	Home	Away	Neutral	Team	1st	2nd	ОТ	тот
ALL GAMES	4-4	3-1	1-3	0-0		-	-	0	-
CONFERENCE	4-4	3-1	1-3	0-0	Virginia Tech	262	325	0	587
NON-CONFERENCE	0-0	0-0	0-0	0-0	Opponents	265	327	0	592

Team Box Score

No	Player				Tota	I	3-Poir	nt	F-Thr	ow		Reb	ounds	5								
NO.	Flayer	GP-GS	MIN	AVG	FG-FGA	FG%	3FG-3FGA	3FG%	FT-FTA	FT%	OFF	DEF	тот	AVG	PF	DQ	Α	то	BLK	STL	PTS	AVG
3	PEDULLA, Sean	8-8	258:16	32.3	51-109	.468	22-55	.400	27-33	.818	5	32	37	4.6	23	1	37	42	1	6	151	18.9
0	CATTOOR, Hunter	7-7	229:54	32.8	27-45	.600	15-28	.536	24-26	.923	2	23	25	3.6	13	0	14	10	1	11	93	13.3
15	KIDD, Lynn	8-8	192:18	24.0	38-67	.567	0-0	.000	7-8	.875	5	31	36	4.5	20	0	15	10	4	6	83	10.4
23	NICKEL, Tyler	8-3	204:06	25.5	23-53	.434	16-39	.410	16-19	.842	1	13	14	1.8	10	0	13	8	2	4	78	9.8
2	COLLINS, MJ	8-6	228:55	28.6	20-56	.357	9-27	.333	10-12	.833	6	18	24	3.0	9	0	19	10	0	3	59	7.4
31	BERAN, Robbie	8-6	175:39	22.0	21-43	.488	10-25	.400	6-6	1.000	5	25	30	3.8	25	1	4	11	6	4	58	7.3
34	POTEAT, Mylyjael	8-0	115:41	14.5	13-23	.565	0-0	.000	10-13	.769	10	16	26	3.3	17	1	3	2	3	1	36	4.5
4	LONG, Mekhi	7-2	123:09	17.6	9-23	.391	0-6	.000	5-12	.417	7	25	32	4.6	10	0	4	7	6	2	23	3.3
10	RECHSTEINER, Brandon	7-0	49:23	7.1	3-7	.429	0-4	.000	0-0	.000	0	8	8	1.1	3	0	2	10	0	1	6	0.9
5	WESSLER, Patrick	1-0	03:57	4.0	0-1	.000	0-1	.000	0-0	.000	0	0	0	0.0	1	0	0	0	1	0	0	0.0
13	YOUNG, Jaydon	4-0	18:43	4.7	0-2	.000	0-2	.000	0-0	.000	0	2	2	0.5	0	0	1	1	0	0	0	0.0
Теа	am			-							9	7	16					6				
Tot	tal	8	1600		205-429	.478	72-187	.385	105-129	.814	50	200	250	31.3	131	3	112	117	24	38	587	73.4
Op	ponents	8	1600		217-480	.452	50-154	.325	108-141	.766	76	178	254	31.8	127	3	108	93	21	67	592	74.0

	VT	OPP	Date
Scoring	587	592	12/03/2023
Points per game	73.4	74.0	12/30/2023
Scoring margin	-0.6	-	01/06/2024
Field goals-att	205-429	217-480	01/10/2024
Field goal pct	.478	.452	01/13/2024
3 point fg-att	72-187	50-154	01/17/2024
3-point FG pct	.385	.325	01/20/2024
3-pt FG made per game	9.0	6.3	01/23/2024
Free throws-att	105-129	108-141	
Free throw pct	.814	.766	
F-Throws made per game	13.1	13.5	
Rebounds	250	254	
Rebounds per game	31.3	31.8	
Rebounding margin	-0.5	-	
Assists	112	108	
Assists per game	14.0	13.5	
Turnovers	117	93	
Turnovers per game	14.6	11.6	
Turnover margin	-3.0	-	
Assist/turnover ratio	1.0	1.2	
Steals	38	67	
Steals per game	4.8	8.4	
Blocks	24	21	
Blocks per game	3.0	2.6	
Winning streak	2	-	
Home win streak	1	-	
Attendance	35700	45477	
Home games-Avg/Game	4-8925	4-11369	
Neutral site-Avg/Game	-	0-0	

Team Results

Date	Opponent		Score	Att.
12/03/2023	Louisville	W	75-68	8925
12/30/2023	at Wake Forest	L	63-86	10055
01/06/2024	at Florida St.	L	74-77	5025
01/10/2024	Clemson	W	87-72	8925
01/13/2024	Miami (FL)	L	71-75	8925
01/17/2024	at Virginia	L	57-65	14547
01/20/2024	at NC State	W	84-78	15850
01/23/2024	Boston College	W	76-71	8925

TEAM GAME-BY-GAME

				Total		3-Pointe	ers	Free th	rows		Rebo	ounds	5							
Opponent	Date	Score		FG-FGA	РСТ	3FG-3FGA	РСТ	FT-FTA	РСТ	OFF	DEF	тот	AVG	PF	Α	то	BLK	STL	PTS	AVG
Coppin St.	11/06/2023	100-55	W	32-62	.516	13-31	.419	23-29	.793	14	29	43	43.0	16	29	11	4	9	100	100.0
vs South Carolina	11/10/2023	77-79	L	26-52	.500	7-22	.318	18-22	.818	6	17	23	33.0	12	13	5	1	8	77	88.5
Campbell	11/15/2023	60-44	W	22-58	.379	4-19	.211	12-15	.800	9	25	34	33.3	11	14	7	3	6	60	79.0
Wofford	11/19/2023	98-76	W	33-58	.569	10-20	.500	22-26	.846	9	27	36	34.0	20	20	11	4	6	98	83.8
vs Boise St.	11/23/2023	82-75	W	26-55	.473	7-18	.389	23-27	.852	4	24	28	32.8	19	14	9	4	6	82	83.4
vs Iowa St.	11/24/2023	71-62	W	20-49	.408	11-28	.393	20-23	.870	8	27	35	33.2	18	16	15	1	7	71	81.3
vs Fla. Atlantic	11/26/2023	50-84	L	20-60	.333	2-17	.118	8-13	.615	9	20	29	32.6	10	8	14	0	6	50	76.9
at Auburn	11/29/2023	57-74	L	14-51	.275	6-20	.300	23-31	.742	17	27	44	34.0	25	7	21	2	5	57	74.4
Louisville	12/03/2023	75-68	W	24-55	.436	5-20	.250	22-27	.815	8	24	32	33.8	17	16	10	2	6	75	74.4
Valparaiso	12/09/2023	71-50	W	23-53	.434	10-27	.370	15-18	.833	13	28	41	34.5	10	18	15	1	5	71	74.1
Vermont	12/16/2023	73-51	W	23-54	.426	10-29	.345	17-23	.739	7	35	42	35.2	15	13	7	3	6	73	74.0
American	12/21/2023	77-55	W	32-50	.640	5-17	.294	8-12	.667	5	25	30	34.8	14	23	7	5	4	77	74.3
at Wake Forest	12/30/2023	63-86	L	24-52	.462	5-16	.313	10-14	.714	4	28	32	34.5	18	12	19	4	1	63	73.4
at Florida St.	01/06/2024	74-77	L	25-51	.490	11-23	.478	13-20	.650	7	28	35	34.6	24	9	16	4	2	74	73.4
Clemson	01/10/2024	87-72	W	31-57	.544	13-24	.542	12-14	.857	9	26	35	34.6	10	17	11	5	7	87	74.3
Miami (FL)	01/13/2024	71-75	L	28-58	.483	10-33	.303	5-6	.833	8	26	34	34.6	18	12	15	3	4	71	74.1
at Virginia	01/17/2024	57-65	L	21-54	.389	11-30	.367	4-4	1.000	4	28	32	34.4	14	14	15	1	3	57	73.1
at NC State	01/20/2024	84-78	W	26-49	.531	9-19	.474	23-28	.821	5	23	28	34.1	16	16	20	1	7	84	73.7
Boston College	01/23/2024	76-71	W	26-53	.491	8-22	.364	16-16	1.000	5	17	22	33.4	14	16	11	4	8	76	73.8
Total		1403		476-1031	.462	157-435	.361	294-368	.799	151	484	635	33.4	301	287	239	52	106	1403	73.8
Opponents		1297		475-1088	.437	122-381	.320	225-316	.712	169	419	588	30.9	320	232	237	54	132	1297	68.3

Virginia Tech Averages

Games Played	Points/ game	FG Pct	3FG Pct	FT Pct	Rebounds/ game	Assists/ game	Turnovers/ game	Assist/Turnover ratio	Steals/ game	Blocks/ game
19	73.8	46.2	36.1	79.9	33.4	15.1	12.6	1.2	5.6	2.7

OPPONENTS GAME-BY-GAME

			Total		3-Pointe	ers	Free th	ows		Rebo	ounds	;							
Opponent	Date	Score	FG-FGA	РСТ	3FG-3FGA	РСТ	FT-FTA	РСТ	OFF	DEF	тот	AVG	PF	Α	то	BLK	STL	PTS	AVG
Coppin St.	11/06/2023	100-55 W	19-51	.373	5-17	.294	12-18	.667	4	18	22	22.0	21	5	19	4	6	55	55.0
vs South Carolina	11/10/2023	77-79 L	31-55	.564	10-21	.476	7-8	.875	8	22	30	26.0	16	16	10	2	2	79	67.0
Campbell	11/15/2023	60-44 W	14-51	.275	5-19	.263	11-16	.688	14	24	38	30.0	13	10	16	3	4	44	59.3
Wofford	11/19/2023	98-76 W	26-61	.426	13-31	.419	11-16	.688	10	18	28	29.5	20	13	15	4	3	76	63.5
vs Boise St.	11/23/2023	82-75 W	27-57	.474	8-21	.381	13-16	.813	8	27	35	30.6	20	10	16	3	3	75	65.8
vs lowa St.	11/24/2023	71-62 W	21-50	.420	5-21	.238	15-26	.577	9	21	30	30.5	19	12	13	1	9	62	65.2
vs Fla. Atlantic	11/26/2023	50-84 L	33-58	.569	9-22	.409	9-11	.818	6	34	40	31.9	15	16	15	5	10	84	67.9
at Auburn	11/29/2023	57-74 L	24-62	.387	2-16	.125	24-36	.667	17	23	40	32.9	22	12	8	7	11	74	68.6
Louisville	12/03/2023	75-68 W	23-57	.404	6-19	.316	16-18	.889	9	24	33	32.9	21	11	14	4	6	68	68.6
Valparaiso	12/09/2023	71-50 W	21-52	.404	3-24	.125	5-8	.625	5	17	22	31.8	15	10	14	2	9	50	66.7
Vermont	12/16/2023	73-51 W	21-57	.368	4-20	.200	5-9	.556	4	22	26	31.3	19	7	9	2	2	51	65.3
American	12/21/2023	77-55 W	21-54	.389	8-15	.533	5-11	.455	8	15	23	30.6	13	13	9	0	6	55	64.4
at Wake Forest	12/30/2023	63-86 L	30-68	.441	7-19	.368	19-21	.905	11	26	37	31.1	15	9	7	3	9	86	66.1
at Florida St.	01/06/2024	74-77 L	28-61	.459	3-15	.200	18-29	.621	11	21	32	31.1	19	15	10	1	8	77	66.9
Clemson	01/10/2024	87-72 W	28-63	.444	9-26	.346	7-8	.875	10	18	28	30.9	14	13	11	3	4	72	67.2
Miami (FL)	01/13/2024	71-75 L	27-57	.474	9-25	.360	12-16	.750	4	20	24	30.5	12	13	11	2	9	75	67.7
at Virginia	01/17/2024	57-65 L	25-54	.463	4-14	.286	11-16	.688	5	28	33	30.6	11	18	7	2	10	65	67.5
at NC State	01/20/2024	84-78 W	26-60	.433	6-18	.333	20-24	.833	13	19	32	30.7	22	15	18	4	14	78	68.1
Boston College	01/23/2024	76-71 W	30-60	.500	6-18	.333	5-9	.556	13	22	35	30.9	13	14	15	2	7	71	68.3
Total		1297	475-1088	.437	122-381	.320	225-316	.712	169	419	588	30.9	320	232	237	54	132	1297	68.3
Virginia Tech		1403	476-1031	.462	157-435	.361	294-368	.799	151	484	635	33.4	301	287	239	52	106	1403	73.8

Opponents Averages

Games Played	Points/ game	FG Pct	3FG Pct	FT Pct	Rebounds/ game	Assists/ game	Turnovers/ game	Assist/Turnover ratio	Steals/ game	Blocks/ game
19	68.3	43.7	32.0	71.2	30.9	12.2	12.5	1.0	6.9	2.8

TEAM CATEGORY LEADERS

Points

##	Player	G	Pts	Pts/G
3	Pedulla, Sean	17	273	16.1
15	Kidd, Lynn	19	262	13.8
0	Cattoor, Hunter	18	250	13.9
23	Nickel, Tyler	18	162	9.0
31	Beran, Robbie	19	105	5.5
34	Poteat, Mylyjael	19	96	5.1
2	Collins, MJ	17	95	5.6
4	Long, Mekhi	18	67	3.7
10	Rechsteiner, Brandon	18	41	2.3
13	Young, Jaydon	13	23	1.8
11	Camden, John	7	21	3.0
5	Wessler, Patrick	6	8	1.3

Field Goal Percentage

##	Player	FG	Att	Pct
15	Kidd, Lynn	103	157	.656
34	Poteat, Mylyjael	36	56	.643
0	Cattoor, Hunter	71	148	.480
31	Beran, Robbie	37	83	.446
3	Pedulla, Sean	91	213	.427
23	Nickel, Tyler	49	115	.426
4	Long, Mekhi	26	62	.419
10	Rechsteiner, Brandon	14	36	.389
11	Camden, John	6	16	.375
5	Wessler, Patrick	3	8	.375
2	Collins, MJ	33	111	.297
13	Young, Jaydon	7	25	.280

3-Point FG Percentage

##	Player	3FG	Att	Pct
11	Camden, John	6	12	.500
0	Cattoor, Hunter	45	106	.425
23	Nickel, Tyler	32	82	.390
13	Young, Jaydon	7	18	.389
3	Pedulla, Sean	35	91	.385
31	Beran, Robbie	15	44	.341
10	Rechsteiner, Brandon	7	26	.269
2	Collins, MJ	10	43	.233

Scoring Average

	ing Average			
##	Player	G	Pts	Pts/G
3	Pedulla, Sean	17	273	16.1
0	Cattoor, Hunter	18	250	13.9
15	Kidd, Lynn	19	262	13.8
23	Nickel, Tyler	18	162	9.0
2	Collins, MJ	17	95	5.6
31	Beran, Robbie	19	105	5.5
34	Poteat, Mylyjael	19	96	5.1
4	Long, Mekhi	18	67	3.7
11	Camden, John	7	21	3.0
10	Rechsteiner, Brandon	18	41	2.3
13	Young, Jaydon	13	23	1.8
5	Wessler, Patrick	6	8	1.3

Field Goal Attempts

##	Player	G	Att	Att/G
3	Pedulla, Sean	17	213	12.5
15	Kidd, Lynn	19	157	8.3
0	Cattoor, Hunter	18	148	8.2
23	Nickel, Tyler	18	115	6.4
2	Collins, MJ	17	111	6.5

Field Goals Made

##	Player	G	Made	Made/G
15	Kidd, Lynn	19	103	5.4
3	Pedulla, Sean	17	91	5.4
0	Cattoor, Hunter	18	71	3.9
23	Nickel, Tyler	18	49	2.7
31	Beran, Robbie	19	37	1.9

3-Point FG Attempts

##	Player	G	Att	Att/G
0	Cattoor, Hunter	18	106	5.9
3	Pedulla, Sean	17	91	5.4
23	Nickel, Tyler	18	82	4.6
31	Beran, Robbie	19	44	2.3
2	Collins, MJ	17	43	2.5

3-Point FG Made

##	Player	G	Made	Made/G
0	Cattoor, Hunter	18	45	2.5
3	Pedulla, Sean	17	35	2.1
23	Nickel, Tyler	18	32	1.8
31	Beran, Robbie	19	15	0.8
2	Collins, MJ	17	10	0.6

TEAM CATEGORY LEADERS

Free Throw Percentage

##	Player	Made	Att	Pct
13	Young, Jaydon	2	2	1.000
2	Collins, MJ	19	21	.905
0	Cattoor, Hunter	63	70	.900
31	Beran, Robbie	16	18	.889
15	Kidd, Lynn	56	64	.875
3	Pedulla, Sean	56	69	.812
23	Nickel, Tyler	32	40	.800
10	Rechsteiner, Brandon	6	8	.750
34	Poteat, Mylyjael	24	34	.706
11	Camden, John	3	5	.600
4	Long, Mekhi	15	30	.500
5	Wessler, Patrick	2	4	.500

Rebounds

##	Player	G	Reb	Reb/G
15	Kidd, Lynn	19	127	6.7
4	Long, Mekhi	18	88	4.9
3	Pedulla, Sean	17	72	4.2
31	Beran, Robbie	19	64	3.4
0	Cattoor, Hunter	18	54	3.0

Rebounds Average

##	Player	G	Reb	Reb/G
15	Kidd, Lynn	19	127	6.7
4	Long, Mekhi	18	88	4.9
3	Pedulla, Sean	17	72	4.2
31	Beran, Robbie	19	64	3.4
0	Cattoor, Hunter	18	54	3.0

Offensive Rebounds

##	Player	G	OReb	OReb/G
15	Kidd, Lynn	19	28	1.5
34	Poteat, Mylyjael	19	23	1.2
4	Long, Mekhi	18	22	1.2
31	Beran, Robbie	19	12	0.6
3	Pedulla, Sean	17	9	0.5

Defensive Rebounds

##	Player	G	DReb	DReb/G
15	Kidd, Lynn	19	99	5.2
4	Long, Mekhi	18	66	3.7
3	Pedulla, Sean	17	63	3.7
31	Beran, Robbie	19	52	2.7
0	Cattoor, Hunter	18	51	2.8

Free Throw Attempts

##	Player	G	Att	Att/G
0	Cattoor, Hunter	18	70	3.9
3	Pedulla, Sean	17	69	4.1
15	Kidd, Lynn	19	64	3.4
23	Nickel, Tyler	18	40	2.2
34	Poteat, Mylyjael	19	34	1.8

Free Throws Made

##	Player	G	Made	Made/G
0	Cattoor, Hunter	18	63	3.5
3	Pedulla, Sean	17	56	3.3
15	Kidd, Lynn	19	56	2.9
23	Nickel, Tyler	18	32	1.8
34	Poteat, Mylyjael	19	24	1.3

Assists

##	Player	G	Ast	Ast/G
3	Pedulla, Sean	17	75	4.4
2	Collins, MJ	17	36	2.1
0	Cattoor, Hunter	18	30	1.7
10	Rechsteiner, Brandon	18	30	1.7
15	Kidd, Lynn	19	28	1.5

Steals

##	Player	G	Stl	Stl/G
0	Cattoor, Hunter	18	20	1.1
3	Pedulla, Sean	17	15	0.9
2	Collins, MJ	17	15	0.9
31	Beran, Robbie	19	14	0.7
15	Kidd, Lynn	19	13	0.7

Blocked Shots

##	Player	G	Blk	Blk/G
31	Beran, Robbie	19	19	1.0
15	Kidd, Lynn	19	9	0.5
4	Long, Mekhi	18	6	0.3
34	Poteat, Mylyjael	19	5	0.3
0	Cattoor, Hunter	18	4	0.2

Minutes

##	Player	G	Min	Min/G
0	Cattoor, Hunter	18	568	31:33
3	Pedulla, Sean	17	512	30:07
15	Kidd, Lynn	19	467	24:34
23	Nickel, Tyler	18	456	25:19
2	Collins, MJ	17	422	24:50

TEAM CATEGORY LEADERS

Fou	ls			
##	Player	G	PF	PF/G
31	Beran, Robbie	19	52	2.7
4	Long, Mekhi	18	41	2.3
3	Pedulla, Sean	17	39	2.3
0	Cattoor, Hunter	18	39	2.2
15	Kidd, Lynn	19	34	1.8

Turi	novers			
##	Player	G	то	TO/G
3	Pedulla, Sean	17	65	3.8
15	Kidd, Lynn	19	29	1.5
0	Cattoor, Hunter	18	24	1.3
31	Beran, Robbie	19	23	1.2
4	Long, Mekhi	18	20	1.1

Foul Outs

##	Player	G	FO
31	Beran, Robbie	19	2
4	Long, Mekhi	18	2
3	Pedulla, Sean	17	1
0	Cattoor, Hunter	18	1
34	Poteat, Mylyjael	19	1

TEAM GAME HIGHS

Virginia Tech - Game Highs			
POINTS	100		Coppin St. (11/06/2023)
	98		Wofford (11/19/2023)
	87		Clemson (01/10/2024)
	84		at NC State (01/20/2024)
	82		vs Boise St. (N) (11/23/2023)
FIELD GOALS MADE	33		Wofford (11/19/2023)
	32		American (12/21/2023)
	32		Coppin St. (11/06/2023)
FIELD GOAL ATTEMPTS	62		Coppin St. (11/06/2023)
	60		vs Fla. Atlantic (N) (11/26/2023)
FIELD GOAL PERCENTAGE	.640	(32-50)	American (12/21/2023)
	.569	(33-58)	Wofford (11/19/2023)
3 PT FG MADE	13		Clemson (01/10/2024)
	13		Coppin St. (11/06/2023)
3 PT FG ATTEMPTS	33		Miami (FL) (01/13/2024)
	31		Coppin St. (11/06/2023)
3 PT FG PERCENTAGE	.542		Clemson (01/10/2024)
	.500	(10-20)	Wofford (11/19/2023)
FREE THROWS MADE	23		at NC State (01/20/2024)
	23		at Auburn (11/29/2023)
	23		vs Boise St. (N) (11/23/2023)
	23		Coppin St. (11/06/2023)
FREE THROW ATTEMPTS	31		at Auburn (11/29/2023)
	29		Coppin St. (11/06/2023)
FREE THROW PERCENTAGE	1.000	(16-16)	Boston College (01/23/2024)
	1.000	(4-4)	at Virginia (01/17/2024)
REBOUNDS	44		at Auburn (11/29/2023)
	43		Coppin St. (11/06/2023)
ASSISTS	29		Coppin St. (11/06/2023)
	23		American (12/21/2023)
STEALS	9		Coppin St. (11/06/2023)
	8		Boston College (01/23/2024)
	8		vs South Carolina (N) (11/10/2023)
BLOCKED SHOTS	5		Clemson (01/10/2024)
	5		American (12/21/2023)
TURNOVERS	21		at Auburn (11/29/2023)
	20		at NC State (01/20/2024)
FOULS	25		at Auburn (11/29/2023)
	24		at Florida St. (01/06/2024)

OPPONENT GAME HIGHS

Opponent - Game Highs			
POINTS	86		at Wake Forest (12/30/2023)
	84		vs Fla. Atlantic (N) (11/26/2023)
	79		vs South Carolina (N) (11/10/2023)
	78		at NC State (01/20/2024)
	77		at Florida St. (01/06/2024)
FIELD GOALS MADE	33		vs Fla. Atlantic (N) (11/26/2023)
	31		vs South Carolina (N) (11/10/2023)
FIELD GOAL ATTEMPTS	68		at Wake Forest (12/30/2023)
	63		Clemson (01/10/2024)
FIELD GOAL PERCENTAGE	.569	(33-58)	vs Fla. Atlantic (N) (11/26/2023)
	.564	(31-55)	vs South Carolina (N) (11/10/2023)
3 PT FG MADE	13		Wofford (11/19/2023)
	10		vs South Carolina (N) (11/10/2023)
3 PT FG ATTEMPTS	31		Wofford (11/19/2023)
	26		Clemson (01/10/2024)
3 PT FG PERCENTAGE	.533	(8-15)	American (12/21/2023)
	.476	(10-21)	vs South Carolina (N) (11/10/2023)
FREE THROWS MADE	24		at Auburn (11/29/2023)
	20		at NC State (01/20/2024)
FREE THROW ATTEMPTS	36		at Auburn (11/29/2023)
	29		at Florida St. (01/06/2024)
FREE THROW PERCENTAGE	.905	(19-21)	at Wake Forest (12/30/2023)
	.889	(16-18)	Louisville (12/03/2023)
REBOUNDS	40		at Auburn (11/29/2023)
	40		vs Fla. Atlantic (N) (11/26/2023)
ASSISTS	18		at Virginia (01/17/2024)
	16		vs Fla. Atlantic (N) (11/26/2023)
	16		vs South Carolina (N) (11/10/2023)
STEALS	14		at NC State (01/20/2024)
	11		at Auburn (11/29/2023)
BLOCKED SHOTS	7		at Auburn (11/29/2023)
	5		vs Fla. Atlantic (N) (11/26/2023)
TURNOVERS	19		Coppin St. (11/06/2023)
	18		at NC State (01/20/2024)
FOULS	22		at NC State (01/20/2024)
	22		at Auburn (11/29/2023)

TEAM GAME LOWS

Virginia Tech - Game Lows			
POINTS	50		vs Fla. Atlantic (N) (11/26/2023)
	57		at Virginia (01/17/2024)
	57		at Auburn (11/29/2023)
	60		Campbell (11/15/2023)
	63		at Wake Forest (12/30/2023)
FIELD GOALS MADE	14		at Auburn (11/29/2023)
	20		vs Fla. Atlantic (N) (11/26/2023)
	20		vs Iowa St. (N) (11/24/2023)
FIELD GOAL ATTEMPTS	49		at NC State (01/20/2024)
	49		vs Iowa St. (N) (11/24/2023)
FIELD GOAL PERCENTAGE	.275	(14-51)	at Auburn (11/29/2023)
	.333	(20-60)	vs Fla. Atlantic (N) (11/26/2023)
3 PT FG MADE	2		vs Fla. Atlantic (N) (11/26/2023)
	4		Campbell (11/15/2023)
3 PT FG ATTEMPTS	16		at Wake Forest (12/30/2023)
	17		American (12/21/2023)
	17		vs Fla. Atlantic (N) (11/26/2023)
3 PT FG PERCENTAGE	.118	(2-17)	vs Fla. Atlantic (N) (11/26/2023)
	.211	(4-19)	Campbell (11/15/2023)
FREE THROWS MADE	4		at Virginia (01/17/2024)
	5		Miami (FL) (01/13/2024)
FREE THROW ATTEMPTS	4		at Virginia (01/17/2024)
	6		Miami (FL) (01/13/2024)
FREE THROW PERCENTAGE	.615	(8-13)	vs Fla. Atlantic (N) (11/26/2023)
	.650	(13-20)	at Florida St. (01/06/2024)
REBOUNDS	22		Boston College (01/23/2024)
	23		vs South Carolina (N) (11/10/2023)
ASSISTS	7		at Auburn (11/29/2023)
	8		vs Fla. Atlantic (N) (11/26/2023)
STEALS	1		at Wake Forest (12/30/2023)
	2		at Florida St. (01/06/2024)
BLOCKED SHOTS	0		vs Fla. Atlantic (N) (11/26/2023)
	1		at NC State (01/20/2024)
	1		at Virginia (01/17/2024)
	1		Valparaiso (12/09/2023)
	1		vs Iowa St. (N) (11/24/2023)
	1		vs South Carolina (N) (11/10/2023)
TURNOVERS	5		vs South Carolina (N) (11/10/2023)
	7		American (12/21/2023)
	7		Vermont (12/16/2023)
	7		Campbell (11/15/2023)
FOULS	10		Clemson (01/10/2024)
	10		Valparaiso (12/09/2023)
	10		vs Fla. Atlantic (N) (11/26/2023)

OPPONENT GAME LOWS

Opponent - Game Lows			
POINTS	44		Campbell (11/15/2023)
	50		Valparaiso (12/09/2023)
	51		Vermont (12/16/2023)
	55		American (12/21/2023)
	55		Coppin St. (11/06/2023)
FIELD GOALS MADE	14		Campbell (11/15/2023)
	19		Coppin St. (11/06/2023)
FIELD GOAL ATTEMPTS	50		vs Iowa St. (N) (11/24/2023)
	51		Campbell (11/15/2023)
	51		Coppin St. (11/06/2023)
FIELD GOAL PERCENTAGE	.275	(14-51)	Campbell (11/15/2023)
	.368	(21-57)	Vermont (12/16/2023)
3 PT FG MADE	2		at Auburn (11/29/2023)
	3		at Florida St. (01/06/2024)
	3		Valparaiso (12/09/2023)
3 PT FG ATTEMPTS	14		at Virginia (01/17/2024)
	15		at Florida St. (01/06/2024)
	15		American (12/21/2023)
3 PT FG PERCENTAGE	.125	(3-24)	Valparaiso (12/09/2023)
	.125	(2-16)	at Auburn (11/29/2023)
FREE THROWS MADE	5		Boston College (01/23/2024)
	5		American (12/21/2023)
	5		Vermont (12/16/2023)
	5		Valparaiso (12/09/2023)
FREE THROW ATTEMPTS	8		Clemson (01/10/2024)
	8		Valparaiso (12/09/2023)
	8		vs South Carolina (N) (11/10/2023)
FREE THROW PERCENTAGE	.455	(5-11)	American (12/21/2023)
	.556	(5-9)	Boston College (01/23/2024)
	.556	(5-9)	Vermont (12/16/2023)
REBOUNDS	22		Valparaiso (12/09/2023)
	22		Coppin St. (11/06/2023)
ASSISTS	5		Coppin St. (11/06/2023)
	7		Vermont (12/16/2023)
STEALS	2		Vermont (12/16/2023)
	2		vs South Carolina (N) (11/10/2023)
BLOCKED SHOTS	0		American (12/21/2023)
	1		at Florida St. (01/06/2024)
	1		vs Iowa St. (N) (11/24/2023)
TURNOVERS	7		at Virginia (01/17/2024)
	7		at Wake Forest (12/30/2023)
FOULS	11		at Virginia (01/17/2024)
	12		Miami (FL) (01/13/2024)

GAME 2: SOUTH CAROLINA

GAME 1: COPPIN STATE

GAME 3: CAMPBELL

NC	Coppin SL - 55 Record: 0-1 Official Basketball Box Score - Final Game Tume: 601 PM Coppin SL at Virginia Tech Attendance: 8.925 Attendance: 8.925 Officials: Mark Schrur, Isaac Barnett, Paul Tuoney Coppin SL - 55 Record: 0-1																					
Copp	in St 55		Re																_			
				FG	3P	FT		bour		Fo		ΤР	AS	то	sт		ocks	+/-			ng By Pe	
	Name		Min	M-A	M-A	M-A	OR		тот		FD					BS	BA		1*	st FG%	7-27	25.9%
4	Khali Horton		F 21:45	0-2	0-1	0-1	0	2	2	2	1	0	1	3	0	0	0	-19		3PT%	2-9	22.2%
35	Justin Winstor		F 18:55	2-9	2-5	6-6	0	2	2	3	4	12	1	2	0	1	1	-19		FT%	3-6	50%
2	Zahree Harris Preist Ryan		G 25:15	1-4	0-2	0-0	0	2	2	3	1	2	1	3	1 0	0	0	-30 -24	2 ^r	nd FG%	12-24	50.0%
23	Camaren Spa		G 25:32		1-2	2-2	0	2	2	1	2	7	1	0	1	0	2	-24		3PT%	3-8 9-12	37.5% 75%
0	Malik Battle	now (16:46		1-1	0-2	0	1	1	3	2	3	1	2	0	0	1	-20		FT% MEG%		
5	Greg Spurlock	,	07:01	0-0	0-0	0-2	0	1	1	3	2	0	0	2	0	1	0	-20	G	MFG% 3PT%	19-51 5-17	37.3% 29.4%
20	Toto Fagbenle		21:20		0-0	2-2	1	4	5	2	1	10	0	2	3	1	0	-31		5P1%	12-18	29.4%
10	Ryan Archey		19:13		0-2	0.2	1	4	1	3	1	8	0	0	0	0	0	-26	L			
33	Luka Tekavcio	-	10:05		0-2	1-2	0	1	1	1	2	1	0	2	1	0	0	-8		Dead	sall Hebo	unds: 4, 0
1	Daiguan Cope		05:14		0-0	0-0	0	1	1	0	0	0	0	1	0	0	0	-9				
24	Ronnie William		01:17	0-0	0-0	0-0	0	0	0	0	0	0	0	0	0	0	0	-3				
11	Donald Fergus		04:26		0-0	0-0	0	0	0	0	0	0	0	0	0	1	0	0				
Tear	•	5011	01.20	00	00		2	2	4	Ŭ		0	ÿ	2	Ŭ		Ů	Ŭ				
Tota				19-51	5-17	12-18	4	_	22	21	16	55	5	19	6	4	4	-45				
				1001	0	12 10		10			10	00		-		÷	Is::N					
				cord: 1										CIIII	icai	FOU	151	ONE				
virgi	nia Tech - 100		He	FG	-0 3P	FT	De	bour	ada	Fo	ulo		1	1	1	DL	ocks			Shootir	ng By Pe	riod
NO	Name		Min	M-A	M-A	M-A			тот	1	FD	TP	AS	то	ST	BS	BA	+/-	11	st FG%	13-30	43.3%
31	Robbie Beran		14:47	1-4	0-2	0-0	1	1	2	4	0	2	0	3	0	1	0	8	Ľ	3PT%	4-13	30.8%
15	Lynn Kidd	(22:53	6-6	0-0	2-5	3	8	11	1	4	14	0	3	0	1	0	25		FT%	15-19	78.9%
0	Hunter Cattoo			3-5	3-5	4-4	0	2	2	2	2	13	4	1	1	1	0	25	2	nd FG%	19-32	59.4%
2	MJ Collins	C	21:31	1-8	0-3	4-4	1	1	2	2	3	6	2	0	1	0	1	16	-	3PT%	9-18	50.0%
3	Sean Pedulla	c	26:16	5-11	3-7	2-2	1	3	4	2	4	15	10	2	2	0	0	24		FT%	8-10	80%
4	Mekhi Lona		22:06	2-4	0-1	2-4	1	3	4	3	2	6	3	0	2	0	1	32	G	M FG%	32-62	51.6%
23	Tyler Nickel		20:06	4-9	2-6	2-2	3	4	7	1	1	12	1	0	0	1	0	28	-	3PT%	13-31	41.9%
34	Mylyjael Potea	at	15:25	4-5	0-0	1-2	1	2	3	1	1	9	1	0	0	0	1	21		FT%	23-29	79.3%
13	Jaydon Young		13:39	2-4	2-3	2-2	0	2	2	0	1	8	5	1	2	0	1	19	-	Dead I	Ball Rebo	unds: 4, 1
10	Brandon Rech	steiner	11:24	3-4	2-3	4-4	1	1	2	0	3	12	3	0	1	0	0	18				
11	John Camden		05:36	1-2	1-1	0-0	0	2	2	0	0	3	0	1	0	0	0	9				
Tear	n						2	0	2			0		0								
Tota	ls			32-62	13-31	23-29	14	29	43	16	21	100	29	11	9	4	4	45				
													Te	chn	ical	Fou	Is::N	ONE				
	1	Eagles	Hoki	29							_											
Bigg	est lead		47 (2 nd		Points			Eagl	es I		es	Per	iod l	by P	erio	d Sc	oring	9				
		(,	,	,	Turno	vers		4		30				1s	at 2	nd	TOT					
_	Scoring Run	5(2 nd 6:26)	14(1 st 7	7:41)	Paint			18		36		Fo	gles	19	۰ L	36	55					
	d Changes		2			d Char	nce	2		8		La	9105	13	1		55					
-	es Tied)			reaks		2		10		Ho	kies	4	5 1	55	100	1				
Time	e with Lead	00:27	38:4	3	Bench	1		22		50				1				1				

NC	TAA,					Virg	jinia	a Te	ketbal ch at trum C 24 Mer	t So Center	uth , Cha	Ca	rolin	a							Game D Atten	ime: 9:30 uration: 2 dance: 6,7
/irai	nia Tech - 77		Re	cord: 1	-1												Offi	cials:	I ony G	ireene, 1 e	sd Valenti	ie, KB Bun
				FG	3P	FT	R	ebou	inds	Fo	uls	тр	AS	то	ST	Blo	cks	+/-		Shooti	ng By F	eriod
NO.	. Name		Min	M-A	M-A	M-A	OR	DR			FD		~5			BS	BA		1 st	FG%	11-30	36.7%
31	Robbie Beran	F	17:11	3-5	1-3	0-0	1	0	1	0	0	7	1	0	0	1	0	3		3PT%	2-14	14.39
	Lynn Kidd	С	26:28	5-7	0-0	2-2	1	5	6	2	2	12	2	2	2	0	0	4		FT%	7-8	87.5
0	Hunter Cattoor	G	40:00	4-12	3-10	2-2	0	4	4	3	4	13	0	0	0	0	0	-2	2 ^{ne}	FG%	15-22	68.25
2	MJ Collins	G	17:51	1-3	0-0	0-0	0	0	0	1	0	2	2	0	2	0	1	2		3PT%	5-8	62.5%
3	Sean Pedulla	G	38:29	7-13	3-6	9-11	1	8	9	1	5	26	5	2	1	0	1	-2		FT%	11-14	78.69
	Tyler Nickel		22:09	0-3	0-2	2-2	0	0	0	0	1	2	1	0	0	0	0	-4	GN	IFG%	26-52	50.09
	Mylyjael Poteat		13:30	3-3	0-0	3-4	1	0	1	2	3	9	0	1	1	0	0	-6		3PT%	7-22	31.89
4	Mekhi Long		22:51	3-5	0-0	0-1	1	0	1	3	1	6	2	0	2	0	0	-5		FT%	18-22	81.89
10	Brandon Rechsteiner		01:31	0-1	0-1	0-0	0	0	0	0	0	0	0	0	0	0	0	0		Dead	Ball Reb	ounds: 2
Tear	m						1	0	1			0		0								
Tota	als			26-52	7-22	18-22	6	17	23	12	16	77	13	5	8	1	2	-2				
Sout	h Carolina - 79		Re	cord: 2	_								16	echn	ical			ONE	_			
	h Carolina - 79 . Name		Re	FG M-A	-0 3P M-A	FT M-A		boui DR	nds TOT	Fo	uls FD	TP	AS	echn TO	ical ST		cks	0NE +/-	151	Shooti	ng By F	
		F	Min	FG	3P					PF	FD			то	ST	Blo BS	cks	+/-	1 st			57.7%
NO.	. Name	F	Min	FG M-A	3P M-A	M-A	OR	DR	тот			TP 19 2	AS			Blo	cks BA		1 st	FG%	15-26	57.79 54.59
NO. 2 4	. Name B.J. Mack		Min 25:46	FG M-A 9-16	3P M-A 1-4	M-A 0-1	OR 1	DR 5	тот 6	PF 3	FD 3	19	AS	то 1	ST 0	Blo BS 0	CKS BA	+/-	Ċ	FG% 3PT%	15-26 6-11	57.7% 54.5% 100%
NO. 2 4	. Name B.J. Mack Stephen Clark	F	Min 25:46 12:10 34:36	FG M-A 9-16 1-3	3P M-A 1-4 0-0	M-A 0-1 0-0	0R 1 1	DR 5 1	тот 6 2	РF 3 1	FD 3 0	19 2	AS 1	TO 1 0	ST 0 0	Blo BS 0	Cks BA 0 1	+/- -3 -5	Ċ	FG% 3PT% FT%	15-26 6-11 2-2	57.79 54.59 1009 55.29
NO. 2 4 10	. Name B.J. Mack Stephen Clark Myles Stute	F	Min 25:46 12:10 34:36 28:40	FG M-A 9-16 1-3 7-11	3P M-A 1-4 0-0 5-6	M-A 0-1 0-0 2-2	OR 1 1 3	DR 5 1 2	тот 6 2 5	PF 3 1 3	FD 3 0 2	19 2 21	AS 1 1 0	TO 1 0 1	ST 0 0 0	Blo BS 0 0 0	0 1 0	+/- -3 -5 5	Ċ	FG% 3PT% FT% ³ FG%	15-26 6-11 2-2 16-29	57.79 54.59 1009 55.29 40.09
NO. 2 4 10 5	Name B.J. Mack Stephen Clark Myles Stute Meechie Johnson	F	Min 25:46 12:10 34:36 28:40	FG M-A 9-16 1-3 7-11 4-8	3P M-A 1-4 0-0 5-6 1-4	M-A 0-1 0-0 2-2 2-2	OR 1 3 0	DR 5 1 2 4	тот 6 2 5 4	PF 3 1 3 1	FD 3 0 2 1	19 2 21 11	AS 1 1 0 5	TO 1 0 1 4	ST 0 0 0	Blo BS 0 0 0 0	0 0 0 0 0	+/- -3 -5 5 -7	2 ⁿ	FG% 3PT% FT% ¹ FG% 3PT%	15-26 6-11 2-2 16-29 4-10	57.7% 54.5% 100% 55.2% 40.0% 83.3%
NO. 2 4 10 5 55	. Name B.J. Mack Stephen Clark Myles Stute Meechie Johnson Ta'lon Cooper	F	Min 25:46 12:10 34:36 28:40 31:16	FG M-A 9-16 1-3 7-11 4-8 5-8	3P M-A 1-4 0-0 5-6 1-4 2-4	M-A 0-1 0-0 2-2 2-2 0-0	OR 1 1 3 0 0	DR 5 1 2 4 2	тот 6 2 5 4 2	PF 3 1 3 1 2	FD 3 0 2 1	19 2 21 11 12	AS 1 1 0 5 7	TO 1 0 1 4 0	ST 0 0 0 0	Blo BS 0 0 0 0 0	0 8A 0 1 0 0 0 0	+/- -3 -5 5 -7 0	2 ⁿ	FG% 3PT% FT% ¹ FG% 3PT% FT%	15-26 6-11 2-2 16-29 4-10 5-6	57.79 54.59 1009 55.29 40.09 83.39 56.49
NO. 2 4 10 5 55 1	Name B.J. Mack Stephen Clark Myles Stute Meechie Johnson Ta'lon Cooper Jacobi Wright Zachary Davis	F	Min 25:46 12:10 34:36 28:40 31:16 22:13	FG M-A 9-16 1-3 7-11 4-8 5-8 4-7	3P M-A 1-4 0-0 5-6 1-4 2-4 1-2	M-A 0-1 0-0 2-2 2-2 2-2 0-0 3-3	OR 1 3 0 0 0	DR 5 1 2 4 2 1	тот 6 2 5 4 2 1	PF 3 1 3 1 2 2	FD 3 0 2 1 1 2	19 2 21 11 12 12	AS 1 1 0 5 7 0	TO 1 0 1 4 0 2	ST 0 0 0 0 0 1	Blo BS 0 0 0 0 0 0 0	0 BA 0 1 0 0 0 0 0	+/- -3 -5 5 -7 0 8	2 ⁿ	FG% 3PT% FT% FG% 3PT% FT%	15-26 6-11 2-2 16-29 4-10 5-6 31-55	57.79 54.59 1009 55.29 40.09 83.39 56.49 47.69
NO 2 4 10 5 55 1 12	Name B.J. Mack Stephen Clark Myles Stute Meechie Johnson Ta'lon Cooper Jacobi Wright Zachary Davis	F	Min 25:46 12:10 34:36 28:40 31:16 22:13 17:31	FG M-A 9-16 1-3 7-11 4-8 5-8 4-7 0-1	3P M-A 1-4 0-0 5-6 1-4 2-4 1-2 0-1	M-A 0-1 0-0 2-2 2-2 2-2 0-0 3-3 0-0	0R 1 3 0 0 0 0 0	DR 5 1 2 4 2 1 0	TOT 6 2 5 4 2 1 0	PF 3 1 3 1 2 2 1	FD 3 0 2 1 1 2 1	19 2 21 11 12 12 0	AS 1 1 0 5 7 0 0	TO 1 0 1 4 0 2 0	ST 0 0 0 0 1 1	Blo BS 0 0 0 0 0 0 0 1	0 BA 0 1 0 0 0 0 0 0	+/- -3 -5 5 -7 0 8 4	2 ⁿ	FG% 3PT% FT% 3PT% FT% FG% 3PT% FT%	15-26 6-11 2-2 16-29 4-10 5-6 31-55 10-21 7-8	57.79 54.59 1009 55.29 40.09 83.39 56.49 47.69 87.59
NO. 2 4 10 5 55 1 12 15	Name B.J. Mack Stephen Clark Myles Stute Meechie Johnson Ta'lon Cooper Jacobi Wright Zachary Davis Morris Ugusuk Berjamin Bosmans- Verdonk	F	Min 25:46 12:10 34:36 28:40 31:16 22:13 17:31 12:24	FG M-A 9-16 1-3 7-11 4-8 5-8 4-7 0-1 0-0	3P M-A 1-4 0-0 5-6 1-4 2-4 1-2 0-1 0-0	M-A 0-1 0-0 2-2 2-2 0-0 3-3 0-0 0-0	OR 1 1 3 0 0 0 0 0 0	DR 5 1 2 4 2 1 0 1	TOT 6 2 5 4 2 1 0 1	PF 3 1 3 1 2 2 1 1	FD 3 0 2 1 1 2 1 2 1 0	19 2 21 11 12 12 0 0	AS 1 1 0 5 7 0 0 2	TO 1 0 1 4 0 2 0 1	ST 0 0 0 0 1 1 0	Blo BS 0 0 0 0 0 0 1 1	Cks BA 0 1 0 0 0 0 0 0 0	+/- -3 -5 5 -7 0 8 4 3	2 ⁿ	FG% 3PT% FT% 3PT% FT% FG% 3PT% FT%	15-26 6-11 2-2 16-29 4-10 5-6 31-55 10-21 7-8	57.79 54.59 1009 55.29 40.09 83.39 56.49 47.69 87.59
NO 2 4 10 5 55 1 12 15 31	Name B.J. Mack Stephen Clark Myles Stute Meechie Johnson Ta'ton Cooper Jacobi Wright Zachary Davis Morris Ugusuk Benjamin Bosmans- Verdonk m	F	Min 25:46 12:10 34:36 28:40 31:16 22:13 17:31 12:24	FG M-A 9-16 1-3 7-11 4-8 5-8 4-7 0-1 0-0	3P M-A 1-4 0-0 5-6 1-4 2-4 1-2 0-1 0-0 0-0	M-A 0-1 0-0 2-2 2-2 0-0 3-3 0-0 0-0 0-0 0-0	OR 1 1 3 0 0 0 0 0 0 3	DR 5 1 2 4 2 1 0 1 4	TOT 6 2 5 4 2 1 0 1 7	PF 3 1 3 1 2 2 1 1	FD 3 0 2 1 1 2 1 0 2	19 2 21 11 12 12 0 0 2	AS 1 1 0 5 7 0 0 2	TO 1 0 1 4 0 2 0 1 1 1	ST 0 0 0 0 1 1 0	Blo BS 0 0 0 0 0 0 1 1	Cks BA 0 1 0 0 0 0 0 0 0	+/- -3 -5 5 -7 0 8 4 3	2 ⁿ	FG% 3PT% FT% 3PT% FT% FG% 3PT% FT%	15-26 6-11 2-2 16-29 4-10 5-6 31-55 10-21 7-8	57.79 54.59 1009 55.29 40.09 83.39 56.49 47.69 87.59
NO. 2 4 10 5 55 1 12 15 31 Teal	Name B.J. Mack Stephen Clark Myles Stute Meechie Johnson Ta'ton Cooper Jacobi Wright Zachary Davis Morris Ugusuk Benjamin Bosmans- Verdonk m	F	Min 25:46 12:10 34:36 28:40 31:16 22:13 17:31 12:24	FG M-A 9-16 1-3 7-11 4-8 5-8 4-7 0-1 0-0 1-1	3P M-A 1-4 0-0 5-6 1-4 2-4 1-2 0-1 0-0 0-0	M-A 0-1 0-0 2-2 2-2 0-0 3-3 0-0 0-0 0-0 0-0	0R 1 1 3 0 0 0 0 0 0 0 0 0 3 0	DR 5 1 2 4 2 1 0 1 4 2 2 2	TOT 6 2 5 4 2 1 0 1 7 2	PF 3 1 3 1 2 2 1 1 1 2	FD 3 0 2 1 1 2 1 0 2	19 2 21 11 12 12 0 0 2 0	AS 1 1 1 0 5 7 0 0 2 0 16	TO 1 1 1 4 0 2 0 1 1 1 0 10	ST 0 0 0 0 1 1 1 0 0 0	Blo BS 0 0 0 0 0 0 0 1 1 1 0	Cks BA 0 1 0 0 0 0 0 0 0 0 0 0 1	+/- -3 -5 5 -7 0 8 4 3 5	2 ⁿ	FG% 3PT% FT% 3PT% FT% FG% 3PT% FT%	15-26 6-11 2-2 16-29 4-10 5-6 31-55 10-21 7-8	57.79 54.59 1009 55.29 40.09 83.39 56.49 47.69 87.59
NO. 2 4 10 5 55 1 12 15 31 Teal	Name B.J. Mack Stephen Clark Myles Stute Meechie Johnson Ta'ton Cooper Jacobi Wright Zachary Davis Morris Ugusuk Benjamin Bosmans- Verdonk m	F	Min 25:46 12:10 34:36 28:40 31:16 22:13 17:31 12:24	FG M-A 9-16 1-3 7-11 4-8 5-8 4-7 0-1 0-0 1-1 31-55	3P M-A 1-4 0-0 5-6 1-4 2-4 1-2 0-1 0-0 0-0 0-0 5 10-21	M-A 0-1 0-0 2-2 2-2 0-0 3-3 0-0 0-0 0-0 0-0 7-8	0R 1 1 3 0 0 0 0 0 0 0 0 0 3 0	DR 5 1 2 4 2 1 0 1 4 2 2 22	TOT 6 2 5 4 2 1 0 1 7 2 30	PF 3 1 3 1 2 2 1 1 2 16	FD 3 0 2 1 1 2 1 0 2 12 12	19 2 21 11 12 12 0 0 2 79	AS 1 1 1 0 5 7 0 0 2 0 16 Te	TO 1 0 1 4 0 2 0 1 1 1 0 10 echn	ST 0 0 0 0 1 1 1 0 0 2 2	Blo BS 0 0 0 0 0 0 0 1 1 1 0 7 Foul	CKS BA 0 1 0 0 0 0 0 0 0 0 0 0 0 0 0 0 0	+/- -3 -5 5 -7 0 8 4 3 5	2 ⁿ	FG% 3PT% FT% 3PT% FT% FG% 3PT% FT%	15-26 6-11 2-2 16-29 4-10 5-6 31-55 10-21 7-8	57.79 54.59 1009 55.29 40.09 83.39 56.49 47.69 87.59
NO. 2 4 10 5 55 1 12 15 31 Tear Tota	Name B.J. Mack Stephen Clark Myles Stute Meachie Johnson Ta'hon Cooper Jacobi Wright Zachary Davis Morris Ugusuk Benjamin Bosmans- Verdonk m	F G G	Min 25:46 12:10 34:36 28:40 31:16 22:13 17:31 12:24 15:24 USC	FG M-A 9-16 1-3 7-11 4-8 5-8 4-7 0-1 0-0 1-1 31-55	3P M-A 1-4 0-0 5-6 1-4 2-4 1-2 0-1 0-0 0-0 5 10-21 Points	M-A 0-1 0-0 2-2 2-2 0-0 3-3 0-0 0-0 0-0 0-0 7-8	0R 1 1 3 0 0 0 0 0 0 0 0 0 3 0	DR 5 1 2 4 2 1 0 1 4 2 22 22 VT	TOT 6 2 5 4 2 1 0 1 7 2 30 US	PF 3 1 3 1 2 2 1 1 2 1 1 2 16	FD 3 0 2 1 1 2 1 0 2 12 12	19 2 21 11 12 12 0 0 2 79	AS 1 1 1 0 5 7 0 0 2 0 16 Te	TO 1 0 1 4 0 2 0 1 1 0 10 echn	ST 0 0 0 0 1 1 0 0 2 ical	Blo BS 0 0 0 0 0 0 1 1 1 0 2 Foul	CKS BA 0 1 0 0 0 0 0 0 0 0 0 0 0 0 0 0	+/- -3 -5 5 -7 0 8 4 3 5	2 ⁿ	FG% 3PT% FT% 3PT% FT% FG% 3PT% FT%	15-26 6-11 2-2 16-29 4-10 5-6 31-55 10-21 7-8	57.79 54.59 1009 55.29 40.09 83.39 56.49 47.69 87.59
NO. 2 4 10 5 55 1 12 15 31 Tear Tota Bigg	Name B.J. Mack Stephen Clark Myles Stute Mecchie Johnson Ta'on Cooper Jacobi Wright Zachary Davis Morris Ugusuk Benjamin Bosmans- Verdont m M	F F G G 3) 1	Min 25:46 12:10 34:36 28:40 31:16 22:13 17:31 12:24 15:24 USC	FG M-A 9-16 1-3 7-11 4-8 5-8 4-7 0-1 0-0 1-1 31-55	3P M-A 1-4 0-0 5-6 1-4 2-4 1-2 0-1 0-0 0-0 0-0 5 10-21	M-A 0-1 0-0 2-2 2-2 0-0 3-3 0-0 0-0 0-0 0-0 7-8	0R 1 1 3 0 0 0 0 0 0 0 0 0 3 0	DR 5 1 2 4 2 1 0 1 4 2 2 22	TOT 6 2 5 4 2 1 0 1 7 2 30	PF 3 1 2 2 1 2 1 2 1 2 1 2 1 2 1 2 1 2 1 2 1 2 1 2 1 2 1 2 1 2 1 1 2 2 1 1 1 2 2 1 1 1 2 2 1 1 1 1 1 1 1 1 1 1 1 1 1	FD 3 0 2 1 1 2 1 0 2 12 12	19 2 21 11 12 12 0 0 2 79	AS 1 1 1 0 5 7 0 0 2 0 16 Te	TO 1 0 1 4 0 2 0 1 1 1 0 10 echn	ST 0 0 0 0 1 1 0 0 2 ical	Blo BS 0 0 0 0 0 0 0 1 1 1 0 7 Foul	CKS BA 0 1 0 0 0 0 0 0 0 0 0 0 0 0 0 0	+/- -3 -5 5 -7 0 8 4 3 5	2 ⁿ	FG% 3PT% FT% 3PT% FT% FG% 3PT% FT%	15-26 6-11 2-2 16-29 4-10 5-6 31-55 10-21 7-8	57.79 54.59 1009 55.29 40.09 83.39 56.49 47.69 87.59
NO. 2 4 10 5 55 1 12 15 31 Teal Tota Bigg Bes	Name B.J. Mack B.J. Mack Stephen Clark Myles Stute Meschie Johnson Ta'hon Cooper Jacobi Wright Zachary Davis Morris Ugusuk Berjamin Bosmans- Verdonk m als yest lead 5(1*16:1 t Scoring Run 5(1*16:1)	F F G G 3) 1	Min 25:46 12:10 34:36 28:40 31:16 22:13 17:31 12:24 15:24 USC 0 (1 st 5	FG M-A 9-16 1-3 7-11 4-8 5-8 4-7 0-1 0-0 1-1 31-55 24) 	3P M-A 1-4 0-0 5-6 1-4 2-4 1-2 0-1 0-0 0-0 5 10-21 Points Turnov	M-A 0-1 0-0 2-2 2-2 2-2 0-0 3-3 3-3 0-0 0-0 0-0 0-0 0-0 7-8 7-8	OR 1 1 3 0 0 0 0 0 3 0 8	DR 5 1 2 4 2 1 0 1 4 2 2 2 2 2 2 2 7 1 1	TOT 6 2 5 4 2 5 4 2 1 0 1 7 7 2 30 US 7	PF 3 1 3 1 2 2 1 1 2 1 1 2 1 1 2 1 1 2 1 1 2 1 1 2 1 1 2 1 1 2 1 1 2 1 1 2 1 1 2 1 1 1 2 2 1 1 1 2 2 1 1 1 2 2 1 1 1 2 2 1 1 1 2 2 1 1 1 2 2 1 1 1 2 2 1 1 1 2 2 1 1 1 2 2 1 1 1 2 2 1 1 1 2 2 1 1 1 2 2 1 1 1 2 2 1 1 1 2 2 1 1 1 2 2 1 1 1 2 2 1 1 1 2 2 1 1 2 2 1 1 2 2 1 1 2 2 1 1 2 2 1 1 2 2 1 1 2 2 1 1 2 2 1 1 2 2 1 1 2 2 1 1 2 2 1 1 2 2 1 1 2 2 1 1 2 2 1 1 1 2 2 1 1 2 2 1 1 2 2 1 1 2 2 1 1 1 2 2 1 1 1 2 2 1 1 1 2 1 1 1 1 1 2 1 1 1 1 1 1 1 1 1 1 1 1 1	FD 3 0 2 1 1 2 1 0 2 12 12	19 2 21 11 12 12 0 2 0 79	AS 1 1 1 0 5 7 0 0 2 0 16 Te	TO 1 0 1 4 0 2 0 1 1 0 10 echn	ST 0 0 0 1 1 1 0 0 2 iical	Blo BS 0 0 0 0 0 0 1 1 1 0 2 Foul	CKS BA 0 1 0 0 0 0 0 0 0 0 0 0 0 0 0 0	+/- -3 -5 5 -7 0 8 4 3 5	2 ⁿ	FG% 3PT% FT% 3PT% FT% FG% 3PT% FT%	15-26 6-11 2-2 16-29 4-10 5-6 31-55 10-21 7-8	57.79 54.59 1009 55.29 40.09 83.39 56.49 47.69 87.59
NO. 2 4 10 5 55 1 12 15 31 Tean Tota Bigg Bess Lead Time	Name B.J. Mack B.J. Mack Stephen Clark Myles Stute Meschie Johnson Ta'hon Cooper Jacobi Wright Zachary Davis Morris Ugusuk Benjamin Bosmans- Verdonk m ats Person for the state of the sta	F F G G 3) 1 3) 1	Min 25:46 12:10 34:36 28:40 31:16 22:13 17:31 12:24 15:24 USC 0 (1 st 5	FG M-A 9-16 1-3 7-11 4-8 5-8 4-7 0-1 0-0 1-1 31-55 224 200	3P M-A 1-4 0-0 5-6 1-4 2-4 1-2 0-1 0-0 0-0 5 10-21 Points Turnov Paint	M-A 0-1 0-0 0-0 2-2 2-2 0-0 3-3 0-0	OR 1 1 3 0 0 0 0 0 3 0 8	DR 5 1 2 4 2 1 0 1 4 2 2 2 2 2 2 VT 36	TOT 6 2 5 4 2 1 0 1 7 2 30 US 7 36	PF 3 1 3 1 2 2 1 1 2 16 6 6 6 6 6 6 6 6 6 6 6 6	FD 3 0 2 1 1 2 1 0 2 12 12 Per	19 2 21 11 12 0 0 2 0 79 iod	AS 1 1 1 0 5 7 0 0 2 0 16 Te by Pe 1st	TO 1 0 1 4 0 2 0 1 1 0 10 echnological 2n	ST 0 0 0 0 1 1 0 0 2 iical 3 5	Blo BS 0 0 0 0 0 0 0 1 1 1 0 2 Foul	CKS BA 0 1 0 0 0 0 0 0 0 0 0 0 0 0 0 0	+/- -3 -5 5 -7 0 8 4 3 5	2 ⁿ	FG% 3PT% FT% 3PT% FT% FG% 3PT% FT%	15-26 6-11 2-2 16-29 4-10 5-6 31-55 10-21 7-8	eriod 57.79 1009 55.29 40.09 83.39 56.49 87.59 87.59 ounds: 0,

GAME 4: WOFFORD

	Official Devices of Local Control Cont																					
Official Baskeball Box Score - Final Campbell at Virginia Tech 11/520 Casetti Colseauri, Baskeball 2023 24 Mer's Baskeball																Game Du	ne: 6:00 PM ration: 1:52 ance: 5,899					
	Official													: Ted	Valen	ine, Doug S	Shows, Ant	hony Eades				
Cam	mpbell - 44 Record: 1-2 FG 3P FT Rebounds Fouls I Blocks														-							
				FG	3P	FT	Re	bou	inds	Fo	ouls	ΤР	46	то	sт	Blo	cks	+/-			ng By Pe	riod
NO	Name		Min	M-A	M-A	M-A	OR	DR	TOT	PF	FD		2	10	5	BS	BA	T /-	1 ^s	FG%	4-21	19.0%
22	Laurynas Vaistaras	F	16:07	0-6	0-3	3-4	1	4	5	3	2	3	1	1	0	0	1	-13		3PT%	1-8	12.5%
0	Gediminas Mokseckas	G	25:38	2-5	1-3	0-0	1	1	2	1	0	5	2	2	0	0	0	-20		FT%	7-8	87.5%
1	Tasos Cook	G	13:41	1-2	1-1	0-0	0	1	1	0	0	3	0	2	0	0	1	-12	2 ⁿ	d FG%	10-30	33.3%
10	Mason Grant	G	18:54	0-4	0-0	0-0	1	2	3	3	0	0	0	1	0	2	0	-17		3PT%	4-11	36.4%
30	Anthony Dell'Orso	G	38:33	2-13	1-3	1-3	2	6	8	0	3	6	4	5	0	0	1	-14		FT%	4-8	50%
2	Colby Duggan		16:11	1-2	1-2	0-0	0	1	1	2	0	3	1	0	0	0	0	1	GI	/ FG%	14-51	27.5%
13	Jasin Sinani		26:30	2-5	1-3	0-0	2	3	5	1	0	5	0	0	0	1	0	-6		3PT%	5-19	26.3%
35	Alex Kotov		23:53	2-6	0-1	5-6	1	3	4	1	3	9	2	2	3	0	0	-3		FT%	11-16	68.8%
5	Elijah Walsh		20:33	4-8	0-3	2-3	3	3	6	2	3	10	0	1	1	0	0	4		Dead I	Ball Rebo	unds: 3, 0
Tea	n						3	0	3			0		2								
Tota	ls			14-51	5-19	11-16	14	24	38	13	11	44	10	16	4	3	3	-16				
													T	echn	ical	Fou	ls::N	ONE				
Virgi	nia Tech - 60		Re	cord: 2-	1																	
				FG	3P	FT	Re	ebou	unds	Fo	ouls	ΤР		то	OT	Blo	ocks			Shootir	ng By Pe	riod
NO	Name		Min	M-A	M-A	M-A	OR	DR	тот	PF	FD	11	AS	10	51	BS	BA	+/-	1 ⁵	FG%	10-28	35.7%
31	Robbie Beran	F	27:49	2-5	0-2	2-2	0	3	3	1	1	6	1	0	2	2	1	15		3PT%	1-11	9.1%

NO.	Name	Min	M-A	M-A	M-A	OR	DR	тот	PF	FD					BS	BA		1 st FG%	10-28	35.7%
31	Robbie Beran I	27:49	2-5	0-2	2-2	0	3	3	1	1	6	1	0	2	2	1	15	3PT%	1-11	9.1%
15	Lynn Kidd C	24:48	9-12	0-0	6-7	5	10	15	2	4	24	1	2	0	0	0	11	FT%	5-6	83.3%
0	Hunter Cattoor 0	35:01	4-11	4-9	0-0	0	4	4	0	2	12	0	0	0	0	0	15	2 nd FG%	12-30	40.0%
2	MJ Collins 0	32:44	2-10	0-3	0-0	0	3	3	0	0	4	4	1	2	1	0	17	3PT%	3-8	37.5%
3	Sean Pedulla 0	25:50	2-9	0-3	1-2	0	2	2	4	3	5	5	1	2	0	1	17	FT%	7-9	77.8%
4	Mekhi Long	13:05	0-2	0-0	1-2	1	1	2	2	2	1	0	1	0	0	0	1	GM FG%	22-58	37.9%
34	Mylyjael Poteat	14:18	3-4	0-0	2-2	2	1	3	1	1	8	0	1	0	0	1	5	3PT%	4-19	21.1%
13	Jaydon Young	12:15	0-4	0-2	0-0	0	0	0	0	0	0	1	0	0	0	0	0	FT%	12-15	80.0%
10	Brandon Rechsteiner	14:10	0-1	0-0	0-0	0	0	0	1	0	0	2	0	0	0	0	-1	Dead	Ball Rebo	ounds: 6, 0
Tear	n					1	1	2			0		1							
			00.50	4.40	10.15	0	0.5	0.4		40	00		-	•	•	0	4.0			

4-19 12-15 9 25 34 11 13 60 14 7 6 3 3 16 Technical Fouls::NONE

	CU	Hokies							
D:			Points from	CU	Hokies	Period by	/ Per	iod Se	corina
		19 (2 nd 15:05)	Turnovers	9	12		1st	2nd	TOT
Best Scoring Run	7(2 nd 13:10)	10(1 st 13:45)	Paint	18	30		40	-	
Lead Changes		0	Second Chance	14	11	CU	16	28	44
Times Tied		1	Fast Breaks	4	6	Hokies	26	34	60
Time with Lead	00:00	37:52	Bench	27	9	nukles	20	34	00

NC	A A)						11/1			I Colis 4 Men				g, Va.									
									023-2	4 WICH	15 Da	skeit	-aii				Offic	ials: i	Raymie	Styon	s, Justin P	orterfield,	Chase Sh
Noffo	ord - 76				ord: 2																		
					FG	3P	FT	Re	bou	nds	Fo		тр	AS	то	ст	Blo	cks	+/-		Shooti	ng By Pe	eriod
	Name				M-A	M-A	M-A	OR	DR	тот	PF			ç	.0	5	BS	BA		1 st	FG%	13-26	50.0%
14	Kyler Filewich		22:		2-5	0-0	4-7	6	4	10	2	5	8	1	3	0	0	0	-15		3PT%	6-14	42.99
0	Jackson Sivill				5-11	3-8	0-0	0	2	2	3	1	13	3	2	0	2	1	-22		FT%	1-1	1009
2	Dillon Bailey	C	3 23:	:43	4-7	2-4	2-2	0	1	1	2	4	12	0	2	0	0	1	-15	2nd	FG%	13-35	37.19
5	Chase Martin	C			0-3	0-1	0-0	0	3	3	2	1	0	1	2	0	0	0	-16		3PT%	7-17	41.29
10	Corey Tripp	0			5-12	3-8	1-2	1	4	5	3	3	14	2	3	0	0	0	-20		FT%	10-15	66.79
11	Quentin Meza	L	21:		2-5	2-4	2-2	0	0	0	0	3	8	1	1	0	0	0	-8	GN	FG%	26-61	42.69
32	Jeremy Loren		23:		2-5	0-1	2-3	1	2	3	2	3	6	1	2	1	2	1	-10		3PT%	13-31	41.99
1	Chase Cormie		18:		4-7	3-4	0-0	0	1	1	1	0	11	2	0	2	0	0	-4		FT%	11-16	68.89
24	Belal El Shake	ery	15:	:10	2-6	0-1	0-0	1	0	1	5	0	4	2	0	0	0	1	0		Dead	Ball Rebo	unds: 2,
Tear	n							1	1	2			0		0								
Tota	ls			2	26-61	13-31	11-16	10	18	28	20	20	76	13	15	3	4	4	-22				
/irgiı	nia Tech - 98		1	Reco	FG	-1 3P	FT	D,	hou	inds	Ee	uls		1	1	1	Pla	cks	1		Shooti	ng By Pe	riod
NO	Name		14	lin	M-A	M-A	M-A			TOT		FD	TP	AS	то	ST	BS	BA	+/-	1st		14-31	45.29
31	Robbie Beran		= 23		1-3	0-1	1-2	0	4	4	4	1	3	1	3	1	3	0	19		3PT%	6-11	54.59
	Lynn Kidd	(:55	6-8	0-0	8-8	2	5	7	1	5	20	3	0	0	1	0	16		FT%	9-9	1009
0	Hunter Cattoo			:48	5-8	4-7	3-3	0	2	2	2	3	17	3	2	1	0	0	25	200	FG%	19-27	70.49
2	MJ Collins	0	3 26:	:23	2-5	0-0	2-2	0	3	3	1	3	6	3	0	0	0	1	13	-	3PT%	4-9	44.49
3	Sean Pedulla	c	3 23:	:01	9-16	0-0	1-2	1	4	5	2	2	19	2	1	0	0	3	16		FT%	13-17	76.59
4	Mekhi Long		18:	:08	2-5	0-2	2-2	0	3	3	5	1	6	1	2	1	0	0	8	GN	FG%	33-58	56.99
34	Mylyjael Potea	at	14:	:19	2-3	0-0	0-0	3	2	5	2	1	4	2	2	1	0	0	9		ЗРТ%	10-20	50.09
23	Tyler Nickel		22:	:19	3-3	3-3	5-7	1	0	1	2	4	14	2	0	2	0	0	4		FT%	22-26	84.69
10	Brandon Rech	nsteiner	15:	:32	2-4	2-4	0-0	0	1	1	0	0	6	2	0	0	0	0	14	_	Dead	Ball Rebo	unds: 2,
13	Jaydon Young	3	03:	:57	0-1	0-1	0-0	0	1	1	1	0	0	1	0	0	0	0	-6				
11	John Camden		03:	:13	1-2	1-2	0-0	0	1	1	0	0	3	0	0	0	0	0	-8				
Tear	n							2	1	3			0		1								
Tota	lls			3	33-58	10-20	22-26	9	27	36	20	20	98	20	11	6	4	4	22				
					_									Te	chn	ical	Foul	s::N	ONE				
D:-	and load	WOF		okies	-	Points	from	ľ		Hol	kies	P	erio	d bv	Per	iod	Scor	ing					
		- ()		2 nd 3:	/	Turnov	/ers		7	2	23	It			1st			DT					
	Scoring Run	9(2 nd 0:29)	12(2	2 nd 3::	37)	Paint			24		4	It	wo	E	33	43		6					
1 000	0					C					0	11	vv U	/F									

Official Basketball Box Score - Final Wofford at Virginia Tech Game Time: 5:01 PM Game Duration: 1:59

Biggest lead									
55			Turnovers	7	23		1st	2nd	TOT
Best Scoring Run	9(2 nd 0:29)	12(2nd 3:37)	Paint	24	44			-	70
Lead Changes		0	Second Chance	14	18	WOF	33	43	76
Times Tied		0	Fast Breaks	1	19	Hokies	43	55	98
Time with Lead	00:00	39:00	Bench	29	33	nokies	43	55	98

GAME 6: IOWA STATE

GAME 5: BOISE STATE

NC	ZAA.						Bois	l Bask se St Farm F 2023-2	at V	Virg	inia Lake	Te Buer	ch	a, Fla.		0	ficials	: Do	in Sim	ions Chan	Game Du Attend	me: 8:00 PM iration: 2:00 lance: 2,459 Nomi Kidwa
Boise	St 75		Re	cord: 2-	2																	
				FG	3P	FT	Re	bour	nds	Fo	uls			-		Blo	cks			Shooti	ng By Pe	eriod
NO.	Name		Min	M-A	M-A	M-A	OR	DR	тот	PF	FD	TP	AS	то	ST	BS	BA	+/-	1 ⁵	FG%	17-35	48.6%
2	Tyson Degenhart	F	36:26	5-7	0-1	8-9	3	5	8	2	10	18	2	0	0	2	0	-1		3PT%	5-12	41.7%
31	Cam Martin	F	27:13	2-6	0-1	4-4	1	3	4	2	4	8	1	3	1	0	1	-7		FT%	2-4	50%
11	Chibuzo Aabo	G	36:07	6-12	3-8	0-0	1	8	9	4	1	15	1	2	0	0	0	-2	2 ⁿ	d FG%	10-22	45.5%
12	Max Rice	G	33:39	5-12	2-7	0-0	0	5	5	3	1	12	2	6	0	0	0	-3	-	3PT%	3-9	33.3%
15	Jace Whiting	G	19:16	2-4	0-0	0-0	0	1	1	1	0	4	0	1	2	0	1	-1		FT%	11-12	91.7%
0	Roddie Anderson III		13:08	1-5	1-2	0-0	0	1	1	3	0	3	2	1	0	0	1	-5	GI	M FG%	27-57	47.4%
1	O'Mar Stanley		25:34	5-9	2-2	1-3	1	2	3	2	3	13	2	1	0	0	1	-8		3PT%	8-21	38.1%
5	RJ Keene		06:08	1-2	0-0	0-0	1	1	2	2	0	2	0	0	0	1	0	-5		FT%	13-16	81.3%
3	Kobe Young		01:32	0-0	0-0	0-0	0	0	0	1	0	0	0	0	0	0	0	-1	-	Dead	Ball Rebo	unds: 1. 0
13	Andrew Meadow		00:57	0-0	0-0	0-0	0	1	1	0	0	0	0	0	0	0	0	-2				
Tear	n		1				1	0	1			0		2								
Tota	ls			27-57	8-21	13-16	8	27	35	21	19	75	10	16	3	3	4	-7				
	nia Tech - 82																					
				FG	3P	FT		bou		Fo		тр	AS	то	ST	Blo		+/-	Γ		ng By Pe	
NO.	Name		Min	FG M-A	3P M-A	M-A	OR	DR	тот	PF	FD	ΤР	AS	то	ST	BS	ва	+/-	1 ^s	FG%	14-29	48.3%
NO. 31	Robbie Beran	F	Min 28:22	FG M-A 1-3	3P M-A 0-0	M-A 2-2	OR 0	DR 3	тот 3	PF 4	FD 1	4	1	1	1	BS 2	ва 1	-5	15	FG% 3PT%	14-29 4-10	48.3% 40.0%
NO. 31 15	Robbie Beran Lynn Kidd	C	Min 28:22 28:52	FG M-A 1-3 6-8	3P M-A 0-0 0-0	M-A 2-2 7-7	оя 0 1	DR 3 5	тот 3 6	PF 4 2	FD 1 6	4 19	1	1	1	BS 2 0	ва 1 0	-5 11		FG% 3PT% FT%	14-29 4-10 12-13	48.3% 40.0% 92.3%
NO. 31 15 0	Robbie Beran Lynn Kidd Hunter Cattoor	G	Min 28:22 28:52 36:51	FG M-A 1-3 6-8 5-11	3P M-A 0-0 0-0 5-10	M-A 2-2 7-7 4-5	0R 0 1 0	DR 3 5 1	тот 3 6 1	PF 4 2 3	FD 1 6 4	4 19 19	1 1	1 1 1	1 1 1	BS 2 0	BA 1 0	-5 11 13		FG% 3PT% FT% FG%	14-29 4-10 12-13 12-26	48.3% 40.0% 92.3% 46.2%
NO. 31 15 0 2	Robbie Beran Lynn Kidd Hunter Cattoor MJ Collins	G	Min 28:22 28:52 36:51 08:19	FG M-A 1-3 6-8 5-11 0-3	3P M-A 0-0 0-0 5-10 0-1	M-A 2-2 7-7 4-5 0-0	0R 1 0 0	DR 3 5 1 0	тот 3 6 1 0	PF 4 2 3 3	FD 1 6 4 0	4 19 19 0	1 1 1 0	1 1 1 0	1 1 1 0	BS 2 0 0 0	BA 1 0 0	-5 11 13 -4		FG% 3PT% FT% FG% 3PT%	14-29 4-10 12-13 12-26 3-8	48.3% 40.0% 92.3% 46.2% 37.5%
NO. 31 15 0 2 3	Robbie Beran Lynn Kidd Hunter Cattoor MJ Collins Sean Pedulla	G	Min 28:22 28:52 36:51 08:19 36:08	FG M-A 1-3 6-8 5-11 0-3 5-16	3P M-A 0-0 0-0 5-10 0-1 1-3	M-A 2-2 7-7 4-5 0-0 7-8	0R 0 1 0 0 0	DR 3 5 1 0 6	3 6 1 0 6	PF 4 2 3 3 1	FD 1 6 4 0 6	4 19 19 0 18	1 1 1 0 7	1 1 1 0 3	1 1 1 0 2	BS 2 0 0 0 0	BA 1 0 0 0 2	-5 11 13 -4 8	2 ⁿ	FG% 3PT% FT% FG% 3PT% FT%	14-29 4-10 12-13 12-26 3-8 11-14	48.3% 40.0% 92.3% 46.2% 37.5% 78.6%
NO. 31 15 0 2 3 4	Robbie Beran Lynn Kidd Hunter Cattoor MJ Collins Sean Pedulla Mekhi Long	G	Min 28:22 28:52 36:51 08:19 36:08 11:55	FG M-A 1-3 6-8 5-11 0-3 5-16 2-2	3P M-A 0-0 5-10 0-1 1-3 0-0	M-A 2-2 7-7 4-5 0-0 7-8 0-0	0R 0 1 0 0 0 1	DR 3 5 1 0 6 4	TOT 3 6 1 0 6 5	PF 4 2 3 3 1 3	FD 1 6 4 0 6 0	4 19 19 0 18 4	1 1 1 0 7	1 1 1 0 3 1	1 1 1 0 2 0	BS 2 0 0 0 0 0 0	BA 1 0 0 0 2 0	-5 11 13 -4 8 12	2 ⁿ	FG% 3PT% FT% 4 FG% 3PT% FT% M FG%	14-29 4-10 12-13 12-26 3-8 11-14 26-55	48.3% 40.0% 92.3% 46.2% 37.5% 78.6% 47.3%
NO. 31 15 0 2 3 4 23	Robbie Beran Lynn Kidd Hunter Cattoor MJ Collins Sean Pedulla Mekhi Long Tyler Nickel	G	Min 28:22 28:52 36:51 08:19 36:08 11:55 31:41	FG M-A 1-3 6-8 5-11 0-3 5-16 2-2 5-10	3P M-A 0-0 0-0 5-10 0-1 1-3 0-0 1-4	M-A 2-2 7-7 4-5 0-0 7-8 0-0 3-5	0R 0 1 0 0 0 1 1	DR 3 5 1 0 6 4 3	3 6 1 0 6 5 4	PF 4 2 3 3 1 3 0	FD 1 6 4 0 6 0 3	4 19 19 0 18 4 14	1 1 1 0 7 1 2	1 1 1 0 3 1 1	1 1 1 0 2 0 1	BS 2 0 0 0 0 0 0 1	BA 1 0 0 0 2 0 0 0	-5 11 13 -4 8 12 11	2 ⁿ	FG% 3PT% FT% 4 FG% 3PT% FT% 4 FG% 3PT%	14-29 4-10 12-13 12-26 3-8 11-14 26-55 7-18	48.3% 40.0% 92.3% 46.2% 37.5% 78.6% 47.3% 38.9%
NO 31 15 0 2 3 4 23 34	Robbie Beran Lynn Kidd Hunter Cattoor MJ Collins Sean Pedulla Mekhi Long Tyler Nickel Mylyjael Poteat	G	Min 28:22 28:52 36:51 08:19 36:08 11:55 31:41 10:51	FG M-A 1-3 6-8 5-11 0-3 5-16 2-2 5-10 2-2	3P M-A 0-0 5-10 0-1 1-3 0-0 1-4 0-0	M-A 2-2 7-7 4-5 0-0 7-8 0-0 3-5 0-0	0R 0 1 0 0 1 1 1 1	DR 3 5 1 0 6 4 3 0	3 6 1 0 6 5 4 1	PF 4 2 3 3 1 3 0 3	FD 1 6 4 0 6 0 3 0	4 19 19 0 18 4 14 4	1 1 1 0 7 1 2 1	1 1 1 0 3 1 1 0	1 1 1 2 0 1 0	BS 2 0 0 0 0 0 1 1	BA 1 0 0 2 0 0 0 0 0	-5 11 13 -4 8 12 11 -4	2 ⁿ	FG% 3PT% FT% d FG% 3PT% FT% 3PT% FT%	14-29 4-10 12-13 12-26 3-8 11-14 26-55 7-18 23-27	48.3% 40.0% 92.3% 46.2% 37.5% 78.6% 47.3% 38.9% 85.2%
NO. 31 15 0 2 3 4 23 34 10	Robbie Beran Lynn Kidd Hunter Cattoor MJ Collins Sean Pedulla Mekhi Long Tyler Nickel Mytyjael Poteat Brandon Rechsteiner	G	Min 28:22 28:52 36:51 08:19 36:08 11:55 31:41 10:51 03:52	FG M-A 1-3 6-8 5-11 0-3 5-16 2-2 5-10 2-2 5-10 2-2 0-0	3P M-A 0-0 5-10 0-1 1-3 0-0 1-4 0-0 0-0	M-A 2-2 7-7 4-5 0-0 7-8 0-0 3-5 0-0 0-0	0R 0 1 0 0 1 1 1 1 0	DR 3 5 1 0 6 4 3 0 1	TOT 3 6 1 0 6 5 4 1 1 1	PF 4 2 3 3 1 3 0 3 0 0	FD 1 6 4 0 6 0 3 0 0 0	4 19 19 0 18 4 14 4 0	1 1 1 0 7 1 2 1 0	1 1 1 3 1 1 0 0	1 1 1 0 2 0 1 0 0 1 0 0	BS 2 0 0 0 0 0 0 1 1 1 0	BA 1 0 0 2 0 0 0 0 0 0	-5 11 13 -4 8 12 11 -4 -1	2 ⁿ	FG% 3PT% FT% d FG% 3PT% FT% 3PT% FT%	14-29 4-10 12-13 12-26 3-8 11-14 26-55 7-18 23-27	48.3% 40.0% 92.3% 46.2% 37.5% 78.6% 47.3% 38.9%
NO. 31 15 0 2 3 4 23 34 10 13	Robbie Beran Lynn Kidd Hunter Cattoor MJ Collins Sean Pedulla Mekhi Long Tyler Nickel Mytyjaal Poteat Brandon Rechsteiner Jaydon Young	G	Min 28:22 28:52 36:51 08:19 36:08 11:55 31:41 10:51	FG M-A 1-3 6-8 5-11 0-3 5-16 2-2 5-10 2-2	3P M-A 0-0 5-10 0-1 1-3 0-0 1-4 0-0	M-A 2-2 7-7 4-5 0-0 7-8 0-0 3-5 0-0	0R 0 1 0 0 1 1 1 1 0 0 0	DR 3 5 1 0 6 4 3 0 1 0	TOT 3 6 1 0 6 5 4 1 1 0 0	PF 4 2 3 3 1 3 0 3	FD 1 6 4 0 6 0 3 0	4 19 19 18 4 14 4 0 0	1 1 1 0 7 1 2 1	1 1 1 0 3 1 1 0 0 0 0	1 1 1 2 0 1 0	BS 2 0 0 0 0 0 1 1	BA 1 0 0 2 0 0 0 0 0	-5 11 13 -4 8 12 11 -4	2 ⁿ	FG% 3PT% FT% d FG% 3PT% FT% 3PT% FT%	14-29 4-10 12-13 12-26 3-8 11-14 26-55 7-18 23-27	48.3% 40.0% 92.3% 46.2% 37.5% 78.6% 47.3% 38.9% 85.2%
NO. 31 15 0 2 3 4 23 34 10 13 Tear	Robbie Beran Lynn Kidd Hunter Cattoor MJ Collins Sean Pedulla Mekhi Long Tyler Nickel Mylyjael Poteat Brandon Rechsteiner Jaydon Young m	G	Min 28:22 28:52 36:51 08:19 36:08 11:55 31:41 10:51 03:52	FG M-A 1-3 6-8 5-11 0-3 5-16 2-2 5-10 2-2 0-0 0-0 0-0	3P M-A 0-0 0-0 5-10 0-1 1-3 0-0 1-4 0-0 0-0 0-0 0-0	M-A 2-2 7-7 4-5 0-0 7-8 0-0 3-5 0-0 0-0 0-0 0-0	0R 0 1 0 0 1 1 1 1 0 0 0 0	DR 3 5 1 0 6 4 3 0 1 0 1 0	TOT 3 6 1 0 6 5 4 1 1 0 1 0 1 1 0	PF 4 2 3 3 1 3 0 3 0 0 0	FD 1 6 4 0 6 0 3 0 0 0 0 0	4 19 19 0 18 4 14 4 0 0 0	1 1 1 0 7 1 2 1 0 0	1 1 1 0 3 1 1 0 0 0 0	1 1 1 0 2 0 1 0 0 0 0 0	BS 2 0 0 0 0 0 0 1 1 1 0 0	BA 1 0 0 2 0 0 0 0 0 0 0 0 0 0 0 0 0	-5 11 13 -4 8 12 11 -4 -1 -6	2 ⁿ	FG% 3PT% FT% d FG% 3PT% FT% 3PT% FT%	14-29 4-10 12-13 12-26 3-8 11-14 26-55 7-18 23-27	48.3% 40.0% 92.3% 46.2% 37.5% 78.6% 47.3% 38.9% 85.2%
NO. 31 15 0 2 3 4 23 34 10 13 Tear	Robbie Beran Lynn Kidd Hunter Cattoor MJ Collins Sean Pedulla Mekhi Long Tyler Nickel Mylyjael Poteat Brandon Rechsteiner Jaydon Young m	G	Min 28:22 28:52 36:51 08:19 36:08 11:55 31:41 10:51 03:52	FG M-A 1-3 6-8 5-11 0-3 5-16 2-2 5-10 2-2 5-10 2-2 0-0	3P M-A 0-0 5-10 0-1 1-3 0-0 1-4 0-0 0-0	M-A 2-2 7-7 4-5 0-0 7-8 0-0 3-5 0-0 0-0	0R 0 1 0 0 1 1 1 1 0 0 0	DR 3 5 1 0 6 4 3 0 1 0	TOT 3 6 1 0 6 5 4 1 1 0 0	PF 4 2 3 3 1 3 0 3 0 0 0	FD 1 6 4 0 6 0 3 0 0 0	4 19 19 18 4 14 4 0 0	1 1 1 0 7 1 2 1 0 0 0	1 1 1 0 3 1 1 0 0 0 1 9	1 1 1 0 2 0 1 0 0 0 0 0 0 0 0 0	BS 2 0 0 0 0 0 1 1 1 0 0	BA 1 0 0 0 0 0 0 0 0 0 0 0 0 0 0 0 0 0 0	-5 11 13 -4 8 12 11 -4 -1 -6 7	2 ⁿ	FG% 3PT% FT% d FG% 3PT% FT% 3PT% FT%	14-29 4-10 12-13 12-26 3-8 11-14 26-55 7-18 23-27	48.3% 40.0% 92.3% 46.2% 37.5% 78.6% 47.3% 38.9% 85.2%
NO. 31 15 0 2 3 4 23 34 10 13 Tear	Robbie Beran Lynn Kidd Hunter Cattoor MJ Collins Sean Pedulla Mekhi Long Tyler Nickel Mylyjael Poteat Brandon Rechsteiner Jaydon Young m	G	Min 28:22 28:52 36:51 08:19 36:08 11:55 31:41 10:51 03:52	FG M-A 1-3 6-8 5-11 0-3 5-16 2-2 5-10 2-2 0-0 0-0 0-0	3P M-A 0-0 0-0 5-10 0-1 1-3 0-0 1-4 0-0 0-0 0-0 0-0	M-A 2-2 7-7 4-5 0-0 7-8 0-0 3-5 0-0 0-0 0-0 0-0	0R 0 1 0 0 1 1 1 1 0 0 0 0	DR 3 5 1 0 6 4 3 0 1 0 1 0	TOT 3 6 1 0 6 5 4 1 1 0 1 0 1	PF 4 2 3 3 1 3 0 3 0 0 0	FD 1 6 4 0 6 0 3 0 0 0 0 0	4 19 19 0 18 4 14 4 0 0 0	1 1 1 0 7 1 2 1 0 0 0	1 1 1 0 3 1 1 0 0 0 1 9	1 1 1 0 2 0 1 0 0 0 0 0 0 0 0 0	BS 2 0 0 0 0 0 0 1 1 1 0 0	BA 1 0 0 0 0 0 0 0 0 0 0 0 0 0 0 0 0 0 0	-5 11 13 -4 8 12 11 -4 -1 -6 7	2 ⁿ	FG% 3PT% FT% d FG% 3PT% FT% 3PT% FT%	14-29 4-10 12-13 12-26 3-8 11-14 26-55 7-18 23-27	48.3% 40.0% 92.3% 46.2% 37.5% 78.6% 47.3% 38.9% 85.2%
NO. 31 15 0 2 3 4 23 34 10 13	Robbie Beran Lynn Kidd Hunter Cattoor MJ Collins Sean Pedulla Mekhi Long Tyler Nickel Mylyjael Poteat Brandon Rechsteiner Jaydon Young m	G	Min 28:22 28:52 36:51 08:19 36:08 11:55 31:41 10:51 03:52	FG M-A 1-3 6-8 5-11 0-3 5-16 2-2 5-10 2-2 5-10 2-2 0-0 0-0 26-55	3P M-A 0-0 5-10 0-1 1-3 0-0 1-4 0-0 0-0 0-0 0-0 7-18	M-A 2-2 7-7 4-5 0-0 7-8 0-0 3-5 0-0 0-0 0-0 0-0 23-27	0R 0 1 0 0 1 1 1 1 0 0 0 0	DR 3 5 1 0 6 4 3 0 1 0 1 24	TOT 3 6 1 0 6 5 4 1 1 0 1 28	PF 4 2 3 3 1 3 0 3 0 0 0 0 1 9	FD 1 6 4 0 6 0 3 0 0 0 0 0 0 20	4 19 0 18 4 14 4 0 0 0 82	1 1 1 0 7 1 2 1 0 0 0 1 1 4 Te	1 1 1 0 3 1 1 1 0 0 0 0 1 9 9	1 1 1 2 0 1 0 0 1 0 0 0 0 0 6 ical	BS 2 0 0 0 0 0 0 1 1 1 0 0 4 Fouls	BA 1 0 0 0 0 0 0 0 0 0 0 0 0 0	-5 11 13 -4 8 12 11 -4 -1 -6 7	2 ⁿ	FG% 3PT% FT% d FG% 3PT% FT% 3PT% FT%	14-29 4-10 12-13 12-26 3-8 11-14 26-55 7-18 23-27	48.3% 40.0% 92.3% 46.2% 37.5% 78.6% 47.3% 38.9% 85.2%
NO. 31 15 0 2 3 4 23 34 10 13 Tear Tota	Robbie Beran Lynn Kidd Hunter Cattoor MJ Collins Sean Pedula Mekhi Long Tyler Nickel Mylyjael Poteat Brandon Rechsteiner Jaydon Young n Is	GGG	Min 28:22 28:52 36:51 08:19 36:08 11:55 31:41 10:51 03:52 03:09	FG M-A 1-3 6-8 5-11 0-3 5-16 2-2 5-10 2-2 5-10 2-2 0-0 0-0 2-5 5 7	3P M-A 0-0 5-10 5-10 1-3 0-0 1-4 0-0 0-0 0-0 7-18 Points	м.а 2-2 7-7 4-5 0-0 7-8 0-0 3-5 0-0 0-0 0-0 0-0 23-27 23-27	0R 0 1 0 0 1 1 1 1 0 0 0 0	DR 3 5 1 0 6 4 3 0 1 0 1 24 BSU	TOT 3 6 1 0 6 5 4 1 1 0 1 28 VA	PF 4 2 3 1 3 1 3 0 3 0 0 0 1 9	FD 1 6 4 0 6 0 3 0 0 0 0 0 0 20	4 19 0 18 4 14 4 0 0 0 82	1 1 1 1 7 1 2 1 0 0 0 1 1 4 Te	1 1 1 1 0 3 1 1 1 0 0 0 0 1 9 9 echni	1 1 1 0 2 0 1 0 0 0 0 0 0 0 0 0 0 0 0 0	BS 2 0 0 0 0 0 0 1 1 1 0 0 4 Fouls	BA 1 0 0 0 0 0 0 0 0 0 0 0 0 0	-5 11 13 -4 8 12 11 -4 -1 -6 7	2 ⁿ	FG% 3PT% FT% d FG% 3PT% FT% 3PT% FT%	14-29 4-10 12-13 12-26 3-8 11-14 26-55 7-18 23-27	48.3% 40.0% 92.3% 46.2% 37.5% 78.6% 47.3% 38.9% 85.2%
NO. 31 15 0 2 3 4 23 34 10 13 Tear Tota Bigg	Fobbie Beran Lynn Kidd Hunter Cattoor MJ Collins Sean Pedula Mekhi Long Tyler Nickel Mytyjael Poteat Brandon Rechsteiner Jaydon Young m Is BSU gest lead 12 (1 st 16:	C G G G 29)	Min 28:22 28:52 36:51 08:19 36:08 11:55 31:41 10:51 03:52 03:09 VA 9 (2 nd (FG M-A 1-3 6-8 5-11 0-3 5-16 2-2 5-10 2-2 5-10 2-2 0-0 0-0 26-55 T ():19)	3P M-A 0-0 0-0 5-10 0-1 1-3 0-0 1-4 0-0 0-0 0-0 7-18 Points	м.а 2-2 7-7 4-5 0-0 7-8 0-0 3-5 0-0 0-0 0-0 0-0 23-27 23-27	0R 0 1 0 0 1 1 1 1 0 0 0 0	DR 3 5 1 0 6 4 3 0 1 0 1 24	TOT 3 6 1 0 6 5 4 1 0 6 5 4 1 1 28 VA	PF 4 2 3 3 1 3 0 3 0 0 0 19 19 17 7	FD 1 6 4 0 6 0 3 0 0 0 0 0 20	4 19 0 18 4 14 4 0 0 0 82	1 1 1 0 7 1 2 1 0 0 0 1 1 4 Te by P	1 1 1 0 3 1 1 0 0 0 0 1 9 9 chni erio 2n	1 1 1 2 0 1 0 0 0 0 0 0 0 0 0 0 0 0 0 0	BS 2 0 0 0 0 1 0 0 Foul: coring TOT	BA 1 0 0 0 0 0 0 0 0 0 0 0 0 0	-5 11 13 -4 8 12 11 -4 -1 -6 7	2 ⁿ	FG% 3PT% FT% d FG% 3PT% FT% 3PT% FT%	14-29 4-10 12-13 12-26 3-8 11-14 26-55 7-18 23-27	48.3% 40.0% 92.3% 46.2% 37.5% 78.6% 47.3% 38.9% 85.2%
NO. 31 15 0 2 3 4 23 34 10 13 Tear Tota Bigg	Robbie Beran Lynn Kidd Hunter Cattoor MJ Collins Sean Pedula Mekhi Long Tyler Nickel Mytyjael Poteat Brandon Rechsteiner Jaydon Young n s BSU gest lead 12 (1 st 16:	C G G G 29)	Min 28:22 28:52 36:51 08:19 36:08 11:55 31:41 10:51 03:52 03:09	FG M-A 1-3 6-8 5-11 0-3 5-16 2-2 5-10 2-2 5-10 2-2 0-0 0-0 0-0 2-55 2-55 2-55 2-55 2-	3P M-A 0-0 0-0 5-10 0-1 1-3 0-0 1-4 0-0 0-0 0-0 7-18 Points Turno Paint	м.а 2-2 7-7 4-5 0-0 7-8 0-0 3-5 0-0 0-0 0-0 0-0 23-27 23-27	0R 0 1 0 0 0 1 1 1 1 0 0 0 4	DR 3 5 1 0 6 4 3 0 1 0 1 24 BSU 11	TOT 3 6 1 0 6 5 4 1 1 0 1 28 VA	PF 4 2 3 1 3 0 0 0 19 19 17 2	FD 1 6 4 0 6 0 3 0 0 0 0 0 20	4 19 0 18 4 14 4 0 0 0 82	1 1 1 1 7 1 2 1 0 0 0 1 1 4 Te	1 1 1 1 0 3 1 1 1 0 0 0 0 1 9 9 echni	1 1 1 2 0 1 0 0 0 0 0 0 0 0 0 0 0 0 0 0	BS 2 0 0 0 0 0 0 1 1 1 0 0 4 Fouls	BA 1 0 0 0 0 0 0 0 0 0 0 0 0 0	-5 11 13 -4 8 12 11 -4 -1 -6 7	2 ⁿ	FG% 3PT% FT% d FG% 3PT% FT% 3PT% FT%	14-29 4-10 12-13 12-26 3-8 11-14 26-55 7-18 23-27	48.3% 40.0% 92.3% 46.2% 37.5% 78.6% 47.3% 38.9% 85.2%
NO. 31 15 0 2 3 4 23 34 10 13 Tear Tota Bigg Bess Lead	Fobbie Beran Lynn Kidd Hunter Cattoor MJ Collins Sean Pedula Mekhi Long Tyler Nickel Mylyjael Poteat Brandon Rechsteiner Jaydon Young n Is BSU Isoring Run 9(1 ⁴¹ 16:2	C G G G G 29) 9)	Min 28:22 28:52 36:51 08:19 36:08 11:55 31:41 10:51 03:52 03:09 VA 9 (2 nd (FG M-A 1-3 6-8 5-11 0-3 5-16 2-2 5-10 2-2 0-0 0-0 2-2 0-0 0-0 2-2 5-10 2-2 0-0 0-0 0-0 26-55	3P M-A 0-0 0-0 5-10 0-1 1-3 0-0 1-4 0-0 0-0 0-0 7-18 Points Turno Paint Secon	м.А 2-2 7-7 4-5 0-0 7-8 0-0 3-5 0-0 0-0 0-0 0-0 0-0 23-27 23-27	0R 0 1 0 0 0 1 1 1 1 0 0 0 4	DR 3 5 1 0 6 4 3 0 1 0 1 24 BSU 11 36	TOT 3 6 1 0 6 5 4 1 1 0 1 28 VA 21 33	PF 4 2 3 3 1 3 0 3 0 0 1 9 1 9 1 9 1 9 1 9 1 9 1 9 1 9 1 9	FD 1 6 4 0 6 0 3 0 0 0 0 20 Per BS	4 19 0 18 4 14 4 0 0 0 82	1 1 1 0 7 1 2 1 0 0 0 1 1 4 Te by P	1 1 1 0 3 1 1 0 0 0 0 1 9 9 chni erio 2n	1 1 1 2 0 1 0 0 0 0 0 0 0 0 0 0 0 0 0 0	BS 2 0 0 0 0 1 0 0 Foul: coring TOT	BA 1 0 0 0 0 0 0 0 0 0 0 0 0 0	-5 11 13 -4 8 12 11 -4 -1 -6 7	2 ⁿ	FG% 3PT% FT% d FG% 3PT% FT% 3PT% FT%	14-29 4-10 12-13 12-26 3-8 11-14 26-55 7-18 23-27	48.3% 40.0% 92.3% 46.2% 37.5% 78.6% 47.3% 38.9% 85.2%

owa	St 62		Re	cord: 5																		
				FG	3P	FT	Re	bour	nds	Fou	ıls	тр	AS	то	сτ	Blo	cks	+/-			ng By Pe	eriod
NO.	. Name		Min	M-A	M-A	M-A	OR	DR 1	тот	PF	FD		70	10	51	BS	BA	T /-	1 st	FG%	11-27	40.7
0	Tre King	F		3-6	0-1	4-4	1	6	7	4	3	10	1	2	1	0	1	-9		3PT%	2-9	22.2
12	Robert Jones	F	23:14	2-3	0-0	1-2	3	4	7	1	1	5	0	1	0	1	0	1		FT%	6-9	66.7
22	Milan Momcik	ovic F	35:19	7-10	3-5	4-5	1	1	2	4		21	0	2	2	0	0	-4	2nd	FG%	10-23	43.5%
3	Tamin Lipsey	G	35:37	6-13	1-3	5-8	3	2	5	2	6	18	4	5	3	0	0	-12		3PT%	3-12	25.0%
10	Keshon Gilber	rt G	30:21	1-6	0-4	1-6	0	3	3	4	3	3	4	2	2	0	0	-4		FT%	9-17	52.9
5	Curtis Jones		25:49	1-8	1-7	0-0	0	2	2	2	0	3	2	0	1	0	0	-11	GM	FG%	21-50	42.09
33	Omaha Biliew	r	04:22	0-0	0-0	0-0	0	1	1	0	0	0	0	1	0	0	0	-4		3PT%	5-21	23.89
4	Demarion Wa	tson	07:29	0-0	0-0	0-0	0	1	1	1	0	0	0	0	0	0	0	-5		FT%	15-26	57.79
1	Jackson Pave	eletzke	13:18	1-4	0-1	0-1	0	1	1	1	1	2	1	0	0	0	0	3	-	Dead I	Ball Rebo	ounds: 4
Tear	m						1	0	1			0		0								
Tota	als			21-50	5-21	15-26	9	21	30	19	18	62	12	13	9	1	1	-9				
													Te	echni	ical	Foul	s::N	ONE				
/irgi	nia Tech - 71		Re	cord: 5			D.			5-						DI	-		_	Cheeti	- P. D	and and
-				FG	3P	FT		ebou			uls	ΤР	AS	то	ST		Cks	+/-			ng By Pe	
NO.	. Name	F	Min	FG M-A	3P M-A	M-A	OR	DR	тот	PF	FD					BS	BA	+/-	1 st	FG%	13-28	46.49
NO. 31	. Name Robbie Beran		Min 15:54	FG	3P M-A 0-2	M-A 2-2		DR 1		PF 4	FD 2	4	0	0	0	BS 0	ва 0	+/- 0	1 st	FG% 3PT%	13-28 8-18	46.49 44.49
NO. 31	. Name	C	Min	FG M-A 1-4	3P M-A	M-A	оя 1	DR	тот 2	PF	FD					BS	BA	+/-	1 st	FG% 3PT% FT%	13-28	46.49 44.49 85.79
NO. 31 15	. Name Robbie Beran Lynn Kidd	C	Min 15:54 28:32 25:42	FG M-A 1-4 5-6	3P M-A 0-2 0-0	M-A 2-2 3-3	0R	1 3	тот 2 4	PF 4 2	FD 2 4	4	0 2	0	0	вs 0 0	ва 0 0	+/- 0 3	1 st 2 nd	FG% 3PT%	13-28 8-18 6-7 7-21	46.49 44.49 85.79 33.39
NO. 31 15 0	Name Robbie Beran Lynn Kidd Hunter Cattoo	r G	Min 15:54 28:32 25:42 27:46	FG M-A 1-4 5-6 4-9	3P M-A 0-2 0-0 3-7	M-A 2-2 3-3 7-8	0R 1 1 0	1 3 3 4	тот 2 4 3	PF 4 2 5	FD 2 4 3	4 13 18	0 2 1	0 3 1	0 1 1	BS 0 0	ва 0 0	+/- 0 3 5	1 st 2 nd	FG% 3PT% FT% FG%	13-28 8-18 6-7	46.49 44.49 85.79 33.39 30.09
NO. 31 15 0 2	Name Robbie Beran Lynn Kidd Hunter Cattoo MJ Collins	r G G	Min 15:54 28:32 25:42 27:46	FG M-A 1-4 5-6 4-9 1-8	3P M-A 0-2 0-0 3-7 0-3	M-A 2-2 3-3 7-8 2-2	0R 1 1 0 1	1 3 3 4	тот 2 4 3 5	PF 4 2 5 1	FD 2 4 3 1	4 13 18 4	0 2 1 3	0 3 1 2	0 1 1 4	BS 0 0 0	BA 0 0 0	+/- 0 3 5 9	1 st 2 nd	FG% 3PT% FT% FG% 3PT%	13-28 8-18 6-7 7-21 3-10	46.49 44.49 85.79 33.39 30.09 87.59
NO. 31 15 0 2 3 4	Name Robbie Beran Lynn Kidd Hunter Cattoo MJ Collins Sean Pedulla Mekhi Long	r G G	Min 15:54 28:32 25:42 27:46 32:56	FG M-A 1-4 5-6 4-9 1-8 5-9	3P M-A 0-2 0-0 3-7 0-3 5-7	M-A 2-2 3-3 7-8 2-2 2-2	0F	1 3 3 4 4	тот 2 4 3 5 4	PF 4 2 5 1 2	FD 2 4 3 1 5	4 13 18 4 17	0 2 1 3	0 3 1 2 5	0 1 1 4 1	BS 0 0 0 0 0	BA 0 0 0 0 1	+/- 0 3 5 9 14	1 st 2 nd GM	FG% 3PT% FT% FG% 3PT% FT%	13-28 8-18 6-7 7-21 3-10 14-16	46.49 44.49 85.79 33.39 30.09 87.59 40.89
NO. 31 15 0 2 3 4 34	Name Robbie Beran Lynn Kidd Hunter Cattoo MJ Collins Sean Pedulla Mekhi Long	r G G	Min 15:54 28:32 25:42 27:46 32:56 23:59	FG M-A 1-4 5-6 4-9 1-8 5-9 1-4	3P M-A 0-2 0-0 3-7 0-3 5-7 0-2	M-A 2-2 3-3 7-8 2-2 2-2 2-2 2-2	0R 1 1 0 1 0 1 0	DR 1 3 4 4 7	TOT 2 4 3 5 4 8	PF 4 2 5 1 2 2	FD 2 4 3 1 5 1	4 13 18 4 17 4	0 2 1 3 6 1	0 3 1 2 5 2	0 1 1 4 1 0	BS 0 0 0 0 0 0	BA 0 0 0 0 1 0	+/- 0 3 5 9 14 9	1 st 2 nd GM	FG% 3PT% FT% FG% 3PT% FT% FG%	13-28 8-18 6-7 7-21 3-10 14-16 20-49	46.49 44.49 85.79 33.39 30.09 87.59 40.89 39.39 87.09
NO. 31 15 0 2 3 4 34 23	Name Robbie Beran Lynn Kidd Hunter Cattoo MJ Collins Sean Pedulla Mekhi Long Mylyjael Potea	r G G G at	Min 15:54 28:32 25:42 27:46 32:56 23:59 10:57	FG M-A 1-4 5-6 4-9 1-8 5-9 1-4 0-1	3P M·A 0·2 0·0 3·7 0·3 5·7 0·2 0·2 0·0	M-A 2-2 3-3 7-8 2-2 2-2 2-2 2-2 1-2	0F	DR 1 3 4 4 7 0	TOT 2 4 3 5 4 8 2	PF 4 2 5 1 2 2 0	FD 2 4 3 1 5 1 1	4 13 18 4 17 4 1	0 2 1 3 6 1	0 3 1 2 5 2 0	0 1 1 4 1 0 0	BS 0 0 0 0 0 0 1	BA 0 0 0 0 1 0 0	+/- 0 3 5 9 14 9 6	1 st 2 nd GM	FG% 3PT% FT% 3PT% FT% FG% 3PT% FT%	13-28 8-18 6-7 7-21 3-10 14-16 20-49 11-28	46.49 44.49 85.79 33.39 30.09 87.59 40.89 39.39 87.09
NO. 31 15 0 2 3 4 34 23	Name Robbie Beran Lynn Kidd Hunter Cattoo MJ Collins Sean Pedulla Mekhi Long Mylyjael Potea Tyler Nickel Brandon Rect	r G G G at	Min 15:54 28:32 25:42 27:46 32:56 23:59 10:57 27:10	FG M-A 1-4 5-6 4-9 1-8 5-9 1-8 5-9 1-4 0-1 3-7	3P M-A 0-2 0-0 3-7 0-3 5-7 0-2 0-0 3-6	M-A 2-2 3-3 7-8 2-2 2-2 2-2 2-2 1-2 1-2	0F	DR 1 3 4 4 7 0 1	TOT 2 4 3 5 4 8 2 3	PF 4 2 5 1 2 2 0 1	FD 2 4 3 1 5 1 1 2 2	4 13 18 4 17 4 1 10	0 2 1 3 6 1 1 1	0 3 1 2 5 2 0 2	0 1 1 4 1 0 0 0	BS 0 0 0 0 0 0 1 0	BA 0 0 0 0 1 0 0 0 0	+/- 0 3 5 9 14 9 6 4	1 st 2 nd GM	FG% 3PT% FT% 3PT% FT% FG% 3PT% FT%	13-28 8-18 6-7 7-21 3-10 14-16 20-49 11-28 20-23	46.49 44.49 85.79 33.39 30.09 87.59 40.89 39.39 87.09
NO. 31 15 0 2 3 4 34 23 10	Name Robbie Beran Lynn Kidd Hunter Cattoo MJ Collins Sean Pedulla Mekhi Long Mykyjael Poter Tyler Nickel Brandon Rech m	r G G G at	Min 15:54 28:32 25:42 27:46 32:56 23:59 10:57 27:10	FG M-A 1-4 5-6 4-9 1-8 5-9 1-8 5-9 1-4 0-1 3-7 0-1	3P M-A 0-2 0-0 3-7 0-3 5-7 0-2 0-0 3-6 0-1	M-A 2-2 3-3 7-8 2-2 2-2 2-2 2-2 1-2 1-2	0F 1 1 0 1 0 1 2 2 0 0	DR 1 3 4 4 7 0 1 0	TOT 2 4 3 5 4 8 2 3 0	PF 4 2 5 1 2 2 0 1 1 1	FD 2 4 3 1 5 1 1 2 2	4 13 18 4 17 4 1 10 0	0 2 1 3 6 1 1 1	0 3 1 2 5 2 0 2 0	0 1 1 4 1 0 0 0	BS 0 0 0 0 0 0 1 0	BA 0 0 0 0 1 0 0 0 0	+/- 0 3 5 9 14 9 6 4	1 st 2 nd GM	FG% 3PT% FT% 3PT% FT% FG% 3PT% FT%	13-28 8-18 6-7 7-21 3-10 14-16 20-49 11-28 20-23	46.49 44.49 85.79 33.39 30.09 87.59 40.89 39.39 87.09
NO. 31 15 0 2 3 4 34 23 10 Tear	Name Robbie Beran Lynn Kidd Hunter Cattoo MJ Collins Sean Pedulla Mekhi Long Mykyjael Poter Tyler Nickel Brandon Rech m	r G G G at	Min 15:54 28:32 25:42 27:46 32:56 23:59 10:57 27:10	FG M-A 1-4 5-6 4-9 1-8 5-9 1-8 5-9 1-4 0-1 3-7 0-1	3P M-A 0-2 0-0 3-7 0-3 5-7 0-2 0-0 3-6 0-1	M-A 2-2 3-3 7-8 2-2 2-2 2-2 2-2 1-2 1-2 1-2 0-0	0F 1 1 0 1 0 1 2 2 0 0	2 DR 1 3 3 4 4 7 0 1 0 1 0 4	TOT 2 4 3 5 4 8 2 3 0 4	PF 4 2 5 1 2 2 0 1 1 1	FD 2 4 3 1 5 1 1 2 0	4 13 18 4 17 4 1 10 0 0	0 2 1 3 6 1 1 1 1 1 1 1 1 1 1 6	0 3 1 2 5 2 0 2 0 2 0 15	0 1 1 4 1 0 0 0 0 0 7	BS 0 0 0 0 0 0 1 0 0 1 1 0	BA 0 0 0 0 1 0 0 0 0 0 0	+/- 0 3 5 9 14 9 6 4 -5	1 st 2 nd GM	FG% 3PT% FT% 3PT% FT% FG% 3PT% FT%	13-28 8-18 6-7 7-21 3-10 14-16 20-49 11-28 20-23	46.49 44.49 85.79 33.39 30.09 87.59 40.89 39.39 87.09
NO. 31 15 0 2 3 4 34 23 10 Tear	Name Robbie Beran Lynn Kidd Hunter Cattoo MJ Collins Sean Pedulla Mekhi Long Mykyjael Poter Tyler Nickel Brandon Rech m	r G G G at	Min 15:54 28:32 25:42 27:46 32:56 23:59 10:57 27:10	FG M-A 1-4 5-6 4-9 1-8 5-9 1-4 0-1 3-7 0-1 20-49	3P M-A 0-2 0-0 3-7 0-3 5-7 0-2 0-0 3-6 0-1 11-28	M-A 2-2 3-3 7-8 2-2 2-2 2-2 1-2 1-2 1-2 1-2 0-0	он 1 1 1 0 1 0 1 0 1 2 2 0 0 8	DR 1 3 4 4 7 0 1 0 4 27	TOT 2 4 3 5 4 8 2 3 0 4 35	PF 4 2 5 1 2 2 0 1 1 1 1 8	FD 2 4 3 1 5 1 1 2 0	4 13 18 4 17 4 10 0 0 71	0 2 1 3 6 1 1 1 1 1 1 1 6 7 6 7 6 7 7 7 7	0 3 1 2 5 2 0 2 0 0 15	0 1 1 4 1 0 0 0 0 7 ical	BS 0 0 0 0 0 0 1 0 0 1 0 0 1 5 0	BA 0 0 0 0 0 1 0 0 0 0 0 0 0 1 5::N	+/- 0 3 5 9 14 9 6 4 -5 9	1 st 2 nd GM	FG% 3PT% FT% 3PT% FT% FG% 3PT% FT%	13-28 8-18 6-7 7-21 3-10 14-16 20-49 11-28 20-23	46.49 44.49 85.79 33.39 30.09 87.59 40.89 39.39 87.09
NO. 31 15 0 2 3 4 34 23 10 Tear Tota	Name Robbie Beran Lynn Kidd Hunter Cattoo MJ Collins Sean Pedulla Mekhi Long Mylyjael Potes Tyler Nickel Brandon Rech m als	r G G at Isteiner	Min 15:54 28:32 25:42 27:46 32:56 23:59 10:57 27:10 07:04	FG M-A 1-4 5-6 4-9 1-8 5-9 1-4 0-1 3-7 0-1 20-49	3P M-A 0-2 0-0 3-7 0-3 5-7 0-2 0-0 3-6 0-1 11-28 Points	M-A 2-2 3-3 7-8 2-2 2-2 1-2 1-2 1-2 1-2 0-0 5 20-23 from	он 1 1 1 0 1 0 1 0 1 2 2 0 0 8	I DR 1 3 3 4 4 7 0 1 0 1 0 4 27 ISU	TOT 2 4 3 5 4 8 2 3 0 4 35 VAT	PF 4 2 5 1 2 2 0 1 1 1 1 8	FD 2 4 3 1 5 1 1 2 0 19	4 13 18 4 17 4 10 0 0 71	0 2 1 3 6 1 1 1 1 1 1 1 6 7 6 7 6 7 7 7 7	0 3 1 2 5 2 0 2 0 0 15 echni	0 1 1 4 1 0 0 0 0 0 7 ical	BS 0 0 0 0 0 0 0 1 0 0 0 1 0 0 1 Foul	BA 0 0 0 0 0 1 0 0 0 0 0 0 0 1 5::N	+/- 0 3 5 9 14 9 6 4 -5 9	1 st 2 nd GM	FG% 3PT% FT% 3PT% FT% FG% 3PT% FT%	13-28 8-18 6-7 7-21 3-10 14-16 20-49 11-28 20-23	46.49 44.49 85.79 33.39 30.09 87.59 40.89 39.39 87.09
NO. 31 15 0 2 3 4 34 23 10 Tear Tota Bigg	Name Robbie Beran Lynn Kidd Hunter Cattoo MJ Collins Sean Pedulla Mekhi Long Mylyjael Potes Tyler Nickel Brandon Rec! m als	r G G at Isteiner 3 (1 st 18:05) 1	Min 15:54 28:32 25:42 27:46 32:56 23:59 10:57 27:10 07:04 VAT	FG M-A 1-4 5-6 4-9 1-8 5-9 1-4 0-1 3-7 0-1 20-49	3P M-A 0-2 0-0 3-7 0-3 5-7 0-2 0-0 3-6 0-1 11-28 Points Turnov	M-A 2-2 3-3 7-8 2-2 2-2 1-2 1-2 1-2 1-2 0-0 5 20-23 from	он 1 1 1 0 1 0 1 0 1 2 2 0 0 8	DR 1 3 4 4 7 0 1 0 4 27 ISU 12	TOT 2 4 3 5 4 8 2 3 0 4 35 VA1 7	PF 4 2 5 1 2 2 0 1 1 1 1 8	FD 2 4 3 1 5 1 1 2 0 19	4 13 18 4 17 4 1 10 0 71 00 71	0 2 1 3 6 1 1 1 1 1 1 1 6 7 6 7 6 7 7 7 7	0 3 1 2 5 2 0 2 0 0 15	0 1 1 4 1 0 0 0 0 0 7 ical	BS 0 0 0 0 0 0 1 0 0 1 0 0	BA 0 0 0 0 0 1 0 0 0 0 0 0 0 1 5::N	+/- 0 3 5 9 14 9 6 4 -5 9	1 st 2 nd GM	FG% 3PT% FT% 3PT% FT% FG% 3PT% FT%	13-28 8-18 6-7 7-21 3-10 14-16 20-49 11-28 20-23	46.49 44.49 85.79 33.39 30.09 87.59 40.89 39.39 87.09
NO. 31 15 0 2 3 4 34 23 10 Tear Tota Bigg Besl	Name Robbie Beran Lynn Kidd Hunter Cattoo MJ Collins Sean Pedulla Mekhi Long Mylyjael Pote Tyler Nickel Brandon Rech m als gest lead t Scoring Run	r G G at 3 (1 st 18:05) 1 9(2 nd 8:44)	Min 15:54 28:32 25:42 27:46 32:56 23:59 10:57 27:10 07:04	FG M-A 1-4 5-6 4-9 1-8 5-9 1-4 0-1 3-7 0-1 20-49	3P M-A 0-2 0-0 3-7 0-3 5-7 0-2 0-0 3-6 0-1 11-28 Points Furnov Paint	M-A 2-2 3-3 7-8 2-2 2-2 2-2 1-2 1-2 1-2 1-2 0-0 20-23 from	0 0 1 1 1 0 1 0 1 2 2 0 0 0 8 8	DR 1 3 4 7 0 1 0 4 77 ISU 12 26	TOT 2 4 3 5 4 8 2 3 0 4 35 VA1 7 16	PF 4 2 5 1 2 2 0 1 1 1 1 8	FD 2 4 3 1 5 1 1 2 0 19	4 13 18 4 17 4 1 10 0 0 71 0 0	0 2 1 3 6 1 1 1 1 1 1 1 1 6 7 6 7 7 7 7 7 7	0 3 1 2 5 2 0 2 0 0 15 echni	0 1 1 4 1 0 0 0 0 7 ical	BS 0 0 0 0 0 0 0 0 1 0 0 0 1 0 0 7 Foul	BA 0 0 0 0 0 1 0 0 0 0 0 0 0 1 5::N	+/- 0 3 5 9 14 9 6 4 -5 9	1 st 2 nd GM	FG% 3PT% FT% 3PT% FT% FG% 3PT% FT%	13-28 8-18 6-7 7-21 3-10 14-16 20-49 11-28 20-23	46.49 44.49 85.79 33.39 30.09 87.59 40.89 39.39 87.09
NO. 31 15 0 2 3 4 34 23 10 Tear Tota Bigg Best Leac	Name Robbie Beran Lynn Kidd Hurter Cattoo My J Collins Sean Pedulla Mekhi Long Mykjael Poter Tyler Nickel Brandon Rech Mykjael Poter Jer Scoring Run d Changes	r G G at <u>ISU</u> <u>3 (1st 18:05)</u> <u>9(2nd 8:44)</u> 8	Min 15:54 28:32 25:42 27:46 32:56 23:59 10:57 27:10 07:04 VAT	FG M-A 1-4 5-6 4-9 1-8 5-9 1-4 0-1 3-7 0-1 20-49 20-49	3P M-A 0-2 0-0 3-7 0-3 5-7 0-2 0-0 3-6 0-1 11-28 Points Furnov Paint Second	M-A 2-2 3-3 7-8 2-2 2-2 2-2 1-2 1-2 1-2 0-0 20-23 from rers	0 0 1 1 1 0 1 0 1 2 2 0 0 0 8 8	B DR 1 3 4 7 0 1 0 4 77 ISU 12 226 8	TOT 2 4 3 5 4 8 2 3 0 4 35 4 35 VA 1 7 16 10	PF 4 2 5 1 2 2 0 1 1 1 1 8	FD 2 4 3 1 5 1 1 2 0 19 Peri	4 13 18 4 17 4 1 10 0 0 71 0 0	0 2 1 3 6 1 1 1 1 1 1 1 1 1 7 6 7 9 7 9 7 9 9 7	0 3 1 2 5 2 0 2 0 0 15 echni eriod	0 1 1 4 1 0 0 0 0 7 ical	BS 0 0 0 0 0 0 0 1 0 0 1 0 0 1 5 Foul	BA 0 0 0 0 0 1 0 0 0 0 0 0 0 1 5::N	+/- 0 3 5 9 14 9 6 4 -5 9	1 st 2 nd GM	FG% 3PT% FT% 3PT% FT% FG% 3PT% FT%	13-28 8-18 6-7 7-21 3-10 14-16 20-49 11-28 20-23	46.49 44.49 85.79 33.39 30.09 87.59 40.89 39.39 87.09
NO. 31 15 0 2 3 4 34 23 10 Tear Tota Bigg Best Leac Time	Name Robbie Beran Lynn Kidd Hunter Cattoo MJ Collins Sean Pedulla Mekhi Long Mylyjael Pote Tyler Nickel Brandon Rech m als gest lead t Scoring Run	r G G at 3 (1 st 18:05) 1 9(2 nd 8:44)	Min 15:54 28:32 25:42 27:46 32:56 23:59 10:57 27:10 07:04 VAT	FG M-A 1-4 5-6 4-9 1-8 5-9 1-4 0-1 3-7 0-1 20-49 20-49	3P M-A 0-2 0-0 3-7 0-3 5-7 0-2 0-0 3-6 0-1 11-28 Points Furnov Paint	M-A 2-2 3-3 7-8 2-2 2-2 2-2 1-2 1-2 1-2 0-0 20-23 from rers	0 0 1 1 1 0 1 0 1 2 2 0 0 0 8 8	DR 1 3 4 7 0 1 0 4 77 ISU 12 26	TOT 2 4 3 5 4 8 2 3 0 4 35 VA1 7 16	PF 4 2 5 1 2 2 0 1 1 1 1 8	FD 2 4 3 1 5 1 1 2 0 19 Peri	4 13 18 4 17 4 1 10 0 0 71 0 0 1	0 2 1 3 6 1 1 1 1 1 1 1 1 1 7 6 7 9 7 9 7 9 7	0 3 1 2 5 2 0 2 0 0 15 echni eriod	0 1 1 4 1 0 0 0 0 7 ical	BS 0 0 0 0 0 0 0 1 0 0 1 0 0 1 5 Foul	BA 0 0 0 0 0 1 0 0 0 0 0 0 0 1 5::N	+/- 0 3 5 9 14 9 6 4 -5 9	1 st 2 nd GM	FG% 3PT% FT% 3PT% FT% FG% 3PT% FT%	13-28 8-18 6-7 7-21 3-10 14-16 20-49 11-28 20-23	46.49 44.49 85.79 33.39 30.09 87.59 40.89 39.39 87.09

Official Basketball Box Score - Final Iowa St. at Virginia Tech

Game Time: 5:30 PM Game Duration: 2:01

GAME 7: FLORIDA ATLANTIC

N	ZAA				1		la. /	Atlan Farm	sketba n tic a n Field H 3-24 Me	t Vi	rgir	nia T e Buer	ech	ia, Fla.				_		_	Game Du Attend	me: 1:00 Pf aration: 1:5 fance: 2,52
Fla. /	Mantic - 84		Rec	ord: 5-1												01	ficials	: Doug	Sirmo	ns, Byron	Jarrett, Cl	hance Moor
				FG	3P	FT	Re	bou	Inds	Fo	uls					Blo	cks			Shooti	ng By Pe	eriod
NO	Name		Min	M-A	M-A	M-A	OR	DR	тот	PF	FD	TP	AS	то	ST	BS	BA	+/-	150	FG%	13-27	48.1%
50	Vladislav Goldin	F	21:52	7-7	0-0	0-0	1	3	4	3	0	14	0	1	0	3	0	19		3PT%	3-10	30.0%
1	Johnell Davis	G	20:41	5-8	2-3	0-0	0	7	7	3	0	12	1	5	2	1	0	21		FT%	3-4	75%
12	Jalen Gaffney	G	34:11	4-7	1-2	0-0	2	4	6	0	1	9	6	0	1	0	0	37	2 ⁿⁱ	FG%	20-31	64.5%
15	Alijah Martin	G	28:17	5-9	3-4	4-4	1	7	8	0	4	17	4	2	1	0	0	30	Γ.	3PT%	6-12	50.0%
23	Brandon Weatherspoon	G	29:18	2-8	2-8	0-0	0	2	2	1	0	6	0	2	1	0	0	28		FT%	6-7	85.7%
4	Bryan Greenlee		23:43	4-6	1-2	1-1	0	5	5	3	1	10	4	2	3	0	0	16	GN	FG%	33-58	56.9%
0	Brenen Lorient		13:16	1-6	0-2	0-0	0	1	1	2	0	2	0	2	1	0	0	1		3PT%	9-22	40.9%
3	Giancarlo Rosado		12:36	2-3	0-0	1-2	1	1	2	1	1	5	1	0	0	1	0	12		FT%	9-11	81.8%
25	Tre Carroll		07:38	2-3	0-1	3-3	0	1	1	0	2	7	0	1	0	0	0	7		Dead	Ball Rebo	ounds: 1. (
5	Isaiah Gaines		04:29	1-1	0-0	0-1	0	2	2	2	1	2	0	0	1	0	0	0				
30	Leo Beath		02:36	0-0	0-0	0-0	0	1	1	0	0	0	0	0	0	0	0	0				
											-	-	~	0	0	0	0	-1				
13	Jack Johnson		01:23	0-0	0-0	0-0	0	0	0	0	0	0	0	U	U	U	0	- 1				
13 Tea			01:23	0-0	0-0	0-0	0	0	0	0	0	0	0	0	0	U	0	-1				
Tea	n		01:23		0-0 9-22	0-0 9-11				0	0		16		10	5	0	34				
	n		01:23			•••	1	0	1	Č		0	16	0 15	10	5	0					
Tea Tota	n				9-22	•••	1	0	1	Č		0	16	0 15	10	5	0	34				
Tea Tota	n Ils			33-58	9-22	•••	1	0	1 40	Č	10	0 84	16 Te	0 15 echn	10 ical	5	0 s::N	34 ONE			ng By Pe	eriod
Tea Tota /irgi	n Ils			33-58	9-22	9-11	1 6 Re	0	1 40 nds	15 For	10	0	16 Te	0 15 echn	10	5 Foul	0 s::N	34	1 st		ng By Pr 10-28	eriod 35.7%
Tea Tota /irgi	m IIS nia Tech - 50	F	Rec	33-58 cord: 5-2 FG	9-22 3P	9-11 FT	1 6 Re	0 34	1 40 nds	15 For	10 JIS	0 84	16 Te	0 15 echn	10 ical	5 Foul Blo	0 Is::N	34 ONE	1 st			
Tea Tota /irgi NO	m Ils nia Tech - 50 Name	FC	Rec	33-58 cord: 5-2 FG M-A	9-22 3P M-A	9-11 FT M-A	1 6 Re OR	0 34 bou	1 40 nds тот	15 Fou	10 JIS FD	0 84 TP	16 To AS	0 15 echn	10 ical ST	5 Foul Blo BS	0 Is::N cks BA	34 ONE +/-	1 st	FG%	10-28	35.7%
Tea Tota /irgi NO 31	n I IS nía Tech - 50 Name Robbie Beran	-	Rec Min 17:01	33-58 cord: 5-2 FG M-A 0-2	9-22 3P M-A 0-0	9-11 FT M-A 0-0	1 6 0R 1	0 34 bou DR 1	1 40 nds TOT 2	15 For PF 0	10 IIS FD	0 84 TP 0	16 To AS 1	0 15 echn TO 0	10 ical ST 2	5 Foul BIO BS 0	0 Is::N Cks BA 0	34 ONE +/-	Ĺ	FG% 3PT%	10-28 0-8	35.7% 0.0%
Tea Tota /irgi NO 31 15	n ils sia Tech - 50 Name Robbie Beran Lynn Kidd	C	Rec Min 17:01 23:02	33-58 cord: 5-2 FG M-A 0-2 4-8	9-22 3P M-A 0-0 0-0	9-11 FT M-A 0-0 1-2	1 6 0R 1 1	0 34 bou DR 1 6	1 40 nds TOT 2 7	15 PF 0 1	10 IIS FD 1 1	0 84 TP 0 9	16 To AS 1 0	0 15 echn TO 0 2	10 ical ST 2 0	5 Foul BIO BS 0 0	0 Is::N BA 0 0	34 ONE +/- -22 -36	Ĺ	FG% 3PT% FT%	10-28 0-8 4-5	35.7% 0.0% 80%
Tea Tota NO 31 15 0	n Is nia Tech - 50 Name Robbie Beran Lynn Kidd Hunter Cattoor	CG	Rec Min 17:01 23:02 30:55	33-58 cord: 5-2 FG M-A 0-2 4-8 4-13	9-22 3P M-A 0-0 0-0 0-8	9-11 FT M-A 0-0 1-2 3-3	1 6 0R 1 1 0	0 34 DR 1 6 0	1 40 nds ToT 2 7 0	15 Fot PF 0 1 2	10 FD 1 1 2	0 84 TP 0 9 11	16 To AS 1 0 0	0 15 echn 70 0 2 2	10 ical ST 2 0 0	5 Foul BS 0 0 0	0 s::N BA 0 0 1	34 ONE +/- -22 -36 -23	Ĺ	FG% 3PT% FT% FG%	10-28 0-8 4-5 10-32	35.7% 0.0% 80% 31.3%
Tea Tota /irgi 31 15 0 2	n ils nia Tech - 50 Name Robbie Beran Lynn Kidd Hunter Cattoor MJ Collins	CGG	Rec Min 17:01 23:02 30:55 18:24	33-58 FG M-A 0-2 4-8 4-13 1-6	9-22 3P M-A 0-0 0-0 0-8 0-1	9-11 FT M-A 0-0 1-2 3-3 0-0	1 6 0R 1 1 0 0	0 34 bou DR 1 6 0 0	1 40 nds ToT 2 7 0 0	15 For PF 0 1 2 0	10 IIS FD 1 1 2 2	0 84 TP 0 9 11 2	16 To AS 1 0 0 0	0 15 echn 70 0 2 2 2	10 ical ST 2 0 0 3	5 Foul BS 0 0 0 0	0 s::N BA 0 1 1	34 ONE +/- -22 -36 -23 -21	2 ⁿⁱ	FG% 3PT% FT% FG% 3PT%	10-28 0-8 4-5 10-32 2-9	35.7% 0.0% 80% 31.3% 22.2%
Tea Tota Virgi NO 31 15 0 2 3	n is is Tech - 50 Name Robbie Beran Lynn Kidd Hunter Cattoor MJ Collins Sean Podulla	CGG	Rec Min 17:01 23:02 30:55 18:24 27:02	33-58 FG M-A 0-2 4-8 4-13 1-6 5-16	9-22 3P M-A 0-0 0-0 0-8 0-1 0-4	9-11 FT M-A 0-0 1-2 3-3 0-0 1-1	1 6 0R 1 1 0 0 0	0 34 DR 1 6 0 0	1 40 nds ToT 2 7 0 0 1	15 For PF 0 1 2 0 2	10 IIS FD 1 1 2 2 1	0 84 TP 0 9 11 2 11	16 To AS 1 0 0 0 1	0 15 echn 70 2 2 2 2 2 2	10 ical ST 2 0 0 3 0	5 Foul BS 0 0 0 0 0 0 0	0 s::N BA 0 0 1 1 2	34 ONE +/- -22 -36 -23 -21 -18	2 ⁿⁱ	FG% 3PT% FT% FG% 3PT% FT%	10-28 0-8 4-5 10-32 2-9 4-8	35.7% 0.0% 80% 31.3% 22.2% 50%
Tea Tota NO 31 15 0 2 3 4	n is nia Tech - 50 Name Robbie Beran Lynn Kidd Hunter Cattoor MJ Collins Sean Pedulla Mekhi Long	CGG	Rec Min 17:01 23:02 30:55 18:24 27:02 22:59	33-58 cord: 5-2 FG M-A 0-2 4-8 4-13 1-6 5-16 1-5	9-22 3P M-A 0-0 0-0 0-8 0-1 0-4 0-0	9-11 FT M-A 0-0 1-2 3-3 0-0 1-1 0-0	1 6 0R 1 1 0 0 2	0 34 bou DR 1 6 0 0 1 7	1 40 nds ToT 2 7 0 0 1 9	15 Fot PF 0 1 2 0 2 2	10 I IS FD 1 2 2 1 1 1	0 84 TP 0 9 11 2 11 2 2 6	16 AS 1 0 0 1 1 1	0 15 echn 0 2 2 2 2 2 2 2	10 ical ST 2 0 0 3 0 0 0	5 Foul BS 0 0 0 0 0 0 0 0	0 ls::N BA 0 0 1 1 2 0	34 ONE +/- -22 -36 -23 -21 -18 -12	2 ⁿⁱ	FG% 3PT% FT% FG% 3PT% FT% FG%	10-28 0-8 4-5 10-32 2-9 4-8 20-60	35.7% 0.0% 80% 31.3% 22.2% 50% 33.3%
Tea Tota NO 31 15 0 2 3 4 23	n Is Name Robbie Beran Lynn Kidd Hunter Cattoor MJ Collins Sean Pedulla Mekhi Long Tyler Nickel	CGG	Rec Min 17:01 23:02 30:55 18:24 27:02 22:59 24:24	33-58 cord: 5-2 FG M-A 0-2 4-8 4-13 1-6 5-16 1-5 1-2	9-22 3P M-A 0-0 0-0 0-8 0-1 0-4 0-0 0-1 0-1	9-11 FT M-A 0-0 1-2 3-3 0-0 1-1 0-0 0-0 0-0	1 6 0R 1 1 0 0 2 0	0 34 bou DR 1 6 0 0 1 7 1	1 40 nds ToT 2 7 0 0 1 9 1	15 PF 0 1 2 0 2 2 1	10 IIS FD 1 1 2 1 1 1 1 1 1 1 1 1 1 1 1 1	0 84 TP 0 9 111 2 111 2 2	16 AS 1 0 0 1 1 1 1 1	0 15 echn 0 2 2 2 2 2 2 2 2 0	10 ical ST 2 0 0 3 0 0 0 0 0 0 0	5 Foul BS 0 0 0 0 0 0 0 0 0 0 0 0 0	0 cks BA 0 0 1 1 2 0 0	34 ONE +/- -22 -36 -23 -21 -18 -12 -31	2 ⁿⁱ	FG% 3PT% FT% FG% 3PT% FT% 3PT% FT%	10-28 0-8 4-5 10-32 2-9 4-8 20-60 2-17 8-13	35.7% 0.0% 80% 31.3% 22.2% 50% 33.3% 11.8% 61.5%
Tea Tota NO 31 15 0 2 3 4 23 34	n is Same Pobbie Beran Lym Kidd Hunter Cattoor MJ Collins Sean Pedulla Mekhi Long Tyler Nickel Mykjael Poteat	CGG	Rec Min 17:01 23:02 30:55 18:24 27:02 22:59 24:24 15:12	33-58 cord: 5-2 FG M-A 0-2 4-8 4-13 1-6 5-16 1-5 1-2 2-3	9-22 3P M-A 0-0 0-0 0-8 0-1 0-4 0-0 0-1 0-1 0-0	9-11 FT M-A 0-0 1-2 3-3 0-0 1-1 0-0 1-1 0-0 2-4	1 6 0R 1 1 0 0 2 0 0 0	0 34 bou DR 1 6 0 1 7 1 2	1 40 nds ToT 2 7 0 0 1 9 1 2	15 For PF 0 1 2 0 2 1 0 2 1 0	10 JIS FD 1 1 2 2 1 1 1 4	0 84 TP 0 9 11 2 11 2 2 6	16 To AS 1 0 0 1 1 1 1 1 1	0 15 echn 0 2 2 2 2 2 2 2 0 1	10 ical ST 2 0 0 3 0 0 0 0 1	5 Foul BIO BS 0 0 0 0 0 0 0 0 0 0 0 0 0 0 0 0 0 0	0 cks BA 0 0 1 1 2 0 0 0 0 0 0	+/- -22 -36 -23 -21 -18 -12 -31 2	2 ⁿⁱ	FG% 3PT% FT% FG% 3PT% FT% 3PT% FT%	10-28 0-8 4-5 10-32 2-9 4-8 20-60 2-17 8-13	35.7% 0.0% 80% 31.3% 22.2% 50% 33.3% 11.8% 61.5%
Tea Tota 7irgi 31 15 0 2 3 4 23 34 10	n Is Name Robbie Beran Lynn Kidd Hunter Cattoor Mu J Collins Sean Pedulla Mekhi Long Tyler Nicka Mykjale Poteat Brandon Rechsteiner	CGG	Rec Min 17:01 23:02 30:55 18:24 27:02 22:59 24:24 15:12 09:14	33-58 FG M-A 0-2 4-8 4-13 1-6 5-16 1-5 1-2 2-3 1-2	9-22 3P M-A 0-0 0-0 0-8 0-1 0-4 0-0 0-1 0-0 1-1	9-11 FT M-A 0-0 1-2 3-3 0-0 1-1 0-0 1-1 0-0 2-4 0-1	1 6 0R 1 1 0 0 0 0 0 0 0 0 0	0 34 bou DR 1 6 0 0 1 7 1 2 0	1 40 nds TOT 2 7 0 0 0 1 9 1 2 0	15 For PF 0 1 2 0 2 1 0 1 1 0 1 1	10 IIS FD 1 1 2 2 1 1 1 4 1	0 84 TP 0 9 111 2 11 2 6 3	16 Te AS 1 0 0 1 1 1 1 1 1 1	0 15 echn 0 2 2 2 2 2 2 0 1 1	10 ical ST 2 0 0 3 0 0 0 0 0 0 1 0	5 Foul Blo Bs 0 0 0 0 0 0 0 0 0 0 0 0 0 0 0 0 0 0	0 cks BA 0 1 1 2 0 0 0 0 0 0 0 0 0 0 0 0 0	+/- -22 -36 -23 -21 -18 -12 -31 2 -6	2 ⁿⁱ	FG% 3PT% FT% FG% 3PT% FT% 3PT% FT%	10-28 0-8 4-5 10-32 2-9 4-8 20-60 2-17 8-13	35.7% 0.0% 80% 31.3% 22.2% 50% 33.3% 11.8% 61.5%
Tea Tota NO 31 15 0 2 3 4 23 34 10 13	n is nia Tech - 50 Name Robbie Beran Lynn Kidd Hurter Cattoor MJ Collins Sean Poculia Mekhi Long Tyler Nickel Mylyjael Poteat Brandon Rechsteiner Brandon Rechsteiner	CGG	Rec Min 17:01 23:02 30:55 18:24 27:02 22:59 24:24 15:12 09:14 05:32	33-58 FG M-A 0-2 4-8 4-13 1-6 5-16 1-5 1-2 2-3 1-2 2-3 1-2 0-1	9-22 3P M-A 0-0 0-0 0-8 0-1 0-4 0-0 0-1 0-0 1-1 0-0 1-1 0-1	9-11 FT M-A 0-0 1-2 3-3 0-0 1-1 0-0 0-0 2-4 0-1 0-0	1 6 0R 1 1 0 0 0 0 0 0 0 0 0 0 0	0 34 bou DR 1 6 0 0 1 7 1 2 0 0	1 40 nds TOT 2 7 0 0 0 1 9 9 1 2 0 0 0	15 For PF 0 1 2 2 1 0 1 1 1 1	10 IIS FD 1 1 2 1 1 1 1 1 1 1 1 1 1 1 1 1	0 84 TP 0 9 11 2 11 2 11 2 6 3 0	16 Te AS 1 0 0 0 1 1 1 1 1 1 1 1 1	0 15 echn 0 2 2 2 2 2 2 2 2 2 0 1 1 1 1	10 ical ST 2 0 0 3 0 0 0 0 0 0 0 0 1 0 0 0	5 Foul BIO BS 0 0 0 0 0 0 0 0 0 0 0 0 0 0 0 0 0 0	0 cks BA 0 0 1 1 2 0 0 0 0 0 1 1 2 0 0 0 1 1 2 0 0 1 1 2 0 0 1 1 2 0 0 1 1 1 2 0 0 1 1 1 1 1 1 1 1 1 1 1 1 1	+/- -22 -36 -23 -21 -18 -12 -31 2 -6 -3	2 ⁿⁱ	FG% 3PT% FT% FG% 3PT% FT% 3PT% FT%	10-28 0-8 4-5 10-32 2-9 4-8 20-60 2-17 8-13	35.7% 0.0% 80% 31.3% 22.2% 50% 33.3% 11.8% 61.5%
Tea Tota NO 31 15 0 2 3 4 23 34 10 13 11	n is contractions of the second of the seco	CGG	Rec Min 17:01 23:02 30:55 18:24 27:02 22:59 24:24 15:12 09:14 05:32 04:29	33-58 FG M-A 0-2 4-8 4-13 1-6 5-16 1-5 1-2 2-3 1-2 0-1 1-2	9-22 3P M-A 0-0 0-0 0-0 0-8 0-1 0-4 0-0 0-1 0-0 1-1 0-0 1-1 1-1	9-11 FT M-A 0-0 1-2 3-3 0-0 1-1 0-0 0-0 2-4 0-1 0-0 0-0 0-0 0-0	1 6 0R 1 1 0 0 0 0 0 0 0 0 0 0 0 0 0 0	0 34 bou DR 1 6 0 0 1 7 1 2 0 0 0 0	1 40 nds TOT 2 7 0 0 0 1 9 9 1 2 0 0 0 0 0 0 0 0	15 Foi PF 0 1 2 0 2 1 0 1 1 0 1 1 0 1 0 1 0 1 0 1 0 1 0 1 0 0 1 0 0 1 0 0 0 1 0 0 0 0 0 0 0 0 0 0 0 0 0	10 JIS FD 1 1 2 2 1 1 1 4 1 0 0	0 84 TP 0 9 11 2 11 2 6 3 0 3	16 16 16 1 0 0 0 1 1 1 1 1 1 1 0 0 0 1 1 1 1 0 0 0 0 1 1 1 0 0 0 0 1 1 0 0 0 0 1 1 0 0 0 0 1 1 0 0 0 0 1 1 1 0 0 0 0 1 1 1 1 1 1 1 1 1 1 1 1 1	0 15 echn 0 2 2 2 2 2 2 2 2 0 1 1 1 1 1	10 ical ST 2 0 0 3 0 0 0 0 0 1 0 0 0 0 0 0 0 0 0 0 0	5 Foul BIO BS 0 0 0 0 0 0 0 0 0 0 0 0 0 0 0 0 0 0	0 s::N BA 0 0 1 1 2 0 0 0 0 0 0 1 0 0 0 1 0 0 0 1 0 0 0 1 0 0 0 1 0 0 0 0 0 0 0 0 0 0 0 0 0	+/- -22 -36 -23 -21 -18 -12 -31 2 -6 -3 0	2 ⁿⁱ	FG% 3PT% FT% FG% 3PT% FT% 3PT% FT%	10-28 0-8 4-5 10-32 2-9 4-8 20-60 2-17 8-13	35.7% 0.0% 80% 31.3% 22.2% 50% 33.3% 11.8%

20-60 2-17 8-13 9 20 29 10 15 50 8 14 6 0 5 -34 Technical Fouls::NONE

							100	micai	i ouis
	FAU	VAT	Points from	EAU	VAT				
Biggest lead	38 (2 nd 0:51)	0 (1 St 00.00)				Period	by Pe	eriod S	coring
				23	11		1st	2nd	TOT
Best Scoring Run	19(2 nd 16:31)	7(2 nd 14:44)	Paint	48	32			50	
Lead Changes	0	1	Second Chance	12	6	FAU	32	52	84
Times Tied	2		Fast Breaks	16	2	VAT	24	26	50
Time with Lead	37:51	00:00	Bench	26	17	VAI	24	20	50
Game Notes: FAU #15 Ali	iah Martin named M	lost Outstanding F	laver •						

GAME 8: AUBURN

NC44							ginia /29/23	ketbal a Tec 3 Nevill 24 Me	h at	t Au	iburn					c	Official	s: Don Daily, Ba		dance: 9
'irginia Tech - 57		Re	cord: 5-						_											
			FG	3P	FT		bou		Fou		ΤР	AS	то	sт	Blo		+/-		ng By Pe	eriod
NO. Name		Min	M-A	M-A	M-A		DR		PF	_		-	-	-	BS	BA		1 st FG%	7-21	33.3
23 Tyler Nickel	F	19:29	0-5	0-3	0-0	1	0	1	3	1	0	0	3	0	0	0	-24	3PT%	1-7	14.3
31 Robbie Berar	ו F	10:48	0-1	0-1	2-2	0	2	2	5	1	2	0	1	0	1	0	-5	FT%	9-14	64.3
15 Lynn Kidd	C	29:17	2-6	0-0	2-2	2	5	7	1	1	6	1	2	2	1	1	-7	2 nd FG%	7-30	23.3
0 Hunter Catto		31:57	4-11	1-6	7-9	1	5	6	3	5	16	1	3	0	0	2	-16	3PT%	5-13	38.5
3 Sean Pedulla	ı G		0-9	0-2	4-6	1	1	2	1	5	4	1	7	1	0	2	-20	FT%	14-17	82.4
4 Mekhi Long		18:23	1-2	0-0	3-5	3	4	7	5	4	5	0	2	0	0	0	-4	GM FG%	14-51	27.5
34 Mylyjael Pote		09:11	1-4	0-0	2-2	1	1	2	2	2	4	0	0	0	0	2	-9	3PT%	6-20	30.0
13 Jaydon Your		24:22	3-6	3-4	0-0	0	1	1	1	0	9	1	1	1	0	0	-4	FT%	23-31	74.2
10 Brandon Rec		12:18	1-2	0-1	0-0	1	0	1	2	0	2	2	1	0	0	0	3	Dead	Ball Rebo	ounds:
11 John Camde		15:01	2-4	2-3	3-5	2	4	6	2	2	9	1	1	1	0	0	2			
5 Patrick Wess	sler	01:32	0-1	0-0	0-0	0	1	1	0	0	0	0	0	0	0	0	-1			
Feam						5	3	8			0		0							
lotals 🛛			14-51	6-20	23-31	17	27	44	25	21	57	7	21	5	2	7	-17			
												Te	chn	ical	Foul	s::N	ONE			
uburn - 74		Re	cord: 5-	4																
				÷		_												-		
			FG	3P	FT	Re	ebou	inds	Fo	uis					Blo	cks		Shooti	na By Pe	eriod
NO. Name		Min	FG M-A	3P M-A	FT M-A		bou DR			uls FD	ΤР	AS	то	sт	Blo BS	CKS BA	+/-	Shooti 1 st FG%	ng By Pe 11-30	
	ns F										ТР 3	AS 2	то 1	ST			+/- 14			36.
		12:41	M-A	M-A	M-A	OR	DR	тот	PF	FD		-			BS	BA		1 st FG%	11-30	36. 9.
2 Jaylin Willian		12:41	M-A 1-4	M-A 0-1	м-а 1-1	оя 2	DR 3	тот 5	PF 4	FD 2	3	2	1	2	BS 0	ва 0	14	1 st FG% 3PT%	11-30 1-11	36. 9. 66.
2 Jaylin Willian 4 Johni Broom	e F	12:41 26:24	M-A 1-4 11-19	M-A 0-1 0-2	м-а 1-1 8-13	0R 2 7	DR 3 6	тот 5 13	PF 4 1	FD 2 7	3 30	2	1 2	2	вs 0 3	ва 0 1	14 12	1 st FG% 3PT% FT%	11-30 1-11 10-15 13-32	36. 9. 66. 40.6
 2 Jaylin Willian 4 Johni Broom 5 Chris Moore 	e F F ay G	12:41 26:24 19:50 21:57	M-A 1-4 11-19 0-2	M-A 0-1 0-2 0-1	M-A 1-1 8-13 0-2	0R 2 7 1	DR 3 6 0	тот 5 13 1	PF 4 1 2	FD 2 7 2	3 30 0	2 0 0	1 2 1	2 1 0	вs 0 3 1	BA 0 1	14 12 -2	1 st FG% 3PT% FT% 2 nd FG%	11-30 1-11 10-15	36. 9. 66. 40.0
 2 Jaylin Willian 4 Johni Broom 5 Chris Moore 1 Aden Hollowa 	e F F ay G s G	12:41 26:24 19:50 21:57	M-A 1-4 11-19 0-2 0-7	M-A 0-1 0-2 0-1 0-2	M-A 1-1 8-13 0-2 0-0	0R 2 7 1 0	DR 3 6 0 1	тот 5 13 1 1	PF 4 1 2 2	FD 2 7 2 0	3 30 0 0	2 0 0 2	1 2 1 1	2 1 0 3	BS 0 3 1 0	BA 0 1 1 0	14 12 -2 12	1 st FG% 3PT% FT% 2 nd FG% 3PT%	11-30 1-11 10-15 13-32 1-5	36.3 9.3 66.3 40.6 20.0 66.3
 2 Jaylin Willian 4 Johni Broom 5 Chris Moore 1 Aden Hollow 12 Denver Jone 	e F F ay G s G Mazara	12:41 26:24 19:50 21:57 24:05	M-A 1-4 11-19 0-2 0-7 1-4	M-A 0-1 0-2 0-1 0-2 0-2	M-A 1-1 8-13 0-2 0-0 6-6	OR 2 7 1 0	DR 3 6 0 1 4	тот 5 13 1 1 5	PF 4 1 2 2 0	FD 2 7 2 0 5	3 30 0 8	2 0 2 1	1 2 1 1 0	2 1 0 3 1	BS 0 3 1 0 0	BA 0 1 1 0 0	14 12 -2 12 14	1 st FG% 3PT% FT% 2 nd FG% 3PT% FT%	11-30 1-11 10-15 13-32 1-5 14-21	36.3 9.7 66.3 40.6 20.0 66.3 38.3
 2 Jaylin Willian 4 Johni Broom 5 Chris Moore 1 Aden Hollow 12 Denver Jone 10 Chad Baker- 	e F F ay G s G Mazara Ison	12:41 26:24 19:50 21:57 24:05 23:16	M-A 1-4 11-19 0-2 0-7 1-4 5-10	M-A 0-1 0-2 0-1 0-2 0-2 0-2 0-3	M-A 1-1 8-13 0-2 0-0 6-6 5-5	0R 2 7 1 0 1 2	DR 3 6 0 1 4 2	тот 5 13 1 1 5 4	PF 4 1 2 2 0 3	FD 2 7 2 0 5 3	3 30 0 8 15	2 0 0 2 1 3	1 2 1 1 0 0	2 1 0 3 1 2	BS 0 3 1 0 0 1	BA 0 1 1 0 0 0	14 12 -2 12 14 17	1 st FG% 3PT% FT% 2 nd FG% 3PT% FT% GM FG%	11-30 1-11 10-15 13-32 1-5 14-21 24-62	36.1 9.1 66.1 40.0 66.1 38.1 12.5
 2 Jaylin Willian 4 Johni Broom 5 Chris Moore 1 Aden Hollow 12 Denver Jone 10 Chad Baker- 31 Chaney John 	e F F ay G s G Mazara Ison	12:41 26:24 19:50 21:57 24:05 23:16 17:54	M-A 1-4 11-19 0-2 0-7 1-4 5-10 1-4	M-A 0-1 0-2 0-1 0-2 0-2 0-2 0-3 1-1	M-A 1-1 8-13 0-2 0-0 6-6 5-5 0-0	OR 2 7 1 0 1 2 1	DR 3 6 0 1 4 2 2	тот 5 13 1 1 5 4 3	PF 4 1 2 0 3 3	FD 2 7 2 0 5 3 1	3 30 0 8 15 3	2 0 2 1 3 1	1 2 1 1 0 0 2	2 1 0 3 1 2 0	BS 0 3 1 0 0 1 2	BA 0 1 1 0 0 0 0 0	14 12 -2 12 14 17 4	1 st FG% 3PT% FT% 2 nd FG% 3PT% FT% GM FG% 3PT% FT%	11-30 1-11 10-15 13-32 1-5 14-21 24-62 2-16 24-36	36.1 9.1 66.1 20.0 66.1 38.1 12.5 66.1
2 Jaylin Willian 4 Johni Broom 5 Chris Moore 1 Aden Hollow 12 Denver Jone 10 Chad Baker- 31 Chaney John 0 K.D. Johnsor	e F F ay G s G Mazara Ison 1 n	12:41 26:24 19:50 21:57 24:05 23:16 17:54 12:19	M-A 1-4 11-19 0-2 0-7 1-4 5-10 1-4 1-6	M-A 0-1 0-2 0-1 0-2 0-2 0-3 1-1 0-3	M-A 1-1 8-13 0-2 0-0 6-6 5-5 0-0 0-0 0-0	OR 2 7 1 0 1 2 1 0	DR 3 6 0 1 4 2 2 2 2	TOT 5 13 1 1 5 4 3 2	PF 4 1 2 0 3 3 6	FD 2 7 2 0 5 3 1 0	3 30 0 8 15 3 2	2 0 2 1 3 1 0	1 2 1 1 0 0 2 1	2 1 0 3 1 2 0 1	BS 0 3 1 0 0 1 2 0	BA 0 1 1 0 0 0 0 0 0 0	14 12 -2 12 14 17 4 10	1 st FG% 3PT% FT% 2 nd FG% 3PT% FT% GM FG% 3PT% FT%	11-30 1-11 10-15 13-32 1-5 14-21 24-62 2-16	36.1 9.1 66.1 20.0 66.1 38.1 12.5 66.1
2 Jaylin Willian 4 Johni Broom 5 Chris Moore 1 Aden Hollowa 12 Denver Jone 10 Chad Baker- 31 Chaney Johr 0 K.D. Johnsor 3 Tre Donaldso	e F F ay G s G Mazara Ison 1 n	12:41 26:24 19:50 21:57 24:05 23:16 17:54 12:19 18:23	M-A 1-4 11-19 0-2 0-7 1-4 5-10 1-4 1-6 4-6	M-A 0-1 0-2 0-2 0-2 0-2 0-3 1-1 0-3 1-1	M-A 1-1 8-13 0-2 0-0 6-6 5-5 0-0 0-0 0-0 0-0	OR 2 7 1 0 1 2 1 0 2	DR 3 6 0 1 4 2 2 2 0	TOT 5 13 1 1 5 4 3 2 2 2	PF 4 1 2 0 3 3 6 0	FD 2 7 2 0 5 3 1 0 0 0	3 30 0 8 15 3 2 9	2 0 2 1 3 1 0 3	1 2 1 1 0 2 1 0	2 1 0 3 1 2 0 1 1	BS 0 3 1 0 0 1 2 0 0	BA 0 1 1 0 0 0 0 0 0 0 0	14 12 -2 14 14 17 4 10 0	1 st FG% 3PT% FT% 2 nd FG% 3PT% FT% GM FG% 3PT% FT%	11-30 1-11 10-15 13-32 1-5 14-21 24-62 2-16 24-36	36.1 9.1 66.1 20.0 66.1 38.1 12.5 66.1
2 Jaylin Willian 4 Johni Broom 5 Chris Moore 1 Aden Hollowa 12 Derver Jone 10 Chad Baker- 31 Chaney Johr 0 K.D. Johnsor 3 Tre Donaldso 44 Dylan Cardw	e F F ay G s G Mazara Ison 1 D N ell	12:41 26:24 19:50 21:57 24:05 23:16 17:54 12:19 18:23 12:04	M-A 1-4 11-19 0-2 0-7 1-4 5-10 1-4 1-6 4-6 0-0	M-A 0-1 0-2 0-2 0-2 0-3 1-1 0-3 1-1 0-0	M-A 1-1 8-13 0-2 0-0 6-6 5-5 0-0 0-0 0-0 0-0 2-5	0R 2 7 1 0 1 2 1 0 2 0	DR 3 6 0 1 4 2 2 2 0 0 0	TOT 5 13 1 1 5 4 3 2 2 2 0	PF 4 1 2 2 0 3 3 6 0 1	FD 2 7 2 0 5 3 1 0 0 3	3 30 0 8 15 3 2 9 2	2 0 2 1 3 1 0 3 0	1 2 1 1 0 2 1 0 2 1 0 0	2 1 0 3 1 2 0 1 1 0	BS 0 3 1 0 0 1 2 0 0 0 0	BA 0 1 1 0 0 0 0 0 0 0 0 0 0	14 12 -2 12 14 17 4 10 0 4	1 st FG% 3PT% FT% 2 nd FG% 3PT% FT% GM FG% 3PT% FT%	11-30 1-11 10-15 13-32 1-5 14-21 24-62 2-16 24-36	36.1 9.1 66.1 20.0 66.1 38.1 12.5 66.1
2 Jaylin Willian 4 Johni Broom 5 Chris Moore 1 Aden Hollow 12 Denver Jone 10 Chad Baker- 31 Chaney John 0 K.D. Johnsor 3 Tre Donaldso 44 Dylan Cardw 24 Lior Berman	e F F ay G s G Mazara Isson 1 on ell a	12:41 26:24 19:50 21:57 24:05 23:16 17:54 12:19 18:23 12:04 04:47	M-A 1-4 11-19 0-2 0-7 1-4 5-10 1-4 1-6 4-6 0-0 0-0 0-0	M-A 0-1 0-2 0-2 0-2 0-3 1-1 0-3 1-1 0-0 0-0	M-A 1-1 8-13 0-2 0-0 6-6 5-5 0-0 0-0 0-0 0-0 2-5 0-0	0R 2 7 1 0 1 2 1 0 2 0 0 0	DR 3 6 0 1 4 2 2 0 0 1 1 1 1 1 2 2 0 0 1 1 1 2 2 0 0 1 1 1 2 2 0 1 1 1 2 2 0 1 1 1 2 1 1 1 1 1 1 1 1 1 1 1 1 1	TOT 5 13 1 1 5 4 3 2 2 0 1	PF 4 1 2 2 0 3 3 6 0 1 0	FD 2 7 2 0 5 3 1 0 0 3 0 0	3 30 0 8 15 3 2 9 2 0	2 0 2 1 3 1 0 3 0 0 0	1 2 1 1 0 2 1 0 0 0 0 0	2 1 3 1 2 0 1 1 0 1 0	BS 0 3 1 0 0 1 2 0 0 0 0 0 0	BA 0 1 1 0 0 0 0 0 0 0 0 0 0 0 0 0	14 12 -2 12 14 17 4 10 0 4 0	1 st FG% 3PT% FT% 2 nd FG% 3PT% FT% GM FG% 3PT% FT%	11-30 1-11 10-15 13-32 1-5 14-21 24-62 2-16 24-36	36.1 9.1 66.1 20.0 66.1 38.1 12.5 66.1
2 Jaylin Willian 4 Johni Broom 5 Chris Moore 1 Aden Hollow 12 Denver Jone 10 Chad Baker- 31 Chaney John 0 K.D. Johnsor 3 Tre Donaldso 44 Dylan Cardw 24 Lior Berman 20 Carter Sober	e F F ay G s G Mazara Isson 1 n n ell a a	12:41 26:24 19:50 21:57 24:05 23:16 17:54 12:19 18:23 12:04 04:47 01:38	M-A 1-4 11-19 0-2 0-7 1-4 5-10 1-4 1-6 4-6 0-0 0-0 0-0 0-0	M-A 0-1 0-2 0-2 0-2 0-3 1-1 0-3 1-1 0-0 0-0 0-0 0-0	M-A 1-1 8-13 0-2 0-0 6-6 5-5 0-0 0-0 0-0 2-5 0-0 0-0 0-0 0-0	0R 2 7 1 0 1 2 1 0 2 0 0 0 0	DR 3 6 0 1 4 2 2 2 0 0 1 0 1 0 1 0	TOT 5 13 1 1 5 4 3 2 2 0 1 0 1 0	PF 4 1 2 0 3 3 6 0 1 0 0 0	FD 2 7 2 0 5 3 1 0 0 3 0 0 0	3 30 0 8 15 3 2 9 2 0 0	2 0 2 1 3 1 0 3 0 0 0 0	1 2 1 1 0 2 1 0 0 0 0 0 0	2 1 0 3 1 2 0 1 1 1 0 0 1 1 0 0 0 0	BS 0 3 1 0 0 1 2 0 0 0 0 0 0 0 0 0	BA 0 1 1 0 0 0 0 0 0 0 0 0 0 0 0 0 0 0 0	14 12 -2 12 14 17 4 10 0 4 0 -1	1 st FG% 3PT% FT% 2 nd FG% 3PT% FT% GM FG% 3PT% FT%	11-30 1-11 10-15 13-32 1-5 14-21 24-62 2-16 24-36	36.1 9.1 66.1 20.0 66.1 38.1 12.5 66.1
4 Johni Broom 5 Chris Moore 1 Aden Hollow: 12 Denver Jone 10 Chad Baker- 31 Chaney John 0 K.D. Johnsor 3 Tre Donaldso 44 Dylan Cardw 24 Lior Berman 20 Carter Sober 21 Blake Musch	e F F ay G s G Mazara Isson 1 n n ell a a	12:41 26:24 19:50 21:57 24:05 23:16 17:54 12:19 18:23 12:04 04:47 01:38 01:38	M-A 1-4 11-19 0-2 0-7 1-4 5-10 1-4 1-6 4-6 0-0 0-0 0-0 0-0 0-0 0-0	M-A 0-1 0-2 0-2 0-2 0-3 1-1 0-3 1-1 0-3 1-1 0-0 0-0 0-0 0-0 0-0	M-A 1-1 8-13 0-2 0-0 6-6 5-5 0-0 0-0 0-0 2-5 0-0 0-0 2-4	0R 2 7 1 0 1 2 1 0 2 0 0 0 0 0 0 0	DR 3 6 0 1 4 2 2 0 0 1 0 0 1 0 0 0 1	TOT 5 13 1 1 5 4 3 2 2 0 1 0 0 0	PF 4 1 2 2 0 3 3 6 0 1 0 0 0 0 0 0 0 0 0 0 0 0 0 0 0 0 0	FD 2 7 2 0 5 3 1 0 0 3 0 0 2	3 30 0 8 15 3 2 9 2 0 0 2	2 0 2 1 3 1 0 3 0 0 0 0 0 0 0	1 2 1 1 0 0 2 1 0 0 0 0 0 0 0 0	2 1 0 3 1 2 0 1 1 2 0 1 1 0 0 0 0 0 0	BS 0 3 1 0 1 0 1 2 0 0 0 0 0 0 0 0 0 0 0 0 0 0 0 0 0	BA 0 1 1 0 0 0 0 0 0 0 0 0 0 0 0 0 0 0 0	14 12 -2 12 14 17 4 10 0 4 0 -1 -1 -1	1 st FG% 3PT% FT% 2 nd FG% 3PT% FT% GM FG% 3PT% FT%	11-30 1-11 10-15 13-32 1-5 14-21 24-62 2-16 24-36	36.7 9.1 66.7 40.6 20.0 66.7 38.7 12.5 66.7
2 Jaylin Willian 4 Johni Broom 5 Chris Moore 1 Aden Hollow: 10 Chad Baker- 10 Cha	e F F ay G s G Mazara Isson 1 n n ell a a	12:41 26:24 19:50 21:57 24:05 23:16 17:54 12:19 18:23 12:04 04:47 01:38 01:38 01:32	M-A 1-4 11-19 0-2 0-7 1-4 5-10 1-4 1-6 4-6 0-0 0-0 0-0 0-0 0-0 0-0 0-0 0	M-A 0-1 0-2 0-2 0-2 0-2 0-3 1-1 0-3 1-1 0-0 0-0 0-0 0-0 0-0 0-0 0-0	M-A 1-1 8-13 0-2 0-0 6-6 5-5 0-0 0-0 0-0 2-5 0-0 0-0 2-4 0-0	0R 2 7 1 0 1 2 1 0 2 0 0 0 0 0 0 0 0 0 0	DR 3 6 0 1 4 2 2 2 0 0 1 0 0 1 0 0 0 0 0 0 0 0 0 0 0 0 0	TOT 5 13 1 1 5 4 3 2 2 2 0 1 0 0 0 0 0 0 0 0	PF 4 1 2 2 0 3 3 6 0 1 0 0 0 0 0	FD 2 7 2 0 5 3 1 0 0 3 0 0 2 0	3 30 0 8 15 3 2 9 2 0 2 0 2 0	2 0 2 1 3 1 0 3 0 0 0 0 0 0 0 0	1 2 1 1 0 0 2 1 0 0 0 0 0 0 0 0 0 0 0	2 1 0 3 1 2 0 1 1 2 0 1 1 1 0 0 0 0 0 0 0 0	BS 0 3 1 0 1 2 0 1 2 0	BA 0 1 1 0 0 0 0 0 0 0 0 0 0 0 0 0 0 0 0	14 12 -2 12 14 17 4 10 0 4 0 -1 -1 -1 1	1 st FG% 3PT% FT% 2 nd FG% 3PT% FT% GM FG% 3PT% FT%	11-30 1-11 10-15 13-32 1-5 14-21 24-62 2-16 24-36	36.7 9.1 66.7 40.6 20.0 66.7 38.7 12.5 66.7
2 Jaylin Willian 4 Johni Broom 5 Chris Moore 1 Aden Hollowi 12 Derwer Jone 10 Chad Baker- 31 Chaney Johr 0 K.D. Johnson 31 Tc Donalds 44 Dylan Cardw 20 Carter Sober 21 Blake Musch 23 Addarin Scot 25 Jalen Harper Team Team	e F F ay G s G Mazara Isson 1 n n ell a a	12:41 26:24 19:50 21:57 24:05 23:16 17:54 12:19 18:23 12:04 04:47 01:38 01:38 01:32	M-A 1-4 11-19 0-2 0-7 1-4 5-10 1-4 1-6 4-6 0-0 0-0 0-0 0-0 0-0 0-0 0-0 0	M-A 0-1 0-2 0-2 0-3 1-1 0-3 1-1 0-3 1-1 0-0 0-0 0-0 0-0 0-0 0-0 0-0 0-0	M-A 1-1 8-13 0-2 0-0 6-6 5-5 0-0 0-0 0-0 2-5 0-0 0-0 2-4 0-0	0R 2 7 1 0 1 2 1 0 2 0 0 0 0 0 0 0 0 0 0 0	DR 3 6 0 1 4 2 2 2 0 0 1 0 0 0 0 0 0 2	TOT 5 13 1 1 5 4 3 2 2 0 1 0 0 0 0 0 0 0 0 0	PF 4 1 2 2 0 3 3 6 0 1 0 0 0 0 0 0 0 0 0 0 0 0 0 0 0 0 0	FD 2 7 2 0 5 3 1 0 0 3 0 0 2 0	3 30 0 8 15 3 2 9 2 0 2 0 2 0 2 0	2 0 2 1 3 1 0 3 0 0 0 0 0 0 0 0	1 2 1 1 0 0 2 1 0 0 0 0 0 0 0 0 0 0 0 0	2 1 0 3 1 2 0 1 1 2 0 1 1 1 0 0 0 0 0 0 0 0	BS 0 3 1 0 1 2 0 1 2 0	BA 0 1 1 0 0 0 0 0 0 0 0 0 0 0 0 0 0 0 0	14 12 -2 12 14 17 4 10 0 4 0 -1 -1 -1 1	1 st FG% 3PT% FT% 2 nd FG% 3PT% FT% GM FG% 3PT% FT%	11-30 1-11 10-15 13-32 1-5 14-21 24-62 2-16 24-36	36.7 9.1 66.7 40.6 20.0 66.7 38.7 12.5 66.7
2 Jaylin Willian 4 Johni Broom 5 Chris Moore 1 Aden Hollowi 12 Derwer Jone 10 Chad Baker- 31 Chaney Johr 0 K.D. Johnson 31 Tc Donalds 44 Dylan Cardw 20 Carter Sober 21 Blake Musch 23 Addarin Scot 25 Jalen Harper Team Team	e F F ay G s G Mazara Isson 1 n n ell a a	12:41 26:24 19:50 21:57 24:05 23:16 17:54 12:19 18:23 12:04 04:47 01:38 01:38 01:32	M-A 1-4 11-19 0-2 0-7 1-4 5-10 1-4 1-6 4-6 0-0 0-0 0-0 0-0 0-0 0-0 0-0	M-A 0-1 0-2 0-2 0-3 1-1 0-3 1-1 0-3 1-1 0-0 0-0 0-0 0-0 0-0 0-0 0-0 0-0	м-А 1-1 8-13 0-2 0-0 6-6 5-5 0-0 0-0 2-5 0-0 0-0 2-4 0-0 0-0 2-4 0-0 0-0	0R 2 7 1 0 1 2 1 0 2 0 0 0 0 0 0 0 0 0 0 1	DR 3 6 0 1 4 2 2 2 0 0 1 0 0 0 0 0 0 2	TOT 5 13 1 1 5 4 3 2 2 0 1 0 0 0 0 0 0 0 3	PF 4 1 2 2 0 3 3 6 0 1 0 0 0 0 0 0 0 0 0 0 0 0 0 0 0 0 0	FD 2 7 2 0 5 3 1 0 0 3 0 0 2 0 0 0 2 25	3 30 0 8 15 3 2 9 2 0 0 2 0 0 2 0 0 74	2 0 2 1 3 1 0 3 0 0 0 0 0 0 0 0 12	1 2 1 1 0 0 2 1 1 0 0 0 0 0 0 0 0 0 0 0	2 1 0 3 1 2 0 1 1 2 0 1 1 1 0 0 0 0 0 0 0 0 0 1	BS 0 3 1 0 1 0 1 2 0	BA 0 1 1 0 0 0 0 0 0 0 0 0 0 0 0 0 0 0 0	14 12 -2 12 14 17 4 10 0 4 0 -1 -1 1 1 1 1	1 st FG% 3PT% FT% 2 nd FG% 3PT% FT% GM FG% 3PT% FT%	11-30 1-11 10-15 13-32 1-5 14-21 24-62 2-16 24-36	36.7 9.1 66.7 40.6 20.0 66.7 38.7 12.5 66.7
2 Jaylin Willian 4 Johni Broom 5 Chris Moore 1 Aden Hollowi 12 Derwer Jone 10 Chad Baker- 31 Chaney Johr 0 K.D. Johnson 31 Tc Donalds 44 Dylan Cardw 20 Carter Sober 21 Blake Musch 23 Addarin Scot 25 Jalen Harper Team Team	e F F Ay G S G Mazara Isson n n ell ell t	12:41 26:24 19:50 21:57 24:05 23:16 17:54 12:19 18:23 12:04 04:47 01:38 01:32 01:32	MA 1-4 11-19 0-2 0-7 1-4 5-10 1-4 5-10 0-0 0-0 0-0 0-0 0-0 0-0 0-0	M-A 0-1 0-2 0-2 0-3 1-1 0-3 1-1 0-3 1-1 0-0 0-0 0-0 0-0 0-0 0-0 0-0 0-0	м-А 1-1 8-13 0-2 0-0 6-6 5-5 0-0 0-0 2-5 0-0 0-0 2-4 0-0 0-0 2-4 0-0 0-0	0R 2 7 1 0 1 2 1 0 2 0 0 0 0 0 0 0 0 0 0 1	DR 3 6 0 1 4 2 2 2 0 0 1 0 0 0 0 0 0 2	TOT 5 13 1 1 5 4 3 2 2 0 1 0 0 0 0 0 0 0 3	PF 4 1 2 2 0 3 3 6 0 1 0 0 0 0 0 0 0 0 0 0 0 0 0 0 0 0 0	FD 2 7 2 0 5 3 1 0 0 3 0 0 2 0 0 0 2 25	3 30 0 8 15 3 2 9 2 0 0 2 0 0 2 0 0 74	2 0 2 1 3 1 0 3 0 0 0 0 0 0 0 0 12	1 2 1 1 0 0 2 1 1 0 0 0 0 0 0 0 0 0 0 0	2 1 0 3 1 2 0 1 1 2 0 1 1 1 0 0 0 0 0 0 0 0 0 1	BS 0 3 1 0 0 0 0 0 0 0 0 0 0 0 0 0 7	BA 0 1 1 0 0 0 0 0 0 0 0 0 0 0 0 0 0 0 0	14 12 -2 12 14 17 4 10 0 4 0 -1 -1 1 1 1	1 st FG% 3PT% FT% 2 nd FG% 3PT% FT% GM FG% 3PT% FT%	11-30 1-11 10-15 13-32 1-5 14-21 24-62 2-16 24-36	36.7 9.1 66.7 40.6 20.0 66.7 38.7 12.5 66.7
2 Jaylin Willian 5 Chris Moore 5 Chris Moore 12 Aden Hollow: 12 Denver Jone 10 Chad Baker- 31 Chaney John 10 K.D. Johnsor 3 Tre Donaldsz 44 Dylan Cardw 24 Lior Berman 20 Carter Sober 21 Blake Musch 23 Addarin Scot 55 Jalen Harper Team	e F Ay G s G Mazara Ison n ell a t t	12:41 26:24 19:50 21:57 24:05 23:16 17:54 12:19 18:23 12:04 04:47 01:38 01:32 01:32 01:32	MA 1-4 11-19 0-2 0-7 1-4 5-10 1-4 5-10 0-0 0-0 0-0 0-0 0-0 0-0 0-0	M-A 0-1 0-2 0-2 0-2 0-3 1-1 0-3 1-1 0-0 0-0 0-0 0-0 0-0 0-0 0-0 2-16	м-А 1-1 8-13 0-2 0-0 6-6 5-5 0-0 0-0 2-5 0-0 0-0 2-4 0-0 0-0 2-4 0-0 0-0	0R 2 7 1 0 1 2 1 0 2 0 0 0 0 0 0 0 0 0 0 1	DR 3 6 0 1 4 2 2 2 0 0 1 0 0 0 0 0 0 2	ToT 5 13 1 1 5 4 3 2 2 0 1 5 4 3 2 2 0 1 0 0 0 0 0 0 3 40	PF 4 1 2 0 3 3 6 0 1 0 0 0 0 222	FD 2 7 2 0 5 3 1 0 0 3 0 0 2 0 0 0 2 25 Tec	3 30 0 8 15 3 2 9 2 0 0 2 0 0 2 0 0 74	2 0 2 1 3 1 0 3 0 0 0 0 0 0 0 0 0 0 0 0 0 0 0	1 2 1 1 0 0 2 1 0 0 0 0 0 0 0 0 0 0 0 0	2 1 0 3 1 2 0 1 1 2 0 1 1 1 0 0 0 0 0 0 0 0 0 0	BS 0 3 1 0 0 1 2 0 0 0 0 0 0 0 0 0 0 0 0 0 0 7	BA 0 1 1 0 0 0 0 0 0 0 0 0 0 0 0 0	14 12 -2 12 14 17 4 10 0 4 0 -1 -1 1 1 1 1	1 st FG% 3PT% FT% 2 nd FG% 3PT% FT% GM FG% 3PT% FT%	11-30 1-11 10-15 13-32 1-5 14-21 24-62 2-16 24-36	36.7 9.1 66.7 40.6 20.0 66.7 38.7 12.5 66.7
2 Jaylin Willian 5 Chris Moore 5 Chris Moore 12 Aden Hollow: 12 Denver Jone 10 Chad Baker- 31 Chaney John 10 K.D. Johnsor 3 Tre Donaldsz 44 Dylan Cardw 24 Lior Berman 20 Carter Sober 21 Blake Musch 23 Addarin Scot 55 Jalen Harper Team	e F F Ay G S G Mazara Isson n n ell ell t	12:41 26:24 19:50 21:57 24:05 23:16 17:54 12:19 18:23 12:04 04:47 01:38 01:32 01:32 01:32	MA 1-4 11-19 0-2 0-7 1-4 5-10 1-4 5-10 1-4 6 0-0 0-0 0-0 0-0 0-0 24-62	M-A 0-1 0-2 0-2 0-2 0-3 1-1 0-3 1-1 0-0 0-0 0-0 0-0 0-0 0-0 0-0 2-16	м-А 1-1 8-13 0-2 0-0 6-6 5-5 0-0 0-0 0-0 2-5 0-0 0-0 2-4 0-0 0-0 2-4 0-0 0-0 2-4 0-0 0-0 2-4 0-0 0-0 2-4 0-0 0-0 0-0 2-4 0-0 0-0 0-0 0-0 2-5 0-0 0-0 0-0 0-0 0-0 0-0 0-0 0	OR 2 7 1 0 1 2 1 0 2 0 0 0 0 0 0 0 0 0 0 1	DR 3 6 0 1 4 2 2 0 0 1 0 0 0 0 0 2 23	ToT 5 13 1 1 5 4 3 2 2 0 1 5 4 3 2 2 0 1 0 0 0 0 0 0 3 40	PF 4 1 2 2 0 3 3 6 0 1 0 0 0 0 0 2 2 1 B	FD 2 7 2 0 5 3 1 0 0 3 0 0 2 0 0 0 2 25 Tec	3 30 0 8 15 3 2 9 2 0 0 2 0 0 2 0 0 74	2 0 2 1 3 1 0 3 0 0 0 0 0 0 0 0 0 0 0 0 0 0 0	1 2 1 1 0 0 0 0 0 0 0 0 0 0 0 0 0	2 1 0 3 1 2 0 1 1 0 0 0 0 0 0 0 0 0 0 0 0 0 0 0	BS 0 3 1 0 1 2 0 0 1 2 0 0 0	BA 0 1 1 0 0 0 0 0 0 0 0 0 0 0 0 0	14 12 -2 12 14 17 4 10 0 4 0 -1 -1 1 1 1 1	1 st FG% 3PT% FT% 2 nd FG% 3PT% FT% GM FG% 3PT% FT%	11-30 1-11 10-15 13-32 1-5 14-21 24-62 2-16 24-36	36.7 9.1 66.7 40.6 20.0 66.7 38.7 12.5 66.7
2 Jaylin Willian 4 Johni Broom 5 Chris Moore 1 Aden Hollowi 12 Derwer Jone 10 Chad Baker- 31 Chaney Johr 0 K.D. Johnson 31 Tc Donalds 44 Dylan Cardw 20 Carter Sober 21 Blake Musch 23 Addarin Scot 25 Jalen Harper Team Team	e F F ay G s G Mazara son n n ell a alek t t	12:41 26:24 19:50 21:57 24:05 23:16 17:54 12:19 18:23 12:04 04:47 01:38 01:32 01:32 01:32	MA 1-4 11-19 0-2 0-7 1-4 5-10 1-4 5-10 1-4 6 0-0 0-0 0-0 0-0 0-0 0-0 0-0 24-62	M-A 0-1 0-2 0-1 0-2 0-3 1-1 0-3 1-1 0-0 0-0 0-0 0-0 0-0 0-0 0-0 2-16	м-А 1-1 8-13 0-2 0-0 6-6 5-5 0-0 0-0 0-0 2-5 0-0 0-0 2-4 0-0 0-0 2-4 0-0 0-0 2-4 0-0 0-0 2-4 0-0 0-0 2-4 0-0 0-0 0-0 2-4 0-0 0-0 0-0 0-0 2-5 0-0 0-0 0-0 0-0 0-0 0-0 0-0 0	OR 2 7 1 0 1 2 1 0 2 0 0 0 0 0 0 0 0 0 0 1	DR 3 6 0 1 4 2 2 0 0 1 0 0 0 0 2 23 VA	TOT 5 13 1 1 5 4 3 2 2 0 1 0 0 0 0 0 0 0 0 1 1 5 4 3 2 2 0 1 1 1 5 4 3 2 2 0 1 1 1 5 4 3 2 2 0 1 1 1 5 4 3 2 2 0 1 1 1 5 4 3 2 2 0 1 1 1 5 4 3 2 2 0 1 1 1 5 4 3 2 2 0 1 1 1 5 4 3 2 2 0 1 1 1 1 5 4 3 2 2 0 1 1 1 1 5 1 1 1 1 5 1 1 1 1 1 1 1 1 1 1 1 1 1	PF 4 1 2 0 3 3 6 0 1 0 0 0 0 2 2 1 B 0 0 0 0 0 0 0 0 0 0 0 0 0 0 0 0 0 0	FD 2 7 2 0 5 3 1 0 0 3 0 0 2 0 0 25 Tec Per	3 30 0 8 15 3 2 9 2 0 0 2 0 0 2 0 0 74 chni iiod	2 0 2 1 3 1 0 3 0 0 0 0 0 0 0 0 0 0 0 0 0 0 0	1 2 1 1 0 0 0 0 0 0 0 0 0 0 0 0 0	2 1 0 3 1 2 0 1 1 0 0 0 0 0 0 0 0 0 0 0 0 0	BS 0 3 1 0 3 1 0 0 1 2 0 0 0	BA 0 1 1 0 0 0 0 0 0 0 0 0 0 0 0 0	14 12 -2 12 14 17 4 10 0 4 0 -1 -1 1 1 1 1	1 st FG% 3PT% FT% 2 nd FG% 3PT% FT% GM FG% 3PT% FT%	11-30 1-11 10-15 13-32 1-5 14-21 24-62 2-16 24-36	36.7 9.1 66.7 40.6 20.0 66.7 38.7 12.5 66.7
2 Jaylin Willam 4 Johni Broom 5 Chris Moore 1 Aden Hollow 12 Derver Jone 10 Chad Baker- 11 Chaney John 0 K.D. Johnson 3 Tre DonaldsC 44 Dylan Cardw 24 Lior Berman 0 Carter Sober 23 Addarin Scot 23 Addarin Scot 23 Addarin Scot 23 Addarin Scot 25 Jalen Harper Team Totals	e F F ay G s G Mazara son n n ell a alek t t	12:41 26:24 19:50 21:57 24:05 23:16 17:54 12:19 18:23 12:04 04:47 01:38 01:32 01:32 01:32 01:32	MA 1-4 11-19 0-2 0-7 1-4 5-10 1-4 5-6 0-7 1-4 1-6 4-6 0-0 0-0 0-0 0-0 24-62 3 5:42) :15)	M-A 0-1 0-2 0-2 0-3 1-1 0-3 1-1 0-0 0-0 0-0 0-0 0-0 0-0 0-0 0-0 0-0	м-А 1-1 8-13 0-2 0-0 6-6 5-5 0-0 0-0 0-0 2-5 0-0 0-0 2-4 0-0 0-0 2-4 0-0 0-0 2-4 0-0 0-0 2-4 0-0 0-0 2-4 0-0 0-0 0-0 2-4 0-0 0-0 0-0 0-0 2-5 0-0 0-0 0-0 0-0 0-0 0-0 0-0 0	OR 2 7 1 0 1 2 1 0 2 0 0 0 0 0 0 0 1 17 17	DR 3 6 0 1 4 2 2 0 0 1 4 2 2 0 0 1 0 0 0 2 23 VA 5	TOT 5 13 1 1 5 4 3 2 2 0 1 0 0 0 0 0 0 3 40 T ALC 4 3 4 4 4 4 4 4 4 4 4 4 4 4 4	PF 4 1 2 0 3 3 6 0 1 0 0 0 0 2 2 B 0 2 2	FD 2 7 2 0 5 3 1 0 0 3 0 0 2 0 0 0 2 25 Tec	3 30 0 8 15 3 2 9 2 0 0 2 0 0 2 0 0 74 chni iiod	2 0 2 1 3 1 0 3 0 0 0 0 0 0 0 0 0 0 0 0 0 0 0	1 2 1 1 0 0 0 0 0 0 0 0 0 0 0 0 0	2 1 0 3 1 2 0 1 1 0 0 0 0 0 0 0 0 0 0 0 0 0	BS 0 3 1 0 1 2 0 0 1 2 0 0 0	BA 0 1 1 0 0 0 0 0 0 0 0 0 0 0 0 0	14 12 -2 12 14 17 4 10 0 4 0 -1 -1 1 1 1 1	1 st FG% 3PT% FT% 2 nd FG% 3PT% FT% GM FG% 3PT% FT%	11-30 1-11 10-15 13-32 1-5 14-21 24-62 2-16 24-36	36.7 9.1 66.7 40.6 20.0 66.7 38.7 12.5 66.7

GAME 10: VALPARAISO

GAME 9: LOUISVILLE

NC	ZAA.					Ĺ	oui	svil Case	sketba le at sell Coli -24 Me	Virg	gini , Blar	a Te	ch			Offic	ials: R	oger A	yen	s, Ron Groove	Game Du Attend	me: 4:00 PM uration: 2:06 dance: 8,925
Louis	ville - 68		Re	cord: 4-	4 (0-1)																	
				FG	3P	FT	Re	hou	Inds	Fo	uls	1				Bl	ocks		Iſ	Shooti	ng By P	eriod
NO.	Name		Min	M-A	M-A	M-A	OR		тот		FD	TP	AS	то	ST	BS	BA	+/-		1 st FG%	12-28	42.9%
0	Mike James	F :	33:26	4-12	2-5	0-0	2	7	9	4	2	10	4	1	1	0	0	-8		3PT%	4-10	40.0%
5	Brandon Huntley-Hatfield	F :	38:01	4-6	0-1	6-6	2	7	9	3	5	14	0	1	0	1	0	-1		FT%	3-3	100%
12	JJ Traynor	E):	27:36	3-7	1-2	1-2	2	3	5	2	1	8	0	0	0	2	0	3		2 nd FG%	11-29	37.9%
22	Tre White	G	34:18	4-10	1-4	1-1	0	3	3	1	2	10	4	3	3	1	0	1		- 3PT%	2-9	22.2%
55	Skyy Clark	G	36:10	4-12	1-4	7-8	0	2	2	4	5	16	3	3	0	0	2	1		FT%	13-15	86.7%
4	Ty-Laur Johnson		19:03	4-8	1-3	1-1	1	1	2	3	2	10	0	2	2	0	0	-10		GM FG%	23-57	40.4%
1	Curtis Williams		05:35	0-2	0-0	0-0	0	0	0	0	0	0	0	0	0	0	0	-10		3PT%	6-19	31.6%
34	Emmanuel Okorafor		01:59	0-0	0-0	0-0	0	0	0	0	0	0	0	0	0	0	0	-6		FT%	16-18	88.9%
10	Kaleb Glenn		03:52	0-0	0-0	0-0	0	0	0	4	0	0	0	1	0	0	0	-5		Dead	Ball Reb	ounds: 3.0
Tear	n	-					2	1	3			0		3								
Tota	s			23-57	6-19	16-18	9	24	33	21	17	68	11	14	6	4	2	-7				
													Te	chn	ical	For	le…N	ONF				
Virair	nia Tech - 75		Po	cord: 6-	2 (1.0)									senni	icai	100	10					
Virgi	na recit - 75		ne	FG	3P	FT	Re	hou	Inds	Fo	uls					Bl	ocks		1 6	Shooti	ng By P	eriod
NO.	Name		Min	M-A	M-A	M-A	OR		тот		FD	TP	AS	то	ST	BS	BA	+/-		1 st FG%	12-30	40.0%
23	Tyler Nickel	E.	24.48	1-6	1-6	0-0	0	2	2	2	0	3	2	0	1	1	0	5		3PT%	3-10	30.0%
31	Bobbie Beran	F	12:47	1-7	0-4	0-0	0	1	1	0	1	2	0	0	0	1	1	-12		FT%	3-4	75%
15	Lvnn Kidd	c	24:40	8-13	0-0	3-4	0	4	4	4	2	19	1	1	0	0	0	4		2nd FG%	12-25	48.0%
0	Hunter Cattoor	G	38:27	3-6	1-3	5-5	1	2	3	2	6	12	2	2	3	0	0	6		3PT%	2-10	20.0%
3	Sean Pedulla	G	26:19	2-6	0-3	4-6	1	4	5	4	4	8	4	4	0	0	0	-7		FT%	19-23	82.6%
2	MJ Collins		23:49	5-10	3-3	7-7	2	2	4	3	5	20	4	1	0	0	2	9		GM FG%	24-55	43.6%
4	Mekhi Long		27:20	1-3	0-1	2-4	2	6	8	0	2	4	1	1	2	0	0	19		3PT%	5-20	25.0%
34	Mylyjael Poteat		15:13	3-4	0-0	1-1	0	2	2	2	1	7	1	0	0	0	1	3		FT%	22-27	81.5%
10	Brandon Rechsteiner		03:31	0-0	0-0	0-0	0	0	0	0	0	0	1	0	0	0	0	11		Dead	Ball Reb	ounds: 4.0
13	Jaydon Young		03:06	0-0	0-0	0-0	0	0	0	0	0	0	0	0	0	0	0	-3				
Tean	n v	_					2	1	3			0		1								
Tota	ls			24-55	5-20	22-27	8	24	32	17	21	75	16	10	6	2	4	7				
													Te	echn	ical	Fou	Is::N	IONE				
	Cards	1	Hokie	.	-			-			_											
Diag	est lead 8 (1 st 16:32)		(2 nd 0			s from			rds I			Per	iod b	by P	erio	d So	orin	g				
	- (/	-	· · ·	<i>,</i>	Turne				7	17	_			1s	t 2	nd	TOT	-				
	Scoring Run 7(1 st 16:32)		1 (2 nd 1	7:44)	Paint				6	36		C	ards	3		37	68					
	d Changes es Tied	9				nd Cha Breaks			5 2	10	_	F		+		-		-				
-	e with Lead 19:45	ŕ	18:3	2	Fast Benc				2	5 31	-	Ho	okies	30) .	45	75					
Line	19.45	1	10.3	٤.	Delic			<u> </u>	U	31		L		1								

NCAA						Valpa 2/09/23		at Colise	/irgin sum, Bla	nia 1 acksb	Tech								ne: 12:00 uration: 1 dance: 6,
Valparaiso - 50		Re	cord: 4-	6											Offic	ials: E	Bert Smith, Tomm	y Morrisse	iy, JW Lu
			FG	3P	FT	Reb	ounds	F	ouls		AS	-		Blo	cks	,	Shooti	ng By P	eriod
NO. Name		Min	M-A	M-A	M-A	OR D	R TOT	т р	FD	TP	AS	то	ST	BS	BA	+/-	1 st FG%	9-27	33.3
1 Jerome Palm	F	13:16	0-3	0-0	0-0	0 (0 0	2	0	0	0	1	0	0	0	-1	3PT%	2-14	14.3
13 Cooper Schwieger	F	26:00	1-4	0-3	0-0	0	2 2	3	1	2	0	2	1	0	0	-30	FT%	3-4	75
0 Jaxon Edwards	G	30:26	6-10	1-4	0-1	1 4	4 5	3	2	13	0	1	1	0	0	-24	2 nd FG%	12-25	48.0
6 Darius DeAveiro	G	38:24	2-6	1-4	2-2	1 3	34	3	3	7	6	4	0	0	0	-17	3PT%	1-10	10.0
19 Isaiah Stafford	G	32:01	5-15	1-8	3-5	0 3	3 3	C	3	14	4	4	4	2	1	-11	FT%	2-4	50
4 Sherman Weatherspoon		22:15	2-6	0-4	0-0	1 (0 1	2	1	4	0	1	1	0	0	-9	GM FG%	21-52	40.4
5 Ola Ajiboye		06:54	0-1	0-0	0-0	0 0	0 0	1	0	0	0	0	1	0	0	2	3PT%	3-24	12.5
21 Kaspar Sepp		29:08	5-7	0-1	0-0	1 4	4 5	1	0	10	0	1	1	0	0	-11	FT%	5-8	62.5
3 Anthony Sciarroni		01:36	0-0	0-0	0-0	0 (0 0	C	0	0	0	0	0	0	0	-4	Dead	Ball Reb	ounds: 1
Team					4	1 1	1 2			0		0							
Totals			21-52	3-24	5-8	5 1	7 22	1	5 10	50	10	14	9	2	1	-21	i		
								- 1				[oob	, iool		Nov	ONF	1		
Virginia Tech - 71		Re	cord: 7-	3															
5			FG	3P	F	T B	ebour	nds	Foul	s				Bl	ocks		Shooti	ng By P	eriod
NO. Name		Min	M-A	M-A	M-	A OF	DR	тот	PFF	Ъ	PA	STO	SI	BS		+/-	1 st FG%	12-21	57.1
23 Tyler Nickel	F	25:43	4-7	4-7	0-	0 0	2	2	1 () 1	2 3	0	1	0	0	18	3PT%	6-12	50.04
15 Lynn Kidd	С	22:05	4-7	0-0	6-	6 1	5	6	0 4	1 1	4 1	1	0	0	0	10	FT%	7-8	87.5
0 Hunter Cattoor	G	33:26	5-9	3-6	6-	6 0	3	3	1 4	1 1	9 3	2	1	0	0	26	2 nd FG%	11-32	34.4
4 Mekhi Long	G	20:50	3-4	0-0	0-	2 4	2	6	1 2	2 6	6 2	2	1	0	0	19	3PT%	4-15	26.7
10 Brandon Rechsteiner	G	27:57	1-6	1-6	2-	2 0	1	1	1 1	1 5	5 3	3	1	0	0	18	FT%	8-10	80
31 Robbie Beran		21:13	3-6	2-4	15	2 1	3	4	1 2	2 9	9 3	3	0	1	1	7	GM FG%	23-53	43.4
2 MJ Collins		18:13	0-4	0-2	0-	0 0	1	1	1 () (0 1	2	0	0	1	0	3PT%	10-27	37.0
34 Mylyjael Poteat		13:09	3-4	0-0	0-		4	6	2 2				0	0	0	6	FT%	15-18	83.3
13 Jaydon Young		11:17	0-2	0-1	0-	0 0	3	3	1 () (0 0	1	1	0	0	-1	Dead	Ball Reb	ounds: 2
11 John Camden		02:32	0-2	0-1	0-		0	2	1 0				0	0	0	4	2.540		
5 Patrick Wessler		01:51	0-1	0-0	0-		1	2	0 0				0	0	Ő	2	1		
33 Michael Ward		00:52	0-0	0-0	0-	0 0	0	0	0 0				0	0	0	-2	1		
55 Conner Venable		00:52	0-1	0-0	0-		ō	1	0 0				0	0	0	-2	i i		
Team				· · ·		1	3	4		(0	1	1	<u>.</u>			Ì		
Totals			23-53	10-27	15-	18 13	28	41	10 1	5 7	1 1	8 15	5	1	2	21	ł		
							-	-		- 1 -		_	-	Fou		ONE	1		
Valpo		Hoki														5			
Biggest lead 1 (1 st 19:2				Point				οH	okies	P	erioc	l by F	Perio	d So					
	8) 2	5 (210 1	0:05)	Turne	overs	s	14		17			1	st 2	2nd	TOT	-			
	-	nd																	
Best Scoring Run 7(2 nd 7:30		9(2 nd 1	0:05)	Paint			24	_	22		Vain	0 2	3	27	50				
Best Scoring Run 7(2 nd 7:30 Lead Changes	2	!	0:05)	Seco	nd C	hance	3		11		Valp	D 2	23	27	50				
Best Scoring Run 7(2 nd 7:30		!			nd C					-	Valp Iokie		-	27 34	50 71	-			

GAME 11: VERMONT

NC						1	Ve	rmc 23 Ca	asketb ont al ssell Ci 23-24 N	t Vir	r gin i ım, Bla	ia Te acksb	ech	L		Offic	ials: E	ill Covi	ngton		Game Du Attend	ne: 4:05 PM ration: 1:50 ance: 4,918 Trey Styons
Verm	ont - 51		Re	ord: 8-4			-			-		_			_							
				FG	3P	FT			inds		uls	ΤР	AS	то	ST	-	cks	+/-			ng By Pe	
	Name		Min	M-A		M-A	OR	DR			FD					BS	BA		1	t FG%	7-27	25.9%
0	lleri Ayo-Faleye	F	17:32	1-4	0-0	0-0	1	1	2	3	0	2	0	1	0	2	0	-18		3PT%	2-12	16.7%
24	Matt Veretto	F	15:33	0-4	0-2	0-0	0	2	2	3	0	0	0	0	1	0	0	-1		FT%	1-3	33.3%
3	TJ Hurley	G	17:33	4-7	0-2	1-1	0	1	1	1	3	9	0	1	0	0	0	-24	2	nd FG%	14-30	46.7%
12	Shamir Bogues	G	12:08	0-1	0-0	1-2	0	3	3	0	1	1	0	2	1	0	1	-5		3PT%	2-8	25.0%
20	TJ Long	G	21:25	2-7	1-4	0-0	0	3	3	1	0	5	0	0	0	0	0	-6		FT%	4-6	66.7%
1	Aaron Deloney		18:30	1-3	0-2	0-0	0	1	1	1	0	2	4	1	0	0	0	-14	G	M FG%	21-57	36.8%
32	Nick Fiorillo		23:26	5-10	1-4	2-3	0	2	2	2	5	13	0	1	0	0	1	-4		3PT%	4-20	20.0%
2	Sam Alamutu		14:50	2-3	0-1	0-0	1	2	3	1	0	4	2	0	0	0	0	-3		FT%	5-9	55.6%
5	Brenton Mills		23:05	2-7	0-1	1-3	0	2	2	1	3	5	1	0	0	0	0	-21	-	Dead	Ball Reho	unds: 1, 2
21	Seth Joba		13:08	2-5	1-1	0-0	0	2	2	3	0	5	0	0	0	0	1	-14				
4	Jackson Skipper		15:47	2-5	1-3	0-0	1	2	3	3	2	5	0	2	0	0	0	-2				
13	Jace Roquemore		05:49	0-1	0-0	0-0	1	0	1	0	1	0	0	0	0	0	0	2				
25	Michel Ndayishimiye		01:15	0-0	0-0	0-0	0	0	0	0	0	0	0	1	0	0	0	0				
Tear	n					r	0	1	1			0		0		r						
Tota	ls			21-57	4-20	5-9	4	22	26	19	15	51	7	9	2	2	3	-22				

Technical Fouls::NONE

													Ie	cnn	cai	Four	s::N(JNE			
/irgi	nia Tech - 73		Re	cord: 8-	3																
				FG	3P	FT	Re	bou	inds	Fo	uls	тр	AS	то	ет	Blo	cks	+/-	Shootin	ng By Pe	riod
NO.	Name		Min	M-A	M-A	M-A	OR	DR	тот	PF	FD		A3	10	31	BS	BA	+/-	1 st FG%	13-28	46.4%
23	Tyler Nickel	F	29:41	4-9	2-7	3-3	0	2	2	2	2	13	2	1	0	0	1	15	3PT%	8-17	47.1%
15	Lynn Kidd	С	23:35	4-7	0-0	9-11	4	7	11	1	11	17	1	3	1	0	0	14	FT%	2-2	100%
0	Hunter Cattoor	G	21:44	3-8	2-5	2-2	0	2	2	2	2	10	1	1	2	1	0	9	2 nd FG%	10-26	38.5%
3	Sean Pedulla	G	16:21	2-5	1-4	2-2	0	2	2	1	1	7	1	0	0	0	0	17	3PT%	2-12	16.7%
4	Mekhi Long	G	15:45	1-5	0-1	0-0	1	6	7	4	0	2	1	0	0	0	1	9	FT%	15-21	71.4%
10	Brandon Rechsteiner		23:39	2-4	1-3	0-0	0	2	2	2	0	5	3	0	1	0	0	5	GM FG%	23-54	42.6%
31	Robbie Beran		18:43	1-4	1-3	0-0	1	6	7	2	0	3	2	1	2	1	0	17	3PT%	10-29	34.5%
13	Jaydon Young		18:44	2-4	2-3	0-0	0	1	1	0	0	6	1	0	0	0	0	20	FT%	17-23	73.9%
34	Mylyjael Poteat		10:37	2-3	0-0	0-0	0	1	1	1	1	4	1	0	0	0	0	11	Dead	Ball Rebo	unds: 6, I
11	John Camden		13:51	1-3	1-3	0-0	0	2	2	0	0	3	0	1	0	0	0	-3			
5	Patrick Wessler		05:49	1-2	0-0	1-2	0	2	2	0	1	3	0	0	0	1	0	-3			
55	Conner Venable		01:32	0-0	0-0	0-3	0	0	0	0	1	0	0	0	0	0	0	-1			
Tear	n						1	2	3			0		0							
Tota	lls			23-54	10-29	17-23	7	35	42	15	19	73	13	7	6	3	2	22			

23-54 10-29 17-23 7 35 42 15 19 73 13 7 6 3 2 22 Technical Fouls::NONE

	UVM	Hokies			<u> </u>				
			Points from	UVM	Hokies	Period b	v Per	iod S	coring
			Turnovers	3	17		1st		TOT
Best Scoring Run	5(1st 2:25)	18(1st 7:25)	Paint	26	24				
Lead Changes		0	Second Chance	4	8	UVM	17	34	51
Times Tied		0	Fast Breaks	1	7	Hokies	36	37	73
Time with Lead	00:00	37:47	Bench	34	24	nokies	30	37	/3

GAME 12: AMERICAN

ck lallisager Webb(Reco														Off	icials:	Jamie Luckie, Le	slie Jones	, Adam F
			FG	3P	FT	Re	bou	nds	Fo	uls					Blo	cks		Shooti	na By P	eriod
	Mi	n	M-A	M-A	M-A	OR	DR	тот	PF	FD	TP	AS	то	ST	BS	BA	+/-	1 st FG%	12-24	50.0
allisador Wobb	F 22:1	11	3-3	3-3	0-0	0	4	4	1	1	9	1	0	1	0	0	-8	3PT%	5-7	71.4
	25:3	35 7	7-12	0-0	1-2	2	4	6	4	3	15	1	1	1	0	2	-5	FT%	0-2	0
nens (08 3	3-13	1-4	1-1	0	0	0	2	2	8	3	1	0	0	0	-22	2nd FG%	9-30	30.0
	3 25:2	29	0-8	0-0	0-0	2	4	6	1	0	0	1	0	0	0	0	-20	3PT%	3-8	37.5
onadio (3 27:2	26	3-7	1-3	1-4	1	0	1	0	5	8	1	2	2	0	0	-17	ET%	5-9	55.6
s	20:5	50	2-2	1-1	1-2	0	0	0	1	1	6	3	0	1	0	0	-9	GM EG%	21-54	38.9
				0-0	0-0	2	Ō	2	4	1	0	1	0	0	Ō	1	-17	3PT%	8-15	53.3
JSe	25:0	03	2-5	2-4	1-2	0	1	1	0	1	7	2	2	0	0	1	-12	FT%	5-11	45.5
	11:5	53	1-1	0-0	0-0	0	0	0	0	0	2	0	1	1	0	0	0	Dead	Roll Rob	ounde l
			0-1	0-0	0-0	0	0	0	0	0	0	0	0	0	0	1	0	Deud	Dunneo	501105.1
						1	2	3		-	0	-	2		-		-			
		2	1.54	8.15	5.11	8	_		13	14		13	-	6	0	5	-22			
		2	1-04	0.12	3-11	0	10	23	13	14	55	-			-					
												16	cnn	Ical	Fou	IS::IN	ONE			
	1								5.		-	-		-	DI			Chesti	B D	and a d
	Mi		FG	36																enou
											TP	AS	то	ST			+/-			61.6
4	_		M-A	M-A	M-A	OR	DR	тот	PF	FD				-	BS	BA		1 st FG%	16-26	
	F 29:	03	2-7	1-4	0-0	OR 0	DR 0	тот 0	PF 2	FD 0	5	0	1	0	BS 0	ВА 0	20	1 st FG% 3PT%	16-26 3-10	30.0
(F 29:0	03 58 1	2-7 4-15	1-4 0-0	0-0 3-3	0R 0 2	DR 0 9	тот 0 11	PF 2	FD 0 2	5 31	0	1	0	вs 0 2	ва 0 0	20 16	1 st FG% 3PT% FT%	16-26 3-10 2-2	30.0 100
toor C	F 29:1 C 23:1 G 27:1	03 58 1 26	2-7 4-15 3-6	1-4 0-0 2-5	0-0 3-3 1-2	0R 0 2 0	DR 0 9 2	тот 0 11 2	PF 2 1 3	FD 0 2 2	5 31 9	0 1 2	1 0 1	0 0 2	BS 0 2 1	ва 0 0	20 16 14	1 st FG% 3PT% FT% 2 nd FG%	16-26 3-10 2-2 16-24	30.0 100 66.7
toor C g C	F 29:1 C 23:1 G 27:1 G 19:1	03 58 1 26 23	2-7 4-15 3-6 1-1	1-4 0-0 2-5 0-0	0-0 3-3 1-2 0-0	0R 2 0	DR 0 9 2 4	тот 0 11 2 4	PF 2 1 3 1	FD 0 2 2 0	5 31 9 2	0 1 2 2	1 0 1	0 0 2 0	BS 0 2 1 0	BA 0 0 0	20 16 14 15	1 st FG% 3PT% FT% 2 nd FG% 3PT%	16-26 3-10 2-2 16-24 2-7	30.0 100 66.7 28.6
toor C g C echsteiner C	F 29:0 2 23:0 3 27:1 3 19:1 3 30:1	03 58 1 26 23 22	2-7 4-15 3-6 1-1 1-4	1-4 0-0 2-5 0-0 0-2	0-0 3-3 1-2 0-0 0-1	0R 0 2 0 0 0	DR 0 9 2 4 0	тот 0 11 2 4 0	PF 2 1 3 1 2	FD 0 2 2 0 2	5 31 9 2 2	0 1 2 2 11	1 0 1 1 2	0 0 2 0 0	BS 0 2 1 0 0	BA 0 0 0 0 0	20 16 14 15 21	1 st FG% 3PT% FT% 2 nd FG% 3PT% FT%	16-26 3-10 2-2 16-24 2-7 6-10	30.0 100 66.7 28.6 60
toor () () cohsteiner () oteat	F 29:1 2 23:1 3 27:1 3 19:1 3 30:1 09:1	03 58 1 26 23 22 09	2-7 4-15 3-6 1-1 1-4 1-1	1-4 0-0 2-5 0-0 0-2 0-0	0-0 3-3 1-2 0-0 0-1 3-5	0R 0 2 0 0 0 0 0	DR 0 9 2 4 0 2	тот 0 11 2 4 0 2	PF 2 1 3 1 2 2 2	FD 0 2 2 0 2 4	5 31 9 2 2 5	0 1 2 2 11 2	1 0 1 1 2 0	0 0 2 0 0 0	BS 0 2 1 0 0 0	BA 0 0 0 0 0 0	20 16 14 15 21 4	1 st FG% 3PT% FT% 2 nd FG% 3PT% FT% GM FG%	16-26 3-10 2-2 16-24 2-7 6-10 32-50	30.0 100 66.7 28.6 60 64.0
toor C g C echsteiner C oteat den	F 29: 2 23: 3 27: 3 19: 3 30: 09: 05:	03 58 1 26 23 22 09 34	2-7 4-15 3-6 1-1 1-4 1-1 0-1	1-4 0-0 2-5 0-0 0-2 0-0 0-1	0-0 3-3 1-2 0-0 0-1 3-5 0-0	0R 0 2 0 0 0 0 0 0 0	DR 0 9 2 4 0 2 0	11 2 4 0 2 0	PF 2 1 3 1 2 2 0	FD 0 2 2 0 2 4 0	5 31 9 2 2 5 0	0 1 2 11 2 11 2 0	1 0 1 1 2 0 1	0 0 2 0 0 0 0	BS 0 2 1 0 0 0 0 0	BA 0 0 0 0 0 0 0 0	20 16 14 15 21 4 1	1 st FG% 3PT% FT% 2 nd FG% 3PT% FT% GM FG% 3PT%	16-26 3-10 2-2 16-24 2-7 6-10 32-50 5-17	30.0 100 66.7 28.6 60 64.0 29.4
toor C g C echsteiner C oteat Jen ung	F 29:1 2 23:1 3 27:1 3 19:1 3 30:1 09:1 05:1	03 58 1 26 23 22 09 34 08	2-7 4-15 3-6 1-1 1-4 1-1 0-1 0-1	1-4 0-0 2-5 0-0 0-2 0-0 0-1 0-1	0-0 3-3 1-2 0-0 0-1 3-5 0-0 0-0	0R 0 2 0 0 0 0 0 0 0 0 0	DR 0 9 2 4 0 2 0 0 0	TOT 0 11 2 4 0 2 0 0 0	PF 2 1 3 1 2 2 0 0 0	FD 0 2 2 0 2 4 0 0 0 0	5 31 9 2 2 5 0	0 1 2 11 2 11 2 0 1	1 0 1 1 2 0 1 0 1 0	0 0 2 0 0 0 0 0 0	BS 0 2 1 0 0 0 0 0 0 0	BA 0 0 0 0 0 0 0 0 0 0	20 16 14 15 21 4 1 2	1 st FG% 3PT% FT% 2 nd FG% 3PT% FT% GM FG% 3PT% FT%	16-26 3-10 2-2 16-24 2-7 6-10 32-50 5-17 8-12	30.0 100 66.7 28.6 60 64.0 29.4 66.7
toor C g C echsteiner C oteat den	F 29:1 2 23:1 3 27:1 3 19:1 3 30:1 09:1 05:1 05:1 20:1	03 58 126 23 22 09 34 37	2-7 3-6 1-1 1-4 1-1 0-1 0-1 3-3	1-4 0-0 2-5 0-0 0-2 0-0 0-1 0-1 1-1	0-0 3-3 1-2 0-0 0-1 3-5 0-0 0-0 0-0 0-0	0R 0 2 0 0 0 0 0 0 0 0 1	DR 0 9 2 4 0 2 0 0 3	TOT 0 11 2 4 0 2 0 0 0 4	PF 2 1 3 1 2 2 0 0 2	FD 0 2 2 0 2 4 0 0 0 0 0 0	5 31 9 2 2 5 0 0 7	0 1 2 11 2 11 2 0 1 2	1 0 1 2 0 1 0 0 0 0	0 0 2 0 0 0 0 0 0 2	BS 0 2 1 0 0 0 0 0 0 1	BA 0 0 0 0 0 0 0 0 0 0 0 0	20 16 14 15 21 4 1 2 7	1 st FG% 3PT% FT% 2 nd FG% 3PT% FT% GM FG% 3PT% FT%	16-26 3-10 2-2 16-24 2-7 6-10 32-50 5-17	30.0 100 66.7 28.6 60 64.0 29.4 66.7
toor () (echsteiner (oteat den ung an	F 29:1 2 23:1 3 27:1 3 19:1 3 30:1 09:1 05:1 05:1 20:1 22:1	03 58 1 26 23 22 09 34 08 37 02	2-7 4-15 3-6 1-1 1-4 1-1 0-1 0-1 3-3 5-8	1-4 0-0 2-5 0-0 0-2 0-0 0-1 0-1 1-1 1-3	0-0 3-3 1-2 0-0 0-1 3-5 0-0 0-0 0-0 0-0 1-1	OR 0 2 0 0 0 0 0 0 1 1	DR 0 9 2 4 0 2 0 0 3 2	TOT 0 11 2 4 0 2 0 0 0 4 3	PF 2 1 3 1 2 2 0 0 2 0 0	FD 0 2 2 0 2 4 0 0 0 0 0 1	5 31 9 2 2 5 0 7 12	0 1 2 11 2 11 2 0 1 2 2	1 0 1 2 0 1 0 0 1 0 0 1	0 0 2 0 0 0 0 0 0 2 0	BS 0 2 1 0 0 0 0 0 0 1 0	BA 0 0 0 0 0 0 0 0 0 0 0 0 0 0 0 0	20 16 14 15 21 4 1 2 7 8	1 st FG% 3PT% FT% 2 nd FG% 3PT% FT% GM FG% 3PT% FT%	16-26 3-10 2-2 16-24 2-7 6-10 32-50 5-17 8-12	30.0 100 66.7 28.6 60 64.0 29.4 66.7
toor C g C echsteiner C oteat Jung an ssler	F 29:0 2 23:1 3 27:1 3 19:1 3 30:1 09:0 05:1 20:1 22:1 06:1	03 58 1 26 23 22 09 34 08 37 02 53	2-7 4-15 3-6 1-1 1-4 1-1 0-1 0-1 3-3 5-8 2-3	1-4 0-0 2-5 0-0 0-2 0-0 0-1 0-1 1-1 1-3 0-0	0-0 3-3 1-2 0-0 0-1 3-5 0-0 0-0 0-0 0-0 1-1 0-0	0R 0 2 0 0 0 0 0 0 0 1 1 1	DR 0 9 2 4 0 2 0 0 3 2 1	TOT 0 11 2 4 0 2 0 0 4 3 2	PF 2 1 3 1 2 0 0 2 0 1 1	FD 0 2 2 0 2 4 0 0 0 0 0 1 2	5 31 9 2 2 5 0 7 12 4	0 1 2 11 2 11 2 0 1 2 2 0	1 0 1 2 0 1 0 1 0 0 1 0 1 0	0 0 2 0 0 0 0 0 0 2 0 0 0	BS 0 2 1 0 0 0 0 0 0 1 0 1 0 1	BA 0 0 0 0 0 0 0 0 0 0 0 0 0 0 0 0 0	20 16 14 15 21 4 1 2 7 8 2	1 st FG% 3PT% FT% 2 nd FG% 3PT% FT% GM FG% 3PT% FT%	16-26 3-10 2-2 16-24 2-7 6-10 32-50 5-17 8-12	30.0 100 66.7 28.6 60 64.0 29.4 66.7
toor () (echsteiner (ben ung an ssler ard	F 29:0 2 23:1 3 27:3 3 19:3 3 30:3 09:0 05:0 05:0 20:1 22:0 06:1 00:1	03 58 23 22 09 34 08 37 02 53 13	2-7 4-15 3-6 1-1 1-4 1-1 0-1 0-1 3-3 5-8 2-3 0-0	1-4 0-0 2-5 0-0 0-2 0-0 0-1 0-1 1-1 1-3 0-0 0-0	0-0 3-3 1-2 0-0 0-1 3-5 0-0 0-0 0-0 0-0 1-1 0-0 0-0 0-0	0R 02 00 00 00 00 01 11 11 0	DR 9 2 4 0 2 0 0 3 2 1 0	TOT 0 11 2 4 0 2 0 0 0 4 3 2 0 0	PF 2 1 3 1 2 2 0 0 2 0 1 0 1 0	FD 0 2 2 0 2 2 0 2 4 0 0 0 0 1 2 0 0	5 31 9 2 2 5 0 0 7 12 4 0	0 1 2 11 2 11 2 0 1 2 2 0 0	1 0 1 1 2 0 1 0 1 0 0 1 0 0 1 0 0	0 0 2 0 0 0 0 0 0 0 2 0 0 0 0 0 0	BS 0 2 1 0 0 0 0 0 0 0 1 0 1 0 1 0	BA 0 0 0 0 0 0 0 0 0 0 0 0 0 0 0 0 0 0 0	20 16 14 15 21 4 1 2 7 8 2 0	1 st FG% 3PT% FT% 2 nd FG% 3PT% FT% GM FG% 3PT% FT%	16-26 3-10 2-2 16-24 2-7 6-10 32-50 5-17 8-12	30.0 100 66.7 28.6 60 64.0 29.4 66.7
toor C g C echsteiner C oteat Jung an ssler	F 29:0 2 23:1 3 27:1 3 19:1 3 30:1 09:0 05:1 20:1 22:1 06:1	03 58 23 22 09 34 08 37 02 53 13	2-7 4-15 3-6 1-1 1-4 1-1 0-1 0-1 3-3 5-8 2-3	1-4 0-0 2-5 0-0 0-2 0-0 0-1 0-1 1-1 1-3 0-0	0-0 3-3 1-2 0-0 0-1 3-5 0-0 0-0 0-0 0-0 1-1 0-0	0R 0 2 0 0 0 0 0 0 0 0 0 1 1 1 1 0 0	DR 9 2 4 0 2 0 0 3 2 1 0 0 0 0 0 0 0 0 0 0 0 0 0	TOT 0 11 2 4 0 2 0 0 4 3 2 0 0 0	PF 2 1 3 1 2 0 0 2 0 1 1	FD 0 2 2 0 2 4 0 0 0 0 0 1 2	5 31 9 2 2 5 0 0 7 12 4 0 0	0 1 2 11 2 11 2 0 1 2 2 0	1 0 1 1 2 0 1 0 0 1 0 0 1 0 0 0 0 0 0 0	0 0 2 0 0 0 0 0 0 2 0 0 0	BS 0 2 1 0 0 0 0 0 0 1 0 1 0	BA 0 0 0 0 0 0 0 0 0 0 0 0 0 0 0 0 0	20 16 14 15 21 4 1 2 7 8 2	1 st FG% 3PT% FT% 2 nd FG% 3PT% FT% GM FG% 3PT% FT%	16-26 3-10 2-2 16-24 2-7 6-10 32-50 5-17 8-12	30.0 100 66.7 28.6 60 64.0 29.4 66.7
toor () (echsteiner (ben ung an ssler ard	F 29:0 2 23:1 3 27:3 3 19:3 3 30:3 09:0 05:0 05:0 20:1 22:0 06:1 00:1	03 58 126 23 22 09 34 08 37 02 53 13 13	2-7 4-15 3-6 1-1 1-4 1-1 0-1 0-1 3-3 5-8 2-3 0-0 0-0 0-0	1-4 0-0 2-5 0-0 0-2 0-0 0-1 0-1 1-1 1-3 0-0 0-0 0-0 0-0	0-0 3-3 1-2 0-0 0-1 3-5 0-0 0-0 0-0 0-0 1-1 0-0 0-0 0-0 0-0	08 0 2 0 0 0 0 0 0 0 0 0 1 1 1 1 0 0 0 0	DR 0 9 2 4 0 2 0 0 3 2 1 0 0 2 1 0 2 1 0 2 1 0 0 2 1 0 0 2 1 0 0 0 0 0 0 0 0 0 0 0 0 0	TOT 0 111 2 4 0 2 0 0 0 4 3 2 0 0 0 2 0 0 2 0 0 2 0 0 2 0 0 0 2 0 0 0 2 0 0 0 0 0 0 0 0 0 0 0 0 0	PF 2 1 3 1 2 2 0 0 2 0 1 0 0 1 0 0 0 0 0 0 0 0 0	FD 0 2 2 0 2 4 0 0 0 0 1 2 0 0 0 1 2 0 0 0	5 31 9 2 2 5 0 0 7 12 4 0 0 0	0 1 2 2 111 2 2 0 1 2 2 0 0 0 0 0	1 0 1 1 2 0 1 0 0 1 0 0 0 0 0 0 0	0 0 2 0 0 0 0 0 0 0 0 0 0 0 0 0 0 0	BS 0 2 1 0 0 0 0 0 0 0 1 0 0 1 0 0 0	BA 0 0 0 0 0 0 0 0 0 0 0 0 0 0 0 0 0 0 0	20 16 14 15 21 4 1 2 7 8 2 0 0	1 st FG% 3PT% FT% 2 nd FG% 3PT% FT% GM FG% 3PT% FT%	16-26 3-10 2-2 16-24 2-7 6-10 32-50 5-17 8-12	30.0 100 66.7 28.6 60 64.0 29.4 66.7
toor () (echsteiner (ben ung an ssler ard	F 29:0 2 23:1 3 27:3 3 19:3 3 30:3 09:0 05:0 05:0 20:1 22:0 06:1 00:1	03 58 126 23 22 09 34 08 37 02 53 13 13	2-7 4-15 3-6 1-1 1-4 1-1 0-1 0-1 3-3 5-8 2-3 0-0	1-4 0-0 2-5 0-0 0-2 0-0 0-1 0-1 1-1 1-3 0-0 0-0	0-0 3-3 1-2 0-0 0-1 3-5 0-0 0-0 0-0 0-0 1-1 0-0 0-0 0-0	0R 0 2 0 0 0 0 0 0 0 0 0 1 1 1 1 0 0	DR 9 2 4 0 2 0 0 3 2 1 0 0 0 0 0 0 0 0 0 0 0 0 0	TOT 0 11 2 4 0 2 0 0 4 3 2 0 0 0 0	PF 2 1 3 1 2 2 0 0 2 0 1 0 0 1 0 0 0 0 0 0 0 0 0	FD 0 2 2 0 2 2 0 2 4 0 0 0 0 1 2 0 0	5 31 9 2 2 5 0 0 7 12 4 0 0	0 1 2 2 111 2 2 0 1 2 2 0 0 0 0 0 0 2 3	1 0 1 1 2 0 1 0 0 1 0 0 0 0 0 0 7	0 0 2 0 0 0 0 0 0 0 0 0 0 0 0 0 0 0 4	BS 0 2 1 0 0 0 0 0 0 0 1 0 0 1 0 0 5	BA 0 0 0 0 0 0 0 0 0 0 0 0 0 0 0 0 0 0 0	20 16 14 15 21 4 1 2 7 8 2 0 0 0	1 st FG% 3PT% FT% 2 nd FG% 3PT% FT% GM FG% 3PT% FT%	16-26 3-10 2-2 16-24 2-7 6-10 32-50 5-17 8-12	61.5 30.0 100 66.7 28.6 60 64.0 29.4 66.7 bunds: 2
toor () () chsteiner (teat Jen Jan an ssler ard ard	F 29:1 C 23:1 G 23:1 G 27:1 G 19:1 G	03 58 1 26 23 22 29 34 34 08 37 53 13 13 3	2-7 14-15 3-6 1-1 1-4 1-1 0-1 0-1 3-3 5-8 2-3 0-0 0-0 0-0 32-50	1-4 0-0 2-5 0-0 0-2 0-0 0-1 0-1 1-1 1-3 0-0 0-0 0-0 0-0	0-0 3-3 1-2 0-0 0-1 3-5 0-0 0-0 0-0 0-0 1-1 0-0 0-0 0-0 0-0	08 0 2 0 0 0 0 0 0 0 0 0 1 1 1 1 0 0 0 0	DR 0 9 2 4 0 2 0 0 3 2 1 0 0 2 1 0 2 1 0 2 1 0 0 2 1 0 0 2 1 0 0 0 0 0 0 0 0 0 0 0 0 0	TOT 0 111 2 4 0 2 0 0 0 4 3 2 0 0 0 2 0 0 2 0 0 2 0 0 2 0 0 0 2 0 0 0 2 0 0 0 0 0 0 0 0 0 0 0 0 0	PF 2 1 3 1 2 2 0 0 2 0 1 0 0 1 0 0 0 0 0 0 0 0 0	FD 0 2 2 0 2 4 0 0 0 0 1 2 0 0 0 1 2 0 0 0	5 31 9 2 2 5 0 0 7 12 4 0 0 0	0 1 2 2 111 2 2 0 1 2 2 0 0 0 0 0 0 2 3	1 0 1 1 2 0 1 0 0 1 0 0 0 0 0 0 7	0 0 2 0 0 0 0 0 0 0 0 0 0 0 0 0 0 0 4	BS 0 2 1 0 0 0 0 0 0 0 1 0 0 1 0 0 5	BA 0 0 0 0 0 0 0 0 0 0 0 0 0 0 0 0 0 0 0	20 16 14 15 21 4 1 2 7 8 2 0 0 0	1 st FG% 3PT% FT% 2 nd FG% 3PT% FT% GM FG% 3PT% FT%	16-26 3-10 2-2 16-24 2-7 6-10 32-50 5-17 8-12	30.0 100 66.7 28.6 60 64.0 29.4 66.7
toor () () cohsteiner () deat ung i an ssler ard aable Eagles	F 29:0 2 23:3 3 27:1 3 19:2 3 3 30:2 3 3 30:2 0 9:0 19:2 0 9:0 19:2 2 2 2 2 2 2 2 2 2 2 2 2 2 2 2 2 2 2	03 58 1 26 09 34 08 37 02 53 13 13 3 3 8 kies	2-7 44-15 3-6 1-1 1-4 1-1 0-1 0-1 3-3 5-8 2-3 0-0 0-0 0-0 32-50	1-4 0-0 2-5 0-0 0-2 0-0 0-1 0-1 1-1 1-3 0-0 0-0 0-0 0-0	0-0 3-3 1-2 0-0 0-1 3-5 0-0 0-0 0-0 0-0 0-0 0-0 0-0 8-12	08 0 2 0 0 0 0 0 0 0 0 0 1 1 1 1 0 0 0 0	DR 0 9 2 4 0 2 0 0 3 2 1 0 0 2 2 5	TOT 0 111 2 4 0 2 0 0 0 4 3 2 0 0 0 2 0 0 2 0 0 2 0 0 2 0 0 0 2 0 0 0 2 0 0 0 0 0 0 0 0 0 0 0 0 0	PF 2 1 3 1 2 2 0 0 2 0 1 0 1 1 4	FD 0 2 2 0 2 4 0 0 0 0 1 2 0 0 1 2 0 0 1 3	5 31 9 2 2 5 0 0 7 12 4 0 0 0 77 77	0 1 2 2 111 2 2 0 1 2 2 0 0 0 0 0 0 23	1 0 1 1 2 0 1 0 0 1 0 0 1 0 0 0 7 echn	0 0 2 0 0 0 0 0 0 0 0 0 0 0 0 0 0 0 0 0	BS 0 2 1 0 0 0 0 0 0 1 0 0 1 0 0 5 Fou	BA 0 0 0 0 0 0 0 0 0 0 0 0 0 0 0 0 0 0 1 5::N	20 16 14 15 21 4 1 2 7 8 2 0 0 0 22 ONE	1 st FG% 3PT% FT% 2 nd FG% 3PT% FT% GM FG% 3PT% FT%	16-26 3-10 2-2 16-24 2-7 6-10 32-50 5-17 8-12	30.0 100 66.7 28.6 60 64.0 29.4 66.7
toor () () chsteiner (teat Jen Jan an ssler ard ard	F 29:0 2 23:3 3 27:1 3 19:2 3 3 30:2 3 3 30:2 0 9:0 19:2 0 9:0 19:2 2 2 2 2 2 2 2 2 2 2 2 2 2 2 2 2 2 2	03 58 1 26 09 34 08 37 02 53 13 13 3 3 8 kies	2-7 4-15 3-6 1-1 1-4 1-1 0-1 0-1 3-3 5-8 2-3 0-0 0-0 0-0 32-50	1-4 0-0 2-5 0-0 0-2 0-0 0-1 0-1 1-1 1-1 1-3 0-0 0-0 0-0 0-0 5-17	0-0 3-3 1-2 0-0 0-1 3-5 0-0 0-0 0-0 0-0 0-0 0-0 0-0 0-0 8-12	08 0 2 0 0 0 0 0 0 0 0 0 1 1 1 1 0 0 0 0	DR 0 9 2 4 0 2 0 0 3 2 1 0 0 2 2 5 Eag	TOT 0 11 2 4 0 2 0 0 4 3 2 0 0 0 2 30	PF 2 1 3 1 2 2 0 0 2 0 1 0 1 1 4	FD 0 2 2 0 2 4 0 0 0 1 2 0 0 1 2 0 0 1 2 0 0 1 2 1 3	5 31 9 2 2 5 0 0 7 12 4 0 0 0 77 77	0 1 2 2 111 2 2 0 1 2 2 0 0 0 0 0 0 2 3	1 0 1 1 2 0 1 0 0 1 0 0 1 0 0 0 7 echn	0 0 2 0 0 0 0 0 0 0 0 0 0 0 0 0	BS 0 2 1 0 0 0 0 0 0 1 0 0 1 0 0 5 Fou	BA 0 0 0 0 0 0 0 0 0 0 0 0 0 0 0 0 0 0 1 5::N	20 16 14 15 21 4 1 2 7 8 2 0 0 0 0 22 ONE	1 st FG% 3PT% FT% 2 nd FG% 3PT% FT% GM FG% 3PT% FT%	16-26 3-10 2-2 16-24 2-7 6-10 32-50 5-17 8-12	30.0 100 66.7 28.6 60 64.0 29.4 66.7
toor ()	F 29:0 2 23:3 3 27:1 3 19:2 3 3 30:2 3 3 30:2 0 9:0 19:2 0 9:0 19:2 2 2 2 2 2 2 2 2 2 2 2 2 2 2 2 2 2 2	03 58 126 23 22 09 34 08 37 02 53 13 13 13 13 13 8 kies 3 8 kies	2-7 4-15 3-6 1-1 1-4 1-1 0-1 0-1 3-3 5-8 2-3 0-0 0-0 32-50 88)	1-4 0-0 2-5 0-0 0-2 0-1 0-1 1-1 1-3 0-0 0-0 0-0 5-17	0-0 3-3 1-2 0-0 0-1 3-5 0-0 0-0 0-0 0-0 0-0 0-0 0-0 0-0 8-12	08 0 2 0 0 0 0 0 0 0 0 0 1 1 1 1 0 0 0 0	DR 0 9 2 4 0 2 0 0 2 0 0 3 2 2 1 0 0 2 2 5 Eag	ToT 0 111 2 4 0 2 0 0 4 3 2 0 0 4 3 0 2 30	PF 2 1 3 1 2 2 0 0 2 0 1 0 1 1 4 Hok	FD 0 2 2 0 2 4 0 0 2 4 0 0 0 1 2 0 0 0 1 2 3 13	5 31 9 2 2 5 0 0 7 12 4 0 0 7 7 77 Pe	0 1 2 2 111 2 2 0 1 2 2 0 0 0 0 0 2 3 Te	1 0 1 1 2 0 1 0 0 0 0 0 0 7 7 echn	0 0 2 0 0 0 0 0 0 0 0 0 0 0 0 0	BS 0 2 1 0 0 0 0 0 1 0 1 0 0 5 Fou d Sc nd	BA 0 0 0 0 0 0 0 0 0 0 0 0 0 0 0 0 0 0 0	20 16 14 15 21 4 1 2 7 8 2 0 0 0 0 22 ONE	1 st FG% 3PT% FT% 2 nd FG% 3PT% FT% GM FG% 3PT% FT%	16-26 3-10 2-2 16-24 2-7 6-10 32-50 5-17 8-12	30.0 100 66.7 28.6 60 64.0 29.4 66.7
toor () achsteiner () deachsteiner () dean ung an ssler ard ssler ard 2 (1 st 19:17)	F 29:0 2 23:3 3 27:2 3 19:2 3 30:2 09:0 05:3 00: 20:3 06:3 00: 00: 00: 00: 00: 00: 00: 00: 00: 0	03 58 126 23 22 09 34 08 37 02 53 13 13 13 13 13 8 kies 3 8 kies	2-7 44-15 3-6 1-1 1-4 1-1 0-1 0-1 3-3 5-8 2-3 0-0 0-0 0-0 32-50	1-4 0-0 2-5 0-0 0-2 0-1 1-1 1-1 1-3 0-0 0-0 0-0 5-17 Points	0-0 3-3 1-2 0-0 0-1 3-5 0-0 0-0 0-0 0-0 0-0 0-0 8-12 from vers	OR 0 2 0 0 0 0 0 0 0 1 1 1 1 0 0 0 5	DR 0 9 2 4 0 2 0 0 0 3 2 1 0 0 2 2 5 Eag 2 2 5	ToT 0 11 2 4 0 2 0 0 4 3 2 0 0 2 30 9 9 9 9 9 9 9 9 9 9 9 9 9	PF 2 1 3 1 2 2 0 0 2 0 1 1 0 0 1 1 4 Hok 15	FD 0 2 2 0 2 4 0 0 2 4 0 0 1 2 0 0 1 1 3 5 3	5 31 9 2 2 5 0 0 7 12 4 0 0 7 7 77 Pe	0 1 2 2 111 2 2 0 1 2 2 0 0 0 0 0 0 23	1 0 1 1 2 0 1 0 0 0 0 0 0 7 7 echn	0 0 2 0 0 0 0 0 0 0 0 0 0 0 0 0	BS 0 2 1 0 0 0 0 0 1 0 0 1 0 0 1 0 0 5 Fou	BA 0 0 0 0 0 0 0 0 0 0 0 0 0 0 0 0 0 0 0	20 16 14 15 21 4 1 2 7 8 2 0 0 0 0 22 ONE	1 st FG% 3PT% FT% 2 nd FG% 3PT% FT% GM FG% 3PT% FT%	16-26 3-10 2-2 16-24 2-7 6-10 32-50 5-17 8-12	30.0 100 66.7 28.6 60 64.0 29.4 66.7
toor (boor (schsteiner (ten	F 29:0 C 23:3 G 27:3 G 30:3 O 95:0 O 05:0 O 20:3 O 20:3 O 05:0 O 00:1	03 58 126 23 22 09 34 08 37 02 53 13 13 13 13 13 8 kies 3 8 kies	2-7 44-15 3-6 1-1 1-4 1-1 0-1 0-1 3-3 5-8 2-3 0-0 0-0 32-50	1-4 0-0 2-5 0-0 0-2 0-0 0-1 0-1 1-1 1-3 0-0 0-0 0-0 0-0 5-17 Points Doints	0.0 3.3 1.2 0.0 0.1 3.5 0.0 0.0 0.0 0.0 1.1 0.0 0.0 0.0	OR 0 2 0 0 0 0 0 0 0 1 1 1 1 0 0 0 5	DR 0 9 2 4 0 2 0 0 3 2 1 0 0 2 2 5 Eag	Tor 0 11 2 4 0 2 0 0 4 3 2 0 0 2 30 9 9 9 9 9 9 9 9 9 9 9 9 9	PF 2 1 3 1 2 2 0 0 2 0 1 1 0 0 1 1 4 Hoki 1 5 48	FD 0 2 2 0 2 4 0 0 2 4 0 0 1 2 0 1 3 1 3 1 3	5 31 9 2 2 5 0 0 7 7 12 4 0 0 0 77 77 Pe	0 1 2 2 111 2 2 0 1 2 2 0 0 0 0 0 2 3 Te	1 0 1 2 0 1 0 0 1 0 0 0 0 7 7 0 0 0 0 7 7 0 0 0 0	0 0 2 0 0 0 0 0 2 0 0 0 0 0 0 0 0 0 0 0	BS 0 2 1 0 0 0 0 0 1 0 0 1 0 5 Fou d Sc nd	BA 0 0 0 0 0 0 0 0 0 0 0 0 0 0 0 0 0 0 0	20 16 14 15 21 4 1 2 7 8 2 0 0 0 0 22 ONE	1 st FG% 3PT% FT% 2 nd FG% 3PT% FT% GM FG% 3PT% FT%	16-26 3-10 2-2 16-24 2-7 6-10 32-50 5-17 8-12	30.0 100 66.7 28.6 60 64.0 29.4 66.7
	onadio C Ils Ils Ils S Ils S S S S S S S S S S S S S S S S S S S	onadio G 27: Is 20: Is 13: Use 25: S 11: oleman 01: -	onadio G 27:26 Is 20:50 s 13:08 use 25:03 s 11:53 oleman 01:17 2 Reco	onadio G 27:26 3-7 Is 20:50 2:2 Is 13:08 0-2 use 25:03 2:5 I 11:53 1-1 oleman 01:17 0-1 21:54	onatio G 2726 9-7 1-3 Is 20:50 2-2 1-1 13:08 0-2 0-0 use 25:03 2-5 2-4 s 11:53 1-1 0-0 oleman 01:17 0-1 0-0 21:54 8-15 Record: 9-3	onatio G 2726 9-7 1-3 1-4 1-4 ls 2050 2-2 1-1 1-2 s 12503 2-5 2-2 1-1 1-2 s 12503 2-5 2-4 1-2 s 11:53 1-1 0-0 0-0 oleman 01:17 0-1 0-0 0-0 21:54 8-15 5-11 Record: 9-3	onadio G 27:28 3.7 1.3 1.4 1 Is 2050 2.2 1.1 1.2 0 s 13:08 0.2 0.0 0.0 0.2 0 use 25:03 2.5 2.4 1.2 0 oleman 01:17 0.1 0.0 0.0 0 21:54 8.15 5.11 8 21:54 8.15 5.11 8	onatio G 2726 3-7 1-3 1-4 1 0 Is 2050 2-2 1-1 1-2 0 0 s 1308 0-2 0-0 0-0 2 0 use 2503 2-5 2-4 1-2 0 1 s 11:53 1-1 0-0 0-0 0 0 oleman 01:17 0-1 0-0 0-0 0 21:54 8-15 5-11 8 15 Record: 9-3	onadio G 2728 3-7 1-3 1-4 1 0 0 1 Is 2050 2-2 1-1 1-2 0 0 0 s 1308 0-2 0-0 0-0 2 0 2 0 2 use 2503 2-5 2-4 1-2 0 1 1 s 1-1 0-0 0-0 0 0 0 0 0 oleman 01:17 0-1 0-0 0-0 0 0 0 21.54 8-15 5-11 8 15 23 Record: 9-3	onatio G 2728 3-7 1-3 1-4 1 0 0 1 0 Is 2050 2-2 1-1 1-2 0 0 0 0 1 s 2503 0-2 0-0 0-0 2 0 2 0 2 4 use 2503 2-5 2-4 1-2 0 1 1 1 0 oleman 01:17 0-1 0-0 0-0 0 0 0 0 11:53 1-1 0-0 0-0 0 0 0 0 0 01:17 0-1 0-0 0-0 0 0 0 0 12:54 8-15 5-11 8 15 23 13 Record: 8-3	onadio G 2728 3-7 1-3 1-4 1 0 1 0 5 Is 2059 2-2 1-1 1-2 0 0 0 0 1 1 s 1238 0-2 0 0 0-0 2 2 4 1 use 2503 2-5 2-4 1-2 0 1 1 0 1 0 1 s 1153 1-1 0-1 0-0 0-0 0 0 0 0 0 oleman 01:17 0-1 0-0 0-0 0 0 0 0 0 1153 1-1 0-1 0-0 0-0 0 0 0 0 0 0 1153 1-1 0-1 0-0 0-0 0 0 0 0 0 0 12154 8-15 5-11 8 15 23 13 14 Record: 9-3	Condio G 2726 37 1.3 1.4 1 0 1 0 5 8 10 050 2.2 1.1 1.2 0 0.1 1 6 s 1036 0.2 0.0 0.0 2 0.2 2.4 1 0 use 2503 2.5 2.4 1.2 0 0.0 0 0 0 0 0 1 1.6 s 11.53 1.1 0.0 0.0 0 <td>Onadio G 2728 37 1.3 1.4 1 0 1 5 8 1 Is 2050 2.2 1.1 1.2 0 0 1 1 6 1 s 1038 0.2 0.0 0.0 2 0 2 1.4 1 0 1 1 6 1 use 2503 2.5 2.4 1.2 0 1 0 1 7 2 0<</td> <td>Onadio G 272.6 3.7 1.3 1.4 1.4 1.0 1 0.5 8 1 2.5 18 2050 2.2 1.1 1.2 0.0 0.1 1.6 3.0 0. 1.6 3.0 0. 1.6 3.0 0. 1.6 3.0 0. 1.6 3.0 0. 1.6 3.0 0. 1.6 3.0 0. 1.6 3.0 0. 1.6 3.0 0. 0.1 1.6 3.0 0. 0.0 1.0 1.1 0.1 1.0 1.2 2. 2. 2. 3. 1.6 0.0<!--</td--><td>onadio G 2726 3-7 1-3 1-4 1 0 0 1 0 5 8 8 1 2 2 15 2050 2-2 1 1-1 2-2 0 0 0 1 1 1 0 1 0 0 1 0 5 8 8 1 2 2 1308 0-2 0-0 0-0 2 0 2 0 2 4 1 0 1 0 1 0 0 use 25.03 2-5 2-4 1-2 0 1 1 0 0 0 0 0 0 2 0 2 0 1 1 0 0 s 1153 1-1 0-0 0-0 0 0 0 0 0 0 0 0 0 0 0 0 0 0</td><td>Onadio G 27.26 9.7 1.3 1.4 1 0 1 5 8 1 2 2 0 18 2050 2.2 1.1 1.2 0 0 0 1 1.6 3 0 1 0 0 0 1 1.6 0 0 0 1 1 0 0 0 1 1 0 0 0 1 1 0 0 0 1 1 1 0 1 0 0 0 1 1 1 1 1 1 0 1 0 <t< td=""><td>Onadio G 2726 37 1/3 1/4 1 0 1 0 5 8 1 2 0 0 0 0 1 1 0 0 1 1 0 0 0 1 1 0 <th0< th=""> 0 0 <</th0<></td><td>onadio G 2728 3-7 1-3 1-4 1 0 1 0 5 8 1 1 2 2 0 0 0 -17 Is 2050 2-2 1 1 1-2 0 0 1 1 6 3 0 1 0 0 0 9 s 1338 0-2 0-0 0-0 2 0 2 0 1 1 6 3 0 1 0 0 0 0 -9 s 1338 0-2 0-0 0-0 2 0 2 0 2 4 1 0 1 1 0 0 1 0 0 0 1 1 12 us 2533 2-5 2-4 1-2 0 1 0 0 1 7 2 2 2 0 0 0 1 1 1 0 s 11:53 1-1 0-0 0-0 0 0 0 0 0 0 0 2 0 1 1 1 0 0 0 0 oleman 01:17 0-1 0-0 0-0 0 0 0 0 0 0 0 0 0 0 0 0 0 0</td><td>Onadio G 2726 37 1 3 1 4 1 0 1 0 5 8 1 2 2 0 0 1 FTPs, S s 2050 22 1 1 1 0 0 1 1 0 1 1 0 1 0 0 0 0 1 1 0 1 1 0 1 1 0 1 1 0 1 1 0 1<td>onadio G 2726 3-7 1-3 1-4 1 0 1 0 5 8 1 2 2 0 0 1-17 geodesic Sector S</td></td></t<></td></td>	Onadio G 2728 37 1.3 1.4 1 0 1 5 8 1 Is 2050 2.2 1.1 1.2 0 0 1 1 6 1 s 1038 0.2 0.0 0.0 2 0 2 1.4 1 0 1 1 6 1 use 2503 2.5 2.4 1.2 0 1 0 1 7 2 0<	Onadio G 272.6 3.7 1.3 1.4 1.4 1.0 1 0.5 8 1 2.5 18 2050 2.2 1.1 1.2 0.0 0.1 1.6 3.0 0. 1.6 3.0 0. 1.6 3.0 0. 1.6 3.0 0. 1.6 3.0 0. 1.6 3.0 0. 1.6 3.0 0. 1.6 3.0 0. 1.6 3.0 0. 0.1 1.6 3.0 0. 0.0 1.0 1.1 0.1 1.0 1.2 2. 2. 2. 3. 1.6 0.0 </td <td>onadio G 2726 3-7 1-3 1-4 1 0 0 1 0 5 8 8 1 2 2 15 2050 2-2 1 1-1 2-2 0 0 0 1 1 1 0 1 0 0 1 0 5 8 8 1 2 2 1308 0-2 0-0 0-0 2 0 2 0 2 4 1 0 1 0 1 0 0 use 25.03 2-5 2-4 1-2 0 1 1 0 0 0 0 0 0 2 0 2 0 1 1 0 0 s 1153 1-1 0-0 0-0 0 0 0 0 0 0 0 0 0 0 0 0 0 0</td> <td>Onadio G 27.26 9.7 1.3 1.4 1 0 1 5 8 1 2 2 0 18 2050 2.2 1.1 1.2 0 0 0 1 1.6 3 0 1 0 0 0 1 1.6 0 0 0 1 1 0 0 0 1 1 0 0 0 1 1 0 0 0 1 1 1 0 1 0 0 0 1 1 1 1 1 1 0 1 0 <t< td=""><td>Onadio G 2726 37 1/3 1/4 1 0 1 0 5 8 1 2 0 0 0 0 1 1 0 0 1 1 0 0 0 1 1 0 <th0< th=""> 0 0 <</th0<></td><td>onadio G 2728 3-7 1-3 1-4 1 0 1 0 5 8 1 1 2 2 0 0 0 -17 Is 2050 2-2 1 1 1-2 0 0 1 1 6 3 0 1 0 0 0 9 s 1338 0-2 0-0 0-0 2 0 2 0 1 1 6 3 0 1 0 0 0 0 -9 s 1338 0-2 0-0 0-0 2 0 2 0 2 4 1 0 1 1 0 0 1 0 0 0 1 1 12 us 2533 2-5 2-4 1-2 0 1 0 0 1 7 2 2 2 0 0 0 1 1 1 0 s 11:53 1-1 0-0 0-0 0 0 0 0 0 0 0 2 0 1 1 1 0 0 0 0 oleman 01:17 0-1 0-0 0-0 0 0 0 0 0 0 0 0 0 0 0 0 0 0</td><td>Onadio G 2726 37 1 3 1 4 1 0 1 0 5 8 1 2 2 0 0 1 FTPs, S s 2050 22 1 1 1 0 0 1 1 0 1 1 0 1 0 0 0 0 1 1 0 1 1 0 1 1 0 1 1 0 1 1 0 1<td>onadio G 2726 3-7 1-3 1-4 1 0 1 0 5 8 1 2 2 0 0 1-17 geodesic Sector S</td></td></t<></td>	onadio G 2726 3-7 1-3 1-4 1 0 0 1 0 5 8 8 1 2 2 15 2050 2-2 1 1-1 2-2 0 0 0 1 1 1 0 1 0 0 1 0 5 8 8 1 2 2 1308 0-2 0-0 0-0 2 0 2 0 2 4 1 0 1 0 1 0 0 use 25.03 2-5 2-4 1-2 0 1 1 0 0 0 0 0 0 2 0 2 0 1 1 0 0 s 1153 1-1 0-0 0-0 0 0 0 0 0 0 0 0 0 0 0 0 0 0	Onadio G 27.26 9.7 1.3 1.4 1 0 1 5 8 1 2 2 0 18 2050 2.2 1.1 1.2 0 0 0 1 1.6 3 0 1 0 0 0 1 1.6 0 0 0 1 1 0 0 0 1 1 0 0 0 1 1 0 0 0 1 1 1 0 1 0 0 0 1 1 1 1 1 1 0 1 0 <t< td=""><td>Onadio G 2726 37 1/3 1/4 1 0 1 0 5 8 1 2 0 0 0 0 1 1 0 0 1 1 0 0 0 1 1 0 <th0< th=""> 0 0 <</th0<></td><td>onadio G 2728 3-7 1-3 1-4 1 0 1 0 5 8 1 1 2 2 0 0 0 -17 Is 2050 2-2 1 1 1-2 0 0 1 1 6 3 0 1 0 0 0 9 s 1338 0-2 0-0 0-0 2 0 2 0 1 1 6 3 0 1 0 0 0 0 -9 s 1338 0-2 0-0 0-0 2 0 2 0 2 4 1 0 1 1 0 0 1 0 0 0 1 1 12 us 2533 2-5 2-4 1-2 0 1 0 0 1 7 2 2 2 0 0 0 1 1 1 0 s 11:53 1-1 0-0 0-0 0 0 0 0 0 0 0 2 0 1 1 1 0 0 0 0 oleman 01:17 0-1 0-0 0-0 0 0 0 0 0 0 0 0 0 0 0 0 0 0</td><td>Onadio G 2726 37 1 3 1 4 1 0 1 0 5 8 1 2 2 0 0 1 FTPs, S s 2050 22 1 1 1 0 0 1 1 0 1 1 0 1 0 0 0 0 1 1 0 1 1 0 1 1 0 1 1 0 1 1 0 1<td>onadio G 2726 3-7 1-3 1-4 1 0 1 0 5 8 1 2 2 0 0 1-17 geodesic Sector S</td></td></t<>	Onadio G 2726 37 1/3 1/4 1 0 1 0 5 8 1 2 0 0 0 0 1 1 0 0 1 1 0 0 0 1 1 0 <th0< th=""> 0 0 <</th0<>	onadio G 2728 3-7 1-3 1-4 1 0 1 0 5 8 1 1 2 2 0 0 0 -17 Is 2050 2-2 1 1 1-2 0 0 1 1 6 3 0 1 0 0 0 9 s 1338 0-2 0-0 0-0 2 0 2 0 1 1 6 3 0 1 0 0 0 0 -9 s 1338 0-2 0-0 0-0 2 0 2 0 2 4 1 0 1 1 0 0 1 0 0 0 1 1 12 us 2533 2-5 2-4 1-2 0 1 0 0 1 7 2 2 2 0 0 0 1 1 1 0 s 11:53 1-1 0-0 0-0 0 0 0 0 0 0 0 2 0 1 1 1 0 0 0 0 oleman 01:17 0-1 0-0 0-0 0 0 0 0 0 0 0 0 0 0 0 0 0 0	Onadio G 2726 37 1 3 1 4 1 0 1 0 5 8 1 2 2 0 0 1 FTPs, S s 2050 22 1 1 1 0 0 1 1 0 1 1 0 1 0 0 0 0 1 1 0 1 1 0 1 1 0 1 1 0 1 1 0 1 <td>onadio G 2726 3-7 1-3 1-4 1 0 1 0 5 8 1 2 2 0 0 1-17 geodesic Sector S</td>	onadio G 2726 3-7 1-3 1-4 1 0 1 0 5 8 1 2 2 0 0 1-17 geodesic Sector S

GAME 14: FLORIDA STATE

GAME 13: WAKE FOREST

NC	'AA					Vir	gin /30/2	ia T 3 LJV	ketbal ech M Colis 24 Mer	at W	/ake Wins	e Fo	orest			Offic	ials: í	Roger /	iyers, Tony F	Ga A	me Du ttenda	ne: 2:00 PM ration: 1:53 nce: 10,055 ent Hampton
Virgin	nia Tech - 63		Re	cord: 9-	4 (1-1)																	
				FG	3P	FT	Re	bou	nds	Fo	uls	ΤР	AS	то	ST	Blo	cks	+/-	Sho	oting	By Pe	riod
NO.	Name		Min	M-A	M-A	M-A	OR	DR	тот	PF	FD	11	AB	10	31	BS	BA	+/*	1 st FG%	9	-24	37.5%
15	Lynn Kidd	С	29:20	7-15	0-0	0-0	1	4	5	3	4	14	3	3	0	0	0	-11	3PT	% ()-5	0.0%
0	Hunter Cattoor	G	32:36	5-7	1-3	3-3	0	6	6	3	2	14	2	1	0	0	0	-19	FT%	. 6	6-7	85.7%
2	MJ Collins	G	19:33	0-3	0-0	0-0	0	2	2	0	0	0	0	1	0	0	0	-13	2nd FG%	5 15	5-28	53.6%
3	Sean Pedulla	G	19:26	2-8	1-4	0-0	0	2	2	2	1	5	2	6	0	0	2	-13	3PT	% 5	-11	45.5%
4	Mekhi Long	G	18:58	2-3	0-1	1-4	2	3	5	2	2	5	0	2	0	1	0	-23	FT%		4-7	57.1%
10	Brandon Rechsteiner		20:34	2-3	0-1	0-0	0	4	4	1	0	4	1	3	0	0	0	-10	GM FG%	5 24	4-52	46.2%
31	Robbie Beran		16:42	3-6	2-4	0-0	0	2	2	4	1	8	2	2	0	2	0	0	3PT	% 5	-16	31.3%
34	Mylyjael Poteat		06:43	1-2	0-0	0-0	0	1	1	1	0	2	0	0	0	0	1	-11	FT%	10	0-14	71.4%
23	Tyler Nickel		28:31	2-4	1-2	6-7	0	2	2	1	5	11	1	0	1	0	0	-14	De	ad Bal	l Rebo	unds: 2.0
5	Patrick Wessler		03:57	0-1	0-1	0-0	0	0	0	1	0	0	0	0	0	1	0	-1				
13	Jaydon Young		03:40	0-0	0-0	0-0	0	1	1	0	0	0	1	0	0	0	0	0				
Tear	n						1	1	2			0		1								
Tota	ls			24-52	5-16	10-14	4	28	32	18	15	63	12	19	1	4	3	-23				
Wake	Forest - 86		Re	cord: 9-	3 (1-0)																	
				FG	3P	FT			inds	Fo		ΤР	AS	то	ST		cks	+/-			By Pe	
NO.	Name		Min	FG M-A	3P M-A	M-A	OR	DR	тот	PF	FD		-		-	BS	ва		1 st FG%	5 17	7-33	51.5%
NO.	Name Andrew Carr	F	Min 28:48	FG M-A 4-9	3P M-A 0-3	M-A 7-7	OR 2	DR 6	тот 8	PF 0	FD 5	15	0	2	2	BS 1	ВА 0	21	1 st FG% 3PT	5 17 % 2	7-33 2-4	51.5% 50.0%
NO.	Name Andrew Carr Efton Reid	C	Min 28:48 19:49	FG M-A 4-9 5-9	3P M-A 0-3 1-1	M-A 7-7 2-2	0R 2 2	DR 6 6	тот 8 8	РF 0 4	FD 5	15 13	0	2	2	вs 1 0	ва 0 1	21 10	1 st FG% 3PT FT%	5 17 % 2	7-33 2-4 8-9	51.5% 50.0% 88.9%
NO. 11 4 0	Name Andrew Carr Efton Reid Kevin Miller	G	Min 28:48 19:49 31:16	FG M-A 4-9 5-9 4-14	3P M-A 0-3 1-1 0-1	M-A 7-7 2-2 6-6	0R 2 2 0	DR 6 6 2	тот 8 8 2	PF 0 4 2	FD 5 1 5	15 13 14	0 2 2	2 1 3	2 2 1	BS 1 0 0	ва 0 1	21 10 18	1 st FG9 3PT FT% 2 nd FG9	5 17 % 2 6 8	7-33 2-4 8-9 3-35	51.5% 50.0% 88.9% 37.1%
NO. 11 4 0 2	Name Andrew Carr Efton Reid Kevin Miller Cameron Hildreth	G	Min 28:48 19:49 31:16 30:06	FG M-A 4-9 5-9 4-14 5-12	3P M-A 0-3 1-1 0-1 2-2	M-A 7-7 2-2 6-6 2-2	0R 2 2 0	DR 6 2 2	тот 8 2 2	PF 0 4 2 4	FD 5 1 5 2	15 13 14 14	0 2 2 1	2 1 3 0	2 2 1	BS 1 0 0	BA 0 1 1 0	21 10 18 18	1 st FG9 3PT FT% 2 nd FG9 3PT	5 17 % 2 5 10 % 5	7-33 2-4 8-9 3-35 i-15	51.5% 50.0% 88.9% 37.1% 33.3%
NO. 11 4 0 2 23	Name Andrew Carr Efton Reid Kevin Miller Cameron Hildreth Hunter Sallis	G	Min 28:48 19:49 31:16 30:06 33:57	FG M-A 4-9 5-9 4-14 5-12 8-14	3P M-A 0-3 1-1 0-1 2-2 2-6	M-A 7-7 2-2 6-6 2-2 2-4	OR 2 2 0 0 4	DR 6 6 2 2 5	тот 8 8 2 2 9	PF 0 4 2 4 1	FD 5 1 5 2 4	15 13 14 14 20	0 2 2 1	2 1 3 0	2 2 1 1 1	BS 1 0 0 0 2	BA 0 1 1 0 1	21 10 18 18 20	1 st FG9 3PT FT% 2 nd FG9 3PT FT%	5 11 % 2 6 13 % 5 6 11	7-33 2-4 8-9 3-35 i-15 1-12	51.5% 50.0% 88.9% 37.1% 33.3% 91.7%
NO. 11 4 0 2 23 25	Name Andrew Carr Efton Reid Kevin Miller Cameron Hildreth Hunter Sallis Zach Keller	G	Min 28:48 19:49 31:16 30:06 33:57 20:11	FG M-A 4-9 5-9 4-14 5-12 8-14 1-3	3P M-A 0-3 1-1 0-1 2-2 2-6 0-1	M-A 7-7 2-2 6-6 2-2 2-4 0-0	0R 2 2 0 0 4 0	DR 6 2 2 5 1	тот 8 8 2 2 9 1	PF 0 4 2 4 1 1	FD 5 1 5 2 4 1	15 13 14 14 20 2	0 2 2 1 1 2	2 1 3 0 0 0	2 2 1 1 1 2	BS 1 0 0 2 0	BA 0 1 1 0 1 1	21 10 18 18 20 13	1 st FG9 3PT FT% 2 nd FG9 3PT FT% GM FG9	5 17 % 2 5 18 5 18 5 18 5 18 5 18 5 18	7-33 2-4 8-9 3-35 i-15 1-12 0-68	51.5% 50.0% 88.9% 37.1% 33.3% 91.7% 44.1%
NO. 11 4 0 2 23 25 20	Name Andrew Carr Efton Reid Kevin Miller Cameron Hildreth Hunter Sallis Zach Keller Parker Friedrichsen	G	Min 28:48 19:49 31:16 30:06 33:57 20:11 20:29	FG M-A 4-9 5-9 4-14 5-12 8-14 1-3 1-3	3P M-A 0-3 1-1 0-1 2-2 2-6 0-1 1-3	M-A 7-7 2-2 6-6 2-2 2-4 0-0 0-0	0R 2 2 0 0 4 0 0	DR 6 6 2 2 5	TOT 8 8 2 2 9 1 0	PF 0 4 2 4 1 1 2	FD 5 1 5 2 4 1 0	15 13 14 14 20 2 3	0 2 2 1 1 2 0	2 1 3 0 0 0 0	2 2 1 1 1 2 0	BS 1 0 0 2 0 0 0	BA 0 1 1 0 1 1 1 0	21 10 18 18 20 13 11	1 st FG9 3PT FT% 2 nd FG9 3PT FT% GM FG9 3PT	5 17 % 2 5 10 5 10 5 10 5 30 76 7	7-33 2-4 8-9 3-35 i-15 1-12 0-68 '-19	51.5% 50.0% 88.9% 37.1% 33.3% 91.7% 44.1% 36.8%
NO. 11 4 0 2 23 25 20 1	Name Andrew Carr Efton Reid Kevin Miller Cameron Hildreth Hunter Sallis Zach Keller Parker Friedrichsen Marqus Marion	G	Min 28:48 19:49 31:16 30:06 33:57 20:11 20:29 11:12	FG M-A 4-9 5-9 4-14 5-12 8-14 1-3 1-3 1-2	3P M-A 0-3 1-1 0-1 2-2 2-6 0-1 1-3 0-0	M-A 7-7 2-2 6-6 2-2 2-4 0-0 0-0 0-0	OR 2 2 0 0 4 0 0 3	DR 6 2 2 5 1 0 1	TOT 8 8 2 2 9 1 0 4	PF 0 4 2 4 1 1 2 1 2 1	FD 5 1 5 2 4 1 0 0 0	15 13 14 14 20 2 3 2	0 2 2 1 1 2 0 0	2 1 3 0 0 0 0 0 0	2 2 1 1 1 2 0 0	BS 1 0 0 2 0 0 0 0 0	BA 0 1 1 0 1 1 0 0 0	21 10 18 18 20 13 11 2	1 st FG9 3PT FT% 2 nd FG9 3PT FT% GM FG9 3PT FT%	5 17 % 2 5 18 5 19 5 19 5 19 5 19 5 19 76 7 9 19	7-33 2-4 8-9 3-35 i-15 1-12 0-68 '-19 9-21	51.5% 50.0% 88.9% 37.1% 33.3% 91.7% 44.1% 36.8% 90.5%
NO. 11 4 0 2 23 25 20 1 10	Name Andrew Carr Etton Reid Kevin Miller Cameron Hildreth Hunter Sallis Zach Keller Parker Friedrichsen Marqus Marion Abramo Canka	G	Min 28:48 19:49 31:16 30:06 33:57 20:11 20:29 11:12 01:28	FG M-A 4-9 5-9 4-14 5-12 8-14 1-3 1-3 1-2 0-0	3P M-A 0-3 1-1 0-1 2-2 2-6 0-1 1-3 0-0 0-0 0-0	M-A 7-7 2-2 6-6 2-2 2-4 0-0 0-0 0-0 0-0 0-0	OR 2 2 0 0 4 0 3 0 3 0	DR 6 2 2 5 1 0 1 1	TOT 8 8 2 9 1 0 4 1	PF 0 4 2 4 1 1 2 1 2 1 0	FD 5 1 5 2 4 1 0 0 0 0	15 13 14 14 20 2 3 2 0	0 2 2 1 1 2 0 0 0	2 1 3 0 0 0 0 0 0 0	2 2 1 1 1 2 0 0 0 0	BS 1 0 0 2 0 0 0 0 0 0 0	BA 0 1 1 0 1 1 0 0 0 0	21 10 18 18 20 13 11 2 2	1 st FG9 3PT FT% 2 nd FG9 3PT FT% GM FG9 3PT FT%	5 17 % 2 5 18 5 19 5 19 5 19 5 19 5 19 76 7 9 19	7-33 2-4 8-9 3-35 i-15 1-12 0-68 '-19 9-21	51.5% 50.0% 88.9% 37.1% 33.3% 91.7% 44.1% 36.8%
NO. 11 4 0 2 23 25 20 1 10 45	Name Andrew Carr Efton Reid Kevin Miller Cameron Hidreth Hunter Sallis Zach Keller Parker Friedrichsen Marqus Marion Abramo Canka Vincent Ricchiuti	G	Min 28:48 19:49 31:16 30:06 33:57 20:11 20:29 11:12 01:28 01:22	FG M-A 4-9 5-9 4-14 5-12 8-14 1-3 1-3 1-3 1-2 0-0 1-2	3P M-A 0-3 1-1 0-1 2-2 2-6 0-1 1-3 0-0 0-0 0-0 1-2	M-A 7-7 2-2 6-6 2-2 2-4 0-0 0-0 0-0 0-0 0-0 0-0 0-0	OR 2 2 0 0 4 0 4 0 3 0 0 3 0 0	DR 6 2 2 5 1 0 1 1 0	TOT 8 8 2 9 1 0 4 1 0	PF 0 4 2 4 1 1 2 1 0 0 0	FD 5 1 5 2 4 1 0 0 0 0 0	15 13 14 14 20 2 3 2 0 3	0 2 2 1 1 2 0 0 0 1 0	2 1 3 0 0 0 0 0 0 0 0 0 0	2 2 1 1 1 2 0 0 0 0 0 0	BS 1 0 0 2 0 0 0 0 0 0 0 0 0 0	BA 0 1 1 0 1 1 0 0 0	21 10 18 20 13 11 2 2 0	1 st FG9 3PT FT% 2 nd FG9 3PT FT% GM FG9 3PT FT%	5 17 % 2 5 18 5 19 5 19 5 19 5 19 5 19 76 7 9 19	7-33 2-4 8-9 3-35 i-15 1-12 0-68 '-19 9-21	51.5% 50.0% 88.9% 37.1% 33.3% 91.7% 44.1% 36.8% 90.5%
NO. 11 4 0 2 23 25 20 1 10 45 52	Name Andrew Carr Efton Reid Kevin Miller Cameron Hidreth Hunter Sallis Zach Keller Parker Friedrichsen Marqus Marion Abramo Canka Vincent Ricchult Will Underwood	G	Min 28:48 19:49 31:16 30:06 33:57 20:11 20:29 11:12 01:28	FG M-A 4-9 5-9 4-14 5-12 8-14 1-3 1-3 1-2 0-0	3P M-A 0-3 1-1 0-1 2-2 2-6 0-1 1-3 0-0 0-0 0-0	M-A 7-7 2-2 6-6 2-2 2-4 0-0 0-0 0-0 0-0 0-0	0R 2 2 0 0 4 0 4 0 0 3 0 0 0 0 0 0 0	DR 6 2 2 5 1 0 1 1 0 0	TOT 8 8 2 2 9 1 0 4 1 0 4 1 0 0	PF 0 4 2 4 1 1 2 1 2 1 0	FD 5 1 5 2 4 1 0 0 0 0	15 13 14 14 20 2 3 2 0 3 0 3 0	0 2 2 1 1 2 0 0 0	2 1 3 0 0 0 0 0 0 0	2 2 1 1 1 2 0 0 0 0	BS 1 0 0 2 0 0 0 0 0 0 0	BA 0 1 1 0 1 1 0 0 0 0 0 0	21 10 18 18 20 13 11 2 2	1 st FG9 3PT FT% 2 nd FG9 3PT FT% GM FG9 3PT FT%	5 17 % 2 5 18 5 19 5 19 5 19 5 19 5 19 76 7 9 19	7-33 2-4 8-9 3-35 i-15 1-12 0-68 '-19 9-21	51.5% 50.0% 88.9% 37.1% 33.3% 91.7% 44.1% 36.8% 90.5%
NO. 11 4 0 2 23 25 20 1 10 45 52 Tear	Name Andrew Carr Eton Reid Kevin Miller Cameron Hidreth Hunter Sallis Zach Keller Parker Friedrichsen Marqus Marion Abramo Canka Vincent Ricchiuti Will Underwood n	G	Min 28:48 19:49 31:16 30:06 33:57 20:11 20:29 11:12 01:28 01:22	FG M-A 4-9 5-9 4-14 5-12 8-14 1-3 1-3 1-3 1-2 0-0 1-2 0-0	3P M-A 0-3 1-1 0-1 2-2 2-6 0-1 1-3 0-0 0-0 1-2 0-0	M-A 7-7 2-2 6-6 2-2 2-4 0-0 0-0 0-0 0-0 0-0 0-0 0-0 0-0	OR 2 2 0 0 4 0 0 3 0 0 0 0 0 0 0 0 0	DR 6 2 2 5 1 0 1 1 0 0 2 2	TOT 8 8 2 9 1 0 4 1 0 0 2 2	PF 0 4 2 4 1 1 2 1 0 0 0 0	FD 5 1 5 1 5 2 4 1 0 0 0 0 0 0 0 0 0 0 0 0 0 0 0 0 0 0	15 13 14 14 20 2 3 2 0 3 0 0 0	0 2 2 1 1 2 0 0 1 0 0	2 1 3 0 0 0 0 0 0 0 0 0 1	2 2 1 1 1 1 2 0 0 0 0 0 0 0 0	BS 1 0 0 2 0 0 0 0 0 0 0 0 0 0 0	BA 0 1 1 0 1 1 1 0 0 0 0 0 0 0 0	21 10 18 18 20 13 11 2 2 0 0 0	1 st FG9 3PT FT% 2 nd FG9 3PT FT% GM FG9 3PT FT%	5 17 % 2 5 18 5 19 5 19 5 19 5 19 5 19 76 7 9 19	7-33 2-4 8-9 3-35 i-15 1-12 0-68 '-19 9-21	51.5% 50.0% 88.9% 37.1% 33.3% 91.7% 44.1% 36.8% 90.5%
NO. 11 4 0 2 23 25 20 1 10 45 52	Name Andrew Carr Eton Reid Kevin Miller Cameron Hidreth Hunter Sallis Zach Keller Parker Friedrichsen Marqus Marion Abramo Canka Vincent Ricchiuti Will Underwood n	G	Min 28:48 19:49 31:16 30:06 33:57 20:11 20:29 11:12 01:28 01:22	FG M-A 4-9 5-9 4-14 5-12 8-14 1-3 1-3 1-3 1-2 0-0 1-2	3P M-A 0-3 1-1 0-1 2-2 2-6 0-1 1-3 0-0 0-0 0-0 1-2	M-A 7-7 2-2 6-6 2-2 2-4 0-0 0-0 0-0 0-0 0-0 0-0 0-0	0R 2 2 0 0 4 0 4 0 0 3 0 0 0 0 0 0 0	DR 6 2 2 5 1 0 1 1 0 0	TOT 8 8 2 2 9 1 0 4 1 0 4 1 0 0	PF 0 4 2 4 1 1 2 1 0 0 0	FD 5 1 5 1 5 2 4 1 0 0 0 0 0 0 0 0 0 0 0 0 0 0 0 0 0 0	15 13 14 14 20 2 3 2 0 3 0 3 0	0 2 2 1 1 2 0 0 1 0 0 1 0 0 9	2 1 3 0 0 0 0 0 0 0 0 0 0 0 1 7	2 2 1 1 1 1 2 0 0 0 0 0 0 0 0 0 0 9	BS 1 0 0 2 0 0 0 0 0 0 0 0 0 0	BA 0 1 1 0 1 1 0 0 0 0 0 0 0 0 0	21 10 18 18 20 13 11 2 2 0 0 0 23	1 st FG9 3PT FT% 2 nd FG9 3PT FT% GM FG9 3PT FT%	5 17 % 2 5 18 5 19 5 19 5 19 5 19 5 19 76 7 5 19	7-33 2-4 8-9 3-35 i-15 1-12 0-68 '-19 9-21	51.5% 50.0% 88.9% 37.1% 33.3% 91.7% 44.1% 36.8% 90.5%
NO. 11 4 0 2 23 25 20 1 10 45 52 Tear	Name Andrew Carr Eton Reid Kevin Miller Cameron Hidreth Hunter Sallis Zach Keller Parker Friedrichsen Marqus Marion Abramo Canka Vincent Ricchiuti Will Underwood n	G	Min 28:48 19:49 31:16 30:06 33:57 20:11 20:29 11:12 01:28 01:22	FG M-A 4-9 5-9 4-14 5-12 8-14 1-3 1-3 1-3 1-3 1-2 0-0 1-2 0-0 30-68	3P M-A 0-3 1-1 0-1 2-2 2-6 0-1 1-3 0-0 0-0 1-2 0-0 7-19	M-A 7-7 2-2 6-6 2-2 2-4 0-0 0-0 0-0 0-0 0-0 0-0 0-0 0-0 19-21	0R 2 2 0 0 4 0 0 3 0 0 0 0 0 0 0 11	DR 6 2 2 5 1 0 1 1 0 0 2 26	TOT 8 8 2 9 1 0 4 1 0 0 2 37	PF 0 4 2 4 1 1 2 1 0 0 0 0 15	FD 5 1 5 2 4 1 0 0 0 0 0 0 0 18	15 13 14 14 20 2 3 2 0 3 0 0 86	0 2 2 1 1 2 0 0 1 0 0 0 1 0 0 9 9	2 1 3 0 0 0 0 0 0 0 0 0 0 0 0 0 0 0 0 0 0	2 2 1 1 1 2 0 0 0 0 0 0 0 0 0 0 0 0 0 0	BS 1 0 0 2 0 0 0 0 0 0 0 0 0 0 0 5 Foul	BA 0 1 1 0 1 1 1 0 0 0 0 0 0 0 0 0 0 4 s::N	21 10 18 20 13 11 2 2 0 0 0 23 20NE	1 st FG9 3PT FT% 2 nd FG9 3PT FT% GM FG9 3PT FT%	5 17 % 2 5 18 5 19 5 19 5 19 5 19 5 19 76 7 5 19	7-33 2-4 8-9 3-35 i-15 1-12 0-68 '-19 9-21	51.5% 50.0% 88.9% 37.1% 33.3% 91.7% 44.1% 36.8% 90.5%
NO. 111 4 0 2 23 25 20 1 10 45 52 Tear Tota	Name Andrew Carr Etton Reid Kovin Miller Cameron Hildreth Unter Sallis Zach Keller Parker Friedrichsen Marqus Marion Abramo Canka Vincent Ricchiuti Wil Underwood n I S VTE	C G G C H	Min 28:48 19:49 31:16 30:06 33:57 20:11 20:29 11:12 01:28 01:22 01:22	FG M-A 4-9 5-9 4-14 5-12 8-14 1-3 1-3 1-2 0-0 1-2 0-0 1-2 0-0 30-68	3P M-A 0-3 1-1 0-1 2-2 2-6 0-1 1-3 0-0 0-0 1-2 0-0 7-19 Poin	M-A 7-7 2-2 6-6 2-2 2-4 0-0 0-0 0-0 0-0 0-0 0-0 0-0 0-0 19-21 ts from	0R 2 2 0 0 4 0 0 3 0 0 0 0 0 0 0 11	DR 6 2 2 5 1 0 1 1 0 0 2 26	TOT 8 8 2 9 1 0 4 1 0 0 2 37 ECH	PF 0 4 2 4 1 1 2 1 0 0 0 0 0 15	FD 5 1 5 2 4 1 0 0 0 0 0 0 0 18	15 13 14 14 20 2 3 2 0 3 0 0 86	0 2 2 1 1 2 0 0 1 0 0 1 0 0 9	2 1 3 0 0 0 0 0 0 0 0 0 0 0 0 0 1 7 echn	2 2 1 1 1 2 0 0 0 0 0 0 0 0 0 0 0 0 0 0	BS 1 0 0 0 0 0 0 0 0 0 0 0 0 0	BA 0 1 1 0 1 1 0 0 0 0 0 0 0 0 0 0 0 0 0	21 10 18 18 20 13 11 2 2 0 0 0 23 0NE	1 st FG9 3PT FT% 2 nd FG9 3PT FT% GM FG9 3PT FT%	5 17 % 2 5 18 5 19 5 19 5 19 5 19 5 19 76 7 5 19	7-33 2-4 8-9 3-35 i-15 1-12 0-68 '-19 9-21	51.5% 50.0% 88.9% 37.1% 33.3% 91.7% 44.1% 36.8% 90.5%
NO. 111 4 0 2 23 25 20 1 10 45 52 Tear Tota Bigg	Name Andrew Carr Etton Reid Kovin Miller Cameron Hildreth Unter Sallis Zach Keller Parker Friedrichsen Marqus Marion Abramo Canka Vincent Ricchiuti Wil Underwood n I S VTE	CH 0:00) 2	Min 28:48 19:49 31:16 30:06 33:57 20:11 20:29 11:12 01:28 01:22 01:22	FG MA 4-9 5-9 4-14 5-12 8-14 1-3 1-3 1-2 0-0 1-2 0-0 1-2 0-0 30-68 (E) 5:01)	3P M-A 0-3 1-1 0-1 2-2 2-6 0-1 1-3 0-0 0-0 1-2 0-0 7-19 Poin	M-A 7-7 2-2 6-6 2-2 2-4 0-0 0-0 0-0 0-0 0-0 0-0 0-0 19-21 ts from overs	0R 2 2 0 0 4 0 0 3 0 0 0 0 0 0 0 11	DR 6 2 2 5 1 0 1 1 0 0 2 26 VT	TOT 8 8 2 2 9 1 0 4 1 0 0 2 37	PF 0 4 2 4 1 1 2 1 0 0 0 0 0 15	FD 5 1 5 2 4 1 0 0 0 0 0 0 0 18	15 13 14 14 20 2 3 2 0 3 0 0 86	0 2 2 1 1 2 0 0 1 0 0 1 0 0 1 0 0 9 Te	2 1 3 0 0 0 0 0 0 0 0 0 0 0 0 0 0 0 0 0 0	2 2 1 1 1 2 0 0 0 0 0 0 0 0 0 0 0 0 0 0	BS 1 0 0 2 0 0 0 0 0 0 0 0 0 0 0 0 0	BA 0 1 1 0 1 1 0 0 0 0 0 0 0 0 0 0 0 0 0	21 10 18 18 20 13 11 2 2 0 0 0 23 ONE	1 st FG9 3PT FT% 2 nd FG9 3PT FT% GM FG9 3PT FT%	5 17 % 2 5 18 5 19 5 19 5 19 5 19 5 19 76 7 5 19	7-33 2-4 8-9 3-35 i-15 1-12 0-68 '-19 9-21	51.5% 50.0% 88.9% 37.1% 33.3% 91.7% 44.1% 36.8% 90.5%
NO. 11 4 0 2 23 25 20 1 10 45 52 Tear Tota Bigg	Name Andrew Carr Etton Reid Kovin Miller Cameron Hildreth Cameron Hildreth Tacher Koller Parker Friedrichsen Margus Marion Abramo Canka Vincent Ricchuidi Will Underwood n Is set lead 0 (11 st 2	CH 0:00) 2	Min 28:48 19:49 31:16 30:06 33:57 20:11 20:29 11:12 01:28 01:22 01:22 01:22 WAP 28 (2 nd 11(2 nd	FG MA 4-9 5-9 4-14 5-12 8-14 1-3 1-3 1-2 0-0 1-2 0-0 1-2 0-0 30-68 (E) 5:01)	3P M-A 0-3 1-1 0-1 2-2 2-6 0-1 1-3 0-0 0-0 1-2 0-0 7-19 Poin Turn Pain	M-A 7-7 2-2 6-6 2-2 2-4 0-0 0-0 0-0 0-0 0-0 0-0 0-0 19-21 ts from overs	0R 2 2 0 0 4 0 0 3 0 0 0 0 0 0 11	DR 6 2 2 5 1 0 1 1 1 0 0 2 26 VT	TOT 8 8 2 9 1 0 4 1 0 0 2 37 ECH 7	PF 0 4 2 4 1 1 2 1 0 0 0 0 1 5	FD 5 1 5 2 4 1 0 0 0 0 0 0 0 0 1 8	15 13 14 14 20 2 3 2 0 3 0 0 86	0 2 2 1 1 2 0 0 1 0 0 0 1 0 0 9 9	2 1 3 0 0 0 0 0 0 0 0 0 0 0 0 0 0 0 0 0 0	2 2 1 1 1 2 0 0 0 0 0 0 0 0 0 0 0 0 0 0	BS 1 0 0 0 0 0 0 0 0 0 0 0 0 0	BA 0 1 1 0 1 1 0 0 0 0 0 0 0 0 0 0 0 0 0	21 10 18 18 20 13 11 2 2 0 0 0 23 ONE	1 st FG9 3PT FT% 2 nd FG9 3PT FT% GM FG9 3PT FT%	5 17 % 2 5 18 5 19 5 19 5 19 5 19 5 19 76 7 9 19	7-33 2-4 8-9 3-35 i-15 1-12 0-68 '-19 9-21	51.5% 50.0% 88.9% 37.1% 33.3% 91.7% 44.1% 36.8% 90.5%
NO. 11 4 0 2 23 25 20 1 10 45 52 Tear Tota Bigg Best Lead	Name Andrew Carr Efton Reid Kovin Miller Cameron Hidreth Hunter Sallis Zach Koller Parker Friedrichsen Margus Marion Abramo Canka Vincent Ricchiuti Will Underwood n Is VTE est Ioad 0 (11 st 2 Scoring Run 5(2 rd 1)	CH 0:00) 2 5:53)	Min 28:48 19:49 31:16 30:06 33:57 20:11 20:29 11:12 01:22 01:22 01:22 WAR 28 (2 nd 1 11(2 nd 1)	FG MA 4-9 5-9 4-14 5-12 8-14 1-3 1-3 1-2 0-0 1-2 0-0 1-2 0-0 30-68 (E) 5:01)	3P MA 0-3 1-1 0-1 2-2 2-6 0-1 1-3 0-0 0-0 0-0 7-19 Poin Turn Pain Secc	M-A 7-7 2-2 6-6 2-2 2-4 0-0 0-0 0-0 0-0 0-0 0-0 0-0 0-0 19-21 ts from overs	0R 2 2 0 0 4 0 0 3 0 0 0 0 0 0 11	DR 6 2 2 5 1 0 1 1 1 0 0 2 26 VT	TOT 8 8 2 9 1 0 4 1 0 2 37	PF 0 4 2 4 1 1 2 1 0 0 0 0 0 15 W A 2 3 3 1	FD 5 1 5 2 4 1 0 0 0 0 0 0 0 0 0 0 0 0 0 0 0 0 0 0	15 13 14 14 20 2 3 2 0 3 0 0 86	0 2 2 1 1 2 0 0 1 0 0 1 0 0 1 0 0 9 Te	2 1 3 0 0 0 0 0 0 0 0 0 0 0 0 0 0 0 0 0 0	2 2 1 1 1 2 0 0 0 0 0 0 0 0 0 0 0 0 0 0	BS 1 0 0 2 0 0 0 0 0 0 0 0 0 0 0 0 0	BA 0 1 1 0 1 1 0 0 0 0 0 0 0 0 0 0 0 0 0	21 10 18 18 20 13 11 2 2 0 0 0 23 0 0 23 0 0 7 T	1 st FG9 3PT FT% 2 nd FG9 3PT FT% GM FG9 3PT FT%	5 17 % 2 5 18 5 19 5 19 5 19 5 19 5 19 76 7 9 19	7-33 2-4 8-9 3-35 i-15 1-12 0-68 '-19 9-21	51.5% 50.0% 88.9% 37.1% 33.3% 91.7% 44.1% 36.8% 90.5%

NC	ад					Vir	gini 24 D	ia Te	ketball BCh 8 L. Tuci 24 Mer	at Fl ker Ci	orio	la S	tate	в			Offic	isle- Is	mial	rckia Al	Game D Atten	ime: 4:00 F uration: 2: dance: 5,0
Virgin	nia Tech - 74		Re	cord: 9	-5 (1-2)												Onic	iais. Ja	anie Lu	JUNIC, NJ	Desal, mil	inael Houe
J				FG	3P	FT	Re	ebou	inds	For	ıls	тр	AS	то	ST	Blo	cks	. 1		Shooti	ng By P	eriod
NO.	Name		Min	M-A	M-A	M-A	OR	DR	тот	PF	FD	IP	AS	10	51	BS	ва	+/-	1 st	FG%	12-28	42.99
23	Tyler Nickel	F	20:14	2-4	1-2	4-5	1	0	1	1	3	9	1	2	0	0	0	6		3PT%	5-14	35.7%
15	Lynn Kidd	С	25:17	1-5	0-0	0-0	3	5	8	4	1	2	3	3	0	1	1	-6		FT%	1-3	33.39
0	Hunter Cattoo		37:42	6-8	5-6	2-2	1	4	5	1	3	19	1	2	1	0	0	-1	2 nd	FG%	13-23	56.5%
3	Sean Pedulla	G	33:42	9-17	3-6	5-8	0	2	2	4	7	26	2	4	0	0	0	6		3PT%	6-9	66.7%
4	Mekhi Long	G		1-3	0-1	2-4	0	4	4	3	2	4	1	1	0	2	0	9		FT%	12-17	70.6%
31			25:14	1-3	0-2	0-0	0	3	3	4	2	2	0	2	0	1	0	-11	GM	FG%	25-51	49.09
2	MJ Collins		22:04	4-8	2-5	0-1	1	3	4	1	1	10	1	1	0	0	0	-11		3PT%	11-23	47.8%
10	Brandon Rech	nsteiner	06:18	0-1	0-1	0-0	0	0	0	1	0	0	0	1	1	0	0	-9		FT%	13-20	65.0%
34	Mylyjael Potea	at	10:31	1-2	0-0	0-0	1	5	6	5	0	2	0	0	0	0	0	2		Dead	Ball Reb	ounds: 4,
Tear	m						0	2	2			0		0								
Tota	als			25-51	11-23	13-20	7	28	35	24	19	74	9	16	2	4	1	-3				
loric	da State - 77		Re	cord: 8	-6 (2-1)													ONE				
				FG	3P	FT			nds	For		ΤР	AS	то	ST	Blo	cks	+/-	, st		ng By P	
NO.	. Name	. F	Min	FG M-A	3P M-A	M-A	OR	DR	тот	PF	FD		-		- · ·	BS	CKS BA	+/-	1 st	FG%	10-26	38.5%
			Min 27:43	FG	3P M-A 0-4		OR 2	DR 6		PF 1		10	4	1	0	BS 0	cks BA 3	+/-	1 st			38.59 12.59
NO. 2	. Name Jamir Watkins De'Ante Gree		Min 27:43 10:11	FG M-A 3-14	3P M-A	M-A 4-5	0R 2 0	DR	тот 8	PF 1 0	FD 3 2	10 5	4	1	0	вs 0 0	cks BA 3 0	+/- 4 -5	Ĺ	FG% 3PT% FT%	10-26 1-8 6-7	38.59 12.59 85.79
NO. 2 5	. Name Jamir Watkins De'Ante Gree Baba Miller	n F	Min 27:43 10:11 26:21	FG M-A 3-14 1-2	3P M-A 0-4 0-0	м-а 4-5 3-3	OR 2	DR 6 0	тот 8 0	PF 1	FD 3	10	4	1	0	BS 0	cks BA 3	+/-	Ĺ	FG% 3PT%	10-26 1-8	38.59 12.59 85.79 51.49
NO. 2 5 11 1	. Name Jamir Watkins De'Ante Gree	n F F G	Min 27:43 10:11 26:21 16:41	FG M-A 3-14 1-2 3-5	3P M-A 0-4 0-0 1-2	M-A 4-5 3-3 1-3	0R 2 0 3	DR 6 0 7	тот 8 0 10	PF 1 0 5	FD 3 2 5	10 5 8	4 0 5	1 0 1	0 0 3	BS 0 0	cks BA 3 0	+/- 4 -5 5	Ĺ	FG% 3PT% FT% FG%	10-26 1-8 6-7 18-35	38.59 12.59 85.79 51.49 28.69
NO. 2 5 11 1	Name Jamir Watkins De'Ante Gree Baba Miller Jalen Warley	n F F G	Min 27:43 10:11 26:21 16:41	FG M-A 3-14 1-2 3-5 2-5	3P M-A 0-4 0-0 1-2 0-0	M-A 4-5 3-3 1-3 1-3	OR 2 0 3	DR 6 0 7 0	тот 8 0 10 3	PF 1 0 5 4	FD 3 2 5 2	10 5 8 5	4 0 5 1	1 0 1	0 0 3 0	BS 0 0 0	cks BA 3 0 0 0	+/- 4 -5 5 -4	2 nd	FG% 3PT% FT% FG% 3PT%	10-26 1-8 6-7 18-35 2-7	38.59 12.59 85.79 51.49 28.69 54.59
NO. 2 5 11 1 22	Name Jamir Watkins De'Ante Gree Baba Miller Jalen Warley Darin Green J Cameron Corl	n F F G Ir. G hen	Min 27:43 10:11 26:21 16:41 31:28	FG M-A 3-14 1-2 3-5 2-5 4-7	3P M-A 0-4 0-0 1-2 0-0 2-4	M-A 4-5 3-3 1-3 1-3 0-0	0R 2 0 3 3 0	DR 6 0 7 0 1	тот 8 0 10 3 1	PF 1 0 5 4 2	FD 3 2 5 2 0	10 5 8 5 10	4 0 5 1 2	1 0 1 1	0 0 3 0 3	BS 0 0 0 0 0	cks BA 3 0 0 0 0	+/- 4 -5 5 -4 6	2 nd	FG% 3PT% FT% FG% 3PT% FT%	10-26 1-8 6-7 18-35 2-7 12-22	38.59 12.59 85.79 51.49 28.69 54.59 45.99
NO. 2 5 11 1 22 3 10	Name Jamir Watkins De'Ante Gree Baba Miller Jalen Warley Darin Green J Cameron Cort	n F F G Ir. G hen	Min 27:43 10:11 26:21 16:41 31:28 16:43	FG M-A 3-14 1-2 3-5 2-5 4-7 4-4	3P M-A 0-4 0-0 1-2 0-0 2-4 0-0	M-A 4-5 3-3 1-3 1-3 0-0 1-1	0R 2 0 3 3 0 1	DR 6 0 7 0 1 2	тот 8 0 10 3 1 3	PF 1 0 5 4 2 1	FD 3 2 5 2 0 2	10 5 8 5 10 9	4 0 5 1 2 0	1 0 1 1 1 0	0 0 3 0 3 0	BS 0 0 0 0 0 1	cks BA 3 0 0 0 0 0	+/- 4 -5 5 -4 6	2 nd	FG% 3PT% FT% FG% 3PT% FT% FG%	10-26 1-8 6-7 18-35 2-7 12-22 28-61	38.59 12.59 85.79 51.49 28.69 54.59 45.99 20.09
NO. 2 5 11 1 22 3 10	Name Jamir Watkins De'Ante Gree Baba Miller Jalen Warley Darin Green J Cameron Corl Taylor Bol Box	n F G Ir. G hen wen	Min 27:43 10:11 26:21 16:41 31:28 16:43 13:31	FG M-A 3-14 1-2 3-5 2-5 4-7 4-4 2-4	3P M-A 0-4 0-0 1-2 0-0 2-4 0-0 0-1	M-A 4-5 3-3 1-3 1-3 0-0 1-1 2-4	0R 2 0 3 3 0 1 0	DR 6 0 7 0 1 2 0	тот 8 0 10 3 1 3 0	PF 1 0 5 4 2 1 2	FD 3 2 5 2 0 2 2	10 5 8 5 10 9 6	4 0 5 1 2 0 0	1 0 1 1 1 0 1	0 0 3 0 3 0 0 0	BS 0 0 0 0 0 1 0	cks BA 3 0 0 0 0 0 0 0	+/- 4 -5 5 -4 6 6 -1	2 nd	FG% 3PT% FG% 3PT% FT% FG% 3PT% FT%	10-26 1-8 6-7 18-35 2-7 12-22 28-61 3-15 18-29	38.59 12.59 85.79 51.49 28.69 54.59 45.99 20.09 62.19
NO. 2 5 11 1 22 3 10 23 0	Name Jamir Watkins De'Ante Green Baba Miller Jalen Warley Darin Green J Cameron Cort Taylor Bol Boo Primo Spears Chandler Jack	n F G Ir. G hen wen	Min 27:43 10:11 26:21 16:41 31:28 16:43 13:31 24:43	FG M-A 3-14 1-2 3-5 2-5 4-7 4-4 2-4 4-9	3P M-A 0-4 0-0 1-2 0-0 2-4 0-0 0-1 0-1	M-A 4-5 3-3 1-3 1-3 0-0 1-1 2-4 3-5	OR 2 0 3 3 0 1 0 0 0	DR 6 0 7 0 1 2 0 1	тот 8 0 10 3 1 3 0 1	PF 1 0 5 4 2 1 2 2 2	FD 3 2 5 2 0 2 2 5	10 5 8 5 10 9 6 11	4 0 5 1 2 0 0 2	1 0 1 1 1 0 1 3	0 0 3 0 3 0 0 1	BS 0 0 0 0 0 1 0 0	Cks BA 3 0 0 0 0 0 0 0 0 0	+/- 4 -5 5 -4 6 6 -1 0	2 nd	FG% 3PT% FG% 3PT% FT% FG% 3PT% FT%	10-26 1-8 6-7 18-35 2-7 12-22 28-61 3-15 18-29	38.59 12.59 85.79 51.49 28.69 54.59 45.99 20.09 62.19
NO. 2 5 11 1 22 3 10 23 0	Name Jamir Watkins De'Ante Green Baba Miller Jalen Warley Darin Green J Cameron Cort Taylor Bol Boo Primo Spears Chandler Jack	n F F G Ir. G hen wen Kson	Min 27:43 10:11 26:21 16:41 31:28 16:43 13:31 24:43 09:11	FG M-A 3-14 1-2 3-5 2-5 4-7 4-4 2-4 4-9 0-2	3P M-A 0-4 0-0 1-2 0-0 2-4 0-0 0-1 0-1 0-1	M-A 4-5 3-3 1-3 1-3 0-0 1-1 2-4 3-5 0-0	OR 2 0 3 0 1 0 0 1 0	DR 6 0 7 0 1 2 0 1 0 1 0	тот 8 0 10 3 1 3 0 1 1 1 1	PF 1 0 5 4 2 1 2 1 1 2 1	FD 3 2 5 2 0 2 2 5 0	10 5 8 5 10 9 6 11 0	4 0 5 1 2 0 0 2 1	1 0 1 1 1 0 1 3 1	0 0 3 0 3 0 0 1 1	BS 0 0 0 0 0 1 0 0 0 0	Cks BA 3 0 0 0 0 0 0 0 0 0 0 0 0	+/- 4 -5 5 -4 6 6 -1 0 -4 -1 7	2 nd	FG% 3PT% FG% 3PT% FT% FG% 3PT% FT%	10-26 1-8 6-7 18-35 2-7 12-22 28-61 3-15 18-29	38.59 12.59 85.79 51.49 28.69 54.59 45.99 20.09 62.19
NO. 2 5 11 1 22 3 10 23 0 20 33	Name Jamir Watkins De'Ante Grees Baba Miller Jalen Warley Darin Green J Cameron Cort Taylor Bol Box Primo Spears Chandler Jack Josh Nickelbe	n F F G Ir. G hen wen Kson	Min 27:43 10:11 26:21 16:41 31:28 16:43 13:31 24:43 09:11 09:31	FG M-A 3-14 1-2 3-5 2-5 4-7 4-4 2-4 4-9 0-2 0-2	3P M-A 0-4 0-0 1-2 0-0 2-4 0-0 2-4 0-0 0-1 0-1 0-1 0-1 0-2	M-A 4-5 3-3 1-3 1-3 0-0 1-1 2-4 3-5 0-0 2-2	0R 2 0 3 3 0 1 0 0 1 0 1 0 0	DR 6 0 7 0 1 2 0 1 2 0 1 0 0 2 0 2 0	тот 8 0 10 3 1 3 0 1 1 1 0 3 0 1 0 3 0 1 0 3 0 1 1 1 1 1 1 1 1 1 1 1 1 1	PF 1 0 5 4 2 1 2 1 0 0 0	FD 3 2 5 2 0 2 5 0 1	10 5 8 5 10 9 6 11 0 2 11 0	4 0 5 1 2 0 0 2 1 0	1 0 1 1 1 1 1 0 1 3 1 0 1 0 1 0	0 0 3 0 3 0 0 1 1 0	BS 0 0 0 0 0 1 0 0 0 0 0 0	Cks BA 3 0 0 0 0 0 0 0 0 0 0 0 0 0 0 0 0 0 0	+/- 4 -5 5 -4 6 6 -1 0 -4 -1	2 nd	FG% 3PT% FG% 3PT% FT% FG% 3PT% FT%	10-26 1-8 6-7 18-35 2-7 12-22 28-61 3-15 18-29	38.59 12.59 85.79 51.49 28.69 54.59 45.99 20.09 62.19
NO. 2 5 11 1 22 3 10 23 0 20 33	Name Jamir Watkins De'Ante Gree Baba Miller Jalen Warley Darin Green J Cameron Cort Taylor Bol Boo Primo Spears Chandler Jack Josh Nickelbe Jaylan Gainey Tom House	n F F G Ir. G hen wen Kson	Min 27:43 10:11 26:21 16:41 31:28 16:43 13:31 24:43 09:11 09:31 11:45	FG M-A 3-14 1-2 3-5 2-5 4-7 4-4 2-4 4-9 0-2 0-2 5-7	3P M-A 0-4 0-0 1-2 0-0 2-4 0-0 0-1 0-1 0-1 0-1 0-2 0-0	M-A 4-5 3-3 1-3 1-3 0-0 1-1 2-4 3-5 0-0 2-2 1-3	0R 2 0 3 3 0 1 0 0 1 0 0 1 0 1 0 1 1 0	DR 6 0 7 0 1 2 0 1 2 0 1 0 0 2	тот 8 0 10 3 1 3 0 1 1 1 0 3 3 0 1 1 0 3 1 1 3 0 1 1 3 0 1 3 0 1 3 1 3 0 1 3 1 3 0 1 3 1 1 1 3 1 1 1 1 1 1 1 1 1 1 1 1 1	PF 1 0 5 4 2 1 2 1 0 1 0 1 1 0 1 0 1 0 1 0 1 0 1 0	FD 3 2 5 2 0 2 2 5 0 1 2	10 5 8 5 10 9 6 11 0 2 11	4 0 5 1 2 0 0 2 1 0 0 2	1 0 1 1 1 0 1 3 1 0 1	0 0 3 0 3 0 1 1 0 0	BS 0 0 0 0 0 1 0 0 0 0 0 0 0 0	cks BA 3 0 0 0 0 0 0 0 0 0 0 0 0 0 0 1	+/- 4 -5 5 -4 6 6 -1 0 -4 -1 7	2 nd	FG% 3PT% FG% 3PT% FT% FG% 3PT% FT%	10-26 1-8 6-7 18-35 2-7 12-22 28-61 3-15 18-29	38.59 12.59 85.79 51.49 28.69 54.59 45.99 20.09 62.19
NO. 2 5 11 1 22 3 10 23 0 20 33 12	Name Jamir Watkins De'Ante Gree Baba Miller Jalen Warley Darin Green J Cameron Cort Taylor Bol Boo Primo Spears Chandler Jack Josh Nickelbe Jaylan Gainey Tom House m	n F F G Ir. G hen wen Kson	Min 27:43 10:11 26:21 16:41 31:28 16:43 13:31 24:43 09:11 09:31 11:45	FG M-A 3-14 1-2 3-5 2-5 4-7 4-4 2-4 4-9 0-2 0-2 5-7	3P M-A 0-4 0-0 1-2 0-0 2-4 0-0 0-1 0-1 0-1 0-1 0-2 0-0	M-A 4-5 3-3 1-3 1-3 0-0 1-1 2-4 3-5 0-0 2-2 1-3	0R 2 0 3 3 0 1 0 0 1 0 0 1 0 0 1 0 0 0	DR 6 0 7 0 1 2 0 1 2 0 1 0 0 2 0 2 0	тот 8 0 10 3 1 3 0 1 1 1 0 3 0 1 0 3 0 1 0 3 0 1 1 1 1 1 1 1 1 1 1 1 1 1	PF 1 0 5 4 2 1 2 1 0 1 0 1 1 0 1 0 1 0 1 0 1 0 1 0	FD 3 2 5 2 0 2 2 5 0 1 2 0 1 2 0	10 5 8 5 10 9 6 11 0 2 11 0	4 0 5 1 2 0 0 2 1 0 0 2	1 0 1 1 1 1 1 0 1 3 1 0 1 0 1 0	0 0 3 0 3 0 1 1 0 0	BS 0 0 0 0 0 1 0 0 0 0 0 0 0 0	cks BA 3 0 0 0 0 0 0 0 0 0 0 0 0 0 0 1	+/- 4 -5 5 -4 6 6 -1 0 -4 -1 7	2 nd	FG% 3PT% FG% 3PT% FT% FG% 3PT% FT%	10-26 1-8 6-7 18-35 2-7 12-22 28-61 3-15 18-29	Period 38.59 12.59 85.79 51.49 28.69 54.59 45.99 20.09 62.19 ounds: 5,
NO. 2 5 11 1 22 3 10 23 0 20 33 20 33 21 Tear	Name Jamir Watkins De'Ante Gree Baba Miller Jalen Warley Darin Green J Cameron Cort Taylor Bol Boo Primo Spears Chandler Jack Josh Nickelbe Jaylan Gainey Tom House m	n F F G Ir. G hen wen Kson	Min 27:43 10:11 26:21 16:41 31:28 16:43 13:31 24:43 09:11 09:31 11:45	FG M-A 3-14 1-2 3-5 2-5 4-7 4-4 2-4 4-9 0-2 0-2 5-7 0-0	3P M-A 0-4 0-0 1-2 0-0 2-4 0-0 0-1 0-1 0-1 0-1 0-2 0-0 0-0 0-0	M-A 4-5 3-3 1-3 1-3 0-0 1-1 2-4 3-5 0-0 2-2 1-3 0-0	0R 2 0 3 3 0 1 0 0 1 0 0 1 0 0 1 0 0 0	DR 6 0 7 0 1 2 0 1 2 0 2 0 2	TOT 8 0 10 3 1 3 0 1 1 0 3 0 2	PF 1 0 5 4 2 1 2 1 0 1 0 1 0 1 0	FD 3 2 5 2 0 2 2 5 0 1 2 0 1 2 0	10 5 8 5 10 9 6 11 0 2 11 0 0	4 0 5 1 2 0 0 2 1 0 0 2 1 0 0 0 15	1 0 1 1 1 1 0 1 3 1 0 1 0 1 0 0 10	0 0 3 0 3 0 0 1 1 0 0 0 1 1 0 0 0 8	BS 0 0 0 0 0 0 0 0 0 0 0 0 0 0 0 0 0	cks BA 3 0 0 0 0 0 0 0 0 0 0 0 0 0 0 0 0 1 0 0 4	+/- 4 -5 5 -4 6 6 6 -1 0 -4 -1 7 2 3	2 nd	FG% 3PT% FG% 3PT% FT% FG% 3PT% FT%	10-26 1-8 6-7 18-35 2-7 12-22 28-61 3-15 18-29	38.59 12.59 85.79 51.49 28.69 54.59 45.99 20.09 62.19
NO. 2 5 11 1 22 3 10 23 0 20 33 12 Tear Tota	Name Jamir Watkins De'Ante Gree Baba Miller Jalen Warley Darin Green J Cameron Cort Taylor Bol Boo Primo Spears Chandler Jack Josh Nickelbe Jaylan Gainey Tom House m Mas	n F F G hen wen xson erry /	Min 27:43 10:11 26:21 16:41 31:28 16:43 13:31 24:43 09:11 09:31 11:45 02:12	FG M-A 3-14 1-2 3-5 2-5 4-7 4-4 2-4 4-9 0-2 0-2 5-7 0-0 28-61	3P M-A 0-4 0-0 1-2 0-0 2-4 0-0 0-1 0-1 0-1 0-1 0-1 0-2 0-0 0-0 3-15	M-A 4-5 3-3 1-3 1-3 0-0 1-1 2-4 3-5 0-0 2-2 1-3 0-0	0R 2 0 3 3 0 1 0 0 1 0 0 1 0 0 1 0 0 0	DR 6 0 7 0 1 2 0 1 2 0 2 0 2	TOT 8 0 10 3 1 3 0 1 0 3 0 2 32	PF 1 0 5 4 2 1 2 1 0 1 0 1 0 1 0	FD 3 2 5 2 0 2 2 5 0 1 2 0 24	10 5 8 5 10 9 6 11 0 2 11 0 0 77	4 0 5 1 2 0 0 2 1 0 0 2 1 0 0 0 2 1 5 5 7 6	1 0 1 1 1 1 0 1 3 1 0 1 0 0 1 0 0 10 chn	0 0 3 0 3 0 0 1 1 1 0 0 0 1 1 1 0 0 0 8 8	BS 0 0 0 0 0 0 0 0 0 0 0 0 0 0 0 1	cks BA 3 0 0 0 0 0 0 0 0 0 0 0 0 0 0 0 0 0 0	+/- 4 -5 5 -4 6 6 6 -1 0 -4 -1 7 2 3	2 nd	FG% 3PT% FG% 3PT% FT% FG% 3PT% FT%	10-26 1-8 6-7 18-35 2-7 12-22 28-61 3-15 18-29	38.59 12.59 85.79 51.49 28.69 54.59 45.99 20.09 62.19
NO. 2 5 11 1 22 3 10 23 0 20 33 12 Tear Tota Bigg	Name Jamir Watkins De'Ante Greei Baba Miller Jalen Wartey Darin Green J Zameron Cort Taylor Bol Bo Primo Spears Josh Nickebe Jaylan Gainey Tom House m its Jest lead	n F F G ir. G hen wen kson erry / / 9 (2 nd 15:53)	Min 27:43 10:11 26:21 16:41 31:28 16:43 13:31 24:43 09:11 09:31 11:45 02:12	FG M-A 3-14 1-2 3-5 2-5 4-7 4-4 2-4 4-9 0-2 0-2 5-7 0-0 28-61	3P M-A 0-4 0-0 1-2 0-0 2-4 0-0 0-1 0-1 0-1 0-1 0-1 0-2 0-0 0-0 3-15	M-A 4-5 3-3 1-3 1-3 0-0 1-1 2-4 3-5 0-0 2-2 1-3 0-0 2-2 1-3 0-0 18-29 s from	0R 2 0 3 3 0 1 0 0 1 0 0 1 0 0 1 0 0 0	DR 6 0 7 0 1 2 0 1 0 0 2 0 2 2 1	TOT 8 0 10 3 1 3 1 1 3 0 1 1 0 3 0 2 32	PF 1 0 5 4 2 1 2 1 0 1 0 1 1 0 1 1 9	FD 3 2 5 2 0 2 2 5 0 1 2 0 24	10 5 8 5 10 9 6 11 0 2 11 0 0 77	4 0 5 1 2 0 0 2 1 0 0 2 1 0 0 0 2 1 5 5 7 6	1 0 1 1 1 1 0 1 3 1 0 1 0 0 10 0 0 0 0 0	0 0 3 0 3 0 0 1 1 1 0 0 0 1 1 1 0 0 0 8 8	BS 0 0 0 0 0 0 0 0 0 0 0 0 0 0 0 0 0 0 0	cks BA 3 0 0 0 0 0 0 0 0 0 0 0 0 0 0 0 0 0 0	+/- 4 -5 5 -4 6 6 6 -1 0 -4 -1 7 2 3	2 nd	FG% 3PT% FG% 3PT% FT% FG% 3PT% FT%	10-26 1-8 6-7 18-35 2-7 12-22 28-61 3-15 18-29	38.59 12.59 85.79 51.49 28.69 54.59 45.99 20.09 62.19
NO. 2 5 11 1 22 3 10 23 0 20 33 12 Tear Tota Bigg	Name Jamir Watkins De'Ante Gree Baba Miller Jalen Warley Darin Green J Cameron Cort Taylor Bol Boo Primo Spears Chandler Jack Josh Nickelbe Jaylan Gainey Tom House m Mas	n F F G Ir. G hen vwen vson erry / 9 (2 nd 15:53)	Min 27:43 10:11 26:21 16:41 31:28 16:43 13:31 24:43 09:11 09:31 11:45 02:12	FG MA 3-14 1-2 3-5 2-5 4-7 4-4 2-4 4-9 0-2 0-2 5-7 0-0 28-61 U 2:19)	3P M-A 0-4 0-0 1-2 0-0 2-4 0-0 0-1 0-1 0-1 0-1 0-0 0-0 3-15 Point	M-A 4-5 3-3 1-3 1-3 1-3 0-0 1-1 2-4 3-5 0-0 2-2 1-3 0-0 2-2 1-3 0-0 18-29 s from	0R 2 0 3 3 0 1 0 0 1 0 0 1 0 0 1 0 0 0	DR 6 0 7 0 1 2 0 1 0 2 0 2 21 VT	TOT 8 0 10 3 1 3 0 1 1 0 2 32 1	PF 1 0 5 4 2 1 1 2 2 1 0 1 0 1 1 9 5 5 5 5 5 5 5 5 5 5 5 5 5 5 5 5 5	FD 3 2 5 2 0 2 2 5 0 1 2 0 1 2 0 24	10 5 8 5 10 9 6 11 0 2 11 0 2 11 0 77	4 0 5 1 2 0 0 2 1 0 0 2 1 0 0 0 2 1 5 Te by l	1 0 1 1 1 0 1 3 1 0 1 0 1 0 0 10 chn	0 0 3 0 0 1 1 0 0 0 1 1 0 0 0 0 8 ical	BS 0	cks BA 3 0 0 0 0 0 0 0 0 0 0 0 0 0 0 0 0 0 0	+/- 4 -5 5 -4 6 6 6 -1 0 -4 -1 7 2 3	2 nd	FG% 3PT% FG% 3PT% FT% FG% 3PT% FT%	10-26 1-8 6-7 18-35 2-7 12-22 28-61 3-15 18-29	38.59 12.59 85.79 51.49 28.69 54.59 45.99 20.09 62.19
NO. 2 5 11 1 22 3 10 23 0 20 33 12 Tear Tota Bigg Best	Name Jamir Watkins De'Ante Greei Baba Miller Jalen Wartey Darin Green J Zameron Cort Taylor Bol Bo Primo Spears Josh Nickebe Jaylan Gainey Tom House m its Jest lead	n F F G Ir. G hen vwen vson erry / 9 (2 nd 15:53)	Min 27:43 10:11 26:21 16:41 31:28 16:43 10:31 24:43 09:11 09:31 11:45 02:12 FSI 10 (2 nd 14(2 nd	FG MA 3-14 1-2 3-5 2-5 4-7 4-4 2-4 4-9 0-2 0-2 5-7 0-0 28-61 U 2:19)	BP M-A 0-4 0-0 1-2 0-0 0-0 2-4 0-0 0-1 0-1 0-1 0-1 0-1 0-2 0-0 0-0 3-15 Point Turno Paint	M-A 4-5 3-3 1-3 1-3 1-3 0-0 1-1 2-4 3-5 0-0 2-2 1-3 0-0 2-2 1-3 0-0 18-29 s from	OR 2 0 3 3 0 1 0 0 1 0 1 0 1 0 1 1 0 1 1	DR 6 0 7 0 1 2 0 1 0 0 2 2 21 V1 8	TOT 8 0 10 3 1 3 0 1 1 0 3 0 1 1 0 3 0 2 32 FS 1 4	PF 1 0 5 4 2 1 2 1 2 1 0 1 0 1 1 9 5 U 7	FD 3 2 5 2 0 2 2 5 0 1 2 0 1 2 0 24	10 5 8 5 10 9 6 11 0 2 11 0 0 77	4 0 5 1 2 0 0 2 1 0 0 2 1 0 0 0 2 1 1 0 0 0 2 1 Te	1 0 1 1 1 0 1 3 1 0 1 0 1 0 0 10 chn	0 0 3 0 3 0 0 1 1 0 0 0 1 1 0 0 0 8 ical	BS 0 0 0 0 0 0 0 0 0 0 0 0 0 0 0 0 0 0 0	cks BA 3 0 0 0 0 0 0 0 0 0 0 0 0 0 0 0 0 0 0	+/- 4 -5 5 -4 6 6 6 -1 0 -4 -1 7 2 3	2 nd	FG% 3PT% FG% 3PT% FT% FG% 3PT% FT%	10-26 1-8 6-7 18-35 2-7 12-22 28-61 3-15 18-29	38.59 12.59 85.79 51.49 28.69 54.59 45.99 20.09 62.19
NO. 2 5 11 1 22 3 10 23 0 20 33 12 Tear Tota Bigg Best Lead	Name Jamir Watkins De'Ante Greee Baba Miller Jalen Warley Darin Green J Cameron Cott Taylor Bol Box Primo Spears Chandler Jack Josh Nickebe Jaylan Gainey Tom House m Is gest lead t Scoring Run	n F F G ir. G hen wen (son yrry 9 (2 nd 15:53) 10(1 st 5:55)	Min 27:43 10:11 26:21 16:41 31:28 16:43 13:31 24:43 09:11 09:31 11:45 02:12 FSI 10 (2 nd	FG MA 3-14 1-2 3-5 2-5 4-7 4-4 2-4 4-9 0-2 0-2 5-7 0-0 28-61 U 2:19)	BP M-A 0-4 0-0 1-2 0-0 0-1 0-1 0-1 0-1 0-1 0-1 0-1 0-1 0-3 0-1 0-1 0-1 0-2 0-0 0-1 0-1 0-2 0-0 0-3 15	M-A 4-5 3-3 1-3 1-3 0-0 1-1 2-4 3-5 0-0 2-2 1-3 0-0 2-2 1-3 0-0 18-29 s from	OR 2 0 3 3 0 1 0 0 1 0 1 0 1 0 1 1 0 1 1	DR 6 0 7 0 1 2 0 1 2 0 1 0 2 2 21 VI 8 22 VI	TOT 8 0 10 3 1 3 0 1 1 3 0 1 1 3 0 1 1 3 0 1 1 3 0 1 1 3 0 1 1 3 0 1 1 5 1 1 5 1 1 5 1 1 5 1 1 5 1 1 5 1 1 1 1 5 1 1 1 1 1 1 1 1 1 1 1 1 1	PF 1 0 5 4 2 1 2 1 2 1 0 1 0 1 1 0 1 1 9 5 0 7 1 2 2 1 1 1 1 1 1 1 1 1 1 1 1 1 1 1 1	FD 3 2 5 2 0 2 2 5 0 1 2 0 24	10 5 8 5 10 9 6 11 0 2 11 0 2 11 0 77	4 0 5 1 2 0 0 2 1 0 0 2 1 0 0 0 2 1 5 Te by l	1 0 1 1 1 0 1 0 1 0 1 0 0 10 chn 2 0 2 1 4	0 0 3 0 0 1 1 0 0 0 1 1 0 0 0 0 8 ical	BS 0	cks BA 3 0 0 0 0 0 0 0 0 0 0 0 0 0 0 0 0 0 0	+/- 4 -5 5 -4 6 6 6 -1 0 -4 -1 7 2 3	2 nd	FG% 3PT% FG% 3PT% FT% FG% 3PT% FT%	10-26 1-8 6-7 18-35 2-7 12-22 28-61 3-15 18-29	38.59 12.59 85.79 51.49 28.69 54.59 45.99 20.09 62.19

GAME 15: CLEMSON

NC	50n - 72		Rec	cord: 11-	4 (1-3)		Cle	ms 4 Ca	asketb on a' ssell C 13-24 N	t Vi	r gin ım, Bla	ia To acksb	ech	-	,	Officia	l s : Te	d Valer	tine, Tim Clough	Game Du Attend	me: 7:01 PM ination: 1:53 lance: 8,925 ly Morrissey
				FG	3P	FT	Re	bou	nds	Fo	uls	тр		то	ст	Blo	cks	. 1	Shooti	ng By Pe	eriod
NO.	Name		Min	M-A	M-A	M-A	OR	DR	тот	PF	FD	IP	AS	10	51	BS	BA	+/-	1 st FG%	16-29	55.2%
4	lan Schieffelin	F	24:12	7-10	1-1	0-1	5	3	8	3	2	15	2	0	0	0	1	-11	3PT%	7-13	53.8%
21	Chauncey Wiggins	F	22:02	5-7	2-4	0-0	1	2	3	0	0	12	0	0	0	1	0	-9	FT%	5-5	100%
24	PJ Hall	F	30:00	4-13	3-8	0-0	1	3	4	3	3	11	0	1	0	1	1	-11	2 nd FG%	12-34	35.3%
1	Chase Hunter	G	36:54	3-13	1-5	2-2	3	1	4	2	1	9	2	1	0	0	1	-10	3PT%	2-13	15.4%
11	Joseph Girard III	G	33:29	3-10	1-5	5-5	0	2	2	1	3	12	4	6	2	0	0	-14	FT%	2-3	66.7%
2	Dillon Hunter		20:40	2-4	1-3	0-0	0	0	0	0	0	5	2	0	1	0	1	-10	GM FG%	28-63	44.4%
10	RJ Godfrey		13:45	3-3	0-0	0-0	0	1	1	2	1	6	1	2	1	0	0	-5	3PT%	9-26	34.6%
33	Bas Leyte		03:45	0-0	0-0	0-0	0	0	0	3	0	0	0	0	0	1	0	-1	FT%	7-8	87.5%
0	Josh Beadle		15:13	1-3	0-0	0-0	0	3	3	0	0	2	2	1	0	0	1	-4	Dead	Ball Rebo	unds: 0, 0
Tear	n						0	3	3			0		0							
Tota	ls			28-63	9-26	7-8	10	18	28	14	10	72	13	11	4	3	5	-15			

Technical Fouls::NONE

													те	chn	ical	Foul	s::N	ONE			
/irgi	nia Tech - 87		Re	cord: 10)-5 (2-2)																
				FG	3P	FT	Re	bou	nds	Fo	uls	тв	AS	то	ст	Blo	cks	+/-	Shoot	ing By Pe	eriod
NO.	Name		Min	M-A	M-A	M-A	OR	DR	тот	PF	FD		AS	10	31	BS	BA	+/-	1 st FG%	20-31	64.5%
31	Robbie Beran	F	18:06	3-4	2-3	0-0	2	6	8	2	1	8	0	2	0	0	0	14	3PT%	9-14	64.3%
15	Lynn Kidd	С	23:23	3-6	0-0	0-0	0	2	2	2	0	6	1	0	1	2	0	1	FT%	4-5	80%
0	Hunter Cattoor	G	13:52	0-0	0-0	0-0	0	0	0	1	0	0	1	1	1	0	0	8	2 nd FG%	11-26	42.3%
2	MJ Collins	G	32:39	1-5	0-2	0-0	1	1	2	1	1	2	7	2	0	0	1	12	3PT%	4-10	40.0%
3	Sean Pedulla	G	34:33	9-16	6-10	8-8	0	4	4	0	6	32	7	2	4	0	1	12	FT%	8-9	88.9%
4	Mekhi Long		20:29	4-9	0-1	0-0	3	4	7	1	0	8	0	2	0	2	1	5	GM FG%	31-57	54.4%
34	Mylyjael Poteat		18:02	2-4	0-0	1-2	1	2	3	2	3	5	0	1	0	0	0	10	3PT%	13-24	54.2%
23	Tyler Nickel		27:59	8-11	5-7	3-4	0	4	4	1	3	24	1	1	1	1	0	12	FT%	12-14	85.7%
10	Brandon Rechsteiner		05:27	1-2	0-1	0-0	0	1	1	0	0	2	0	0	0	0	0	3	Dead	Ball Rebo	ounds: 1,
13	Jaydon Young		05:30	0-0	0-0	0-0	0	1	1	0	0	0	0	0	0	0	0	-2			
Tear	n						2	1	3			0		0							
Tota	als			31-57	13-24	12-14	9	26	35	10	14	87	17	11	7	5	3	15			

31-57 13-24 12-14 9 26 35 10 14 87 17 11 7 5 3 15 Technical Fouls::NONE

	Tigers	Hokies		-					
Biggest lead	4 (481 40.00)	15 (2 nd 0:42)		ligers	Hokies	Period by	/ Per	iod S	coring
		- (-)	Turnovers	13	19		1st	2nd	TOT
Best Scoring Run	7(2 nd 17:39)	8(1st 14:48)	Paint	28	34	-			
Lead Changes		1	Second Chance	12	8	Tigers	44	28	72
Times Tied		1	Fast Breaks	2	6	Hokies	53	34	87
Time with Lead	02:06	36:57	Bench	13	39	nokles	03	34	6/

GAME 16: MIAMI

NC	'AA						Mi 13/24	ami a Cassell 2023-24	Colise	ginia eum, Bl	Tec	h				01110	ieles D	on Groover, Jeff	Game Du Attend	ance: 8,9
Miam	i - 75		Re	cord: 12	2-4 (3-2)											onic	iais. n	un Groover, sen	iery Glark,	GIEG EV
-				FG	3P	FT	Re	boun	ds	Foul	^s тр	AS	то	ст	Blo	ocks	+/-	Shootii	ng By Pe	eriod
NO.	Name		Min	M-A	M-A	M-A	OR	DR 1	OT	PF F		AB	10	-	BS	BA	+/-	1 st FG%	12-34	35.3
15	Norchad Omie	er F	31:31	7-12	0-1	0-2	1	4	5	3 3	14	0	4	2	0	0	4	3PT%	3-15	20.0
0	Matthew Cleve	eland G	39:01	7-11	1-3	6-7	1	3	4	0 5	21	1	2	2	0	1	4	FT%	2-2	100
4	Bensley Josep	ph G	22:16	0-5	0-3	4-4	0	3	3	1 3	4	1	2	1	0	0	-9	2 nd FG%	15-23	65.2
5	Wooga Poplar	G	36:02	4-12	3-8	0-0	0	1	1	2 2		4	0	1	0	1	4	3PT%	6-10	60.04
24	Nijel Pack	G	34:46	7-12	3-5	2-3	2	6	8	1 3	19	5	0	1	1	1	5	FT%	10-14	71.4
23	AJ Casey		09:28	0-1	0-1	0-0	0	0	0	1 0	0	0	0	0	0	0	0	GM FG%	27-57	47.4
7	Kyshawn Geo	rge	26:52	2-4	2-4	0-0	0	2	2	4 2	6	2	3	2	1	0	12	3PT%	9-25	36.04
3	Christian Wats	son	00:02	0-0	0-0	0-0	0	0	0	0 0	0	0	0	0	0	0	0	FT%	12-16	75.04
13	Jakai Robinso	n	00:02	0-0	0-0	0-0	0	0	0	0 0	0	0	0	0	0	0	0	Dead	Ball Rebo	unds: 3
Tear	n						0	1	1		0		0							
Tota	is			27-57	9-25	12-16	4	20	24	12 1	3 75	13	11	9	2	3	4			
	nia Tech - 71		Re	cord: 10	1-6 (2-3)											ls::N	ONE	Shooti	na By Pe	ariod
/irgir			Re			FT	Re	bound	Is I	Fouls	TP		сhn TO				_		ng By Pe	
/irgir NO.	Name	F		cord: 10 FG	-6 (2-3) 3P	FT	Re	bound DR T	IS I	Fouls	TP		то		Blo	ls::N	ONE	Shootii 1 st FG% 3PT%		40.0
/irgir		F	Min	Cord: 10 FG M-A	-6 (2-3) ЗР м-А	FT M-A 0-0	Re or	bound DR T	IS I DT F	Fouls	6	AS 4	то 2	ST	Blo	IS::NO	+/- -2	1 st FG%	12-30	40.0° 30.0°
/irgir NO. 23	Name Tyler Nickel Robbie Beran		Min 37:17	Cord: 10 FG M-A 2-10	-6 (2-3) 3P M-A 2-8	FT M-A	Re	bound DR T 1 3	Is I DT F 1 2 5 4	Fouls	TP	AS	то	ST	Blo BS 0	IS::No ocks BA 0	ONE	1 st FG% 3PT% FT%	12-30 6-20	40.04 30.04
/irgir NO. 23 31	Name Tyler Nickel	F	Min 37:17 24:58	Cord: 10 FG M-A 2-10 3-7	н-6 (2-3) ЗР м-А 2-8 2-5	FT M-A 0-0 0-0	Re or 0 2	bound DR T 1 3	Is F DT F 1 : 5 !	Fouls PF FE 2 1 5 1	6 8	AS 4 0	TO 2 1	ST 1	Blc BS 0	Is::No ocks BA 0 1	+/- -2 2	1 st FG% 3PT%	12-30 6-20 0-0	40.0 30.0 0 57.1
/irgir NO. 23 31 15	Name Tyler Nickel Robbie Beran Lynn Kidd	F	Min 37:17 24:58 24:30	Cord: 10 FG M-A 2-10 3-7 8-8	-6 (2-3) 3P M-A 2-8 2-5 0-0	FT M-A 0-0 0-0 0-0	Re 0R 0 2 1	bound DR Tr 1 3 6	Is I DT F 1 : 5 : 4 - 7	Fouls PF FE 2 1 5 1 4 1	6 8 16	AS 4 0 2	TO 2 1 0	ST 1 1	Blc BS 0 0	Is::No bcks BA 0 1 0	+/- -2 2 -5	1 st FG% 3PT% FT% 2 nd FG%	12-30 6-20 0-0 16-28	40.0 30.0 57.1 30.8
/irgir 23 31 15 2	Name Tyler Nickel Robbie Beran Lynn Kidd MJ Collins	F C G G	Min 37:17 24:58 24:30 34:17	Cord: 10 FG M-A 2-10 3-7 8-8 1-6	H-6 (2-3) 3P M-A 2-8 2-5 0-0 1-5	FT M-A 0-0 0-0 0-0 3-4	Re or 0 2 1 1	bound DR T 1 3 3 6 7 1	Is F DT F 1 : 5 : 4 - 7 : 0 :	Fouls PF FE 2 1 5 1 4 1 1 2	6 8 16 6	AS 4 0 2 1	2 1 0 1	ST 1 1 1 0	Blc BS 0 0 0 0	0 0 0 1 0 0	+/- -2 2 -5 1	1 st FG% 3PT% FT% 2 nd FG% 3PT%	12-30 6-20 0-0 16-28 4-13	40.0 30.0 0 57.1 30.8 83.3
/irgir 23 31 15 2 3	Name Tyler Nickel Robbie Beran Lynn Kidd MJ Collins Sean Pedulla	F C G G	Min 37:17 24:58 24:30 34:17 38:30	cord: 10 FG M-A 2-10 3-7 8-8 1-6 13-23	-6 (2-3) 3P M-A 2-8 2-5 0-0 1-5 5-13	FT M-A 0-0 0-0 0-0 3-4 2-2	Re 0R 0 2 1 1 3	bound DR T 1 3 3 6 7 1	Is F DT F 1 : 5 : 4 - 7 - 3 -	Fouls PF FE 2 1 5 1 4 1 1 2 3 6	6 8 16 6 33	AS 4 0 2 1 4	TO 2 1 0 1 6	ST 1 1 1 0	Blc BS 0 0 0 0 0 0	0 0 0 0 1 0 0 1	+/- -2 2 -5 1 -1	1 st FG% 3PT% FT% 2 nd FG% 3PT% FT%	12-30 6-20 0-0 16-28 4-13 5-6	40.0 30.0 57.1 30.8 83.3 48.3
/irgir 23 31 15 2 3 34	Name Tyler Nickel Robbie Beran Lynn Kidd MJ Collins Sean Pedulla Mylyjael Potea	F C G G at	Min 37:17 24:58 24:30 34:17 38:30 15:03	cord: 10 FG M-A 2-10 3-7 8-8 1-6 13-23 1-2	-6 (2-3) 3P M-A 2-8 2-5 0-0 1-5 5-13 0-0	FT M-A 0-0 0-0 3-4 2-2 0-0	Re or 0 2 1 1 3 1	bound DR T 1 3 6 7 1 2	Is F DT F 1 : 5 : 4 - 7 - 7 - 7 - 3 - 3 -	Fouls PF FE 2 1 5 1 4 1 1 2 3 6 1 0	6 8 16 6 33 2	AS 4 0 2 1 4 0	TO 2 1 0 1 6 0	ST 1 1 1 0 1 0	Blc BS 0 0 0 0 0 2	0 0 0 0 1 0 0 1 0 0	+/- -2 2 -5 1 -1 -1	1 st FG% 3PT% FT% 2 nd FG% 3PT% FT% GM FG%	12-30 6-20 0-0 16-28 4-13 5-6 28-58	40.0 30.0 0 57.1 30.8 83.3 48.3 30.3
/irgir 23 31 15 2 3 34 4	Name Tyler Nickel Robbie Beran Lynn Kidd MJ Collins Sean Pedulla Mylyjael Potea Mekhi Long	F C G at	Min 37:17 24:58 24:30 34:17 38:30 15:03 15:03	Cord: 10 FG M-A 2-10 3-7 8-8 1-6 13-23 1-2 0-0	He (2-3) 3P M-A 2-8 2-5 0-0 1-5 5-13 0-0 0-0	FT M-A 0-0 0-0 3-4 2-2 0-0 0-0	Re 0R 0 2 1 1 3 1 0	bound DR Tr 1 3 6 7 1 2 3 3 3 0	IS I DT F 1 2 5 9 4 4 7 7 7 7 7 7 7 7 7 7 7 7 7 7 7 7 7 7	Fouls PF FE 2 1 5 1 4 1 1 2 3 6 1 0 1 1	6 8 16 33 2 0	AS 4 0 2 1 4 0 1	TO 2 1 0 1 6 0 1	ST 1 1 1 0 1 0 0	Blo BS 0 0 0 0 0 2 1	BA 0 1 0 1 0 1 0 0 1 0 0	+/- -2 -5 1 -1 -1 -6	1 st FG% 3PT% FT% 2 nd FG% 3PT% FT% 3PT% FT%	12-30 6-20 0-0 16-28 4-13 5-6 28-58 10-33	40.0 30.0 0 57.1 30.8 83.3 48.3 30.3 83.3
/irgir 23 31 15 2 3 34 4 10 13	Name Tyler Nickel Robbie Beran Lynn Kidd MJ Collins Sean Pedulla Mylyjael Potea Mekhi Long Brandon Rech Jaydon Young	F C G at	Min 37:17 24:58 24:30 34:17 38:30 15:03 15:03 03:56	cord: 10 FG M-A 2-10 3-7 8-8 1-6 13-23 1-2 0-0 0-0	He (2-3) 3P M-A 2-8 2-5 0-0 1-5 5-13 0-0 0-0 0-0 0-0	FT M-A 0-0 0-0 3-4 2-2 0-0 0-0 0-0 0-0	Re OR 0 2 1 1 3 1 0 0	bound DR Tr 1 3 6 7 1 2 3 3 3 0	Is I DT F 1 : 5 : 4 · 7 · 0 : 3 · 3 · 0 · 1 ·	Fouls PF FE 2 1 5 1 4 1 1 2 3 6 1 0 1 1 1 0	TP 6 8 16 6 33 2 0 0	AS 4 0 2 1 4 0 1 0	2 1 0 1 6 0 1 2	ST 1 1 1 0 1 0 0 0 0	Blo BS 0 0 0 0 0 2 1 0	BA 0 1 0 1 0 0 1 0 0 0 0 0 0 0	+/- -2 2 -5 1 -1 -1 -6 -1	1 st FG% 3PT% FT% 2 nd FG% 3PT% FT% 3PT% FT%	12-30 6-20 0-0 16-28 4-13 5-6 28-58 10-33 5-6	40.0° 30.0° 57.1° 30.8° 83.3° 48.3° 30.3°
/irgir 23 31 15 2 3 34 4 10	Name Tyler Nickel Robbie Beran Lynn Kidd MJ Collins Sean Pedulla Mylyjael Potez Mekhi Long Brandon Rech Jaydon Young m	F C G at	Min 37:17 24:58 24:30 34:17 38:30 15:03 15:03 03:56	cord: 10 FG M-A 2-10 3-7 8-8 1-6 13-23 1-2 0-0 0-0	He (2-3) 3P M-A 2-8 2-5 0-0 1-5 5-13 0-0 0-0 0-0 0-0	FT M-A 0-0 0-0 3-4 2-2 0-0 0-0 0-0 0-0	Re or 0 2 1 1 3 1 0 0 0 0	bound DR Tr 1 3 3 6 7 1 2 3 3 0 0 1	is i F F 1 : 5 : 4 : 7 : 7 : 7 : 7 : 8 : 9 : 7	Fouls PF FE 2 1 5 1 4 1 1 2 3 6 1 0 1 1 1 0	TP 6 8 16 6 33 2 0 0 0 0 0 0 0	AS 4 0 2 1 4 0 1 0	2 1 0 1 6 0 1 2 1 2	ST 1 1 1 0 1 0 0 0 0	Blo BS 0 0 0 0 0 2 1 0	BA 0 1 0 1 0 0 1 0 0 0 0 0 0	+/- -2 2 -5 1 -1 -1 -6 -1	1 st FG% 3PT% FT% 2 nd FG% 3PT% FT% 3PT% FT%	12-30 6-20 0-0 16-28 4-13 5-6 28-58 10-33 5-6	40.0° 30.0° 57.1° 30.8° 83.3° 48.3° 30.3°
/irgir 23 31 15 2 3 34 4 10 13 Tear	Name Tyler Nickel Robbie Beran Lynn Kidd MJ Collins Sean Pedulla Mylyjael Potez Mekhi Long Brandon Rech Jaydon Young m	F C G at	Min 37:17 24:58 24:30 34:17 38:30 15:03 15:03 03:56	Cord: 10 FG M-A 2-10 3-7 8-8 1-6 13-23 1-2 0-0 0-0 0-0 0-2	He (2-3) 3P M-A 2-8 2-5 0-0 1-5 5-13 0-0 0-0 0-0 0-2	FT M-A 0-0 0-0 3-4 2-2 0-0 0-0 0-0 0-0	Re or 0 2 1 1 3 1 0 0 0 0 0	bound DR Tr 1 3 3 6 7 1 2 3 3 0 0 1	is i F F 1 : 5 : 4 : 7 : 7 : 7 : 7 : 8 : 9 : 7	Fouls PF FE 2 1 5 1 4 1 1 2 3 6 1 0 1 1 1 0 0 0	TP 6 8 16 6 33 2 0 0 0 0 0 0 0	AS 4 0 2 1 4 0 1 0 0 0	TO 2 1 0 1 6 0 1 2 1 1 1 15	ST 1 1 1 1 0 1 0 0 0 0 0	Blo BS 0 0 0 0 0 0 2 1 0 0 0 2 1 3	BA 0 1 0 1 0 0 1 0 0 0 0 0	+/- -2 2 -5 1 -1 -1 -1 -7 -7 -4	1 st FG% 3PT% FT% 2 nd FG% 3PT% FT% 3PT% FT%	12-30 6-20 0-0 16-28 4-13 5-6 28-58 10-33 5-6	40.0° 30.0° 57.1° 30.8° 83.3° 48.3° 30.3°
/irgir 23 31 15 2 3 34 4 10 13 Tear	Name Tyler Nickel Robbie Beran Lynn Kidd MJ Collins Sean Pedulla Mylyjael Potez Mekhi Long Brandon Rech Jaydon Young m	F C G at	Min 37:17 24:58 24:30 34:17 38:30 15:03 15:03 03:56	Cord: 10 FG M-A 2-10 3-7 8-8 1-6 13-23 1-2 0-0 0-0 0-2 28-58	H-6 (2-3) 3P M-A 2-8 2-5 0-0 1-5 5-13 0-0 0-0 0-0 0-2 10-33	FT M-A 0-0 0-0 0-0 3-4 2-2 0-0 0-0 0-0 0-0 0-0 0-0 0-0	Re OR 0 2 1 1 3 1 0 0 0 0 8	bound DR Tr 1 3 6 7 1 2 3 3 0 0 1 26 3	Is F F F F F F F F F F F F F F	Fouls FF FE 2 1 5 1 4 1 1 2 3 6 1 0 1 1 1 0 0 0 18 12	TP 6 8 16 6 33 2 0 0 0 0 0 0 2 71	AS 4 0 2 1 4 0 1 0 0 12 Te	TO 2 1 0 1 6 0 1 2 1 1 1 5 cchn	ST 1 1 1 1 0 0 0 0 0 0 0 0 1 1 0 0 0 0 0 0 0 0 0 0 0 0 0	Blo BS 0 0 0 0 0 2 1 0 0 2 1 0 0 3 Foul	BS::NO BA 0 1 0 0 1 0 0 0 0 0 0 0 0 0 0 0 0 0 0	+/- -2 2 -5 1 -1 -1 -1 -7 -4 ONE	1 st FG% 3PT% FT% 2 nd FG% 3PT% FT% 3PT% FT%	12-30 6-20 0-0 16-28 4-13 5-6 28-58 10-33 5-6	40.0° 30.0° 57.1° 30.8° 83.3° 48.3° 30.3°
/irgin NO. 23 31 15 2 3 34 4 10 13 Tear Tota	Name Tyler Nickel Robbie Beran Lynn Kidd MJ Collins Sean Pedulla Mylyjael Potes Mekhi Long Brandon Rech Jaydon Young n Ils	at Canes	Min 37:17 24:58 24:30 34:17 38:30 15:03 15:03 03:56 06:27	Cord: 10 FG M-A 2-10 3-7 8-8 1-6 13-23 1-2 0-0 0-0 0-2 28-58 28-58	-6 (2-3) 3P M-A 2-8 2-5 0-0 1-5 5-13 0-0 0-0 0-0 0-2 10-33 Points	FT M·A 0·0 0·0 0·0 0·0 0·0 0·0 0·0 0	Re OR 0 2 1 1 3 1 0 0 0 0 8	bound DR T 1 3 3 6 7 1 2 3 3 0 0 1 2 6 3 7 1 2 3 3 0 0 1 1 2 6 3 7 1 2 3 3 2 7 1 2 3 3 2 7 1 2 3 3 2 7 1 7 1 2 3 2 3 2 7 1 7 1 2 3 2 3 2 7 1 7 1 2 3 2 3 2 7 1 7 1 2 3 2 3 2 7 1 7 1 2 3 2 3 2 7 1 7 1 2 3 2 3 2 7 1 7 1 2 3 2 3 2 3 2 7 1 2 3 2 3 2 3 2 3 2 3 2 3 3 2 3 3 2 3	Is F F F F F F F F F F F F F F F F F F F	Fouls PF FE 2 1 5 1 4 1 1 2 3 6 1 0 1 1 1 0 0 0 18 12 Okies	TP 6 8 16 6 33 2 0 0 0 0 0 0 2 71	AS 4 0 2 1 4 0 1 0 0 0	TO 2 1 0 1 6 0 1 2 1 1 1 15 cchn	ST 1 1 1 1 0 0 0 0 0 0 0 4 ical	Blo BS 0 0 0 0 0 0 0 2 1 0 0 0 2 1 0 0 5 Foul	BA 0 1 0 1 0 0 1 0 0 0 0 0 0 0 0 0 0 0 0 0	+/- -2 2 -5 1 -1 -1 -1 -7 -4 ONE	1 st FG% 3PT% FT% 2 nd FG% 3PT% FT% 3PT% FT%	12-30 6-20 0-0 16-28 4-13 5-6 28-58 10-33 5-6	40.0° 30.0° 57.1° 30.8° 83.3° 48.3° 30.3°
/irgin NO. 23 31 15 2 34 4 10 13 Tear Tota Bigg	Name Tyler Nickel Robbie Beran Lynn Kidd MJ Collins Sean Pedulla Mylyjael Potea Mekhi Long Brandon Rech Jaydon Young n Is	G at Canes 7 (2 nd 16:26)	Min 37:17 24:58 24:30 34:17 38:30 15:03 15:03 03:56 06:27 Hoki 9 (1 st 1	Cord: 10 FG M-A 2-10 3-7 8-8 1-6 13-23 1-2 0-0 0-2 28-58 28-58 1:00)	Image: bit is a constraint of the second s	FT M·A 0·0 0·0 0·0 0·0 0·0 0·0 0·0 0	Re OR 0 2 1 1 3 1 0 0 0 0 8	bound DR T 1 3 3 6 7 1 2 3 3 0 0 1 2 6 7 1 2 3 3 0 0 1 2 6 3 2 3 3 2 0 0 1 1 2 2 3 3 2 5 0 0 1 1 2 2 3 2 3 2 5 1 1 2 3 2 5 1 1 2 3 2 5 1 1 2 3 2 5 1 1 2 3 2 5 1 1 2 3 2 5 1 1 2 3 2 5 1 3 5 1 2 1 2	Is F 5 4 6 7 0 3 3 1 1 1 1 1 1 1 1 1 1 1 1 1	Fouls PF FE 2 1 5 1 4 1 1 2 3 66 1 0 0 0 18 12 0 kies 12	TP 6 8 16 6 33 2 0 0 0 0 0 0 2 71	AS 4 0 2 1 4 0 1 0 0 12 Te	TO 2 1 0 1 6 0 1 2 1 1 1 5 cchn	ST 1 1 1 1 0 0 0 0 0 0 0 4 ical	Blo BS 0 0 0 0 0 0 0 2 1 0 0 0 2 1 0 0 5 Foul	BS::NO BA 0 1 0 0 1 0 0 0 0 0 0 0 0 0 0 0 0 0 0	+/- -2 2 -5 1 -1 -1 -1 -7 -4 ONE	1 st FG% 3PT% FT% 2 nd FG% 3PT% FT% 3PT% FT%	12-30 6-20 0-0 16-28 4-13 5-6 28-58 10-33 5-6	40.0° 30.0° 57.1° 30.8° 83.3° 48.3° 30.3°
/irgir NO. 23 31 15 2 33 4 4 10 13 Tear Tota Bigg Best	Name Tyler Nickel Robbie Beran Lynn Kidd MJ Collins Sean Pedulla Mylyjael Potea Mekhi Long Brandon Rech Jaydon Young n Is sest lead Scoring Run	at Canes	Min 37:17 24:58 24:30 34:17 38:30 15:03 15:03 03:56 06:27 Hoki 9 (1 st 1 8(1 st 1)	Cord: 10 FG M-A 2-10 3-7 8-8 1-6 13-23 1-2 0-0 0-0 0-2 28-58 28-58 1:00) 5:59)	-6 (2-3) 3P M-A 2-8 2-5 0-0 1-5 5-13 0-0 0-0 0-0 0-2 10-33 Points	FT M-A 0-0 0-0 0-0 0-0 0-0 0-0 0-0 0-0 0-0 0	Re OR 0 2 1 1 3 1 0 0 0 0 8	bound DR Tr 1 3 	Is F 5 : 1 : 5 : 4 : 6 : 1 : 5 : 1 : 5 : 1 : 5 : 1 : 5 : 1 : 5 : 1 : 5 : 1 : 1 : 5 : 1 : 1 : 5 : 1 : 1 : 5 : 1 : 1 : 1 : 5 : 1 : 1 : 1 : 1 : 1 : 1 : 1 : 1	Fouls PF FE 2 1 5 1 4 1 1 2 3 6 1 0 1 1 1 0 0 0 18 12 Okies	TP 6 8 16 6 33 2 0 0 0 0 0 0 0 0 0 0 0 0 0 0	AS 4 0 2 1 4 0 1 0 0 12 Te	TO 2 1 0 1 6 0 1 2 1 1 1 15 cchn	ST 1 1 1 1 0 1 0 0 0 0 0 4 ical eriod	Blo BS 0 0 0 0 0 0 0 0 0 0 0 0 0	BA 0 1 0 1 0 0 1 0 0 0 0 0 0 0 0 0 0 0 0 0	+/- -2 2 -5 1 -1 -1 -1 -7 -4 ONE	1 st FG% 3PT% FT% 2 nd FG% 3PT% FT% 3PT% FT%	12-30 6-20 0-0 16-28 4-13 5-6 28-58 10-33 5-6	40.0° 30.0° 57.1° 30.8° 83.3° 48.3° 30.3°
/irgir NO. 23 31 15 2 34 4 10 13 Tear Tota Bigg Best Lead	Name Tyler Nickel Robbie Beran Lynn Kidd MJ Collins Sean Pedulla Mylyjael Potea Mekhi Long Brandon Rech Jaydon Young n Is	Canes 7 (2 nd 16:26) 10(2 nd 19:37)	Min 37:17 24:58 24:30 34:17 38:30 15:03 15:03 03:56 06:27 Hoki 9 (1 st 1 8(1 st 1)	Cord: 10 FG M-A 2-10 3-7 8-8 1-6 13-23 1-2 0-0 0-0 0-2 28-58 (C) (C) (C) (C) (C) (C) (C) (C)	-6 (2-3) 3P M-A 2-8 2-5 0-0 1-5 5-13 0-0 0-0 0-0 0-2 10-33 Points Turno Paint	FT M-A 0-0 0-0 0-0 0-0 0-0 0-0 0-0 0-0 0-0 0	Re OR 0 2 1 1 3 1 0 0 0 0 8 ance	bound DR Tr 1 3 	Is F 5 : 1 : 5 : 4 : 6 : 1 : 5 : 1 : 5 : 1 : 5 : 1 : 5 : 1 : 5 : 1 : 5 : 1 : 1 : 5 : 1 : 1 : 5 : 1 : 1 : 5 : 1 : 1 : 1 : 5 : 1 : 1 : 1 : 1 : 1 : 1 : 1 : 1	Fouls PF FE 2 1 5 1 4 1 1 2 3 66 1 0 0 0 18 12 12 32	TP 6 8 16 6 33 2 0	AS 4 0 2 1 4 0 1 0 1 12 Te riod	TO 2 1 0 1 2 1 1 1 5 5 5 5 5 5 5 5 5 5 5 5 5	ST 1 1 1 1 0 0 0 0 0 0 0 0 0 0 0 0 0	Blo BS 0 0 0 0 0 2 1 0 0 3 Foul a 1 Sc nd	BA O 0 1 0 1 0 1 0 0 1 0 0 1 0 1 0 0	+/- -2 2 -5 1 -1 -1 -1 -7 -4 ONE	1 st FG% 3PT% FT% 2 nd FG% 3PT% FT% 3PT% FT%	12-30 6-20 0-0 16-28 4-13 5-6 28-58 10-33 5-6	40.0° 30.0° 57.1° 30.8° 83.3° 48.3° 30.3°

GAME 18: NC STATE

GAME 17: VIRGINIA

NC	ад				Virgi		Virg	ginia ohn P	a Teo	ch a nes Ar	t Vi ena,	ore - F irgin Charle I Comr	ia ottesvi				D1 0.		. Jr., Brian O'Ci	Game Du Attenda	me: 7:00 PM aration: 1:55 ance: 14,547
Virai	nia Tech - 57		Re	cord: 10	-7 (2-4										On	iciais:	BIICO	vington	, Jr., Brian O Ci	onnei, i on	y Henderson
1.1.3.				FG	3P	FT	Re	bou	nds	Fo	uls					Blo	cks		Shooti	ng By P	eriod
NO.	Name		Min	M-A	M-A	M-A	OR	DR	тот	PF		TP	AS	то	ST	BS	BA	+/-	1 st FG%	6-22	27.3%
31	Robbie Beran	F	18:39	4-7	2-4	0-0	0	6	6	4	1	10	0	2	0	1	0	-3	3PT%	4-12	33.3%
15	Lynn Kidd	C	16:13	1-3	0-0	0-0	0	2	2	0	0	2	2	1	0	0	0	-8	FT%	2-2	100%
0	Hunter Cattoo	r G	38:23	5-10	2-5	0-0	0	4	4	4	3	12	3	1	2	0	0	-6	2 nd FG%	15-32	46.9%
2	MJ Collins	G	33:59	1-3	1-3	0-0	0	1	1	2	0	3	2	0	1	0	0	-3	3PT%	7-18	38.9%
3	Sean Pedulla	G	32:47	6-16	4-9	2-2	1	5	6	2	2	18	5	7	0	0	2	-4	FT%	2-2	100%
4	Mekhi Long		08:39	1-3	0-1	0-0	0	2	2	0	0	2	0	0	0	0	0	-3	GM FG%	21-54	38.9%
23	Tyler Nickel		23:57	2-8	2-7	2-2	0	4	4	0	2	8	1	3	0	0	0	-6	3PT%	11-30	36.7%
34	Mylyjael Pote		20:10	1-3	0-0	0-0	3	2	5	2	3	2	1	1	0	0	0	-3	FT%	4-4	100.0%
10	Brandon Rech	nsteiner	07:13	0-1	0-1	0-0	0	2	2	0	0	0	0	0	0	0	0	-4	Dead	Ball Reb	ounds: 0, 0
Tear	n						0	0	0			0		0							
Tota	ls			21-54	11-30) 4-4	4	28	32	14	11	57	14	15	3	1	2	-8			
													Te	echn	ical	Foul	s::N	ONE			
Virgin	nia - 65		Re	cord: 12	2-5 (3-3))															
				FG	3P	FT	Re	ebou	Inds	Fo	uls	-			~	Blo	cks		Shooti	ng By P	eriod
NO.	Name		Min	M-A	M-A	M-A	OR	DR	тот	PF	FD	TP	AS	то	ST	BS	BA	+/-	1 st FG%	10-30	33.3%
22	Jordan Minor	F	26:29	5-8	0-0	6-8	2	3	5	3	4	16	2	1	2	0	1	4	3PT%	4-10	40.0%
2	Reece Beekm	ian G	37:48	6-13	2-3	2-3	0	4	4	0	3	16	4	4	4	0	0	3	FT%	1-2	50%
4	Andrew Rohd	e G	24:59	0-4	0-3	0-0	0	2	2	1	1	0	3	0	1	0	0	6	2 nd FG%	15-24	62.5%
11	Isaac McKnee	ely G	34:21	3-8	0-2	2-2	0	2	2	1	1	8	3	1	1	0	0	7	3PT%	0-4	0.0%
13	Ryan Dunn	G	25:46	3-4	0-0	0-0	1	6	7	2	2	6	0	1	1	1	0	3	FT%	10-14	71.4%
1	Dante Harris		16:57	2-5	0-2	1-3	0	2	2	3	2	5	5	0	1	1	0	5	GM FG%	25-54	46.3%
0	Blake Buchan		11:22	4-5	0-0	0-0	1	2	3	0	1	8	1	0	0	0	0	7	3PT%	4-14	28.6%
34	Jacob Groves		14:49	2-5	2-4	0-0	1	2	3	1	0	6	0	0	0	0	0	2	FT%	11-16	68.8%
35	Leon Bond III		04:54	0-1	0-0	0-0	0	1	1	0	0	0	0	0	0	0	0	6	Dead	Ball Reb	ounds: 1, 1
10	Taine Murray		02:34	0-1	0-0	0-0	0	0	0	0	0	0	0	0	0	0	0	-3			
Tear	n						0	4	4			0		0							
Tota	ls			25-54	4-14	11-16	5	28	33	11	14	65	18	7	10	2	1	8			
													Te	chn	ical	Foul	s::N	ONE			
		VAT	UV.	A		ts fron		1.	AT I		1 ⊢										
Bigg	est lead	4 (1 st 18:34)	13 (2 nd	16:25)		overs	1	V		JVA 6	F	Perio									
Best	Scoring Run	(/		6:25)	Paint					36			15	st 2	2nd	TC	T				
	Changes		3	0.20)		nd Ch	anc	_		8	11	VAT	11	в	39	57	7				
	s Tied		3			Break			7	4	┥┝		+-	-		-	_				
	e with Lead	05:48	31:4	1	Bend			_	2	19		UVA	2	5	40	65	5				
		00.10	01.4		20.10				- 1		ا ا		1			I					

NC	ад						/irg	inia 1/20/2	ketball Tech 4 PNC 24 Mer	n at Arena	NC a, Rai	Sta									Game Dr Attend	ne: 12:00 F aration: 2: ance: 15,8
Virain	nia Tech - 84		Re	cord: 11	1-7 (3-4	6											Official	Is: Hog	er Ayı	ers, Iomn	y Morriss	ey, Sean H
Ŭ				FG	3P	FT	Re	ebou	nds	Fo	uls	ΤР	AS	то	ST	Blo	ocks	+/-		Shooti	ng By P	eriod
NO.	Name		Min	M-A	M-A	M-A	OR	DR	тот	PF	FD	IP	AS	10	51	BS	ва	+/-	1 st	FG%	11-25	44.0%
31	Robbie Beran	F	24:44	3-4	1-1	4-4	0	3	3	3	2	11	0	1	2	1	0	7		3PT%	3-7	42.99
15	Lynn Kidd	С	23:57	6-8	0-0	2-2	0	6	6	1	2	14	3	1	2	0	1	-2		FT%	8-9	88.9%
0	Hunter Cattoo	r G	33:22	4-8	3-6	8-10	0	4	4	1	6	19	2	1	1	0	1	5	2nd	FG%	15-24	62.5%
2	MJ Collins	G	29:24	3-9	1-3	0-0	1	2	3	1	1	7	1	3	1	0	0	8		3PT%	6-12	50.0%
3	Sean Pedulla	G	36:11	5-10	1-3	2-3	0	2	2	3	5	13	9	7	0	0	1	8		FT%	15-19	78.9%
	Mekhi Long		13:42	0-2	0-1	0-0	0	3	3	3	0	0	1	0	0	0	1	-2	GN	IFG%	26-49	53.1%
	Mylyjael Potea		15:04	1-2	0-0	6-8	1	1	2	2	4	8	0	0	1	0	0	8		3PT%	9-19	47.4%
10	Brandon Rech	nsteiner	02:24	0-0	0-0	0-0	0	1	1	0	0	0	0	4	0	0	0	-1		FT%	23-28	82.1%
23	Tyler Nickel		21:12	4-6	3-5	1-1	0	0	0	2	2	12	0	0	0	0	0	-1	_	Dead	Ball Reb	ounds: 4,
Tean	n						3	1	4			0		3								
Tota	ls			26-49	9-19	23-28	5	23	28	16	22	84	16	20	7	1	4	6				
													16	ecnn	ical	Fou	Is::N	ONE				
NC St	ate - 78		Re	cord: 13			Re	bou	nds	Foi	ıls						-	-	_	Shooti	na By P	eriod
	ate - 78 Name		Re Min	FG M-A	3-5 (5-2 3P M-A	FT M-A		bou DR		Fou		тр	AS		ICAI ST	Fou Blo BS	-	ЭМЕ +/-	1 st		ng By P 15-31	
NO.		F	Min	FG	3P	FT						TP 8				Blo	cks	-	1 st			48.4%
NO. 30	Name	F	Min 17:24	FG M-A	3P M-A	FT M-A	OR	DR	тот	PF	FD		AS	то	ST	Blo BS	CKS BA	+/-	1 st	FG%	15-31	48.4% 28.6%
NO. 30 0	Name D.J. Burns Jr.	G	Min 17:24 34:16	FG M-A 3-8	3P M-A 0-0	FT M-A 2-2	OR 1	DR 3	тот 4	PF 4	FD 1	8	AS 3	то 3	ST	Blo BS	cks BA 0	+/- -8	Ĺ	FG% 3PT%	15-31 2-7	48.4% 28.6% 0%
NO. 30 0	Name D.J. Burns Jr. DJ Horne	G	Min 17:24 34:16 29:49	FG M-A 3-8 6-13	3P M-A 0-0 3-6	FT M-A 2-2 1-2	0R 1 0	DR 3 0	тот 4 0	РF 4 1	FD 1	8 16	AS 3 3	TO 3 4	ST	Blo BS 1 0	Cks BA 0 1	+/- -8 0	Ĺ	FG% 3PT% FT%	15-31 2-7 0-0	48.4% 28.6% 0% 37.9%
NO. 30 0 1 11	Name D.J. Burns Jr. DJ Horne Jayden Taylor	r G r, Jr. G	Min 17:24 34:16 29:49 17:21	FG M-A 3-8 6-13 4-12	3P M-A 0-0 3-6 0-4	FT M-A 2-2 1-2 7-8	0R 1 0 0	DR 3 0 5	тот 4 0 5	PF 4 1 5	FD 1 1 4	8 16 15	AS 3 3 1	TO 3 4 2	ST 2 3 3	Blo BS 1 0 0	cks BA 0 1 0	+/- -8 0 -10	Ĺ	FG% 3PT% FT% ¹ FG%	15-31 2-7 0-0 11-29	48.4% 28.6% 0% 37.9% 36.4%
NO. 30 0 1 11 14	Name D.J. Burns Jr. DJ Horne Jayden Taylor Dennis Parker	r G r, Jr. G II G	Min 17:24 34:16 29:49 17:21	FG M-A 3-8 6-13 4-12 1-3	3P M-A 0-0 3-6 0-4 0-1	FT M-A 2-2 1-2 7-8 1-2	OR 1 0 0 2	DR 3 0 5 0	тот 4 0 5 2	PF 4 1 5 1	FD 1 1 4 1	8 16 15 3	AS 3 1 1	TO 3 4 2 0	2 3 3 0	Blo BS 1 0 0 0	cks BA 0 1 0 0	+/- -8 0 -10 -5	2 ^{ne}	FG% 3PT% FT% ¹ FG% 3PT%	15-31 2-7 0-0 11-29 4-11	48.4% 28.6% 0% 37.9% 36.4% 83.3%
NO. 30 0 1 11 14	Name D.J. Burns Jr. DJ Horne Jayden Taylor Dennis Parker Casey Morsel	G r G r, Jr. G II G ırra	Min 17:24 34:16 29:49 17:21 38:15	FG M-A 3-8 6-13 4-12 1-3 4-7	3P M-A 0-0 3-6 0-4 0-1 2-3	FT M-A 2-2 1-2 7-8 1-2 9-10	OR 1 0 2 3	DR 3 0 5 0 0	тот 4 0 5 2 3	PF 4 1 5 1 3	FD 1 4 1 6	8 16 15 3 19	AS 3 1 1 2	TO 3 4 2 0 2	2 3 3 0 3	Blo BS 1 0 0 0 1	cks BA 0 1 0 0 0	+/- -8 0 -10 -5 -3	2 ^{ne}	FG% 3PT% FT% ¹ FG% 3PT% FT%	15-31 2-7 0-0 11-29 4-11 20-24	48.4% 28.6% 0% 37.9% 36.4% 83.3% 43.3%
NO. 30 0 1 11 14 23 34	Name D.J. Burns Jr. DJ Horne Jayden Taylor Dennis Parker Casey Morsel Mohamed Dia	G r G r, Jr. G II G Irra poks	Min 17:24 34:16 29:49 17:21 38:15 21:19	FG M-A 3-8 6-13 4-12 1-3 4-7 3-6	3P M-A 0-0 3-6 0-4 0-1 2-3 0-1	FT M-A 2-2 1-2 7-8 1-2 9-10 0-0	OR 1 0 2 3 3	DR 3 0 5 0 0 5 5	тот 4 0 5 2 3 8	PF 4 1 5 1 3 5 3 0	FD 1 4 1 6 3	8 16 15 3 19 6	AS 3 1 1 2 0	TO 3 4 2 0 2 2	ST 2 3 3 0 3 1	Blo BS 1 0 0 0 1 0	cks BA 0 1 0 0 0 0 0	+/- -8 0 -10 -5 -3 1 -4 1	2 ^{ne}	FG% 3PT% FT% ³ FG% 3PT% FT% FT%	15-31 2-7 0-0 11-29 4-11 20-24 26-60	48.4% 28.6% 0% 37.9% 36.4% 83.3% 43.3% 33.3%
NO. 30 0 1 11 14 23 34 12 2	Name D.J. Burns Jr. DJ Horne Jayden Taylor Dennis Parker Casey Morsel Mohamed Dia Ben Middlebrc Michael O'Cor Kam Woods	G r G r, Jr. G II G Irra poks	Min 17:24 34:16 29:49 17:21 38:15 21:19 10:39 25:35 03:33	FG M-A 3-8 6-13 4-12 1-3 4-7 3-6 1-5	3P M-A 0-0 3-6 0-4 0-1 2-3 0-1 0-0 0-2 0-0	FT M-A 2-2 1-2 7-8 1-2 9-10 0-0 0-0 0-0 0-0 0-0 0-0	OR 1 0 2 3 3 2	DR 3 0 5 0 0 5 1 1 1 0	TOT 4 0 5 2 3 8 3	PF 4 1 5 1 3 5 3 0 0 0	FD 1 4 1 6 3 0 0 0 0	8 16 15 3 19 6 2 6 0	AS 3 1 1 2 0 5 0	TO 3 4 2 0 2 3 1 0	ST 2 3 0 3 1 1 1 1 0	Blo BS 1 0 0 0 1 0 2 0 0	cks BA 0 1 0 0 0 0 0 0 0 0 0	+/- -8 0 -10 -5 -3 1 -4	2 ^{ne}	FG% 3PT% FT% 3PT% FG% FT% FG% 3PT% FT%	15-31 2-7 0-0 11-29 4-11 20-24 26-60 6-18 20-24	48.4% 28.6% 0% 37.9% 36.4% 83.3% 43.3% 33.3% 83.3%
NO. 30 0 1 11 14 23 34 12 2	Name D.J. Burns Jr. DJ Horne Jayden Taylor Dennis Parkei Casey Morsel Mohamed Dia Ben Middlebro Michael O'Con	G r G r, Jr. G II G Irra poks	Min 17:24 34:16 29:49 17:21 38:15 21:19 10:39 25:35	FG M-A 3-8 6-13 4-12 1-3 4-7 3-6 1-5 3-5	3P M-A 0-0 3-6 0-4 0-1 2-3 0-1 0-0 0-2	FT M-A 2-2 1-2 7-8 1-2 9-10 0-0 0-0 0-0 0-0	OR 1 0 2 3 2 2 2	DR 3 0 5 0 0 5 1 1	TOT 4 0 5 2 3 8 3 3 3	PF 4 1 5 1 3 5 3 0	FD 1 4 1 6 3 0 0	8 16 15 3 19 6 2 6 0 3	AS 3 1 1 2 0 5	TO 3 4 2 0 2 2 3 1	ST 2 3 3 0 3 1 1 1	Blo BS 1 0 0 1 0 2 0	cks BA 0 1 0 0 0 0 0 0 0	+/- -8 0 -10 -5 -3 1 -4 1	2 ^{ne}	FG% 3PT% FT% 3PT% FG% FT% FG% 3PT% FT%	15-31 2-7 0-0 11-29 4-11 20-24 26-60 6-18 20-24	48.4% 28.6% 0% 37.9% 36.4% 83.3% 43.3% 33.3% 83.3%
NO. 30 0 1 11 14 23 34 12 2	Name D.J. Burns Jr. DJ Horne Jayden Taylor Dennis Parket Casey Morsel Mohamed Dia Ben Middlebrc Michael O'Com Kam Woods Breon Pass	G r G r, Jr. G II G Irra poks	Min 17:24 34:16 29:49 17:21 38:15 21:19 10:39 25:35 03:33	FG M-A 3-8 6-13 4-12 1-3 4-7 3-6 1-5 3-5 0-0	3P M-A 0-0 3-6 0-4 0-1 2-3 0-1 0-0 0-2 0-0	FT M-A 2-2 1-2 7-8 1-2 9-10 0-0 0-0 0-0 0-0 0-0 0-0 0-0	OR 1 0 2 3 2 2 0	DR 3 0 5 0 0 5 1 1 1 0	TOT 4 0 5 2 3 8 3 3 0 0 0 4	PF 4 1 5 1 3 5 3 0 0 0 0	FD 1 4 1 6 3 0 0 0 0	8 16 15 3 19 6 2 6 0	AS 3 1 1 2 0 5 0	TO 3 4 2 0 2 3 1 0	ST 2 3 0 3 1 1 1 1 0	Blo BS 1 0 0 0 1 0 2 0 0	cks BA 0 1 0 0 0 0 0 0 0 0 0	+/- -8 0 -10 -5 -3 1 -4 1 -3 1	2 ^{ne}	FG% 3PT% FT% 3PT% FG% FT% FG% 3PT% FT%	15-31 2-7 0-0 11-29 4-11 20-24 26-60 6-18 20-24	48.4% 28.6% 0% 37.9% 36.4% 83.3% 43.3% 33.3% 83.3%
NO. 30 0 1 11 14 23 34 12 2 10	Name D.J. Burns Jr. DJ Horne Jayden Taylor Dennis Parket Casey Morsel Mohamed Dia Ben Middlebrc Michael O'Con Michael O'Con Michael O'Con Breon Pass n	G r G r, Jr. G II G Irra poks	Min 17:24 34:16 29:49 17:21 38:15 21:19 10:39 25:35 03:33	FG M-A 3-8 6-13 4-12 1-3 4-7 3-6 1-5 3-5 0-0	3P M-A 0-0 3-6 0-4 0-1 2-3 0-1 0-0 0-2 0-0	FT M-A 2-2 1-2 7-8 1-2 9-10 0-0 0-0 0-0 0-0 0-0 0-0	OR 1 0 2 3 2 2 0 0	DR 3 0 5 0 0 5 1 1 1 0 0	TOT 4 0 5 2 3 8 3 3 0 0 0	PF 4 1 5 1 3 5 3 0 0 0 0	FD 1 4 1 6 3 0 0 0 0	8 16 15 3 19 6 2 6 0 3	AS 3 1 1 2 0 5 0	TO 3 4 2 2 3 1 0 0 0 2 2 3 0 0 0	ST 2 3 0 3 1 1 1 1 0	Blo BS 1 0 0 0 1 0 2 0 0	cks BA 0 1 0 0 0 0 0 0 0 0 0	+/- -8 0 -10 -5 -3 1 -4 1 -3	2 ^{ne}	FG% 3PT% FT% 3PT% FG% FT% FG% 3PT% FT%	15-31 2-7 0-0 11-29 4-11 20-24 26-60 6-18 20-24	48.4% 28.6% 0% 37.9% 36.4% 83.3% 43.3% 33.3% 83.3%
NO. 30 0 1 11 14 23 34 12 2 10 Tean	Name D.J. Burns Jr. DJ Horne Jayden Taylor Dennis Parket Casey Morsel Mohamed Dia Ben Middlebrc Michael O'Con Michael O'Con Michael O'Con Breon Pass n	G r, Jr. G II G Inra Jooks Innell	Min 17:24 34:16 29:49 17:21 38:15 21:19 10:39 25:35 03:33 01:50	FG M-A 3-8 6-13 4-12 1-3 4-7 3-6 1-5 3-5 0-0 1-1	3P M-A 0-0 3-6 0-4 0-1 2-3 0-1 0-0 0-2 0-0 1-1	FT M-A 2-2 1-2 7-8 1-2 9-10 0-0 0-0 0-0 0-0 0-0 0-0 0-0	OR 1 0 2 3 3 2 2 0 0 0 0 0	DR 3 0 5 0 0 5 1 1 0 0 4	TOT 4 0 5 2 3 8 3 3 0 0 0 4	PF 4 1 5 1 3 5 3 0 0 0 0	FD 1 4 1 6 3 0 0 0 0 0 0 0	8 16 15 3 19 6 2 6 0 3 0	AS 3 3 1 1 2 0 0 5 0 0 15	TO 3 4 2 0 2 3 1 0 0 1 18	ST 2 3 0 3 1 1 1 0 0 0	Blo BS 1 0 0 0 1 0 0 2 0 0 0 0 0 4	cks BA 0 1 0 0 0 0 0 0 0 0 0	+/- 	2 ^{ne}	FG% 3PT% FT% 3PT% FG% FT% FG% 3PT% FT%	15-31 2-7 0-0 11-29 4-11 20-24 26-60 6-18 20-24	48.4% 28.6% 0% 37.9% 36.4% 83.3% 43.3% 33.3% 83.3%
NO. 30 0 1 11 14 23 34 12 2 10 Tean	Name D.J. Burns Jr. DJ Horne Jayden Taylor Dennis Parkee Casey Morsel Mohamed Dia Ben Middlebrc Michael O'Coo Kam Woods Breon Pass n Is	r, Jr. G II G III G Innell	Min 17:24 34:16 29:49 17:21 38:15 21:19 10:39 25:35 03:33 01:50	FG M-A 3-8 6-13 4-12 1-3 4-7 3-6 1-5 3-5 0-0 1-1 26-60	3P M-A 0-0 3-6 0-4 0-1 2-3 0-1 0-0 0-2 0-0 1-1 6-18	FT M-A 2-2 1-2 7-8 1-2 9-10 0-0 0-0 0-0 0-0 0-0 0-0 0-0	OR 1 0 2 3 3 2 2 0 0 0 0 0	DR 3 0 5 0 0 5 1 1 0 0 4	TOT 4 0 5 2 3 8 3 3 0 0 0 4	PF 4 1 5 1 3 5 3 0 0 0 0 22	FD 1 1 4 1 6 3 0 0 0 0 0 0 0 1 6	8 16 15 3 19 6 2 6 0 3 0 78	AS 3 1 1 2 0 0 5 0 0 15 Te	TO 3 4 2 0 2 3 1 0 0 1 18 echn	ST 2 3 0 3 1 1 1 0 0 0 14 ical	Blo BS 1 0 0 0 1 0 2 0 0 0 0 0 4 Foul	Cks BA 0 1 0 0 0 0 0 0 0 0 0 0 0 0 0 1 s::N	+/- 	2 ^{ne}	FG% 3PT% FT% 3PT% FG% FT% FG% 3PT% FT%	15-31 2-7 0-0 11-29 4-11 20-24 26-60 6-18 20-24	48.4% 28.6% 0% 37.9% 36.4% 83.3% 43.3% 33.3%
NO. 30 0 1 11 14 23 34 12 2 10 Tean Tota	Name D.J. Burns Jr. DJ Horne Jayden Taylor Dennis Parkee Casey Morsel Mohamed Dia Ben Middlebrc Michael O'Coo Kam Woods Breon Pass n Is	G r, Jr. G II G Inra Jooks Innell	Min 17:24 34:16 29:49 17:21 38:15 21:19 10:39 25:35 03:33 01:50	FG M-A 3-8 6-13 4-12 1-3 4-7 3-6 1-5 3-5 0-0 1-1 26-60	3P M-A 0-0 3-6 0-4 0-1 2-3 0-1 0-0 0-2 0-0 1-1 6-18	FT м-А 2-2 1-2 7-8 1-2 9-10 0-0 0-0 0-0 0-0 0-0 0-0 0-0 20-24	OR 1 0 2 3 3 2 2 0 0 0 0 0	DR 3 0 5 0 0 5 1 1 0 0 4 19	TOT 4 0 5 2 3 8 3 3 0 0 4 32	PF 4 1 5 1 3 5 3 0 0 0 22 T	FD 1 1 4 1 6 3 0 0 0 0 0 0 0 1 6	8 16 15 3 19 6 2 6 0 3 0 78	AS 3 3 1 1 2 0 0 5 0 0 15 Te by F	TO 3 4 2 0 2 3 1 0 0 1 18 Perio	ST 2 3 0 3 1 1 1 0 0 14 ical	Blo BS 1 0 0 0 1 0 2 0 0 0 0 0 0 4 Foul	Cks BA 0 1 0 0 0 0 0 0 0 0 0 0 0 0 0 0 0 0 0	+/- 	2 ^{ne}	FG% 3PT% FT% 3PT% FG% FT% FG% 3PT% FT%	15-31 2-7 0-0 11-29 4-11 20-24 26-60 6-18 20-24	48.4% 28.6% 0% 37.9% 36.4% 83.3% 43.3% 33.3% 83.3%
NO. 30 0 1 11 14 23 34 12 2 10 Tean Tota Bigg	Name D.J. Burns Jr. DJ Horne Jayden Taylor Dennis Parkee Casey Morsel Mohamed Dia Ben Middlebrc Michael O'Coo Kam Woods Breon Pass n Is	G r, Jr. G II G Irra boks nnell VT 14 (2 nd 2:21)	Min 17:24 34:16 29:49 17:21 38:15 21:19 10:39 25:35 03:33 01:50	FG M-A 3-8 6-13 4-12 1-3 4-7 3-6 1-5 3-5 0-0 1-1 26-60	3P M-A 0-0 3-6 0-4 0-1 2-3 0-1 0-0 0-2 0-0 1-1 6-18 Points	FT м-А 2-2 1-2 7-8 1-2 9-10 0-0 0-0 0-0 0-0 0-0 0-0 0-0 20-24	OR 1 0 2 3 3 2 2 0 0 0 0 0	DR 3 0 5 0 0 5 1 1 0 0 4 19 VT 22 32	ToT 4 0 5 2 3 8 3 3 0 0 4 32 32 5 32 32 32	PF 4 1 5 1 3 5 3 0 0 0 22 T 5 2	FD 1 1 4 1 6 3 0 0 0 1 6 Per	8 16 15 3 19 6 2 6 0 3 0 78	AS 3 3 1 1 2 0 0 5 0 0 15 Te by F	TO 3 4 2 2 3 1 0 0 1 18 Perio 2nc	ST 2 3 0 3 1 1 1 0 0 14 ical	Blo BS 1 0 0 0 1 0 2 0 0 0 0 0 4 Foul	Cks BA 0 1 0 0 0 0 0 0 0 0 0 0 0 0 0 0 0 0 0	+/- 	2 ^{ne}	FG% 3PT% FT% 3PT% FG% FT% FG% 3PT% FT%	15-31 2-7 0-0 11-29 4-11 20-24 26-60 6-18 20-24	48.4% 28.6% 0% 37.9% 36.4% 83.3% 43.3% 33.3% 83.3%
NO. 30 0 1 11 14 23 34 12 2 10 Tean Tota Bigg Best Lead	Name D.J. Burns Jr., D.J. Horne Jayden Taylor Dennis Parke Kosey Morsel Mohamed Dia Ben Middlebcr Michael O'Coi Kam Woods Breon Pass n Is Scoring Run I Changes	G r G II G II G II G II G II (2 nd 2:21) 8(1 st 15:04) 15	Min 17:24 34:16 29:49 17:21 38:15 21:19 10:39 25:35 03:33 01:50 ST 6 (1 st 1) 8(2 nd 1	FG M-A 3-8 6-13 4-12 1-3 4-7 3-6 1-5 3-5 0-0 1-1 26-60 7:23) :37)	3P M-A 0-0 3-6 0-4 0-1 2-3 0-1 2-3 0-1 0-0 0-2 0-0 1-1 6-18 Points Turno Paint Secor	FT M·A 2-2 1-2 7-8 1-2 9-10 0-0 0-0 0-0 0-0 0-0 0-0 0-0 0-0 0-0	OR 1 0 2 3 3 2 2 0 0 0 0 13	DR 3 0 5 0 5 1 1 0 0 4 19 VT 22 32 5	ToT 4 0 5 2 3 8 3 3 0 0 4 32 5 5 2 5 5 2 2 5 5 2 2 3 8 3 3 0 0 0 4 32 2 5 5 5 5 5 5 5 5 5 5 5 5 5	PF 4 1 5 1 3 5 3 0 0 0 22 T 5 2 3	FD 1 1 4 1 6 3 0 0 0 0 0 0 0 1 6	8 16 15 3 19 6 2 6 0 3 0 78	AS 3 3 1 1 2 0 0 5 0 0 15 Te by F	TO 3 4 2 0 2 3 1 0 0 1 18 Perio	ST 2 3 0 3 1 1 1 0 0 14 ical	Blo BS 1 0 0 0 1 0 2 0 0 0 0 0 0 4 Foul	Cks BA 0 1 0 0 0 0 0 0 0 0 0 0 0 0 0 0 0 0 0	+/- 	2 ^{ne}	FG% 3PT% FT% 3PT% FG% FT% FG% 3PT% FT%	15-31 2-7 0-0 11-29 4-11 20-24 26-60 6-18 20-24	48.4% 28.6% 0% 37.9% 36.4% 83.3% 43.3% 33.3% 83.3%
NO. 30 0 1 11 14 23 34 12 2 10 Tean Tota Bigg Best Lead Time	Name D.J. Burns Jr. D Jorne Jayden Taylor Dennis Parkes Casey Morsel Mohamed Dia Ben Middlebror Michael O'Coi Kam Woods Breon Pass n Is est lead Scoring Run	G r, Jr. G II G irra joks nnell 14 (2 nd 2:21) 8(1 st 15:04)	Min 17:24 34:16 29:49 17:21 38:15 21:19 10:39 25:35 03:33 01:50 ST 6 (1 st 1) 8(2 nd 1	FG M-A 3-8 6-13 4-12 1-3 4-7 3-6 1-5 3-5 0-0 1-1 26-60 3-7 3-7 3-7	3P M-A 0-0 3-6 0-4 0-1 2-3 0-1 2-3 0-1 0-0 0-2 0-0 1-1 6-18 Points Turno Paint Secor	FT M-A 2-2 1-2 7-8 1-2 9-10 0-0 0-0 0-0 0-0 0-0 0-0 0-0 0-0 0-0	OR 1 0 2 3 3 2 2 0 0 0 0 13	DR 3 0 5 0 0 5 1 1 0 0 4 19 VT 22 32	ToT 4 0 5 2 3 8 3 3 0 0 4 32 32 5 32 32 32	PF 4 1 5 1 3 5 3 0 0 0 22 T 5 2 3 0 0 0 0 0 0 0 0 0 0 0 0 0 0 0 0 0 0	FD 1 1 4 1 6 3 0 0 0 1 6 Per	8 16 15 3 19 6 2 6 0 3 0 78	AS 3 3 1 1 2 0 0 5 0 0 15 Te by F	TO 3 4 2 2 3 1 0 0 1 18 Perio 2nc	ST 2 3 0 3 1 1 1 0 0 14 ical	Blo BS 1 0 0 0 1 0 2 0 0 0 0 0 4 Foul	Cks BA 0 1 0 0 0 0 0 0 0 0 0 0 0 0 0 0 0 0 0	+/- 	2 ^{ne}	FG% 3PT% FT% 3PT% FG% FT% FG% 3PT% FT%	15-31 2-7 0-0 11-29 4-11 20-24 26-60 6-18 20-24	48.4% 48.4% 0% 37.9% 36.4% 83.3% 43.3% 33.3% 83.3% 83.3%

GAME 19: BOSTON COLLEGE

	n College - 71		Re	cord: 11-	8 (2-6)	Bo 0	sto	n Co 24 Ca	isketb: Dileg isell Co 3-24 M	e at	Vir m, Bla	gini:	a Teo			,	Officia	als: Pa	t Driscol	l, John G	Game Du Attend	ne: 9:05 Pf ration: 1:5 ance: 8,92 nt Hampto
				FG	3P	FT	Re	bou	nds	Fo	uls	тр		то	ст	Blo	cks	+/-	:	Shootii	ng By Pe	riod
NO.	Name		Min	M-A	M-A	M-A	OR	DR	тот	PF	FD	IP	AS	10	SI	BS	BA	+/-	1 st	FG%	14-31	45.2%
10	Prince Aligbe	F	22:40	4-4	1-1	0-0	0	2	2	0	0	9	2	0	0	0	0	-7		3PT%	3-9	33.3%
12	Quinten Post	F	27:19	7-10	1-2	0-1	1	6	7	3	2	15	0	4	3	2	1	3	1	FT%	2-3	66.7%
21	Devin McGlockton	F	34:56	9-13	1-1	0-1	5	5	10	3	3	19	0	2	1	0	0	0	2nd	FG%	16-29	55.2%
00	Chas Kelley III	G	22:19	0-1	0-1	2-2	0	1	1	0	1	2	2	3	0	0	0	-4	:	3PT%	3-9	33.3%
3	Jaeden Zackery	G	36:01	3-8	0-1	0-0	2	2	4	3	3	6	7	3	1	0	1	-1	1	FT%	3-6	50%
15	Claudell Harris Jr.		25:29	5-16	3-9	1-2	0	4	4	1	2	14	2	2	1	0	2	-5	GM	FG%	30-60	50.0%
45	Mason Madsen		13:05	0-2	0-1	0-0	0	1	1	0	0	0	0	0	0	0	0	-6		3PT%	6-18	33.3%
2	Armani Mighty		10:21	2-3	0-0	2-3	2	0	2	2	2	6	1	1	1	0	0	-3	1	FT%	5-9	55.6%
13	Donald Hand Jr.		07:50	0-3	0-2	0-0	0	1	1	1	1	0	0	0	0	0	0	-2		Dead	Ball Rebo	unds: 3, 0
Tear	n						3	0	3			0		0								
ſota	ls			30-60	6-18	5-9	13	22	35	13	14	71	14	15	7	2	4	-5				
													т	echr	nical	Fou	ls::N	ONE				
irair	nia Tech - 76		Re	cord: 12-	7 (4-4)																	

/irgir	nia Tech - 76		Re	cord: 12	2-7 (4-4)									ioui			ONE				
				FG	3P	FT	Re	bou	nds	Fo	uls	тр		то	CT.	Blo	ocks	+/-		Shooti	ng By P	eriod
NO.	Name		Min	M-A	M-A	M-A	OR	DR	тот	PF	FD	IP	AS	10	51	BS	BA	+/-	1 ^s	FG%	17-28	60.79
31	Robbie Beran	F	34:28	3-5	1-2	2-2	1	1	2	3	1	9	2	1	1	0	0	3		3PT%	6-12	50.09
15	Lynn Kidd	C	24:59	4-9	0-0	2-2	0	5	5	2	2	10	0	1	2	1	0	1		FT%	4-4	1009
0	Hunter Cattoor	G	35:32	4-6	3-5	6-6	0	3	3	1	5	17	3	2	3	1	0	1	2 ⁿ	d FG%	9-25	36.09
2	MJ Collins	G	33:10	5-12	1-6	0-0	0	1	1	0	1	11	3	1	1	0	0	6	Γ.	3PT%	2-10	20.09
3	Sean Pedulla	G	36:48	5-13	2-7	4-4	0	6	6	5	3	16	4	6	1	1	1	4		FT%	12-12	1009
34	Mylyjael Poteat		14:55	3-4	0-0	2-2	3	1	4	2	1	8	1	0	0	1	0	4	GI	IFG%	26-53	49.19
23	Tyler Nickel		20:08	2-4	1-2	0-0	0	0	0	1	0	5	3	0	0	0	1	6		3PT%	8-22	36.49
Tear	n						1	0	1			0		0						FT%	16-16	100.09
Tota	ls			26-53	8-22	16-16	5	17	22	14	13	76	16	11	8	4	2	5		Dead	Ball Reb	ounds: 0
													Т	echn	ical	Foul	ls::N	ONE				

Eagles	Hokies							
		Points from	Eagles	Hokies	Period b	y Per	iod S	coring
- (/	- ()	Turnovers	10	19		1st	2nd	TOT
5(1st 17:30)	8(1st 3:25)	Paint	44	28				
2	2	Second Chance	11	4	Eagles	33	38	71
:	3	Fast Breaks	4	6	Habias		00	76
01:53	35:37	Bench	20	13	nokies	44	32	76
	5(1 st 17:30)	3 (1 st 17:30) 13 (1 st 3:25) 5(1 st 17:30) 8(1 st 3:25) 2 3	Points from 3 (1 st 17:30) 13 (1 st 3:25) 5(1 st 17:30) 8(1 st 3:25) 2 Paint 3 5 3 Fast Breaks	Points from Eagles 3 (1 st 17:30) 13 (1 st 3:25) Turnovers 10 5(1 st 17:30) 8(1 st 3:25) Paint 44 2 Second Chance 11 3 Fast Breaks 4	Points from Eagles Hokies 3 (1 st 17:30) 13 (1 st 3:25) Turnovers 10 19 5(1 st 17:30) 8(1 st 3:25) Paint 44 28 2 Second Chance 11 4 3 Fast Breaks 4 6	3 (1 st 17:30) 13 (1 st 3:25) Points from Eagles Period b 5(1 st 17:30) 8(1 st 3:25) Paint 44 28 2 Second Chance 11 4 28 3 Fast Breaks 4 6	3 (1 ⁴¹ 17:30) 13 (1 ⁴³ 3:25) Points from Trovors Eagles Hokies Period by Period 1st 5(1 ⁴¹ 17:30) 8(1 ⁴³ 3:25) Paint 44 28 28 Eagles 33 3 Fast Breaks 4 6 Hokies 44	3 (1 st 17:30) 13 (1 st 3:25) Points from Eagles Hokse Period by Period S: 5(1 st 17:30) 8(1 st 3:25) Paint 44 28 Second Chance 11 4 28 3 Fast Breaks 4 6 Horkies 4 2

GAME 20: GEORGIA TECH



HUNTER CATTOOR GR. • G • 6-3 • 200 ORLANDO, FLA. BISHOP MOORE



MJ COLLINS SO. • G • 6-4 • 195 CLOVER, S.C. COMBINE ACADEMY



SEAN PEDULLA JR. • G • 6-1 • 195 EDMOND, OKLA. EDMOND MEMORIAL



MEKHI LONG GR. • F • 6-7 • 200 BRYANS ROAD, MD. OLD DOMINION



PATRICK WESSLER R-FR. • C • 7-0 • 255 MATTHEWS, N.C. COMBINE ACADEMY



BRANDON RECHSTEINER FR. • G • 6-1 • 185 ACWORTH, GA. ETOWAH



JOHN CAMDEN R-SO. • F • 6-8 • 220 DOWNINGTOWN, PA. BREWSTER ACADEMY



JAYDON YOUNG FR. • G • 6-4 • 205 GOLDSBORO, N.C. GREENSBORO DAY SCHOOL



LYNN KIDD SR. • C • 6-10 • 235 GAINESVILLE, FLA. CLEMSON



TYLER NICKEL SO. • G/F • 6-7 • 220 HARRISONBURG, VA. NORTH CAROLINA



ROBBIE BERAN GR. • F • 6-9 • 215 RICHMOND, VA. NORTHWESTERN



MICHAEL WARD SO. • G • 6-2 • 175 BETHESDA, MD. WALT WHITMAN



MYLYJAEL POTEAT SR. • F • 6-9 • 265 REIDSVILLE, N.C. RICE



CONNER VENABLE FR. • G • 6-3 • 190 WASHINGTON, D.C. THE HEIGHTS SCHOOL



MIKE YOUNG Head Coach 5th Season



J.D. BYERS Assistant coach 1ST Season



KEVIN GILTNER Assistant Coach 5th Season



CHRISTIAN WEBSTER Assistant coach 8th season