



VIRGINIA TECH

2021-22 MEN'S BASKETBALL



12 NCAA APPEARANCES / 13 NIT APPEARANCES (2 CHAMPIONSHIPS) /
17 ALL-ACC SELECTIONS / 10 ALL-AMERICANS / 20 NBA DRAFT PICKS

GAME 28

THE MATCHUP

VIRGINIA TECH HOKIES

16-11, 8-8 ACC

Head Coach: Mike Young (Emory & Henry, 1986)
Record at Virginia Tech: 47-34 (3rd Season)
Career Record: 346-278 (20th Season)
vs. Georgia Tech: 2-4 (1-2 at VT)

AT

GEORGIA TECH YELLOW JACKETS

11-16, 4-12 ACC

Head Coach: Josh Pastner (Arizona, 1997)
Record at Georgia Tech: 93-92 (6th Season)
Career Record: 260-165 (13th Season)
vs. Virginia Tech: 2-5

GAME 28 | VIRGINIA TECH at GEORGIA TECH - FEB. 23, 2022 | 9PM | ACCN | ATLANTA, GA. | MCCAMISH PAVILION (8,600)

BROADCAST INFORMATION

TV | ACCN

Anish Shroff, PxP
Jordan Cornette, Analyst

RADIO | VT Sports Network

Tim Bickford, PxP
Mike Burnop, Analyst

VIDEO STREAM

ESPN.com and ESPN app

LIVE STATS

stats.hokiesports.com



@HokiesMBB



@GTMBB

PROJECTED STARTERS

| Virginia Tech | Ht. | Wt. | Yr. | Hometown | PPG | RPG | Other |
|--------------------|-----|-----|-------|-----------------|------|-----|---|
| G 5 Storm Murphy | 6-0 | 185 | Gr. | Middleton, Wis. | 8.3 | 1.8 | 44.8 FG% (81-181) |
| G 0 Hunter Cattoor | 6-3 | 200 | Jr. | Orlando, Fla. | 10.3 | 4.1 | Tied school record with 9 3FG at FSU |
| G 4 Nahiem Alleyne | 6-4 | 195 | Jr. | Buford, Ga. | 10.3 | 3.0 | Scored double figures in 4 straight |
| F 25 Justyn Mutts | 6-7 | 230 | Gr. | Millville, N.J. | 10.3 | 7.5 | Triple-dbl vs. Syracuse (12p, 14r, 11a) |
| F 22 Keve Aluma | 6-9 | 235 | r-Sr. | Berlin, Md. | 15.8 | 6.2 | 8 games of 20 or more points |

| Georgia Tech | Ht. | Wt. | Yr. | Hometown | PPG | RPG | Other |
|---------------------|------|-----|-------|------------------|------|-----|---------------------------------|
| G 1 Kyle Sturdivant | 6-2 | 197 | Jr. | Norcross, Ga. | 7.3 | 2.4 | 62 assists on the season |
| G 0 Michael Devoe | 6-5 | 193 | Sr. | Orlando, Fla. | 18.5 | 4.8 | No. 3 in scoring in the ACC |
| G 4 Jordan Usher | 6-7 | 220 | 5-Sr. | Canton, Ga. | 14.4 | 6.7 | Five double-doubles this season |
| F 12 Khalid Moore | 6-7 | 208 | Sr. | Briarwood, N.Y. | 5.6 | 3.7 | 42.1 FG% (56-133) |
| C 24 Rodney Howard | 6-10 | 246 | Jr. | Ypsilanti, Mich. | 6.4 | 5.2 | Team-high 19 points at Syracuse |

KEY STORYLINES

THE SERIES

- Virginia Tech snapped a two-game losing skid in the Georgia Tech series following an 81-66 win over the Yellow Jackets on Feb. 2 inside Cassell Coliseum.
- The Hokies lead the all-time series, 21-8.
- The first game of the series was played on Feb. 16, 1921 in Blacksburg - a 31-15 win for the Hokies.
- Virginia Tech last defeated the Yellow Jackets in Atlanta on Jan. 9, 2019 (52-49).
- The Hokies are 8-4 all-time against GT in Atlanta and 16-6 since joining the ACC.
- Virginia Tech has won seven of the previous nine meetings in the series.

A WIN WOULD...

- Mark the Hokies' third straight road win in league play.
- Be Coach Young's second win over Georgia Tech as head coach of the Hokies (1-2).
- Secure Coach Young's 200th conference victory of his career.
- Slide Virginia Tech above .500 in conference play at 9-8 with three games remaining in the regular season.
- Move the Hokies to 6-1 in February. Ironically, the month began with an 81-66 win over Georgia Tech at home.

HOKIE HEADLINES

- Wednesday night kicks off a key week for the Hokies, who are looking for back-to-back road wins to improve their NCAA tournament resume.
- Keve Aluma ranks third in the ACC in scoring at 17.6 points per game in conference-only action.
- Tech is shooting 40.0 percent from three this season, which has the school record of 40.3 set in the 2016-17 season within reach.
- Hunter Cattoor ranks sixth in the ACC in 3-pointers made per game (2.4).

2021-22 SCHEDULE

| RECORD | 16-11 |
|----------------|-------|
| ACC | 8-8 |
| NON-CONFERENCE | 8-3 |
| HOME | 10-4 |
| AWAY | 5-5 |
| NEUTRAL | 1-2 |

| Date | Opponent | TV | Time/Result |
|-------|-------------------------|-------|-------------|
| 11/9 | Maine | ACCN | W, 82-47 |
| 11/12 | at Navy ¹ | CBSSN | W, 77-57 |
| 11/15 | Radford | ACCN | W, 65-39 |
| 11/18 | St. Francis (Pa.) | ACCN | W, 85-55 |
| 11/21 | Merrimack | RSN | W, 72-43 |
| 11/24 | #9 Memphis ² | ESPN2 | L, 61-69 |
| 11/26 | #25 Xavier ² | ESPN2 | L, 58-59 |

| | | | |
|-------|--------------------------------|-------|----------|
| 12/1 | at Maryland ³ | ESPN2 | W, 62-58 |
| 12/4 | Wake Forest [*] | ACCN | L, 61-80 |
| 12/8 | Cornell | ACCN | W, 93-60 |
| 12/12 | at Dayton | ESPN2 | L, 57-62 |
| 12/17 | St. Bonaventure ⁴ | ESPN2 | W, 86-49 |
| 12/22 | at #2 Duke [*] | ESPN2 | L, 65-76 |
| 12/29 | at North Carolina [*] | ESPN2 | PPD |

| | | | |
|------|--------------------------------|-------|----------|
| 1/1 | Pittsburgh [*] | ESPNU | PPD |
| 1/4 | NC State [*] | ACCN | L, 62-68 |
| 1/12 | at Virginia [*] | ESPN2 | L, 52-54 |
| 1/15 | Notre Dame [*] | ACCN | W, 79-73 |
| 1/19 | at NC State [*] | ACCN | W, 62-59 |
| 1/22 | at Boston College [*] | RSN | L, 63-68 |
| 1/24 | at North Carolina [*] | ACCN | L, 68-78 |
| 1/26 | Miami [*] | ACCN | L, 75-78 |
| 1/29 | at Florida State [*] | ABC | W, 85-72 |

| | | | |
|------|------------------------------|-------|----------|
| 2/2 | Georgia Tech [*] | ACCN | W, 81-66 |
| 2/5 | at Pittsburgh [*] | ACCN | W, 76-71 |
| 2/7 | Pittsburgh [*] | ACCN | W, 74-47 |
| 2/12 | Syracuse [*] | ESPN2 | W, 71-59 |
| 2/14 | Virginia [*] | ESPN | W, 62-53 |
| 2/19 | North Carolina [*] | ESPN2 | L, 57-65 |
| 2/23 | at Georgia Tech [*] | ACCN | 9 PM |
| 2/26 | at Miami [*] | RSN | 3 PM |

| | | | |
|--------|-----------------------------|--------|------|
| 3/1 | Louisville [*] | ESPN/2 | 9 PM |
| 3/5 | at Clemson [*] | RSN | 2 PM |
| 3/8-12 | ACC Tournament ⁵ | - | - |

All Times Eastern

* - ACC Game

1 - Veterans Classic (Annapolis, Md.)

2 - NIT Season Tip-Off (Brooklyn, N.Y.)

3 - Big Ten/ACC Challenge (College Park, Md.)

4 - Basketball Hall of Fame Shootout (Charlotte, N.C.)

5 - New York Life ACC Tournament (Brooklyn, N.Y.)

CONTACT INFO

Brian Cox | Phone: (540) 250-0624

Email: bcox90@vt.edu

Associate AD, Creative Communications

Will Copeland | Phone: (757) 814-0930

Email: cwil199@vt.edu

Creative Communications Coordinator

QUICK FACTS

THE BASICS

University Name: Virginia Tech
 Location: Blacksburg, Va.
 Founded: 1872
 Enrollment: 37,000
 President: Dr. Timothy Sands
 Director of Athletics: Whit Babcock
 Nickname: Hokies
 Mascot: HokieBird
 Colors: Chicago Maroon and Burnt Orange
 Affiliation: NCAA Division I
 Conference: Atlantic Coast (18th Season)

COURT FACTS

Carilion Clinic Court at Cassell Coliseum
 Normal Capacity: 8,925
 Record in Arena: 634-208
 Largest Crowd: 11,500 (vs. Purdue, Dec. 3, 1966)

INFORMATION

2020-21 Record: 15-7
 Home/Away/Neutral: 10-2/3-3/2-2
 Conference Record: 9-4
 Home/Away: 6-1/3-3
 Conference Finish: 3rd
 Conference Tournament: Lost in quarterfinals
 Starters Returning/Lost: 3/2
 Letterwinners Returning/Lost: 7/5
 Newcomers: 6

Total seasons: 114
 First season: 1908-09
 All-Time Record: 1,511-1,254
 All-Time ACC Record: 135-168
 All-Time ACC Tournament Record: 10-17
 ACC Championship Game Appearances: 0
 NCAA Tournament Appearances (Last): 12 (2021)
 All-Time NCAA Record: 8-12



MEDIA INFORMATION

CREDENTIALS

Outlets interested in obtaining credentials to cover Virginia Tech basketball home games must apply for credentials via: media.hokiesports.com/credentials.

You may also email: bcox90@vt.edu.

All credentials for Virginia Tech home games this season will be issued on a single-game basis, and media seating is extremely limited.

INTERVIEW POLICY

During ACC play, Mike Young conducts weekly media press conferences, via Zoom. To request the Zoom link for a particular week, please email Brian Cox (bcox90@vt.edu).

Gamedays: Coach Mike Young and requested players will be available to the media following a 10-minute cooling off period after the game. For home games, interviews of Coach Young and players will be conducted in-person in the Cassell Coliseum media center.

Non-Gamedays: All coach and player interview requests need to be arranged through the Virginia Tech Creative Communications Office - contact Brian Cox (c. 540-250-0624; e. bcox90@vt.edu). Players and coaches should not be contacted directly under any circumstances.



2021-22 VIRGINIA TECH NUMERICAL ROSTER

| No. | Name | Cl. | Pos. | Ht. | Wt. | Hometown | Previous School |
|-----|-----------------|-------|------|------|-----|--------------------------|-----------------------------|
| 0 | Hunter Cattoor | Jr. | G | 6-3 | 200 | Orlando, Fla. | Bishop Moore |
| 1 | David N'Guessan | So. | F | 6-9 | 205 | De Lier, The Netherlands | Mt. Zion Prep |
| 3 | Sean Pedulla | Fr. | G | 6-1 | 190 | Edmond, Okla. | Edmond Memorial |
| 4 | Nahiem Alleyne | Jr. | G | 6-4 | 195 | Buford, Ga. | Mountain View |
| 5 | Storm Murphy | Gr. | G | 6-0 | 185 | Middleton, Wis. | Wofford |
| 10 | Camden Johnson | Fr. | G | 6-1 | 175 | Waxhaw, N.C. | Metrolina Christian Academy |
| 11 | Jalen Haynes | Fr. | F | 6-8 | 250 | Ft. Lauderdale, Fla. | Montverde Academy |
| 13 | Darius Maddox | So. | G | 6-5 | 185 | Bowie, Md. | Oak Hill Academy |
| 14 | Ben Varga | Fr. | G | 5-10 | 170 | Louisville, Ky. | St. Xavier |
| 15 | Lynn Kidd | So. | C | 6-10 | 240 | Gainesville, Fla. | Clemson |
| 21 | John Ojiako | Jr. | C | 6-10 | 245 | Lagos, Nigeria | Admiral Farragut (Fla.) |
| 22 | Keve Aluma | r-Sr. | F | 6-9 | 235 | Berlin, Md. | Wofford |
| 25 | Justyn Mutts | Gr. | F | 6-7 | 230 | Millville, N.J. | Delaware |

COACHING & SUPPORT STAFF

Head Coach: Mike Young (Emory & Henry, 1986)
Record at VT: 47-34 (3rd Year)
Overall Record: 346-278 (20th Year)
Associate Head Coach: Mike Jones (1st Year)
Assistant Coach: Christian Webster (6th Year)
Assistant Coach: Kevin Giltner (3rd Year)
Chief of Staff: Stephanie Ballein (3rd Year)
Special Assistant for Recruiting: Matt Olinger (3rd Year)
Director of Player Personnel: Ryan Nadeau (4th Year)
Special Assistant to the Head Coach: Ace Custis (3rd Year)
Strength & Conditioning: David Jackson (14th Year)
Athletic Trainer: Hisham Ziyout (3rd Year)

PRONUNCIATION GUIDE

| | |
|-----------------|--------------------|
| Hunter Cattoor | cuh-TOUR |
| David N'Guessan | GUH-sahn |
| Sean Pedulla | puh-DOOL-uh |
| Nahiem Alleyne | nah-HEEM ah-LEAN |
| Jalen Haynes | JAY-lin HAY-nes |
| Ben Varga | VAR-guh |
| John Ojiako | oh-GEE-ah-koh |
| Keve Aluma | kev-AYE ah-LOU-muh |
| Justyn Mutts | JUST-in |

ROSTER BY CLASS

| Freshmen (4) | Sophomores (3) | Juniors (3) | Seniors (3) |
|----------------|-----------------|----------------|---------------|
| Jalen Haynes | Lynn Kidd | Nahiem Alleyne | Keve Aluma* |
| Camden Johnson | Darius Maddox | Hunter Cattoor | Storm Murphy^ |
| Sean Pedulla | David N'Guessan | John Ojiako | Justyn Mutts^ |
| Ben Varga | | | |

* = Redshirt
 ^ = Graduate Student

SOCIAL



BY THE NUMBERS

20

The 2021-22 season is the **20th** of Mike Young's head coaching career. He has logged a 346-278 (.555) career record as the head whistle.

5

Tech is **No. 5** in the country for 3-point field-goal percentage (.400). However, Tech has shot below 30% from three the last three games, including 19.2% (5-26) vs. UNC.

5

For the second straight game, Tech only managed to hit **five** 3-pointers as a team. Five is the fewest Tech has made in a game this season, which has happened three times (Duke, UVA, UNC).

NOTEWORTHY

ROAD WARRIORS TO CLOSE THE SEASON


- Of the Hokies' final four games, three will be on the road, beginning with Wednesday night's battle in Atlanta with Georgia Tech.
- Tech will also face Miami (2/26) and Clemson (3/5) on the road to close the regular season.

BIG-GAME ALUMA

- Keve Aluma has scored 20-plus points and hauled in five or more boards in seven ACC games this season. He recorded 24 points against UVA on Monday night.
- It wasn't just the number of points that the Berlin, Maryland native scored, but the timeliness of when the buckets came. When the Cavaliers brought the game within four points with 2:47 remaining, Aluma stepped up and provided a rim-rocking dunk followed by a turnaround jumper with the shot clock expiring.
- On the defensive end, Aluma tied his career high in blocks with four.

TRIPLE-DOUBLE MUTTY

- Justyn Mutts recorded the program's second-ever triple-double with 12 points, 14 rebounds and 11 assists vs. Syracuse.
- The only other triple-double in Tech history was by Chris Clarke vs. The Citadel on Dec. 17, 2016 (13 points, 12 rebounds, 10 assists).
- He's one of three ACC players to record a triple-double this season, joining Alondes Williams of Wake Forest and Wendell Moore, Jr. of Duke.



DIME DROPPERS

- Virginia Tech tied its season high in assists, finishing with 20 against the Syracuse zone.
- The Hokies also totaled 20 assists against Pitt and Miami.
- Justyn Mutts dished out a career-high 11 dimes, as part of his first career triple-double vs. the Orange. It was the first 10-plus assist outing since Wabissa Bede had 10 vs. Delaware State on Nov. 20, 2019.

ALUMA, MUTTS MAKE HISTORY

- When Keve Aluma and Justyn Mutts both reached 1,000 career points in the same game (Feb. 2 vs. Georgia Tech), it marked the first time a pair of teammates accomplished that feat at the Division I level since Mississippi State's Aric Holman and Lamar Peters both hit 1,000 career points in the same game against Texas A&M on March 9, 2019.

PILLAR OF THE PROGRAM

- When asked about his assessment of Hunter Cattoor and the impact on the program, Coach Young responded, "Pretty damn good. Couldn't imagine life without him. He's a pillar of this program. He's one that we have built this program with. He may not pass the eye test at times, but you know what you're going to get. He's brilliant, just a smart basketball guy."

GET IT IN THE PAINT

- In Tech's two games against Notre Dame and NC State, the Hokies produced over 30 points in the paint, leading to two wins.
- When Tech scores 30 points in the paint, the team has an 8-3 record. The three losses were to Duke and North Carolina (twice).

ON A ROLL

- Not many in the country have played better than Keve Aluma this season.
- The redshirt senior had scored double figures in 15 straight games entering the Florida State game on Jan. 29. He scored a season-low four points against the Seminoles.
- It was the longest double-digit scoring streak by a Hokie since Zach LeDay put together 23 straight during the 2016-17 season.

MUTTS-SEE TV

- Justyn Mutts is one of the most dynamic players on the Tech roster. That was on full display vs. the Irish where Mutts dialed up a season-high 24 points. It tied for the most points he's scored in a Tech uniform (3/11/21 vs. North Carolina).
- However, rewind to Jan. 12 when he finished the UVA game with two points on 1-2 shooting, that didn't sit well with Coach Young.
- The two met prior to Thursday's (1/13) practice where Young asked Mutts what he needed of his head coach and what he could do to get Mutts going. "He's a terrific passer and he becomes so set in that and making the right pass instead of [having the mindset of] lay your ears back and go play," Young offered.
- In other words, when Mutts is the aggressor and more assertive, good things happen.

DOUBLE-DOUBLE KEVE

- Keve Aluma leads the Hokies with four double-doubles this season.

| Dbl-Dbl | Opponent | Points | Rebounds |
|---------|-------------|--------|----------|
| 1 | vs. Memphis | 14 | 11 |
| 2 | at Maryland | 17 | 12 |
| 3 | at Duke | 25 | 10 |
| 4 | at NC State | 10 | 11 |

- Aluma has reached double-figure scoring in 23 of Tech's 27 games and double-figure rebounding in four games.

BENCH PRODUCTION

- Through 27 games, the Hokies' reserves are averaging 15.5 points per game.
- Tech has gone over the 30-point threshold four times, with a season-high 36 points coming against Maine and Cornell.
- The Hokies only managed 21 points in their five ACC games before going off for 17 at NC State.
- Tech had a season-high 32 bench points vs. an ACC foe (at Florida State, 1/29/22). Sean Pedulla led the way with a season-high 20 points.
- During Tech's six-game win streak, the Hokies averaged 18.7 points from the bench.

DEGREES ON DEGREES

- Storm Murphy and Justyn Mutts are both in grad school at Virginia Tech.
- Murphy graduated from Wofford with a finance degree in May 2021 and is currently pursuing a graduate degree in leadership studies within the Agricultural and Life Sciences program at Virginia Tech.
- Mutts graduated with a psychology degree from Delaware and completed his master's degree at Tech in agricultural and life sciences with a concentration in education in May 2021. He's currently pursuing his second master's degree in educational psychology.
- Keve Aluma earned his first undergraduate degree in human development from Virginia Tech in May 2021 and is currently working on his second undergraduate degree in sociology.

PUT THE CLAMPS ON 'EM

- Through the first five games of the season, the Hokies held each of their opponents below 60 points. Their 61.67 scoring defense average ranks second in the ACC and 18th nationally.

| Rank | School | Games Played | Points Allowed | Average |
|------|---------------|--------------|----------------|---------|
| 1 | Virginia | 27 | 1623 | 60.11 |
| 2 | Virginia Tech | 27 | 1665 | 61.67 |
| 3 | Duke | 27 | 1763 | 65.30 |
| 4 | Pittsburgh | 28 | 1863 | 66.54 |
| 5 | Notre Dame | 27 | 1799 | 66.63 |

- In addition to their scoring defense, the Hokies rank third in the ACC in field-goal percentage defense (.423).
- Tech held its first six opponents of the season below 40 percent shooting before Xavier shot 47.8 percent against the Hokies on Nov. 26.

OWNING THE ARC


- The 3-point line has been under new management 27 games into the 2021-22 season. Tech has owned the offensive side of the arc, ranking first in 3FG% (.400) among ACC programs and first in 3-pointers made per game (9.0).

WINNING THE TURNOVER BATTLE

- Through 27 games this season, Tech has won the turnover battle 18 times, posting a 12-6 record.
- The Hokies rank fifth in the ACC and 30th nationally in turnovers per game (10.7).

TECH SIGNS NO. 26 CLASS IN THE COUNTRY

- Coach Young announced the signing of three standout recruits during the early signing period, which began on Nov. 10. The Hokies are set to welcome MJ Collins (Rock Hill, S.C.), Patrick Wessler (Matthews, N.C.) and Rodney Rice (Clinton, Md.) to Blacksburg next summer as part of Tech's 26th-ranked recruiting class according to 247Sports.



STANDINGS

| TEAM | OVERALL | ACC | PCT |
|-------------------------|--------------|------------|-------------|
| 1. Duke | 23-4 | 13-3 | .852 |
| 2. Notre Dame | 19-8 | 12-4 | .704 |
| 3. North Carolina | 20-8 | 12-5 | .714 |
| 4. Miami | 19-8 | 11-5 | .704 |
| 5. Wake Forest | 21-7 | 11-6 | .750 |
| 6. Virginia | 17-10 | 11-6 | .630 |
| 7. Syracuse | 15-12 | 9-7 | .556 |
| 8. Virginia Tech | 16-11 | 8-8 | .593 |
| 9. Florida State | 14-13 | 7-10 | .519 |
| 10. Louisville | 12-15 | 6-11 | .444 |
| 11. Pitt | 11-17 | 6-11 | .393 |
| 12. Boston College | 10-16 | 5-11 | .385 |
| 13. Clemson | 12-15 | 4-12 | .444 |
| 14. Georgia Tech | 11-16 | 4-12 | .407 |
| NC State | 11-16 | 4-12 | .407 |

PREDICTED ORDER OF FINISH

| TEAM (FIRST-PLACE VOTES) | POINTS |
|-----------------------------|------------|
| 1. Duke (47) | 1132 |
| 2. Florida State (14) | 1034 |
| 3. North Carolina (5) | 1001 |
| 4. Virginia (9) | 949 |
| 5. Virginia Tech (5) | 857 |
| 6. Louisville (1) | 791 |
| 7. Syracuse | 781 |
| 8. Notre Dame | 599 |
| 9. NC State | 555 |
| 10. Georgia Tech | 524 |
| 11. Clemson | 430 |
| 12. Miami | 428 |
| 13. Wake Forest | 274 |
| 14. Pitt | 253 |
| 15. Boston College | 112 |

PRESEASON ALL-ACC TEAM

First Team

Buddy Boenheim, Syracuse

Keve Aluma, Virginia Tech

Paolo Banchemo, Duke

Armando Bacot, North Carolina

Isaiah Wong, Miami (Fla.)

Second Team

Michael Devoe, Georgia Tech

Kihei Clark, Virginia

Prentiss Hubb, Notre Dame

Mark Williams, Duke

Wendell Moore Jr., Duke

Malik Williams, Louisville

Caleb Love, North Carolina

PRESEASON ACC PLAYER OF THE YEAR

Paolo Banchemo, Duke

PRESEASON ACC FRESHMAN OF THE YEAR

Paolo Banchemo, Duke



REUNITED IN BLACKSBURG

- Keve Aluma, Storm Murphy and Coach Young spent two seasons (2017-19) together at Wofford, highlighted by their 2018-19 season that included a first-round win (84-68) over Seton Hall in the 2019 NCAA Tournament.
- Upon Aluma's and Young's departure from Wofford, Murphy stuck around in Spartanburg, South Carolina, guiding the Terriers to a 34-25 record.
- While together at Wofford, the trio combined for a 51-18 (.739) mark.

WHO IS THIS GUY?

- Keve Aluma only attempted one 3-pointer in his two seasons at Wofford. In Coach Young's words, "it wasn't even close."
- Fast forward two seasons and Aluma has become a post player with range from beyond the arc. He attempted 57 threes in his Hokie debut in 2020-21, knocking down 20 of them for a 35.1 percent clip.
- After going 2-16 through Tech's first eight games this season, Aluma knocked down four of his seven attempts from long range vs. Wake Forest.

JUSTYN TIME

- Coach Young has gone on record saying, "Justyn Mutts was probably the key to our year last year."
- The Delaware transfer was the Hokies' fourth-leading scorer from last season (9.5) and second-leading rebounder (6.4).
- From Dec. 29, 2020 through the end of the season, Mutts scored at least nine points in 11 of Tech's 14 games. The Millville, New Jersey native twice broke the 20-point plateau - at Miami (Fla.) (22) and vs. North Carolina (24) - during that stretch.

LOGGING THE MINUTES

- Storm Murphy logged 3,723 minutes in his career entering this season, which is the 16th-most of anyone in the country returning for 2021-22.
- He ranked ninth in that category among point guards.

| Rk | Name | School | Minutes |
|----|-----------------|---------------|---------|
| 1 | Jacob Gilyard | Richmond | 4,372 |
| 2 | Jordan Bohannon | Iowa | 4,304 |
| 3 | Jahlil Jenkins | Stony Brook | 4,287 |
| 4 | Marreon Jackson | Arizona State | 4,158 |
| 5 | Jarrold West | Louisville | 4,096 |
| 6 | Holland Woods | Grand Canyon | 3,973 |
| 7 | Pinky Wiley | Hampton | 3,917 |
| 8 | Kevin Johnson | UIC | 3,793 |
| 9 | Storm Murphy | Virginia Tech | 3,723 |
| 10 | Geo Baker | Rutgers | 3,686 |

GOOD THINGS COME IN THREES

- Tech has three fifth-year seniors on its roster in Keve Aluma, Storm Murphy and Justyn Mutts.

- They have combined for 10,394 minutes played, 380 games played and 3,677 points scored.

ALUMA-NATING

- After sitting out the 2019-20 season due to NCAA transfer policy, Keve Aluma bursted onto the scene in Blacksburg.
- He has steadily expanded his game to the point where he led the Hokies in multiple categories last season.

| Stat | Total | Team Rank |
|------------------|-------|-----------|
| Games Started | 22 | T1st |
| Field Goals Made | 118 | 1st |
| Free Throws Made | 78 | 1st |
| Points | 334 | 1st |
| Rebounds | 174 | 1st |
| Blocks | 29 | 1st |
| Minutes | 674 | 1st |

IT'S IN THE NAME

- Storm Murphy's first name comes from his Mom's maiden name - Storm, in addition to being born in January during a snowstorm in Wisconsin.

TRACKING THE TREY

- Coach Young's last four teams at Wofford all finished inside the top 10, nationally, in 3-point field-goal percentage.
- With the additions of Storm Murphy and Sean Pedulla, Tech will look to make a big jump in this category in 2021-22.

| Season | School | 3FG% | Rank |
|---------|---------------|------|------|
| 2021-22 | Virginia Tech | 40.0 | 5th |
| 2020-21 | Virginia Tech | 35.4 | 95th |
| 2019-20 | Virginia Tech | 35.2 | 81st |
| 2018-19 | Wofford | 41.4 | 2nd |
| 2017-18 | Wofford | 41.3 | 5th |
| 2016-17 | Wofford | 40.3 | 7th |
| 2015-16 | Wofford | 40.8 | 8th |

BOLD PREDICTION

- During the Oct. 26 airing of "Nothing But Net," basketball analyst Luke Hancock picked Virginia Tech as his bold prediction to win the ACC regular season championship.
- Hancock cited bringing back a ton of veterans, including Keve Aluma, who he believes will make a run at ACC Player of the Year.

ELITE CHARGE TAKER CATTOOR

- Junior guard Hunter Cattoor drew a charge at North Carolina, running his season total to 11 charges drawn for the season. ~ h/t David Cunningham



The 2021-22 season marks the 20th for Mike Young as a head coach.

SPECIALTY STAT TRACKER

| Opponent | Off TOs | Paint | 2nd Chance | FB | Bench |
|---------------------|---------|-------|------------|----|-------|
| Maine | 22 | 42 | 8 | 2 | 36 |
| at Navy | 19 | 36 | 9 | 6 | 10 |
| Radford | 12 | 26 | 6 | 1 | 18 |
| St. Francis (Pa.) | 10 | 40 | 17 | 7 | 34 |
| Merrimack | 16 | 24 | 10 | 4 | 23 |
| vs. Memphis | 3 | 20 | 7 | 9 | 5 |
| vs. Xavier | 21 | 24 | 3 | 4 | 10 |
| at Maryland | 12 | 20 | 15 | 3 | 9 |
| Wake Forest | 10 | 28 | 6 | 4 | 7 |
| Cornell | 18 | 40 | 13 | 7 | 36 |
| at Dayton | 19 | 26 | 12 | 7 | 11 |
| vs. St. Bonaventure | 16 | 26 | 13 | 3 | 24 |
| at Duke | 13 | 36 | 8 | 4 | 2 |
| NC State | 12 | 28 | 11 | 4 | 7 |
| at Virginia | 3 | 20 | 2 | 3 | 2 |
| Notre Dame | 9 | 32 | 6 | 0 | 3 |
| at NC State | 11 | 34 | 13 | 7 | 17 |
| at Boston College | 11 | 26 | 4 | 2 | 8 |
| at North Carolina | 7 | 36 | 10 | 2 | 6 |
| Miami | 8 | 20 | 8 | 3 | 23 |
| at Florida State | 16 | 20 | 7 | 0 | 32 |
| Georgia Tech | 14 | 36 | 9 | 10 | 16 |
| at Pittsburgh | 17 | 20 | 9 | 2 | 17 |
| Pittsburgh | 9 | 30 | 6 | 4 | 24 |
| Syracuse | 17 | 26 | 4 | 11 | 14 |
| Virginia | 6 | 26 | 4 | 2 | 9 |
| North Carolina | 11 | 34 | 10 | 0 | 15 |
| at Georgia Tech | | | | | |
| at Miami | | | | | |
| Louisville | | | | | |
| at Clemson | | | | | |
| ACC Tournament | | | | | |

| | | | | | |
|---------------------|------------|------------|------------|------------|-----------|
| Total +/- | +23 | +68 | +23 | -66 | -1 |
| Season Highs | 22 | 42 | 17 | 11 | 36 |

FAST BREAK

Tech has registered **two** wins over Top-5 programs under head coach Mike Young - most recently an 81-73 win over No. 3 Villanova on Nov. 28, 2020.

THE OPPONENT

SCOUTING THE YELLOW JACKETS



STAT LEADERS

| Scoring | G-GS | Pts. | PPG |
|---------------|-------|------|------|
| Michael Devoe | 26-25 | 482 | 18.5 |
| Jordan Usher | 27-27 | 388 | 14.4 |

| Rebounding | G-GS | Rebs. | RPG |
|---------------|-------|-------|-----|
| Jordan Usher | 27-27 | 181 | 6.7 |
| Rodney Howard | 22-20 | 124 | 4.8 |

| Assists | G-GS | Asts. | APG |
|---------------|-------|-------|-----|
| Michael Devoe | 26-25 | 86 | 3.3 |
| Jordan Usher | 27-27 | 73 | 2.7 |

| Blocks | G-GS | Blks. | BPG |
|---------------|-------|-------|-----|
| Rodney Howard | 22-20 | 19 | 0.9 |
| Michael Devoe | 26-25 | 11 | 0.4 |

| Steals | G-GS | Stls. | SPG |
|---------------|-------|-------|-----|
| Jordan Usher | 27-27 | 39 | 1.4 |
| Michael Devoe | 26-25 | 36 | 1.4 |

ABOUT GEORGIA TECH

- The Yellow Jackets fell in heart-breaking fashion to Syracuse on Monday evening, missing three shots in the final 22 seconds of overtime in a 74-73 loss. Rodney Howard registered his second double-double in three games for Georgia Tech, as he hauled in 10 rebounds with a season-high 19 points.
- With its defeat, Georgia Tech sits locked at the bottom of the ACC with fellow 4-12 in-conference teams Clemson and NC State. The result marks the Yellow Jackets' fourth loss in its last five contests.
- Georgia Tech's leading scorer, Michael Devoe, sits third in the conference in scoring, averaging 18.5 points per game. Other than Devoe and sidekick Jordan Usher (14.4 points per game), no other Yellow Jacket averages double figures.
- A bright spot in Georgia Tech's game is its ability to defend the 3-point shot. Its opponents shoot 30.5% from deep, which is good for second best in the ACC.
- The Yellow Jackets are led by Josh Pastner, the 2017 ACC Coach of the Year and head man on Georgia Tech's 2021 ACC Championship side. Since Pastner has taken control, Georgia Tech is 1-2 against Virginia

Tech at home.

TEAM COMPARISON

| VT | Stat | GT |
|------|---------------------------|------|
| 70.1 | Points Per Game | 68.9 |
| 61.7 | Opponents Points Per Game | 69.7 |
| +8.4 | Scoring Margin | -0.8 |
| 31.8 | Rebounds Per Game | 34.7 |
| +0.9 | Rebounding Margin | -0.5 |
| .470 | FG Percentage | .439 |
| .423 | FG Percentage Defense | .428 |
| .400 | 3FG Percentage | .355 |
| .323 | 3FG Percentage Defense | .305 |
| 9.0 | 3FG Made Per Game | 7.3 |
| .741 | FT Percentage | .701 |
| 14.4 | Assists Per Game | 13.8 |
| 10.7 | Turnovers Per Game | 13.5 |

LAST TIME VS. GEORGIA TECH

- Virginia Tech and Georgia Tech last met on Feb. 2, when the Hokies cruised past the Yellow Jackets, 81-66. Keve Aluma had his second-best scoring performance of the season, putting up 24 points while shooting 8-11 from the field.
- Despite the 15-point victory, Virginia Tech struggled to contain Michael Devoe, who had 30 points for the Yellow Jackets. That number is the most any Georgia Tech player has scored in ACC play this season.
- Justyn Mutts flirted with a double-double, adding 10 points and eight boards to the stat sheet.
- The result was the second win in a six-game win streak that the Hokies put together, shooting their name back into the postseason conversations.
- Since the contest, Virginia Tech is 4-1, while Georgia Tech is 2-4.

LAST TIME OUT

North Carolina (19-9,11-5 ACC) vs Virginia Tech (16-11,9-8 ACC)
02/19/22 at Cassell Coliseum, Blacksburg, VA

| # | Player | GS | MIN | FG | 3PT | FT | ORB | DRB | REB | PF | A | TO | BLK | STL | PTS |
|----|-----------------|----|------------|--------------|-------------|--------------|-------------|-----------|-----------|-----------|-----------|----------|----------|-----------|-----|
| 02 | Keve Aluma | * | 39 | 8-12 | 2-4 | 0-2 | 0-6 | 6 | 2 | 1 | 2 | 0 | 0 | 14 | 22 |
| 05 | Mark Brady | * | 37 | 6-12 | 2-4 | 0-2 | 0-6 | 6 | 2 | 1 | 2 | 0 | 0 | 14 | 18 |
| 05 | David Armando | * | 28 | 6-7 | 0-0 | 4-4 | 2-33 | 15 | 2 | 0 | 3 | 5 | 0 | 12 | 12 |
| 04 | Davey RJ | * | 31 | 4-10 | 2-6 | 0-0 | 1-5 | 6 | 1 | 2 | 2 | 0 | 1 | 10 | 10 |
| 01 | Blas Leaky | * | 24 | 1-4 | 0-0 | 3-3 | 1-3 | 3 | 2 | 2 | 4 | 0 | 2 | 5 | 5 |
| 03 | Styler Gonzalez | * | 7 | 1-1 | 1-1 | 0-0 | 0-0 | 0 | 0 | 0 | 0 | 0 | 0 | 3 | 3 |
| 14 | Johnson Puff | * | 7 | 0-1 | 0-1 | 0-0 | 0-1 | 1 | 1 | 1 | 0 | 1 | 0 | 0 | 0 |
| 24 | Winton Dawson | * | 7 | 0-2 | 0-2 | 0-0 | 0-2 | 2 | 1 | 0 | 1 | 0 | 0 | 0 | 0 |
| TM | TEAM | | 0 | 0-0 | 0-0 | 0-0 | 1-1 | 2 | 0 | 0 | 1 | 0 | 0 | 0 | 0 |
| | Totals | | 200 | 22-49 | 8-22 | 13-15 | 5-23 | 38 | 11 | 13 | 15 | 6 | 4 | 66 | |

| Team Summary | FG | 3PT | FT |
|--------------|--------------------|-------------------|--------------------|
| First Half | 14-27 51.85% | 7-15 46.67% | 3-3 100.00% |
| Second Half | 8-22 36.36% | 1-7 14.29% | 10-11 90.91% |
| Total | 22-49 44.5% | 8-22 36.4% | 13-15 86.7% |

Technical Fouls: none
Lead Changes: 5 times(s)
Second Chance Points: 6
Points off Turnovers: 12
Score Tied: 0 times(s)
Bench Points: 3
Points in the Paint: 20
Largest Lead: 0

| # | Player | GS | MIN | FG | 3PT | FT | ORB | DRB | REB | PF | A | TO | BLK | STL | PTS |
|----|-----------------|----|------------|--------------|-------------|------------|-------------|-----------|-----------|-----------|----------|----------|----------|-----------|-----|
| 22 | Aluma, Keve | * | 31 | 6-13 | 2-3 | 2-2 | 3-6 | 9 | 2 | 1 | 3 | 0 | 2 | 16 | 25 |
| 25 | Mutts, Justyn | * | 27 | 5-12 | 0-3 | 0-1 | 2-3 | 5 | 3 | 4 | 1 | 1 | 1 | 10 | 10 |
| 04 | Alleyne, Natham | * | 27 | 4-13 | 1-6 | 0-1 | 0-0 | 0 | 0 | 0 | 0 | 0 | 0 | 9 | 9 |
| 00 | Cattoor, Hunter | * | 24 | 2-7 | 1-6 | 0-0 | 1-5 | 6 | 4 | 2 | 0 | 1 | 0 | 5 | 5 |
| 05 | Heuply, Storm | * | 24 | 1-6 | 0-3 | 0-0 | 0-3 | 3 | 3 | 4 | 0 | 0 | 0 | 2 | 2 |
| 03 | Pedulla, Sean | * | 17 | 3-6 | 0-2 | 0-0 | 0-2 | 2 | 5 | 0 | 0 | 0 | 0 | 6 | 6 |
| 13 | Hedrick, Dennis | * | 19 | 1-2 | 1-2 | 2-2 | 0-1 | 1 | 0 | 1 | 0 | 1 | 0 | 5 | 5 |
| 11 | Ngwenani, David | * | 11 | 2-5 | 0-1 | 0-0 | 0-1 | 1 | 0 | 1 | 0 | 1 | 0 | 4 | 4 |
| TM | TEAM | | 0 | 0-0 | 0-0 | 0-0 | 3-1 | 4 | 0 | 0 | 0 | 0 | 0 | 0 | 0 |
| | Totals | | 200 | 24-64 | 5-26 | 4-5 | 6-22 | 33 | 18 | 11 | 9 | 1 | 6 | 57 | |

| Team Summary | FG | 3PT | FT |
|--------------|--------------------|-------------------|------------------|
| First Half | 12-31 38.71% | 2-12 16.67% | 4-4 100.00% |
| Second Half | 12-33 36.36% | 3-14 21.43% | 0-2 0.00% |
| Total | 24-64 37.5% | 5-26 19.2% | 4-6 66.7% |

Technical Fouls: none
Lead Changes: 5 times(s)
Second Chance Points: 10
Points off Turnovers: 11
Score Tied: 0 times(s)
Bench Points: 15
Points in the Paint: 24
Largest Lead: 0

2021-22 HONORS WATCH



Keve Aluma
Naismith Memorial Basketball Hall of Fame
• Karl Malone Award Watch List

ACC Preseason Voting
• First-Team All-ACC

The Athletic
• College Basketball's Top-20 Bigs - No. 18

ESPN
• MBB Top-25 Players for 2021-22 - No. 19

Lute Olson Award
• Lute Olson Award Preseason Watch List
• Lute Olson Award Mid-Season Watch List

Wooden Award
• Wooden Award Preseason Watch List

Nahiem Alleyne
NIT Season Tip-Off
• All-Tournament Team

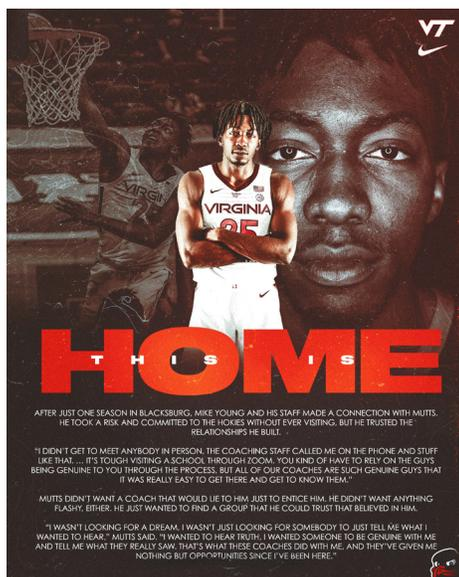
Hunter Cattoor
Basketball Hall of Fame Shootout
• Most Valuable Player



Hunter Cattoor was named MVP of the Basketball Hall of Fame Shootout vs. St. Bonaventure after delivering a career-high 21 points on 6-of-7 shooting.

THIS IS HOME

- Shout-out to David Cunningham of Tech Sideline for the below excerpt from an interview he had with Justyn Mutts.



MOMENTUM ON OUR SIDE

- With its third-place finish in the regular-season standings in 2020-21, Tech has finished in the top five of the ACC two of the last three seasons.
- Placing third tied for the highest ACC finish in school history as the Hokies tied for third in 2006-07 and 2009-10.
- If Tech can post a top-five ACC finish this season, it would mark the third time in four years accomplishing that feat.

| Season | Head Coach | Record (Conf.) | Finish |
|---------|---------------|----------------|--------|
| 2018-19 | Buzz Williams | 26-9 (12-6) | 5th |
| 2019-20 | Mike Young | 16-16 (7-13) | T10th |
| 2020-21 | Mike Young | 15-7 (9-4) | 3rd |
| 2021-22 | Mike Young | 16-11 (8-8) | - |

- The Hokies charted five top-five ACC finishes in seven years from 2004-05 to 2011-12.

HOKIES IN PRIMETIME

- If you're a night owl, then the Hokies' 2021-22 schedule will be right up your ally.
- Tech is set to appear in at least 11 games this season with an official start time of 8 p.m. or later. Seven of those games will tip at 9 p.m. or later.

PROGRAM WIN NO. 1,500

- Virginia Tech earned its 1,500th program win Nov. 21 vs. Merrimack, becoming the 90th men's basketball program in Division I history to achieve the mark.
- Tech joined ACC counterparts North Carolina, Duke, Syracuse, Notre Dame, NC State, Louisville, Virginia, Pitt and Wake Forest as the 10 conference programs that have reached the milestone.

NATIONAL POLLS

ASSOCIATED PRESS POLL

Updated: Feb. 20

| Rank | School | Record | Points |
|------|--------------|--------|--------|
| 1 | Gonzaga (61) | 23-2 | 1525 |
| 2 | Arizona | 24-2 | 1461 |
| 3 | Auburn | 24-3 | 1313 |
| 4 | Purdue | 24-4 | 1299 |
| 5 | Kansas | 22-4 | 1297 |
| 6 | Kentucky | 22-5 | 1248 |
| 7 | Duke | 23-4 | 1146 |
| 8 | Villanova | 21-6 | 1071 |
| 9 | Texas Tech | 21-6 | 1066 |
| 10 | Baylor | 22-5 | 984 |
| 11 | Providence | 22-3 | 910 |
| 12 | UCLA | 19-5 | 802 |
| 13 | Wisconsin | 21-5 | 735 |
| 14 | Houston | 22-4 | 734 |
| 15 | Illinois | 19-7 | 666 |
| 16 | USC | 23-4 | 586 |
| 17 | Tennessee | 19-7 | 580 |
| 18 | Arkansas | 21-6 | 502 |
| 19 | Murray State | 26-2 | 371 |
| 20 | Texas | 19-8 | 349 |
| 21 | UConn | 19-7 | 340 |
| 22 | Ohio State | 16-7 | 320 |
| 23 | Saint Mary's | 22-6 | 148 |
| 24 | Alabama | 17-10 | 63 |
| 25 | Iowa | 18-8 | 59 |

Receiving Votes: Michigan State 58, Rutgers 35, Wyoming 24, Boise State 22, Davidson 19, San Diego State 14, South Dakota State 13, LSU 13, Marquette 12, Wake Forest 11, Colorado State 10, Belmont 5, Notre Dame 4, SMU 3, Xavier 2, North Texas 2, Wagner 1, Vermont 1, Creighton 1

Dropped from Rankings: Michigan State 19, Wyoming 22

USA TODAY COACHES' POLL

Updated: Feb. 20

| Rank | School | Record | Points |
|------|----------------|--------|--------|
| 1 | Gonzaga (32) | 23-2 | 800 |
| 2 | Arizona | 24-2 | 757 |
| 3 | Kentucky | 22-5 | 682 |
| 4 | Auburn | 24-3 | 669 |
| 5 | Kansas | 22-4 | 658 |
| 6 | Duke | 23-4 | 652 |
| 7 | Purdue | 24-4 | 643 |
| 8 | Villanova | 21-6 | 546 |
| 9 | Texas Tech | 21-6 | 534 |
| 10 | Providence | 22-3 | 511 |
| 11 | Baylor | 22-5 | 509 |
| 12 | Wisconsin | 21-5 | 434 |
| 13 | UCLA | 19-5 | 394 |
| 14 | Illinois | 19-7 | 375 |
| 15 | Houston | 22-4 | 333 |
| 16 | USC | 23-4 | 325 |
| 17 | Tennessee | 19-7 | 311 |
| 18 | Arkansas | 21-6 | 211 |
| 19 | Ohio State | 16-7 | 179 |
| 20 | UConn | 19-7 | 170 |
| 21 | Murray State | 26-2 | 163 |
| 22 | Texas | 19-8 | 151 |
| 23 | Saint Mary's | 22-6 | 75 |
| 24 | Michigan State | 18-8 | 72 |
| 25 | Alabama | 17-10 | 46 |

Receiving Votes: Wyoming 34, Marquette 31, Wake Forest 26, Iowa 19, Rutgers 17, Notre Dame 17, Creighton 12, Boise State 12, Colorado State 11, SMU 5, Davidson 4, San Diego State 4, Miami 3, Seton Hall 2, North Texas 2, San Francisco 1

Dropped from Rankings: Wyoming 22, Marquette 23

TRACKING TECH

| | AP | Coaches |
|-----------|----|---------|
| Preseason | RV | RV |
| 11/15 | RV | - |
| 11/22 | RV | RV |
| 11/29 | RV | - |
| 12/6 | - | - |
| 12/13 | - | - |
| 12/20 | RV | - |
| 12/27 | - | - |
| 1/3 | - | - |
| 1/10 | - | - |
| 1/17 | - | - |
| 1/24 | - | - |
| 1/31 | - | - |
| 2/7 | - | - |
| 2/14 | - | - |
| 2/21 | - | - |
| 2/28 | - | - |
| 3/7 | - | - |
| 3/14 | - | - |
| Final | - | - |

Ratings Tracker (through Feb. 21)

| | |
|-------------------|----|
| ESPN.com BPI | 22 |
| KenPom.com | 33 |
| NCAA NET Rankings | 41 |
| Sagarin | 33 |

Virginia Tech's "Best" NET Wins:

- 57 - Notre Dame
- 81 - Virginia
- 84 - Syracuse
- 85 - St. Bonaventure
- 95 - Maryland
- 98 - Florida State



NOTEWORTHY

STORM WARNING

- Grad student Storm Murphy takes over the reins at point guard following the graduation of Wabissa Bede.
- The Wofford transfer averaged 17.8 points, 3.3 rebounds and 4.3 assists last season. He was one of only 11 players to average that stat line or better nationally.
- Murphy tallied double figures in 21 of 24 contests, including 10 20-point performances, and dished over five assists on eight occasions.
- He concluded his Wofford career with 1,315 points to finish 24th on the program's all-time scoring list.
- The First-Team All-SoCon selection will provide a scoring threat from outside, as he shot 40 percent from three last season.
- Murphy knocked down 70 3-pointers a year ago. In comparison, Bede connected on 12 with a 24.5 percent clip.

DANCIN' IN YEAR TWO

- In previous seasons in Virginia Tech history, the fastest head coach to make the NCAA Tournament was in Year Three. Those Hokies were Howie Shannon, Charlie Moir and Buzz Williams.
- Therefore, with Mike Young doing so in Year Two, he became the fastest Tech coach to make The Dance.

HOKIE CENSUS

- Tech has 13 players on the squad who represent eight states and two international countries (Netherlands, Nigeria).
- Florida leads the way with three players – Hunter Cattoor, Lynn Kidd and Jalen Haynes – while Maryland has two players – Keve Aluma and Darius Maddox.

BOUNCEBACK MENTALITY

- Tech doesn't lose back-to-back games as it did against Memphis and Xavier, often.
- Young and the Hokies were 5-1 last season after a loss with their lone back-to-back losing skid coming at the end of the season to North Carolina in the ACC Tournament and Florida in the NCAA Tournament.
- In 2019-20, Young had five wins following a loss.

50 SPOT

- Tech shot over 50 percent in a game five times during the 2020-21 season - going 5-0.
- Since Young got to Blacksburg, the Hokies are 20-2 in contests shooting 50 percent or greater - only losses: vs. BYU (11/27/19) and vs. Miami (1/26/22).
- Since the 2010-11 season, Tech is 91-13 when shooting 50 percent or better.

LEADING AT THE BREAK

- Over the last two seasons, Tech is 26-5 when leading at halftime, with two of the losses coming against North Carolina and Florida to end the 2020-21 season.
- The Hokies are 39-9 in the Mike Young era when up at half.

GREEN-LIGHTED FROM THREE

- With the potential lineup of Storm Murphy, Hunter Cattoor, Nahiem Alleyne, Justyn Mutts and Keve Aluma, all five of those players have the green light from distance.
- The last team Coach Young had with this type of threat from deep was his 2018-19 Wofford squad, which ranked second nationally in 3-point accuracy (41.4). The Terriers finished 30-5 that season, including an unbeaten mark in SoCon action, and reached the second round of the 2019 NCAA

Tournament.

RANKED WINS BECOMIN' COMMON

- Tech had four ranked wins last season, tying the most-ever in school history (set 2017-18).

REACH OUR POTENTIAL

- When asked how he'd define success for this season, Coach Young expressed he wanted the Hokies to reach their potential.
- "That will be a real success for me," he said, "And I'll get back to the mountains of North Carolina this spring and fish with a big smile on my face."


ACC POY CONVERSATION

- Keve Aluma is undoubtedly in the conversation for ACC Player of the Year heading into the 2021-22 season.
- The 6-foot-9 forward was a Second-Team All-ACC pick last season, four points behind Virginia's Sam Hauser for the final spot on the first team.
- With the entire All-ACC first team gone, Aluma is the leading returning point getter from the all-conference voting a year ago.

| Finish | Player | School |
|--------|---------------|----------------|
| 6th | Keve Aluma | Virginia Tech |
| 12th | Isaiah Wong | Miami |
| 14th | Prentiss Hubb | Notre Dame |
| 15th | Armando Bacot | North Carolina |

PREGAME VIBES

- Curious what Mike Young may listen to in the locker room pregame? During the Dec. 7 airing of Packer and Durham, Young pointed out he and David Jackson (Tech's strength and conditioning coach) listen to Pearl Jam, Bruce Springsteen and Rolling Stones prior to the team returning to the locker room.



CASSELL COLISEUM - RENDERING OF PROPOSED \$75 MILLION-PLUS RENOVATION OF VIRGINIA TECH'S HOME VENUE

REACH FOR EXCELLENCE


- Virginia Tech announced on April 20, 2021 a \$400 million fundraising campaign to propel Hokie sports to the forefront of the Atlantic Coast Conference, prepare generations of student-athletes for success in life, and raise the university's profile nationwide.
- The campaign will leverage the momentum of recent successes on the field and in fundraising, such as adding about 10,000 more Hokie Club members in the past five years and opening the Student-Athlete Performance Center, thanks to a record gift. Still, leaders acknowledged that the athletics enterprise needs an infusion of revenue in order to compete at the top of the ACC.
- The budget increase will support athletics in three primary areas: facilities, coaching, and the student-athlete experience.



- The Reach for Excellence campaign has five main pillars, which are:
 - A football enhancement fund to build a program that consistently competes at the top of the ACC, by allotting \$30 million over time for recruiting, assistant coaches' salaries, quality-control coaches, player development, and capital needs.
 - Renovations to improve Cassell Coliseum, with at least \$50 million to be raised privately.
 - The Drive for 25 initiative to increase Hokie Club membership to 25,000 and raise \$20 million annually for student-

athlete scholarships.

- Striving for comprehensive excellence for all sports by providing operating expenses, facility improvements, nutritional and strength and conditioning programs, and more.
- Increasing the number of student-athlete scholarship endowments to expand capacity to support students and broaden reach in recruiting.
- When it's filled with nearly 10,000 fans cheering the Hokies to victory in the last seconds of a basketball game, Cassell Coliseum is an amazing sight. But when it's empty, the home of Virginia Tech basketball, volleyball, and wrestling shows its age. Built in the early 1960s, the Coliseum is due for an extensive renovation.
- Plans call for a completely redesigned experience, including:
 - A new glass entrance along Washington Street
 - Extended concourse areas along both sides to allow fans easier access to different sections of the coliseum
 - The addition of high-end premium seating areas, including club seating and luxury suites on both sides
- This much-needed \$75 million-plus project, helped by at least \$50 million in private support, would create one of the best home venues in the ACC.



“HOKIE TRACKS”



COMMENTS THAT LEFT AN IMPRESSION

“This team isn't getting the same amount of attention as other teams in the ACC, but it's likely going to start three fifth-year seniors and two juniors. That type of experience can't be understated.”

- Jon Rothstein, College Hoops Today

“Keep an eye baby on the Hokies.”

- Dick Vitale, ESPN

“Just so good to have him here. He affects a lot of things. He affects the energy of practice, he affects the winning culture and he's been a part of a lot of winning. I've so thoroughly enjoyed coaching him for his first two years. He's a star. You'll see him coming here in a second and he'll look like your paper boy [...].”

- Mike Young on Storm Murphy

“He has as high a basketball IQ as I've been around in 36 years. He's a dynamic athlete. He came to us as a good basketball player, but he's grown by leaps and bounds through his game, his ability to shoot, his ability to make plays off the bounce. [...] Justyn Mutts was probably the key to our year last year. As good as Keve was, as good as Wabissa Bede was. Justyn Mutts is a difference maker.”

- Mike Young on Justyn Mutts

2021-22 RANKING SUMMARY

| Statistic | National Conference | | Value National Leader | | Value Conference Leader | | |
|--|---------------------|------|-----------------------|--------------------|-------------------------|----------------|-------|
| | Rank | Rank | | | | Value | |
| 3-pt Field Goal Attempts (350 ranked) | 136 | 7 | 608 | Eastern Ky. | 937 | Louisville | 685 |
| Assist Turnover Ratio (350 ranked) | 29 | 4 | 1.35 | Iowa | 1.83 | Duke | 1.62 |
| Assists Per Game (350 ranked) | 87 | 6 | 14.4 | Arizona | 20.4 | Duke | 17.4 |
| Blocked Shots Per Game (350 ranked) | 171 | 9 | 3.2 | Auburn | 8.2 | Duke | 5.5 |
| Defensive Rebounds per Game (350 ranked) | 298 | 12 | 23.48 | Gonzaga | 32.72 | North Carolina | 28.93 |
| Fewest Fouls (350 ranked) | 54 | 5 | 390 | Western Ky. | 326 | Notre Dame | 351 |
| Fewest Turnovers (350 ranked) | 46 | 5 | 289 | New Hampshire | 216 | Miami (FL) | 257 |
| Field-Goal Percentage (350 ranked) | 42 | 3 | 47.0 | Gonzaga | 52.9 | Wake Forest | 48.4 |
| Field-Goal Percentage Defense (350 ranked) | 135 | 4 | 42.3 | Houston | 36.6 | Duke | 40.6 |
| Free Throw Attempts (350 ranked) | 332 | 15 | 344 | A&M-Corpus Christi | 625 | Pittsburgh | 600 |
| Free Throws Made (350 ranked) | 321 | 15 | 255 | Portland | 464 | Pittsburgh | 423 |
| Free-Throw Percentage (350 ranked) | 88 | 5 | 74.1 | Villanova | 82.8 | North Carolina | 75.8 |
| Offensive Rebounds Per Game (350 ranked) | 293 | 13 | 8.30 | South Carolina St. | 15.07 | NC State | 12.00 |
| Personal Fouls Per Game (350 ranked) | 31 | 5 | 14.4 | Western Ky. | 11.6 | Notre Dame | 13.0 |
| Rebound Margin (350 ranked) | 169 | 8 | 0.9 | Kentucky | 10.7 | North Carolina | 7.1 |
| Scoring Defense (350 ranked) | 18 | 2 | 61.7 | North Texas | 55.4 | Virginia | 60.1 |
| Scoring Margin (350 ranked) | 58 | 3 | 8.4 | Gonzaga | 24.9 | Duke | 14.8 |
| Scoring Offense (350 ranked) | 208 | 10 | 70.1 | Gonzaga | 89.5 | Duke | 80.1 |
| Steals Per Game (350 ranked) | 308 | 15 | 5.1 | LSU | 11.3 | Florida St. | 9.0 |
| Three Pt FG Defense (350 ranked) | 122 | 4 | 32.3 | UC Irvine | 25.3 | Duke | 29.7 |
| Three-Point Field Goals Per Game (350 ranked) | 38 | 2 | 9.0 | VMI | 12.6 | Syracuse | 9.0 |
| Three-Point Field-Goal Percentage (350 ranked) | 5 | 1 | 40.0 | South Dakota St. | 45.2 | Virginia Tech | 40.0 |
| Total 3-point FGM (350 ranked) | 41 | 2 | 243 | VMI | 354 | Syracuse | 244 |
| Total Assists (350 ranked) | 75 | 6 | 390 | Belmont | 545 | Duke | 469 |
| Total Blocks (350 ranked) | 160 | 9 | 86 | Auburn | 222 | Duke | 149 |
| Total Rebounds (350 ranked) | 276 | 13 | 858 | South Carolina St. | 1,138 | North Carolina | 1,101 |
| Total Rebounds Per Game (350 ranked) | 326 | 13 | 31.78 | Arizona | 43.12 | North Carolina | 39.32 |
| Total Steals (350 ranked) | 300 | 15 | 138 | LSU | 305 | Florida St. | 242 |
| Turnover Margin (349 ranked) | 87 | 4 | 1.5 | Abilene Christian | 8.4 | Miami (FL) | 4.1 |
| Turnovers Forced (350 ranked) | 230 | 7 | 12.22 | Abilene Christian | 21.20 | Florida St. | 15.37 |
| Turnovers Per Game (350 ranked) | 30 | 5 | 10.7 | Wisconsin | 8.5 | Miami (FL) | 9.5 |
| Won-Lost Percentage (350 ranked) | 137 | 7 | 59.3 | Murray St. | 92.9 | Duke | 85.2 |

GAMES STARTED

| | Streak | 21-22 | Career | ACC |
|-----------------|--------|-------|--------|-----|
| Hunter Cattoor | 27 | 27 | 32 | 19 |
| David N'Guessan | - | - | - | - |
| Sean Pedulla | - | - | - | - |
| Nahiem Alleyne | 47 | 27 | 75 | 44 |
| Storm Murphy | 110* | 27 | 147 | 16 |
| Camden Johnson | - | - | - | - |
| Jalen Haynes | - | - | - | - |
| Darius Maddox | - | - | - | - |
| Ben Varga | - | - | - | - |
| Lynn Kidd | - | - | - | - |
| John Ojiako | - | - | 2 | 2 |
| Keve Aluma | 57^ | 27 | 85 | 29 |
| Justyn Mutts | 48 | 27 | 98 | 29 |

* 83 games at Wofford
^ 8 games at Wofford



NON-CONFERENCE BREAKDOWN

| Team | NET | Result |
|---------------------|-----|----------|
| Maine | 358 | W, 82-47 |
| at Navy | 51 | W, 77-57 |
| Radford | 249 | W, 65-39 |
| St. Francis (Pa.) | 200 | W, 85-55 |
| Merrimack | 243 | W, 72-43 |
| vs. #9/10 Memphis | 65 | L, 69-61 |
| vs. #25/RV Xavier | 30 | L, 59-58 |
| at Maryland | 155 | W, 62-58 |
| Cornell | 99 | W, 93-60 |
| at Dayton | 95 | L, 62-57 |
| vs. St. Bonaventure | 83 | W, 86-49 |

Tech will play at least three times at Barclays Center this season.



SEASON BREAKDOWN

TECH'S RECORD WHEN...

| | 2021-22 |
|-----------------------------|---------|
| Overall | 16-11 |
| ACC | 8-8 |
| At home | 10-4 |
| On the road | 5-5 |
| At neutral sites | 1-2 |
| After a win | 10-6 |
| After a loss | 5-5 |
| In overtime | 0-0 |
| vs. ranked opponents | 0-3 |
| Winning the opening tip | 12-5 |
| Losing the opening tip | 4-6 |
| Decided by 1-4 points or OT | 2-3 |
| Decided by 5-10 points | 3-6 |
| Decided by 11-20 points | 4-2 |
| Decided by 21+ points | 7-0 |
| Leading at half | 14-3 |
| Tied at half | 0-0 |
| Trailing at half | 2-8 |
| VT shoots 50% or better | 11-1 |
| VT shoots 40-49.9% | 3-7 |
| VT shoots less than 40% | 2-3 |
| VT out-shoots opponent | 15-2 |
| Opp. out-shoots VT | 1-9 |
| Opp. shoots 40% or better | 7-9 |
| Opp. shoots less than 40% | 9-2 |
| VT out-rebounds opponent | 11-1 |
| Opp. out-rebounds VT | 4-10 |
| Rebounds are tied | 1-0 |
| VT has more FT attempts | 10-4 |
| Opp. has more FT attempts | 5-7 |
| VT makes more 3-pointers | 13-5 |
| Opp. makes more 3-pointers | 3-5 |
| VT wins turnover battle | 12-6 |
| Opp. wins turnover battle | 4-5 |
| Turnovers are tied | 0-0 |
| VT scores 100+ | 0-0 |
| VT scores 90-99 points | 1-0 |
| VT scores 80-89 points | 5-0 |
| VT scores 70-79 points | 6-1 |
| VT scores 60-69 points | 4-6 |
| VT scores 50-59 points | 0-4 |
| VT scores < 50 points | 0-0 |
| Opp. scores > 99 points | 0-0 |
| Opp. scores 90-99 points | 0-0 |
| Opp. scores 80-89 points | 0-1 |
| Opp. scores 70-79 points | 3-3 |
| Opp. scores 60-69 points | 2-5 |
| Opp. scores 50-59 points | 6-2 |
| Opp. scores < 50 points | 5-0 |
| Playing on Monday | 3-1 |
| Playing on Tuesday | 1-1 |
| Playing on Wednesday | 4-4 |
| Playing on Thursday | 1-0 |
| Playing on Friday | 2-1 |
| Playing on Saturday | 4-3 |
| Playing on Sunday | 1-1 |
| In November | 5-2 |
| In December | 3-3 |
| In January | 3-5 |
| In February | 5-1 |
| In March | 0-0 |
| Playing during the day | 3-4 |
| Playing at night | 13-7 |
| Wearing White | 6-4 |
| Wearing Maroon | 4-3 |
| Wearing Orange | 3-3 |
| Wearing Gray | 3-1 |

STARTING LINEUPS

W/L

16-11 Murphy, Cattoor, Alleyne, Mutts, Aluma

Margin of Victory/Defeat

| | 1 | 2 | 3 | 4 | 5 | 6 | 7 | 8 | 9 | 10 | 11-19 | 20+ |
|--------|---|---|---|---|---|---|---|---|---|----|-------|-----|
| Wins | - | - | 1 | 1 | 1 | 1 | - | - | 1 | - | 3 | 8 |
| Losses | 1 | 1 | 1 | - | 3 | - | - | 2 | - | 1 | 2 | - |

Most First Half Points

Virginia Tech 49 at Pitt (2/5/22)
Opponents 40 vs. Notre Dame (1/15/22)

Most Second Half Points

Virginia Tech 51 vs. Saint Francis (11/18/21)
Opponents 49 at Pitt (2/5/22)

Fewest First Half Points

Virginia Tech 22 at Dayton (12/12/21)
Opponents 17, vs. Pitt (2/7/22)

Fewest Second Half Points

Virginia Tech 27 (4x), vs. UNC (2/19/22)
Opponents 21 vs. Radford (11/15/21)

Largest Halftime Lead

Virginia Tech 27 at Pitt (2/5/22)
Opponents 8 (3x), vs. UNC (2/19/22)

Largest Margin of Victory

Virginia Tech 37 vs. St. Bonaventure (12/17/21)
Opponents 19 vs. Wake Forest (11/24/21)

MISCELLANEOUS

How 1st Points Were Scored

| | |
|------------|----|
| Layup | 4 |
| 3FG | 14 |
| Jumper | 6 |
| Dunk | - |
| Free Throw | 3 |
| Tip-in | - |

Rebounds Leader

| | |
|-----------------|----|
| Nahiem Alleyne | 1 |
| Keve Aluma | 9 |
| Hunter Cattoor | 2 |
| Justyn Mutts | 15 |
| David N'Guessan | 2 |

Blocks Leader

| | |
|-----------------|----|
| Keve Aluma | 10 |
| Hunter Cattoor | 3 |
| Darius Maddox | 2 |
| Justyn Mutts | 11 |
| David N'Guessan | 8 |
| John Ojiako | 2 |

15+ Rebounds

| | |
|---|---|
| - | - |
|---|---|

Scored VT's 1st Points

| | |
|----------------|---|
| Nahiem Alleyne | 8 |
| Keve Aluma | 7 |
| Hunter Cattoor | 5 |
| Storm Murphy | 3 |
| Justyn Mutts | 4 |

Assists Leader

| | |
|----------------|----|
| Nahiem Alleyne | 4 |
| Keve Aluma | 3 |
| Hunter Cattoor | 5 |
| Storm Murphy | 11 |
| Justyn Mutts | 10 |
| Sean Pedulla | 3 |

10+ Points

| | |
|-----------------|----|
| Nahiem Alleyne | 14 |
| Keve Aluma | 23 |
| Hunter Cattoor | 14 |
| Darius Maddox | 4 |
| Storm Murphy | 9 |
| Justyn Mutts | 14 |
| David N'Guessan | 2 |
| Sean Pedulla | 2 |

20+ Rebounds

| | |
|---|---|
| - | - |
|---|---|

5+ Assists

| | |
|----------------|---|
| Keve Aluma | 1 |
| Hunter Cattoor | 2 |
| Storm Murphy | 3 |
| Justyn Mutts | 5 |
| Sean Pedulla | 1 |

10+ Assists

| | |
|--------------|---|
| Justyn Mutts | 1 |
|--------------|---|

5+ Steals

| | |
|--------------|---|
| Justyn Mutts | 1 |
|--------------|---|

First Off VT Bench

| | |
|-----------------|----|
| Darius Maddox | 15 |
| David N'Guessan | 19 |
| John Ojiako | 5 |
| Sean Pedulla | 9 |

Steals Leader

| | |
|-----------------|----|
| Nahiem Alleyne | 3 |
| Keve Aluma | 6 |
| Hunter Cattoor | 14 |
| Darius Maddox | 3 |
| Storm Murphy | 3 |
| Justyn Mutts | 11 |
| David N'Guessan | 3 |
| Sean Pedulla | 2 |

20+ Points

| | |
|----------------|---|
| Nahiem Alleyne | 2 |
| Keve Aluma | 8 |
| Hunter Cattoor | 2 |
| Storm Murphy | 1 |
| Justyn Mutts | 2 |
| Sean Pedulla | 1 |

5+ Blocks

| | |
|---|---|
| - | - |
|---|---|

Double-Doubles

| | |
|--------------|---|
| Keve Aluma | 4 |
| Justyn Mutts | 1 |

Points Leader

| | |
|-----------------|----|
| Nahiem Alleyne | 3 |
| Keve Aluma | 17 |
| Hunter Cattoor | 4 |
| Storm Murphy | 3 |
| Justyn Mutts | 3 |
| David N'Guessan | 1 |

30+ Points

| | |
|---|---|
| - | - |
|---|---|

Triple-Doubles

| | |
|--------------|---|
| Justyn Mutts | 1 |
|--------------|---|

10+ Rebounds

| | |
|--------------|---|
| Keve Aluma | 4 |
| Justyn Mutts | 6 |

THE LAST TIME

LAST TIME VIRGINIA TECH...

| | |
|---|---|
| Scored 100+ points and won | 100-64, vs. Delaware State, 11/20/19 |
| Scored 100+ points and lost | 100-104 (2OT), vs. Maryland, 2/27/10 |
| Played in OT | 70-75 (OT), vs. Florida, 3/19/21 |
| Played in consecutive OTs | 82-77 (OT), vs. UAB, 11/28/15; 79-81 (OT), vs. Northwestern, 12/1/15 |
| Played in 2OT | 79-77 (2OT), vs. North Carolina, 1/22/20 |
| Played in 3OT | 95-102 (3OT), vs. Miami (Fla.), 1/19/20 |
| Scored 100+ points | 100-64, vs. Delaware State, 11/20/19 |
| Scored 90-99 points | 93-60, vs. Cornell, 12/8/21 |
| Scored 80-89 points | 81-66, vs. Georgia Tech, 2/2/22 |
| Scored 70-79 points | 71-59, vs. Syracuse, 2/12/22 |
| Scored 60-69 points | 62-53, vs. Virginia, 2/14/22 |
| Scored 50-59 points | 57-65, vs. North Carolina, 2/19/22 |
| Scored 40-49 points | 47-24, at No. 23/22 NC State, 2/2/19 |
| Scored 30-39 points | 39-65, at No. 19/19 Virginia, 1/4/20 |
| Scored 20-29 points | 27-40, at McGuire Hospital, 2/2/46 |
| Scored 10-19 points | 16-45, at Virginia, 1/30/39 |
| Scored less than 10 points | 9-29, vs. North Carolina, 1/12/35 |
| Allowed 100+ points | 95-102 (3OT), vs. Miami (Fla.), 1/19/20 |
| Allowed 90-99 points | 77-90, vs. BYU, 11/27/19 |
| Allowed 80-89 points | 61-80, vs. Wake Forest, 12/4/21 |
| Allowed 70-79 points | 76-71, at Pitt, 2/5/22 |
| Allowed 60-69 points | 57-65, vs. North Carolina, 2/19/22 |
| Allowed 50-59 points | 62-53, vs. Virginia, 2/14/22 |
| Allowed 40-49 points | 74-47, vs. Pitt, 2/7/22 |
| Allowed 30-39 points | 65-39, vs. Radford, 11/15/21 |
| Allowed 20-29 points | 47-24, at No. 23/22 NC State, 2/2/19 |
| Allowed 10-19 points | 60-19, vs. Lynchburg, 1/9/46 |
| Allowed less than 10 points | 28-9, vs. Hampden-Sydney, 1/17/23 |
| Scored at least 60 points in a half | 66, 2nd Half, vs. The Citadel, 11/12/17 |
| Largest margin of victory | 83 points, vs. Randolph-Macon (87-4), 1/10/1911 |
| Largest margin of victory in ACC | 38 points, vs. Wake Forest (84-46), 2/27/21 |
| Defeated a ranked opponent on the road | 47-24, at No. 23/22 NC State, 2/2/19 |
| Defeated a ranked opponent at home | 65-51, vs. No. 8/8 Virginia, 1/30/21 |
| Defeated a ranked opponent on a neutral court | 81-73 (OT), vs. No. 3/3 Villanova, 11/28/20 |
| Defeated a defending national champion | 65-51, vs. No. 8/8 Virginia, 1/30/21 |
| Held opponent without a double-figure scorer | 65-39, vs. Radford, 11/15/21 |
| Failed to have a double-figure scorer | 41-57, vs. Temple, 2/25/96 |
| Had 6 or more players score in double figures | vs. Cornell, 12/8/21 |
| Had 7 or more players score in double figures | vs. Cornell, 12/8/21 |
| Did not make a 3FG | at Providence, 2/1/03 |
| Opponent did not make a 3FG | vs. Virginia, 2/14/22 |
| Did not shoot a FT in the first half | vs. No. 3/3 Villanova, 11/28/20 |
| Did not shoot a FT in the second half | vs. Virginia, 12/5/10 |
| Opponent did not shoot a FT | vs. Merrimack, 11/21/21 |
| Held an opponent under 10 points in a half | 9 points, vs. Eastern Michigan (1H), 12/22/11 |
| Held an opponent under 20 points in a half | 17 points, vs. Pitt (1H), 2/7/22 |
| Had double-figure blocked shots | 10, 84-46, vs. Wake Forest, 2/27/21 |
| Came back from a double-figure deficit to win | 10 points, vs. Notre Dame, 1/15/22 |
| Lost a double-digit lead | 11 points, at Boston College, 1/22/22 |
| Led by 20 or more points at halftime | 27 points, at Pitt, 2/5/22 |
| Had 20-29 assists in a game | 20, vs. Syracuse, 2/12/22 |
| Had 30 or more assists | 36, vs. The Citadel, 11/12/17 |
| Held a team under 20 percent from the floor | 16.7%, at No. 23/22 NC State, 2/2/19 |
| Held a team under three made FGs in a half | 2 FG, vs. Notre Dame, 1/10/21 |
| Won an NCAA Tournament game | 67-58, vs. Liberty, 3/24/19 |

WHAT'S A HOKIE?

The answer leads all the way back to 1896 when Virginia Agricultural and Mechanical College changed its name to Virginia Polytechnic Institute. With the change came the necessity for writing a new cheer and a contest for such a purpose was held by the student body.



Senior O.M. Stull won first prize for his "Hokie" yell which is still used today. Later, when asked if "Hokie" had any special meaning, Stull explained the word was solely the product of his imagination and was used only as an attention-getter for his yell. It soon became a nickname for all Tech teams and for those people loyal to Tech athletics.

The official university school colors - Chicago Maroon and Burnt Orange - also were introduced in 1896. The colors were chosen by a committee because they made a 'unique combination' not worn elsewhere at the time. The official definition of "Hokie" is "a loyal Virginia Tech Fan."



OUR NAME

When referring to our name, we ask that you use Virginia Tech, Hokies or Tech - and not 'Vah Tech.' Thank you!

THE LAST TIME

LAST TIME A VIRGINIA TECH PLAYER...

| | |
|--|--|
| Recorded a double-double | Justyn Mutts (18 pts./10 rebs), at North Carolina, 1/24/22 |
| Recorded a triple-double | Justyn Mutts (12 pts./14 rebs./11 ast.), vs. Syracuse, 2/12/22 |
| Two Tech players recorded double-doubles in same game | Keve Aluma (14 pts./12 rebs.) & Justyn Mutts (14 pts./11 rebs.), at Notre Dame, 1/27/21 |
| Two Tech players recorded double-doubles in consecutive games | vs. North Carolina (ACC Tournament), 3/13/09; vs. Duquesne (NIT), 3/18/09 |
| Had five or more steals | Justyn Mutts (5), at Pitt, 2/5/22 |
| Had 10 or more assists in a game | Justyn Mutts (11), vs. Syracuse, 2/12/22 |
| Had 20 or more rebounds in a game | Jeff Allen (21), vs. Longwood, 12/14/08 |
| Two Tech players with double-figure rebounds | Justyn Mutts (12) & Keve Aluma (11), vs. No. 9/10 Memphis, 11/24/21 |
| Two Tech players had five or more assists | Justyn Mutts (6) & Hunter Cattoor (5), vs. Maine, 11/9/21 |
| Three Tech players had five or more assists | Chris Clarke (10), Justin Robinson (6) & Seth Allen (6), vs. The Citadel, 12/17/16 |
| Four Tech players had five or more assists | Kerry Blackshear Jr. (8), Devin Wilson (7), Justin Robinson (7) & Chris Clarke (5), vs. The Citadel, 1/30/21 |
| Three Tech players made five or more 3FG | Nahiem Alleyne (5), Jalen Cone (5) & Isaiah Wilkins (5), vs. Delaware State, 11/20/19 |
| Eight or more Tech players made a 3FG | 8 players, at Pitt, 2/5/22 |
| Two Tech players scored 20 or more points | Hunter Cattoor (27) & Sean Pedulla (20), at Florida State, 1/29/22 |
| Three Tech players scored 20 or more points | Nickeil Alexander-Walker (25), Ahmed Hill (23) & Justin Robinson (23), vs. No. 23/22 Purdue, 11/18/18 |
| Two Tech players scored 20 or more points in consecutive games | Nickeil Alexander-Walker & Kerry Blackshear Jr., 11/10/17 & 11/12/17 |
| Tech freshman scored 20 or more points in a game | Sean Pedulla (20), at Florida State, 1/29/22 |
| Three Tech freshmen scored in double figures in a game | Hunter Cattoor (14), Jalen Cone (11) & Lander Nolley II (10), vs. North Carolina, 3/10/20 |
| Four Tech freshmen scored in double figures in a game | Lander Nolley II (21), Tyrece Radford (21), Jalen Cone (15) & Nahiem Alleyne (10), at Wake Forest, 1/14/20 |
| Tech player scored 30-39 points in a game | Keve Aluma (30), at Pittsburgh, 2/3/21 |
| Tech player scored 40-49 points in a game | Dorenzo Hudson (41), vs. Seton Hall, 1/2/10 |
| Tech player scored 50+ points in a game | Bimbo Coles (51), vs. Southern Miss, 2/6/88 |
| Tech player had consecutive double-doubles | Keve Aluma, 1/27/21, 1/30/21, 2/3/21 |
| Tech player had three consecutive double-doubles | Keve Aluma, 1/27/21, 1/30/21, 2/3/21 |
| Tech freshman had consecutive double-doubles | Kerry Blackshear Jr., 12/13/15, 12/19/15 |
| Tech allowed a triple-double | Dennis Smith Jr. (27 pts./11 rebs./11 ast.), at NC State, 1/4/17 |
| Tech had a walk-on score double figures | Christian Beyer (13), vs. Alabama A&M, 12/14/14 |





NAW IN YEAR 3

- Nickeil Alexander-Walker left his mark on Virginia Tech and is working on making a name for himself at the next level in the NBA.
- A first-round draft pick in 2019, the Toronto native played in 46 games last season for the New Orleans Pelicans, averaging 21.9 minutes per game and 11 points per game.
- It was a roller coaster to begin the month of February for Nickeil, who was traded to Portland, but then was picked up by Utah less than one day later.

J-ROB ENDS RUN WITH THE PISTONS

- Justin Robinson signed a 10-day contract with the Detroit Pistons on Dec. 28, 2021.
- The Manassas, Virginia native dropped in eight points on 3-of-7 shooting against the San Antonio Spurs on Jan. 1, 2022.
- He dialed up a season-high nine points on 3-of-9 shooting in a 140-111 loss at the Charlotte Hornets on Jan. 5.





MIKE YOUNG

Head Coach | Third Season at Virginia Tech

2020-21 ACC Coach of the Year

CAREER RECORDS

| | |
|-----------------------|---------|
| Overall Record | 346-278 |
| Conference Games | 199-149 |
| Non-Conference Games | 147-129 |
| Conference Tournament | 20-14 |
| NCAA Tournament | 1-6 |
| Overtime Games | 19-16 |
| One-Point Games | 10-14 |
| vs. AP Top 25 | 5-24 |

VS. CURRENT ACC HEAD COACHES

| Coach | All | VT | Wofford |
|------------------|--------------|--------------|-------------|
| Earl Grant | 0-1 | 0-1 | - |
| Brad Brownell | 3-2 | 3-0 | 0-2 |
| Mike Krzyzewski | 1-5 | 1-3 | 0-2 |
| Leonard Hamilton | 1-1 | 1-1 | - |
| Josh Pastner | 2-3 | 1-2 | 1-1 |
| Mike Pegues | - | - | - |
| Jim Larrañaga | 3-4 | 2-3 | 1-1 |
| Kevin Keatts | 2-1 | 2-1 | - |
| Hubert Davis | 0-2 | 0-2 | - |
| Mike Brey | 3-2 | 3-1 | 0-1 |
| Jeff Capel III | 3-1 | 3-1 | - |
| Jim Boeheim | 2-2 | 2-2 | - |
| Tony Bennett | 2-4 | 2-3 | 0-1 |
| Steve Forbes | 8-4 | 2-1 | 6-3 |
| Total | 30-32 | 22-21 | 8-11 |

vs. Coach Young

| | |
|------------------|--------------------------|
| Earl Grant | 1-0 at BC |
| Brad Brownell | 2-3 at Clemson |
| Mike Krzyzewski | 5-1 at Duke |
| Leonard Hamilton | 1-1 at Florida State |
| Josh Pastner | 3-2 at Georgia Tech |
| Mike Pegues | - |
| Jim Larrañaga | 0-1 at GMU; 4-2 at Miami |
| Kevin Keatts | 1-2 at NC State |
| Hubert Davis | 2-0 at UNC |
| Mike Brey | 2-3 at Notre Dame |
| Jeff Capel III | 1-3 at Pitt |
| Jim Boeheim | 2-2 at Syracuse |
| Tony Bennett | 4-2 at UVA |
| Steve Forbes | 3-6 at ETSU; 1-2 at Wake |

▶ COACH YOUNG: CAREER BREAKDOWN

| Season | School | Overall | Conference | Finish | Postseason | Ranking | RPI/NET |
|----------------|-------------------|---------------------|---------------------|--------|-------------------|---------|---------|
| 2002-03 | Wofford | 14-15 .483 | 8-8 .500 | T6th | - | -/- | 219 |
| 2003-04 | Wofford | 9-20 .310 | 4-12 .250 | T10th | - | -/- | 273 |
| 2004-05 | Wofford | 14-14 .500 | 7-9 .438 | 8th | - | -/- | 225 |
| 2005-06 | Wofford | 11-18 .379 | 6-9 .400 | 9th | - | -/- | 287 |
| 2006-07 | Wofford | 10-20 .333 | 5-13 .278 | T9th | - | -/- | 295 |
| 2007-08 | Wofford | 16-16 .500 | 8-12 .400 | 8th | - | -/- | 191 |
| 2008-09 | Wofford | 16-14 .533 | 12-8 .600 | 4th | - | -/- | 177 |
| 2009-10 | Wofford | 26-9 .743 | 15-3 .833 | 1st | NCAA First Round | -/- | 73 |
| 2010-11 | Wofford | 21-13 .618 | 14-4 .778 | T1st | NCAA First Round | -/- | 105 |
| 2011-12 | Wofford | 19-14 .576 | 12-6 .667 | T2nd | CBI | -/- | 178 |
| 2012-13 | Wofford | 13-19 .406 | 7-11 .389 | T8th | - | -/- | 253 |
| 2013-14 | Wofford | 20-13 .606 | 11-5 .688 | T3rd | NCAA First Round | -/- | 152 |
| 2014-15 | Wofford | 28-7 .800 | 16-2 .889 | 1st | NCAA First Round | RV/- | 49 |
| 2015-16 | Wofford | 15-17 .469 | 11-7 .611 | T3rd | - | -/- | 202 |
| 2016-17 | Wofford | 16-17 .485 | 10-8 .556 | T4th | - | -/- | 189 |
| 2017-18 | Wofford | 21-13 .618 | 11-7 .611 | T4th | CIT | -/- | 141 |
| 2018-19 | Wofford | 30-5 .857 | 18-0 1.000 | 1st | NCAA Second Round | 19/18 | 14 |
| Totals | 17 Seasons | 299-244 .551 | 175-124 .585 | | | | |
| 2019-20 | Virginia Tech | 16-16 .500 | 7-13 .350 | T10th | - | -/- | 92 |
| 2020-21 | Virginia Tech | 15-7 .682 | 9-4 .692 | 3rd | NCAA First Round | 25/RV | 51 |
| 2021-22 | Virginia Tech | 16-11 .593 | 8-8 .500 | - | - | -/- | 41 |
| Totals | 3 Seasons | 47-34 .580 | 24-25 .490 | | | | |
| Overall | 20 Seasons | 346-278 .554 | 199-149 .572 | | | | |

▶ THE YOUNG FILE

| | |
|-----------------------------|---------------------|
| Born | 5/1/1963 |
| Hometown | Radford, Virginia |
| Wife | Margaret |
| Children | Cooper, Davis |
| Education | Emory & Henry, 1986 |
| Joined Tech Staff | 4/7/2019 |
| Years as College Head Coach | 20 |
| Years as College Coach | 35 |

Coaching Career

| | |
|----------|--------------------------------|
| 1986-88 | Assistant Coach, Emory & Henry |
| 1988-89 | Assistant Coach, Radford |
| 1989-02 | Assistant Coach, Wofford |
| 2002-19 | Head Coach, Wofford |
| 2019-pr. | Head Coach, Virginia Tech |

▶ ACCOMPLISHMENTS

Six NCAA Tournaments

2021, 2019, 2015, 2014, 2011, 2010

Five SoCon Tournament Championships

2019, 2015, 2014, 2011, 2010

Four SoCon Regular-Season Titles

2019, 2015, 2011, 2010

Two-time National Coach of the Year

2019 (Sporting News), 2010 (Hugh Durham)

Three AP All-America Selections

Fletcher Magee (2018-19), Karl Cochran (2014-15), Noah Dahlman (2009-10)

O HUNTER CATTOOR

JUNIOR Guard | 6-3 | 200 | Human Development
Orlando, Florida | Bishop Moore



SEASON/CAREER BESTS

POINTS

Season 27 at Florida State (1/29/22)
Career 27 at Florida State (1/29/22)

REBOUNDS

Season 9 vs. Radford (11/15/21)
Career 9 vs. Radford (11/15/21)

ASSISTS

Season 5 (2x), last at Virginia (1/12/22)
Career 5 (3x), last at Virginia (1/12/22)

BLOCKS

Season 2 at Florida State (1/29/22)
Career 3 vs. Wake Forest (2/27/21)

STEALS

Season 3 at Virginia (1/12/22)
Career 3 (4x), last at Virginia (1/12/22)

MINUTES

Season 39 at Virginia (1/12/22)
Career 39 at Virginia (1/12/22)

FIELD GOALS MADE

Season 9 at Florida State (1/29/22)
Career 9 at Florida State (1/29/22)

FIELD GOALS ATTEMPTED

Season 12 at Florida State (1/29/22)
Career 12 at Florida State (1/29/22)

3-PT. FIELD GOALS MADE

Season 9 at Florida State (1/29/22)
Career 9 at Florida State (1/29/22)

3-PT. FIELD GOALS ATTEMPTED

Season 11 at Florida State (1/29/22)
Career 11 at Florida State (1/29/22)

FREE THROWS MADE

Season 5 vs. Syracuse (2/12/22)
Career 6 vs. South Florida (11/29/20)

FREE THROWS ATTEMPTED

Season 6 vs. Syracuse (2/12/22)
Career 8 vs. South Florida (11/29/20)

CAREER STATS

| | GP-GS | MIN | AVG | FG-FGA | FG% | 3FG-FGA | 3FG% | FT-FTA | FT% | OFF-DEF-TOT | AVG | PF-FO | AST | TO | BLK | STL | PTS | AVG |
|--------------|--------------|-------------|-------------|----------------|-------------|----------------|-------------|--------------|-------------|-------------------|------------|--------------|------------|-----------|-----------|-----------|------------|------------|
| 2019-20 | 31-3 | 629 | 20.3 | 69-165 | .418 | 51-127 | .402 | 14-22 | .636 | 4-73-77 | 2.5 | 44-0 | 35 | 16 | 4 | 31 | 203 | 6.5 |
| 2020-21 | 22-2 | 489 | 22.2 | 57-125 | .456 | 39-90 | .433 | 34-43 | .791 | 2-39-41 | 1.9 | 34-1 | 30 | 26 | 11 | 20 | 187 | 8.5 |
| 2021-22 | 27-27 | 895 | 33.1 | 91-208 | .438 | 66-150 | .440 | 25-34 | .735 | 10-103-113 | 4.2 | 56-0 | 54 | 27 | 5 | 28 | 273 | 10.1 |
| TOTAL | 80-32 | 2013 | 25.2 | 217-498 | .436 | 156-367 | .425 | 73-99 | .737 | 16-215-231 | 2.9 | 134-1 | 119 | 69 | 20 | 79 | 663 | 8.3 |

- MVP of Basketball Hall of Fame Shootout vs. St. Bonaventure. *Last name pronounced: cuh-TOUR*
- One of Tech's top threats from three.
- Had 12 games of hitting three or more 3FGs during the 2020-21 season.
- Reached double-figure scoring 11 times as a sophomore.
- Made the game-tying 3-pointer to send the Miami (Fla.) (2/6) game into overtime, and then hit two clutch free throws in the final four seconds of OT to make it a two-possession game and preserve the win - finishing with 14 points and three rebounds.
- Played in 31 games, drawing three starts in 2019-20.
- Originally committed to Wofford, but signed with the Hokies after Virginia Tech's hiring of Mike Young.
- Four-year letterwinner at Bishop Moore High School.
- FHSAA 6A first-team All-State and District Player of the Year.
- Scored 1,420 points in high school. Was a 3-star (247 Sports).
- Also played quarterback on Bishop Moore's football team.
- Wants to coach basketball when playing career is over.

2021-22 GAME-BY-GAME STATS

| OPPONENT | DATE | ST | MIN | FG-FGA | PCT | 3FG-FGA | PCT | FT-FTA | PCT | OFF | DEF | TOT | PF | A | T/O | BLK | STL | PTS |
|---------------------|----------|----|-----|--------|------|---------|-------|--------|-------|-----|-----|-----|----|---|-----|-----|-----|-----|
| Maine | 11/9/21 | * | 31 | 2-4 | .500 | 1-3 | .333 | 0-0 | .000 | 0 | 4 | 4 | 0 | 5 | 0 | 0 | 0 | 5 |
| at Navy | 11/12/21 | * | 33 | 7-10 | .700 | 5-7 | .714 | 0-0 | .000 | 1 | 2 | 3 | 2 | 4 | 0 | 0 | 2 | 19 |
| Radford | 11/15/21 | * | 32 | 2-9 | .222 | 1-6 | .167 | 2-2 | 1.000 | 0 | 9 | 9 | 0 | 1 | 2 | 0 | 2 | 7 |
| St. Francis (Pa.) | 11/18/21 | * | 29 | 1-5 | .200 | 0-2 | .000 | 0-0 | .000 | 1 | 4 | 5 | 3 | 1 | 2 | 0 | 0 | 2 |
| Merrimack | 11/21/21 | * | 30 | 2-7 | .286 | 2-7 | .286 | 2-2 | 1.000 | 0 | 3 | 3 | 0 | 1 | 0 | 0 | 2 | 8 |
| vs. Memphis | 11/24/21 | * | 28 | 3-8 | .375 | 2-5 | .400 | 1-3 | .333 | 0 | 3 | 3 | 4 | 0 | 1 | 0 | 1 | 9 |
| vs. Xavier | 11/26/21 | * | 37 | 5-10 | .500 | 3-7 | .429 | 0-0 | .000 | 0 | 3 | 3 | 3 | 4 | 2 | 0 | 1 | 13 |
| at Maryland | 12/1/21 | * | 36 | 4-10 | .400 | 4-7 | .571 | 0-0 | .000 | 0 | 1 | 1 | 2 | 3 | 0 | 0 | 2 | 12 |
| Wake Forest | 12/4/21 | * | 31 | 1-5 | .200 | 0-4 | .000 | 0-0 | .000 | 0 | 2 | 2 | 3 | 2 | 1 | 0 | 1 | 2 |
| Cornell | 12/8/21 | * | 25 | 4-8 | .500 | 3-4 | .750 | 0-0 | .000 | 0 | 4 | 4 | 4 | 0 | 0 | 0 | 0 | 11 |
| at Dayton | 12/12/21 | * | 37 | 4-9 | .444 | 2-6 | .333 | 4-4 | 1.000 | 1 | 5 | 6 | 1 | 2 | 1 | 0 | 2 | 14 |
| vs. St. Bonaventure | 12/17/21 | * | 26 | 6-7 | .857 | 5-5 | 1.000 | 4-5 | .800 | 1 | 4 | 5 | 1 | 0 | 1 | 0 | 1 | 21 |
| at Duke | 12/22/21 | * | 35 | 4-10 | .400 | 2-4 | .500 | 0-0 | .000 | 1 | 3 | 4 | 3 | 0 | 2 | 0 | 1 | 10 |
| NC State | 1/4/22 | * | 38 | 3-7 | .429 | 3-7 | .429 | 0-0 | .000 | 0 | 3 | 3 | 2 | 0 | 0 | 0 | 0 | 9 |
| at Virginia | 1/12/22 | * | 39 | 4-10 | .400 | 2-5 | .400 | 0-0 | .000 | 0 | 6 | 6 | 0 | 5 | 1 | 1 | 3 | 10 |
| Notre Dame | 1/15/22 | * | 37 | 0-3 | .000 | 0-2 | .000 | 1-2 | .500 | 0 | 3 | 3 | 4 | 3 | 0 | 0 | 0 | 1 |
| at NC State | 1/19/22 | * | 36 | 3-5 | .600 | 2-4 | .500 | 0-0 | .000 | 0 | 3 | 3 | 3 | 4 | 0 | 0 | 2 | 8 |
| at Boston College | 1/22/22 | * | 37 | 5-8 | .625 | 4-5 | .800 | 0-0 | .000 | 0 | 0 | 0 | 3 | 1 | 2 | 0 | 0 | 14 |
| at North Carolina | 1/24/22 | * | 34 | 4-9 | .444 | 3-6 | .500 | 2-3 | .667 | 1 | 6 | 7 | 1 | 0 | 1 | 0 | 1 | 13 |
| Miami | 1/26/22 | * | 36 | 4-9 | .444 | 4-8 | .500 | 1-1 | 1.000 | 0 | 2 | 2 | 1 | 2 | 1 | 0 | 1 | 13 |
| at Florida State | 1/29/22 | * | 38 | 9-12 | .750 | 9-11 | .818 | 0-0 | .000 | 0 | 4 | 4 | 2 | 1 | 2 | 2 | 0 | 27 |
| Georgia Tech | 2/2/22 | * | 38 | 2-8 | .250 | 1-7 | .143 | 3-4 | .750 | 0 | 5 | 5 | 2 | 3 | 2 | 1 | 0 | 8 |
| at Pittsburgh | 2/5/22 | * | 24 | 1-5 | .200 | 1-4 | .250 | 0-1 | .000 | 1 | 1 | 2 | 2 | 3 | 2 | 0 | 1 | 3 |
| Pittsburgh | 2/7/22 | * | 30 | 5-8 | .625 | 2-4 | .500 | 0-1 | .000 | 1 | 5 | 6 | 0 | 3 | 0 | 1 | 2 | 12 |
| Syracuse | 2/12/22 | * | 32 | 3-10 | .300 | 3-10 | .300 | 5-6 | .833 | 0 | 7 | 7 | 2 | 2 | 1 | 0 | 2 | 14 |
| Virginia | 2/14/22 | * | 32 | 1-5 | .200 | 1-4 | .250 | 0-0 | .000 | 1 | 6 | 7 | 4 | 2 | 2 | 0 | 0 | 3 |
| North Carolina | 2/19/22 | * | 34 | 2-7 | .286 | 1-6 | .167 | 0-0 | .000 | 1 | 5 | 6 | 4 | 2 | 1 | 0 | 1 | 5 |
| at Georgia Tech | 2/23/22 | | | | | | | | | | | | | | | | | |
| at Miami | 2/26/22 | | | | | | | | | | | | | | | | | |
| Louisville | 3/1/22 | | | | | | | | | | | | | | | | | |
| at Clemson | 3/5/22 | | | | | | | | | | | | | | | | | |

PRODUCTION TRACKER

| | This Season | Career |
|----------------------|-------------|--------|
| Scored 10+ Points | 14 | 35 |
| Scored 20+ Points | 2 | 2 |
| Led Tech in Scoring | 5 | 7 |
| Made 3+ 3FGs | 11 | 23 |
| Led Tech in 3FGM | 16 | 25 |
| Shot over 40% from 3 | 15 | 46 |
| Had a Double-Double | - | - |
| Had Multiple Assists | 16 | 34 |
| Had Multiple Steals | 9 | 23 |



1 DAVID N'GUESSAN

SOPHOMORE Forward | 6-9 | 205 | Sociology
De Lier, The Netherlands | Mt. Zion Prep



SEASON/CAREER BESTS

POINTS

Season 19 vs. Saint Francis (11/18/21)
Career 19 vs. Saint Francis (11/18/21)

REBOUNDS

Season 9 vs. Cornell (12/8/21)
Career 9 vs. Cornell (12/8/21)

ASSISTS

Season 3 vs. Pitt (2/7/22)
Career 3 vs. Pitt (2/7/22)

BLOCKS

Season 3 (2x), last vs. Notre Dame (1/15/22)
Career 3 (2x), last vs. Notre Dame (1/15/22)

STEALS

Season 2 vs. Radford (11/15/21)
Career 2 (3x), last vs. Radford (11/15/21)

MINUTES

Season 27 at Florida State (1/29/22)
Career 27 at Florida State (1/29/22)

FIELD GOALS MADE

Season 7 vs. Maine (11/9/21)
Career 7 vs. Maine (11/9/21)

FIELD GOALS ATTEMPTED

Season 8 vs. Georgia Tech (2/2/22)
Career 8 vs. Georgia Tech (2/2/22)

3-PT. FIELD GOALS MADE

Season 1 (4x), last at Pitt (2/5/22)
Career 1 (4x), last at Pitt (2/5/22)

3-PT. FIELD GOALS ATTEMPTED

Season 2 (2x), last at Pitt (2/5/22)
Career 2 (2x), last at Pitt (2/5/22)

FREE THROWS MADE

Season 4 vs. Cornell (12/8/21)
Career 4 vs. Cornell (12/8/21)

FREE THROWS ATTEMPTED

Season 7 vs. Cornell (12/8/21)
Career 7 vs. Cornell (12/8/21)

CAREER STATS

| | GP-GS | MIN | AVG | FG-FGA | FG% | 3FG-FGA | 3FG% | FT-FTA | FT% | OFF-DEF-TOT | AVG | PF-FO | AST | TO | BLK | STL | PTS | AVG |
|--------------|-------------|------------|-------------|---------------|-------------|-------------|-------------|--------------|-------------|------------------|------------|-------------|-----------|-----------|-----------|-----------|------------|------------|
| 2020-21 | 21-0 | 202 | 9.6 | 21-36 | .583 | 0-2 | .000 | 13-31 | .419 | 15-33-48 | 2.3 | 33-1 | 8 | 9 | 2 | 6 | 55 | 2.6 |
| 2021-22 | 27-0 | 375 | 13.9 | 43-87 | .494 | 4-13 | .308 | 16-32 | .500 | 21-55-76 | 2.8 | 40-0 | 19 | 15 | 17 | 8 | 106 | 3.9 |
| TOTAL | 48-0 | 577 | 12.0 | 64-123 | .520 | 4-15 | .267 | 29-63 | .460 | 36-88-124 | 2.6 | 73-1 | 27 | 24 | 19 | 14 | 161 | 3.4 |

- Look for a huge jump in production; he's had one of the more impressive offseasons for the Hokies *Last name pronounced: GUH-sahn*
- Worked on extending his range to the 3-point line.
- Appeared in 21 of 22 games as a freshman.
- Reached double-figure scoring in back-to-back games at Wake Forest (1/17/21) and at Syracuse (1/23/21).
- Totaled a career-high 13 points in 14 minutes in the 64-60 win at Wake Forest (1/17/21).
- A consensus three-star recruit by Rivals and 247 Sports.
- Averaged 15 points, seven rebounds and three assists per game at Mt. Zion Prep during the 2019-20 season.
- Chose the Hokies over St. Joseph's, VCU and Washington State.

2021-22 GAME-BY-GAME STATS

| OPPONENT | DATE | ST | MIN | FG-FGA | PCT | 3FG-FGA | PCT | FT-FTA | PCT | OFF | DEF | TOT | PF | A | T/O | BLK | STL | PTS |
|---------------------|----------|----|-----|--------|-------|---------|-------|--------|-------|-----|-----|-----|----|---|-----|-----|-----|-----|
| Maine | 11/9/21 | | 18 | 7-7 | 1.000 | 1-1 | 1.000 | 0-1 | .000 | 0 | 0 | 0 | 1 | 0 | 0 | 0 | 0 | 15 |
| at Navy | 11/12/21 | | 14 | 0-4 | .000 | 0-0 | .000 | 0-2 | .000 | 0 | 4 | 4 | 2 | 1 | 0 | 0 | 1 | 0 |
| Radford | 11/15/21 | | 18 | 3-5 | .600 | 1-1 | 1.000 | 0-0 | .000 | 1 | 2 | 3 | 3 | 0 | 2 | 0 | 2 | 7 |
| St. Francis (Pa.) | 11/18/21 | | 19 | 2-3 | .667 | 0-1 | .000 | 3-4 | .750 | 2 | 6 | 8 | 1 | 2 | 0 | 3 | 0 | 7 |
| Merrimack | 11/21/21 | | 16 | 2-4 | .500 | 0-0 | .000 | 0-2 | .000 | 1 | 1 | 2 | 0 | 1 | 2 | 1 | 0 | 4 |
| vs. Memphis | 11/24/21 | | 4 | 0-1 | .000 | 0-0 | .000 | 0-0 | .000 | 0 | 0 | 0 | 2 | 0 | 0 | 0 | 0 | 0 |
| vs. Xavier | 11/26/21 | | 11 | 0-1 | .000 | 0-0 | .000 | 0-0 | .000 | 1 | 0 | 1 | 1 | 2 | 0 | 0 | 0 | 0 |
| at Maryland | 12/1/21 | | 11 | 2-4 | .500 | 0-0 | .000 | 1-2 | .500 | 1 | 3 | 4 | 2 | 0 | 1 | 0 | 0 | 5 |
| Wake Forest | 12/4/21 | | 17 | 0-6 | .000 | 0-2 | .000 | 0-0 | .000 | 3 | 0 | 3 | 2 | 0 | 1 | 2 | 1 | 0 |
| Cornell | 12/8/21 | | 23 | 3-6 | .500 | 0-0 | .000 | 4-7 | .571 | 2 | 7 | 9 | 1 | 2 | 2 | 2 | 0 | 10 |
| at Dayton | 12/12/21 | | 12 | 2-2 | 1.000 | 1-1 | 1.000 | 1-1 | 1.000 | 0 | 1 | 1 | 3 | 0 | 1 | 1 | 0 | 6 |
| vs. St. Bonaventure | 12/17/21 | | 15 | 1-2 | .500 | 0-0 | .000 | 1-2 | .500 | 1 | 5 | 6 | 2 | 1 | 2 | 0 | 0 | 3 |
| at Duke | 12/22/21 | | 6 | 0-1 | .000 | 0-1 | .000 | 0-0 | .000 | 0 | 0 | 0 | 2 | 0 | 0 | 0 | 1 | 0 |
| NC State | 1/4/22 | | 11 | 1-1 | 1.000 | 0-0 | .000 | 0-0 | .000 | 0 | 2 | 2 | 2 | 1 | 1 | 0 | 0 | 2 |
| at Virginia | 1/12/22 | | 1 | 0-0 | .000 | 0-0 | .000 | 0-0 | .000 | 0 | 0 | 0 | 1 | 0 | 0 | 0 | 0 | 0 |
| Notre Dame | 1/15/22 | | 12 | 0-1 | .000 | 0-1 | .000 | 0-0 | .000 | 0 | 2 | 2 | 2 | 0 | 1 | 3 | 0 | 0 |
| at NC State | 1/19/22 | | 16 | 3-3 | 1.000 | 0-0 | .000 | 0-0 | .000 | 2 | 1 | 3 | 2 | 0 | 0 | 2 | 1 | 6 |
| at Boston College | 1/22/22 | | 15 | 1-3 | .333 | 0-0 | .000 | 2-3 | .667 | 2 | 1 | 3 | 2 | 0 | 0 | 0 | 1 | 4 |
| at North Carolina | 1/24/22 | | 8 | 0-0 | .000 | 0-0 | .000 | 0-0 | .000 | 0 | 0 | 0 | 0 | 0 | 1 | 0 | 0 | 0 |
| Miami | 1/26/22 | | 18 | 2-3 | .667 | 0-1 | .000 | 2-4 | .500 | 0 | 2 | 2 | 1 | 1 | 0 | 0 | 0 | 6 |
| at Florida State | 1/29/22 | | 27 | 3-4 | .750 | 0-0 | .000 | 0-0 | .000 | 0 | 2 | 2 | 1 | 0 | 0 | 0 | 0 | 6 |
| Georgia Tech | 2/2/22 | | 18 | 3-8 | .375 | 0-0 | .000 | 1-2 | .500 | 1 | 6 | 7 | 0 | 2 | 0 | 1 | 0 | 7 |
| at Pittsburgh | 2/5/22 | | 13 | 1-2 | .500 | 1-2 | .500 | 0-0 | .000 | 0 | 1 | 1 | 2 | 1 | 0 | 0 | 0 | 3 |
| Pittsburgh | 2/7/22 | | 26 | 4-6 | .667 | 0-1 | .000 | 0-0 | .000 | 1 | 6 | 7 | 1 | 3 | 1 | 0 | 1 | 8 |
| Syracuse | 2/12/22 | | 6 | 0-4 | .000 | 0-0 | .000 | 1-2 | .500 | 3 | 2 | 5 | 1 | 0 | 0 | 1 | 0 | 1 |
| Virginia | 2/14/22 | | 9 | 1-1 | 1.000 | 0-0 | .000 | 0-0 | .000 | 0 | 0 | 0 | 2 | 0 | 0 | 0 | 0 | 2 |
| North Carolina | 2/19/22 | | 11 | 2-5 | .400 | 0-1 | .000 | 0-0 | .000 | 0 | 1 | 1 | 0 | 1 | 0 | 0 | 0 | 4 |
| at Georgia Tech | 2/23/22 | | | | | | | | | | | | | | | | | |
| at Miami | 2/26/22 | | | | | | | | | | | | | | | | | |
| Louisville | 3/1/22 | | | | | | | | | | | | | | | | | |
| at Clemson | 3/5/22 | | | | | | | | | | | | | | | | | |

PRODUCTION TRACKER

| | This Season | Career |
|----------------------|-------------|--------|
| Scored 10+ Points | 2 | 4 |
| Scored 20+ Points | - | - |
| Led Tech in Scoring | 1 | 1 |
| Made multiple 3FGs | - | - |
| Had 5+ Rebounds | 6 | 10 |
| Had a Double-Double | - | - |
| Had Multiple Assists | 5 | 7 |
| Had Multiple Steals | 1 | 3 |
| Had Multiple Blocks | 5 | 5 |



3 SEAN PEDULLA

FRESHMAN Guard | 6-1 | 190 | Sports Media and Analytics
Edmond, Oklahoma | Edmond Memorial



SEASON/CAREER BESTS

POINTS

Season 20 at Florida State (1/29/22)
Career 20 at Florida State (1/29/22)

REBOUNDS

Season 3 vs. Pitt (2/7/22)
Career 3 vs. Pitt (2/7/22)

ASSISTS

Season 7 vs. Pitt (2/7/22)
Career 7 vs. Pitt (2/7/22)

BLOCKS

Season 1 vs. Virginia (2/14/22)
Career 1 vs. Virginia (2/14/22)

STEALS

Season 2 vs. Saint Francis (11/18/21)
Career 2 vs. Saint Francis (11/18/21)

MINUTES

Season 23 at Florida State (1/29/22)
Career 23 at Florida State (1/29/22)

FIELD GOALS MADE

Season 7 at Florida State (1/29/22)
Career 7 at Florida State (1/29/22)

FIELD GOALS ATTEMPTED

Season 11 at Florida State (1/29/22)
Career 11 at Florida State (1/29/22)

3-PT. FIELD GOALS MADE

Season 6 at Florida State (1/29/22)
Career 6 at Florida State (1/29/22)

3-PT. FIELD GOALS ATTEMPTED

Season 7 at Florida State (1/29/22)
Career 7 at Florida State (1/29/22)

FREE THROWS MADE

Season 2 (2x), last at NC State (1/19/22)
Career 2 (2x), last at NC State (1/19/22)

FREE THROWS ATTEMPTED

Season 2 (4x), last vs. Miami (1/26/22)
Career 2 (4x), last vs. Miami (1/26/22)

CAREER STATS

| | GP-GS | MIN | AVG | FG-FGA | FG% | 3FG-FGA | 3FG% | FT-FTA | FT% | OFF-DEF-TOT | AVG | PF-FO | AST | TO | BLK | STL | PTS | AVG |
|--------------|-------------|------------|-------------|--------------|-------------|--------------|-------------|------------|-------------|----------------|------------|-------------|-----------|-----------|----------|-----------|------------|------------|
| 2021-22 | 27-0 | 317 | 11.7 | 39-83 | .470 | 23-42 | .548 | 6-9 | .667 | 3-25-28 | 1.0 | 35-2 | 40 | 22 | 1 | 13 | 107 | 4.0 |
| TOTAL | 27-0 | 317 | 11.7 | 39-83 | .470 | 23-42 | .548 | 6-9 | .667 | 3-25-28 | 1.0 | 35-2 | 40 | 22 | 1 | 13 | 107 | 4.0 |

- Will contribute minutes at point guard
- Solid sharpshooter from downtown
- Guided Edmond Memorial to three state tournaments.
- Two-time all-state selection and COAC Offensive Player of the Year that averaged 17.6 points a game as a senior
- Rated the 165th-best prospect in the 2021 class on 247Sports.
- Tabbed the second-best player in the state of Oklahoma and the 25th-best point guard nationally, according to 247Sports.
- Chose the Hokies over Minnesota and Oklahoma State.

Last name pronounced: puh-DOOL-uh

2021-22 GAME-BY-GAME STATS

| OPPONENT | DATE | ST | MIN | FG-FGA | PCT | 3FG-FGA | PCT | FT-FTA | PCT | OFF | DEF | TOT | PF | A | T/O | BLK | STL | PTS |
|---------------------|----------|----|-----|--------|-------|---------|-------|--------|-------|-----|-----|-----|----|---|-----|-----|-----|-----|
| Maine | 11/9/21 | | 11 | 1-4 | .250 | 1-2 | .500 | 0-0 | .000 | 1 | 1 | 2 | 1 | 1 | 1 | 0 | 0 | 3 |
| at Navy | 11/12/21 | | 7 | 0-0 | .000 | 0-0 | .000 | 0-0 | .000 | 0 | 1 | 1 | 0 | 1 | 0 | 0 | 0 | 0 |
| Radford | 11/15/21 | | 8 | 2-2 | 1.000 | 1-1 | 1.000 | 0-0 | .000 | 0 | 1 | 1 | 0 | 0 | 0 | 0 | 1 | 5 |
| St. Francis (Pa.) | 11/18/21 | | 11 | 1-2 | .500 | 1-1 | 1.000 | 0-0 | .000 | 0 | 2 | 2 | 0 | 2 | 0 | 0 | 2 | 3 |
| Merrimack | 11/21/21 | | 14 | 1-2 | .500 | 1-2 | .500 | 0-0 | .000 | 0 | 1 | 1 | 2 | 4 | 1 | 0 | 0 | 3 |
| vs. Memphis | 11/24/21 | | 1 | 0-0 | .000 | 0-0 | .000 | 0-0 | .000 | 0 | 0 | 0 | 0 | 0 | 0 | 0 | 0 | 0 |
| vs. Xavier | 11/26/21 | | 10 | 2-3 | .667 | 1-1 | 1.000 | 1-2 | .500 | 1 | 0 | 1 | 0 | 0 | 0 | 0 | 1 | 6 |
| at Maryland | 12/1/21 | | 3 | 0-2 | .000 | 0-1 | .000 | 0-0 | .000 | 0 | 0 | 0 | 1 | 0 | 0 | 0 | 1 | 0 |
| Wake Forest | 12/4/21 | | 5 | 0-1 | .000 | 0-1 | .000 | 0-0 | .000 | 0 | 0 | 0 | 0 | 0 | 0 | 0 | 0 | 0 |
| Cornell | 12/8/21 | | 20 | 4-8 | .500 | 3-4 | .750 | 0-0 | .000 | 0 | 1 | 1 | 1 | 1 | 2 | 0 | 1 | 11 |
| at Dayton | 12/12/21 | | 11 | 1-2 | .500 | 1-1 | 1.000 | 2-2 | 1.000 | 0 | 2 | 2 | 2 | 0 | 1 | 0 | 1 | 5 |
| vs. St. Bonaventure | 12/17/21 | | 15 | 2-2 | 1.000 | 1-1 | 1.000 | 0-0 | .000 | 0 | 0 | 0 | 5 | 2 | 1 | 0 | 1 | 5 |
| at Duke | 12/22/21 | | 8 | 0-1 | .000 | 0-0 | .000 | 0-0 | .000 | 0 | 1 | 0 | 0 | 2 | 2 | 0 | 0 | 0 |
| NC State | 1/4/22 | | 12 | 1-2 | .500 | 0-1 | .000 | 0-0 | .000 | 1 | 0 | 1 | 0 | 3 | 0 | 0 | 0 | 2 |
| at Virginia | 1/12/22 | | 2 | 0-1 | .000 | 0-0 | .000 | 0-0 | .000 | 0 | 1 | 1 | 1 | 0 | 1 | 0 | 0 | 0 |
| Notre Dame | 1/15/22 | | 6 | 0-1 | .000 | 0-0 | .000 | 0-0 | .000 | 0 | 0 | 0 | 4 | 0 | 0 | 0 | 0 | 0 |
| at NC State | 1/19/22 | | 11 | 2-4 | .500 | 1-2 | .500 | 2-2 | 1.000 | 0 | 1 | 1 | 1 | 1 | 1 | 0 | 0 | 7 |
| at Boston College | 1/22/22 | | 18 | 1-3 | .333 | 0-0 | .000 | 0-0 | .000 | 0 | 2 | 2 | 1 | 3 | 0 | 0 | 1 | 2 |
| at North Carolina | 1/24/22 | | 16 | 2-5 | .400 | 0-2 | .000 | 0-0 | .000 | 0 | 1 | 1 | 3 | 4 | 0 | 0 | 0 | 4 |
| Miami | 1/26/22 | | 14 | 1-4 | .250 | 1-1 | 1.000 | 1-2 | .500 | 0 | 2 | 2 | 1 | 1 | 4 | 0 | 0 | 4 |
| at Florida State | 1/29/22 | | 23 | 7-11 | .636 | 6-7 | .857 | 0-0 | .000 | 0 | 2 | 0 | 0 | 3 | 2 | 0 | 1 | 20 |
| Georgia Tech | 2/2/22 | | 10 | 1-1 | 1.000 | 1-1 | 1.000 | 0-0 | .000 | 0 | 1 | 1 | 0 | 0 | 2 | 0 | 1 | 3 |
| at Pittsburgh | 2/5/22 | | 12 | 2-2 | 1.000 | 1-1 | 1.000 | 0-0 | .000 | 0 | 2 | 2 | 0 | 2 | 2 | 0 | 0 | 5 |
| Pittsburgh | 2/7/22 | | 21 | 2-6 | .333 | 2-5 | .400 | 0-1 | .000 | 0 | 3 | 3 | 2 | 7 | 0 | 0 | 0 | 6 |
| Syracuse | 2/12/22 | | 19 | 1-5 | .200 | 1-4 | .250 | 0-0 | .000 | 0 | 0 | 0 | 2 | 2 | 1 | 0 | 1 | 3 |
| Virginia | 2/14/22 | | 12 | 2-3 | .667 | 0-1 | .000 | 0-0 | .000 | 0 | 0 | 0 | 3 | 1 | 1 | 1 | 1 | 4 |
| North Carolina | 2/19/22 | | 17 | 3-6 | .500 | 0-2 | .000 | 0-0 | .000 | 0 | 2 | 2 | 5 | 0 | 0 | 0 | 0 | 6 |
| at Georgia Tech | 2/23/22 | | | | | | | | | | | | | | | | | |
| at Miami | 2/26/22 | | | | | | | | | | | | | | | | | |
| Louisville | 3/1/22 | | | | | | | | | | | | | | | | | |
| at Clemson | 3/5/22 | | | | | | | | | | | | | | | | | |

PRODUCTION TRACKER

| | This Season |
|----------------------|-------------|
| Scored 10+ Points | 2 |
| Scored 20+ Points | 1 |
| Led Tech in Scoring | - |
| Made 3+ 3FGs | 2 |
| Led Tech in 3FGM | 1 |
| Shot over 40% from 3 | 14 |
| Had a Double-Double | - |
| Had Multiple Assists | 11 |
| Had Multiple Steals | 1 |



4 NAHIEM ALLEYNE

JUNIOR Guard | 6-4 | 195 | Human Development
Buford, Georgia | Mountain View



SEASON/CAREER BESTS

POINTS

Season 22 vs. Notre Dame (1/15/22)
Career 28 vs. Florida (3/19/21)

REBOUNDS

Season 7 vs. Maine (11/9/21)
Career 9 at Notre Dame (1/27/21)

ASSISTS

Season 4 (3x), last at Maryland (12/1/21)
Career 5 (2x), last vs. Wake Forest (2/27/21)

BLOCKS

Season 1 at Virginia (1/12/22)
Career 2 vs. Delaware State (11/20/19)

STEALS

Season 2 (3x), last vs. UNC (2/19/22)
Career 3 at Louisville (1/6/21)

MINUTES

Season 39 at Dayton (12/12/21)
Career 39 at Dayton (12/12/21)

FIELD GOALS MADE

Season 8 vs. Notre Dame (1/15/22)
Career 8 (2x), last vs. Notre Dame (1/15/22)

FIELD GOALS ATTEMPTED

Season 16 vs. Xavier (11/26/21)
Career 18 vs. Florida (3/19/21)

3-PT. FIELD GOALS MADE

Season 4 (2x), last at Pitt (2/5/22)
Career 5 (4x), last at Syracuse (1/23/21)

3-PT. FIELD GOALS ATTEMPTED

Season 9 at NC State (1/19/22)
Career 10 (3x), last vs. Florida (3/19/21)

FREE THROWS MADE

Season 10 vs. Memphis (11/24/21)
Career 10 vs. Memphis (11/24/21)

FREE THROWS ATTEMPTED

Season 11 vs. Memphis (11/24/21)
Career 11 (2x), last vs. Memphis (11/24/21)

CAREER STATS

| | GP-GS | MIN | AVG | FG-FGA | FG% | 3FG-FGA | 3FG% | FT-FTA | FT% | OFF-DEF-TOT | AVG | PF-FO | AST | TO | BLK | STL | PTS | AVG |
|--------------|--------------|-------------|-------------|----------------|-------------|----------------|-------------|----------------|-------------|-------------------|------------|--------------|------------|-----------|----------|-----------|------------|------------|
| 2019-20 | 32-27 | 832 | 26.0 | 92-237 | .388 | 49-126 | .389 | 48-63 | .762 | 6-69-75 | 2.3 | 51-1 | 46 | 27 | 6 | 12 | 281 | 8.8 |
| 2020-21 | 22-21 | 623 | 28.3 | 78-199 | .392 | 42-103 | .408 | 46-57 | .807 | 4-54-58 | 2.6 | 47-0 | 37 | 33 | 2 | 15 | 244 | 11.1 |
| 2021-22 | 27-27 | 848 | 31.4 | 91-250 | .364 | 49-133 | .368 | 45-52 | .865 | 2-75-77 | 2.9 | 39-0 | 45 | 36 | 1 | 14 | 276 | 10.2 |
| TOTAL | 81-75 | 2305 | 28.5 | 261-686 | .380 | 140-362 | .387 | 139-172 | .808 | 12-198-210 | 2.6 | 137-1 | 128 | 96 | 9 | 41 | 801 | 9.9 |

- Named to NIT Season Tip-Off all-tournament team. *Name pronounced: nah-HEEM ah-LEAN*
- One of Tech's top threats from three.
- Had seven games of hitting three or more 3FGs during the 2020-21 season.
- Reached double-figure scoring 13 times as a sophomore.
- Made the game-tying 3-pointer to send the Florida (3/19) game into overtime in the first round of the 2021 NCAA Tournament.
- Started 21 of 22 games in 2020-21.
- Shot 40.8 percent from three last season, which was second on the team.
- Two-time ACC Men's Basketball All-Academic Team honoree.
- Averaged 17.2 points per game and made 63 three-pointers in the 2018-19 season at Mountain View.
- A three-star recruit by 247 Sports that was ranked as the 21st-best player in the state of Georgia.
- Born in Long Island, New York; family moved to Georgia when he was in middle school.
- Into anime, and in his opinion, J. Cole is the best rapper of all-time - it's not up for debate.

2021-22 GAME-BY-GAME STATS

| OPPONENT | DATE | ST | MIN | FG-FGA | PCT | 3FG-FGA | PCT | FT-FTA | PCT | OFF | DEF | TOT | PF | A | T/O | BLK | STL | PTS |
|---------------------|----------|----|-----|--------|------|---------|------|--------|-------|-----|-----|-----|----|---|-----|-----|-----|-----|
| Maine | 11/9/21 | * | 29 | 5-10 | .500 | 3-6 | .500 | 0-0 | .000 | 0 | 7 | 7 | 0 | 4 | 2 | 0 | 1 | 13 |
| at Navy | 11/12/21 | * | 31 | 2-9 | .222 | 1-4 | .250 | 3-3 | 1.000 | 0 | 0 | 0 | 2 | 3 | 3 | 0 | 0 | 8 |
| Radford | 11/15/21 | * | 32 | 0-6 | .000 | 0-2 | .000 | 2-2 | 1.000 | 0 | 4 | 4 | 2 | 3 | 4 | 0 | 1 | 2 |
| St. Francis (Pa.) | 11/18/21 | * | 30 | 7-10 | .700 | 1-2 | .500 | 3-3 | 1.000 | 0 | 4 | 4 | 0 | 2 | 0 | 0 | 1 | 18 |
| Merrimack | 11/21/21 | * | 31 | 4-9 | .444 | 2-4 | .500 | 2-2 | 1.000 | 0 | 3 | 3 | 1 | 1 | 2 | 0 | 0 | 12 |
| vs. Memphis | 11/24/21 | * | 36 | 4-14 | .286 | 3-7 | .429 | 10-11 | .909 | 0 | 4 | 4 | 4 | 4 | 2 | 0 | 1 | 21 |
| vs. Xavier | 11/26/21 | * | 38 | 7-16 | .438 | 3-7 | .429 | 1-1 | 1.000 | 0 | 5 | 5 | 1 | 3 | 0 | 0 | 0 | 18 |
| at Maryland | 12/1/21 | * | 37 | 3-11 | .273 | 2-3 | .667 | 0-0 | .000 | 0 | 4 | 4 | 2 | 4 | 1 | 0 | 0 | 8 |
| Wake Forest | 12/4/21 | * | 34 | 1-7 | .143 | 1-5 | .200 | 4-4 | 1.000 | 0 | 3 | 3 | 0 | 1 | 3 | 0 | 0 | 7 |
| Cornell | 12/8/21 | * | 30 | 5-11 | .455 | 3-6 | .500 | 0-0 | .000 | 0 | 1 | 1 | 0 | 3 | 1 | 0 | 1 | 13 |
| at Dayton | 12/12/21 | * | 39 | 1-10 | .100 | 0-4 | .000 | 0-0 | .000 | 0 | 2 | 2 | 0 | 1 | 2 | 0 | 1 | 2 |
| vs. St. Bonaventure | 12/17/21 | * | 30 | 3-10 | .300 | 2-8 | .250 | 1-2 | .500 | 0 | 3 | 3 | 0 | 1 | 1 | 0 | 0 | 9 |
| at Duke | 12/22/21 | * | 28 | 0-4 | .000 | 0-3 | .000 | 0-0 | .000 | 0 | 4 | 4 | 2 | 2 | 2 | 0 | 0 | 0 |
| NC State | 1/4/22 | * | 31 | 2-11 | .182 | 1-7 | .143 | 4-4 | 1.000 | 0 | 2 | 2 | 1 | 0 | 0 | 0 | 0 | 9 |
| at Virginia | 1/12/22 | * | 33 | 2-5 | .400 | 2-3 | .667 | 0-0 | .000 | 0 | 3 | 3 | 4 | 1 | 0 | 1 | 1 | 6 |
| Notre Dame | 1/15/22 | * | 38 | 8-10 | .800 | 4-5 | .800 | 2-2 | 1.000 | 0 | 2 | 2 | 0 | 3 | 2 | 0 | 0 | 22 |
| at NC State | 1/19/22 | * | 32 | 3-14 | .214 | 2-9 | .222 | 1-2 | .500 | 0 | 6 | 6 | 2 | 0 | 5 | 0 | 0 | 9 |
| at Boston College | 1/22/22 | * | 30 | 3-10 | .300 | 2-6 | .333 | 2-2 | 1.000 | 0 | 2 | 2 | 2 | 1 | 1 | 0 | 1 | 10 |
| at North Carolina | 1/24/22 | * | 37 | 4-8 | .500 | 2-4 | .500 | 0-0 | .000 | 0 | 5 | 5 | 3 | 0 | 1 | 0 | 0 | 10 |
| Miami | 1/26/22 | * | 29 | 4-9 | .444 | 3-5 | .600 | 2-2 | 1.000 | 1 | 1 | 2 | 1 | 0 | 1 | 0 | 0 | 13 |
| at Florida State | 1/29/22 | * | 19 | 2-6 | .333 | 1-3 | .333 | 0-0 | .000 | 0 | 1 | 1 | 2 | 1 | 2 | 0 | 0 | 5 |
| Georgia Tech | 2/2/22 | * | 26 | 2-7 | .286 | 1-4 | .250 | 0-0 | .000 | 0 | 0 | 0 | 3 | 2 | 1 | 0 | 2 | 5 |
| at Pittsburgh | 2/5/22 | * | 33 | 5-8 | .625 | 4-7 | .571 | 0-1 | .000 | 1 | 3 | 4 | 3 | 1 | 0 | 0 | 2 | 14 |
| Pittsburgh | 2/7/22 | * | 27 | 4-8 | .500 | 3-5 | .600 | 0-0 | .000 | 0 | 1 | 1 | 2 | 2 | 0 | 0 | 0 | 11 |
| Syracuse | 2/12/22 | * | 31 | 4-8 | .500 | 1-4 | .250 | 2-2 | 1.000 | 0 | 2 | 2 | 0 | 1 | 0 | 0 | 0 | 11 |
| Virginia | 2/14/22 | * | 30 | 2-6 | .333 | 1-4 | .250 | 6-8 | .750 | 0 | 3 | 3 | 2 | 1 | 0 | 0 | 0 | 11 |
| North Carolina | 2/19/22 | * | 27 | 4-13 | .308 | 1-6 | .167 | 0-1 | .000 | 0 | 0 | 0 | 0 | 0 | 0 | 0 | 2 | 9 |
| at Georgia Tech | 2/23/22 | | | | | | | | | | | | | | | | | |
| at Miami | 2/26/22 | | | | | | | | | | | | | | | | | |
| Louisville | 3/1/22 | | | | | | | | | | | | | | | | | |
| at Clemson | 3/5/22 | | | | | | | | | | | | | | | | | |

PRODUCTION TRACKER

| | This Season | Career |
|----------------------|-------------|--------|
| Scored 10+ Points | 14 | 39 |
| Scored 20+ Points | 2 | 7 |
| Led Tech in Scoring | 3 | 12 |
| Made 3+ 3FGs | 8 | 23 |
| Led Tech in 3FGM | 10 | 23 |
| Shot over 40% from 3 | 13 | 39 |
| Had a Double-Double | - | - |
| Had Multiple Assists | 12 | 34 |
| Had Multiple Steals | 3 | 7 |



5 STORM MURPHY

GRADUATE STUDENT Guard | 6-0 | 185 | Leadership Studies
Middleton, Wisconsin | Wofford



SEASON/CAREER BESTS

POINTS

Season 20 at Pitt (2/5/22)
Career 28 vs. Western Carolina (1/23/21)

REBOUNDS

Season 6 at Navy (11/12/21)
Career 8 vs. South Florida (12/12/20)

ASSISTS

Season 5 (3x), last at Florida St. (1/29/22)
Career 11 vs. Samford (1/2/21)

BLOCKS

Season -
Career 1 (3x), last at Samford (3/2/19)

STEALS

Season 2 (2x), last at BC (1/22/22)
Career 4 vs. Mercer (3/3/18)

MINUTES

Season 39 vs. Memphis (11/24/21)
Career 40 at UNC Greensboro (2/19/20)

FIELD GOALS MADE

Season 7 (2x), last at Pitt (2/5/22)
Career 10 vs. Western Carolina (1/23/21)

FIELD GOALS ATTEMPTED

Season 10 (4x), last at Pitt (2/5/22)
Career 19 at Chattanooga (1/16/21)

3-PT. FIELD GOALS MADE

Season 4 (4x), last vs. Ga. Tech (2/2/22)
Career 5 (6x), last at VMI (1/13/21)

3-PT. FIELD GOALS ATTEMPTED

Season 7 (2x), last vs. Notre Dame (1/15/22)
Career 10 (6x), last vs. VMI (2/3/21)

FREE THROWS MADE

Season 3 at Pitt (2/5/22)
Career 8 (3x), last vs. The Citadel (2/17/21)

FREE THROWS ATTEMPTED

Season 4 at Pitt (2/5/22)
Career 10 vs. The Citadel (2/17/21)

CAREER STATS

| | GP-GS | MIN | AVG | FG-FGA | FG% | 3FG-FGA | 3FG% | FT-FTA | FT% | OFF-DEF-TOT | AVG | PF-FO | AST | TO | BLK | STL | PTS | AVG |
|--------------|----------------|-------------|-------------|-----------------|-------------|----------------|-------------|----------------|-------------|-------------------|------------|--------------|------------|------------|----------|------------|-------------|-------------|
| 2017-18 | 34-29 | 932 | 27.4 | 70-160 | .438 | 41-110 | .373 | 32-38 | .842 | 7-68-75 | 2.2 | 44-0 | 135 | 56 | 1 | 30 | 213 | 6.3 |
| 2018-19 | 34-33 | 890 | 26.2 | 98-191 | .513 | 55-106 | .519 | 27-32 | .844 | 4-58-66 | 1.9 | 53-0 | 109 | 41 | 3 | 27 | 273 | 8.0 |
| 2019-20 | 34-34 | 1071 | 31.5 | 147-318 | .462 | 64-152 | .421 | 45-52 | .865 | 10-80-90 | 2.6 | 56-1 | 121 | 75 | 1 | 25 | 403 | 11.9 |
| 2020-21 | 24-24 | 830 | 34.6 | 143-304 | .470 | 70-175 | .400 | 70-83 | .843 | 14-64-78 | 3.3 | 29-0 | 104 | 65 | - | 23 | 426 | 17.8 |
| 2021-22 | 27-27 | 745 | 27.6 | 82-187 | .439 | 42-117 | .359 | 13-19 | .684 | 7-43-50 | 1.9 | 44-0 | 73 | 43 | 0 | 12 | 219 | 8.1 |
| TOTAL | 153-147 | 4466 | 29.2 | 540-1160 | .466 | 272-660 | .412 | 187-224 | .835 | 42-313-359 | 2.3 | 226-1 | 540 | 279 | 5 | 120 | 1534 | 10.0 |

- Consummate point guard with four years of college experience.
- First-Team All-SoCon and named to SoCon All-Tournament Team last season.
- Averaged 17.8 points, 3.3 rebounds and 4.3 assists as a senior at Wofford - one of only 11 players to average that stat line or better nationally.
- NABC All-District 21 First Team selection who was featured on the Lou Henson Award Mid-Season Watch List.
- Started all 24 games in 2020-21.
- Tallied double figures in 21 of 24 contests, including 10 20-point performances, and dished over five assists on eight occasions.
- Graduated from Wofford with 1,315 career points, which rank 24th all-time in program history.

2021-22 GAME-BY-GAME STATS

| OPPONENT | DATE | ST | MIN | FG-FGA | PCT | 3FG-FGA | PCT | FT-FTA | PCT | OFF | DEF | TOT | PF | A | T/O | BLK | STL | PTS |
|---------------------|----------|----|-----|--------|------|---------|------|--------|-------|-----|-----|-----|----|---|-----|-----|-----|-----|
| Maine | 11/9/21 | * | 26 | 2-7 | .286 | 1-4 | .250 | 0-0 | .000 | 0 | 3 | 3 | 1 | 2 | 0 | 0 | 1 | 5 |
| at Navy | 11/12/21 | * | 32 | 4-9 | .444 | 1-5 | .200 | 2-3 | .667 | 0 | 6 | 6 | 2 | 1 | 2 | 0 | 0 | 11 |
| Radford | 11/15/21 | * | 29 | 6-7 | .857 | 4-5 | .800 | 1-2 | .500 | 0 | 1 | 1 | 0 | 3 | 3 | 0 | 1 | 17 |
| St. Francis (Pa.) | 11/18/21 | * | 29 | 2-6 | .333 | 2-4 | .500 | 1-2 | .500 | 0 | 1 | 1 | 2 | 3 | 0 | 0 | 0 | 7 |
| Merrimack | 11/21/21 | * | 24 | 6-8 | .750 | 2-4 | .500 | 0-0 | .000 | 0 | 0 | 0 | 2 | 1 | 3 | 0 | 1 | 14 |
| vs. Memphis | 11/24/21 | * | 39 | 2-8 | .250 | 0-3 | .000 | 1-2 | .500 | 0 | 1 | 1 | 3 | 2 | 6 | 0 | 0 | 5 |
| vs. Xavier | 11/26/21 | * | 18 | 0-5 | .000 | 0-3 | .000 | 0-0 | .000 | 0 | 1 | 1 | 4 | 0 | 1 | 0 | 1 | 0 |
| at Maryland | 12/1/21 | * | 32 | 0-4 | .000 | 0-2 | .000 | 0-0 | .000 | 0 | 2 | 2 | 2 | 4 | 1 | 0 | 0 | 0 |
| Wake Forest | 12/4/21 | * | 34 | 3-7 | .429 | 1-4 | .250 | 0-0 | .000 | 0 | 0 | 0 | 1 | 3 | 0 | 0 | 0 | 7 |
| Cornell | 12/8/21 | * | 20 | 3-5 | .600 | 1-3 | .333 | 0-0 | .000 | 0 | 1 | 1 | 1 | 4 | 2 | 0 | 0 | 7 |
| at Dayton | 12/12/21 | * | 26 | 3-6 | .500 | 2-4 | .500 | 0-0 | .000 | 0 | 2 | 2 | 2 | 5 | 3 | 0 | 0 | 8 |
| vs. St. Bonaventure | 12/17/21 | * | 24 | 7-10 | .700 | 4-7 | .571 | 0-0 | .000 | 1 | 1 | 2 | 0 | 3 | 1 | 0 | 1 | 18 |
| at Duke | 12/22/21 | * | 35 | 3-8 | .375 | 2-5 | .400 | 0-0 | .000 | 0 | 0 | 0 | 2 | 4 | 1 | 0 | 0 | 8 |
| NC State | 1/4/22 | * | 28 | 5-8 | .625 | 2-3 | .667 | 2-2 | 1.000 | 0 | 1 | 1 | 1 | 5 | 1 | 0 | 0 | 14 |
| at Virginia | 1/12/22 | * | 38 | 4-10 | .400 | 2-7 | .286 | 0-0 | .000 | 2 | 1 | 3 | 1 | 2 | 2 | 0 | 0 | 10 |
| Notre Dame | 1/15/22 | * | 33 | 4-7 | .571 | 4-7 | .571 | 0-0 | .000 | 1 | 3 | 4 | 3 | 2 | 3 | 0 | 0 | 12 |
| at NC State | 1/19/22 | * | 30 | 2-8 | .250 | 1-6 | .167 | 0-0 | .000 | 1 | 1 | 2 | 3 | 3 | 2 | 0 | 2 | 5 |
| at Boston College | 1/22/22 | * | 30 | 3-8 | .375 | 0-4 | .000 | 0-0 | .000 | 1 | 1 | 2 | 1 | 1 | 0 | 0 | 2 | 6 |
| at North Carolina | 1/24/22 | * | 26 | 1-4 | .250 | 0-1 | .000 | 0-0 | .000 | 0 | 0 | 0 | 4 | 4 | 2 | 0 | 0 | 2 |
| Miami | 1/26/22 | * | 26 | 1-4 | .250 | 1-4 | .250 | 0-0 | .000 | 0 | 3 | 3 | 0 | 1 | 3 | 0 | 0 | 3 |
| at Florida State | 1/29/22 | * | 21 | 3-4 | .750 | 1-2 | .500 | 0-0 | .000 | 0 | 2 | 2 | 0 | 5 | 1 | 0 | 0 | 7 |
| Georgia Tech | 2/2/22 | * | 32 | 6-10 | .600 | 4-6 | .667 | 2-2 | 1.000 | 0 | 3 | 3 | 1 | 3 | 2 | 0 | 1 | 18 |
| at Pittsburgh | 2/5/22 | * | 28 | 7-10 | .700 | 3-6 | .500 | 3-4 | .750 | 0 | 3 | 3 | 1 | 4 | 2 | 0 | 1 | 20 |
| Pittsburgh | 2/7/22 | * | 19 | 2-8 | .250 | 2-6 | .333 | 0-0 | .000 | 1 | 0 | 1 | 1 | 1 | 1 | 0 | 1 | 6 |
| Syracuse | 2/12/22 | * | 14 | 0-4 | .000 | 0-4 | .000 | 0-0 | .000 | 0 | 2 | 2 | 1 | 1 | 0 | 0 | 0 | 0 |
| Virginia | 2/14/22 | * | 28 | 2-6 | .333 | 2-5 | .400 | 1-2 | .500 | 0 | 1 | 1 | 2 | 2 | 1 | 0 | 0 | 7 |
| North Carolina | 2/19/22 | * | 24 | 1-6 | .167 | 0-3 | .000 | 0-0 | .000 | 0 | 3 | 3 | 3 | 4 | 0 | 0 | 0 | 2 |
| at Georgia Tech | 2/23/22 | | | | | | | | | | | | | | | | | |
| at Miami | 2/26/22 | | | | | | | | | | | | | | | | | |
| Louisville | 3/1/22 | | | | | | | | | | | | | | | | | |
| at Clemson | 3/5/22 | | | | | | | | | | | | | | | | | |

PRODUCTION TRACKER

| | This Season | Career |
|----------------------|-------------|--------|
| Scored 10+ Points | 9 | 68 |
| Scored 20+ Points | 1 | 13 |
| Led Tech in Scoring | 3 | 3 |
| Made 3+ 3FGs | 5 | 38 |
| Led Tech in 3FGM | 8 | 8 |
| Shot over 40% from 3 | 12 | 83 |
| Had a Double-Double | - | 1 |
| Had 5+ Assists | 3 | 38 |
| Had Multiple Steals | 2 | 25 |



10 CAMDEN JOHNSON

FRESHMAN Guard | 6-1 | 175 | Business, Undecided
Waxhaw, North Carolina | Metrolina Christian Academy



- Recruited as a preferred walk-on.
- Averaged 14 points, 6.6 rebounds, 3.2 assists and 2.3 steals per game his senior season at Metrolina.
- Parents, Joey and Cindy Johnson, both attended Virginia Tech.

SEASON/CAREER BESTS

POINTS

Season 3 vs. Merrimack (11/21/21)
Career 3 vs. Merrimack (11/21/21)

REBOUNDS

Season 1 (2x), last vs. Pitt (2/7/22)
Career 1 (2x), last vs. Pitt (2/7/22)

ASSISTS

Season 1 vs. Saint Francis (11/18/21)
Career 1 vs. Saint Francis (11/18/21)

BLOCKS

Season -
Career -

STEALS

Season 1 vs. Merrimack (11/21/21)
Career 1 vs. Merrimack (11/21/21)

MINUTES

Season 3 (2x), last vs. St. Bona. (12/17/21)
Career 3 (2x), last vs. St. Bona. (12/17/21)

FIELD GOALS MADE

Season 1 vs. Merrimack (11/21/21)
Career 1 vs. Merrimack (11/21/21)

FIELD GOALS ATTEMPTED

Season 1 (2x), last vs. St. Bona. (12/17/21)
Career 1 (2x), last vs. St. Bona. (12/17/21)

3-PT. FIELD GOALS MADE

Season 1 vs. Merrimack (11/21/21)
Career 1 vs. Merrimack (11/21/21)

3-PT. FIELD GOALS ATTEMPTED

Season 1 (2x), last vs. St. Bona. (12/17/21)
Career 1 (2x), last vs. St. Bona. (12/17/21)

FREE THROWS MADE

Season -
Career -

FREE THROWS ATTEMPTED

Season -
Career -

CAREER STATS

| | GP-GS | MIN | AVG | FG-FGA | FG% | 3FG-FGA | 3FG% | FT-FTA | FT% | OFF-DEF-TOT | AVG | PF-FO | AST | TO | BLK | STL | PTS | AVG |
|--------------|------------|-----------|------------|------------|-------------|------------|-------------|------------|-------------|--------------|------------|------------|----------|----------|----------|----------|----------|------------|
| 2021-22 | 7-0 | 14 | 2.0 | 1-2 | .500 | 1-2 | .500 | 0-0 | .000 | 0-2-2 | 0.3 | 1-0 | 1 | 0 | 0 | 1 | 3 | 0.4 |
| TOTAL | 7-0 | 14 | 2.0 | 1-2 | .500 | 1-2 | .500 | 0-0 | .000 | 0-2-2 | 0.3 | 1-0 | 1 | 0 | 0 | 1 | 3 | 0.4 |

2021-22 GAME-BY-GAME STATS

| OPPONENT | DATE | ST | MIN | FG-FGA | PCT | 3FG-FGA | PCT | FT-FTA | PCT | OFF | DEF | TOT | PF | A | T/O | BLK | STL | PTS |
|---------------------|----------|----|-----|--------|-------|---------|-------|--------|------|-----|-----|-----|----|---|-----|-----|-----|-----|
| Maine | 11/9/21 | | 2 | 0-0 | .000 | 0-0 | .000 | 0-0 | .000 | 0 | 0 | 0 | 0 | 0 | 0 | 0 | 0 | 0 |
| at Navy | 11/12/21 | | | | | | | | | | | | | | | | | |
| Radford | 11/15/21 | | 1 | 0-0 | .000 | 0-0 | .000 | 0-0 | .000 | 0 | 0 | 0 | 0 | 0 | 0 | 0 | 0 | 0 |
| St. Francis (Pa.) | 11/18/21 | | 3 | 0-0 | .000 | 0-0 | .000 | 0-0 | .000 | 0 | 0 | 0 | 0 | 1 | 0 | 0 | 0 | 0 |
| Merrimack | 11/21/21 | | 2 | 1-1 | 1.000 | 1-1 | 1.000 | 0-0 | .000 | 0 | 1 | 1 | 0 | 0 | 0 | 0 | 1 | 3 |
| vs. Memphis | 11/24/21 | | | | | | | | | | | | | | | | | |
| vs. Xavier | 11/26/21 | | | | | | | | | | | | | | | | | |
| at Maryland | 12/1/21 | | | | | | | | | | | | | | | | | |
| Wake Forest | 12/4/21 | | | | | | | | | | | | | | | | | |
| Cornell | 12/8/21 | | 2 | 0-0 | .000 | 0-0 | .000 | 0-0 | .000 | 0 | 0 | 0 | 0 | 0 | 0 | 0 | 0 | 0 |
| at Dayton | 12/12/21 | | | | | | | | | | | | | | | | | |
| vs. St. Bonaventure | 12/17/21 | | 3 | 0-1 | .000 | 0-1 | .000 | 0-0 | .000 | 0 | 0 | 0 | 1 | 0 | 0 | 0 | 0 | 0 |
| at Duke | 12/22/21 | | | | | | | | | | | | | | | | | |
| NC State | 1/4/22 | | | | | | | | | | | | | | | | | |
| at Virginia | 1/12/22 | | | | | | | | | | | | | | | | | |
| Notre Dame | 1/15/22 | | | | | | | | | | | | | | | | | |
| at NC State | 1/19/22 | | | | | | | | | | | | | | | | | |
| at Boston College | 1/22/22 | | | | | | | | | | | | | | | | | |
| at North Carolina | 1/24/22 | | | | | | | | | | | | | | | | | |
| Miami | 1/26/22 | | | | | | | | | | | | | | | | | |
| at Florida State | 1/29/22 | | | | | | | | | | | | | | | | | |
| Georgia Tech | 2/2/22 | | | | | | | | | | | | | | | | | |
| at Pittsburgh | 2/5/22 | | | | | | | | | | | | | | | | | |
| Pittsburgh | 2/7/22 | | 1 | 0-0 | .000 | 0-0 | .000 | 0-0 | .000 | 0 | 1 | 1 | 0 | 0 | 0 | 0 | 0 | 0 |
| Syracuse | 2/12/22 | | | | | | | | | | | | | | | | | |
| Virginia | 2/14/22 | | | | | | | | | | | | | | | | | |
| North Carolina | 2/19/22 | | | | | | | | | | | | | | | | | |
| at Georgia Tech | 2/23/22 | | | | | | | | | | | | | | | | | |
| at Miami | 2/26/22 | | | | | | | | | | | | | | | | | |
| Louisville | 3/1/22 | | | | | | | | | | | | | | | | | |
| at Clemson | 3/5/22 | | | | | | | | | | | | | | | | | |

PRODUCTION TRACKER

| | This Season |
|----------------------|-------------|
| Scored 5+ Points | - |
| Scored 10+ Points | - |
| Made Multiple 3FGs | - |
| Made 3+ 3FGs | - |
| Led Tech in 3FGM | - |
| Shot over 40% from 3 | 1 |
| Played 5+ Minutes | - |
| Had Multiple Assists | - |
| Had Multiple Steals | - |



11 JALEN HAYNES

FRESHMAN Forward | 6-8 | 250 | Human Development
Ft. Lauderdale, Florida | Montverde Academy



SEASON/CAREER BESTS

POINTS

Season 4 vs. Saint Francis (11/18/21)
Career 4 vs. Saint Francis (11/18/21)

REBOUNDS

Season 2 vs. Radford (11/15/21)
Career 2 vs. Radford (11/15/21)

ASSISTS

Season -
Career -

BLOCKS

Season -
Career -

STEALS

Season -
Career -

MINUTES

Season 5 vs. Maine (11/9/21)
Career 5 vs. Maine (11/9/21)

FIELD GOALS MADE

Season 2 vs. Saint Francis (11/18/21)
Career 2 vs. Saint Francis (11/18/21)

FIELD GOALS ATTEMPTED

Season 3 vs. Radford (11/15/21)
Career 3 vs. Radford (11/15/21)

3-PT. FIELD GOALS MADE

Season -
Career -

3-PT. FIELD GOALS ATTEMPTED

Season -
Career -

FREE THROWS MADE

Season 1 vs. St. Bonaventure (12/17/21)
Career 1 vs. St. Bonaventure (12/17/21)

FREE THROWS ATTEMPTED

Season 2 vs. St. Bonaventure (12/17/21)
Career 2 vs. St. Bonaventure (12/17/21)

CAREER STATS

| | GP-GS | MIN | AVG | FG-FGA | FG% | 3FG-FGA | 3FG% | FT-FTA | FT% | OFF-DEF-TOT | AVG | PF-FO | AST | TO | BLK | STL | PTS | AVG |
|--------------|------------|-----------|------------|------------|-------------|------------|-------------|------------|-------------|--------------|------------|------------|----------|----------|----------|----------|----------|------------|
| 2021-22 | 9-0 | 25 | 2.8 | 3-7 | .429 | 0-0 | .000 | 1-3 | .333 | 3-2-5 | 0.6 | 2-0 | 0 | 2 | 0 | 0 | 7 | 0.8 |
| TOTAL | 9-0 | 25 | 2.8 | 3-7 | .429 | 0-0 | .000 | 1-3 | .333 | 3-2-5 | 0.6 | 2-0 | 0 | 2 | 0 | 0 | 7 | 0.8 |

- Played a postgraduate season at Montverde Academy during the 2020-21 season for head coach Ben Wisniewski; averaged 20.2 points and 10.6 rebounds. *First name pronounced: JAY-lin*
- Before Montverde, played at Dillard High School for legendary head coach Darryl Burrows.
- At Dillard in 2019-20, averaged 18 points, 10 rebounds and two blocks, while leading the Panthers to a 24-8 record and to the state title game.
- Three-star recruit by 247Sports.
- Chose the Hokies over Mississippi State, Boston College and UCF.

2021-22 GAME-BY-GAME STATS

| OPPONENT | DATE | ST | MIN | FG-FGA | PCT | 3FG-FGA | PCT | FT-FTA | PCT | OFF | DEF | TOT | PF | A | T/O | BLK | STL | PTS |
|---------------------|----------|----|-----|--------|-------|---------|------|--------|------|-----|-----|-----|----|---|-----|-----|-----|-----|
| Maine | 11/9/21 | | 5 | 0-0 | .000 | 0-0 | .000 | 0-1 | .000 | 0 | 0 | 0 | 1 | 0 | 0 | 0 | 0 | 0 |
| at Navy | 11/12/21 | | 1 | 0-0 | .000 | 0-0 | .000 | 0-0 | .000 | 0 | 0 | 0 | 0 | 0 | 0 | 0 | 0 | 0 |
| Radford | 11/15/21 | | 4 | 0-3 | .000 | 0-0 | .000 | 0-0 | .000 | 1 | 1 | 2 | 0 | 0 | 0 | 0 | 0 | 0 |
| St. Francis (Pa.) | 11/18/21 | | 3 | 2-2 | 1.000 | 0-0 | .000 | 0-0 | .000 | 1 | 0 | 1 | 0 | 0 | 0 | 0 | 0 | 4 |
| Merrimack | 11/21/21 | | 2 | 0-0 | .000 | 0-0 | .000 | 0-0 | .000 | 0 | 0 | 0 | 0 | 0 | 1 | 0 | 0 | 0 |
| vs. Memphis | 11/24/21 | | | | | | | DNP | | | | | | | | | | |
| vs. Xavier | 11/26/21 | | | | | | | DNP | | | | | | | | | | |
| at Maryland | 12/1/21 | | | | | | | DNP | | | | | | | | | | |
| Wake Forest | 12/4/21 | | | | | | | DNP | | | | | | | | | | |
| Cornell | 12/8/21 | | 2 | 0-1 | .000 | 0-0 | .000 | 0-0 | .000 | 0 | 0 | 0 | 0 | 0 | 0 | 0 | 0 | 0 |
| at Dayton | 12/12/21 | | | | | | | DNP | | | | | | | | | | |
| vs. St. Bonaventure | 12/17/21 | | 5 | 1-1 | 1.000 | 0-0 | .000 | 1-2 | .500 | 1 | 0 | 1 | 0 | 0 | 1 | 0 | 0 | 3 |
| at Duke | 12/22/21 | | | | | | | DNP | | | | | | | | | | |
| NC State | 1/4/22 | | | | | | | DNP | | | | | | | | | | |
| at Virginia | 1/12/22 | | | | | | | DNP | | | | | | | | | | |
| Notre Dame | 1/15/22 | | | | | | | DNP | | | | | | | | | | |
| at NC State | 1/19/22 | | | | | | | DNP | | | | | | | | | | |
| at Boston College | 1/22/22 | | | | | | | DNP | | | | | | | | | | |
| at North Carolina | 1/24/22 | | 1 | 0-0 | .000 | 0-0 | .000 | 0-0 | .000 | 0 | 0 | 0 | 1 | 0 | 0 | 0 | 0 | 0 |
| Miami | 1/26/22 | | | | | | | DNP | | | | | | | | | | |
| at Florida State | 1/29/22 | | | | | | | DNP | | | | | | | | | | |
| Georgia Tech | 2/2/22 | | | | | | | DNP | | | | | | | | | | |
| at Pittsburgh | 2/5/22 | | | | | | | DNP | | | | | | | | | | |
| Pittsburgh | 2/7/22 | | 2 | 0-0 | .000 | 0-0 | .000 | 0-0 | .000 | 0 | 1 | 1 | 0 | 0 | 0 | 0 | 0 | 0 |
| Syracuse | 2/12/22 | | | | | | | DNP | | | | | | | | | | |
| Virginia | 2/14/22 | | | | | | | DNP | | | | | | | | | | |
| North Carolina | 2/19/22 | | | | | | | DNP | | | | | | | | | | |
| at Georgia Tech | 2/23/22 | | | | | | | DNP | | | | | | | | | | |
| at Miami | 2/26/22 | | | | | | | DNP | | | | | | | | | | |
| Louisville | 3/1/22 | | | | | | | DNP | | | | | | | | | | |
| at Clemson | 3/5/22 | | | | | | | DNP | | | | | | | | | | |

PRODUCTION TRACKER

| | This Season |
|------------------------------|-------------|
| Scored 10+ Points | - |
| Had 5+ Rebounds | - |
| Had Multiple Blocks | - |
| Led Tech in Blocks | - |
| Had Multiple Steals | - |
| Shot over 50% from the floor | 2 |
| Played 10+ Minutes | - |
| Shot 5+ Free Throws | - |
| Had Multiple Dunks | - |



13 DARIUS MADDOX

SOPHOMORE Guard | 6-5 | 185 | Sports Media and Analytics
Bowie, Maryland | Oak Hill Academy



SEASON/CAREER BESTS

POINTS

Season 14 vs. Cornell (12/8/21)
Career 14 vs. Cornell (12/8/21)

REBOUNDS

Season 4 vs. Cornell (12/8/21)
Career 4 vs. Cornell (12/8/21)

ASSISTS

Season 4 vs. Miami (1/26/22)
Career 4 vs. Miami (1/26/22)

BLOCKS

Season 2 (2x), last vs. Miami (1/26/22)
Career 2 (2x), last vs. Miami (1/26/22)

STEALS

Season 3 at Florida State (1/29/22)
Career 3 at Florida State (1/29/22)

MINUTES

Season 24 vs. Syracuse (2/12/22)
Career 24 vs. Syracuse (2/12/22)

FIELD GOALS MADE

Season 4 (4x), last vs. Miami (1/26/22)
Career 4 (4x), last vs. Miami (1/26/22)

FIELD GOALS ATTEMPTED

Season 8 vs. Cornell (12/8/21)
Career 8 vs. Cornell (12/8/21)

3-PT. FIELD GOALS MADE

Season 3 (2x), last vs. Syracuse (2/12/22)
Career 3 (3x), last vs. Syracuse (2/12/22)

3-PT. FIELD GOALS ATTEMPTED

Season 5 vs. Syracuse (2/12/22)
Career 5 vs. Syracuse (2/12/22)

FREE THROWS MADE

Season 4 (2x), last vs. Cornell (12/8/21)
Career 4 (2x), last vs. Cornell (12/8/21)

FREE THROWS ATTEMPTED

Season 4 (3x), last vs. St. Bona. (12/17/21)
Career 4 (3x), last vs. St. Bona. (12/17/21)

- Dropped in a career-high 14 points on 4-of-8 shooting vs. Cornell; also set or tied career highs in rebounds (four), minutes played (23), field goals made (four) and free throws made (four).
- Appeared in 11 games in 2020-21, recording a season-high nine points vs. Coppin State (12/19/20).
- Rated 84th overall and the 14th-best shooting guard on 247 Sports.
- Chose the Hokies over Cincinnati, Creighton, Georgetown and Seton Hall.

2021-22 GAME-BY-GAME STATS

| OPPONENT | DATE | ST | MIN | FG-FGA | PCT | 3FG-FGA | PCT | FT-FTA | PCT | OFF | DEF | TOT | PF | A | T/O | BLK | STL | PTS |
|---------------------|----------|----|-----|--------|-------|---------|-------|--------|-------|-----|-----|-----|----|---|-----|-----|-----|-----|
| Maine | 11/9/21 | | 19 | 4-7 | .571 | 1-1 | 1.000 | 0-0 | .000 | 0 | 2 | 2 | 1 | 0 | 2 | 0 | 0 | 9 |
| at Navy | 11/12/21 | | 15 | 2-5 | .400 | 0-2 | .000 | 0-1 | .000 | 1 | 2 | 3 | 2 | 1 | 0 | 0 | 0 | 4 |
| Radford | 11/15/21 | | 16 | 2-3 | .667 | 2-3 | .667 | 0-0 | .000 | 0 | 1 | 1 | 0 | 1 | 1 | 0 | 0 | 6 |
| St. Francis (Pa.) | 11/18/21 | | 18 | 4-4 | 1.000 | 3-3 | 1.000 | 0-0 | .000 | 1 | 2 | 3 | 1 | 0 | 2 | 0 | 0 | 11 |
| Merrimack | 11/21/21 | | 16 | 1-4 | .250 | 1-2 | .500 | 1-2 | .500 | 1 | 2 | 3 | 0 | 0 | 0 | 0 | 0 | 4 |
| vs. Memphis | 11/24/21 | | 14 | 2-2 | 1.000 | 1-1 | 1.000 | 0-0 | .000 | 0 | 0 | 0 | 0 | 0 | 0 | 0 | 0 | 5 |
| vs. Xavier | 11/26/21 | | 17 | 0-2 | .000 | 0-2 | .000 | 4-4 | 1.000 | 0 | 1 | 1 | 1 | 0 | 1 | 0 | 0 | 4 |
| at Maryland | 12/1/21 | | 12 | 2-2 | 1.000 | 0-0 | .000 | 0-0 | .000 | 1 | 1 | 2 | 0 | 0 | 1 | 2 | 1 | 4 |
| Wake Forest | 12/4/21 | | 12 | 2-3 | .667 | 1-1 | 1.000 | 0-0 | .000 | 0 | 1 | 1 | 1 | 0 | 0 | 0 | 1 | 5 |
| Cornell | 12/8/21 | | 23 | 4-8 | .500 | 2-4 | .500 | 4-4 | 1.000 | 0 | 4 | 4 | 1 | 0 | 0 | 1 | 1 | 14 |
| at Dayton | 12/12/21 | | 11 | 0-2 | .000 | 0-0 | .000 | 0-0 | .000 | 1 | 0 | 1 | 3 | 0 | 0 | 0 | 0 | 0 |
| vs. St. Bonaventure | 12/17/21 | | 17 | 2-4 | .500 | 1-3 | .333 | 3-4 | .750 | 1 | 1 | 2 | 1 | 1 | 0 | 0 | 0 | 8 |
| at Duke | 12/22/21 | | 16 | 1-3 | .333 | 0-2 | .000 | 0-0 | .000 | 0 | 1 | 1 | 3 | 2 | 0 | 0 | 0 | 2 |
| NC State | 1/4/22 | | 11 | 1-3 | .333 | 1-2 | .500 | 0-0 | .000 | 0 | 2 | 2 | 0 | 1 | 0 | 1 | 1 | 3 |
| at Virginia | 1/12/22 | | 8 | 0-1 | .000 | 0-1 | .000 | 0-0 | .000 | 0 | 1 | 1 | 1 | 0 | 1 | 0 | 0 | 0 |
| Notre Dame | 1/15/22 | | 5 | 1-2 | .500 | 1-1 | 1.000 | 0-0 | .000 | 0 | 0 | 0 | 0 | 0 | 0 | 0 | 0 | 3 |
| at NC State | 1/19/22 | | 11 | 1-3 | .333 | 0-1 | .000 | 0-0 | .000 | 0 | 0 | 0 | 1 | 0 | 0 | 0 | 0 | 2 |
| at Boston College | 1/22/22 | | 6 | 1-1 | 1.000 | 0-0 | .000 | 0-0 | .000 | 1 | 0 | 1 | 0 | 0 | 1 | 0 | 0 | 2 |
| at North Carolina | 1/24/22 | | 9 | 1-2 | .500 | 0-0 | .000 | 0-0 | .000 | 0 | 1 | 1 | 1 | 0 | 0 | 0 | 0 | 2 |
| Miami | 1/26/22 | | 15 | 4-6 | .667 | 2-4 | .500 | 3-3 | 1.000 | 1 | 2 | 3 | 0 | 4 | 0 | 2 | 0 | 13 |
| at Florida State | 1/29/22 | | 23 | 2-6 | .333 | 1-2 | .500 | 1-1 | 1.000 | 0 | 1 | 1 | 3 | 1 | 0 | 0 | 3 | 6 |
| Georgia Tech | 2/2/22 | | 14 | 2-4 | .500 | 1-2 | .500 | 1-3 | .333 | 0 | 1 | 1 | 2 | 1 | 1 | 0 | 0 | 6 |
| at Pittsburgh | 2/5/22 | | 23 | 3-4 | .750 | 1-1 | 1.000 | 2-2 | 1.000 | 0 | 2 | 2 | 1 | 0 | 0 | 1 | 1 | 9 |
| Pittsburgh | 2/7/22 | | 19 | 2-3 | .667 | 2-3 | .667 | 0-0 | .000 | 0 | 0 | 0 | 2 | 1 | 0 | 0 | 0 | 6 |
| Syracuse | 2/12/22 | | 24 | 3-6 | .500 | 3-5 | .600 | 1-1 | 1.000 | 0 | 3 | 3 | 1 | 3 | 1 | 1 | 1 | 10 |
| Virginia | 2/14/22 | | 17 | 1-5 | .200 | 1-3 | .333 | 0-0 | .000 | 0 | 1 | 1 | 0 | 0 | 0 | 0 | 0 | 3 |
| North Carolina | 2/19/22 | | 19 | 1-2 | .500 | 1-2 | .500 | 2-2 | 1.000 | 0 | 1 | 1 | 0 | 0 | 1 | 0 | 0 | 5 |
| at Georgia Tech | 2/23/22 | | | | | | | | | | | | | | | | | |
| at Miami | 2/26/22 | | | | | | | | | | | | | | | | | |
| Louisville | 3/1/22 | | | | | | | | | | | | | | | | | |
| at Clemson | 3/5/22 | | | | | | | | | | | | | | | | | |

PRODUCTION TRACKER

| | This Season | Career |
|----------------------|-------------|--------|
| Scored 10+ Points | 4 | 4 |
| Scored 20+ Points | - | - |
| Led Tech in Scoring | - | - |
| Made 3+ 3FGs | 2 | 3 |
| Led Tech in 3FGM | 2 | 2 |
| Shot over 40% from 3 | 16 | 17 |
| Had a Double-Double | - | - |
| Had Multiple Assists | 3 | 3 |
| Had Multiple Steals | 1 | 1 |



CAREER STATS

| | GP-GS | MIN | AVG | FG-FGA | FG% | 3FG-FGA | 3FG% | FT-FTA | FT% | OFF-DEF-TOT | AVG | PF-FO | AST | TO | BLK | STL | PTS | AVG |
|--------------|-------------|------------|-------------|---------------|-------------|--------------|-------------|--------------|-------------|-----------------|------------|-------------|-----------|-----------|----------|----------|------------|------------|
| 2020-21 | 11-0 | 35 | 3.2 | 3-11 | .273 | 3-7 | .429 | 0-0 | .000 | 2-0-2 | 0.2 | 3-0 | 3 | 1 | 1 | 0 | 9 | 0.8 |
| 2021-22 | 27-0 | 410 | 15.2 | 49-97 | .505 | 26-51 | .510 | 22-27 | .815 | 8-33-41 | 1.5 | 26-0 | 16 | 12 | 8 | 9 | 146 | 5.4 |
| TOTAL | 38-0 | 445 | 11.7 | 52-108 | .481 | 29-58 | .500 | 22-27 | .815 | 10-33-43 | 1.1 | 29-0 | 19 | 13 | 9 | 9 | 155 | 4.1 |

14 BEN VARGA

FRESHMAN Guard | 5-10 | 170 | Business, Undecided
Louisville, Kentucky | St. Xavier



SEASON/CAREER BESTS

POINTS

Season 3 vs. Merrimack (11/21/21)
Career 3 vs. Merrimack (11/21/21)

REBOUNDS

Season -
Career -

ASSISTS

Season 1 vs. Pitt (2/7/22)
Career 1 vs. Pitt (2/7/22)

BLOCKS

Season -
Career -

STEALS

Season -
Career -

MINUTES

Season 3 (2x), last vs. Pitt (2/7/22)
Career 3 (2x), last vs. Pitt (2/7/22)

FIELD GOALS MADE

Season 1 vs. Merrimack (11/21/21)
Career 1 vs. Merrimack (11/21/21)

FIELD GOALS ATTEMPTED

Season 2 (2x), last vs. St. Bona. (12/17/21)
Career 2 (2x), last vs. St. Bona. (12/17/21)

3-PT. FIELD GOALS MADE

Season 1 vs. Merrimack (11/21/21)
Career 1 vs. Merrimack (11/21/21)

3-PT. FIELD GOALS ATTEMPTED

Season 2 vs. Merrimack (11/21/21)
Career 2 vs. Merrimack (11/21/21)

FREE THROWS MADE

Season -
Career -

FREE THROWS ATTEMPTED

Season -
Career -

CAREER STATS

| | GP-GS | MIN | AVG | FG-FGA | FG% | 3FG-FGA | 3FG% | FT-FTA | FT% | OFF-DEF-TOT | AVG | PF-FO | AST | TO | BLK | STL | PTS | AVG |
|--------------|------------|-----------|------------|------------|-------------|------------|-------------|------------|-------------|--------------|------------|------------|----------|----------|----------|----------|----------|------------|
| 2021-22 | 6-0 | 13 | 2.2 | 1-5 | .200 | 1-4 | .250 | 0-0 | .000 | 0-0-0 | 0.0 | 0-0 | 1 | 0 | 0 | 0 | 3 | 0.5 |
| TOTAL | 6-0 | 13 | 2.2 | 1-5 | .200 | 1-4 | .250 | 0-0 | .000 | 0-0-0 | 0.0 | 0-0 | 1 | 0 | 0 | 0 | 3 | 0.5 |

- Recruited as a preferred walk-on.
- Played four years at St. Xavier High School for head coach Kevin Klein.
- Holds school record for career 3-pointers made, school record for 3-pointers made in a game and school record for 3-pointers made in a season.
- Led Kentucky in 3-pointers his senior year - averaged 18 ppg and four 3-pointers per game.
- Dad played tennis at the University of Kentucky.

Last name pronounced: VAR-guh

2021-22 GAME-BY-GAME STATS

| OPPONENT | DATE | ST | MIN | FG-FGA | PCT | 3FG-FGA | PCT | FT-FTA | PCT | OFF | DEF | TOT | PF | A | T/O | BLK | STL | PTS |
|---------------------|----------|----|-----|--------|------|---------|------|--------|------|-----|-----|-----|----|---|-----|-----|-----|-----|
| Maine | 11/9/21 | | 2 | 0-0 | .000 | 0-0 | .000 | 0-0 | .000 | 0 | 0 | 0 | 0 | 0 | 0 | 0 | 0 | 0 |
| at Navy | 11/12/21 | | | | | | | DNP | | | | | | | | | | |
| Radford | 11/15/21 | | 1 | 0-0 | .000 | 0-0 | .000 | 0-0 | .000 | 0 | 0 | 0 | 0 | 0 | 0 | 0 | 0 | 0 |
| St. Francis (Pa.) | 11/18/21 | | | | | | | DNP | | | | | | | | | | |
| Merrimack | 11/21/21 | | 2 | 1-2 | .500 | 1-2 | .500 | 0-0 | .000 | 0 | 0 | 0 | 0 | 0 | 0 | 0 | 0 | 3 |
| vs. Memphis | 11/24/21 | | | | | | | DNP | | | | | | | | | | |
| vs. Xavier | 11/26/21 | | | | | | | DNP | | | | | | | | | | |
| at Maryland | 12/1/21 | | | | | | | DNP | | | | | | | | | | |
| Wake Forest | 12/4/21 | | | | | | | DNP | | | | | | | | | | |
| Cornell | 12/8/21 | | 2 | 0-1 | .000 | 0-1 | .000 | 0-0 | .000 | 0 | 0 | 0 | 0 | 0 | 0 | 0 | 0 | 0 |
| at Dayton | 12/12/21 | | | | | | | DNP | | | | | | | | | | |
| vs. St. Bonaventure | 12/17/21 | | 3 | 0-2 | .000 | 0-1 | .000 | 0-0 | .000 | 0 | 0 | 0 | 0 | 0 | 0 | 0 | 0 | 0 |
| at Duke | 12/22/21 | | | | | | | DNP | | | | | | | | | | |
| NC State | 1/4/22 | | | | | | | DNP | | | | | | | | | | |
| at Virginia | 1/12/22 | | | | | | | DNP | | | | | | | | | | |
| Notre Dame | 1/15/22 | | | | | | | DNP | | | | | | | | | | |
| at NC State | 1/19/22 | | | | | | | DNP | | | | | | | | | | |
| at Boston College | 1/22/22 | | | | | | | DNP | | | | | | | | | | |
| at North Carolina | 1/24/22 | | | | | | | DNP | | | | | | | | | | |
| Miami | 1/26/22 | | | | | | | DNP | | | | | | | | | | |
| at Florida State | 1/29/22 | | | | | | | DNP | | | | | | | | | | |
| Georgia Tech | 2/2/22 | | | | | | | DNP | | | | | | | | | | |
| at Pittsburgh | 2/5/22 | | | | | | | DNP | | | | | | | | | | |
| Pittsburgh | 2/7/22 | | 3 | 0-0 | .000 | 0-0 | .000 | 0-0 | .000 | 0 | 0 | 0 | 0 | 1 | 0 | 0 | 0 | 0 |
| Syracuse | 2/12/22 | | | | | | | DNP | | | | | | | | | | |
| Virginia | 2/14/22 | | | | | | | DNP | | | | | | | | | | |
| North Carolina | 2/19/22 | | | | | | | DNP | | | | | | | | | | |
| at Georgia Tech | 2/23/22 | | | | | | | DNP | | | | | | | | | | |
| at Miami | 2/26/22 | | | | | | | DNP | | | | | | | | | | |
| Louisville | 3/1/22 | | | | | | | DNP | | | | | | | | | | |
| at Clemson | 3/5/22 | | | | | | | DNP | | | | | | | | | | |

PRODUCTION TRACKER

| | This Season |
|----------------------|-------------|
| Scored 5+ Points | - |
| Scored 10+ Points | - |
| Made Multiple 3FGs | - |
| Made 3+ 3FGs | - |
| Led Tech in 3FGM | - |
| Shot over 40% from 3 | 1 |
| Played 5+ Minutes | - |
| Had Multiple Assists | - |
| Had Multiple Steals | - |



15 LYNN KIDD

SOPHOMORE Center | 6-10 | 240 | Public Health
Gainesville, Florida | Clemson



SEASON/CAREER BESTS

POINTS

Season 3 vs. Saint Francis (11/18/21)
Career 4 vs. Florida State (1/23/21)

REBOUNDS

Season 3 vs. Maine (11/9/21)
Career 4 vs. South Carolina State (12/2/20)

ASSISTS

Season -
Career 1 vs. Mississippi State (11/25/20)

BLOCKS

Season 1 (2x), last vs. St. Bona. (12/17/21)
Career 2 vs. South Carolina State (12/2/20)

STEALS

Season -
Career -

MINUTES

Season 6 vs. St. Bonaventure (12/17/21)
Career 12 vs. South Carolina State (12/2/20)

FIELD GOALS MADE

Season 1 vs. Saint Francis (11/18/21)
Career 1 (3x), last vs. Saint Francis (11/18/21)

FIELD GOALS ATTEMPTED

Season 3 vs. Saint Francis (11/18/21)
Career 5 vs. South Carolina State (12/2/20)

3-PT. FIELD GOALS MADE

Season -
Career -

3-PT. FIELD GOALS ATTEMPTED

Season -
Career -

FREE THROWS MADE

Season 1 vs. Saint Francis (11/18/21)
Career 2 (2x), last vs. Florida State (1/23/21)

FREE THROWS ATTEMPTED

Season 1 vs. Saint Francis (11/18/21)
Career 2 (2x), last vs. Florida State (1/23/21)

CAREER STATS

| | GP-GS | MIN | AVG | FG-FGA | FG% | 3FG-FGA | 3FG% | FT-FTA | FT% | OFF-DEF-TOT | AVG | PF-FO | AST | TO | BLK | STL | PTS | AVG |
|--------------|-------------|-----------|------------|-------------|-------------|------------|-------------|------------|--------------|---------------|------------|------------|----------|----------|----------|----------|-----------|------------|
| 2020-21 | 7-0 | 33 | 4.7 | 2-6 | .333 | 0-0 | .000 | 4-4 | 1.000 | 4-3-7 | 1.0 | 6-0 | 1 | 2 | 2 | 0 | 8 | 1.1 |
| 2021-22 | 7-0 | 22 | 3.1 | 1-6 | .167 | 0-0 | .000 | 1-1 | 1.000 | 4-4-8 | 1.1 | 0-0 | 0 | 3 | 2 | 0 | 3 | 0.4 |
| TOTAL | 14-0 | 55 | 3.9 | 3-12 | .250 | 0-0 | .000 | 5-5 | 1.000 | 8-7-15 | 1.1 | 6-0 | 1 | 5 | 4 | 0 | 11 | 0.8 |

- Played in seven games, totaling eight points in 33 minutes of action as a freshman at Clemson.
- Reclassified from the 2021 recruiting class to 2020.
- No. 77 overall prospect on ESPN's Top-100 list of high school juniors; four-star recruit.
- Chose Clemson over Virginia Tech, Miami, Wake Forest, Auburn and Florida during his initial recruitment.

2021-22 GAME-BY-GAME STATS

| OPPONENT | DATE | ST | MIN | FG-FGA | PCT | 3FG-FGA | PCT | FT-FTA | PCT | OFF | DEF | TOT | PF | A | T/O | BLK | STL | PTS |
|---------------------|----------|----|-----|--------|------|---------|------|--------|-------|-----|-----|-----|----|---|-----|-----|-----|-----|
| Maine | 11/9/21 | | 4 | 0-1 | .000 | 0-0 | .000 | 0-0 | .000 | 2 | 1 | 3 | 0 | 0 | 2 | 0 | 0 | 0 |
| at Navy | 11/12/21 | | | | | | | | | | | | | | | | | |
| Radford | 11/15/21 | | 1 | 0-1 | .000 | 0-0 | .000 | 0-0 | .000 | 0 | 0 | 0 | 0 | 0 | 0 | 0 | 0 | 0 |
| St. Francis (Pa.) | 11/18/21 | | 4 | 1-3 | .333 | 0-0 | .000 | 1-1 | 1.000 | 1 | 0 | 1 | 0 | 0 | 0 | 0 | 0 | 3 |
| Merrimack | 11/21/21 | | 3 | 0-0 | .000 | 0-0 | .000 | 0-0 | .000 | 0 | 2 | 2 | 0 | 0 | 0 | 1 | 0 | 0 |
| vs. Memphis | 11/24/21 | | | | | | | | | | | | | | | | | |
| vs. Xavier | 11/26/21 | | | | | | | | | | | | | | | | | |
| at Maryland | 12/1/21 | | | | | | | | | | | | | | | | | |
| Wake Forest | 12/4/21 | | | | | | | | | | | | | | | | | |
| Cornell | 12/8/21 | | 3 | 0-1 | .000 | 0-0 | .000 | 0-0 | .000 | 1 | 1 | 2 | 0 | 0 | 0 | 0 | 0 | 0 |
| at Dayton | 12/12/21 | | | | | | | | | | | | | | | | | |
| vs. St. Bonaventure | 12/17/21 | | 6 | 0-0 | .000 | 0-0 | .000 | 0-0 | .000 | 0 | 0 | 0 | 0 | 0 | 1 | 1 | 0 | 0 |
| at Duke | 12/22/21 | | | | | | | | | | | | | | | | | |
| NC State | 1/4/22 | | | | | | | | | | | | | | | | | |
| at Virginia | 1/12/22 | | | | | | | | | | | | | | | | | |
| Notre Dame | 1/15/22 | | | | | | | | | | | | | | | | | |
| at NC State | 1/19/22 | | | | | | | | | | | | | | | | | |
| at Boston College | 1/22/22 | | | | | | | | | | | | | | | | | |
| at North Carolina | 1/24/22 | | | | | | | | | | | | | | | | | |
| Miami | 1/26/22 | | | | | | | | | | | | | | | | | |
| at Florida State | 1/29/22 | | | | | | | | | | | | | | | | | |
| Georgia Tech | 2/2/22 | | | | | | | | | | | | | | | | | |
| at Pittsburgh | 2/5/22 | | | | | | | | | | | | | | | | | |
| Pittsburgh | 2/7/22 | | 1 | 0-0 | .000 | 0-0 | .000 | 0-0 | .000 | 0 | 0 | 0 | 0 | 0 | 0 | 0 | 0 | 0 |
| Syracuse | 2/12/22 | | | | | | | | | | | | | | | | | |
| Virginia | 2/14/22 | | | | | | | | | | | | | | | | | |
| North Carolina | 2/19/22 | | | | | | | | | | | | | | | | | |
| at Georgia Tech | 2/23/22 | | | | | | | | | | | | | | | | | |
| at Miami | 2/26/22 | | | | | | | | | | | | | | | | | |
| Louisville | 3/1/22 | | | | | | | | | | | | | | | | | |
| at Clemson | 3/5/22 | | | | | | | | | | | | | | | | | |

PRODUCTION TRACKER

| | This Season | Career |
|------------------------------|-------------|--------|
| Scored 10+ Points | - | - |
| Had 5+ Rebounds | - | - |
| Had Multiple Blocks | - | 1 |
| Led Tech in Blocks | - | - |
| Had Multiple Steals | - | - |
| Shot over 50% from the floor | - | 1 |
| Played 10+ Minutes | - | 1 |
| Shot 5+ Free Throws | - | - |
| Had Multiple Dunks | - | - |



21 JOHN OJIAKO

JUNIOR Center | 6-10 | 245 | Public Health
Lagos, Nigeria | Admiral Farragut (Fla.)



SEASON/CAREER BESTS

POINTS

Season 9 vs. Maine (11/9/21)
Career 15 vs. UMES (12/29/19)

REBOUNDS

Season 5 (2x), last vs. Merrimack (11/21/21)
Career 9 (2x), last vs. Pittsburgh (2/15/20)

ASSISTS

Season 1 (2x), last at BC (1/22/22)
Career 1 (4x), last at BC (1/22/22)

BLOCKS

Season 2 vs. St. Bonaventure (12/17/21)
Career 5 vs. Miami (2/19/20)

STEALS

Season -
Career 2 vs. USC Upstate (11/13/19)

MINUTES

Season 14 vs. Merrimack (11/21/21)
Career 23 vs. Miami (2/19/20)

FIELD GOALS MADE

Season 4 vs. Maine (11/9/21)
Career 5 vs. UMES (12/29/19)

FIELD GOALS ATTEMPTED

Season 8 vs. Maine (11/9/21)
Career 10 vs. UMES (12/29/19)

3-PT. FIELD GOALS MADE

Season -
Career -

3-PT. FIELD GOALS ATTEMPTED

Season -
Career -

FREE THROWS MADE

Season 5 vs. St. Bonaventure (12/17/21)
Career 5 (2x), last vs. St. Bona. (12/17/21)

FREE THROWS ATTEMPTED

Season 6 vs. St. Bonaventure (12/17/21)
Career 6 (2x), last vs. St. Bona. (12/17/21)

CAREER STATS

| | GP-GS | MIN | AVG | FG-FGA | FG% | 3FG-FGA | 3FG% | FT-FTA | FT% | OFF-DEF-TOT | AVG | PF-FO | AST | TO | BLK | STL | PTS | AVG |
|--------------|-------------|------------|------------|--------------|-------------|------------|-------------|--------------|-------------|------------------|------------|-------------|----------|-----------|-----------|----------|------------|------------|
| 2019-20 | 31-2 | 325 | 10.5 | 33-61 | .541 | 0-0 | .000 | 19-28 | .679 | 35-50-85 | 2.7 | 47-2 | 2 | 17 | 23 | 6 | 85 | 2.7 |
| 2020-21 | 6-0 | 16 | 2.7 | 1-4 | .250 | 0-0 | .000 | 0-2 | .000 | 0-1-1 | 0.2 | 4-0 | 0 | 1 | 2 | 0 | 2 | 0.3 |
| 2021-22 | 17-0 | 116 | 6.8 | 17-28 | .607 | 0-0 | .000 | 9-11 | .818 | 17-17-34 | 2.0 | 13-0 | 2 | 7 | 7 | 0 | 43 | 2.5 |
| TOTAL | 54-2 | 456 | 8.4 | 51-93 | .548 | 0-0 | .000 | 28-41 | .683 | 52-68-120 | 2.2 | 63-1 | 4 | 25 | 32 | 6 | 130 | 2.4 |

- Battled through injuries most of 2020-21.
- Played in six games last season, throwing down a dunk for his lone bucket of the year.
- Played at Admiral Farragut High School in Florida during 2018-19.
- Originally from Nigeria, played his high school basketball first in Kentucky and then in St. Petersburg, Florida.
- Rated as the No. 25 center in the nation and No. 10 player in Florida by ESPN.
- Three-star prospect on 247 Sports and Rivals.com.
- Hopes to become a medical doctor.

Last name pronounced: oh-GEE-ah-koh

2021-22 GAME-BY-GAME STATS

| OPPONENT | DATE | ST | MIN | FG-FGA | PCT | 3FG-FGA | PCT | FT-FTA | PCT | OFF | DEF | TOT | PF | A | T/O | BLK | STL | PTS |
|---------------------|----------|----|-----|--------|-------|---------|------|--------|-------|-----|-----|-----|----|---|-----|-----|-----|-----|
| Maine | 11/9/21 | | 12 | 4-8 | .500 | 0-0 | .000 | 1-1 | 1.000 | 2 | 2 | 4 | 2 | 0 | 0 | 0 | 0 | 9 |
| at Navy | 11/12/21 | | 9 | 3-3 | 1.000 | 0-0 | .000 | 0-0 | .000 | 1 | 1 | 2 | 1 | 0 | 1 | 1 | 0 | 6 |
| Radford | 11/15/21 | | 10 | 0-1 | .000 | 0-0 | .000 | 0-0 | .000 | 1 | 4 | 5 | 3 | 0 | 0 | 0 | 0 | 0 |
| St. Francis (Pa.) | 11/18/21 | | 9 | 2-4 | .500 | 0-0 | .000 | 2-2 | 1.000 | 2 | 1 | 3 | 1 | 0 | 2 | 1 | 0 | 6 |
| Merrimack | 11/21/21 | | 14 | 3-4 | .750 | 0-0 | .000 | 0-0 | .000 | 1 | 4 | 5 | 0 | 0 | 0 | 0 | 0 | 6 |
| vs. Memphis | 11/24/21 | | 4 | 0-0 | .000 | 0-0 | .000 | 0-0 | .000 | 0 | 0 | 0 | 0 | 0 | 0 | 0 | 0 | 0 |
| vs. Xavier | 11/26/21 | | | | | | | DNP | | | | | | | | | | |
| at Maryland | 12/1/21 | | 3 | 0-1 | .000 | 0-0 | .000 | 0-0 | .000 | 0 | 0 | 0 | 0 | 0 | 0 | 0 | 0 | 0 |
| Wake Forest | 12/4/21 | | 3 | 1-1 | 1.000 | 0-0 | .000 | 0-0 | .000 | 2 | 1 | 3 | 0 | 0 | 0 | 0 | 0 | 2 |
| Cornell | 12/8/21 | | 8 | 0-1 | .000 | 0-0 | .000 | 1-2 | .500 | 3 | 1 | 4 | 1 | 1 | 1 | 1 | 0 | 1 |
| at Dayton | 12/12/21 | | | | | | | DNP | | | | | | | | | | |
| vs. St. Bonaventure | 12/17/21 | | 9 | 0-0 | .000 | 0-0 | .000 | 5-6 | .833 | 2 | 0 | 2 | 1 | 0 | 2 | 2 | 0 | 5 |
| at Duke | 12/22/21 | | | | | | | DNP | | | | | | | | | | |
| NC State | 1/4/22 | | | | | | | DNP | | | | | | | | | | |
| at Virginia | 1/12/22 | | 13 | 1-1 | 1.000 | 0-0 | .000 | 0-0 | .000 | 1 | 2 | 3 | 2 | 0 | 1 | 1 | 0 | 2 |
| Notre Dame | 1/15/22 | | | | | | | DNP | | | | | | | | | | |
| at NC State | 1/19/22 | | 3 | 1-1 | 1.000 | 0-0 | .000 | 0-0 | .000 | 1 | 0 | 1 | 0 | 0 | 0 | 0 | 0 | 2 |
| at Boston College | 1/22/22 | | 6 | 0-1 | .000 | 0-0 | .000 | 0-0 | .000 | 0 | 1 | 1 | 2 | 1 | 0 | 1 | 0 | 0 |
| at North Carolina | 1/24/22 | | | | | | | DNP | | | | | | | | | | |
| Miami | 1/26/22 | | | | | | | DNP | | | | | | | | | | |
| at Florida State | 1/29/22 | | 1 | 0-0 | .000 | 0-0 | .000 | 0-0 | .000 | 0 | 0 | 0 | 0 | 0 | 0 | 0 | 0 | 0 |
| Georgia Tech | 2/2/22 | | 2 | 0-0 | .000 | 0-0 | .000 | 0-0 | .000 | 0 | 0 | 0 | 0 | 0 | 0 | 0 | 0 | 0 |
| at Pittsburgh | 2/5/22 | | 3 | 0-0 | .000 | 0-0 | .000 | 0-0 | .000 | 0 | 0 | 0 | 0 | 0 | 0 | 0 | 0 | 0 |
| Pittsburgh | 2/7/22 | | 7 | 2-2 | 1.000 | 0-0 | .000 | 0-0 | .000 | 0 | 0 | 0 | 0 | 0 | 0 | 0 | 0 | 4 |
| Syracuse | 2/12/22 | | | | | | | DNP | | | | | | | | | | |
| Virginia | 2/14/22 | | | | | | | DNP | | | | | | | | | | |
| North Carolina | 2/19/22 | | | | | | | DNP | | | | | | | | | | |
| at Georgia Tech | 2/23/22 | | | | | | | DNP | | | | | | | | | | |
| at Miami | 2/26/22 | | | | | | | DNP | | | | | | | | | | |
| Louisville | 3/1/22 | | | | | | | DNP | | | | | | | | | | |
| at Clemson | 3/5/22 | | | | | | | DNP | | | | | | | | | | |

PRODUCTION TRACKER

| | This Season | Career |
|------------------------------|-------------|--------|
| Scored 10+ Points | - | 1 |
| Had 5+ Rebounds | 2 | 8 |
| Had Multiple Blocks | 1 | 8 |
| Led Tech in Blocks | 2 | 10 |
| Had Multiple Steals | - | 1 |
| Shot over 50% from the floor | 8 | 28 |
| Played 10+ Minutes | 4 | 19 |
| Shot 5+ Free Throws | 1 | 3 |
| Had Multiple Dunks | - | - |



22 KEVE ALUMA

R-SENIOR Forward | 6-9 | 235 | Sociology (2nd undergraduate degree)
Berlin, Maryland | Wofford



SEASON/CAREER BESTS

POINTS

Season 25 at Duke (12/22/21)
Career 30 at Pittsburgh (2/3/21)

REBOUNDS

Season 12 at Maryland (12/1/21)
Career 14 vs. Georgia Tech (2/23/21)

ASSISTS

Season 5 vs. Wake Forest (12/4/21)
Career 5 (4x), last vs. Wake Forest (12/4/21)

BLOCKS

Season 4 vs. Virginia (2/14/22)
Career 4 (2x), last vs. Virginia (2/14/22)

STEALS

Season 3 vs. St. Bonaventure (12/17/21)
Career 3 (2x), last vs. St. Bona. (12/17/21)

MINUTES

Season 38 (2x), last at Virginia (1/12/22)
Career 43 at Miami (2/6/21)

FIELD GOALS MADE

Season 11 at Duke (12/22/21)
Career 11 at Duke (12/22/21)

FIELD GOALS ATTEMPTED

Season 20 (2x), last at Virginia (1/12/22)
Career 20 (2x), last at Virginia (1/12/22)

3-PT. FIELD GOALS MADE

Season 4 vs. Wake Forest (12/4/21)
Career 5 vs. Wake Forest (2/27/21)

3-PT. FIELD GOALS ATTEMPTED

Season 7 vs. Wake Forest (12/4/21)
Career 7 (2x), last vs. Wake Forest (12/4/21)

FREE THROWS MADE

Season 10 at Navy (11/12/21)
Career 10 at Navy (11/12/21)

FREE THROWS ATTEMPTED

Season 10 at Navy (11/12/21)
Career 13 vs. VMI (12/3/20)

CAREER STATS

| | GP-GS | MIN | AVG | FG-FGA | FG% | 3FG-FGA | 3FG% | FT-FTA | FT% | OFF-DEF-TOT | AVG | PF-FO | AST | TO | BLK | STL | PTS | AVG |
|--------------|---------------|-------------|-------------|----------------|-------------|---------------|-------------|----------------|-------------|--------------------|------------|--------------|------------|------------|-----------|-----------|-------------|------------|
| 2017-18 | 33-2 | 439 | 13.3 | 30-53 | .566 | 0-0 | .000 | 24-42 | .571 | 45-68-113 | 3.4 | 63-2 | 18 | 20 | 13 | 6 | 84 | 2.5 |
| 2018-19 | 35-34 | 931 | 26.6 | 94-141 | .667 | 0-1 | .000 | 54-94 | .574 | 92-147-239 | 6.8 | 81-3 | 34 | 36 | 31 | 23 | 242 | 6.9 |
| 2019-20 | | | | | | | | | | | DNP | | | | | | | |
| 2020-21 | 22-22 | 674 | 30.6 | 118-241 | .490 | 20-57 | .351 | 78-108 | .722 | 56-118-174 | 7.9 | 52-1 | 48 | 41 | 29 | 15 | 334 | 15.2 |
| 2021-22 | 27-27 | 822 | 30.4 | 166-312 | .532 | 17-57 | .298 | 79-101 | .782 | 59-112-171 | 6.3 | 65-1 | 49 | 47 | 24 | 20 | 428 | 15.9 |
| TOTAL | 117-85 | 2866 | 24.5 | 408-747 | .546 | 37-115 | .322 | 235-345 | .681 | 252-445-697 | 6.0 | 261-7 | 149 | 144 | 97 | 64 | 1088 | 9.3 |

- Returns after exploring his 2021 NBA Draft options. *Name pronounced: kev-AYE ah-LOU-muh*
- Second-Team All-ACC pick in 2020-21.
- Only Hokie to start all 22 games Tech played.
- Averaged a team-high 15.2 points per game, which ranked ninth in the ACC.
- Posted a team-best six double-doubles last season.
- Two-time ACC Player of the Week (11/30/20, 2/1/21).
- Earned his first undergraduate degree in human development from Virginia Tech in May 2021.
- Currently working on his second undergraduate degree in sociology.

2021-22 GAME-BY-GAME STATS

| OPPONENT | DATE | ST | MIN | FG-FGA | PCT | 3FG-FGA | PCT | FT-FTA | PCT | OFF | DEF | TOT | PF | A | T/O | BLK | STL | PTS |
|---------------------|----------|----|-----|--------|------|---------|------|--------|-------|-----|-----|-----|----|---|-----|-----|-----|-----|
| Maine | 11/9/21 | * | 18 | 3-5 | .600 | 0-1 | .000 | 2-2 | 1.000 | 0 | 0 | 0 | 3 | 0 | 0 | 1 | 0 | 8 |
| at Navy | 11/12/21 | * | 24 | 5-9 | .556 | 0-0 | .000 | 10-10 | 1.000 | 2 | 4 | 6 | 4 | 1 | 1 | 1 | 1 | 20 |
| Radford | 11/15/21 | * | 23 | 5-8 | .625 | 0-2 | .000 | 0-0 | .000 | 0 | 4 | 4 | 3 | 1 | 2 | 2 | 0 | 10 |
| St. Francis (Pa.) | 11/18/21 | * | 24 | 6-13 | .462 | 0-5 | .000 | 6-8 | .750 | 2 | 5 | 7 | 3 | 1 | 1 | 0 | 0 | 18 |
| Merrimack | 11/21/21 | * | 24 | 2-3 | .667 | 0-0 | .000 | 2-4 | .500 | 2 | 3 | 5 | 1 | 2 | 1 | 3 | 0 | 6 |
| vs. Memphis | 11/24/21 | * | 36 | 5-17 | .294 | 1-3 | .333 | 3-4 | .750 | 5 | 6 | 11 | 5 | 1 | 1 | 0 | 2 | 14 |
| vs. Xavier | 11/26/21 | * | 37 | 6-11 | .545 | 0-1 | .000 | 0-1 | .000 | 0 | 5 | 5 | 0 | 2 | 1 | 0 | 0 | 12 |
| at Maryland | 12/1/21 | * | 35 | 6-14 | .429 | 1-4 | .250 | 4-6 | .667 | 5 | 7 | 12 | 2 | 2 | 2 | 2 | 0 | 17 |
| Wake Forest | 12/4/21 | * | 36 | 8-16 | .500 | 4-7 | .571 | 3-4 | .750 | 4 | 5 | 9 | 3 | 5 | 4 | 0 | 0 | 23 |
| Cornell | 12/8/21 | * | 22 | 8-9 | .889 | 0-1 | .000 | 0-0 | .000 | 2 | 3 | 5 | 3 | 1 | 0 | 1 | 1 | 16 |
| at Dayton | 12/12/21 | * | 37 | 7-15 | .467 | 0-2 | .000 | 0-2 | .000 | 3 | 3 | 6 | 2 | 2 | 3 | 0 | 1 | 14 |
| vs. St. Bonaventure | 12/17/21 | * | 24 | 5-11 | .455 | 0-2 | .000 | 2-2 | 1.000 | 1 | 2 | 3 | 1 | 4 | 0 | 2 | 3 | 12 |
| at Duke | 12/22/21 | * | 38 | 11-20 | .550 | 1-3 | .333 | 2-2 | 1.000 | 5 | 5 | 10 | 2 | 3 | 2 | 0 | 1 | 25 |
| NC State | 1/4/22 | * | 34 | 7-14 | .500 | 1-3 | .333 | 3-5 | .600 | 4 | 2 | 6 | 3 | 2 | 2 | 0 | 0 | 18 |
| at Virginia | 1/12/22 | * | 38 | 9-20 | .450 | 1-3 | .333 | 3-3 | 1.000 | 2 | 4 | 6 | 2 | 3 | 3 | 1 | 0 | 22 |
| Notre Dame | 1/15/22 | * | 36 | 7-14 | .500 | 0-3 | .000 | 3-5 | .600 | 1 | 7 | 8 | 3 | 2 | 2 | 0 | 0 | 17 |
| at NC State | 1/19/22 | * | 28 | 5-7 | .714 | 0-1 | .000 | 0-0 | .000 | 3 | 8 | 11 | 3 | 1 | 3 | 1 | 0 | 10 |
| at Boston College | 1/22/22 | * | 32 | 7-14 | .500 | 1-2 | .500 | 6-6 | 1.000 | 3 | 5 | 8 | 3 | 3 | 1 | 0 | 1 | 21 |
| at North Carolina | 1/24/22 | * | 37 | 7-15 | .467 | 1-2 | .500 | 4-4 | 1.000 | 1 | 5 | 6 | 4 | 3 | 2 | 1 | 0 | 19 |
| Miami | 1/26/22 | * | 33 | 5-8 | .625 | 1-2 | .500 | 3-3 | 1.000 | 1 | 2 | 3 | 1 | 3 | 1 | 3 | 1 | 14 |
| at Florida State | 1/29/22 | * | 24 | 2-4 | .500 | 0-0 | .000 | 0-2 | .000 | 0 | 1 | 1 | 4 | 0 | 1 | 0 | 1 | 4 |
| Georgia Tech | 2/2/22 | * | 27 | 8-11 | .727 | 0-0 | .000 | 8-9 | .889 | 3 | 4 | 7 | 1 | 1 | 3 | 0 | 0 | 24 |
| at Pittsburgh | 2/5/22 | * | 31 | 2-4 | .500 | 1-2 | .500 | 1-2 | .500 | 2 | 2 | 4 | 2 | 2 | 2 | 0 | 2 | 6 |
| Pittsburgh | 2/7/22 | * | 22 | 7-10 | .700 | 2-3 | .667 | 2-2 | 1.000 | 3 | 3 | 6 | 3 | 2 | 4 | 0 | 1 | 18 |
| Syracuse | 2/12/22 | * | 36 | 7-13 | .538 | 0-0 | .000 | 6-8 | .750 | 1 | 4 | 5 | 1 | 0 | 0 | 2 | 2 | 20 |
| Virginia | 2/14/22 | * | 35 | 10-14 | .714 | 0-2 | .000 | 4-5 | .800 | 1 | 7 | 8 | 1 | 1 | 2 | 4 | 1 | 24 |
| North Carolina | 2/19/22 | * | 31 | 6-13 | .462 | 2-3 | .667 | 2-2 | 1.000 | 3 | 6 | 9 | 2 | 1 | 3 | 0 | 2 | 16 |
| at Georgia Tech | 2/23/22 | | | | | | | | | | | | | | | | | |
| at Miami | 2/26/22 | | | | | | | | | | | | | | | | | |
| Louisville | 3/1/22 | | | | | | | | | | | | | | | | | |
| at Clemson | 3/5/22 | | | | | | | | | | | | | | | | | |

PRODUCTION TRACKER

| | This Season | Career |
|------------------------------|-------------|--------|
| Scored 10+ Points | 23 | 48 |
| Scored 20+ Points | 8 | 13 |
| Led Tech in Scoring | 17 | 25 |
| Had 10+ Rebounds | 4 | 19 |
| Led Tech in Rebounding | 9 | 21 |
| Had a Double-Double | 4 | 12 |
| Shot over 50% from the floor | 19 | 78 |
| Made 3+ 3FGs | 1 | 4 |
| Shot 5+ Free Throws | 9 | 27 |



25 JUSTYN MUTTS

GRADUATE STUDENT Forward | 6-7 | 230 | Educational Psychology (2nd master's degree)
Millville, New Jersey | Delaware



SEASON/CAREER BESTS

POINTS

Season 24 vs. Notre Dame (1/15/22)
Career 30 at Hofstra (1/23/20)

REBOUNDS

Season 14 vs. Syracuse (2/12/22)
Career 16 vs. UMES (11/29/19)

ASSISTS

Season 11 vs. Syracuse (2/12/22)
Career 11 vs. Syracuse (2/12/22)

BLOCKS

Season 2 (4x), last at BC (1/22/22)
Career 4 (3x), last vs. Hofstra (3/9/20)

STEALS

Season 5 at Pitt (2/5/22)
Career 5 (2x), last at Pitt (2/5/22)

MINUTES

Season 38 (2x), last vs. Syracuse (2/12/22)
Career 39 (2x), last at Miami (2/6/21)

FIELD GOALS MADE

Season 9 vs. Notre Dame (1/15/22)
Career 14 at Hofstra (1/23/20)

FIELD GOALS ATTEMPTED

Season 15 at UNC (1/24/22)
Career 17 at Hofstra (1/23/20)

3-PT. FIELD GOALS MADE

Season 2 (2x), last at Pitt (2/5/22)
Career 3 (2x), last vs. North Carolina (3/11/21)

3-PT. FIELD GOALS ATTEMPTED

Season 4 at Dayton (12/12/21)
Career 5 (3x), last vs. North Carolina (3/11/21)

FREE THROWS MADE

Season 6 (2x), last vs. Virginia (2/14/22)
Career 8 vs. UMES (11/29/19)

FREE THROWS ATTEMPTED

Season 7 at Duke (12/22/21)
Career 8 (3x), last vs. Columbia (12/2/19)

CAREER STATS

| | GP-GS | MIN | AVG | FG-FGA | FG% | 3FG-FGA | 3FG% | FT-FTA | FT% | OFF-DEF-TOT | AVG | PF-FO | AST | TO | BLK | STL | PTS | AVG |
|--------------|---------------|-------------|-------------|----------------|-------------|---------------|-------------|----------------|-------------|--------------------|------------|---------------|------------|------------|------------|------------|-------------|------------|
| 2017-18 | 28-18 | 568 | 20.3 | 71-132 | .538 | 0-1 | .000 | 26-47 | .553 | 38-74-112 | 4.0 | 86-2 | 39 | 42 | 32 | 30 | 168 | 6.0 |
| 2018-19 | | | | | | | | | | | DNP | | | | | | | |
| 2019-20 | 33-32 | 1046 | 31.7 | 162-301 | .538 | 2-18 | .111 | 75-102 | .735 | 66-210-276 | 8.4 | 110-7 | 72 | 82 | 34 | 44 | 401 | 12.2 |
| 2020-21 | 22-21 | 651 | 29.6 | 83-162 | .512 | 15-45 | .333 | 27-53 | .509 | 37-104-141 | 6.4 | 62-2 | 49 | 51 | 17 | 13 | 208 | 9.5 |
| 2021-22 | 27-27 | 798 | 29.6 | 113-212 | .533 | 14-39 | .359 | 38-55 | .691 | 62-137-199 | 7.4 | 69-0 | 90 | 66 | 21 | 33 | 278 | 10.3 |
| TOTAL | 110-98 | 3063 | 27.8 | 429-807 | .532 | 31-103 | .301 | 166-257 | .646 | 203-525-728 | 6.6 | 327-11 | 250 | 241 | 104 | 120 | 1055 | 9.6 |

- Candidate for 2021-22 Senior CLASS Award. *First name pronounced: JUST-in*
- Focused on improving his shooting form in the offseason.
- Started 21 of 22 games he played in last season.
- Reached double-figure scoring nine times in his first season as a Hokie.
- ACC All-Academic Team member in 2020-21.
- At Delaware, led the Blue Hens in rebounding and was fifth in the CAA in rebounds per game with 8.4 in 2019-20.
- Second on the team in points per game (12.2) and turned in 11 double-doubles - the third most in the CAA.
- Had 19 double-digit scoring outings and 13 double-figure rebounding efforts in 2019-20.
- Sat out the 2018-19 season due to NCAA transfer policy.
- As a freshman at High Point, Big South All-Freshman Team honoree.
- Chose the Hokies over Mississippi State and Houston.
- Earned his master's degree from Virginia Tech's OMALS program in May 2021.
- Currently working on his second graduate degree in educational psychology.

2021-22 GAME-BY-GAME STATS

| OPPONENT | DATE | ST | MIN | FG-FGA | PCT | 3FG-FGA | PCT | FT-FTA | PCT | OFF | DEF | TOT | PF | A | T/O | BLK | STL | PTS |
|---------------------|----------|----|-----|--------|-------|---------|-------|--------|-------|-----|-----|-----|----|----|-----|-----|-----|-----|
| Maine | 11/9/21 | * | 23 | 7-13 | .538 | 1-3 | .333 | 0-0 | .000 | 2 | 5 | 7 | 1 | 6 | 1 | 1 | 2 | 15 |
| at Navy | 11/12/21 | * | 34 | 4-5 | .800 | 1-1 | 1.000 | 0-0 | .000 | 1 | 6 | 7 | 2 | 2 | 2 | 0 | 1 | 9 |
| Radford | 11/15/21 | * | 25 | 5-13 | .385 | 1-3 | .333 | 0-0 | .000 | 2 | 6 | 8 | 3 | 1 | 1 | 1 | 0 | 11 |
| St. Francis (Pa.) | 11/18/21 | * | 21 | 3-8 | .375 | 0-2 | .000 | 0-0 | .000 | 0 | 5 | 5 | 3 | 2 | 1 | 0 | 3 | 6 |
| Merrimack | 11/21/21 | * | 22 | 4-5 | .800 | 1-1 | 1.000 | 0-0 | .000 | 2 | 5 | 7 | 3 | 5 | 2 | 0 | 1 | 9 |
| vs. Memphis | 11/24/21 | * | 38 | 3-6 | .500 | 0-2 | .000 | 1-2 | .500 | 4 | 8 | 12 | 2 | 3 | 3 | 0 | 4 | 7 |
| vs. Xavier | 11/26/21 | * | 32 | 2-6 | .333 | 1-2 | .500 | 0-2 | .000 | 3 | 8 | 11 | 2 | 3 | 3 | 1 | 1 | 5 |
| at Maryland | 12/1/21 | * | 31 | 6-12 | .500 | 2-3 | .667 | 2-4 | .500 | 2 | 2 | 4 | 4 | 2 | 2 | 0 | 2 | 16 |
| Wake Forest | 12/4/21 | * | 28 | 7-10 | .700 | 1-3 | .333 | 0-0 | .000 | 1 | 2 | 3 | 3 | 3 | 3 | 0 | 0 | 15 |
| Cornell | 12/8/21 | * | 20 | 3-4 | .750 | 0-0 | .000 | 4-4 | 1.000 | 3 | 5 | 8 | 2 | 4 | 3 | 1 | 0 | 10 |
| at Dayton | 12/12/21 | * | 27 | 3-9 | .333 | 0-4 | .000 | 2-5 | .400 | 3 | 7 | 10 | 4 | 1 | 2 | 1 | 0 | 8 |
| vs. St. Bonaventure | 12/17/21 | * | 23 | 1-1 | 1.000 | 0-0 | .000 | 0-0 | .000 | 1 | 6 | 7 | 1 | 2 | 3 | 0 | 2 | 2 |
| at Duke | 12/22/21 | * | 34 | 7-14 | .500 | 0-1 | .000 | 6-7 | .857 | 4 | 5 | 9 | 4 | 3 | 1 | 1 | 1 | 20 |
| NC State | 1/4/22 | * | 35 | 3-7 | .429 | 0-0 | .000 | 0-0 | .000 | 1 | 6 | 7 | 4 | 2 | 6 | 2 | 2 | 6 |
| at Virginia | 1/12/22 | * | 28 | 1-2 | .500 | 0-1 | .000 | 0-0 | .000 | 0 | 4 | 4 | 4 | 2 | 1 | 2 | 1 | 2 |
| Notre Dame | 1/15/22 | * | 33 | 9-11 | .818 | 1-1 | 1.000 | 5-6 | .833 | 2 | 5 | 7 | 2 | 3 | 2 | 1 | 1 | 24 |
| at NC State | 1/19/22 | * | 33 | 6-8 | .750 | 1-1 | 1.000 | 0-0 | .000 | 4 | 5 | 9 | 2 | 4 | 4 | 2 | 0 | 13 |
| at Boston College | 1/22/22 | * | 26 | 2-5 | .400 | 0-0 | .000 | 0-0 | .000 | 1 | 2 | 3 | 4 | 3 | 1 | 2 | 1 | 4 |
| at North Carolina | 1/24/22 | * | 32 | 8-15 | .533 | 1-3 | .333 | 1-4 | .250 | 1 | 9 | 10 | 4 | 2 | 2 | 1 | 1 | 18 |
| Miami | 1/26/22 | * | 29 | 4-7 | .571 | 1-1 | 1.000 | 0-0 | .000 | 5 | 5 | 10 | 4 | 8 | 4 | 1 | 0 | 9 |
| at Florida State | 1/29/22 | * | 24 | 4-5 | .800 | 0-0 | .000 | 2-2 | 1.000 | 3 | 2 | 5 | 3 | 4 | 2 | 0 | 1 | 10 |
| Georgia Tech | 2/2/22 | * | 33 | 4-4 | 1.000 | 0-0 | .000 | 2-2 | 1.000 | 5 | 3 | 8 | 2 | 4 | 2 | 1 | 0 | 10 |
| at Pittsburgh | 2/5/22 | * | 33 | 5-10 | .500 | 2-3 | .667 | 4-6 | .667 | 2 | 3 | 5 | 2 | 2 | 8 | 0 | 5 | 16 |
| Pittsburgh | 2/7/22 | * | 22 | 1-4 | .250 | 0-0 | .000 | 1-2 | .500 | 3 | 6 | 9 | 1 | 0 | 2 | 0 | 1 | 3 |
| Syracuse | 2/12/22 | * | 38 | 5-10 | .500 | 0-0 | .000 | 2-2 | 1.000 | 4 | 10 | 14 | 1 | 11 | 1 | 1 | 0 | 12 |
| Virginia | 2/14/22 | * | 37 | 1-6 | .167 | 0-1 | .000 | 6-6 | 1.000 | 2 | 4 | 6 | 0 | 5 | 0 | 1 | 2 | 8 |
| North Carolina | 2/19/22 | * | 37 | 5-12 | .417 | 0-3 | .000 | 0-1 | .000 | 2 | 3 | 5 | 2 | 3 | 4 | 1 | 1 | 10 |
| at Georgia Tech | 2/23/22 | | | | | | | | | | | | | | | | | |
| at Miami | 2/26/22 | | | | | | | | | | | | | | | | | |
| Louisville | 3/1/22 | | | | | | | | | | | | | | | | | |
| at Clemson | 3/5/22 | | | | | | | | | | | | | | | | | |

PRODUCTION TRACKER

| | This Season | Career |
|------------------------------|-------------|--------|
| Scored 10+ Points | 14 | 47 |
| Scored 20+ Points | 2 | 9 |
| Led Tech in Scoring | 3 | 5 |
| Had 10+ Rebounds | 6 | 21 |
| Led Tech in Rebounding | 15 | 21 |
| Had a Double-Double | 2 | 14 |
| Shot over 50% from the floor | 18 | 65 |
| Made 3+ 3FGs | - | 2 |
| Shot 5+ Free Throws | 4 | 18 |



VIRGINIA TECH MEN'S BASKETBALL

COMBINED TEAM STATS

Game Records

| Record | Overall | Home | Away | Neutral |
|----------------|---------|------|------|---------|
| ALL GAMES | 16-11 | 10-4 | 5-5 | 1-2 |
| CONFERENCE | 8-8 | 5-4 | 3-4 | 0-0 |
| NON-CONFERENCE | 8-3 | 5-0 | 2-1 | 1-2 |

Score by Periods

| Team | 1st | 2nd | OT | TOT |
|---------------|-----|-----|----|------|
| Virginia Tech | 936 | 956 | 0 | 1892 |
| Opponents | 774 | 891 | 0 | 1665 |

Team Box Score

| No. | Player | | | | Total | | 3-Point | | F-Throw | | Rebounds | | | | | | | | | | | |
|------------------|------------------|-----------|-------------|------|-----------------|-------------|----------------|-------------|----------------|-------------|------------|------------|------------|-------------|------------|----------|------------|------------|-----------|------------|-------------|-------------|
| | | GP-GS | MIN | AVG | FG-FGA | FG% | 3FG-3FGA | 3FG% | FT-FTA | FT% | OFF | DEF | TOT | AVG | PF | DQ | A | TO | BLK | STL | PTS | AVG |
| 22 | ALUMA, Keve | 27-27 | 821:46 | 30.4 | 166-312 | .532 | 17-57 | .298 | 79-101 | .782 | 59 | 112 | 171 | 6.3 | 65 | 1 | 49 | 47 | 24 | 20 | 428 | 15.9 |
| 25 | MUTTS, Justyn | 27-27 | 795:34 | 29.5 | 113-212 | .533 | 14-39 | .359 | 38-55 | .691 | 63 | 137 | 200 | 7.4 | 69 | 0 | 90 | 66 | 21 | 33 | 278 | 10.3 |
| 4 | ALLEYNE, Nahiem | 27-27 | 849:10 | 31.5 | 91-250 | .364 | 49-133 | .368 | 45-52 | .865 | 2 | 75 | 77 | 2.9 | 39 | 0 | 45 | 36 | 1 | 14 | 276 | 10.2 |
| 0 | CATTOOR, Hunter | 27-27 | 895:41 | 33.2 | 91-208 | .438 | 66-150 | .440 | 25-34 | .735 | 10 | 103 | 113 | 4.2 | 56 | 0 | 54 | 27 | 5 | 28 | 273 | 10.1 |
| 5 | MURPHY, Storm | 27-27 | 744:31 | 27.6 | 82-187 | .439 | 42-117 | .359 | 13-19 | .684 | 7 | 43 | 50 | 1.9 | 44 | 0 | 73 | 43 | 0 | 12 | 219 | 8.1 |
| 13 | MADDOX, Darius | 27-0 | 412:35 | 15.3 | 49-97 | .505 | 26-51 | .510 | 22-27 | .815 | 8 | 33 | 41 | 1.5 | 26 | 0 | 16 | 12 | 8 | 9 | 146 | 5.4 |
| 3 | PEDULLA, Sean | 27-0 | 313:51 | 11.6 | 39-83 | .470 | 23-42 | .548 | 6-9 | .667 | 3 | 25 | 28 | 1.0 | 35 | 2 | 40 | 22 | 1 | 13 | 107 | 4.0 |
| 1 | N'GUESSAN, David | 27-0 | 375:20 | 13.9 | 43-87 | .494 | 4-13 | .308 | 16-32 | .500 | 21 | 55 | 76 | 2.8 | 40 | 0 | 19 | 15 | 17 | 8 | 106 | 3.9 |
| 21 | OJIAKO, John | 17-0 | 116:10 | 6.8 | 17-28 | .607 | 0-0 | .000 | 9-11 | .818 | 16 | 17 | 33 | 1.9 | 13 | 0 | 2 | 7 | 7 | 0 | 43 | 2.5 |
| 11 | HAYGA, Jalen | 9-0 | 24:32 | 2.7 | 3-7 | .429 | 0-0 | .000 | 1-3 | .333 | 3 | 2 | 5 | 0.6 | 2 | 0 | 0 | 2 | 0 | 0 | 7 | 0.8 |
| 14 | VARGA, Ben | 6-0 | 14:02 | 2.3 | 1-5 | .200 | 1-4 | .250 | 0-0 | .000 | 0 | 0 | 0 | 0.0 | 0 | 0 | 1 | 0 | 0 | 0 | 3 | 0.5 |
| 15 | KIDD, Lynn | 7-0 | 21:30 | 3.1 | 1-6 | .167 | 0-0 | .000 | 1-1 | 1.000 | 4 | 4 | 8 | 1.1 | 0 | 0 | 0 | 3 | 2 | 0 | 3 | 0.4 |
| 10 | JOHNSON, Camden | 7-0 | 15:18 | 2.2 | 1-2 | .500 | 1-2 | .500 | 0-0 | .000 | 0 | 2 | 2 | 0.3 | 1 | 0 | 1 | 0 | 0 | 1 | 3 | 0.4 |
| Team | | | | | | | | | | | 28 | 26 | 54 | | | | | 9 | | | | |
| Total | | 27 | 5400 | | 697-1484 | .470 | 243-608 | .400 | 255-344 | .741 | 224 | 634 | 858 | 31.8 | 390 | 3 | 390 | 289 | 86 | 138 | 1892 | 70.1 |
| Opponents | | 27 | 5400 | | 614-1452 | .423 | 174-538 | .323 | 263-351 | .749 | 236 | 597 | 833 | 30.9 | 395 | 4 | 303 | 330 | 85 | 164 | 1665 | 61.7 |

Team Statistics

| | HOKIES | OPP |
|------------------------|-----------------|-----------------|
| Scoring | 1892 | 1665 |
| Points per game | 70.1 | 61.7 |
| Scoring margin | +8.4 | - |
| Field goals-att | 697-1484 | 614-1452 |
| Field goal pct | .470 | .423 |
| 3 point fg-att | 243-608 | 174-538 |
| 3-point FG pct | .400 | .323 |
| 3-pt FG made per game | 9.0 | 6.4 |
| Free throws-att | 255-344 | 263-351 |
| Free throw pct | .741 | .749 |
| F-Throws made per game | 9.4 | 9.7 |
| Rebounds | 858 | 833 |
| Rebounds per game | 31.8 | 30.9 |
| Rebounding margin | +0.9 | - |
| Assists | 390 | 303 |
| Assists per game | 14.4 | 11.2 |
| Turnovers | 289 | 330 |
| Turnovers per game | 10.7 | 12.2 |
| Turnover margin | +1.5 | - |
| Assist/turnover ratio | 1.3 | 0.9 |
| Steals | 138 | 164 |
| Steals per game | 5.1 | 6.1 |
| Blocks | 86 | 85 |
| Blocks per game | 3.2 | 3.1 |
| Winning streak | 0 | - |
| Home win streak | 0 | - |
| Attendance | 105349 | 114456 |
| Home games-Avg/Game | 14-7525 | 10-11446 |
| Neutral site-Avg/Game | - | 3-935 |

Team Results

| Date | Opponent | | Score | Att. |
|------------|--------------------|---|-------|-------|
| 11/09/2021 | Maine | W | 82-47 | 6473 |
| 11/12/2021 | at Navy | W | 77-57 | 4784 |
| 11/15/2021 | Radford | W | 65-39 | 6835 |
| 11/18/2021 | Saint Francis (PA) | W | 85-55 | 6437 |
| 11/21/2021 | Merrimack | W | 72-43 | 4730 |
| 11/24/2021 | vs Memphis | L | 61-69 | 2804 |
| 11/26/2021 | vs Xavier | L | 58-59 | 0 |
| 12/01/2021 | at Maryland | W | 62-58 | 15988 |
| 12/04/2021 | Wake Forest | L | 61-80 | 8925 |
| 12/08/2021 | Cornell | W | 93-60 | 6403 |
| 12/12/2021 | at Dayton | L | 57-62 | 13407 |
| 12/17/2021 | vs St. Bonaventure | W | 86-49 | 0 |
| 12/22/2021 | at Duke | L | 65-76 | 9314 |
| 01/04/2022 | NC State | L | 63-68 | 5148 |
| 01/12/2022 | at Virginia | L | 52-54 | 13573 |
| 01/15/2022 | Notre Dame | W | 79-73 | 8925 |
| 01/19/2022 | at NC State | W | 62-59 | 13286 |
| 01/22/2022 | at Boston College | L | 63-68 | 4714 |
| 01/24/2022 | at North Carolina | L | 68-78 | 19357 |
| 01/26/2022 | Miami (FL) | L | 75-78 | 7086 |
| 01/29/2022 | at Florida St. | W | 85-72 | 11500 |
| 02/02/2022 | Georgia Tech | W | 81-66 | 6887 |
| 02/05/2022 | at Pittsburgh | W | 76-71 | 8533 |
| 02/07/2022 | Pittsburgh | W | 74-47 | 8925 |
| 02/12/2022 | Syracuse | W | 71-59 | 8925 |
| 02/14/2022 | Virginia | W | 62-53 | 9825 |
| 02/19/2022 | North Carolina | L | 57-65 | 9825 |

VIRGINIA TECH MEN'S BASKETBALL

TEAM GAME-BY-GAME

| Opponent | Date | Score | W | Total | | 3-Pointers | | Free throws | | Rebounds | | | | | | | | | | |
|--------------------|------------|-------------|---|-----------------|-------------|----------------|-------------|----------------|-------------|------------|------------|------------|-------------|------------|------------|------------|-----------|------------|-------------|-------------|
| | | | | FG-FGA | PCT | 3FG-3FGA | PCT | FT-FTA | PCT | OFF | DEF | TOT | AVG | PF | A | TO | BLK | STL | PTS | AVG |
| Maine | 11/09/2021 | 82-47 | W | 35-66 | .530 | 9-21 | .429 | 3-5 | .600 | 9 | 26 | 35 | 35.0 | 11 | 18 | 8 | 3 | 4 | 82 | 82.0 |
| at Navy | 11/12/2021 | 77-57 | W | 27-54 | .500 | 8-19 | .421 | 15-19 | .789 | 8 | 27 | 35 | 35.0 | 17 | 14 | 9 | 2 | 5 | 77 | 79.5 |
| Radford | 11/15/2021 | 65-39 | W | 25-58 | .431 | 10-23 | .435 | 5-6 | .833 | 7 | 34 | 41 | 37.0 | 14 | 10 | 15 | 3 | 7 | 65 | 74.7 |
| Saint Francis (PA) | 11/18/2021 | 85-55 | W | 31-60 | .517 | 7-20 | .350 | 16-20 | .800 | 10 | 32 | 42 | 38.3 | 14 | 14 | 8 | 4 | 6 | 85 | 77.3 |
| Merrimack | 11/21/2021 | 72-43 | W | 27-49 | .551 | 11-23 | .478 | 7-12 | .583 | 7 | 25 | 32 | 37.0 | 9 | 15 | 12 | 5 | 5 | 72 | 76.2 |
| vs Memphis | 11/24/2021 | 61-69 | L | 19-56 | .339 | 7-21 | .333 | 16-22 | .727 | 9 | 24 | 33 | 36.3 | 20 | 10 | 13 | 0 | 8 | 61 | 73.7 |
| vs Xavier | 11/26/2021 | 58-59 | L | 22-54 | .407 | 8-23 | .348 | 6-10 | .600 | 5 | 23 | 28 | 35.1 | 12 | 14 | 8 | 1 | 4 | 58 | 71.4 |
| at Maryland | 12/01/2021 | 62-58 | W | 23-60 | .383 | 9-20 | .450 | 7-12 | .583 | 11 | 22 | 33 | 34.9 | 15 | 15 | 8 | 4 | 6 | 62 | 70.3 |
| Wake Forest | 12/04/2021 | 61-80 | L | 23-56 | .411 | 8-27 | .296 | 7-8 | .875 | 11 | 14 | 25 | 33.8 | 13 | 14 | 12 | 2 | 3 | 61 | 69.2 |
| Cornell | 12/08/2021 | 93-60 | W | 34-63 | .540 | 12-23 | .522 | 13-17 | .765 | 12 | 28 | 40 | 34.4 | 14 | 16 | 12 | 6 | 4 | 93 | 71.6 |
| at Dayton | 12/12/2021 | 57-62 | L | 21-55 | .382 | 6-22 | .273 | 9-14 | .643 | 9 | 23 | 32 | 34.2 | 17 | 11 | 13 | 2 | 5 | 57 | 70.3 |
| vs St. Bonaventure | 12/17/2021 | 86-49 | W | 28-51 | .549 | 13-28 | .464 | 17-23 | .739 | 9 | 25 | 34 | 34.2 | 13 | 14 | 14 | 5 | 8 | 86 | 71.6 |
| at Duke | 12/22/2021 | 65-76 | L | 26-61 | .426 | 5-19 | .263 | 8-9 | .889 | 12 | 19 | 31 | 33.9 | 18 | 16 | 10 | 1 | 4 | 65 | 71.1 |
| NC State | 01/04/2022 | 63-68 | L | 23-53 | .434 | 8-23 | .348 | 9-11 | .818 | 8 | 18 | 26 | 33.4 | 13 | 14 | 10 | 3 | 3 | 63 | 70.5 |
| at Virginia | 01/12/2022 | 52-54 | L | 21-50 | .420 | 7-20 | .350 | 3-3 | 1.000 | 6 | 23 | 29 | 33.1 | 16 | 13 | 12 | 6 | 5 | 52 | 69.3 |
| Notre Dame | 01/15/2022 | 79-73 | W | 29-49 | .592 | 10-20 | .500 | 11-15 | .733 | 5 | 23 | 28 | 32.8 | 18 | 13 | 10 | 4 | 1 | 79 | 69.9 |
| at NC State | 01/19/2022 | 62-59 | W | 26-53 | .491 | 7-24 | .292 | 3-4 | .750 | 12 | 25 | 37 | 33.0 | 17 | 13 | 17 | 5 | 5 | 62 | 69.4 |
| at Boston College | 01/22/2022 | 63-68 | L | 23-53 | .434 | 7-17 | .412 | 10-11 | .909 | 8 | 15 | 23 | 32.4 | 18 | 13 | 7 | 3 | 7 | 63 | 69.1 |
| at North Carolina | 01/24/2022 | 68-78 | L | 27-58 | .466 | 7-18 | .389 | 7-11 | .636 | 5 | 27 | 32 | 32.4 | 21 | 13 | 9 | 2 | 2 | 68 | 69.0 |
| Miami (FL) | 01/26/2022 | 75-78 | L | 25-50 | .500 | 13-26 | .500 | 12-15 | .800 | 9 | 19 | 28 | 32.2 | 9 | 20 | 14 | 6 | 2 | 75 | 69.3 |
| at Florida St. | 01/29/2022 | 85-72 | W | 32-52 | .615 | 18-25 | .720 | 3-5 | .600 | 4 | 14 | 18 | 31.5 | 16 | 16 | 10 | 2 | 6 | 85 | 70.0 |
| Georgia Tech | 02/02/2022 | 81-66 | W | 28-53 | .528 | 8-20 | .400 | 17-22 | .773 | 9 | 27 | 36 | 31.7 | 11 | 16 | 14 | 3 | 4 | 81 | 70.5 |
| at Pittsburgh | 02/05/2022 | 76-71 | W | 26-45 | .578 | 14-26 | .538 | 10-16 | .625 | 7 | 19 | 26 | 31.5 | 13 | 15 | 16 | 1 | 12 | 76 | 70.8 |
| Pittsburgh | 02/07/2022 | 74-47 | W | 29-55 | .527 | 13-27 | .481 | 3-6 | .500 | 10 | 26 | 36 | 31.7 | 12 | 20 | 9 | 1 | 6 | 74 | 70.9 |
| Syracuse | 02/12/2022 | 71-59 | W | 23-60 | .383 | 8-27 | .296 | 17-21 | .810 | 9 | 32 | 41 | 32.0 | 9 | 20 | 4 | 5 | 6 | 71 | 70.9 |
| Virginia | 02/14/2022 | 62-53 | W | 20-46 | .435 | 5-20 | .250 | 17-21 | .810 | 4 | 22 | 26 | 31.8 | 14 | 12 | 6 | 6 | 4 | 62 | 70.6 |
| North Carolina | 02/19/2022 | 57-65 | L | 24-64 | .375 | 5-26 | .192 | 4-6 | .667 | 9 | 22 | 31 | 31.8 | 16 | 11 | 9 | 1 | 6 | 57 | 70.1 |
| Total | | 1892 | | 697-1484 | .470 | 243-608 | .400 | 255-344 | .741 | 224 | 634 | 858 | 31.8 | 390 | 390 | 289 | 86 | 138 | 1892 | 70.1 |
| Opponents | | 1665 | | 614-1452 | .423 | 174-538 | .323 | 263-351 | .749 | 236 | 597 | 833 | 30.9 | 395 | 303 | 330 | 85 | 164 | 1665 | 61.7 |

Virginia Tech Averages

| Games Played | Points/game | FG Pct | 3FG Pct | FT Pct | Rebounds/game | Assists/game | Turnovers/game | Assist/Turnover ratio | Steals/game | Blocks/game |
|--------------|-------------|--------|---------|--------|---------------|--------------|----------------|-----------------------|-------------|-------------|
| 27 | 70.1 | 47.0 | 40.0 | 74.1 | 31.8 | 14.4 | 10.7 | 1.3 | 5.1 | 3.2 |

OPPONENTS GAME-BY-GAME

| Opponent | Date | Score | W | Total | | 3-Pointers | | Free throws | | Rebounds | | | | | | | | | | |
|--------------------|------------|-------------|---|-----------------|-------------|----------------|-------------|----------------|-------------|------------|------------|------------|-------------|------------|------------|------------|-----------|------------|-------------|-------------|
| | | | | FG-FGA | PCT | 3FG-3FGA | PCT | FT-FTA | PCT | OFF | DEF | TOT | AVG | PF | A | TO | BLK | STL | PTS | AVG |
| Maine | 11/09/2021 | 82-47 | W | 20-61 | .328 | 4-22 | .182 | 3-3 | 1.000 | 13 | 24 | 37 | 37.0 | 11 | 9 | 19 | 3 | 3 | 47 | 47.0 |
| at Navy | 11/12/2021 | 77-57 | W | 20-51 | .392 | 3-25 | .120 | 14-19 | .737 | 7 | 22 | 29 | 33.0 | 18 | 9 | 10 | 3 | 6 | 57 | 52.0 |
| Radford | 11/15/2021 | 65-39 | W | 14-50 | .280 | 2-24 | .083 | 9-15 | .600 | 7 | 25 | 32 | 32.7 | 13 | 8 | 18 | 2 | 11 | 39 | 47.7 |
| Saint Francis (PA) | 11/18/2021 | 85-55 | W | 21-63 | .333 | 6-23 | .261 | 7-11 | .636 | 10 | 20 | 30 | 32.0 | 20 | 10 | 9 | 3 | 3 | 55 | 49.5 |
| Merrimack | 11/21/2021 | 72-43 | W | 19-49 | .388 | 5-20 | .250 | 0-0 | .000 | 5 | 17 | 22 | 30.0 | 11 | 8 | 15 | 3 | 4 | 43 | 48.2 |
| vs Memphis | 11/24/2021 | 61-69 | L | 24-61 | .393 | 5-19 | .263 | 16-20 | .800 | 15 | 30 | 45 | 32.5 | 21 | 10 | 14 | 4 | 8 | 69 | 51.7 |
| vs Xavier | 11/26/2021 | 58-59 | L | 22-46 | .478 | 10-22 | .455 | 5-8 | .625 | 2 | 28 | 30 | 32.1 | 15 | 13 | 14 | 2 | 5 | 59 | 52.7 |
| at Maryland | 12/01/2021 | 62-58 | W | 23-55 | .418 | 1-13 | .077 | 11-11 | 1.000 | 9 | 30 | 39 | 33.0 | 12 | 6 | 15 | 7 | 4 | 58 | 53.4 |
| Wake Forest | 12/04/2021 | 61-80 | L | 33-52 | .635 | 7-16 | .438 | 7-12 | .583 | 7 | 21 | 28 | 32.4 | 11 | 17 | 10 | 2 | 5 | 80 | 56.3 |
| Cornell | 12/08/2021 | 93-60 | W | 20-52 | .385 | 8-26 | .308 | 12-16 | .750 | 6 | 17 | 23 | 31.5 | 14 | 16 | 16 | 2 | 7 | 60 | 56.7 |
| at Dayton | 12/12/2021 | 57-62 | L | 21-50 | .420 | 7-18 | .389 | 13-21 | .619 | 10 | 28 | 38 | 32.1 | 18 | 15 | 15 | 0 | 9 | 62 | 57.2 |
| vs St. Bonaventure | 12/17/2021 | 86-49 | W | 18-54 | .333 | 6-23 | .261 | 7-13 | .538 | 12 | 15 | 27 | 31.7 | 17 | 8 | 20 | 5 | 7 | 49 | 56.5 |
| at Duke | 12/22/2021 | 65-76 | L | 29-54 | .537 | 5-15 | .333 | 13-16 | .813 | 8 | 24 | 32 | 31.7 | 15 | 10 | 11 | 6 | 8 | 76 | 58.0 |
| NC State | 01/04/2022 | 63-68 | L | 26-59 | .441 | 9-24 | .375 | 7-9 | .778 | 14 | 22 | 36 | 32.0 | 16 | 11 | 9 | 3 | 6 | 68 | 58.7 |
| at Virginia | 01/12/2022 | 52-54 | L | 20-50 | .400 | 3-13 | .231 | 11-16 | .688 | 9 | 22 | 31 | 31.9 | 10 | 12 | 8 | 3 | 6 | 54 | 58.4 |
| Notre Dame | 01/15/2022 | 79-73 | W | 26-57 | .456 | 8-20 | .400 | 13-18 | .722 | 7 | 18 | 25 | 31.5 | 13 | 12 | 3 | 0 | 4 | 73 | 59.3 |
| at NC State | 01/19/2022 | 62-59 | W | 23-56 | .411 | 8-26 | .308 | 5-9 | .556 | 11 | 15 | 26 | 31.2 | 11 | 10 | 9 | 1 | 11 | 59 | 59.3 |
| at Boston College | 01/22/2022 | 63-68 | L | 25-52 | .481 | 4-12 | .333 | 14-19 | .737 | 16 | 22 | 38 | 31.6 | 14 | 15 | 10 | 5 | 3 | 68 | 59.8 |
| at North Carolina | 01/24/2022 | 68-78 | L | 23-63 | .365 | 10-25 | .400 | 22-26 | .846 | 16 | 27 | 43 | 32.2 | 15 | 13 | 7 | 4 | 6 | 78 | 60.7 |
| Miami (FL) | 01/26/2022 | 75-78 | L | 29-53 | .547 | 11-18 | .611 | 9-10 | .900 | 5 | 17 | 22 | 31.7 | 13 | 14 | 10 | 4 | 10 | 78 | 61.6 |
| at Florida St. | 01/29/2022 | 85-72 | W | 26-52 | .500 | 5-13 | .385 | 15-17 | .882 | 11 | 14 | 25 | 31.3 | 9 | 16 | 14 | 3 | 7 | 72 | 62.1 |
| Georgia Tech | 02/02/2022 | 81-66 | W | 24-60 | .400 | 10-25 | .400 | 8-8 | 1.000 | 7 | 19 | 26 | 31.1 | 23 | 8 | 12 | 2 | 7 | 66 | 62.3 |
| at Pittsburgh | 02/05/2022 | 76-71 | W | 25-44 | .568 | 9-18 | .500 | 12-14 | .857 | 2 | 16 | 18 | 30.5 | 14 | 11 | 15 | 1 | 11 | 71 | 62.7 |
| Pittsburgh | 02/07/2022 | 74-47 | W | 15-40 | .375 | 10-20 | .500 | 7-9 | .778 | 1 | 18 | 19 | 30.0 | 14 | 11 | 11 | 6 | 3 | 47 | 62.0 |
| Syracuse | 02/12/2022 | 71-59 | W | 24-64 | .375 | 10-27 | .370 | 1-4 | .250 | 10 | 31 | 41 | 30.5 | 18 | 9 | 11 | 3 | 2 | 59 | 61.9 |
| Virginia | 02/14/2022 | 62-53 | W | 22-55 | .400 | 0-9 | .000 | 9-12 | .750 | 11 | 22 | 33 | 30.6 | 18 | 9 | 10 | 2 | 4 | 53 | 61.5 |
| North Carolina | 02/19/2022 | 57-65 | L | 22-49 | .449 | 8-22 | .364 | 13-15 | .867 | 5 | 33 | 38 | 30.9 | 11 | 13 | 15 | 6 | 4 | 65 | 61.7 |
| Total | | 1665 | | 614-1452 | .423 | 174-538 | .323 | 263-351 | .749 | 236 | 597 | 833 | 30.9 | 395 | 303 | 330 | 85 | 164 | 1665 | 61.7 |
| Virginia Tech | | 1892 | | 697-1484 | .470 | 243-608 | .400 | 255-344 | .741 | 224 | 634 | 858 | 31.8 | 390 | 390 | 289 | 86 | 138 | 1892 | 70.1 |

Opponents Averages

| Games Played | Points/game | FG Pct | 3FG Pct | FT Pct | Rebounds/game | Assists/game | Turnovers/game | Assist/Turnover ratio | Steals/game | Blocks/game |
|--------------|-------------|--------|---------|--------|---------------|--------------|----------------|-----------------------|-------------|-------------|
| 27 | 61.7 | 42.3 | 32.3 | 74.9 | 30.9 | 11.2 | 12.2 | 0.9 | 6.1 | 3.1 |

TEAM CATEGORY LEADERS

Points

| ## | Player | G | Pts | Pts/G |
|----|------------------|----|-----|-------|
| 22 | Aluma, Keve | 27 | 428 | 15.9 |
| 25 | Mutts, Justyn | 27 | 278 | 10.3 |
| 4 | Alleyne, Nahiem | 27 | 276 | 10.2 |
| 0 | Cattoor, Hunter | 27 | 273 | 10.1 |
| 5 | Murphy, Storm | 27 | 219 | 8.1 |
| 13 | Maddox, Darius | 27 | 146 | 5.4 |
| 3 | Pedulla, Sean | 27 | 107 | 4.0 |
| 1 | N'Guessan, David | 27 | 106 | 3.9 |
| 21 | Ojiako, John | 17 | 43 | 2.5 |
| 11 | Haynes, Jalen | 9 | 7 | 0.8 |
| 14 | Varga, Ben | 6 | 3 | 0.5 |
| 15 | Kidd, Lynn | 7 | 3 | 0.4 |
| 10 | Johnson, Camden | 7 | 3 | 0.4 |

Scoring Average

| ## | Player | G | Pts | Pts/G |
|----|------------------|----|-----|-------|
| 22 | Aluma, Keve | 27 | 428 | 15.9 |
| 25 | Mutts, Justyn | 27 | 278 | 10.3 |
| 4 | Alleyne, Nahiem | 27 | 276 | 10.2 |
| 0 | Cattoor, Hunter | 27 | 273 | 10.1 |
| 5 | Murphy, Storm | 27 | 219 | 8.1 |
| 13 | Maddox, Darius | 27 | 146 | 5.4 |
| 3 | Pedulla, Sean | 27 | 107 | 4.0 |
| 1 | N'Guessan, David | 27 | 106 | 3.9 |
| 21 | Ojiako, John | 17 | 43 | 2.5 |
| 11 | Haynes, Jalen | 9 | 7 | 0.8 |
| 14 | Varga, Ben | 6 | 3 | 0.5 |
| 15 | Kidd, Lynn | 7 | 3 | 0.4 |
| 10 | Johnson, Camden | 7 | 3 | 0.4 |

Field Goal Percentage

| ## | Player | FG | Att | Pct |
|----|------------------|-----|-----|------|
| 21 | Ojiako, John | 17 | 28 | .607 |
| 25 | Mutts, Justyn | 113 | 212 | .533 |
| 22 | Aluma, Keve | 166 | 312 | .532 |
| 13 | Maddox, Darius | 49 | 97 | .505 |
| 10 | Johnson, Camden | 1 | 2 | .500 |
| 1 | N'Guessan, David | 43 | 87 | .494 |
| 3 | Pedulla, Sean | 39 | 83 | .470 |
| 5 | Murphy, Storm | 82 | 187 | .439 |
| 0 | Cattoor, Hunter | 91 | 208 | .438 |
| 11 | Haynes, Jalen | 3 | 7 | .429 |
| 4 | Alleyne, Nahiem | 91 | 250 | .364 |
| 14 | Varga, Ben | 1 | 5 | .200 |
| 15 | Kidd, Lynn | 1 | 6 | .167 |

Field Goal Attempts

| ## | Player | G | Att | Att/G |
|----|-----------------|----|-----|-------|
| 22 | Aluma, Keve | 27 | 312 | 11.6 |
| 4 | Alleyne, Nahiem | 27 | 250 | 9.3 |
| 25 | Mutts, Justyn | 27 | 212 | 7.9 |
| 0 | Cattoor, Hunter | 27 | 208 | 7.7 |
| 5 | Murphy, Storm | 27 | 187 | 6.9 |

Field Goals Made

| ## | Player | G | Made | Made/G |
|----|-----------------|----|------|--------|
| 22 | Aluma, Keve | 27 | 166 | 6.1 |
| 25 | Mutts, Justyn | 27 | 113 | 4.2 |
| 4 | Alleyne, Nahiem | 27 | 91 | 3.4 |
| 0 | Cattoor, Hunter | 27 | 91 | 3.4 |
| 5 | Murphy, Storm | 27 | 82 | 3.0 |

TEAM CATEGORY LEADERS

3-Point FG Percentage

| ## | Player | 3FG | Att | Pct |
|----|------------------|-----|-----|------|
| 3 | Pedulla, Sean | 23 | 42 | .548 |
| 13 | Maddox, Darius | 26 | 51 | .510 |
| 10 | Johnson, Camden | 1 | 2 | .500 |
| 0 | Cattoor, Hunter | 66 | 150 | .440 |
| 4 | Alleyne, Nahiem | 49 | 133 | .368 |
| 25 | Mutts, Justyn | 14 | 39 | .359 |
| 5 | Murphy, Storm | 42 | 117 | .359 |
| 1 | N'Guessan, David | 4 | 13 | .308 |
| 22 | Aluma, Keve | 17 | 57 | .298 |
| 14 | Varga, Ben | 1 | 4 | .250 |

3-Point FG Attempts

| ## | Player | G | Att | Att/G |
|----|-----------------|----|-----|-------|
| 0 | Cattoor, Hunter | 27 | 150 | 5.6 |
| 4 | Alleyne, Nahiem | 27 | 133 | 4.9 |
| 5 | Murphy, Storm | 27 | 117 | 4.3 |
| 22 | Aluma, Keve | 27 | 57 | 2.1 |
| 13 | Maddox, Darius | 27 | 51 | 1.9 |

3-Point FG Made

| ## | Player | G | Made | Made/G |
|----|-----------------|----|------|--------|
| 0 | Cattoor, Hunter | 27 | 66 | 2.4 |
| 4 | Alleyne, Nahiem | 27 | 49 | 1.8 |
| 5 | Murphy, Storm | 27 | 42 | 1.6 |
| 13 | Maddox, Darius | 27 | 26 | 1.0 |
| 3 | Pedulla, Sean | 27 | 23 | 0.9 |

Free Throw Percentage

| ## | Player | Made | Att | Pct |
|----|------------------|------|-----|-------|
| 15 | Kidd, Lynn | 1 | 1 | 1.000 |
| 4 | Alleyne, Nahiem | 45 | 52 | .865 |
| 21 | Ojiako, John | 9 | 11 | .818 |
| 13 | Maddox, Darius | 22 | 27 | .815 |
| 22 | Aluma, Keve | 79 | 101 | .782 |
| 0 | Cattoor, Hunter | 25 | 34 | .735 |
| 25 | Mutts, Justyn | 38 | 55 | .691 |
| 5 | Murphy, Storm | 13 | 19 | .684 |
| 3 | Pedulla, Sean | 6 | 9 | .667 |
| 1 | N'Guessan, David | 16 | 32 | .500 |
| 11 | Haynes, Jalen | 1 | 3 | .333 |

Free Throw Attempts

| ## | Player | G | Att | Att/G |
|----|------------------|----|-----|-------|
| 22 | Aluma, Keve | 27 | 101 | 3.7 |
| 25 | Mutts, Justyn | 27 | 55 | 2.0 |
| 4 | Alleyne, Nahiem | 27 | 52 | 1.9 |
| 0 | Cattoor, Hunter | 27 | 34 | 1.3 |
| 1 | N'Guessan, David | 27 | 32 | 1.2 |

Free Throws Made

| ## | Player | G | Made | Made/G |
|----|-----------------|----|------|--------|
| 22 | Aluma, Keve | 27 | 79 | 2.9 |
| 4 | Alleyne, Nahiem | 27 | 45 | 1.7 |
| 25 | Mutts, Justyn | 27 | 38 | 1.4 |
| 0 | Cattoor, Hunter | 27 | 25 | 0.9 |
| 13 | Maddox, Darius | 27 | 22 | 0.8 |

Rebounds

| ## | Player | G | Reb | Reb/G |
|----|------------------|----|-----|-------|
| 25 | Mutts, Justyn | 27 | 200 | 7.4 |
| 22 | Aluma, Keve | 27 | 171 | 6.3 |
| 0 | Cattoor, Hunter | 27 | 113 | 4.2 |
| 4 | Alleyne, Nahiem | 27 | 77 | 2.9 |
| 1 | N'Guessan, David | 27 | 76 | 2.8 |

Assists

| ## | Player | G | Ast | Ast/G |
|----|-----------------|----|-----|-------|
| 25 | Mutts, Justyn | 27 | 90 | 3.3 |
| 5 | Murphy, Storm | 27 | 73 | 2.7 |
| 0 | Cattoor, Hunter | 27 | 54 | 2.0 |
| 22 | Aluma, Keve | 27 | 49 | 1.8 |
| 4 | Alleyne, Nahiem | 27 | 45 | 1.7 |

Rebounds Average

| ## | Player | G | Reb | Reb/G |
|----|------------------|----|-----|-------|
| 25 | Mutts, Justyn | 27 | 200 | 7.4 |
| 22 | Aluma, Keve | 27 | 171 | 6.3 |
| 0 | Cattoor, Hunter | 27 | 113 | 4.2 |
| 4 | Alleyne, Nahiem | 27 | 77 | 2.9 |
| 1 | N'Guessan, David | 27 | 76 | 2.8 |

Steals

| ## | Player | G | Stl | Stl/G |
|----|-----------------|----|-----|-------|
| 25 | Mutts, Justyn | 27 | 33 | 1.2 |
| 0 | Cattoor, Hunter | 27 | 28 | 1.0 |
| 22 | Aluma, Keve | 27 | 20 | 0.7 |
| 4 | Alleyne, Nahiem | 27 | 14 | 0.5 |
| 3 | Pedulla, Sean | 27 | 13 | 0.5 |

TEAM CATEGORY LEADERS

Offensive Rebounds

| ## | Player | G | OReb | OReb/G |
|----|------------------|----|------|--------|
| 25 | Mutts, Justyn | 27 | 63 | 2.3 |
| 22 | Aluma, Keve | 27 | 59 | 2.2 |
| 1 | N'Guessan, David | 27 | 21 | 0.8 |
| 21 | Ojiako, John | 17 | 16 | 0.9 |
| 0 | Cattoor, Hunter | 27 | 10 | 0.4 |

Blocked Shots

| ## | Player | G | Blk | Blk/G |
|----|------------------|----|-----|-------|
| 22 | Aluma, Keve | 27 | 24 | 0.9 |
| 25 | Mutts, Justyn | 27 | 21 | 0.8 |
| 1 | N'Guessan, David | 27 | 17 | 0.6 |
| 13 | Maddox, Darius | 27 | 8 | 0.3 |
| 21 | Ojiako, John | 17 | 7 | 0.4 |

Defensive Rebounds

| ## | Player | G | DReb | DReb/G |
|----|------------------|----|------|--------|
| 25 | Mutts, Justyn | 27 | 137 | 5.1 |
| 22 | Aluma, Keve | 27 | 112 | 4.1 |
| 0 | Cattoor, Hunter | 27 | 103 | 3.8 |
| 4 | Alleyne, Nahiem | 27 | 75 | 2.8 |
| 1 | N'Guessan, David | 27 | 55 | 2.0 |

Minutes

| ## | Player | G | Min | Min/G |
|----|-----------------|----|-----|-------|
| 0 | Cattoor, Hunter | 27 | 896 | 33:10 |
| 4 | Alleyne, Nahiem | 27 | 849 | 31:27 |
| 22 | Aluma, Keve | 27 | 822 | 30:26 |
| 25 | Mutts, Justyn | 27 | 796 | 29:28 |
| 5 | Murphy, Storm | 27 | 745 | 27:34 |

Fouls

| ## | Player | G | PF | PF/G |
|----|------------------|----|----|------|
| 25 | Mutts, Justyn | 27 | 69 | 2.6 |
| 22 | Aluma, Keve | 27 | 65 | 2.4 |
| 0 | Cattoor, Hunter | 27 | 56 | 2.1 |
| 5 | Murphy, Storm | 27 | 44 | 1.6 |
| 1 | N'Guessan, David | 27 | 40 | 1.5 |

Turnovers

| ## | Player | G | TO | TO/G |
|----|-----------------|----|----|------|
| 25 | Mutts, Justyn | 27 | 66 | 2.4 |
| 22 | Aluma, Keve | 27 | 47 | 1.7 |
| 5 | Murphy, Storm | 27 | 43 | 1.6 |
| 4 | Alleyne, Nahiem | 27 | 36 | 1.3 |
| 0 | Cattoor, Hunter | 27 | 27 | 1.0 |

Foul Outs

| ## | Player | G | FO |
|----|---------------|----|----|
| 3 | Pedulla, Sean | 27 | 2 |
| 22 | Aluma, Keve | 27 | 1 |

TEAM GAME HIGHS

Virginia Tech - Game Highs

| | | | |
|------------------------------|-------|---------|-------------------------------------|
| POINTS | 93 | | Cornell (12/08/2021) |
| | 86 | | vs St. Bonaventure (N) (12/17/2021) |
| | 85 | | at Florida St. (01/29/2022) |
| | 85 | | Saint Francis (PA) (11/18/2021) |
| | 82 | | Maine (11/09/2021) |
| FIELD GOALS MADE | 35 | | Maine (11/09/2021) |
| | 34 | | Cornell (12/08/2021) |
| FIELD GOAL ATTEMPTS | 66 | | Maine (11/09/2021) |
| | 64 | | North Carolina (02/19/2022) |
| FIELD GOAL PERCENTAGE | .615 | (32-52) | at Florida St. (01/29/2022) |
| | .592 | (29-49) | Notre Dame (01/15/2022) |
| 3 PT FG MADE | 18 | | at Florida St. (01/29/2022) |
| | 14 | | at Pittsburgh (02/05/2022) |
| 3 PT FG ATTEMPTS | 28 | | vs St. Bonaventure (N) (12/17/2021) |
| | 27 | | Syracuse (02/12/2022) |
| | 27 | | Pittsburgh (02/07/2022) |
| | 27 | | Wake Forest (12/04/2021) |
| 3 PT FG PERCENTAGE | .720 | (18-25) | at Florida St. (01/29/2022) |
| | .538 | (14-26) | at Pittsburgh (02/05/2022) |
| FREE THROWS MADE | 17 | | Virginia (02/14/2022) |
| | 17 | | Syracuse (02/12/2022) |
| | 17 | | Georgia Tech (02/02/2022) |
| | 17 | | vs St. Bonaventure (N) (12/17/2021) |
| FREE THROW ATTEMPTS | 23 | | vs St. Bonaventure (N) (12/17/2021) |
| | 22 | | Georgia Tech (02/02/2022) |
| | 22 | | vs Memphis (N) (11/24/2021) |
| FREE THROW PERCENTAGE | 1.000 | (3-3) | at Virginia (01/12/2022) |
| | .909 | (10-11) | at Boston College (01/22/2022) |
| REBOUNDS | 42 | | Saint Francis (PA) (11/18/2021) |
| | 41 | | Syracuse (02/12/2022) |
| | 41 | | Radford (11/15/2021) |
| ASSISTS | 20 | | Syracuse (02/12/2022) |
| | 20 | | Pittsburgh (02/07/2022) |
| | 20 | | Miami (FL) (01/26/2022) |
| STEALS | 12 | | at Pittsburgh (02/05/2022) |
| | 8 | | vs St. Bonaventure (N) (12/17/2021) |
| | 8 | | vs Memphis (N) (11/24/2021) |
| BLOCKED SHOTS | 6 | | Virginia (02/14/2022) |
| | 6 | | Miami (FL) (01/26/2022) |
| | 6 | | at Virginia (01/12/2022) |
| | 6 | | Cornell (12/08/2021) |
| TURNOVERS | 17 | | at NC State (01/19/2022) |
| | 16 | | at Pittsburgh (02/05/2022) |
| FOULS | 21 | | at North Carolina (01/24/2022) |
| | 20 | | vs Memphis (N) (11/24/2021) |

OPPONENT GAME HIGHS

Opponent - Game Highs

| | | | |
|------------------------------|-------|---------|-------------------------------------|
| POINTS | 80 | | Wake Forest (12/04/2021) |
| | 78 | | Miami (FL) (01/26/2022) |
| | 78 | | at North Carolina (01/24/2022) |
| | 76 | | at Duke (12/22/2021) |
| | 73 | | Notre Dame (01/15/2022) |
| FIELD GOALS MADE | 33 | | Wake Forest (12/04/2021) |
| | 29 | | Miami (FL) (01/26/2022) |
| | 29 | | at Duke (12/22/2021) |
| FIELD GOAL ATTEMPTS | 64 | | Syracuse (02/12/2022) |
| | 63 | | at North Carolina (01/24/2022) |
| | 63 | | Saint Francis (PA) (11/18/2021) |
| FIELD GOAL PERCENTAGE | .635 | (33-52) | Wake Forest (12/04/2021) |
| | .568 | (25-44) | at Pittsburgh (02/05/2022) |
| 3 PT FG MADE | 11 | | Miami (FL) (01/26/2022) |
| | 10 | | Syracuse (02/12/2022) |
| | 10 | | Pittsburgh (02/07/2022) |
| | 10 | | Georgia Tech (02/02/2022) |
| | 10 | | at North Carolina (01/24/2022) |
| | 10 | | vs Xavier (N) (11/26/2021) |
| 3 PT FG ATTEMPTS | 27 | | Syracuse (02/12/2022) |
| | 26 | | at NC State (01/19/2022) |
| | 26 | | Cornell (12/08/2021) |
| 3 PT FG PERCENTAGE | .611 | (11-18) | Miami (FL) (01/26/2022) |
| | .500 | (10-20) | Pittsburgh (02/07/2022) |
| | .500 | (9-18) | at Pittsburgh (02/05/2022) |
| FREE THROWS MADE | 22 | | at North Carolina (01/24/2022) |
| | 16 | | vs Memphis (N) (11/24/2021) |
| FREE THROW ATTEMPTS | 26 | | at North Carolina (01/24/2022) |
| | 21 | | at Dayton (12/12/2021) |
| FREE THROW PERCENTAGE | 1.000 | (11-11) | at Maryland (12/01/2021) |
| | 1.000 | (8-8) | Georgia Tech (02/02/2022) |
| | 1.000 | (3-3) | Maine (11/09/2021) |
| REBOUNDS | 45 | | vs Memphis (N) (11/24/2021) |
| | 43 | | at North Carolina (01/24/2022) |
| ASSISTS | 17 | | Wake Forest (12/04/2021) |
| | 16 | | at Florida St. (01/29/2022) |
| | 16 | | Cornell (12/08/2021) |
| STEALS | 11 | | at Pittsburgh (02/05/2022) |
| | 11 | | at NC State (01/19/2022) |
| | 11 | | Radford (11/15/2021) |
| BLOCKED SHOTS | 7 | | at Maryland (12/01/2021) |
| | 6 | | North Carolina (02/19/2022) |
| | 6 | | Pittsburgh (02/07/2022) |
| | 6 | | at Duke (12/22/2021) |
| TURNOVERS | 20 | | vs St. Bonaventure (N) (12/17/2021) |
| | 19 | | Maine (11/09/2021) |
| FOULS | 23 | | Georgia Tech (02/02/2022) |
| | 21 | | vs Memphis (N) (11/24/2021) |

TEAM GAME LOWS

Virginia Tech - Game Lows

| | | | |
|------------------------------|------|---------|--------------------------------|
| POINTS | 52 | | at Virginia (01/12/2022) |
| | 57 | | North Carolina (02/19/2022) |
| | 57 | | at Dayton (12/12/2021) |
| | 58 | | vs Xavier (N) (11/26/2021) |
| | 61 | | Wake Forest (12/04/2021) |
| | 61 | | vs Memphis (N) (11/24/2021) |
| FIELD GOALS MADE | 19 | | vs Memphis (N) (11/24/2021) |
| | 20 | | Virginia (02/14/2022) |
| FIELD GOAL ATTEMPTS | 45 | | at Pittsburgh (02/05/2022) |
| | 46 | | Virginia (02/14/2022) |
| FIELD GOAL PERCENTAGE | .339 | (19-56) | vs Memphis (N) (11/24/2021) |
| | .375 | (24-64) | North Carolina (02/19/2022) |
| 3 PT FG MADE | 5 | | North Carolina (02/19/2022) |
| | 5 | | Virginia (02/14/2022) |
| | 5 | | at Duke (12/22/2021) |
| 3 PT FG ATTEMPTS | 17 | | at Boston College (01/22/2022) |
| | 18 | | at North Carolina (01/24/2022) |
| 3 PT FG PERCENTAGE | .192 | (5-26) | North Carolina (02/19/2022) |
| | .250 | (5-20) | Virginia (02/14/2022) |
| FREE THROWS MADE | 3 | | Pittsburgh (02/07/2022) |
| | 3 | | at Florida St. (01/29/2022) |
| | 3 | | at NC State (01/19/2022) |
| | 3 | | at Virginia (01/12/2022) |
| | 3 | | Maine (11/09/2021) |
| FREE THROW ATTEMPTS | 3 | | at Virginia (01/12/2022) |
| | 4 | | at NC State (01/19/2022) |
| FREE THROW PERCENTAGE | .500 | (3-6) | Pittsburgh (02/07/2022) |
| | .583 | (7-12) | at Maryland (12/01/2021) |
| | .583 | (7-12) | Merrimack (11/21/2021) |
| REBOUNDS | 18 | | at Florida St. (01/29/2022) |
| | 23 | | at Boston College (01/22/2022) |
| ASSISTS | 10 | | vs Memphis (N) (11/24/2021) |
| | 10 | | Radford (11/15/2021) |
| STEALS | 1 | | Notre Dame (01/15/2022) |
| | 2 | | Miami (FL) (01/26/2022) |
| | 2 | | at North Carolina (01/24/2022) |
| BLOCKED SHOTS | 0 | | vs Memphis (N) (11/24/2021) |
| | 1 | | North Carolina (02/19/2022) |
| | 1 | | Pittsburgh (02/07/2022) |
| | 1 | | at Pittsburgh (02/05/2022) |
| | 1 | | at Duke (12/22/2021) |
| | 1 | | vs Xavier (N) (11/26/2021) |
| TURNOVERS | 4 | | Syracuse (02/12/2022) |
| | 6 | | Virginia (02/14/2022) |
| FOULS | 9 | | Syracuse (02/12/2022) |
| | 9 | | Miami (FL) (01/26/2022) |
| | 9 | | Merrimack (11/21/2021) |

OPPONENT GAME LOWS

Opponent - Game Lows

| | | | |
|------------------------------|------|---------|-------------------------------------|
| POINTS | 39 | | Radford (11/15/2021) |
| | 43 | | Merrimack (11/21/2021) |
| | 47 | | Pittsburgh (02/07/2022) |
| | 47 | | Maine (11/09/2021) |
| | 49 | | vs St. Bonaventure (N) (12/17/2021) |
| FIELD GOALS MADE | 14 | | Radford (11/15/2021) |
| | 15 | | Pittsburgh (02/07/2022) |
| FIELD GOAL ATTEMPTS | 40 | | Pittsburgh (02/07/2022) |
| | 44 | | at Pittsburgh (02/05/2022) |
| FIELD GOAL PERCENTAGE | .280 | (14-50) | Radford (11/15/2021) |
| | .328 | (20-61) | Maine (11/09/2021) |
| 3 PT FG MADE | 0 | | Virginia (02/14/2022) |
| | 1 | | at Maryland (12/01/2021) |
| 3 PT FG ATTEMPTS | 9 | | Virginia (02/14/2022) |
| | 12 | | at Boston College (01/22/2022) |
| 3 PT FG PERCENTAGE | .000 | (0-9) | Virginia (02/14/2022) |
| | .077 | (1-13) | at Maryland (12/01/2021) |
| FREE THROWS MADE | 0 | | Merrimack (11/21/2021) |
| | 1 | | Syracuse (02/12/2022) |
| FREE THROW ATTEMPTS | 0 | | Merrimack (11/21/2021) |
| | 3 | | Maine (11/09/2021) |
| FREE THROW PERCENTAGE | .250 | (1-4) | Syracuse (02/12/2022) |
| REBOUNDS | 18 | | at Pittsburgh (02/05/2022) |
| | 19 | | Pittsburgh (02/07/2022) |
| ASSISTS | 6 | | at Maryland (12/01/2021) |
| | 8 | | Georgia Tech (02/02/2022) |
| | 8 | | vs St. Bonaventure (N) (12/17/2021) |
| | 8 | | Merrimack (11/21/2021) |
| | 8 | | Radford (11/15/2021) |
| STEALS | 2 | | Syracuse (02/12/2022) |
| | 3 | | Pittsburgh (02/07/2022) |
| | 3 | | at Boston College (01/22/2022) |
| | 3 | | Saint Francis (PA) (11/18/2021) |
| | 3 | | Maine (11/09/2021) |
| BLOCKED SHOTS | 0 | | Notre Dame (01/15/2022) |
| | 0 | | at Dayton (12/12/2021) |
| TURNOVERS | 3 | | Notre Dame (01/15/2022) |
| | 7 | | at North Carolina (01/24/2022) |
| FOULS | 9 | | at Florida St. (01/29/2022) |
| | 10 | | at Virginia (01/12/2022) |



0 HUNTER CATTOOR

JR. • G • 6-3 • 200
ORLANDO, FLA.
BISHOP MOORE



1 DAVID N'GUESSAN

SO. • F • 6-9 • 205
DE LIER, THE NETHERLANDS
MT. ZION PREP



3 SEAN PEDULLA

FR. • G • 6-1 • 190
EDMOND, OKLA.
EDMOND MEMORIAL




4 NAHIEM ALLEYNE

JR. • G • 6-4 • 195
BUFORD, GA.
MOUNTAIN VIEW



5 STORM MURPHY

GR. • G • 6-0 • 185
MIDDLETON, WIS.
WOFFORD



10 CAMDEN JOHNSON

FR. • G • 6-1 • 175
WAXHAW, N.C.
METROLINA CHRISTIAN ACADEMY



11 JALEN HAYNES

FR. • F • 6-8 • 250
FT. LAUDERDALE, FLA.
MONTVERDE ACADEMY



13 DARIUS MADDOX

SO. • G • 6-5 • 185
BOWIE, MD.
OAK HILL ACADEMY



14 BEN VARGA

FR. • G • 5-10 • 170
LOUISVILLE, KY.
ST. XAVIER



15 LYNN KIDD

SO. • C • 6-10 • 240
GAINESVILLE, FLA.
IMG ACADEMY



21 JOHN OJIAKO

JR. • C • 6-10 • 245
LAGOS, NIGERIA
ADMIRAL FARRAGUT (FLA.)



22 KEVE ALUMA

R-SR. • F • 6-9 • 235
BERLIN, MD.
WOFFORD



25 JUSTIN MUTTS

GR. • F • 6-7 • 230
MILLVILLE, N.J.
DELAWARE



MIKE YOUNG

HEAD COACH
3RD SEASON



MIKE JONES

ASSOCIATE HEAD COACH
1ST SEASON



CHRISTIAN WEBSTER

ASSISTANT COACH
6TH SEASON



KEVIN GILTNER

ASSISTANT COACH
3RD SEASON