/IRGINIA TECH

2023-24 MEN'S BASKETBALI

13 NCAA APPEARANCES / 14 NIT APPEARANCES (2 CHAMPIONSHIPS) / 19 ALL-ACC SELECTIONS / 10 ALL-AMERICANS / 20 NBA DRAFT PICKS

GAME

THE MATCHUP

VIRGINIA TECH HOKIES

18-13. 10-10 ACC

Head Coach: Mike Young (Emory & Henry, 1986) Record at Virginia Tech: 91-64 (5th Season) Career Record: 390-308 (22nd Season) vs. Florida State: 3-2 (3-2 at VT)

FLORIDA STATE SEMINOLES

16-15. 10-10 ACC

Head Coach: Leonard Hamilton (UT-Martin, 1971) Record at Florida State: 420-280 (22nd Season) Career Record: 620-490 (36th Season)

vs. Virginia Tech: 19-10

GAME 32 | VIRGINIA TECH vs. FLORIDA STATE - MARCH 13, 2024 | 12PM | ESPN | WASHINGTON, D.C. | CAPITAL ONE ARENA (20,356)



BROADCAST INFORMATION

TV | ESPN Dan Shulman, PxP Jay Bilas, Analyst Jess Sims, Sideline

VIDEO STREAM

ESPN.com and ESPN app

RADIO | VT Sports Network Zach Mackey, PxP Mike Burnop, Analyst

LIVE STATS

stats.hokiesports.com



@FSUHoops

@HokiesMBB

PROJECTED STARTERS

Virginia Tech		Ht.	Wt.	Yr.	Hometown	PPG	RPG	Other	
G	3	Sean Pedulla	6-1	195	Jr.	Edmond, Okla.	16.1	4.3	4th in ACC with 4.4 apg
G	0	Hunter Cattoor	6-3	200	Gr.	Orlando, Fla.	13.7	2.6	327 career 3FG (VT record)
G	2	MJ Collins	6-4	195	So.	Clover, S.C.	7.0	2.7	79 assists (2nd-most on team)
F	31	Robbie Beran	6-9	215	Gr.	Richmond, Va.	6.2	4.0	80.0 FT% (28-35)
F	15	Lynn Kidd	6-10	235	Sr.	Gainesville, Fla.	13.1	6.6	5 dbl-dbls on the season











KEY STORYLINES

THE SERIES

- Tech and FSU are set to meet for the fifth time in the ACC tournament (2-2), and the first time since a 65-63 Florida State overtime win in the 2019 ACC tournament quarterfinals.
- The Hokies' last win against FSU in an ACC tournament game was ironically in Washington, D.C., 96-85 on March 9, 2016.

Date	Location	Result
3/14/19	Charlotte, N.C.	L, 63-65 (OT)
3/9/17	Brooklyn, N.Y.	L, 68- 74
3/9/16	Washington, D.C.	W, 96-85
3/11/11	Greensboro, N.C.	W, 52-51

- The Seminoles lead the all-time series, 37-25, after both sides split the regularseason series with each winning at home.
- Hunter Cattoor and Sean Pedulla combined for 39 points in leading the Hokies to an 83-75 victory over FSU on Feb. 13 in Blacksburg.
- Prior to this season. VT had not had back-to-back wins against FSU in Blacksburg since 2006-08.
- Mike Young is 3-2 vs. FSU. The two sides did not meet during the 2020-21 season.

ENDING WITH THREE IN A

• Tech ended the regular

- season with three wins in a row for the first time since the 2015-16 season, which is ironically the last time the ACC tournament was held in Washington, D.C.
- The Hokies have reached 80 points in each of their last three games, averaging 83 points per game during that stretch.
- "I think we have a lot of momentum," Sean Pedulla said. "We're starting to play better. We're playing the right way. Guys are hitting shots. We're playing good basketball, and we're confident that we're able to make a run and play with anybody on any given night. So just got to string it a few davs in a row."

2023-24 SCHEDULE

RECORD	18-13
ACC	10-10
NON-CONFERENCE	8-3
HOME	14-2
AWAY	2-9
NEUTRAL	2-2

	INFERENCE		0.0
HOME			14-2
AWAY			2-9
NEUTR/	IL		5-5
Date	Opponent	TV	Time/Result
11/6	Coppin State	ACCNX	W, 100-55
11/10	South Carolina ¹	ACCN	L, 77-79
11/15	Campbell	ACCNX	W, 60-44
11/19	Wofford	ACCNX	W, 98-76
11/23	Boise State ²	ESPNU	W, 82-75
11/24	Iowa State ²	ESPN2	W, 71-62
11/26	#19 Florida Atlantic ²	ESPN	L, 50-84
11/29	at Auburn ³	ESPN2	L, 57-74
12/3	Louisville *	ACCN	W, 75-68
12/9	Valparaiso	CW	W, 71-50
12/16	Vermont	ACCN	W, 73-51
12/21	American	ACCNX	W, 77-55
12/30	at Wake Forest *	ESPN2	L, 63-86
1/6	at Florida State *	ACCN	L, 74-77
1/10	#21 Clemson *	ESPN2	W, 87-72
1/13	Miami *	ACCN	L, 71-75
1/17	at Virginia *	ESPNU	L, 57-65
1/20	at NC State *	CW	W, 84-78
1/23	Boston College *	ACCN	W, 76-71
1/27	Georgia Tech *	ACCN	W, 91-67
1/29	#7 Duke *	ESPN	L, 67-77
2/3	at Miami *	ESPN	L, 74-82
2/10	at Notre Dame *	CW	L, 66-74
2/13	Florida State *	ESPNU	W, 83-75
2/17	at #7 North Carolina *	ACCN	L, 81-96
2/19	Virginia *	ESPN	W, 75-41
2/24	at Pitt *	CW	L, 64-79
2/27	at Syracuse *	ESPNU	L, 71-84
2/9	Wake Forget *	CM	W 07 70
3/2 3/5	Wake Forest * at Louisville *	CW ESPNU	W, 87-76
			W, 80-64
3/9	Notre Dame *	ESPNU	W, 82-76
3/13	Florida State ⁴	ESPN	12 PM

All Times Eastern

- * ACC Game
- 1 Hall of Fame Series Charlotte (Charlotte, N.C.)
- 2 ESPN Events Invitational (Orlando, Fla.)
- 3 ACC/SEC Challenge (Auburn, Ala.)
- 4 New York Life ACC Tournament (Washington, D.C.)



CONTACT INFO

Brian Cox | Phone: (540) 250-0624 Fmail: bcox90@vt edu Associate AD, Creative Communications

Will Copeland | Phone: (757) 814-0930 Fmail: cwill99@vt edu Associate Director, Creative Communications

QUICK FACTS

THE BASICS

University Name: Virginia Tech Location: Blacksburg, Va. Founded: 1872 Enrollment: 37,000 President: Dr. Tim Sands Director of Athletics: Whit Babcock Nickname: Hokies Mascot: HokieBird

Colors: Chicago Maroon and Burnt Orange Affiliation: NCAA Division I Conference: Atlantic Coast (18th Season)

FACILITY FACTS

CASSELL COLISEUM Capacity: 8,925 Record in Arena: 662-214 (.756) First Game: VT vs. Alabama (Jan. 3, 1962) Largest Crowd: 11,500 (vs. Purdue; Dec. 3, 1966)

TEAM INFORMATION

2022-23 Record: 19-15
Home/Away/Neutral: 13-4/2-10/4-1
Conference Record: 8-12
Home/Away: 6-4/2-8
Conference Finish: 11th
Conference Tournament: Second Round
Starters Returning/Lost: 2/3
Letterwinners Returning/Lost: 5/3
Newcomers: 7

Total seasons: 116
First season: 1908-09
All-Time Record: 1,555-1,285
All-Time ACC Record: 156-191
All-Time ACC Tournament Record: 15-18
ACC Championship Game Appearances (Titles): 1 (1 - 2022)
ACAT Tournament Appearances (Last): 13 (2022)
All-Time NCAA Record: 8-13



MEDIA INFORMATION

CREDENTIALS

Outlets interested in obtaining credentials to cover Virginia Tech basketball home games must apply for credentials via: media.hokiesports.com/credentials.

You may also email: bcox90@vt.edu.

All credentials for Virginia Tech home games this season will be issued on a single-game basis, and media seating is extremely limited.

INTERVIEW POLICY

During ACC play, Mike Young conducts weekly media press conferences, via Zoom. To request the Zoom link for a particular week, please email Brian Cox (bcox90@vt.edu).

Gamedays: Coach Mike Young and select players will be available to the media following a 10-minute cooling off period after the game. For home games, interviews of Coach Young and players will be conducted in-person in the Cassell Coliseum media center.

Non-Gamedays: All coach and player interview requests need to be arranged through the Virginia Tech Creative Communications Office - contact Brian Cox (c: 540-250-0624; e: bcox90@vt.edu). Players and coaches should not be contacted directly under any circumstances.



2023-24 VIRGINIA TECH NUMERICAL ROSTER

No.	Name	CI.	Pos.	Ht.	Wt.	Hometown	Previous School
0	Hunter Cattoor	Gr.	G	6-3	200	Orlando, Fla.	Bishop Moore
2	MJ Collins	So.	G	6-4	195	Clover, S.C.	Combine Academy
3	Sean Pedulla	Jr.	G	6-1	195	Edmond, Okla.	Edmond Memorial
4	Mekhi Long	Gr.	F	6-7	200	Bryans Road, Md.	Old Dominion
5	Patrick Wessler	r-Fr.	С	7-0	255	Matthews, N.C.	Combine Academy
10	Brandon Rechsteiner	Fr.	G	6-1	185	Acworth, Ga.	Etowah
11	John Camden	r-So.	F	6-8	220	Downingtown, Pa.	Memphis
13	Jaydon Young	Fr.	G	6-4	205	Goldsboro, N.C.	Greensboro Day School
15	Lynn Kidd	Sr.	С	6-10	235	Gainesville, Fla.	Clemson
23	Tyler Nickel	So.	G/F	6-7	220	Harrisonburg, Va.	North Carolina
31	Robbie Beran	Gr.	F	6-9	215	Richmond, Va.	Northwestern
33	Michael Ward	So.	G	6-2	175	Bethesda, Md.	Walt Whitman
34	Mylyjael Poteat	Sr.	F	6-9	265	Reidsville, N.C.	Rice
55	Conner Venable	Fr.	G	6-3	190	Washington, D.C.	The Heights School

COACHING & SUPPORT STAFF

Head Coach: Mike Young (Emory & Henry, 1986) **Record at VT:** 91-64 (5th Year)

Overall Record: 390-308 (22nd Year)
Assistant Coach: J.D. Byers (1st Year)
Assistant Coach: Kevin Giltner (5th Year)
Assistant Coach: Christian Webster (8th Year)
Chief of Staff: Stephanie Ballein (5th Year)

Special Assistant for Recruiting: Matt Olinger (5th Year)
Director of Player Personnel: Ryan Nadeau (6th Year)
Special Assistant to the Head Coach: Ace Custis (5th Year)
Strength & Conditioning: David Jackson (16th Year)

Athletic Trainer: Hisham Ziyout (5th Year)

PRONUNCIATION GUIDE

Hunter Cattoor	cuh-TOUR
Sean Pedulla	puh-DOOL-uh
Patrick Wessler	WES-lerr
Brandon Rechsteiner	WRECK-stein-er
Robbie Beran	BARE-in
Mylyjael Poteat	Muh-LIE-juhl POH-teet

ROSTER BY CLASS					
Sophomores (4)	Juniors (1)	Seniors (5)			
John Camden*	Sean Pedulla	Robbie Beran^			
MJ Collins		Hunter Cattoor [^]			
Tyler Nickel		Lynn Kidd			
Michael Ward		Mekhi Long^			
		Mylyjael Poteat			
	Sophomores (4) John Camden* MJ Collins Tyler Nickel	Sophomores (4) John Camden* MJ Collins Tyler Nickel			

- * = Redshirt
- ^ = Graduate Student

SOCIAL



BY THE NUMBERS



Virginia Tech tallied 15 offensive rebounds against Notre Dame, which was the second-highest mark for the Hokies this season. They pulled down 17 at Auburn on Nov. 29.



Hunter Cattoor is 13 points away from reaching 1,500 for his career. He would become the 18th Hokie to reach the mark in program history and first since Erick Green in 2012-13.



Lynn Kidd ranks fourth nationally in FG percentage at 66.1%, only trailing AJ Braun of Wright State (69.7%), Keeshawn Kellman of FGCU (68.8%) and Vladislav Goldin of FAU (66.7%).

NOTEWORTHY

TOURNEY TIME

- The Hokies enter as the No. 8 seed for the second time in their ACC tournament history.
- The last time Tech was the eighth seed came in 2009 when the tournament was in Atlanta, Georgia and Seth Greenberg was Tech's head coach.
- The Hokies are 1-1 as the No. 8 seed.

Year	Opponent	Round	Result
2009	#9 Miami	1st	W, 65-47
2009	#1 North Carolina	QF	L, 76-79
2024	#9 Florida State	2nd	-

- Tech is 15-18 all-time in its 33 conference tournament games.
- The Hokies are 4-3 in second round games with their last appearance coming last season – a 97-77 defeat to NC State.
- With a win Wednesday, Mike Young would tie Seth Greenberg for the most ACC tournament wins by a VT head coach in program history.

Head Coach	Seasons	ACCT Record
Seth Greenberg	9	6-8
Mike Young	5	5-3
Buzz Williams	5	4-5
James Johnson	2	0-2

RESUME BUILDING

 Tech, ranked No. 56 in the NET, has plenty of work to do to improve its NCAA tournament chances (resume below).

Quad	Record
1	3-8
2	3-4
3	6-1
4	6-0

DEVOTED TO DEVELOPMENT

- The Virginia Tech coaching staff takes great pride in player development and the numbers back that up.
- For the second straight season, the Hokies had at least one player in the top two of the ACC in points per game improvement from the prior season.
- Sean Pedulla ranked second in the ACC in 2022-23 in points per game improvement (+9.6). This season, Lynn Kidd and Tyler Nickel rank first and third, respectively, in that category.

Player	22-23	23-24	Change
Lynn Kidd (VT)	5.0	13.1	+8.1
Tyler Nickel (VT)	2.1	8.8	+6.7

J.R. Konieczny (ND)	1.6	8.1	+6.5
Isaac McKneely (UVA)	6.7	12.4	+5.7
Ryan Dunn (UVA)	2.7	8.2	+5.5

ALL GAS, NO BRAKES FOR PEDULLA

- Sean Pedulla ranks eighth among ACC players in conference-only scoring.
- He averages 17.3 points per game in ACC play.
- Mike Young joked that Pedulla is "all gas, there's not a brake on that bov."
- Sean Pedulla dialed up back-to-back 30-balls vs. then-No. 21 Clemson and Miami, earning him ACC player of the week honors on Jan. 15.
- He joined former teammate Grant Basile as the only two Tech men's basketball players since 2004 to have back-to-back games of at least 30 points.
- Pedulla's 13 made field goals against the Hurricanes tied Basile for the Virginia Tech single-game record for a player in an ACC game.

PERFECT FROM THE LINE

- The Hokies went 16 for 16 from the freethrow line against Boston College. It was the first time since Nov. 13, 2022 Tech did not miss a free throw with double-digit attempts.
- The last time Tech hit at least 16 free throws without a miss was March 4, 2009 against No. 1 North Carolina in the ACC tournament in Atlanta, Ga. (17-17).
- VT ranks second in the ACC and sixth nationally in free-throw percentage at 79.2, trailing only Villanova (81.9), Princeton (81.3), Wake Forest (80.2), Montana (80.0) and Indiana State (79.7).

DIALING IT UP FROM DEEP

- Tech hit 13 3-pointers at Louisville on March 5, marking the 13th time this season it has reached double-digit threes.
- The Hokies are 9-4 this season when knocking down at least 10 triples in a game.
- Under Mike Young, Tech is 44-12 when hitting double-digit threes in a game. Five of those losses came in Young's first season at VT.

WE DON'T TURN THE BALL OVER HERE

 If one attends a VT men's basketball practice, you are almost guaranteed to hear head coach Mike Young say at some point: "We don't turn the ball over here."

 Over the last six seasons, only one Mike Young team has ranked outside the top 65 in the nation for turnovers per game – this one.

Season	Turnovers Per Game	Rank
2023-24	11.0	96
2022-23	9.9	12
2021-22	10.9	37
2020-21	11.6	63
2019-20	9.9	4
2018-19	10.9	30

NEW KIDD ON THE BLOCK

 Lynn Kidd is one of the breakout stories in the ACC. From a player who only saw action in seven games his freshman season at Clemson*, to averaging 13.1 points and 6.6 rebounds per game as a senior at Virginia Tech, Mike Young and his staff have developed a force to be reckoned with down low.

Season	PPG	RPG	MPG	FG%
2020-21*	1.1	1.0	4.7	.333
2021-22	0.7	1.1	2.5	.375
2022-23	5.0	3.4	12.7	.664
2023-24	13.1	6.6	23.0	.661

 Entering this week, here's where Kidd ranks among ACC players in a few statistical categories.

Stat	#	Rank
Rebounding	6.6	13th
FG%	.661	1st
FT%	.846	6th
Double-Doubles	5	10th

HISTORY MADE IN HIS HOMETOWN

 Hunter Cattoor surpassed A.D. Vassallo for the most 3-pointers made in a career in program history against Boise State on Nov. 23. The record came in Cattoor's hometown of Orlando and was achieved in nine fewer games than Vassallo.

Name	GP	3FG
Hunter Cattoor	149	327
A.D. Vassallo	133	267
Malcolm Delaney	136	264
Wally Lancaster	82	257
Justin Bibbs	128	254
	Hunter Cattoor A.D. Vassallo Malcolm Delaney Wally Lancaster	Hunter Cattoor149A.D. Vassallo133Malcolm Delaney136Wally Lancaster82

HUNT IN HIS BAG OFF THE COURT, TOO

• This past June, Hunter Cattoor and longtime girlfriend Chloe Brooks got engaged.

- His IG caption read: "Added another ring to our collection." Cattoor won the 2022 ACC title, while Brooks, a guard for VT women's basketball, won the 2023 ACC championship en route to the program's first-ever Final Four.
- Chloe Brooks is the second of Tech women's basketball head coach Kenny Brooks' three daughters.

YOUNG MOVING UP THE RANKS

• Mike Young is in his fifth season in Blacksburg and is tied for seventh in all-time wins at VT.

Name	Seasons	Record
Charles Moir	11 (1976-87)	213-119 (.642)
Seth Greenberg	9 (2003-12)	170-123 (.580)
Chuck Noe	7 (1955-62)	109-51 (.681)
Howie Shannon	7 (1964-71)	104-68 (.605)
Bill Foster	6 (1991-97)	101-78 (.564)
Buzz Williams	5 (2014-19)	100-69 (.592)
Mike Young	5 (2019-pr.)	91-64 (.587)
Don DeVoe	5 (1971-76)	88-45 (.662)

NON-CON NO JOKE

 According to the KenPom rankings, Tech played the second-toughest nonconference schedule since the service began keeping the metric.

Season	Nonconference Schedule Ranking
2006-07	135
2023-24	141
2007-08	150
2011-12	152
2010-11	158
2021-22	174

GRANDPA HUNT

- Hunter Cattoor played in his 137th career game last Tuesday vs. Boston College, setting a new program record. He passed Malcolm Delaney at 136 games played.
- "It's pretty cool, especially the whole kind of journey that I've had," Cattoor said. "And I wasn't
 supposed to be here. Early in my senior year, I thought I was going to be playing in the SoCon
 (originally committed to Wofford), so to have the most games at an ACC school is pretty cool
 and I feel super blessed."

SEVEN STRAIGHT TRIPS TO THE POSTSEASON

• With the Hokies' selection into the 2023 NIT, they have now been selected for a postseason tournament in seven consecutive seasons.

Year	Postseason Tournament	Head Coach
2023	NIT	Mike Young
2022	NCAA	Mike Young
2021	NCAA	Mike Young
2019	NCAA	Buzz Williams
2018	NCAA	Buzz Williams
2017	NCAA	Buzz Williams
2016	NIT	Buzz Williams

A pretty remarkable turnaround for a program that prior to 2017 had only gone to the NCAA
Tournament once (2007) in 20 years. Tech has been to the Big Dance a total of 13 times in
program history and 14 times to the NIT.

SHENANDOAH VALLEY STAND UP!

- Tyler Nickel hails from Harrisonburg, Va., in the Shenandoah Valley, the home region of two other Commonwealth basketball greats in Dell Curry and Ralph Sampson. Curry went on to play at Virginia Tech, finishing as the program's No. 2 all-time leading scorer with 2,385 career points and was drafted by the Utah Jazz in 1986. Sampson was a three-time national player of the year at Virginia, before being drafted as the No. 1 overall pick in the 1983 NBA Draft.
- However, it is Nickel who is the Virginia High School League's all-time leading scorer with 2,909 career points, passing the likes of Mac McClung, J.J. Redick, Moses Malone, Alonzo Mourning, Grant Hill and Allen Iverson on the way to the top.



ACC ACTIVE CAREER 3FG LEADERS

		_	
	NAME (SCHOOL)	3FG	GP
1.	Joe Girard III (Clemson)	390	156
2.	Darin Green, Jr. (Florida State)	375	144
3.	DJ Horne (NC State)	341	151
4.	Hunter Cattoor (Virginia Tech)	327	149
5.	Blake Hinson (Pitt)	294	127
6.	Nijel Pack (Miami)	288	112
7.	Cormac Ryan (North Carolina)	273	146
8.	RJ Davis (North Carolina)	258	132
9.	Damari Monsanto (Wake Forest)	190	80
10.	Casey Morsell (NC State)	168	148

ACC ACTIVE CAREER 3FG% LEADERS

	NAME (SCHOOL)	3FG-3FGA	3FG%
1.	Alex Hemenway (Clemson)	124-289	42.9
2.	Isaac McKneely (Virginia)	124-291	42.6
3.	Hunter Cattoor (Virginia Tech)	327-783	41.8
4.	Nijel Pack (Miami)	288-712	40.4
5.	Jaeden Zackery (Boston College)	109-274	39.8
6.	DJ Horne (NC State)	341-872	39.1
	Jake Heidbreder (Clemson)	119-304	39.1
8.	Damari Monsanto (Wake Forest)	189-494	38.3
	Darin Green (Florida State)	375-980	38.3
10.	Blake Hinson (Pitt)	294-778	37.8

VT CAREER GAMES PLAYED

	NAME (YEARS)	GP
1.	Hunter Cattoor (2019-pr.)	149
2.	Malcolm Delaney (2007-11)	136
3.	Dorenzo Hudson (2007-12)	135
4.	Ahmed Hill (2014-19)	134
	Jeff Allen (2007-11)	134
6.	Terrell Bell (2007-11)	133
	A.D. Vassallo (2005-09)	133
8.	Devin Wilson (2013-18)	129
	Erick Green (2009-13)	129
10.	Justin Bibbs (2014-18)	128
	Bobby Beecher (1982-86)	128

VT CAREER 3FG%

	NAME (YEARS)	3FG-3FGA	3FG%
1.	Ty Outlaw (2015-19)	136-291	46.7
2.	Justin Bibbs (2014-18)	254-599	42.4
3.	Hunter Cattoor (2019-pr.)	327-783	41.8
4.	Eddie Lucas (1997-99)	121-294	41.2
5.	Jalen Cone (2019-21)	101-246	41.1

TEAM COMPARISON

VT	Stat	FSU
75.0	Points Per Game	76.5
70.6	Opponents Points Per Game	75.8
+4.4	Scoring Margin	+0.7
32.3	Rebounds Per Game	33.6
+0.6	Rebounding Margin	-3.2
.466	FG Percentage	.452
.454	FG Percentage Defense	.450
.354	3FG Percentage	.321
.347	3FG Percentage Defense	.356
8.3	3FG Made Per Game	6.2
.792	FT Percentage	.702
15.1	Assists Per Game	12.4
11.0	Turnovers Per Game	11.9

DANCIN' IN BACK-TO-BACK SEASONS

- In previous seasons in Virginia Tech history, the fastest head coach to make the NCAA Tournament was in Year Three. Those Hokies were Howie Shannon, Charlie Moir and Buzz Williams.
- Therefore, with Mike Young doing so in Year Two, he became the fastest Tech coach to make The Dance.
- The Hokies have also never had a head coach lead them to the NCAA Tournament in two of their first three seasons.
- Mike Young becomes just the third head coach in program history to register multiple trips to the NCAA Tournament, joining Charlie Moir and Buzz Williams.
- Here's a rundown of the head coaches who have guided Tech to the NCAA Tournament.

NCAAT Years

of App.

Charlie Moir	1979, 1980, 1985,	4
	1986	
Buzz Williams	2017, 2018, 2019	3
Mike Young	2021, 2022	2
Don DeVoe	1976	1
Bill Foster	1996	1
Seth Greenberg	2007	1
Howie Shannon	1967	1

ONE BIG FAMILY

Head Coach

- The camaraderie between the VT men's and women's basketball teams as described by Hunter Cattoor:
- "I'd say it's like a whole big family there. We play and practice in the same facility, so we see them every day, whether that's working out on our own time or during lift and practice. We see them all around. We're saying hey to them. I know Coach Brooks is doing a great job over there with that team. But I look at them as family. ... I think it's great for both programs to be together and support each other and want each other to do well."

50 SPOT

- Tech shot over 50% in a game five times during the 2020-21 season going 5-0.
- Since Young got to Blacksburg, the Hokies are 42-5 in contests shooting 50% or greater - only losses: vs. BYU (11/27/19), vs.

- Miami (1/26/22), at College of Charleston (11/20/22), at Miami (1/31/23), vs. South Carolina (11/10/23).
- Since the 2010-11 season, Tech is 113-16 when shooting 50% or better.

COACH HUNT

- Mike Young had never let a player install a play before in his 38 years of coaching.
 He'd never had a player like Hunter Cattoor before, though.
- "He wants to be a coach," Young said on Oct. 3. "I had him install [a play] yesterday.
 I don't think I've ever done that in 38 years as a coach.
- "He commands a great deal of admiration and respect for what he's done here. [It] permeates throughout the program. I think he has embraced that and has done quite a good job thus far, and it'll be very important for this bunch."
- With defense being a point of emphasis for the entire Tech team heading into the season, Cattoor's tutelage will be crucial

 and the teaching role is one he hopes to continue into the future. H/T Jack

 Brizendine


FOCUSED ON TEAM SUCCESS

- As Cattoor wraps up his career in Blacksburg this season, his focus will be on getting the team back to the top of the ACC

 and he knows everyone's personal goals will come to fruition in the process.
- "At the end of the day, you want to go out on a high note. You want to compete for another ACC championship. You want to make it to the big dance and make a run," he said.
- "I think that's just the main thing to worry about — team success — and the individual success will come along." H/T Jack Brizendine

BYERS BOUGHT IN ON DEFENSIVE END

- J.D. Byers was hired as an assistant coach in April, bringing 13 years of experience at the Division I level with him to Blacksburg. He worked three stints with current Penn State head coach Mike Rhoades, most recently at VCU from 2017 to 2023.
- According to KenPom, VCU ranked 15th in adjusted defensive efficiency last season. Its three rankings the previous four seasons: seventh, 14th, 45th and seventh. Tech has only posted a top-40 defense five times since joining the ACC in 2004, the last time being 2019-20 under Buzz Williams (No. 20). H/T David Cunningham
- Though he wasn't necessarily the main reason why the Rams were so stingy on defense, Byers brought those lessons to Blacksburg. He watched Tech's games from last season through a unique lens since he wasn't involved, and the players said his feedback in specific areas has really helped.



Opponent	Off TOs	Paint	2nd Chance	FB	Bench
Coppin State	30	36	8	10	50
South Carolina	11	36	7	6	17
Campbell	12	30	11	6	9
Wofford	23	44	18	19	33
vs. Boise State	27	32	5	19	55
vs. Iowa State	7	16	10	5	15
vs. Florida Atlantic	11	32	6	5	17
at Auburn	5	14	14	3	29
Louisville	17	36	10	5	31
Valparaiso	17	55	11	4	15
Vermont	17	24	8	7	24
American	15	48	6	4	28
at Wake Forest	7	30	0	5	25
at Florida State	8	55	11	5	14
Clemson	19	34	8	6	39
Miami	12	32	11	8	á
at Virginia	6	50	6	17	16
at NC State	55	32	5	14	50
Boston College	19	28	4	6	13
Georgia Tech	4	36	9	0	38
Duke	11	36	8	5	L
at Miami	13	32	10	3	18
at Notre Dame	5	32	10	8	23
Florida State	23	16	10	7	23
at North Carolina	50	36	9	5	3]
Virginia	24	36	6	4	30
at Pitt	11	32	6	11	10
at Syracuse	9	50	9	4	14
Wake Forest	16	42	7	4	E
at Louisville	15	18	5	4	22
Notre Dame	10	38	17	12	50
vs. Florida State					
Total +/-	+64	-60	-51	+55	+56
Season Highs	30	50	18	19	50

FAST BREAK

Tech has registered **two** wins over **top five** programs under head coach Mike Young - most recently an 81-73 win over No. 3 Villanova on Nov. 28, 2020.

SCHOOL RECORDS

INDIVIDUAL

INDIVIDUAL	
Games Played (Season)	36, by 5 players
Games Started (Season)	36, by 5 players
Games Played (Career)	149, Hunter Cattoor (2019-pr.)
Games Started (Career)	126, Dell Curry (1982-86);
	Bobby Beecher (1982-86)
Consecutive Starts	123, Ace Custis (1993-97)
Minutes Played (Game)	55, by 3 players
Minutes Played (Season)	1,300, Malcolm Delaney (2010-11), 34 games
Minutes Played (Highest Season Average)	38.6, Jay Purcell (1991-92), 28 games
Minutes Played (Career)	4,688, Malcolm Delaney (2007-11)
Minutes Played (Highest Career Average)	35.1, Dale Solomon, 1978-82
Points (Overall Game)	52, Allan Bristow vs. George Washington (2-21-73)
Points (ACC Game)	37, Malcolm Delaney vs. Clemson (1-29-09)
Points (ACC Tournament Game)	32, Jalen Hudson vs. Wake Forest (3-10-15)
Points (NCAA Tournament)	29, Glen Combs vs. Indiana (3-17-67)
Points (NIT)	33, A.D. Vasallo vs. Duquesne (3-18-09)
Points (Season)	801, Erick Green (2012-13), 32 games
Points (ACC Season)	469, Erick Green (2012-13), 18 games
Points (Season Average)	26.6, Bimbo Coles (1988-89), 27 games
Points (Caroor)	34, Dell Curry (1983-84), 35 games 2,484, Bimbo Coles (1986-90)
Points (Career, Average)	
Points (Career Average)	23.1, Allan Bristow (1970-73)
Points (Double-Figure Games, Career)	115, Dell Curry (1982-86)
Field Goals Made (Game)	22, Allan Bristow vs. George Washingtor (2-21-73)
3-Pointers Made (Game)	9, Hunter Cattoor at Florida State (1-29-22) Justin Robinson vs. Syracuse (1-26-19)
Field Goals Made (Season)	305, Dell Curry (1985-86), 30 games
3-Pointers Made (Season)	106, Wally Lancaster (1987-88), 29 games
Field Goals Made (Career)	1,021, Dell Curry (1982-86)
3-Pointers Made (Career)	327, Hunter Cattoor (2019-pr.)
Free Throws Made (Game)	20, by 3 players
Free Throws Made (Season)	230, Malcolm Delaney (2009-10), 33 games
Free Throws Made (Career)	721, Malcolm Delaney (2007-11)
Rebounds (Game)	36, Chris Smith vs. Washington & Lee (1-9-59)
Rebounds (Season)	495, Chris Smith (1959-60), 26 games
Rebounds (Career)	1,508, Chris Smith (1957-61)
Assists (Game)	12, by 3 players
Assists (Season)	192, Dave Sensibaugh (1975-76), 28 games
Assists (Gereer)	547, Bimbo Coles (1986-90)
Steals (Game)	8, by 3 players
Steals (Season)	94, Jamon Gordon (2006-07), 34 game:
Steals (Career)	295, Dell Curry (1982-86)
Blocks (Game)	9, Roy Brow vs. James Madison (12-6-86); vs
blocks (dame)	, ,
Diagles (Saasan)	Baptist College (12-12-87)
Blocks (Season)	100, Roy Brow (1987-88), 28 games
Blocks (Career)	251, Roy Brow (1984-88)
TEAM	
Points (Game)	141, vs. Southern Miss (2-6-88)
Points (Season)	2,646, 1987-88, 29 games
Field Goals Made (Game)	52, vs. VMI (2-20-59)
Field Goals Made (Season)	1,058, 1983-84, 35 games
FG Percentage (Game)	.722 (39-54), vs. Syracuse (1-28-76)
FG Percentage (Season)	.517 (1,030-1,993), 1981-82
3-Pointers Made (Game)	21, vs. Delaware State (11-20-19)
3-Pointers Made (Season)	327, 2018-19, 35 games
3FG Percentage (Game)	.720 (18-25), at Florida State (1-29-22
3FG Percentage (Season)	.403 (290-720), 2016-17
Rebounds (Game)	83, vs. VMI (2-19-61)
Assists (Game)	36, vs. The Citadel (11-12-17)
Steals (Game)	
	21, at Clemson (2-8-06)
Blocks (Game)	15 (2x), last vs. VMI (12-9-09)

2023-24 HONORS WATCH



Sean Pedulla

The Almanac Top 100

• Ranked No. 96

ACC Player of the Week

• Jan. 15, 2024

Hunter Cattoor


ESPN Events Invitational

• All-Tournament team

Lynn Kidd

ACC Co-Player of the Week

• Dec. 26, 2023



BLUE COLLAR MENTALITY

 Fifth-year guard Hunter Cattoor talks about the work ethic and mentality a Coach Young team possesses.



EMBRACING ALL ASPECTS OF LIFE

- Robbie Beran has a deep connection with animals. He's pursuing a master's degree in applied animal behavior and welfare at Virginia Tech. Under his roof, Beran has his two dogs – Smokey (chihuahua) and Stella (a Labrador retriever/mutt mix) – then his girlfriend's dog, Ivy (golden retriever).
- The COVID-19 pandemic allowed Beran to embrace his connection with them and the emotional support they have to offer.
- Beran is also thrilled to be playing his final season of college basketball in the Commonwealth. The Richmond, Va., native is reunited with his sister, Annemarie, who attends the Edward Via College of Osteopathic Medicine (VCOM) in Blacksburg.

LEADING AT THE BREAK

Undated: March A

- Over the last four seasons, Tech is 66-14 when leading at halftime.
- The Hokies are 78-19 in the Mike Young era when up at half.





NATIONAL POLLS

ASSOCIATED PRESS POLL

Updat	ed: March 4		
Rank	School	Record	Points
1	Houston (52)	26-3	1539
2	UConn (6)	26-3	1462
3	Purdue (4)	26-3	1459
4	Tennessee	23-6	1364
5	Arizona	23-6	1252
6	Iowa State	23-6	1212
7	North Carolina	23-6	1201
8	Marquette	22-7	1056
9	Duke	23-6	1051
10	Creighton	22-8	983
11	Baylor	21-8	901
12	Illinois	22-7	834
13	Auburn	22-7	746
14	Kansas	21-8	723
15	Kentucky	21-8	711
16	Alabama	20-9	592
17	South Carolina	24-5	579
18	Washington State	23-7	484
19	Gonzaga	24-6	396
20	BYU	21-8	343
21	San Diego State	22-7	338
22	Utah State	24-5	285
23	Saint Mary's	24-7	268
24	South Florida	22-5	154
25	Dayton	22-6	50

Receiving Votes: Nevada 42, Florida 39, Boise State 26, Texas Tech 10, Texas 10, Indiana State 9, Appalachian State 6, New Mexico 5, Florida Atlantic 4, James Madison 4, Princeton 3, McNeese 2, Villanova 2, Michigan State 2, Colorado State 2, Richmond 1

Dropped from Rankings: Florida 24

USA TODAY COACHES' POLL

Upuai	eu. Marcii 4		
Rank	School	Record	Points
1	Houston (28)	26-3	795
2	UConn (3)	26-3	757
3	Purdue (1)	26-3	745
4	Tennessee	23-6	705
5	Arizona	23-6	644
6	Iowa State	23-6	629
7	North Carolina	23-6	628
8	Duke	23-6	541
9	Marquette	22-7	531
10	Creighton	22-8	487
<u>11 </u>	Baylor	21-8	452
12	Illinois	22-7	423
13	Kentucky	21-8	396
14	Auburn	22-7	376
<u>15</u>	Kansas	21-8	366
<u>16</u>	South Carolina	24-5	298
<u>17</u>	Alabama	20-9	289
<u>18</u>	Gonzaga	24-6	215
<u>19</u>	San Diego State	22-7	194
20	Washington State	23-7	182
21	Saint Mary's	24-7	175
22	Utah State	24-5	151
23	BYU	21-8	140
24	South Florida	22-5	88
25	Florida	20-9	42

Receiving Votes: Dayton 31, Texas Tech 24, Nevada 24, Boise State 16, Appalachian State 13, James Madison 10, Oklahoma 8, Northwestern 7, Indiana State 5, Clemson 5, TCU 4, Wake Forest 3, Nebraska 1

Dropped from Rankings: Dayton 20

TRACKING TECH

	AP	Coaches
Preseason	-	-
11/13	-	-
11/20	-	-
11/27	-	-
12/4	-	-
12/11	-	-
12/18	-	-
12/25	-	-
1/1	-	-
1/8	-	-
1/15	-	-
1/22	-	-
1/29	-	-
2/5	-	-
2/12	-	-
2/19	-	-
2/26	-	-
3/4	-	-
3/11	-	-
3/18	-	-
Final	-	-

Ratings Tracker (through March 10)ESPN.com BPI43KenPom.com53Massey63NCAA NET Rankings56Bart Torvik53

Virginia Tech's "Best" NET Wins:
lowa State 9
Boise State 23
Clemson 26
Wake Forest 38
Virginia 51
NC State 80
Florida State 95

2023-24 RANKING SUMMARY

	National	Conference			Value Loador Value		
Statistic	Rank	Rank	Value	National Leader	Value Leader	Value	
Assist/Turnover Ratio (351 ranked)	62	5	1.38	lowa	1.85 Virginia	1.83	
Assists Per Game (351 ranked)	62	2	15.1	Arizona	19.0 Duke	15.4	
Bench Points per game (351 ranked)	128	3	20.90	Cornell	36.29 Florida St.	28.13	
Blocks Per Game (351 ranked)	294	13	2.6	App State	6.8 Virginia	5.2	
Effective FG pct (351 ranked)	51	4	0.540	Indiana St.	0.600 Duke	0.555	
Fastbreak Points (351 ranked)	304	11	6.87	TCU	18.87 Syracuse	13.16	
Field Goal Percentage (351 ranked)	71	4	46.6	Wright St.	53.0 Duke	48.3	
Field Goal Percentage Defense (351 ranked)	274	13	45.4	McNeese	38.2 Virginia	40.0	
Fouls Per Game (351 ranked)	78	7	15.6	Creighton	11.3 Miami (FL)	13.2	
Free Throw Attempts Per Game (351 ranked)	226	8	18.3	Winthrop	26.8 North Carolina	23.3	
Free Throw Percentage (351 ranked)	6	2	79.2	Villanova	81.9 Wake Forest	80.2	
Free Throws Made Per Game (351 ranked)	133	7	14.5	High Point	20.5 North Carolina	17.5	
Rebound Margin (351 ranked)	187	9	0.6	Saint Mary's (CA)	11.9 North Carolina	6.8	
Rebounds (Defensive) Per Game (351 ranked)	234	12	24.45	UT Martin	31.06 North Carolina	28.94	
Rebounds (Offensive) Per Game (351 ranked)	331	15	7.84	Texas A&M	17.32 North Carolina	12.00	
Rebounds Per Game (351 ranked)	320	15	32.29	Florida	42.97 North Carolina	40.94	
Scoring Defense (351 ranked)	129	7	70.6	Houston	56.9 Virginia	59.1	
Scoring Margin (351 ranked)	119	6	4.4	McNeese	19.0 Duke	13.0	
Scoring Offense (351 ranked)	137	10	75.0	Alabama	90.8 North Carolina	a 81.6	
Steals Per Game (351 ranked)	307	13	5.3	UTEP	11.5 Florida St.	9.2	
Three Point Attempts Per Game (351 ranked)	108	6	23.5	North Florida	33.2 Pittsburgh	27.0	
Three Point Percentage (351 ranked)	102	9	35.4	Kentucky	41.2 Duke	38.1	
Three Point Percentage Defense (351 ranked)	248	11	34.7	Louisiana	27.6 Virginia	30.7	
Three Pointers Per Game (351 ranked)	92	5	8.3	North Florida	12.0 Pittsburgh	9.6	
Turnover Margin (351 ranked)	139	7	0.7	Houston	7.4 Virginia	4.1	
Turnovers Forced Per Game (351 ranked)	191	6	11.65	UTEP	19.03 Florida St.	15.06	
Turnovers Per Game (351 ranked)	96	9	11.0	Princeton	8.1 Virginia	8.2	
Winning Percentage (351 ranked)	129	8	58.1	James Madison	90.9 North Carolina	80.6	

GAMES STARTED


	Streak	23-24	Career	ACC
<u>Hunter Cattoor</u>	15	30	101	58
MJ Collins	17	25	41	31
Sean Pedulla	19	29	63	40
Mekhi Long	-	5	69	2
Patrick Wessler	-	-	-	
Brandon Rechsteir	ner -	2	2	
John Camden	-	-	-	
Jaydon Young	-	-	-	
Lynn Kidd	-	30	35	22
Tyler Nickel	-	7	7	3
Robbie Beran	17	26	126	18
Michael Ward	-	-	-	
Mylyjael Poteat	1	1	4	1
Conner Venable	-	-	-	



NON-CONFERENCE BREAKDOWN

Team	NET	Result
Coppin State	360	W, 100-55
South Carolina	43	L, 77-79
Campbell	294	W, 60-44
Wofford	162	W, 98-76
Boise State	75	W, 82-75
Iowa State	5	W, 71-62
#19 Florida Atlantic	6	L, 50-84
Auburn	21	L, 57-74
Valparaiso	317	W, 71-50
Vermont	116	W, 73-51
American	301	W, 77-55





SEASON BREAKDOWN

TECH'S RECORD WHEN...

0 "	2023-24
Overall	18-13
ACC	10-10
At home On the road	14-2 2-9
At neutral sites	2-3
After a win	10-7
After a loss	7-6
In overtime	0-0
vs. ranked opponents	1-3
Winning the opening tip	10-5
Losing the opening tip	8-8
Decided by 1-4 points or OT	0-3
Decided by 5-10 points	7-4
Decided by 11-20 points	5-4
Decided by 21+ points	6-2
Leading at half	16-4
Tied at half	1-
Trailing at half	1-8
VT shoots 50% or better	8-
VT shoots 40-49.9%	9-9
VT shoots less than 40% VT out-shoots opponent	1-3 13-4
Opp. out-shoots VT	
Opp. shoots 40% or better	12-12
Opp. shoots less than 40%	6-
VT out-rebounds opponent	12-3
Opp. out-rebounds VT	6-10
Rebounds are tied	0-0
VT has more FT attempts	16-3
Opp. has more FT attempts	2-10
VT makes more 3-pointers	11-7
Opp. makes more 3-pointers	6-5
VT wins turnover battle	13-5
Opp. wins turnover battle	4-7
Turnovers are tied	1-
VT scores 100+	1-(
VT scores 90-99 points	2-0
VT scores 80-89 points	<u>7-</u> 7-5
VT scores 70-79 points VT scores 60-69 points	
VT scores 50-59 points	0-3
VT scores < 50 points	0-(
Opp. scores > 99 points	0-0
Opp. scores 90-99 points	0-
Opp. scores 80-89 points	0-4
Opp. scores 70-79 points	8-7
Opp. scores 60-69 points	4-
Opp. scores 50-59 points	4-0
Opp. scores < 50 points	2-0
Playing on Monday	2-
Playing on Tuesday	3-
Playing on Wednesday	2-2
Playing on Thursday	
Playing on Friday	
Playing on Saturday	
Playing on Sunday	2-
In November	5-3
In December	4-
In January	
In February	2-5 3-0
In March Playing during the day	
Playing at night	4-: 14-8
Playing at night Wearing White	14-8
Wearing Maroon	13-3
Wearing Maroon Wearing Orange	2-4
Wearing Black	2-2

STARTING LINEUPS

W/L	
13-9	Sean Pedulla, Hunter Cattoor, MJ Collins, Robbie Beran, Lynn Kidd
1-0	Sean Pedulla, Hunter Cattoor, MJ Collins, Robbie Beran, Mylyjael Poteat
0-1	Sean Pedulla, Hunter Cattoor, MJ Collins, Mekhi Long, Lynn Kidd
1-1	Sean Pedulla, Hunter Cattoor, Tyler Nickel, Robbie Beran, Lynn Kidd
1-1	Sean Pedulla, Hunter Cattoor, Tyler Nickel, Mekhi Long, Lynn Kidd
0-1	Sean Pedulla, MJ Collins, Tyler Nickel, Robbie Beran, Lynn Kidd
2-0	Brandon Rechsteiner, Hunter Cattoor, Tyler Nickel, Mekhi Long, Lynn Kidd

Margin of Victory/Defeat

	1	2	3	4	5	6	/	8	9	10	11-19	20+
Wins	-	-	-	-	1	2	2	1	1	-	5	6
Losses	-	1	1	1	-	-	-	3	-	1	4	2

Most First Half Points

Virginia Tech 53 vs. Clemson (1/10/24) Virginia Tech Opponents 50 by North Carolina (2/17/24) Opponents

Fewest First Half Points

Largest Halftime Lead

Virginia Tech 26 vs. Coppin State (11/6/23) Opponents 20 by Wake Forest (12/30/23)

Largest Margin of Victory

Fewest Second Half Points

Most Second Half Points

Virginia Tech 45 vs. Coppin State (11/6/23) Opponents 34 by FAU (11/26/23)

55 (2x), last vs. Wofford (11/19/23)

56 by Miami (2/3/24)

MISCELLANEOUS

	How 1st Points Were S	cored	Rebounds Leader	•	Blocks Leader		15+ Rebounds	
	Layup	8	Robbie Beran	4	Robbie Beran	18	Lynn Kidd	2
	3FG	10	Hunter Cattoor	1	Hunter Cattoor	4		
	Jumper	7	MJ Collins	1	MJ Collins	2	20+ Rebounds	
	Dunk	2	Lynn Kidd	16	Lynn Kidd	8	-	-
	Free Throw	4	Mekhi Long	5	Mekhi Long	2		
	Tip-in	-	Sean Pedulla	6	Tyler Nickel	3	5+ Assists	
			Mylyjael Poteat	4	Sean Pedulla	1	Hunter Cattoor	1
	Scored VT's 1st Po	ints			Mylyjael Poteat	4	MJ Collins	3
	Robbie Beran	3	Assists Leader		Patrick Wessler	1	Tyler Nickel	1
	Hunter Cattoor	7	Robbie Beran	2			Sean Pedulla	15
	MJ Collins	4	Hunter Cattoor	4	10+ Points		Brandon Rechstein	er 1
	Lynn Kidd	8	MJ Collins	5	Robbie Beran	6	Jaydon Young	1
	Tyler Nickel	1	Lynn Kidd	3	Hunter Cattoor	24		
	Sean Pedulla	8	Mekhi Long	1	MJ Collins	9	10+ Assists	
			Tyler Nickel	4	Lynn Kidd	22	Sean Pedulla	1
	First Off VT Bench	1	Sean Pedulla	21	Tyler Nickel	16	Brandon Rechstein	er 1
	Robbie Beran	2	Mylyjael Poteat	1	Brandon Rechstei	ner 1		
	MJ Collins	1	Brandon Rechstei	ner 5	Sean Pedulla	22	5+ Steals	
	Mekhi Long	11	Patrick Wessler	1	Mylyjael Poteat	6	-	-
	Tyler Nickel	7	Jaydon Young	1				
	Mylyjael Poteat	23			20+ Points		5+ Blocks	
	Brandon Rechsteir	ner 2	Steals Leader		Hunter Cattoor	2	-	-
	Patrick Wessler	1	Robbie Beran	6	MJ Collins	1		
			Hunter Cattoor	12	Lynn Kidd	4	Double-Doubles	
	Points Leader		MJ Collins	9	Tyler Nickel	1	Lynn Kidd	5
	Hunter Cattoor	11	Lynn Kidd	5	Sean Pedulla	7	Sean Pedulla	2
	MJ Collins	3	Mekhi Long	3				
	Lynn Kidd	8	Tyler Nickel	8	30+ Points		Triple-Doubles	
	Sean Pedulla	12	Sean Pedulla	14	Lynn Kidd	1	-	-
	Mylyjael Poteat	1	Mylyjael Poteat	2	Sean Pedulla	2		
			Brandon Rechstei	ner 2				
			Jaydon Young	2	10+ Rebounds			
					Robbie Beran	1		
					Lynn Kidd	6		
					Sean Pedulla	1		
1								

THE LAST TIME

LAST TIME VIRGINIA TECH...

Scored 100+ points and won	100-55, vs. Coppin State, 11/6/23
Scored 100+ points and lost	100-104 (20T), vs. Maryland, 2/27/10
Played in OT	65-70 (OT), at Boston College, 12/21/22
Played in consecutive OTs	82-77 (OT), vs. UAB, 11/28/15;
	79-81 (OT), vs. Northwestern, 12/1/15
Played in 20T	79-77 (20T), vs. North Carolina, 1/22/20
Played in 3OT	95-102 (30T), vs. Miami (Fla.), 2/19/20
Scored 100+ points	100-55, vs. Coppin State, 11/6/23
Scored 90-99 points	91-67, vs. Georgia Tech, 1/27/24
Scored 80-89 points	82-76, vs. Notre Dame, 3/9/24
Scored 70-79 points	71-84, at Syracuse, 2/27/24
Scored 60-69 points	64-79, at Pitt, 2/24/24
Scored 50-59 points	57-65, at Virginia, 1/17/24
Scored 40-49 points Scored 30-39 points	47-24, at #23 NC State, 2/2/19 39-65, at #19 Virginia, 1/4/20
Scored 20-29 points	27-40, at McGuire Hospital, 2/2/46
Scored 10-19 points	16-45, at Virginia, 1/30/39
Scored less than 10 points	9-29, vs. North Carolina, 1/12/35
Allowed 100+ points	95-102 (30T), vs. Miami (Fla.), 1/19/20
Allowed 90-99 points	81-96, at #7 North Carolina, 2/17/24
Allowed 80-89 points	71-84, at Syracuse, 2/27/24
Allowed 70-79 points	82-76, vs. Notre Dame, 3/9/24
Allowed 60-69 points	80-64, at Louisville, 3/5/24
Allowed 50-59 points	77-55, vs. American, 12/21/23
Allowed 40-49 points	75-41, vs. Virginia, 2/19/24
Allowed 30-39 points	65-39, vs. Radford, 11/15/21
Allowed 20-29 points	47-24, at #23 NC State, 2/2/19
Allowed 10-19 points	60-19, vs. Lynchburg, 1/9/46
Allowed less than 10 points	28-9, vs. Hampden-Sydney, 1/17/1923
Scored at least 60 points in a half	66, 2nd Half, vs. The Citadel, 11/12/17
Largest margin of victory	83, vs. Randolph-Macon (87-4), 1/10/1911
Largest margin of victory in ACC	38, vs. Wake Forest (84-46), 2/27/21
Defeated a ranked opponent on the road	47-24, at #23 NC State, 2/2/19
Defeated a ranked opponent at home	87-72, vs. #21 Clemson, 1/10/24
Defeated a ranked opponent on a neutral court Defeated a defending national champion	82-67, vs. #7 Duke, 3/12/22 65-51, vs. #8 Virginia, 1/30/21
Held opponent without a double-figure scorer	65-39, vs. Radford, 11/15/21
Failed to have a double-figure scorer	41-57, vs. Temple, 2/25/96
Had 5 or more players score in double figures	5, at Louisville, 3/5/24
Had 6 or more players score in double figures	at #7 North Carolina, 2/17/24
Had 7 or more players score in double figures	vs. Cornell, 12/8/21
Did not make a 3FG	at Providence, 2/1/03
Opponent did not make a 3FG	vs. Virginia, 2/14/22
Did not shoot a FT in the first half	vs. Miami, 1/13/24
Did not shoot a FT in the second half	at Syracuse, 2/27/24
Opponent did not shoot a FT	vs. Merrimack, 11/21/21
Opponent did not make a FT	vs. Florida State, 3/4/23
Held an opponent under 10 points in a half	9, vs. Eastern Michigan (1H), 12/22/11
Held an opponent under 20 points in a half	17, vs. Pitt (1H), 2/7/22
Had double-figure blocked shots	10, vs. Wake Forest, 2/27/21
Came back from a double-figure deficit to win	15, vs. Wake Forest, 3/2/24
Lost a double-digit lead	10, at Miami, 2/3/24
Led by 20 or more points at halftime	20, vs. Virginia, 2/19/24
Had 20-29 assists in a game	20, vs. Wake Forest, 3/2/24
Had 30 or more assists	36, vs. The Citadel, 11/12/17
Held a team under three made EGs in a half	16.7%, at No. 23/22 NC State, 2/2/19
Held a team under three made FGs in a half	2, vs. Notre Dame, 1/10/21
Won an ACC Tournament Championship Won an NCAA Tournament game	82-67, vs. #7 Duke, 3/12/22 67-58, vs. Liberty, 3/24/19
Won an NCAA Tournament game	07-30, vs. Liberty, 3/24/19

WHAT'S A HOKIE?

The answer leads all the way back to 1896 when Virginia Agricultural and Mechanical College changed its name to Virginia Polytechnic Institute. With the change came the necessity for writing a new cheer and a contest for such a purpose was held by the student body.

Senior O.M. Stull won first prize for his "Hokie" yell which is still used today. Later, when asked if "Hokie" had any special meaning, Stull explained the word was solely the product of

his imagination and was used only as an attention-getter for his yell. It soon became a nickname for all Tech teams and for those people loyal to Tech athletics.

The official university school colors - Chicago Maroon and Burnt Orange - also were introduced in 1896. The colors were chosen by a committee because they made a 'unique combination' not worn elsewhere at the time. The official definition of "Hokie" is "a loyal Virginia Tech Fan."



OUR NAME

When referring to our name, we ask that you use Virginia Tech, Hokies or Tech - and not 'Vah Tech.' Thank you!

THE LAST TIME

LAST TIME A VIRGINIA TECH PLAYER...

Recorded a double-double	Lynn Kidd (12 pts./15 rebs.), vs. Florida State, 2/13/24
Recorded a triple-double	Justyn Mutts (12 pts./14 rebs./11 ast.), vs. Syracuse, 2/12/22
Two Tech players recorded double-doubles in same game	Sean Pedulla (15 pts./10 asts.) & Lynn Kidd (14 pts./11 rebs.), vs. Coppin State,
	11/6/23
Two Tech players recorded double-doubles in consecutive games	vs. North Carolina (ACC Tournament), 3/13/09;
	vs. Duquesne (NIT), 3/18/09
Had five or more steals	Sean Pedulla (5), at Georgia Tech, 2/15/23
Had 10 or more assists in a game	Brandon Rechsteiner (11), vs. American, 12/21/23
Had 20 or more rebounds in a game	Jeff Allen (21), vs. Longwood, 12/14/08
Two Tech players with double-figure rebounds	Grant Basile (10) and Lynn Kidd (10), vs. Delaware State, 11/7/22
Two Tech players had five or more assists	Sean Pedulla (6) & MJ Collins (5), vs. Wake Forest, 3/2/24
Three Tech players had five or more assists	Justyn Mutts (8), Hunter Cattoor (8) & Grant Basile (5),
	vs. Syracuse, 1/28/23
Four Tech players had five or more assists	Kerry Blackshear Jr. (8), Devin Wilson (7), Justin Robinson (7) &
	Chris Clarke (5), vs. The Citadel, 11/12/17
Three Tech players made five or more 3FG	Nahiem Alleyne (5), Jalen Cone (5) & Isaiah Wilkins (5),
5:11	vs. Delaware State, 11/20/19
Eight or more Tech players made a 3FG	8 players, at Pitt, 2/5/22
Two Tech players scored 20 or more points	Hunter Cattoor (26) & Lynn Kidd (21), vs. Wake Forest, 3/2/24
Three Tech players scored 20 or more points	Nickeil Alexander-Walker (25), Ahmed Hill (23) & Justin Robinson (23),
T Tkk	vs. #23 Purdue, 11/18/18
Two Tech players scored 20 or more points in consecutive games	Nickeil Alexander-Walker & Kerry Blackshear Jr., 11/10/17 & 11/12/17
Tech player scored 30 or more points in consecutive games	Sean Pedulla, 1/10/24 & 1/13/24
Tech freshman scored 20 or more points in a game	Sean Pedulla (20), at Florida State, 1/29/22
Three Tech freshmen scored in double figures in a game	Hunter Cattoor (14), Jalen Cone (11) & Lander Nolley II (10),
Four Tech freshmen scored in double figures in a game	vs. North Carolina, 3/10/20 Landers Nolley II (21), Tyrece Radford (21), Jalen Cone (15) &
Tour Tech freshinten scored in double figures in a game	Nahiem Alleyne (10), at Wake Forest, 1/14/20
Tech player scored 30-39 points in a game	Sean Pedulla (33), vs. Miami, 1/13/24
Tech player scored 40-49 points in a game	Dorenzo Hudson (41), vs. Seton Hall, 1/2/10
Tech player scored 50+ points in a game	Bimbo Coles (51), vs. Southern Miss, 2/6/88
Tech player had consecutive double-doubles	Justyn Mutts, 11/17/22, 11/18/22
Tech player had three consecutive double-doubles	Keve Aluma, 1/27/21, 1/30/21, 2/3/21
Tech freshman had consecutive double-doubles	Kerry Blackshear Jr., 12/13/15, 12/19/15
Tech allowed a triple-double	Dennis Smith Jr. (27 pts./11 rebs./11 ast.), at NC State, 1/4/17
Tech had a walk-on score double figures	Christian Beyer (13), vs. Alabama A&M, 12/14/14





CAREER RECORDS

Overall Record	390-308
Conference Games	220-172
Non-Conference Games	165-133
Conference Tournament	25-15
NCAA Tournament	1-7
Overtime Games	20-17
One-Point Games	12-15
vs. AP Top 25	10-32

VS. CURRENT ACC HEAD COACHES

Canah	AII	\/ T	Maffaud
Coach	AII	<u> </u>	Wofford
Earl Grant	1-3	1-3	
Brad Brownell	5-5	5-3	0-2
Jon Scheyer	1-2	1-2	
Leonard Hamilton	3-2	3-2	
Damon Stoudamire	1-0	1-0	
Kenny Payne	3-0	3-0	-
Jim Larrañaga	4-8	3-7	1-1
Kevin Keatts	3-3	3-3	
Hubert Davis	2-3	2-3	
Micah Shrewsberry	2-1	2-1	-
Jeff Capel III	4-2	4-2	
Adrian Autry	0-1	0-1	-
Tony Bennett	4-6	4-5	0-1
Steve Forbes	9-6	3-3	6-3
Total	42-42	35-35	7-7

vs. Coach Young

vs. coucii roung	
Earl Grant	3-1 at BC
Brad Brownell	5-5 at Clemson
Jon Scheyer	2-1 at Duke
Leonard Hamilton	2-3 at Florida State
<u>Damon Stoudamire</u>	0-1 at Georgia Tech
Kenny Payne	0-3 at Louisville
Jim Larrañaga	0-1 at GMU; 8-3 at Miami
Kevin Keatts	3-3 at NC State
<u>Hubert Davis</u>	3-2 at UNC
Micah Shrewsberry	1-1 at ND; 0-1 at Penn St.
Jeff Capel III	2-4 at Pitt
Adrian Autry	1-0 at Syracuse
Tony Bennett	6-4 at UVA
Steve Forbes	3-6 at ETSU; 3-3 at Wake

► COACH YOUNG: CAREER BREAKDOWN

Season	School	Ove	erall	Confe	erence	Finish	Postseason	Ranking	RPI/NET
2002-03	Wofford	14-15	.483	8-8	.500	T6th	-	-/-	219
2003-04	Wofford	9-20	.310	4-12	.250	T10th	-	-/-	273
2004-05	Wofford	14-14	.500	7-9	.438	8th	-	-/-	225
2005-06	Wofford	11-18	.379	6-9	.400	9th	-	-/-	287
2006-07	Wofford	10-20	.333	5-13	.278	T9th	-	-/-	295
2007-08	Wofford	16-16	.500	8-12	.400	8th	-	-/-	191
2008-09	Wofford	16-14	.533	12-8	.600	4th	-	-/-	177
2009-10	Wofford	26-9	.743	15-3	.833	1st	NCAA First Round	-/-	73
2010-11	Wofford	21-13	.618	14-4	.778	T1st	NCAA First Round	-/-	105
2011-12	Wofford	19-14	.576	12-6	.667	T2nd	CBI	-/-	178
2012-13	Wofford	13-19	.406	7-11	.389	T8th	-	-/-	253
2013-14	Wofford	20-13	.606	11-5	.688	T3rd	NCAA First Round	-/-	152
2014-15	Wofford	28-7	.800	16-2	.889	1st	NCAA First Round	RV/-	49
2015-16	Wofford	15-17	.469	11-7	.611	T3rd	-	-/-	202
2016-17	Wofford	16-17	.485	10-8	.556	T4th	-	-/-	189
2017-18	Wofford	21-13	.618	11-7	.611	T4th	CIT	-/-	141
2018-19	Wofford	30-5	.857	18-0	1.000	1st	NCAA Second Round	19/18	14
Totals	17 Seasons 2	99-244	.551	175-124	.585				
2019-20	Virginia Tech	16-16	.500	7-13	.350	T10th	-	-/-	92
2020-21	Virginia Tech	15-7	.682	9-4	.692	3rd	NCAA First Round	25/RV	51
2021-22	Virginia Tech	23-13	.639	11-9	.550	7th	NCAA First Round	RV/RV	27
2022-23	Virginia Tech	19-15	.559	8-12	.400	11th	NIT First Round	-/-	75
2023-24	Virginia Tech	18-13	.581	10-10	.500	-	-	-/-	56
Totals	5 Seasons	91-64	.587	45-48	.484			•	
Overall	22 Seasons 3	90-308	.559	220-172	.561				

► THE YOUNG FILE

Born	5/1/1963
Hometown	Radford, Virginia
Wife	Margaret
Children	Cooper, Davis
Education	Emory & Henry, 1986
Joined Tech Staff	4/7/2019
Years as College Head Co	oach 22
Years as College Coach	38

Coaching Career

Assistant Coach, Emory & Henry
Graduate Assistant, Radford
Assistant Coach, Wofford
Associate Head Coach, Wofford
Head Coach, Wofford
Head Coach, Virginia Tech

► ACCOMPLISHMENTS

Seven NCAA Tournaments

2022, 2021, 2019, 2015, 2014, 2011, 2010

One ACC Tournament Championship 2022

Five SoCon Tournament Championships 2019, 2015, 2014, 2011, 2010

Four SoCon Regular-Season Titles 2019, 2015, 2011, 2010

Two-time National Coach of the Year 2019 (Sporting News), 2010 (Hugh Durham)

Three AP All-America Selections

Fletcher Magee (2018-19), Karl Cochran (2014-15), Noah Dahlman (2009-10)

O HUNTER CATTOOR

GRADUATE STUDENT Guard | 6-3 | 200 | M.A. in Education, Liberal Arts and Human Sciences Orlando, Florida | Bishop Moore



Last name pronounced: cuh-TOUR

- 2022 ACC Tournament MVP; 31 points vs. Duke in title game.
- MVP of Basketball Hall of Fame Shootout vs. St. Bonaventure.
- · One of Tech's top threats from three.
- Had 12 games of hitting three or more 3FGs in back-to-back seasons (2020-22).
- Reached double-figure scoring 17 times as a junior.
- Erupted for nine 3-pointers (tied single-game program record) at Florida State, which was the turning point in the Hokies' 2021-22 season.
- Originally committed to Wofford, but signed with the Hokies after Virginia Tech's hiring of Mike Young.
- Four-year letterwinner at Bishop Moore High School.
- Scored 1,420 points in high school. Was a 3-star recruit (247 Sports).
- Also played quarterback on Bishop Moore's football team.
- Wants to coach basketball when playing career is over.

SEASON/CAREER BESTS

POINTS

Season 26 vs. Wake Forest (3/2/24) Career 31 vs. Duke (3/12/22)

REBOUNDS

Season 6 (2x), last at Wake Forest (12/30/23) Career 9 vs. Radford (11/15/21)

ASSISTS

Season 5 vs. Georgia Tech (1/27/24) Career 8 vs. Syracuse (1/28/23)

BLOCKS

Season 1 (5x), last at Syracuse (2/27/24) Career 3 vs. Wake Forest (2/27/21)

STEALS

Season 3 (2x), last vs. Boston College (1/23/24) Career 4 (2x), last vs. Miami (2/21/23)

MINUTES

Season 40 vs. South Carolina (11/10/23) Career 40 (4x), last vs. South Car. (11/10/23)

FIELD GOALS MADE

Season 9 vs. Wake Forest (3/2/24) Career 11 vs. Duke (3/12/22)

FIELD GOALS ATTEMPTED

Season 16 at Notre Dame (2/10/24) Career 16 (2x), last at Notre Dame (2/10/24)

3-PT. FIELD GOALS MADE

Season 5 (4x), last vs. Wake Forest (3/2/24) Career 9 at Florida State (1/29/22)

3-PT. FIELD GOALS ATTEMPTED

Season 11 (2x), last at Notre Dame (2/10/24) Career 11 (3x), last at Notre Dame (2/10/24)

FREE THROWS MADE

Season 8 at NC State (1/20/24) Career 8 at NC State (1/20/24)

FREE THROWS ATTEMPTED

Season 10 at NC State (1/20/24) Career 10 at NC State (1/20/24)

2023-24 GAME-BY-GAME STATS

				Tota	ı	3-Pointers Free throws				Rebounds										
Opponent	Date	GS	MIN	FG-FGA	PCT	3FG-3FGA	PCT	FT-FTA	PCT	OFF	DEF	тот	AVG	PF	Α	то	BLK	STL	PTS	AVG
Coppin St.	11/06/2023	*	26:17	3-5	.600	3-5	.600	4-4	1.000	0	2	2	2.0	2	4	1	1	1	13	13.0
vs South Carolina	11/10/2023	*	40:00	4-12	.333	3-10	.300	2-2	1.000	0	4	4	3.0	3	0	0	0	0	13	13.0
Campbell	11/15/2023	*	35:01	4-11	.364	4-9	.444	0-0	.000	0	4	4	3.3	0	0	0	0	0	12	12.7
Wofford	11/19/2023	*	28:48	5-8	.625	4-7	.571	3-3	1.000	0	2	2	3.0	2	3	2	0	1	17	13.8
vs Boise St.	11/23/2023	*	36:51	5-11	.455	5-10	.500	4-5	.800	0	1	1	2.6	3	1	1	0	1	19	14.8
vs Iowa St.	11/24/2023	*	25:42	4-9	.444	3-7	.429	7-8	.875	0	3	3	2.7	5	1	1	0	1	18	15.3
vs Fla. Atlantic	11/26/2023	*	30:55	4-13	.308	0-8	.000	3-3	1.000	0	0	0	2.3	2	0	2	0	0	11	14.7
at Auburn	11/29/2023	*	31:57	4-11	.364	1-6	.167	7-9	.778	1	5	6	2.8	3	1	3	0	0	16	14.9
Louisville	12/03/2023	*	38:27	3-6	.500	1-3	.333	5-5	1.000	1	2	3	2.8	2	2	2	0	3	12	14.6
Valparaiso	12/09/2023	*	33:26	5-9	.556	3-6	.500	6-6	1.000	0	3	3	2.8	1	3	2	0	1	19	15.0
Vermont	12/16/2023	*	21:44	3-8	.375	2-5	.400	2-2	1.000	0	2	2	2.7	2	1	1	1	2	10	14.5
American	12/21/2023	*	27:26	3-6	.500	2-5	.400	1-2	.500	0	2	2	2.7	3	2	1	1	2	9	14.1
at Wake Forest	12/30/2023	*	32:36	5-7	.714	1-3	.333	3-3	1.000	0	6	6	2.9	3	2	1	0	0	14	14.1
at Florida St.	01/06/2024	*	37:42	6-8	.750	5-6	.833	2-2	1.000	1	4	5	3.1	1	1	2	0	1	19	14.4
Clemson	01/10/2024	*	13:52	0-0	.000	0-0	.000	0-0	.000	0	0	0	2.9	1	1	1	0	1	0	13.5
at Virginia	01/17/2024	*	38:23	5-10	.500	2-5	.400	0-0	.000	0	4	4	2.9	4	3	1	0	2	12	13.4
at NC State	01/20/2024	*	33:22	4-8	.500	3-6	.500	8-10	.800	0	4	4	3.0	1	2	1	0	1	19	13.7
Boston College	01/23/2024	*	35:32	4-6	.667	3-5	.600	6-6	1.000	0	3	3	3.0	1	3	2	1	3	17	13.9
Georgia Tech	01/27/2024	*	38:07	4-7	.571	3-6	.500	0-1	.000	0	4	4	3.1	3	5	1	0	1	11	13.7
Duke	01/29/2024	*	39:28	5-8	.625	2-4	.500	3-3	1.000	0	0	0	2.9	1	0	0	0	1	15	13.8
at Miami (FL)	02/03/2024	*	37:21	6-13	.462	5-11	.455	2-3	.667	1	0	1	2.8	4	3	0	0	0	19	14.0
at Notre Dame	02/10/2024	*	35:07	7-16	.438	4-11	.364	0-0	.000	0	2	2	2.8	1	2	1	0	1	18	14.2
Florida St.	02/13/2024	*	38:36	6-12	.500	4-6	.667	4-4	1.000	1	3	4	2.8	1	3	0	0	0	20	14.5
at North Carolina	02/17/2024	*	34:07	3-10	.300	1-6	.167	4-4	1.000	0	4	4	2.9	2	3	2	0	0	11	14.3
Virginia	02/19/2024	*	24:59	2-6	.333	2-4	.500	0-0	.000	0	2	2	2.8	1	1	0	0	1	6	14.0
at Pittsburgh	02/24/2024	*	25:22	2-6	.333	1-4	.250	2-2	1.000	0	1	1	2.8	5	1	1	0	0	7	13.7
at Syracuse	02/27/2024	*	38:24	5-10	.500	2-6	.333	0-0	.000	0	1	1	2.7	4	4	0	1	2	12	13.7
Wake Forest	03/02/2024	*	37:28	9-15	.600	5-10	.500	3-4	.750	0	3	3	2.7	0	2	0	0	1	26	14.1
at Louisville	03/05/2024	*	32:08	2-5	.400	1-3	.333	2-2	1.000	0	3	3	2.7	0	0	1	0	2	7	13.9
Notre Dame	03/09/2024	*	34:21	2-8	.250	1-6	.167	4-4	1.000	0	0	0	2.6	3	3	3	0	0	9	13.7
Totals		30	983:30	124-264	.470	76-183	.415	87-97	.897	5	74	79	2.6	64	57	33	5	29	411	13.7

Player Averages

Games Played	Minutes/ game	Points/ game	FG Pct	3FG Pct	FT Pct	Rebounds/ game	Assists/ game	Turnovers/ game	Assist/Turnover ratio	Steals/ game	Blocks/ game
30	32.8	13.7	47.0	41.5	89.7	2.6	1.9	1.1	1.7	1.0	0.2

PRODUCTION TRACKER

	This Season	Career
Scored 10+ Points	24	79
Scored 20+ Points	2	8
Led Tech in Scoring	11	22
Made 3+ 3FGs	15	55
Led Tech in 3FGM	18	64
Shot over 40% from 3	18	83
Had a Double-Double	-	-
Had Multiple Assists	17	74
Had Multiple Steals	7	40



SEASON	TEAM	GP-GS	MIN/AVG	FG-FGA	FG%	3FG-3FGA	3FG%	FT-FTA	FT%	OFF	DEF	тот	AVG	PF-FO	Α	то	BLK	STL	PTS	AVG
2019-20	VT	31-3	628/20.3	69-165	.418	51-127	.402	14-22	.636	4	73	77	2.5	44-0	35	16	4	31	203	6.5
2020-21	VT	22-2	492/22.3	57-125	.456	39-90	.433	34-43	.791	2	39	41	1.9	34-1	30	26	11	20	187	8.5
2021-22	VT	36-36	1183/32.9	121-278	.435	83-199	.417	36-50	.720	12	131	143	4.0	80-0	73	36	6	39	361	10.0
2022-23	VT	30-30	1024/34.1	104-242	.430	78-184	.424	39-51	.765	8	104	112	3.7	56-0	71	28	4	30	325	10.8
2023-24	VT	30-30	983/32.8	124-264	.470	76-183	.415	87-97	.897	5	74	79	2.6	64-2	57	33	5	29	411	13.7
TOTA	AL	149-101	4311/28.9	475-1074	.442	327-783	.418	210-263	.798	31	421	452	3.0	278-3	266	139	30	149	1487	10.0

2 MJ COLLINS

SOPHOMORE Guard | 6-4 | 195 | Communication

Clover, South Carolina | Combine Academy



- Should see a jump in production as a sophomore; has focused a great deal of time on his 3-point shot in the offseason.
 - Coach Young would like to see MJ defend the opponent's best guard, taking that load off Cattoor.
 - Hit the game-winning shot against Duke on Jan. 23, 2023.
 - A two-year letterwinner at Westminster Catawba before transferring to Combine Academy for his
 - Combine ended the season ranked No. 20 in the country with a 25-5 record and a state championship in 2021-22.
 - All-state, all-conference and the Male Athlete of the Year after averaging 23 points per game as a
 - Tabbed the second-best player in the state of South Carolina and the 27th-best combo guard nationally, according to 247Sports.
 - Four-star recruit and ranked 22nd at his position by ESPN.
 - · Chose the Hokies over Clemson, Oklahoma, Providence, South Florida and East Tennessee State.
 - · His sister, Reneazia, won three state championships in track.

POINTS

Season 20 vs. Louisville (12/3/23) 20 vs. Louisville (12/3/23) Career

REBOUNDS

Season 8 vs. Notre Dame (3/9/24) 8 (2x), last vs. Notre Dame (3/9/24) Career

ASSTSTS

Season 7 vs. Clemson (1/10/24) 7 vs. Clemson (1/10/24) Career

BLOCKS

Season 2 at Pitt (2/24/24) 2 at Pitt (2/24/24) Career

4 vs. Iowa State (11/24/23) Season 4 vs. Iowa State (11/24/23) Career

MINUTES

39 (2x), last at Syracuse (2/27/24) Season 39 (2x), last at Syracuse (2/27/24) Career

FIELD GOALS MADE

7 (2x), last at UNC (2/17/24) Season Career 7 vs. Duke (1/29/24)

FIELD GOALS ATTEMPTED

15 at UNC (2/17/24) Season Career 15 at UNC (2/17/24)

3-PT. FIELD GOALS MADE

3 (4x), last vs. Notre Dame (3/9/24) Season 3 (5x), last vs. Notre Dame (3/9/24) Career

3-PT. FIELD GOALS ATTEMPTED

7 vs. Notre Dame (3/9/24) Season 7 vs. Notre Dame (3/9/24)

FREE THROWS MADE

7 vs. Louisville (12/3/23) Season 7 vs. Louisville (12/3/23) Career

FREE THROWS ATTEMPTED

Season 7 vs. Louisville (12/3/23) 7 vs. Louisville (12/3/23)

2023-24 GAME-BY-GAME STATS

				Tota	al	3-Point	ers	Free th	irows		Rebo	unds	5							
Opponent	Date	GS	MIN	FG-FGA	PCT	3FG-3FGA	PCT	FT-FTA	PCT	OFF	DEF	тот	AVG	PF	Α	то	BLK	STL	PTS	AVG
Coppin St.	11/06/2023	*	21:31	1-8	.125	0-3	.000	4-4	1.000	1	1	2	2.0	2	2	0	0	1	6	6.0
vs South Carolina	11/10/2023	*	17:51	1-3	.333	0-0	.000	0-0	.000	0	0	0	1.0	1	2	0	0	2	2	4.0
Campbell	11/15/2023	*	32:44	2-10	.200	0-3	.000	0-0	.000	0	3	3	1.7	0	4	1	1	2	4	4.0
Wofford	11/19/2023	*	26:23	2-5	.400	0-0	.000	2-2	1.000	0	3	3	2.0	1	3	0	0	0	6	4.5
vs Boise St.	11/23/2023	*	08:19	0-3	.000	0-1	.000	0-0	.000	0	0	0	1.6	3	0	0	0	0	0	3.6
vs Iowa St.	11/24/2023	*	27:46	1-8	.125	0-3	.000	2-2	1.000	1	4	5	2.2	1	3	2	0	4	4	3.7
vs Fla. Atlantic	11/26/2023	*	18:24	1-6	.167	0-1	.000	0-0	.000	0	0	0	1.9	0	0	2	0	3	2	3.4
Louisville	12/03/2023		23:49	5-10	.500	3-3	1.000	7-7	1.000	2	2	4	2.1	3	4	1	0	0	20	5.5
Valparaiso	12/09/2023		18:13	0-4	.000	0-2	.000	0-0	.000	0	1	1	2.0	1	1	2	0	0	0	4.9
American	12/21/2023		22:02	5-8	.625	1-3	.333	1-1	1.000	1	2	3	2.1	0	2	1	0	0	12	5.6
at Wake Forest	12/30/2023	*	19:33	0-3	.000	0-0	.000	0-0	.000	0	2	2	2.1	0	0	1	0	0	0	5.1
at Florida St.	01/06/2024		22:04	4-8	.500	2-5	.400	0-1	.000	1	3	4	2.3	1	1	1	0	0	10	5.5
Clemson	01/10/2024	*	32:39	1-5	.200	0-2	.000	0-0	.000	1	1	2	2.2	1	7	2	0	0	2	5.2
Miami (FL)	01/13/2024	*	34:17	1-6	.167	1-5	.200	3-4	.750	1	6	7	2.6	1	1	1	0	0	6	5.3
at Virginia	01/17/2024	*	33:59	1-3	.333	1-3	.333	0-0	.000	0	1	1	2.5	2	2	0	0	1	3	5.1
at NC State	01/20/2024	*	29:24	3-9	.333	1-3	.333	0-0	.000	1	2	3	2.5	1	1	3	0	1	7	5.3
Boston College	01/23/2024	*	33:10	5-12	.417	1-6	.167	0-0	.000	0	1	1	2.4	0	3	1	0	1	11	5.6
Georgia Tech	01/27/2024	*	33:39	3-9	.333	1-4	.250	0-0	.000	0	3	3	2.4	1	4	2	0	1	7	5.7
Duke	01/29/2024	*	33:57	7-13	.538	3-6	.500	0-0	.000	0	2	2	2.4	0	3	1	1	0	17	6.3
at Miami (FL)	02/03/2024	*	33:24	0-5	.000	0-3	.000	0-0	.000	0	3	3	2.5	1	3	0	0	1	0	6.0
at Notre Dame	02/10/2024	*	35:34	1-6	.167	0-4	.000	0-0	.000	1	2	3	2.5	2	5	1	0	0	2	5.8
Florida St.	02/13/2024	*	25:16	1-5	.200	1-3	.333	4-4	1.000	0	2	2	2.5	4	2	3	0	2	7	5.8
at North Carolina	02/17/2024	*	39:01	7-15	.467	2-6	.333	2-2	1.000	0	3	3	2.5	2	3	1	0	1	18	6.3
Virginia	02/19/2024	*	36:28	2-9	.222	0-3	.000	0-0	.000	1	4	5	2.6	1	5	3	0	0	4	6.3
at Pittsburgh	02/24/2024	*	35:51	4-10	.400	1-5	.200	0-0	.000	0	2	2	2.6	1	4	0	2	1	9	6.4
at Syracuse	02/27/2024	*	38:46	2-10	.200	1-5	.200	0-0	.000	0	1	1	2.5	0	1	2	0	0	5	6.3
Wake Forest	03/02/2024	*	33:44	5-7	.714	1-1	1.000	0-1	.000	0	1	1	2.4	2	5	2	0	1	11	6.5
at Louisville	03/05/2024	*	38:12	5-11	.455	3-6	.500	0-0	.000	1	4	5	2.5	1	4	1	0	2	13	6.7
Notre Dame	03/09/2024	*	38:22	4-10	.400	3-7	.429	4-5	.800	2	6	8	2.7	2	4	0	0	2	15	7.0
Totals		25	844:22	74-221	.335	26-96	.271	29-33	.879	14	65	79	2.7	35	79	34	4	26	203	7.0

Player Averages

Games Played	Minutes/ game	Points/ game	FG Pct	3FG Pct	FT Pct	Rebounds/ game	Assists/ game	Turnovers/ game	Assist/Turnover ratio	Steals/ game	Blocks/ game
29	29.1	7.0	33.5	27.1	87.9	2.7	2.7	1.2	2.3	0.9	0.1

PRODUCTION TRACKER

	This Season	Career
Scored 10+ Points	9	12
Scored 20+ Points	1	1
Led Tech in Scoring	3	3
Made multiple 3FGs	6	10
Led Tech in 3FGM	4	6
Shot over 40% from 3	6	15
Had a Double-Double	-	-
Had Multiple Assists	20	36
Had Multiple Steals	7	9



9	SEASON	TEAM	GP-GS	MIN/AVG	FG-FGA	FG%	3FG-3FGA	3FG%	FT-FTA	FT%	OFF	DEF	тот	AVG	PF-FO	Α	то	BLK ST	PTS	AVG
Γ	2022-23	VT	34-16	840/24.7	49-141	.348	18-68	.265	24-30	.800	16	64	80	2.4	46-0	49	18	0 12	140	4.1
	2023-24	VT	29-25	844/29.1	74-221	.335	26-96	.271	29-33	.879	14	65	79	2.7	35-0	79	34	4 26	203	7.0
	тот	AL	63-41	1684/26.7	123-362	.340	44-164	.268	53-63	.841	30	129	159	2.5	81-0	128	52	4 38	343	5.4

3 SEAN PEDULLA

JUNIOR Guard | 6-1 | 195 | Sports Media and Analytics Edmond, Oklahoma | Edmond Memorial

Enters Year 2 of starting at point guard for the Hokies.

Should emerge as a key leader on and off the court for Tech.

Averaged 35.6 minutes per game as a sophomore - a lot of responsibility and experience gained.

Last name pronounced: puh-DOOL-uh

- Solid sharpshooter from downtown shot over 40% from three 18 times as a freshman.
- Posted a career-high 25 points vs. Florida State on March 4, 2023.
- Guided Edmond Memorial to three state tournaments.
- Two-time all-state selection and COAC Offensive Player of the Year that averaged 17.6 points a game
- Rated the 165th-best prospect in the 2021 class on 247Sports.
- Tabbed the second-best player in the state of Oklahoma and the 25th-best point guard nationally, according to 247Sports.
- Chose the Hokies over Minnesota and Oklahoma State.
- One of Dominic and Bernadette Pedulla's nine children. His siblings JJ, Edmund and Claire won state championships in high school basketball, while Brendan won a state championship in rugby.

SEASON/CAREER BESTS

POINTS

Season 33 vs. Miami (1/13/24) Career 33 vs. Miami (1/13/24)

REBOUNDS

Season 10 vs. Miami (1/13/24) 10 vs. Miami (1/13/24) Career

ASSTSTS

Season 10 vs. Coppin State (11/6/23) Career 10 vs. Coppin State (11/6/23)

BLOCKS

Season 2 vs. Notre Dame (3/9/24) 2 vs. Notre Dame (3/9/24) Career

4 vs. Clemson (1/10/24) Season 5 at Georgia Tech (2/15/23) Career

MINUTES

39 vs. Duke (1/29/24) Season 44 at Boston College (12/21/22) Career

FIELD GOALS MADE

13 vs. Miami (1/13/24) Season 13 vs. Miami (1/13/24) Career

FIELD GOALS ATTEMPTED

23 vs. Miami (1/13/24) Season Career 23 vs. Miami (1/13/24)

3-PT. FIELD GOALS MADE

6 vs. Clemson (1/10/24) Season 6 (3x), last vs. Clemson (1/10/24) Career

3-PT. FIELD GOALS ATTEMPTED

13 vs. Miami (1/13/24) Season 13 vs. Miami (1/13/24) Career

FREE THROWS MADE

14 vs. Florida State (2/13/24) Season 14 vs. Florida State (2/13/24) Career

FREE THROWS ATTEMPTED

16 vs. Florida State (2/13/24) Season 16 vs. Florida State (2/13/24)

2023-24 GAME-BY-GAME STATS

				Tota	ı	3-Pointe	ers	Free th	rows		Rebo	unds								
Opponent	Date	GS	MIN	FG-FGA	PCT	3FG-3FGA	PCT	FT-FTA	PCT	OFF	DEF	TOT	AVG	PF	Α	то	BLK !	STL	PTS	AVG
Coppin St.	11/06/2023	*	26:16	5-11	.455	3-7	.429	2-2	1.000	1	3	4	4.0	2	10	2	0	2	15	15.0
vs South Carolina	11/10/2023	*	38:29	7-13	.538	3-6	.500	9-11	.818	1	8	9	6.5	1	5	2	0	1	26	20.5
Campbell	11/15/2023	*	25:50	2-9	.222	0-3	.000	1-2	.500	0	2	2	5.0	4	5	1	0	2	5	15.3
Wofford	11/19/2023	*	23:01	9-16	.563	0-0	.000	1-2	.500	1	4	5	5.0	2	2	1	0	0	19	16.3
vs Boise St.	11/23/2023	*	36:08	5-16	.313	1-3	.333	7-8	.875	0	6	6	5.2	1	7	3	0	2	18	16.6
vs Iowa St.	11/24/2023	*	32:56	5-9	.556	5-7	.714	2-2	1.000	0	4	4	5.0	2	6	5	0	1	17	16.7
vs Fla. Atlantic	11/26/2023	*	27:02	5-16	.313	0-4	.000	1-1	1.000	0	1	1	4.4	2	1	2	0	0	11	15.9
at Auburn	11/29/2023	*	27:42	0-9	.000	0-2	.000	4-6	.667	1	1	2	4.1	1	1	7	0	1	4	14.4
Louisville	12/03/2023	*	26:19	2-6	.333	0-3	.000	4-6	.667	1	4	5	4.2	4	4	4	0	0	8	13.7
Vermont	12/16/2023	*	16:21	2-5	.400	1-4	.250	2-2	1.000	0	2	2	4.0	1	1	0	0	0	7	13.0
at Wake Forest	12/30/2023	*	19:26	2-8	.250	1-4	.250	0-0	.000	0	2	2	3.8	2	2	6	0	0	5	12.3
at Florida St.	01/06/2024	*	33:42	9-17	.529	3-6	.500	5-8	.625	0	2	2	3.7	4	2	4	0	0	26	13.4
Clemson	01/10/2024	*	34:33	9-16	.563	6-10	.600	8-8	1.000	0	4	4	3.7	0	7	2	0	4	32	14.8
Miami (FL)	01/13/2024	*	38:30	13-23	.565	5-13	.385	2-2	1.000	3	7	10	4.1	3	4	6	0	1	33	16.1
at Virginia	01/17/2024	*	32:47	6-16	.375	4-9	.444	2-2	1.000	1	5	6	4.3	2	5	7	0	0	18	16.3
at NC State	01/20/2024	*	36:11	5-10	.500	1-3	.333	2-3	.667	0	2	2	4.1	3	9	7	0	0	13	16.1
Boston College	01/23/2024	*	36:48	5-13	.385	2-7	.286	4-4	1.000	0	6	6	4.2	5	4	6	1	1	16	16.1
Georgia Tech	01/27/2024	*	35:25	3-8	.375	3-6	.500	0-0	.000	0	2	2	4.1	1	5	1	0	0	9	15.7
Duke	01/29/2024	*	38:28	4-15	.267	0-6	.000	4-5	.800	0	3	3	4.1	2	6	1	0	1	12	15.5
at Miami (FL)	02/03/2024	*	35:41	8-18	.444	3-10	.300	2-6	.333	2	3	5	4.1	4	5	7	0	1	21	15.8
at Notre Dame	02/10/2024	*	33:47	4-12	.333	1-2	.500	4-5	.800	0	2	2	4.0	2	3	6	0	2	13	15.6
Florida St.	02/13/2024	*	29:30	2-9	.222	1-3	.333	14-16	.875	2	2	4	4.0	4	4	4	0	1	19	15.8
at North Carolina	02/17/2024	*	28:47	3-13	.231	0-4	.000	4-6	.667	2	4	6	4.1	1	5	1	0	2	10	15.5
Virginia	02/19/2024	*	28:21	2-8	.250	0-4	.000	4-4	1.000	0	5	5	4.1	0	1	0	0	1	8	15.2
at Pittsburgh	02/24/2024	*	33:53	7-14	.500	1-4	.250	11-13	.846	0	8	8	4.3	3	7	1	0	1	26	15.6
at Syracuse	02/27/2024	*	37:54	7-13	.538	2-4	.500	2-2	1.000	0	4	4	4.3	2	4	3	0	2	18	15.7
Wake Forest	03/02/2024	*	35:29	6-12	.500	3-5	.600	0-0	.000	2	2	4	4.3	2	6	1	0	3	15	15.7
at Louisville	03/05/2024	*	34:06	4-6	.667	1-3	.333	6-7	.857	0	5	5	4.3	0	7	2	0	2	15	15.7
Notre Dame	03/09/2024	*	35:41	12-21	.571	0-5	.000	4-5	.800	2	4	6	4.3	1	0	3	2	2	28	16.1
Totals		29	919:03	153-362	.423	50-147	.340	111-138	.804	19	107	126	4.3	61	128	95	3	33	467	16.1

Player Averages

Games Played	Minutes/ game	Points/ game	FG Pct	3FG Pct	FT Pct	Rebounds/ game	Assists/ game	Turnovers/ game	Assist/Turnover ratio	Steals/ game	Blocks/ game
29	31.7	16.1	42.3	34.0	80.4	4.3	4.4	3.3	1.3	1.1	0.1

PRODUCTION TRACKER

	This Season	Career
Scored 10+ Points	22	58
Scored 20+ Points	7	14
Led Tech in Scoring	12	27
Made 3+ 3FGs	10	22
Led Tech in 3FGM	9	19
Shot over 40% from 3	10	43
Had a Double-Double	2	2
Had Multiple Assists	24	69
Had Multiple Steals	10	26



SEASON	TEAM	GP-GS	MIN/AVG	FG-FGA	FG%	3FG-3FGA	3FG%	FT-FTA	FT%	OFF	DEF	тот	AVG	PF-FO	Α	то	BLK	STL	PTS	AVG
2021-22	VT	36-0	464/12.9	62-145	.428	34-76	.447	36-40	.900	6	36	42	1.2	54-2	47	31	1	21	194	5.4
2022-23	VT	34-34	1212/35.6	179-430	.416	67-195	.344	85-99	.859	14	109	123	3.6	95-4	130	71	6	41	510	15.0
2023-24	VT	29-29	919/31.7	153-362	.423	50-147	.340	111-138	.804	19	107	126	4.3	61-1	128	95	3	33	467	16.1
тот	AL	99-63	2594/26.2	394-937	.420	151-418	.361	232-277	.838	39	252	291	2.9	210-7	305	197	10	95	1171	11.8

4 MEKHI LONG

GRADUATE STUDENT Forward | 6-7 | 200 | Leadership

Bryans Road, Md. | Old Dominion



- · Versatile wing who has a knack for rebounding.
- Led the Sun Belt in double-doubles last season with 11.
- Averaged 10.7 points and 8.7 rebounds per game at ODU in 2022-23.
- Totaled 10 points and 11 rebounds against the Hokies in the Charleston Classic.
- Season-ending knee surgery on Feb. 16, 2024.

SEASON/CAREER BESTS

POINTS

Season 8 vs. Clemson (1/10/24) Career 25 vs. UMES (11/7/22)

REBOUNDS

Season 9 vs. FAU (11/26/23)

Career 19 at Coastal Carolina (1/28/23)

ASSISTS

Season 3 vs. Coppin State (11/6/23) Career 4 (3x), last vs. Va. Wesleyan (11/14/22)

BLOCKS

Season 2 (2x), last vs. Clemson (1/10/24) Career 4 vs. Longwood (11/26/21)

STEALS

Season 2 (3x), last vs. Louisville (12/3/23) Career 5 vs. UAB (2/13/22)

Career 5 vs. UAB (2/15/22)

MINUTES

Season 27 vs. Louisville (12/3/23) Career 42 at Georgia Southern (1/7/23)

FIELD GOALS MADE

Season 4 vs. Clemson (1/10/24) Career 7 (3x), last at Coastal Carolina (1/28/23)

FIELD GOALS ATTEMPTED

Season 9 vs. Clemson (1/10/24) Career 14 at App State (2/18/23)

3-PT. FIELD GOALS MADE

Season -

Career 3 (3x), last vs. Gardner-Webb (12/10/22)

3-PT. FIELD GOALS ATTEMPTED

Season 2 (2x), last vs. lowa State (11/24/23) Career 6 vs. James Madison (2/2/23)

FREE THROWS MADE

Season 3 at Auburn (11/29/23) Career 10 vs. UMES (11/7/22)

FREE THROWS ATTEMPTED

Season 5 at Auburn (11/29/23) Career 11 at Georgia Southern (1/7/23)

2023-24 GAME-BY-GAME STATS

				Tot	al	3-Point	ers	Free th	irows	ı	Rebo	unds	5							
Opponent	Date	GS	MIN	FG-FGA	PCT	3FG-3FGA	PCT	FT-FTA	PCT	OFF	DEF	тот	AVG	PF	Α	то	BLK :	STL	PTS	AVG
Coppin St.	11/06/2023		22:06	2-4	.500	0-1	.000	2-4	.500	1	3	4	4.0	3	3	0	0	2	6	6.0
vs South Carolina	11/10/2023		22:51	3-5	.600	0-0	.000	0-1	.000	1	0	1	2.5	3	2	0	0	2	6	6.0
Campbell	11/15/2023		13:05	0-2	.000	0-0	.000	1-2	.500	1	1	2	2.3	2	0	1	0	0	1	4.3
Wofford	11/19/2023		18:08	2-5	.400	0-2	.000	2-2	1.000	0	3	3	2.5	5	1	2	0	1	6	4.8
vs Boise St.	11/23/2023		11:55	2-2	1.000	0-0	.000	0-0	.000	1	4	5	3.0	3	1	1	0	0	4	4.6
vs Iowa St.	11/24/2023		23:59	1-4	.250	0-2	.000	2-2	1.000	1	7	8	3.8	2	1	2	0	0	4	4.5
vs Fla. Atlantic	11/26/2023		22:59	1-5	.200	0-0	.000	0-0	.000	2	7	9	4.6	2	1	2	0	0	2	4.1
at Auburn	11/29/2023		18:23	1-2	.500	0-0	.000	3-5	.600	3	4	7	4.9	5	0	2	0	0	5	4.3
Louisville	12/03/2023		27:20	1-3	.333	0-1	.000	2-4	.500	2	6	8	5.2	0	1	1	0	2	4	4.2
Valparaiso	12/09/2023	*	20:50	3-4	.750	0-0	.000	0-2	.000	4	2	6	5.3	1	2	2	0	1	6	4.4
Vermont	12/16/2023	*	15:45	1-5	.200	0-1	.000	0-0	.000	1	6	7	5.5	4	1	0	0	0	2	4.2
American	12/21/2023	*	19:23	1-1	1.000	0-0	.000	0-0	.000	0	4	4	5.3	1	2	1	0	0	2	4.0
at Wake Forest	12/30/2023	*	18:58	2-3	.667	0-1	.000	1-4	.250	2	3	5	5.3	2	0	2	1	0	5	4.1
at Florida St.	01/06/2024	*	18:58	1-3	.333	0-1	.000	2-4	.500	0	4	4	5.2	3	1	1	2	0	4	4.1
Clemson	01/10/2024		20:29	4-9	.444	0-1	.000	0-0	.000	3	4	7	5.3	1	0	2	2	0	8	4.3
Miami (FL)	01/13/2024		15:03	0-0	.000	0-0	.000	0-0	.000	0	3	3	5.2	1	1	1	1	0	0	4.1
at Virginia	01/17/2024		08:39	1-3	.333	0-1	.000	0-0	.000	0	2	2	5.0	0	0	0	0	0	2	3.9
at NC State	01/20/2024		13:42	0-2	.000	0-1	.000	0-0	.000	0	3	3	4.9	3	1	0	0	0	0	3.7
Totals		5	332:34	26-62	.419	0-12	.000	15-30	.500	22	66	88	4.9	41	18	20	6	8	67	3.7

Player Averages

Games Played	Minutes/ game	Points/ game	FG Pct	3FG Pct	FT Pct	Rebounds/ game	Assists/ game	Turnovers/ game	Assist/Turnover ratio	Steals/ game	Blocks/ game
18	18.5	3.7	41.9	0.0	50.0	4.9	1.0	1.1	0.9	0.4	0.3

PRODUCTION TRACKER

	This Season	Career
Scored 10+ Points	-	29
Led Tech in Scoring	-	-
Had 10+ Rebounds	-	19
Led Tech in Rebounding	5	5
Had a Double-Double	-	13
Had Multiple Blocks	2	14
Led Tech in Blocks	2	2
Shot over 50% from the floor	7	31
Shot 5+ Free Throws	1	13



SEASON	TEAM	GP-GS	MIN/AVG	FG-FGA	FG%	3FG-3FGA	3FG%	FT-FTA	FT%	OFF	DEF	TOT	AVG	PF-FO	Α	TO	BLK	STL	PTS	AVG
2019-20	URI	30-1	395/13.2	31-93	.333	7-24	.292	23-42	.548	28	41	69	2.3	55-2	5	20	7	21	92	3.1
2020-21	ODU	19-3	329/17.3	31-79	.392	7-25	.280	20-31	.645	20	44	64	3.4	28-0	12	9	5	13	89	4.7
2021-22	ODU	32-31	1046/32.7	89-207	.430	9-36	.250	77-118	.653	78	141	219	6.8	83-3	46	46	25	52	264	8.3
2022-23	ODU	30-29	981/32.7	106-242	.438	28-78	.359	82-124	.661	73	188	261	8.7	78-1	38	50	16	46	322	10.7
2023-24	VT	18-5	333/18.5	26-62	.419	0-12	.000	15-30	.500	22	66	88	4.9	41-2	18	20	6	8	67	3.7
TOTAL F	OR VT	18-5	333/18.5	26-62	.419	0-12	.000	15-30	.500	22	66	88	4.9	41-2	18	20	6	8	67	3.7
тот	AL	129-69	3083/23.9	283-683	.414	51-175	.291	217-345	.629	221	480	701	5.4	285-8	119	145	59	140	834	6.5

5 PATRICK WESSLER

R-FRESHMAN Center | 7-0 | 245 | Marketing Management Matthews, North Carolina | Combine Academy



Redshirted the 2022-23 season.

• Invited to the Allen Iverson 24K Showcase game in Memphis.

- Played his final two seasons at Combine Academy where he guided the program to a state championship in 2021-22.
- Averaged 18 points, 14 rebounds and 2.3 blocks as a senior, while Combine ended the season ranked No. 20 in the country with a 25-5 record.

Last name pronounced: WES-lerr

- Named 2020-21 HoopState Network Sixth Man of the Year.
- · Played his freshman and sophomore seasons at David W. Butler High School in Matthews, N.C.
- Southwestern 4A Conference Player of the Year.
- · Competed for CC Elite on the AAU circuit.
- Rated the 148th-best prospect in the 2022 class by 247Sports; Tabbed the third-best player in the state of North Carolina and the 24th-best center nationally, according to 247Sports.
- Chose the Hokies over Providence, Southern Cal, NC State and Ole Miss.

SEASON/CAREER BESTS

POINTS

Season 4 vs. American (12/21/23) Career 4 vs. American (12/21/23)

REBOUNDS

Season 3 vs. Notre Dame (3/9/24) Career 3 vs. Notre Dame (3/9/24)

ASSISTS

Season 1 vs. FAU (11/26/23) Career 1 vs. FAU (11/26/23)

BLOCKS

Season 1 (4x), last vs. Virginia (2/19/24) Career 1 (4x), last vs. Virginia (2/19/24)

STEALS

Season -Career -

MINUTES

Season 10 vs. Notre Dame (3/9/24) Career 10 vs. Notre Dame (3/9/24)

FIELD GOALS MADE

Season 2 vs. American (12/21/23) Career 2 vs. American (12/21/23)

FIELD GOALS ATTEMPTED

Season 3 vs. American (12/21/23) Career 3 vs. American (12/21/23)

3-PT. FIELD GOALS MADE

Season -Career -

3-PT. FIELD GOALS ATTEMPTED

Season 1 at Wake Forest (12/30/23) Career 1 at Wake Forest (12/30/23)

FREE THROWS MADE

Season 1 (2x), last vs. Vermont (12/16/23) Career 1 (2x), last vs. Vermont (12/16/23)

FREE THROWS ATTEMPTED

Season 2 (2x), last vs. Vermont (12/16/23) Career 2 (2x), last vs. Vermont (12/16/23)

2023-24 GAME-BY-GAME STATS

				Tot	al	3-Pointe	ers	Free th	rows	1	Rebo	unds	5							
Opponent	Date	GS	MIN	FG-FGA	PCT	3FG-3FGA	PCT	FT-FTA	PCT	OFF	DEF	тот	AVG	PF	Α	то	BLK	STL	PTS	AVG
vs Fla. Atlantic	11/26/2023		01:46	0-0	.000	0-0	.000	1-2	.500	0	1	1	1.0	0	1	0	0	0	1	1.0
at Auburn	11/29/2023		01:32	0-1	.000	0-0	.000	0-0	.000	0	1	1	1.0	0	0	0	0	0	0	0.5
Valparaiso	12/09/2023		01:51	0-1	.000	0-0	.000	0-0	.000	1	1	2	1.3	0	0	0	0	0	0	0.3
Vermont	12/16/2023		05:49	1-2	.500	0-0	.000	1-2	.500	0	2	2	1.5	0	0	0	1	0	3	1.0
American	12/21/2023		06:53	2-3	.667	0-0	.000	0-0	.000	1	1	2	1.6	1	0	0	1	0	4	1.6
at Wake Forest	12/30/2023		03:57	0-1	.000	0-1	.000	0-0	.000	0	0	0	1.3	1	0	0	1	0	0	1.3
Georgia Tech	01/27/2024		01:11	0-0	.000	0-0	.000	0-0	.000	0	0	0	1.1	0	0	0	0	0	0	1.1
at North Carolina	02/17/2024		03:13	0-1	.000	0-0	.000	0-0	.000	1	1	2	1.3	1	0	0	0	0	0	1.0
Virginia	02/19/2024		03:47	0-0	.000	0-0	.000	0-0	.000	0	0	0	1.1	1	0	0	1	0	0	0.9
at Louisville	03/05/2024		02:53	0-2	.000	0-0	.000	0-0	.000	1	1	2	1.2	1	0	0	0	0	0	0.8
Notre Dame	03/09/2024		09:17	1-1	1.000	0-0	.000	0-0	.000	2	1	3	1.4	2	0	0	0	0	2	0.9
Totals		0	42:09	4-12	.333	0-1	.000	2-4	.500	6	9	15	1.4	7	1	0	4	0	10	0.9

Player Averages

Games Played	Minutes/ game	Points/ game	FG Pct	3FG Pct	FT Pct	Rebounds/ game	Assists/ game	Turnovers/ game	Assist/Turnover ratio	Steals/ game	Blocks/ game
11	3.8	0.9	33.3	0.0	50.0	1.4	0.1	0.0	1.0	0.0	0.4

PRODUCTION TRACKER

	This Season
Scored 10+ Points	-
Had 5+ Rebounds	-
Had Multiple Blocks	-
Led Tech in Blocks	1
Had Multiple Steals	-
Shot over 50% from the floor	3
Played 10+ Minutes	1
Shot 5+ Free Throws	-
Had Multiple Dunks	-



SEASON	TEAM	GP-GS	MIN/AVG	FG-FGA	FG%	3FG-3FGA	3FG%	FT-FTA	FT%	OFF D	EF TOT	AVG	PF-FO A TO	BLK	STL	PTS AVG
2023-24	VT	11-0	42/3.8	4-12	.333	0-1	.000	2-4	.500	6	9 15	1.4	7-0 1 0	4	0	10 0.9
TOTA	AL	11-0	42/3.8	4-12	.333	0-1	.000	2-4	.500	6	9 15	1.4	7-0 1 0	4	0	10 0.9

10 BRANDON RECHSTEINER

FRESHMAN Guard | 6-1 | 185 | Business Acworth, Georgia | Etowah



- Wakes up at 4:50 a.m. almost every day
- Last name pronounced: WRECK-stine-er
- Sharpshooter who should flourish on the offensive side in Coach Young's system.
- A four-year letterwinner at Etowah where he was coached by Jason Dasinger
- All-state and team captain as a junior and senior.
- Averaged 18 points, 5.3 rebounds, 5.1 assists and 2.8 steals per game as a senior, guiding Etowah to the GHSA Class 6A Final Four.
- GACA/GBCA 6A North Player of the Year.
- Reached 1.000 career points on Jan. 14, 2023.
- · Consensus four-star recruit.
- Rated the 87th-best prospect in the 2023 class on 247Sports.
- Tabbed the second-best point guard in the state of Georgia and the 15th-best point guard nationally, according to 247Sports.
- · Chose the Hokies over Gonzaga, Tennessee, Miami (Fla.), LSU, Xavier, Clemson and Notre Dame.
- Father, Scott, is a professional wrestler; goes by Scott Steiner and Big Poppa Pump.
- Brother, Brock, is a wide receiver for Jacksonville State.

2023-24 GAME-BY-GAME STATS

				Tota	al	3-Point	ers	Free th	nrows	F	lebo	unds	5							
Opponent	Date	GS	MIN	FG-FGA	PCT	3FG-3FGA	PCT	FT-FTA	PCT	OFF	DEF	тот	AVG	PF	Α	то	BLK	STL	PTS	AVG
Coppin St.	11/06/2023		11:24	3-4	.750	2-3	.667	4-4	1.000	1	1	2	2.0	0	3	0	0	1	12	12.0
vs South Carolina	11/10/2023		01:31	0-1	.000	0-1	.000	0-0	.000	0	0	0	1.0	0	0	0	0	0	0	6.0
Campbell	11/15/2023		14:10	0-1	.000	0-0	.000	0-0	.000	0	0	0	0.7	1	2	0	0	0	0	4.0
Wofford	11/19/2023		15:32	2-4	.500	2-4	.500	0-0	.000	0	1	1	0.8	0	2	0	0	0	6	4.5
vs Boise St.	11/23/2023		03:52	0-0	.000	0-0	.000	0-0	.000	0	1	1	0.8	0	0	0	0	0	0	3.6
vs Iowa St.	11/24/2023		07:04	0-1	.000	0-1	.000	0-0	.000	0	0	0	0.7	1	1	0	0	0	0	3.0
vs Fla. Atlantic	11/26/2023		09:14	1-2	.500	1-1	1.000	0-1	.000	0	0	0	0.6	1	1	1	0	0	3	3.0
at Auburn	11/29/2023		12:18	1-2	.500	0-1	.000	0-0	.000	1	0	1	0.6	2	2	1	0	0	2	2.9
Louisville	12/03/2023		03:31	0-0	.000	0-0	.000	0-0	.000	0	0	0	0.6	0	1	0	0	0	0	2.6
Valparaiso	12/09/2023	*	27:57	1-6	.167	1-6	.167	2-2	1.000	0	1	1	0.6	1	3	3	0	1	5	2.8
Vermont	12/16/2023		23:39	2-4	.500	1-3	.333	0-0	.000	0	2	2	0.7	2	3	0	0	1	5	3.0
American	12/21/2023	*	30:22	1-4	.250	0-2	.000	0-1	.000	0	0	0	0.7	2	11	2	0	0	2	2.9
at Wake Forest	12/30/2023		20:34	2-3	.667	0-1	.000	0-0	.000	0	4	4	0.9	1	1	3	0	0	4	3.0
at Florida St.	01/06/2024		06:18	0-1	.000	0-1	.000	0-0	.000	0	0	0	0.9	1	0	1	0	1	0	2.8
Clemson	01/10/2024		05:27	1-2	.500	0-1	.000	0-0	.000	0	1	1	0.9	0	0	0	0	0	2	2.7
Miami (FL)	01/13/2024		03:56	0-0	.000	0-0	.000	0-0	.000	0	0	0	0.8	1	0	2	0	0	0	2.6
at Virginia	01/17/2024		07:13	0-1	.000	0-1	.000	0-0	.000	0	2	2	0.9	0	0	0	0	0	0	2.4
at NC State	01/20/2024		02:24	0-0	.000	0-0	.000	0-0	.000	0	1	1	0.9	0	0	4	0	0	0	2.3
Georgia Tech	01/27/2024		01:32	0-1	.000	0-1	.000	0-0	.000	0	0	0	0.8	0	0	0	0	0	0	2.2
at Notre Dame	02/10/2024		06:13	0-1	.000	0-1	.000	0-0	.000	0	0	0	0.8	0	0	0	0	0	0	2.1
Florida St.	02/13/2024		08:47	1-2	.500	1-2	.500	0-0	.000	0	0	0	0.8	3	2	1	0	0	3	2.1
at North Carolina	02/17/2024		02:00	0-1	.000	0-1	.000	0-0	.000	0	0	0	0.7	0	0	0	0	0	0	2.0
Virginia	02/19/2024		03:47	0-0	.000	0-0	.000	0-0	.000	0	1	1	0.7	0	1	0	0	0	0	1.9
at Louisville	03/05/2024		05:54	0-0	.000	0-0	.000	0-0	.000	0	0	0	0.7	0	0	0	0	0	0	1.8
Notre Dame	03/09/2024		02:09	1-2	.500	1-2	.500	0-0	.000	0	1	1	0.7	0	0	0	0	0	3	1.9
Totals		2	236:49	16-43	.372	9-33	.273	6-8	.750	2	16	18	0.7	16	33	18	0	4	47	1.9

Player Averages

Games Played	Minutes/ game	Points/ game	FG Pct	3FG Pct	FT Pct	Rebounds/ game	Assists/ game	Turnovers/ game	Assist/Turnover ratio	Steals/ game	Blocks/ game
25	9.5	1.9	37.2	27.3	75.0	0.7	1.3	0.7	1.8	0.2	0.0

SEASON/CAREER BESTS

POINTS

Season 12 vs. Coppin State (11/6/23) Career 12 vs. Coppin State (11/6/23)

REBOUNDS

Season 4 at Wake Forest (12/30/23) Career 4 at Wake Forest (12/30/23)

ASSISTS

Season 11 vs. American (12/21/23) Career 11 vs. American (12/21/23)

BLOCKS

Season -Career -

STEALS

Season 1 (4x), last at Florida State (1/6/24) Career 1 (4x), last at Florida State (1/6/24)

MINUTES

Season 30 vs. American (12/21/23) Career 30 vs. American (12/21/23)

FIELD GOALS MADE

Season 3 vs. Coppin State (11/6/23) Career 3 vs. Coppin State (11/6/23)

FIELD GOALS ATTEMPTED

Season 6 vs. Valparaiso (12/9/23) Career 6 vs. Valparaiso (12/9/23)

3-PT. FIELD GOALS MADE

Season 2 (2x), last vs. Wofford (11/19/23) Career 2 (2x), last vs. Wofford (11/19/23)

3-PT. FIELD GOALS ATTEMPTED

Season 6 vs. Valparaiso (12/9/23) Career 6 vs. Valparaiso (12/9/23)

FREE THROWS MADE

Season 4 vs. Coppin State (11/6/23) Career 4 vs. Coppin State (11/6/23)

FREE THROWS ATTEMPTED

Season 4 vs. Coppin State (11/6/23) Career 4 vs. Coppin State (11/6/23)

PRODUCTION TRACKER

	This Season
Scored 10+ Points	1
Made Multiple 3FGs	2
Made 3+ 3FGs	-
Led Tech in 3FGM	1
Shot over 40% from 3	5
Played 10+ Minutes	8
Had Multiple Assists	8
Led Tech in Assists	5
Had Multiple Steals	-



SEASON TEA	M GP-GS	MIN/AVG	FG-FGA	FG%	3FG-3FGA	3FG%	FT-FTA	FT%	OFF	DEF TOT	AVG	PF-FO	Α	то	BLK	STL	PTS AVG
2023-24 VT	25-2	237/9.5	16-43	.372	9-33	.273	6-8	.750	2	16 18	0.7	16-0	33	18	0	4	47 1.9
TOTAL	25-2	237/9.5	16-43	.372	9-33	.273	6-8	.750	2	16 18	0.7	16-0	33	18	0	4	47 1.9

11 JOHN CAMDEN

R-SOPHOMORE Forward | 6-8 | 220 | Business Management Downingtown, Pennsylvania | Memphis



- Transferred from Memphis; battled a right foot injury most of freshman season.
- Chose the Hokies over LSU during the transfer process.
- Played senior season at Brewster Academy in Wolfeboro, N.H.
- Was rated a four-star recruit and the 90th-ranked player in the nation by Rivals.
- Averaged 15.8 points per game as a junior at Archbishop Carroll (Pa.) in 2019-20.
- Father, Tex, graduated from Virginia Tech in 1993.
- Sisters, Meg and Heather, played lacrosse at Ohio State and Drexel, respectively.
- · Other older sister, Anna, plays basketball at Richmond.



POINTS

Season 9 at Auburn (11/29/23) 9 at Auburn (11/29/23) Career

REBOUNDS

Season 6 at Auburn (11/29/23)

6 (2x), last at Auburn (11/29/23) Career

ASSTSTS

Season 1(2x), last vs. Georgia Tech (1/27/24) Career 3 vs. Syracuse (1/28/23)

BLOCKS

Season

1 (2x), last at Virginia (1/18/23) Career

1 at Auburn (11/29/23) Season 1 at Auburn (11/29/23) Career

MINUTES

15 at Auburn (11/29/23) Season 27 vs. Syracuse (1/28/23) Career

FIELD GOALS MADE

2 at Auburn (11/29/23) Season 3 vs. Syracuse (1/28/23) Career

FIELD GOALS ATTEMPTED

Season 4 at Auburn (11/29/23) Career 8 vs. Syracuse (1/28/23)

3-PT. FIELD GOALS MADE

2 at Auburn (11/29/23) Season

2 (2x), last at Auburn (11/29/23) Career

3-PT. FIELD GOALS ATTEMPTED

3 (2x), last vs. Vermont (12/16/23) Season 5 vs. Syracuse (1/28/23)

FREE THROWS MADE

3 at Auburn (11/29/23) Season 3 (2x), last at Auburn (11/29/23) Career

FREE THROWS ATTEMPTED

Season 5 at Auburn (11/29/23) 5 (2x), last at Auburn (11/29/23)

2023-24 GAME-BY-GAME STATS

				Tot	al	3-Point	ers	Free th	irows		Rebo	unds	;							
Opponent	Date	GS	MIN	FG-FGA	PCT	3FG-3FGA	PCT	FT-FTA	PCT	OFF	DEF	тот	AVG	PF	A	то	BLK	STL	PTS	AVG
Coppin St.	11/06/2023		05:36	1-2	.500	1-1	1.000	0-0	.000	0	2	2	2.0	0	0	1	0	0	3	3.0
Wofford	11/19/2023		03:13	1-2	.500	1-2	.500	0-0	.000	0	1	1	1.5	0	0	0	0	0	3	3.0
vs Fla. Atlantic	11/26/2023		04:29	1-2	.500	1-1	1.000	0-0	.000	0	0	0	1.0	0	0	1	0	0	3	3.0
at Auburn	11/29/2023		15:01	2-4	.500	2-3	.667	3-5	.600	2	4	6	2.3	2	1	1	0	1	9	4.5
Valparaiso	12/09/2023		02:32	0-2	.000	0-1	.000	0-0	.000	2	0	2	2.2	1	0	0	0	0	0	3.6
Vermont	12/16/2023		13:51	1-3	.333	1-3	.333	0-0	.000	0	2	2	2.2	0	0	1	0	0	3	3.5
American	12/21/2023		05:34	0-1	.000	0-1	.000	0-0	.000	0	0	0	1.9	0	0	1	0	0	0	3.0
Georgia Tech	01/27/2024		01:11	1-1	1.000	1-1	1.000	0-0	.000	0	1	1	1.8	0	1	0	0	0	3	3.0
Florida St.	02/13/2024		03:56	0-1	.000	0-1	.000	2-2	1.000	0	0	0	1.6	2	0	1	0	0	2	2.9
Virginia	02/19/2024		03:47	0-1	.000	0-1	.000	0-0	.000	0	0	0	1.4	0	0	0	0	0	0	2.6
at Pittsburgh	02/24/2024		00:15	0-0	.000	0-0	.000	0-0	.000	0	0	0	1.3	0	0	0	0	0	0	2.4
at Louisville	03/05/2024		00:35	0-0	.000	0-0	.000	0-0	.000	0	0	0	1.2	0	0	0	0	0	0	2.2
Totals		0	59:59	7-19	.368	7-15	.467	5-7	.714	4	10	14	1.2	5	2	6	0	1	26	2.2

Player Averages

Games Played	Minutes/ game	Points/ game	FG Pct	3FG Pct	FT Pct	Rebounds/ game	Assists/ game	Turnovers/ game	Assist/Turnover ratio	Steals/ game	Blocks/ game
12	5.0	2.2	36.8	46.7	71.4	1.2	0.2	0.5	0.3	0.1	0.0

PRODUCTION TRACKER

	This Season	Career
Scored 5+ Points	1	4
Scored 10+ Points	-	-
Made Multiple 3FGs	1	2
Made 3+ 3FGs	-	-
Led Tech in 3FGM	1	1
Shot over 40% from 3	5	8
Played 5+ Minutes	4	16
Had Multiple Assists	-	1
Had Multiple Steals	-	-



SEASON	TEAM	GP-GS	MIN/AVG	FG-FGA	FG%	3FG-3FGA	3FG%	FT-FTA	FT%	OFF	DEF	тот	AVG	PF-FO	Α	ΤO	BLK	STL	PTS	AVG
2021-22	Mem	1-0	2/1.7	0-0	.000	0-0	.000	0-0	.000	0	1	1	1.0	0-0	0	0	0	0	0	0.0
2022-23	VT	23-0	183/8.0	9-36	.250	6-26	.231	5-9	.556	6	16	22	1.0	17-0	4	2	2	0	29	1.3
2023-24	VT	12-0	60/5.0	7-19	.368	7-15	.467	5-7	.714	4	10	14	1.2	5-0	2	6	0	1	26	2.2
TOTAL F	OR VT	35-0	243/6.9	16-55	.291	13-41	.317	10-16	.625	10	26	36	1.0	22-0	6	8	2	1	55	1.6
тот	ΔL	36-0	245/6.8	16-55	.291	13-41	.317	10-16	.625	10	27	37	1.0	22-0	6	8	2	1	55	1.5

13 Jaydon Young

FRESHMAN Guard | 6-4 | 205 | Sports Media and Analytics Goldsboro, North Carolina | Greensboro Day



- A four-year letterwinner at Greensboro Day under the winningest coach in North Carolina basketball history, Freddy Johnson.
- Three-time all-state, four-time all-conference and three-time conference player of the year.
- Eclipsed 2,000 career points in November 2022.
- Guided Greensboro Day to its 12th NCISAA state title as a senior.
- Four-star recruit according to ESPN.
- Rated the eighth-best player in the state of North Carolina, according to 247Sports.
- Chose the Hokies over Clemson, Virginia, Pitt, NC State and North Carolina A&T.
- Father, Victor, played college basketball at Mount Olive, advancing to the Elite 8 in 2005; played professionally overseas as well.

SEASON/CAREER BESTS

POINTS

Season 9 at Auburn (11/29/23) Career 9 at Auburn (11/29/23)

REBOUNDS

Season 3 vs. Valparaiso (12/9/23) Career 3 vs. Valparaiso (12/9/23)

ASSISTS

Season 5 vs. Coppin State (11/6/23) Career 5 vs. Coppin State (11/6/23)

BLOCKS

Season 1 vs. Notre Dame (3/9/24) Career 1 vs. Notre Dame (3/9/24)

STEALS

Season 2 vs. Coppin State (11/6/23) Career 2 vs. Coppin State (11/6/23)

MINUTES

Season 24 at Auburn (11/29/23) Career 24 at Auburn (11/29/23)

FIELD GOALS MADE

Season 3 at Auburn (11/29/23) Career 3 at Auburn (11/29/23)

FIELD GOALS ATTEMPTED

Season 6 at Auburn (11/29/23) Career 6 at Auburn (11/29/23)

3-PT. FIELD GOALS MADE

Season 3 at Auburn (11/29/23) Career 3 at Auburn (11/29/23)

3-PT. FIELD GOALS ATTEMPTED

Season 4 at Auburn (11/29/23) Career 4 at Auburn (11/29/23)

FREE THROWS MADE

Season 2 (2x), last at UNC (2/17/24) Career 2 (2x), last at UNC (2/17/24)

FREE THROWS ATTEMPTED

Season 2 (2x), last at UNC (2/17/24) Career 2 (2x), last at UNC (2/17/24)

2023-24 GAME-BY-GAME STATS

				Tot	al	3-Point	ers	Free t	hrows		Rebo	unds							
Opponent	Date	GS	MIN	FG-FGA	PCT	3FG-3FGA	PCT	FT-FTA	PCT	OFF	DEF	TOT	AVG	PF	Α	то ві	K STI	_ PTS	AVG
Coppin St.	11/06/2023		13:39	2-4	.500	2-3	.667	2-2	1.000	0	2	2	2.0	0	5	1	0 2	8	8.0
Campbell	11/15/2023		12:15	0-4	.000	0-2	.000	0-0	.000	0	0	0	1.0	0	1	0	0 0	0	4.0
Wofford	11/19/2023		03:57	0-1	.000	0-1	.000	0-0	.000	0	1	1	1.0	1	1	0	0 0	0	2.7
vs Boise St.	11/23/2023		03:09	0-0	.000	0-0	.000	0-0	.000	0	0	0	0.8	0	0	0	0 0	0	2.0
vs Fla. Atlantic	11/26/2023		05:32	0-1	.000	0-1	.000	0-0	.000	0	0	0	0.6	1	1	1	0 0	0	1.6
at Auburn	11/29/2023		24:22	3-6	.500	3-4	.750	0-0	.000	0	1	1	0.7	1	1	1	0 1	. 9	2.8
Louisville	12/03/2023		03:06	0-0	.000	0-0	.000	0-0	.000	0	0	0	0.6	0	0	0	0 0	0	2.4
Valparaiso	12/09/2023		11:17	0-2	.000	0-1	.000	0-0	.000	0	3	3	0.9	1	0	1	0 1	. 0	2.1
Vermont	12/16/2023		18:44	2-4	.500	2-3	.667	0-0	.000	0	1	1	0.9	0	1	0	0 0	6	2.6
American	12/21/2023		05:08	0-1	.000	0-1	.000	0-0	.000	0	0	0	0.8	0	1	0	0 0	0	2.3
at Wake Forest	12/30/2023		03:40	0-0	.000	0-0	.000	0-0	.000	0	1	1	0.8	0	1	0	0 0	0	2.1
Clemson	01/10/2024		05:30	0-0	.000	0-0	.000	0-0	.000	0	1	1	0.8	0	0	0	0 0	0	1.9
Miami (FL)	01/13/2024		06:27	0-2	.000	0-2	.000	0-0	.000	0	0	0	0.8	0	0	1	0 0	0	1.8
Georgia Tech	01/27/2024		01:32	0-0	.000	0-0	.000	0-0	.000	0	1	1	0.8	1	1	0	0 0	0	1.6
at Miami (FL)	02/03/2024		01:58	0-0	.000	0-0	.000	0-0	.000	0	0	0	0.7	0	0	0	0 0	0	1.5
at Notre Dame	02/10/2024		02:08	0-0	.000	0-0	.000	0-0	.000	0	0	0	0.7	0	0	0	0 0	0	1.4
Florida St.	02/13/2024		11:43	1-2	.500	1-2	.500	0-0	.000	0	1	1	0.7	1	0	0	0 0	3	1.5
at North Carolina	02/17/2024		11:21	0-2	.000	0-2	.000	2-2	1.000	1	1	2	0.8	1	0	0	0 0) 2	1.6
Virginia	02/19/2024		05:25	2-2	1.000	2-2	1.000	0-0	.000	0	0	0	0.7	0	1	0	0 0	6	1.8
at Pittsburgh	02/24/2024		08:55	0-1	.000	0-1	.000	0-0	.000	0	0	0	0.7	2	0	0	0 0	0	1.7
at Syracuse	02/27/2024		01:36	0-0	.000	0-0	.000	0-0	.000	0	0	0	0.7	0	0	0	0 0	0	1.6
at Louisville	03/05/2024		07:52	1-3	.333	1-2	.500	0-0	.000	0	0	0	0.6	0	1	0	0 1	. 3	1.7
Notre Dame	03/09/2024		09:27	0-1	.000	0-1	.000	0-0	.000	0	2	2	0.7	0	0	0	1 0	0	1.6
Totals		0	178:42	11-36	.306	11-28	.393	4-4	1.000	1	15	16	0.7	9	15	5	1 5	37	1.6

Player Averages

Games Played	Minutes/ game	Points/ game	FG Pct	3FG Pct	FT Pct	Rebounds/ game	Assists/ game	Turnovers/ game	Assist/Turnover ratio	Steals/ game	Blocks/ game
23	7.8	1.6	30.6	39.3	100.0	0.7	0.7	0.2	3.0	0.2	0.0

PRODUCTION TRACKER

	This Season
Scored 10+ Points	-
Made Multiple 3FGs	4
Made 3+ 3FGs	1
Led Tech in 3FGM	3
Shot over 40% from 3	6
Played 10+ Minutes	7
Had Multiple Assists	1
Led Tech in Assists	1
Had Multiple Steals	1



SEASON TEAM	GP-GS MIN/AVG	FG-FGA FG%	3FG-3FGA 3	FG%	FT-FTA	FT%	OFF DEF	TOT A	VG PF-F	0 A	то	BLK	STL	PTS AVG
2023-24 VT	23-0 179/7.8	11-36 .306	11-28	.393	4-4	1.000	1 15	16	0.7 9-	0 15	5	1	5	37 1.6
TOTAL	23-0 179/7.8	11-36 .306	11-28	.393	4-4	1.000	1 15	16 (0.7 9-	0 15	5	1	5	37 1.6

15 LYNN KIDD

SENIOR Center | 6-10 | 235 | Sociology Gainesville, Florida | Clemson



- · Has had two terrific summers of offseason development.
- Rebounding continues to be a point of emphasis for him.
- · Played in seven games, totaling eight points in 33 minutes of action as a freshman at Clemson.
- Reclassified from the 2021 recruiting class to 2020.
- No. 77 overall prospect on ESPN's Top-100 list of high school juniors; four-star recruit.
- Chose Clemson over Virginia Tech, Miami, Wake Forest, Auburn and Florida during his initial recruitment

POINTS

Season 31 vs. American (12/21/23) Career 31 vs. American (12/21/23)

SEASON/CAREER BESTS

REBOUNDS

Season 15 (2x), last vs. Florida St. (2/13/24) Career 15 (2x), last vs. Florida St. (2/13/24)

ASSISTS

Season 3 (5x), last vs. Wake Forest (3/2/24) Career 3 (6x), last vs. Wake Forest (3/2/24)

BLOCKS

Season 2 (2x), last vs. Clemson (1/10/24) Career 2 (6x), last vs. Clemson (1/10/24)

STEALS

Season 2 (4x), last vs. Boston College (1/23/24) Career 2 (5x), last vs. Boston College (1/23/24)

MINUTES

Season 29 (2x), last at Wake Forest (12/30/23) Career 29 (2x), last at Wake Forest (12/30/23)

FIELD GOALS MADE

Season 14 vs. American (12/21/23) Career 14 vs. American (12/21/23)

FIELD GOALS ATTEMPTED

Season 15 (2x), last at Wake Forest (12/30/23) Career 15 (2x), last at Wake Forest (12/30/23)

3-PT. FIELD GOALS MADE

Season -Career -

3-PT. FIELD GOALS ATTEMPTED

Season -Career -

FREE THROWS MADE

Season 9 vs. Vermont (12/16/23) Career 9 vs. Vermont (12/16/23)

FREE THROWS ATTEMPTED

Season 11 vs. Vermont (12/16/23) Career 11 vs. Vermont (12/16/23)

2023-24 GAME-BY-GAME STATS

				Tota	al	3-Pointe	ers	Free ti	hrows		Rebo	unds	;							
Opponent	Date	GS	MIN	FG-FGA	PCT	3FG-3FGA	PCT	FT-FTA	PCT	OFF	DEF	тот	AVG	PF	Α	то	BLK	STL	PTS	AVG
Coppin St.	11/06/2023	*	22:53	6-6	1.000	0-0	.000	2-5	.400	3	8	11	11.0	1	0	3	1	0	14	14.0
vs South Carolina	11/10/2023	*	26:28	5-7	.714	0-0	.000	2-2	1.000	1	5	6	8.5	2	2	2	0	2	12	13.0
Campbell	11/15/2023	*	24:48	9-12	.750	0-0	.000	6-7	.857	5	10	15	10.7	2	1	2	0	0	24	16.7
Wofford	11/19/2023	*	20:55	6-8	.750	0-0	.000	8-8	1.000	2	5	7	9.8	1	3	0	1	0	20	17.5
vs Boise St.	11/23/2023	*	28:52	6-8	.750	0-0	.000	7-7	1.000	1	5	6	9.0	2	1	1	0	1	19	17.8
vs Iowa St.	11/24/2023	*	28:32	5-6	.833	0-0	.000	3-3	1.000	1	3	4	8.2	2	2	3	0	1	13	17.0
vs Fla. Atlantic	11/26/2023	*	23:02	4-8	.500	0-0	.000	1-2	.500	1	6	7	8.0	1	0	2	0	0	9	15.9
at Auburn	11/29/2023	*	29:17	2-6	.333	0-0	.000	2-2	1.000	2	5	7	7.9	1	1	2	1	2	6	14.6
Louisville	12/03/2023	*	24:39	8-13	.615	0-0	.000	3-4	.750	0	4	4	7.4	4	1	1	0	0	19	15.1
Valparaiso	12/09/2023	*	22:05	4-7	.571	0-0	.000	6-6	1.000	1	5	6	7.3	0	1	1	0	0	14	15.0
Vermont	12/16/2023	*	23:35	4-7	.571	0-0	.000	9-11	.818	4	7	11	7.6	1	1	3	0	1	17	15.2
American	12/21/2023	*	23:58	14-15	.933	0-0	.000	3-3	1.000	2	9	11	7.9	1	1	0	2	0	31	16.5
at Wake Forest	12/30/2023	*	29:20	7-15	.467	0-0	.000	0-0	.000	1	4	5	7.7	3	3	3	0	0	14	16.3
at Florida St.	01/06/2024	*	25:17	1-5	.200	0-0	.000	0-0	.000	3	5	8	7.7	4	3	3	1	0	2	15.3
Clemson	01/10/2024	*	23:23	3-6	.500	0-0	.000	0-0	.000	0	2	2	7.3	2	1	0	2	1	6	14.7
Miami (FL)	01/13/2024	*	24:30	8-8	1.000	0-0	.000	0-0	.000	1	3	4	7.1	4	2	0	0	1	16	14.8
at Virginia	01/17/2024	*	16:13	1-3	.333	0-0	.000	0-0	.000	0	2	2	6.8	0	2	1	0	0	2	14.0
at NC State	01/20/2024	*	23:57	6-8	.750	0-0	.000	2-2	1.000	0	6	6	6.8	1	3	1	0	2	14	14.0
Boston College	01/23/2024	*	24:59	4-9	.444	0-0	.000	2-2	1.000	0	5	5	6.7	2	0	1	1	2	10	13.8
Georgia Tech	01/27/2024	*	15:32	7-9	.778	0-0	.000	4-4	1.000	3	1	4	6.6	4	1	1	0	0	18	14.0
Duke	01/29/2024	*	22:50	5-9	.556	0-0	.000	2-2	1.000	0	4	4	6.4	2	1	0	1	0	12	13.9
at Miami (FL)	02/03/2024	*	23:36	3-5	.600	0-0	.000	0-0	.000	1	10	11	6.6	3	1	2	1	1	6	13.5
at Notre Dame	02/10/2024	*	15:32	1-3	.333	0-0	.000	0-0	.000	1	0	1	6.4	3	0	0	0	0	2	13.0
Florida St.	02/13/2024	*	28:40	4-9	.444	0-0	.000	4-6	.667	6	9	15	6.8	0	1	1	0	0	12	13.0
at North Carolina	02/17/2024	*	15:21	5-7	.714	0-0	.000	1-1	1.000	1	1	2	6.6	4	0	0	0	0	11	12.9
Virginia	02/19/2024	*	18:25	5-5	1.000	0-0	.000	4-4	1.000	1	6	7	6.6	1	0	0	1	1	14	13.0
at Pittsburgh	02/24/2024	*	15:35	4-8	.500	0-0	.000	0-0	.000	0	2	2	6.4	1	0	1	0	0	8	12.8
at Syracuse	02/27/2024	*	28:20	8-9	.889	0-0	.000	0-0	.000	3	5	8	6.5	1	1	2	0	0	16	12.9
Wake Forest	03/02/2024	*	25:57	9-11	.818	0-0	.000	3-4	.750	1	8	9	6.6	3	3	1	1	0	21	13.2
at Louisville	03/05/2024	*	18:23	4-7	.571	0-0	.000	3-6	.500	2	7	9	6.6	3	0	1	0	1	11	13.1
Totals		30	694:53	158-239	.661	0-0	.000	77-91	.846	47	152	199	6.6	59	36	38	13	16	393	13.1

Player Averages

Games Played	Minutes/ game	Points/ game	FG Pct	3FG Pct	FT Pct	Rebounds/ game	Assists/ game	Turnovers/ game	Assist/Turnover ratio	Steals/ game	Blocks/ game
30	23.2	13.1	66.1	0.0	84.6	6.6	1.2	1.3	0.9	0.5	0.4

PRODUCTION TRACKER

	This Season	Career
Scored 10+ Points	22	26
Scored 20+ Points	4	4
Had 10+ Rebounds	6	7
Had Multiple Blocks	2	6
Led Tech in Blocks	8	14
Had Multiple Steals	4	5
Shot over 50% from the floor	23	52
Shot 5+ Free Throws	8	10
Had Multiple Dunks	14	18



SEASON	TEAM	GP-GS	MIN/AVG	FG-FGA	FG%	3FG-3FGA	3FG%	FT-FTA	FT%	OFF	DEF	тот	AVG	PF-FO	Α	то	BLK	STL	PTS	AVG
2020-21	CU	7-0	32/4.6	2-6	.333	0-0	.000	4-4	1.000	4	3	7	1.0	6-0	1	2	2	0	8	1.1
2021-22	VT	10-0	25/2.5	3-8	.375	0-0	.000	1-1	1.000	6	5	11	1.1	0-0	0	3	2	0	7	0.7
2022-23	VT	34-5	429/12.6	77-116	.664	0-0	.000	17-29	.586	34	82	116	3.4	53-0	21	21	15	9	171	5.0
2023-24	VT	30-30	695/23.2	158-239	.661	0-0	.000	77-91	.846	47	152	199	6.6	59-0	36	38	13	16	393	13.1
TOTAL F	OR VT	74-35	1149/15.5	238-363	.656	0-0	.000	95-121	.785	87	239	326	4.4	112-0	57	62	30	25	571	7.7
тот	AL	81-35	1181/14.6	240-369	.650	0-0	.000	99-125	.792	91	242	333	4.1	118-0	58	64	32	25	579	7.1

23 TYLER NICKEL

SOPHOMORE Guard | 6-7 | 220 | Sociology Harrisonburg, Virginia | North Carolina



- Every time he shoots the ball, Coach Young believes it's going in.
- · Has a sneaky good pull-up jumper.
- Averaged 2.1 points in 25 games for North Carolina in 2022-23.
- Scored a season-high 16 points (all in the second half), the most off the bench by a Tar Heel on the season, vs. The Citadel; was 5 for 10 from the floor, including 3 for 8 3FGs vs. the Bulldogs.
- Virginia High School League's all-time leading scorer with 2,909 points in 102 games.
- Virginia Player of the Year in 2022.
- Is the first player from East Rockingham High School to play at a Division I school.
- Four-star prospect in the class of 2022 and ranked third in Virginia; picked UNC over Tech in his
 initial recruitment.
- Son of Eric and Jacki Nickel; both played basketball in college.

SEASON/CAREER BESTS

POINTS

Season 24 vs. Clemson (1/10/24) Career 24 vs. Clemson (1/10/24)

REBOUNDS

Season 7 vs. Coppin State (11/6/23) Career 3 vs. The Citadel (12/13/22)

ASSISTS

Season 6 vs. Virginia (2/19/24) Career 6 vs. Virginia (2/19/24)

BLOCKS

Season 3 at UNC (2/17/24) Career 3 at UNC (2/17/24)

STEALS

Season 2 (3x), last vs. Florida St. (2/13/24) Career 2 (4x), last vs. Florida St. (2/13/24)

MINUTES

Season 37 vs. Miami (1/13/24) Career 37 vs. Miami (1/13/24)

FIELD GOALS MADE

Season 8 vs. Clemson (1/10/24) Career 8 vs. Clemson (1/10/24)

FIELD GOALS ATTEMPTED

Season 11 (2x), last at Louisville (3/5/24) Career 11 (2x), last at Louisville (3/5/24)

3-PT. FIELD GOALS MADE

Season 5 vs. Clemson (1/10/24) Career 5 vs. Clemson (1/10/24)

3-PT. FIELD GOALS ATTEMPTED

Season 8 (2x), last at Louisville (3/5/24) Career 8 (3x), last at Louisville (3/5/24)

FREE THROWS MADE

Season 6 at Wake Forest (12/30/23) Career 6 at Wake Forest (12/30/23)

FREE THROWS ATTEMPTED

Season 7 (2x), last at Wake Forest (12/30/23) Career 7 (2x), last at Wake Forest (12/30/23)

2023-24 GAME-BY-GAME STATS

				Tot	al	3-Point	ers	Free t	hrows	F	Rebo	unds	;							
Opponent	Date	GS	MIN	FG-FGA	PCT	3FG-3FGA	PCT	FT-FTA	PCT	OFF	DEF	тот	AVG	PF	Α	то	BLK	STL	PTS	AVG
Coppin St.	11/06/2023		20:06	4-9	.444	2-6	.333	2-2	1.000	3	4	7	7.0	1	1	0	1	0	12	12.0
vs South Carolina	11/10/2023		22:09	0-3	.000	0-2	.000	2-2	1.000	0	0	0	3.5	0	1	0	0	0	2	7.0
Wofford	11/19/2023		22:19	3-3	1.000	3-3	1.000	5-7	.714	1	0	1	2.7	2	2	0	0	2	14	9.3
vs Boise St.	11/23/2023		31:41	5-10	.500	1-4	.250	3-5	.600	1	3	4	3.0	0	2	1	1	1	14	10.5
vs Iowa St.	11/24/2023		27:10	3-7	.429	3-6	.500	1-2	.500	2	1	3	3.0	1	1	2	0	0	10	10.4
vs Fla. Atlantic	11/26/2023		24:24	1-2	.500	0-1	.000	0-0	.000	0	1	1	2.7	1	1	0	0	0	2	9.0
at Auburn	11/29/2023	*	19:29	0-5	.000	0-3	.000	0-0	.000	1	0	1	2.4	3	0	3	0	0	0	7.7
Louisville	12/03/2023	*	24:48	1-6	.167	1-6	.167	0-0	.000	0	2	2	2.4	2	2	0	1	1	3	7.1
Valparaiso	12/09/2023	*	25:43	4-7	.571	4-7	.571	0-0	.000	0	2	2	2.3	1	3	0	0	1	12	7.7
Vermont	12/16/2023	*	29:41	4-9	.444	2-7	.286	3-3	1.000	0	2	2	2.3	2	2	1	0	0	13	8.2
American	12/21/2023	*	29:03	2-7	.286	1-4	.250	0-0	.000	0	0	0	2.1	2	0	1	0	0	5	7.9
at Wake Forest	12/30/2023		28:31	2-4	.500	1-2	.500	6-7	.857	0	2	2	2.1	1	1	0	0	1	11	8.2
at Florida St.	01/06/2024	*	20:14	2-4	.500	1-2	.500	4-5	.800	1	0	1	2.0	1	1	2	0	0	9	8.2
Clemson	01/10/2024		27:59	8-11	.727	5-7	.714	3-4	.750	0	4	4	2.1	1	1	1	1	1	24	9.4
Miami (FL)	01/13/2024	*	37:17	2-10	.200	2-8	.250	0-0	.000	0	1	1	2.1	2	4	2	0	1	6	9.1
at Virginia	01/17/2024		23:57	2-8	.250	2-7	.286	2-2	1.000	0	4	4	2.2	0	1	3	0	0	8	9.1
at NC State	01/20/2024		21:12	4-6	.667	3-5	.600	1-1	1.000	0	0	0	2.1	2	0	0	0	0	12	9.2
Boston College	01/23/2024		20:08	2-4	.500	1-2	.500	0-0	.000	0	0	0	1.9	1	3	0	0	0	5	9.0
Georgia Tech	01/27/2024		22:07	4-7	.571	3-6	.500	0-0	.000	1	2	3	2.0	2	3	0	1	0	11	9.1
Duke	01/29/2024		16:33	0-1	.000	0-1	.000	0-0	.000	0	2	2	2.0	0	1	0	0	1	0	8.7
at Miami (FL)	02/03/2024		23:16	4-8	.500	2-4	.500	0-0	.000	1	1	2	2.0	4	0	1	0	2	10	8.7
at Notre Dame	02/10/2024		20:46	3-5	.600	2-4	.500	1-1	1.000	0	1	1	2.0	2	1	0	0	0	9	8.7
Florida St.	02/13/2024		29:12	6-9	.667	3-4	.750	0-0	.000	1	2	3	2.0	2	0	1	0	2	15	9.0
at North Carolina	02/17/2024		27:40	5-8	.625	4-6	.667	0-0	.000	0	1	1	2.0	1	1	1	3	1	14	9.2
Virginia	02/19/2024		26:29	5-9	.556	2-5	.400	1-2	.500	0	4	4	2.0	1	6	1	0	0	13	9.4
at Pittsburgh	02/24/2024		31:14	0-6	.000	0-4	.000	0-0	.000	0	1	1	2.0	1	1	0	0	1	0	9.0
at Syracuse	02/27/2024		24:34	1-7	.143	1-4	.250	0-0	.000	0	3	3	2.0	1	1	0	0	0	3	8.8
Wake Forest	03/02/2024		15:15	0-4	.000	0-4	.000	0-0	.000	1	3	4	2.1	1	2	1	0	1	0	8.5
at Louisville	03/05/2024		18:43	5-11	.455	3-8	.375	0-0	.000	0	2	2	2.1	3	0	0	0	0	13	8.6
Notre Dame	03/09/2024		28:35	4-9	.444	2-5	.400	5-5	1.000	1	3	4	2.2	2	0	0	0	0	15	8.8
Totals		7	740:14	86-199	.432	54-137	.394	39-48	.813	14	51	65	2.2	43	42	21	8	16	265	8.8

Player Averages

Games Played	Minutes/ game	Points/ game	FG Pct	3FG Pct	FT Pct	Rebounds/ game	Assists/ game	Turnovers/ game	Assist/Turnover ratio	Steals/ game	Blocks/ game
30	24.7	8.8	43.2	39.4	81.3	2.2	1.4	0.7	2.0	0.5	0.3

PRODUCTION TRACKER

	This Season	Career
Scored 10+ Points	15	16
Led Tech in Scoring	-	-
Made Multiple 3FGs	17	18
Made 3+ 3FGs	9	10
Led Tech in 3FGM	6	6
Shot over 40% from 3	15	18
Had Multiple Assists	10	11
Had Multiple Blocks	1	1
Had Multiple Steals	3	4



SEASON	TEAM	GP-GS	MIN/AVG	FG-FGA	FG%	3FG-3FGA	3FG%	FT-FTA	FT%	OFF	DEF	тот	AVG	PF-FO	Α	то	BLK	STL	PTS	AVG
2022-23	UNC	25-0	150/6.0	15-40	.375	6-27	.222	16-19	.842	9	7	16	0.6	10-0	7	3	3	3	52	2.1
2023-24	VT	30-7	740/24.7	86-199	.432	54-137	.394	39-48	.813	14	51	65	2.2	43-0	42	21	8	16	265	8.8
TOTAL F	OR VT	30-7	740/24.7	86-199	.432	54-137	.394	39-48	.813	14	51	65	2.2	43-0	42	21	8	16	265	8.8
TOTA	AL	55-7	891/16.2	101-239	.423	60-164	.366	55-67	.821	23	58	81	1.5	53-0	49	24	11	19	317	5.8

31 ROBBIE BERAN

GRADUATE STUDENT Forward | 6-9 | 215 | Agricultural and Life Sciences Richmond, Virginia | Northwestern

- Stretch four that will greatly impact winning with the Hokies.
- Strong defender and vocal leader.
- Has learned over the course of his career how to win and close out games.
- Veteran player who has competed in over 100 career games.
- Led Northwestern to its second-ever NCAA tournament appearance in 2023.
- Owner of two dogs: Smokey (chihuahua) and Stella (Labrador retriever/mutt mix); girlfriend owns Ivy (golden retriever), so three dogs total in their household.
- Sister, Annemarie, attends VCOM in Blacksburg.
- · Earned undergraduate degree in learning and organization change in 2022 from Northwestern.
- Close to finishing first master's degree in sports administration from Northwestern.
- Pursuing a master's degree in applied animal behavior and welfare.

SEASON/CAREER BESTS

POINTS

Season 14 vs. Georgia Tech (1/27/24) 20 (2x), last vs. Prairie View (12/11/22) Career

REBOUNDS

Season 13 at Notre Dame (2/10/24) 13 at Notre Dame (2/10/24) Career

ASSTSTS

Season 3 (6x), last vs. Notre Dame (3/9/24) Career 4 (3x), last vs. Illinois (1/7/21)

BLOCKS

Season 3 (3x), last vs. Notre Dame (3/9/24) 3 (6x), last vs. Notre Dame (3/9/24) Career

2 (5x), last at NC State (1/20/24) Season 5 vs. Eastern Illinois (11/9/21) Career

MINUTES

38 vs. Wake Forest (3/2/24) Season 38 (2x), last vs. Wake Forest (3/2/24) Career

FIELD GOALS MADE

4 (5x), last at Louisville (3/5/24) Season 6 (5x), last vs. Prairie View (12/11/22) Career

FIELD GOALS ATTEMPTED

8 (2x), last at Louisville (3/5/24) Season 14 at Illinois (1/18/20) Career

3-PT. FIELD GOALS MADE

4 at Louisville (3/5/24) Season 4 (2x), last at Louisville (3/5/24) Career

3-PT. FIELD GOALS ATTEMPTED

7 at Louisville (3/5/24) Season 11 vs. Indiana (2/15/23) Career

FREE THROWS MADE

5 vs. Georgia Tech (1/27/24) Season 10 vs. Chicago State (11/7/22) Career

FREE THROWS ATTEMPTED

Season 6 vs. Georgia Tech (1/27/24) 11 vs. Chicago State (11/7/22)

2023-24 GAME-BY-GAME STATS

				Tot	al	3-Point	ers	Free ti	nrows		Rebo	unds	;							
Opponent	Date	GS	MIN	FG-FGA	PCT	3FG-3FGA	PCT	FT-FTA	PCT	OFF	DEF	TOT	AVG	PF	Α	то	BLK	STL	PTS	AVG
Coppin St.	11/06/2023	*	14:47	1-4	.250	0-2	.000	0-0	.000	1	1	2	2.0	4	0	3	1	0	2	2.0
vs South Carolina	11/10/2023	*	17:11	3-5	.600	1-3	.333	0-0	.000	1	0	1	1.5	0	1	0	1	0	7	4.5
Campbell	11/15/2023	*	27:49	2-5	.400	0-2	.000	2-2	1.000	0	3	3	2.0	1	1	0	2	2	6	5.0
Wofford	11/19/2023	*	23:25	1-3	.333	0-1	.000	1-2	.500	0	4	4	2.5	4	1	3	3	1	3	4.5
vs Boise St.	11/23/2023	*	28:22	1-3	.333	0-0	.000	2-2	1.000	0	3	3	2.6	4	1	1	2	1	4	4.4
vs Iowa St.	11/24/2023	*	15:54	1-4	.250	0-2	.000	2-2	1.000	1	1	2	2.5	4	0	0	0	0	4	4.3
vs Fla. Atlantic	11/26/2023	*	17:01	0-2	.000	0-0	.000	0-0	.000	1	1	2	2.4	0	1	0	0	2	0	3.7
at Auburn	11/29/2023	*	10:48	0-1	.000	0-1	.000	2-2	1.000	0	2	2	2.4	5	0	1	1	0	2	3.5
Louisville	12/03/2023	*	12:47	1-7	.143	0-4	.000	0-0	.000	0	1	1	2.2	0	0	0	1	0	2	3.3
Valparaiso	12/09/2023		21:13	3-6	.500	2-4	.500	1-2	.500	1	3	4	2.4	1	3	3	1	0	9	3.9
Vermont	12/16/2023		18:43	1-4	.250	1-3	.333	0-0	.000	1	6	7	2.8	2	2	1	1	2	3	3.8
American	12/21/2023		20:37	3-3	1.000	1-1	1.000	0-0	.000	1	3	4	2.9	2	2	0	1	2	7	4.1
at Wake Forest	12/30/2023		16:42	3-6	.500	2-4	.500	0-0	.000	0	2	2	2.8	4	2	2	2	0	8	4.4
at Florida St.	01/06/2024		25:14	1-3	.333	0-2	.000	0-0	.000	0	3	3	2.9	4	0	2	1	0	2	4.2
Clemson	01/10/2024	*	18:06	3-4	.750	2-3	.667	0-0	.000	2	6	8	3.2	2	0	2	0	0	8	4.5
Miami (FL)	01/13/2024	*	24:58	3-7	.429	2-5	.400	0-0	.000	2	3	5	3.3	5	0	1	0	1	8	4.7
at Virginia	01/17/2024	*	18:39	4-7	.571	2-4	.500	0-0	.000	0	6	6	3.5	4	0	2	1	0	10	5.0
at NC State	01/20/2024	*	24:44	3-4	.750	1-1	1.000	4-4	1.000	0	3	3	3.4	3	0	1	1	2	11	5.3
Boston College	01/23/2024	*	34:28	3-5	.600	1-2	.500	2-2	1.000	1	1	2	3.4	3	2	1	0	1	9	5.5
Georgia Tech	01/27/2024	*	26:27	4-7	.571	1-3	.333	5-6	.833	1	8	9	3.7	3	2	1	0	0	14	6.0
Duke	01/29/2024	*	31:34	3-7	.429	1-5	.200	0-0	.000	0	2	2	3.6	3	3	0	1	1	7	6.0
at Miami (FL)	02/03/2024	*	29:33	4-5	.800	1-2	.500	1-2	.500	2	1	3	3.5	2	3	0	1	0	10	6.2
at Notre Dame	02/10/2024	*	32:21	3-6	.500	1-2	.500	1-2	.500	1	12	13	4.0	4	1	1	0	0	8	6.3
Florida St.	02/13/2024	*	13:53	1-4	.250	0-2	.000	0-0	.000	1	3	4	4.0	4	0	0	1	0	2	6.1
at North Carolina	02/17/2024	*	17:04	0-2	.000	0-1	.000	0-0	.000	0	1	1	3.8	4	1	0	0	1	0	5.8
Virginia	02/19/2024	*	28:06	4-4	1.000	2-2	1.000	3-3	1.000	1	3	4	3.8	0	0	1	3	0	13	6.1
at Pittsburgh	02/24/2024	*	25:03	2-6	.333	0-2	.000	0-0	.000	1	3	4	3.9	4	0	1	0	0	4	6.0
at Syracuse	02/27/2024	*	18:46	3-8	.375	0-1	.000	0-0	.000	2	0	2	3.8	1	3	1	0	0	6	6.0
Wake Forest	03/02/2024	*	38:04	3-4	.750	0-1	.000	2-2	1.000	1	4	5	3.8	3	1	3	0	0	8	6.1
at Louisville	03/05/2024	*	31:26	4-8	.500	4-7	.571	0-2	.000	2	4	6	3.9	3	3	1	1	1	12	6.3
Notre Dame	03/09/2024	*	22:09	1-6	.167	0-3	.000	0-0	.000	3	3	6	4.0	4	3	0	3	1	2	6.2
Totals		26	705:54	69-150	.460	25-75	.333	28-35	.800	27	96	123	4.0	87	36	32	29	18	191	6.2

Player Averages

Game: Played	Minutes/ game	Points/ game	FG Pct	3FG Pct	FT Pct	Rebounds/ game	Assists/ game	Turnovers/ game	Assist/Turnover ratio	Steals/ game	Blocks/ game
3		6.2	46.0	33.3	80.0	4.0	1.2	1.0	1.1	0.6	0.9

PRODUCTION TRACKER

	This Season	Career
Scored 10+ Points	6	30
Scored 20+ Points	-	2
Led Tech in Scoring	-	-
Had 10+ Rebounds	1	4
Led Tech in Rebounding	4	4
Had a Double-Double	-	2
Shot over 50% from the floor	14	43
Made 3+ 3FGs	1	8
Shot 5+ Free Throws	1	3




Last name pronounced: bear-IN

SEASON	TEAM	GP-GS	MIN/AVG	FG-FGA	FG%	3FG-3FGA	3FG%	FT-FTA	FT%	OFF	DEF	тот	AVG	PF-FO	Α	то	BLK	STL	PTS	AVG
2019-20	NU	31-18	590/19.0	55-141	.390	20-50	.400	26-40	.650	26	78	104	3.4	73-3	19	26	17	5	156	5.0
2020-21	NU	24-18	485/20.2	48-108	.444	20-57	.351	20-30	.667	10	55	65	2.7	62-3	26	15	10	7	136	5.7
2021-22	NU	31-30	677/21.8	73-156	.468	30-82	.366	21-28	.750	29	103	132	4.3	75-5	20	21	23	21	197	6.4
2022-23	NU	34-34	875/25.7	80-217	.369	39-113	.345	56-66	.848	39	114	153	4.5	69-0	21	21	24	18	255	7.5
2023-24	VT	31-26	706/22.8	69-150	.460	25-75	.333	28-35	.800	27	96	123	4.0	87-2	36	32	29	18	191	6.2
TOTAL F	OR VT	31-26	706/22.8	69-150	.460	25-75	.333	28-35	.800	27	96	123	4.0	87-2	36	32	29	18	191	6.2
тоти	AL	151-126	3333/22.1	325-772	.421	134-377	.355	151-199	.759	131	446	577	3.8	366-13	122	115	103	69	935	6.2

33 MICHAEL WARD

SOPHOMORE Guard | 6-2 | 175 | Business Bethesda, Maryland | Walt Whitman

- Recruited as a preferred walk-on.
- Appeared in six games, logging a total of six minutes in 2022-23.
- Averaged 15.1 points, 5.7 rebounds, 1.9 assists, and 1.4 steals per game for Whitman in 2021-22.
- Shot 38% from 3-point range (57-149) and helped lead the Vikings to a 13-9 overall record and a berth in the 4A West Regional semifinals.
- · Named First-Team 4A South Division and to the Montgomery County 4A South All-Division Team.



POINTS

- Season
- Career

REBOUNDS

Season

Career

ASSISTS

- Season
- Career

BLOCKS

Season

Career

Season

Career

MINUTES

1 (2x), last vs. Virginia (2/19/24) Season 2 vs. Dayton (12/7/22) Career

FIELD GOALS MADE

Season Career

FIELD GOALS ATTEMPTED

Season 1 vs. Virginia (2/19/24) 2 at Louisville (2/28/23) Career

3-PT. FIELD GOALS MADE

Season Career

3-PT. FIELD GOALS ATTEMPTED

Season 1 vs. Virginia (2/19/24) 1 (2x), last vs. Virginia (2/19/24)

FREE THROWS MADE

Season Career

FREE THROWS ATTEMPTED

Season Career

2023-24 GAME-BY-GAME STATS

				Tota	al	3-Pointe	ers	Free th	rows		Rebou	nds	;							
Opponent	Date	GS	MIN	FG-FGA	PCT	3FG-3FGA	PCT	FT-FTA	PCT	OFF	DEF T	ОΤ	AVG	PF	A	то	BLK	STL	PTS	AVG
Valparaiso	12/09/2023		00:52	0-0	.000	0-0	.000	0-0	.000	0	0	0	0.0	0	0	0	0	0	0	0.0
American	12/21/2023		00:13	0-0	.000	0-0	.000	0-0	.000	0	0	0	0.0	0	0	0	0	0	0	0.0
Virginia	02/19/2024		01:19	0-1	.000	0-1	.000	0-0	.000	0	0	0	0.0	0	0	0	0	0	0	0.0
Totals		0	02:24	0-1	.000	0-1	.000	0-0	.000	0	0	0	0.0	0	0	0	0	0	0	0.0

Player Averages

Games Played	Minutes/ game	Points/ game	FG Pct	3FG Pct	FT Pct	Rebounds/ game	Assists/ game	Turnovers/ game	Assist/Turnover ratio	Steals/ game	Blocks/ game
3	0.8	0.0	0.0	0.0	0.0	0.0	0.0	0.0	0.0	0.0	0.0

PRODUCTION TRACKER

	This Season
Scored 5+ Points	-
Scored 10+ Points	-
Made Multiple 3FGs	-
Made 3+ 3FGs	-
Led Tech in 3FGM	-
Shot over 40% from 3	-
Played 5+ Minutes	-
Had Multiple Assists	-
Had Multiple Steals	-



SEASON	TEAM	GP-GS	MIN/AVG	FG-FGA	FG%	3FG-3FGA	3FG%	FT-FTA	FT%	OFF DE	F TO	AVG	PF-FO A T	O BLK	STL	PTS AVG
2022-23	VT	6-0	6/1.0	0-2	.000	0-1	.000	0-0	.000	0 0) 0	0.0	0-0 0	1 0	0	0.0
2023-24	VT	3-0	2/0.8	0-1	.000	0-1	.000	0-0	.000	0 0) 0	0.0	0-0 0	0 0	0	0.0
TOTA	۱L	9-0	9/1.0	0-3	.000	0-2	.000	0-0	.000	0 0	0	0.0	0-0 0	1 0	0	0.0

34 MYLYJAEL POTEAT

SENIOR Forward | 6-9 | 265 | Sociology Reidsville, North Carolina | Rice



Has drawn high praise from Coach Young since arriving in Blacksburg - credits his footwork and hands.

- Going into his senior season in the best shape he's ever been.
- Dialed up a season-high 15 points in Tech's 79-72 win over Pitt in 2022-23.
- All-ACC Academic Team honoree in 2022-23.
- Finished with a 64.2% field-goal percentage in his first season in Blacksburg.
- Tallied 311 career points and 172 career rebounds at Rice.
- Averaged 6.8 points and 3.7 rebounds per game for his career as an Owl.
- Recorded a pair of double-doubles in 2021-22.
- Connected on 70.2% (87-124) of his attempts from the floor in two seasons at Rice.
- One of five players to play all 33 games for the Owls in 2021-22.
- His 62.0 field-goal percentage was the seventh-highest in a season in program history in 2021-22.
- Reached double-figure scoring 14 times in 2021-22, leading the Owls in scoring and rebounding five

POINTS

Season 18 vs. Georgia Tech (1/27/24) 18 (2x), last vs. Georgia Tech (1/27/24) Career

REBOUNDS

8 (2x), last vs. Notre Dame (3/9/24) Season 11 vs. Ohio (3/19/22) Career

ASSTSTS

Season 2 (5x), last vs. Notre Dame (3/9/24) Career 3 vs. Jarvis Christian (2/8/22)

BLOCKS

Season 2 (2x), last vs. Georgia Tech (1/27/24) 2 (2x), last vs. Georgia Tech (1/27/24) Career

2 at Miami (2/3/24) Season 2 (2x), last at Miami (2/3/24) Career

MINUTES

24 at Pitt (2/24/24) Season 25 vs. Clemson (1/4/23) Career

FIELD GOALS MADE

6 (2x), last at Notre Dame (2/10/24) Season Career 7 at Western Kentucky (1/13/22)

FIELD GOALS ATTEMPTED

9 vs. Georgia Tech (1/27/24) Season Career 10 at Western Kentucky (1/13/22)

3-PT. FIELD GOALS MADE

Season Career

3-PT. FIELD GOALS ATTEMPTED

Season Career

1 at UAB (1/23/21)

FREE THROWS MADE

6 (2x), last vs. Georgia Tech (1/27/24) Season 9 at Louisiana Tech (1/27/22) Career

FREE THROWS ATTEMPTED

8 at NC State (1/20/24) Season 10 at Louisiana Tech (1/27/22)

2023-24 GAME-BY-GAME STATS

				Tot	al	3-Pointe	ers	Free t	hrows		Rebo	unds								
Opponent	Date	GS	MIN	FG-FGA	PCT	3FG-3FGA	PCT	FT-FTA	PCT	OFF	DEF	тот	AVG	PF	Α	то	BLK	STL	PTS	AVG
Coppin St.	11/06/2023		15:25	4-5	.800	0-0	.000	1-2	.500	1	2	3	3.0	1	1	0	0	0	9	9.0
vs South Carolina	11/10/2023		13:30	3-3	1.000	0-0	.000	3-4	.750	1	0	1	2.0	2	0	1	0	1	9	9.0
Campbell	11/15/2023		14:18	3-4	.750	0-0	.000	2-2	1.000	2	1	3	2.3	1	0	1	0	0	8	8.7
Wofford	11/19/2023		14:19	2-3	.667	0-0	.000	0-0	.000	3	2	5	3.0	2	2	2	0	1	4	7.5
vs Boise St.	11/23/2023		10:51	2-2	1.000	0-0	.000	0-0	.000	1	0	1	2.6	3	1	0	1	0	4	6.8
vs Iowa St.	11/24/2023		10:57	0-1	.000	0-0	.000	1-2	.500	2	0	2	2.5	0	1	0	1	0	1	5.8
vs Fla. Atlantic	11/26/2023		15:12	2-3	.667	0-0	.000	2-4	.500	0	2	2	2.4	0	1	1	0	1	6	5.9
at Auburn	11/29/2023		09:11	1-4	.250	0-0	.000	2-2	1.000	1	1	2	2.4	2	0	0	0	0	4	5.6
Louisville	12/03/2023		15:13	3-4	.750	0-0	.000	1-1	1.000	0	2	2	2.3	2	1	0	0	0	7	5.8
Valparaiso	12/09/2023		13:09	3-4	.750	0-0	.000	0-0	.000	2	4	6	2.7	2	2	0	0	0	6	5.8
Vermont	12/16/2023		10:36	2-3	.667	0-0	.000	0-0	.000	0	1	1	2.5	1	1	0	0	0	4	5.6
American	12/21/2023		09:09	1-1	1.000	0-0	.000	3-5	.600	0	2	2	2.5	2	2	0	0	0	5	5.6
at Wake Forest	12/30/2023		06:43	1-2	.500	0-0	.000	0-0	.000	0	1	1	2.4	1	0	0	0	0	2	5.3
at Florida St.	01/06/2024		10:31	1-2	.500	0-0	.000	0-0	.000	1	5	6	2.6	5	0	0	0	0	2	5.1
Clemson	01/10/2024		18:02	2-4	.500	0-0	.000	1-2	.500	1	2	3	2.7	2	0	1	0	0	5	5.1
Miami (FL)	01/13/2024		15:03	1-2	.500	0-0	.000	0-0	.000	1	2	3	2.7	1	0	0	2	0	2	4.9
at Virginia	01/17/2024		20:10	1-3	.333	0-0	.000	0-0	.000	3	2	5	2.8	2	1	1	0	0	2	4.7
at NC State	01/20/2024		15:04	1-2	.500	0-0	.000	6-8	.750	1	1	2	2.8	2	0	0	0	1	8	4.9
Boston College	01/23/2024		14:55	3-4	.750	0-0	.000	2-2	1.000	3	1	4	2.8	2	1	0	1	0	8	5.1
Georgia Tech	01/27/2024		23:17	6-9	.667	0-0	.000	6-6	1.000	1	5	6	3.0	2	1	1	2	0	18	5.7
Duke	01/29/2024		17:10	2-5	.400	0-0	.000	0-2	.000	3	3	6	3.1	2	1	2	0	0	4	5.6
at Miami (FL)	02/03/2024		15:09	3-4	.750	0-0	.000	2-3	.667	0	1	1	3.0	4	0	1	0	2	8	5.7
at Notre Dame	02/10/2024		18:32	6-8	.750	0-0	.000	2-3	.667	3	2	5	3.1	2	1	2	0	0	14	6.1
Florida St.	02/13/2024		10:27	0-1	.000	0-0	.000	0-0	.000	0	0	0	3.0	0	0	0	0	1	0	5.8
at North Carolina	02/17/2024		21:26	5-8	.625	0-0	.000	5-5	1.000	2	6	8	3.2	3	0	1	0	0	15	6.2
Virginia	02/19/2024		17:48	5-7	.714	0-0	.000	1-4	.250	1	1	2	3.2	1	2	0	0	1	11	6.4
at Pittsburgh	02/24/2024		23:52	5-8	.625	0-0	.000	0-2	.000	3	4	7	3.3	3	0	4	0	0	10	6.5
at Syracuse	02/27/2024		11:40	5-6	.833	0-0	.000	1-1	1.000	2	4	6	3.4	2	0	1	0	0	11	6.7
Wake Forest	03/02/2024		14:03	2-4	.500	0-0	.000	2-3	.667	0	0	0	3.3	3	1	2	0	0	6	6.7
at Louisville	03/05/2024		09:48	2-3	.667	0-0	.000	2-2	1.000	1	0	1	3.2	2	0	2	0	1	6	6.6
Notre Dame	03/09/2024	*	19:59	3-5	.600	0-0	.000	2-5	.400	4	4	8	3.4	1	2	2	0	0	8	6.7
Totals		1	455:31	80-124	.645	0-0	.000	47-70	.671	43	61	104	3.4	58	22	25	7	9	207	6.7

Player Averages

Games Played	Minutes/ game	Points/ game	FG Pct	3FG Pct	FT Pct	Rebounds/ game	Assists/ game	Turnovers/ game	Assist/Turnover ratio	Steals/ game	Blocks/ game
31	14.7	6.7	64.5	0.0	67.1	3.4	0.7	0.8	0.9	0.3	0.2

PRODUCTION TRACKER

	This Season	Career
Scored 10+ Points	6	23
Had 10+ Rebounds	-	2
Had Multiple Blocks	2	2
Led Tech in Blocks	4	5
Had Multiple Steals	1	2
Shot over 50% from the floor	26	69
Played 10+ Minutes	27	72
Shot 5+ Free Throws	5	16
Had Multiple Dunks	4	7



Name pronounced: muh-LIE-juhl POH-teet

SEASON	TEAM	GP-GS	MIN/AVG	FG-FGA	FG%	3FG-3FGA	3FG%	FT-FTA	FT%	OFF	DEF	тот	AVG	PF-FO	Α	то	BLK	STL	PTS	AVG
2020-21	Rice	13-0	131/10.1	19-29	.655	0-1	.000	20-25	.800	11	24	35	2.7	25-0	6	15	4	3	58	4.5
2021-22	Rice	33-3	454/13.8	93-150	.620	0-0	.000	67-99	.677	58	79	137	4.2	67-1	12	40	8	4	253	7.7
2022-23	VT	34-0	297/8.7	34-53	.642	0-0	.000	49-66	.742	28	39	67	2.0	49-0	10	16	5	5	117	3.4
2023-24	VT	31-1	456/14.7	80-124	.645	0-0	.000	47-70	.671	43	61	104	3.4	58-1	22	25	7	9	207	6.7
TOTAL F	OR VT	65-1	752/11.6	114-177	.644	0-0	.000	96-136	.706	71	100	171	2.6	107-1	32	41	12	14	324	5.0
тот	AL	111-4	1337/12.0	226-356	.635	0-1	.000	183-260	.704	140	203	343	3.1	199-2	50	96	24	21	635	5.7

55 CONNER VENABLE

FRESHMAN Guard | 6-3 | 190 | Multimedia Journalism and Architecture Washington, D.C. | The Heights School



- Recruited as a preferred walk-on.
- Two-time WCAC All-Conference Honorable Mention in 2021-22 and 2022-2023 at The Heights School in Potomac, Md.
- As the Cavaliers' leading scorer, averaged 25.5 points, 7.2 rebounds, 6.5 assists, 4.1 steals per game across a three-year career at The Heights School.
- Led the Cavaliers to their first WCAC win in two years.
- Brother Ra'Mond Hines played at Georgetown (2014-18) and competed in the 2015 NCAA tournament.

SEASON/CAREER BESTS

POINTS

- Season
- Career

REBOUNDS

Season 1 vs. Valparaiso (12/9/23) 1 vs. Valparaiso (12/9/23) Career

ASSISTS

- Season
- Career

BLOCKS

Season

Career

Season Career

MINUTES

2 vs. Vermont (12/16/23) Season 2 vs. Vermont (12/16/23) Career

FIELD GOALS MADE

Season Career

FIELD GOALS ATTEMPTED

Season 1 (2x), last vs. Virginia (2/19/24) Career 1 (2x), last vs. Virginia (2/19/24)

3-PT. FIELD GOALS MADE

Season

Career

3-PT. FIELD GOALS ATTEMPTED

Season 1 vs. Virginia (2/19/24) 1 vs. Virginia (2/19/24)

FREE THROWS MADE

Season Career

FREE THROWS ATTEMPTED

Season 3 vs. Vermont (12/16/23) 3 vs. Vermont (12/16/23)

2023-24 GAME-BY-GAME STATS

				Total		3-Pointers		Free throws												
Opponent	Date	GS	MIN	FG-FGA	PCT	3FG-3FGA	PCT	FT-FTA	PCT	OFF	DEF T	OT A	١VG	PF	ΑТ	O BL	.KS	TL P	TS /	AVG
Valparaiso	12/09/2023		00:52	0-1	.000	0-0	.000	0-0	.000	1	0	1	1.0	0	0	0	0	0	0	0.0
Vermont	12/16/2023		01:32	0-0	.000	0-0	.000	0-3	.000	0	0	0	0.5	0	0	0	0	0	0	0.0
American	12/21/2023		00:13	0-0	.000	0-0	.000	0-0	.000	0	0	0	0.3	0	0	0	0	0	0	0.0
Virginia	02/19/2024		01:19	0-1	.000	0-1	.000	0-0	.000	0	0	0	0.3	0	0	0	0	0	0	0.0
Totals		0	03:56	0-2	.000	0-1	.000	0-3	.000	1	0	1 (0.3	0	0	0	0	0	0	0.0

Player Averages

Games Played	Minutes/ game	Points/ game	FG Pct	3FG Pct	FT Pct	Rebounds/ game	Assists/ game	Turnovers/ game	Assist/Turnover ratio	Steals/ game	Blocks/ game
4	1.0	0.0	0.0	0.0	0.0	0.3	0.0	0.0	0.0	0.0	0.0

PRODUCTION TRACKER

	This Season
Scored 5+ Points	-
Scored 10+ Points	-
Made Multiple 3FGs	-
Made 3+ 3FGs	-
Led Tech in 3FGM	-
Shot over 40% from 3	-
Played 5+ Minutes	-
Had Multiple Assists	-
Had Multiple Steals	-



SEASON	TEAM	GP-GS	MIN/AVG	FG-FGA	FG%	3FG-3FGA	3FG%	FT-FTA	FT%	OFF [DEF	TOT AVG	PF-FO A	то ві	K ST	PTS AVG
2023-24	VT	4-0	4/1.0	0-2	.000	0-1	.000	0-3	.000	1	0	1 0.3	0-0 0	0	0 0	0.0
TOTA	۱L	4-0	4/1.0	0-2	.000	0-1	.000	0-3	.000	1	0	1 0.3	0-0 0	0	0 (0.0

COMBINED TEAM STATS

Game Records

Record	Overall	Home	Away	Neutral
ALL GAMES	18-13	14-2	2-9	2-2
CONFERENCE	10-10	8-2	2-8	0-0
NON-CONFERENCE	8-3	6-0	0-1	2-2

	Score by Periods				
ral	Team	1st	2nd	ОТ	тот
2-2	Virginia Tech	1102	1222	0	2324
2-2	Opponents	1001	1187	0	2188

Team Box Score

NI.	Diamer				Total	l	3-Poi	nt	F-Thr	ow		Rebounds										
NO.	Player	GP-GS	MIN	AVG	FG-FGA	FG%	3FG-3FGA	3FG%	FT-FTA	FT%	OFF	DEF	TOT	AVG	PF	DQ	Α	то	BLK	STL	PTS	AVG
3	PEDULLA, Sean	29-29	919:03	31.7	153-362	.423	50-147	.340	111-138	.804	19	107	126	4.3	61	1	128	95	3	33	467	16.1
0	CATTOOR, Hunter	30-30	983:30	32.8	124-264	.470	76-183	.415	87-97	.897	5	74	79	2.6	64	2	57	33	5	29	411	13.7
15	KIDD, Lynn	30-30	694:53	23.2	158-239	.661	0-0	.000	77-91	.846	47	152	199	6.6	59	0	36	38	13	16	393	13.1
23	NICKEL, Tyler	30-7	740:14	24.7	86-199	.432	54-137	.394	39-48	.813	14	51	65	2.2	43	0	42	21	8	16	265	8.8
2	COLLINS, MJ	29-25	844:22	29.1	74-221	.335	26-96	.271	29-33	.879	14	65	79	2.7	35	0	79	34	4	26	203	7.0
34	POTEAT, Mylyjael	31-1	455:31	14.7	80-124	.645	0-0	.000	47-70	.671	43	61	104	3.4	58	1	22	25	7	9	207	6.7
31	BERAN, Robbie	31-26	705:54	22.8	69-150	.460	25-75	.333	28-35	.800	27	96	123	4.0	87	2	36	32	29	18	191	6.2
4	LONG, Mekhi	18-5	332:34	18.5	26-62	.419	0-12	.000	15-30	.500	22	66	88	4.9	41	2	18	20	6	8	67	3.7
11	CAMDEN, John	12-0	59:59	5.0	7-19	.368	7-15	.467	5-7	.714	4	10	14	1.2	5	0	2	6	0	1	26	2.2
10	RECHSTEINER, Brandon	25-2	236:49	9.5	16-43	.372	9-33	.273	6-8	.750	2	16	18	0.7	16	0	33	18	0	4	47	1.9
13	YOUNG, Jaydon	23-0	178:42	7.8	11-36	.306	11-28	.393	4-4	1.000	1	15	16	0.7	9	0	15	5	1	5	37	1.6
5	WESSLER, Patrick	11-0	42:09	3.8	4-12	.333	0-1	.000	2-4	.500	6	9	15	1.4	7	0	1	0	4	0	10	0.9
33	WARD, Michael	3-0	02:24	0.8	0-1	.000	0-1	.000	0-0	.000	0	0	0	0.0	0	0	0	0	0	0	0	0.0
55	VENABLE, Conner	4-0	03:56	1.0	0-2	.000	0-1	.000	0-3	.000	1	0	1	0.3	0	0	0	0	0	0	0	0.0
Tea	m										38	36	74					13				
Tot	al	31	6200		808-1734	.466	258-729	.354	450-568	.792	243	758	1001	32.3	485	8	469	340	80	165	2324	75.0
Op	ponents	31	6200		803-1767	.454	210-606	.347	372-516	.721	271	711	982	31.7	522	7	395	361	92	195	2188	70.6

Team Statistics

	VT	OPI
Scoring	2324	2188
Points per game	75.0	70.6
Scoring margin	+4.4	-
Field goals-att	808-1734	803-1767
Field goal pct	.466	.454
3 point fg-att	258-729	210-606
3-point FG pct	.354	.347
3-pt FG made per game	8.3	6.8
Free throws-att	450-568	372-516
Free throw pct	.792	.721
F-Throws made per game	14.5	12.0
Rebounds	1001	982
Rebounds per game	32.3	31.7
Rebounding margin	+0.6	
Assists	469	395
Assists per game	15.1	12.7
Turnovers	340	361
Turnovers per game	11.0	11.6
Turnover margin	+0.7	
Assist/turnover ratio	1.4	1.1
Steals	165	195
Steals per game	5.3	6.3
Blocks	80	92
Blocks per game	2.6	3.0
Winning streak	3	
Home win streak	4	
Attendance	124567	133858
Home games-Avg/Game	16-7785	11-12169
Neutral site-Avg/Game	-	4-3587

Team Results

Date	Opponent		Score	Att.
11/06/2023	Coppin St.	W	100-55	8925
11/10/2023	vs South Carolina	L	77-79	6783
11/15/2023	Campbell	W	60-44	5899
11/19/2023	Wofford	W	98-76	4582
11/23/2023	vs Boise St.	W	82-75	2458
11/24/2023	vs Iowa St.	W	71-62	2579
11/26/2023	vs Fla. Atlantic	L	50-84	2528
11/29/2023	at Auburn	L	57-74	9121
12/03/2023	Louisville	W	75-68	8925
12/09/2023	Valparaiso	W	71-50	6107
12/16/2023	Vermont	W	73-51	4918
12/21/2023	American	W	77-55	4886
12/30/2023	at Wake Forest	L	63-86	10055
01/06/2024	at Florida St.	L	74-77	5025
01/10/2024	Clemson	W	87-72	8925
01/13/2024	Miami (FL)	L	71-75	8925
01/17/2024	at Virginia	L	57-65	14547
01/20/2024	at NC State	W	84-78	15850
01/23/2024	Boston College	W	76-71	8925
01/27/2024	Georgia Tech	W	91-67	8925
01/29/2024	Duke	L	67-77	8925
02/03/2024	at Miami (FL)	L	74-82	7234
02/10/2024	at Notre Dame	L	66-74	7394
02/13/2024	Florida St.	W	83-75	8925
02/17/2024	at North Carolina	L	81-96	21750
02/19/2024	Virginia	W	75-41	8925
02/24/2024	at Pittsburgh	L	64-79	12094
02/27/2024	at Syracuse	L	71-84	20244
03/02/2024	Wake Forest	W	87-76	8925
03/05/2024	at Louisville	W	80-64	10544
03/09/2024	Notre Dame	W	82-76	8925

COMBINED TEAM STATS (ACC ONLY)

Game Records

Record	Overall	Home	Away	Neutra
ALL GAMES	10-10	8-2	2-8	0-0
CONFERENCE	10-10	8-2	2-8	0-0
NON-CONFERENCE	0-0	0-0	0-0	0-0

Score by Periods

Team	1st	2nd	ОТ	тот
Virginia Tech	715	793	0	1508
Opponents	690	793	0	1483

Team Box Score

	III BUX SCUIE																					
Na	Player				Total		3-Poir	nt	F-Thr	ow		Rebo	unds									
NO.	riayer	GP-GS	MIN	AVG	FG-FGA	FG%	3FG-3FGA	3FG%	FT-FTA	FT%	OFF	DEF	TOT	AVG	PF	DQ	Α	то	BLK	STL	PTS	AVG
3	PEDULLA, Sean	20-20	665:18	33.3	113-258	.438	37-111	.333	82-102	.804	15	76	91	4.6	45	1	90	72	3	24	345	17.3
0	CATTOOR, Hunter	19-19	645:22	34.0	80-161	.497	46-105	.438	48-53	.906	4	46	50	2.6	38	1	41	19	2	20	254	13.4
15	KIDD, Lynn	19-19	420:29	22.1	93-149	.624	0-0	.000	28-35	.800	24	84	108	5.7	45	0	23	19	8	9	214	11.3
23	NICKEL, Tyler	20-3	488:30	24.4	60-137	.438	38-94	.404	23-27	.852	6	38	44	2.2	30	0	29	13	6	12	181	9.1
2	COLLINS, MJ	20-18	651:09	32.6	61-166	.367	25-80	.313	20-24	.833	11	51	62	3.1	26	0	62	26	3	14	167	8.4
34	POTEAT, Mylyjael	20-1	318:53	15.9	57-91	.626	0-0	.000	33-49	.673	30	46	76	3.8	42	1	11	20	5	6	147	7.4
31	BERAN, Robbie	20-18	490:05	24.5	53-110	.482	20-56	.357	18-23	.783	20	69	89	4.5	60	1	24	20	16	8	144	7.2
4	LONG, Mekhi	7-2	123:09	17.6	9-23	.391	0-6	.000	5-12	.417	7	25	32	4.6	10	0	4	7	6	2	23	3.3
11	CAMDEN, John	5-0	09:43	1.9	1-3	.333	1-3	.333	2-2	1.000	0	1	1	0.2	2	0	1	1	0	0	5	1.0
13	YOUNG, Jaydon	14-0	80:39	5.8	4-13	.308	4-12	.333	2-2	1.000	1	7	8	0.6	5	0	4	1	1	1	14	1.0
10	RECHSTEINER, Brandon	14-0	79:45	5.7	5-14	.357	2-11	.182	0-0	.000	0	10	10	0.7	6	0	5	11	0	1	12	0.9
5	WESSLER, Patrick	6-0	24:18	4.0	1-5	.200	0-1	.000	0-0	.000	4	3	7	1.2	6	0	0	0	2	0	2	0.3
33	WARD, Michael	1-0	01:19	1.3	0-1	.000	0-1	.000	0-0	.000	0	0	0	0.0	0	0	0	0	0	0	0	0.0
55	VENABLE, Conner	1-0	01:19	1.3	0-1	.000	0-1	.000	0-0	.000	0	0	0	0.0	0	0	0	0	0	0	0	0.0
Tea	am										20	18	38					9				
Tot	tal	20	4000		537-1132	.474	173-481	.360	261-329	.793	142	474	616	30.8	315	4	294	218	52	97	1508	75.4
Op	ponents	20	4000		545-1159	.470	138-379	.364	255-341	.748	178	470	648	32.4	329	5	271	217	59	130	1483	74.2

Team Statistics

	VT	OP
Scoring	1508	1483
Points per game	75.4	74.2
Scoring margin	+1.3	
Field goals-att	537-1132	545-1159
Field goal pct	.474	.470
3 point fg-att	173-481	138-379
3-point FG pct	.360	.364
3-pt FG made per game	8.7	6.9
Free throws-att	261-329	255-341
Free throw pct	.793	.74
F-Throws made per game	13.1	12.8
Rebounds	616	648
Rebounds per game	30.8	32.
Rebounding margin	-1.6	
Assists	294	27:
Assists per game	14.7	13.0
Turnovers	218	21
Turnovers per game	10.9	10.9
Turnover margin	-0.1	
Assist/turnover ratio	1.3	1.3
Steals	97	130
Steals per game	4.9	6.
Blocks	52	59
Blocks per game	2.6	3.0
Winning streak	3	
Home win streak	4	
Attendance	89250	12473
Home games-Avg/Game	10-8925	10-1247
Neutral site-Avg/Game	-	0-0

Team Results

realli Nesults				
Date	Opponent		Score	Att.
12/03/2023	Louisville	W	75-68	8925
12/30/2023	at Wake Forest	L	63-86	10055
01/06/2024	at Florida St.	L	74-77	5025
01/10/2024	Clemson	W	87-72	8925
01/13/2024	Miami (FL)	L	71-75	8925
01/17/2024	at Virginia	L	57-65	14547
01/20/2024	at NC State	W	84-78	15850
01/23/2024	Boston College	W	76-71	8925
01/27/2024	Georgia Tech	W	91-67	8925
01/29/2024	Duke	L	67-77	8925
02/03/2024	at Miami (FL)	L	74-82	7234
02/10/2024	at Notre Dame	L	66-74	7394
02/13/2024	Florida St.	W	83-75	8925
02/17/2024	at North Carolina	L	81-96	21750
02/19/2024	Virginia	W	75-41	8925
02/24/2024	at Pittsburgh	L	64-79	12094
02/27/2024	at Syracuse	L	71-84	20244
03/02/2024	Wake Forest	W	87-76	8925
03/05/2024	at Louisville	W	80-64	10544
03/09/2024	Notre Dame	W	82-76	8925

TEAM GAME-BY-GAME

				Total		3-Pointe	ers	Free th	rows		Reb	ounds								
Opponent	Date	Score		FG-FGA	PCT	3FG-3FGA	PCT	FT-FTA	PCT	OFF	DEF	TOT	AVG	PF	Α	то	BLK	STL	PTS	AVG
Coppin St.	11/06/2023	100-55	W	32-62	.516	13-31	.419	23-29	.793	14	29	43	43.0	16	29	11	4	9	100	100.0
vs South Carolina	11/10/2023	77-79	L	26-52	.500	7-22	.318	18-22	.818	6	17	23	33.0	12	13	5	1	8	77	88.5
Campbell	11/15/2023	60-44	W	22-58	.379	4-19	.211	12-15	.800	9	25	34	33.3	11	14	7	3	6	60	79.0
Wofford	11/19/2023	98-76	W	33-58	.569	10-20	.500	22-26	.846	9	27	36	34.0	20	20	11	4	6	98	83.8
vs Boise St.	11/23/2023	82-75	W	26-55	.473	7-18	.389	23-27	.852	4	24	28	32.8	19	14	9	4	6	82	83.4
vs Iowa St.	11/24/2023	71-62	W	20-49	.408	11-28	.393	20-23	.870	8	27	35	33.2	18	16	15	1	7	71	81.3
vs Fla. Atlantic	11/26/2023	50-84	L	20-60	.333	2-17	.118	8-13	.615	9	20	29	32.6	10	8	14	0	6	50	76.9
at Auburn	11/29/2023	57-74	L	14-51	.275	6-20	.300	23-31	.742	17	27	44	34.0	25	7	21	2	5	57	74.4
Louisville	12/03/2023	75-68	W	24-55	.436	5-20	.250	22-27	.815	8	24	32	33.8	17	16	10	2	6	75	74.4
Valparaiso	12/09/2023	71-50	W	23-53	.434	10-27	.370	15-18	.833	13	28	41	34.5	10	18	15	1	5	71	74.1
Vermont	12/16/2023	73-51	W	23-54	.426	10-29	.345	17-23	.739	7	35	42	35.2	15	13	7	3	6	73	74.0
American	12/21/2023	77-55	W	32-50	.640	5-17	.294	8-12	.667	5	25	30	34.8	14	23	7	5	4	77	74.3
at Wake Forest	12/30/2023	63-86	L	24-52	.462	5-16	.313	10-14	.714	4	28	32	34.5	18	12	19	4	1	63	73.4
at Florida St.	01/06/2024	74-77	L	25-51	.490	11-23	.478	13-20	.650	7	28	35	34.6	24	9	16	4	2	74	73.4
Clemson	01/10/2024	87-72	W	31-57	.544	13-24	.542	12-14	.857	9	26	35	34.6	10	17	11	5	7	87	74.3
Miami (FL)	01/13/2024	71-75	L	28-58	.483	10-33	.303	5-6	.833	8	26	34	34.6	18	12	15	3	4	71	74.1
at Virginia	01/17/2024	57-65	L	21-54	.389	11-30	.367	4-4	1.000	4	28	32	34.4	14	14	15	1	3	57	73.1
at NC State	01/20/2024	84-78	W	26-49	.531	9-19	.474	23-28	.821	5	23	28	34.1	16	16	20	1	7	84	73.7
Boston College	01/23/2024	76-71	W	26-53	.491	8-22	.364	16-16	1.000	5	17	22	33.4	14	16	11	4	8	76	73.8
Georgia Tech	01/27/2024	91-67	W	32-58	.552	12-27	.444	15-17	.882	8	29	37	33.6	17	23	7	3	2	91	74.7
Duke	01/29/2024	67-77	L	26-58	.448	6-22	.273	9-12	.750	4	16	20	33.0	10	15	4	3	4	67	74.3
at Miami (FL)	02/03/2024	74-82	L	28-58	.483	11-30	.367	7-14	.500	7	21	28	32.7	22	15	11	2	7	74	74.3
at Notre Dame	02/10/2024	66-74	L	25-57	.439	8-24	.333	8-11	.727	7	21	28	32.5	16	13	11	0	3	66	74.0
Florida St.	02/13/2024	83-75	W	22-54	.407	11-23	.478	28-32	.875	13	22	35	32.6	21	12	11	1	6	83	74.3
at North Carolina	02/17/2024	81-96	L	28-67	.418	7-26	.269	18-20	.900	8	23	31	32.6	19	13	6	3	5	81	74.6
Virginia	02/19/2024	75-41	W	27-53	.509	8-23	.348	13-17	.765	5	27	32	32.5	6	17	7	5	4	75	74.6
at Pittsburgh	02/24/2024	64-79	L	24-59	.407	3-20	.150	13-17	.765	6	22	28	32.4	20	13	8	2	3	64	74.2
at Syracuse	02/27/2024	71-84	L	31-63	.492	6-20	.300	3-3	1.000	7	20	27	32.2	11	14	10	1	4	71	74.1
Wake Forest	03/02/2024	87-76	W	34-57	.596	9-21	.429	10-14	.714	5	22	27	32.0	14	20	10	1	6	87	74.6
at Louisville	03/05/2024	80-64	W	27-56	.482	13-29	.448	13-19	.684	7	27	34	32.1	13	15	8	1	10	80	74.7
Notre Dame	03/09/2024	82-76	W	28-63	.444	7-29	.241	19-24	.792	15	24	39	32.3	15	12	8	6	5	82	75.0
Total		2324		808-1734	.466	258-729	.354	450-568	.792	243	758	1001	32.3	485	469	340	80	165	2324	75.0
Opponents		2188		803-1767	.454	210-606	.347	372-516	.721	271	711	982	31.7	522	395	361	92	195	2188	70.6

Virginia Tech Averages

Games Played	Points/ game	FG Pct	3FG Pct	FT Pct	Rebounds/ game	Assists/ game	Turnovers/ game	Assist/Turnover ratio	Steals/ game	Blocks/ game
31	75.0	46.6	35.4	79.2	32.3	15.1	11.0	1.4	5.3	2.6

OPPONENTS GAME-BY-GAME

				Total		3-Point	ers	Free th	rows		Reb	ounds								
Opponent	Date	Score		FG-FGA	PCT	3FG-3FGA	PCT	FT-FTA	PCT	OFF	DEF	TOT	AVG	PF	Α	то	BLK	STL	PTS	AVG
Coppin St.	11/06/2023	100-55	W	19-51	.373	5-17	.294	12-18	.667	4	18	22	22.0	21	5	19	4	6	55	55.0
vs South Carolina	11/10/2023	77-79	L	31-55	.564	10-21	.476	7-8	.875	8	22	30	26.0	16	16	10	2	2	79	67.0
Campbell	11/15/2023	60-44	W	14-51	.275	5-19	.263	11-16	.688	14	24	38	30.0	13	10	16	3	4	44	59.3
Wofford	11/19/2023	98-76	W	26-61	.426	13-31	.419	11-16	.688	10	18	28	29.5	20	13	15	4	3	76	63.5
vs Boise St.	11/23/2023	82-75	W	27-57	.474	8-21	.381	13-16	.813	8	27	35	30.6	20	10	16	3	3	75	65.8
vs Iowa St.	11/24/2023	71-62	W	21-50	.420	5-21	.238	15-26	.577	9	21	30	30.5	19	12	13	1	9	62	65.2
vs Fla. Atlantic	11/26/2023	50-84	L	33-58	.569	9-22	.409	9-11	.818	6	34	40	31.9	15	16	15	5	10	84	67.9
at Auburn	11/29/2023	57-74	L	24-62	.387	2-16	.125	24-36	.667	17	23	40	32.9	22	12	8	7	11	74	68.6
Louisville	12/03/2023	75-68	W	23-57	.404	6-19	.316	16-18	.889	9	24	33	32.9	21	11	14	4	6	68	68.6
Valparaiso	12/09/2023	71-50	W	21-52	.404	3-24	.125	5-8	.625	5	17	22	31.8	15	10	14	2	9	50	66.7
Vermont	12/16/2023	73-51	W	21-57	.368	4-20	.200	5-9	.556	4	22	26	31.3	19	7	9	2	2	51	65.3
American	12/21/2023	77-55	W	21-54	.389	8-15	.533	5-11	.455	8	15	23	30.6	13	13	9	0	6	55	64.4
at Wake Forest	12/30/2023	63-86	L	30-68	.441	7-19	.368	19-21	.905	11	26	37	31.1	15	9	7	3	9	86	66.1
at Florida St.	01/06/2024	74-77	L	28-61	.459	3-15	.200	18-29	.621	11	21	32	31.1	19	15	10	1	8	77	66.9
Clemson	01/10/2024	87-72	W	28-63	.444	9-26	.346	7-8	.875	10	18	28	30.9	14	13	11	3	4	72	67.2
Miami (FL)	01/13/2024	71-75	L	27-57	.474	9-25	.360	12-16	.750	4	20	24	30.5	12	13	11	2	9	75	67.7
at Virginia	01/17/2024	57-65	L	25-54	.463	4-14	.286	11-16	.688	5	28	33	30.6	11	18	7	2	10	65	67.5
at NC State	01/20/2024	84-78	W	26-60	.433	6-18	.333	20-24	.833	13	19	32	30.7	22	15	18	4	14	78	68.1
Boston College	01/23/2024	76-71	W	30-60	.500	6-18	.333	5-9	.556	13	22	35	30.9	13	14	15	2	7	71	68.3
Georgia Tech	01/27/2024	91-67	W	25-66	.379	8-22	.364	9-14	.643	13	18	31	31.0	16	14	5	5	2	67	68.2
Duke	01/29/2024	67-77	L	31-56	.554	9-17	.529	6-10	.600	10	28	38	31.3	18	19	14	3	1	77	68.6
at Miami (FL)	02/03/2024	74-82	L	24-53	.453	7-16	.438	27-29	.931	10	26	36	31.5	14	8	11	3	7	82	69.2
at Notre Dame	02/10/2024	66-74	L	27-55	.491	7-20	.350	13-17	.765	8	26	34	31.6	14	14	8	0	8	74	69.4
Florida St.	02/13/2024	83-75	W	24-45	.533	8-18	.444	19-29	.655	6	17	23	31.3	26	13	13	4	10	75	69.7
at North Carolina	02/17/2024	81-96	L	35-68	.515	7-21	.333	19-23	.826	14	29	43	31.7	18	18	9	5	4	96	70.7
Virginia	02/19/2024	75-41	W	17-52	.327	2-12	.167	5-7	.714	7	21	28	31.6	16	7	12	3	4	41	69.6
at Pittsburgh	02/24/2024	64-79	L	29-57	.509	9-21	.429	12-18	.667	9	33	42	32.0	21	13	10	7	4	79	69.9
at Syracuse	02/27/2024	71-84	L	34-60	.567	4-13	.308	12-12	1.000	6	25	31	31.9	8	18	7	3	8	84	70.4
Wake Forest	03/02/2024	87-76	W	29-58	.500	11-25	.440	7-11	.636	7	22	29	31.8	14	16	11	4	6	76	70.6
at Louisville	03/05/2024	80-64	W	25-55	.455	9-23	.391	5-11	.455	7	24	31	31.8	15	11	14	0	4	64	70.4
Notre Dame	03/09/2024	82-76	W	28-54	.519	7-17	.412	13-19	.684	5	23	28	31.7	22	12	10	1	5	76	70.6
Total		2188		803-1767	.454	210-606	.347	372-516	.721	271	711	982	31.7	522	395	361	92	195	2188	70.6
Virginia Tech		2324		808-1734	.466	258-729	.354	450-568	.792	243	758	1001	32.3	485	469	340	80	165	2324	75.0

Opponents Averages

Games Played	Points/ game	FG Pct	3FG Pct	FT Pct	Rebounds/ game	Assists/ game	Turnovers/ game	Assist/Turnover ratio	Steals/ game	Blocks/ game
31	70.6	45.4	34.7	72.1	31.7	12.7	11.6	1.1	6.3	3.0

TEAM CATEGORY LEADERS

Points

##	Player	G	Pts	Pts/G
3	Pedulla, Sean	29	467	16.1
0	Cattoor, Hunter	30	411	13.7
15	Kidd, Lynn	30	393	13.1
23	Nickel, Tyler	30	265	8.8
34	Poteat, Mylyjael	31	207	6.7
2	Collins, MJ	29	203	7.0
31	Beran, Robbie	31	191	6.2
4	Long, Mekhi	18	67	3.7
10	Rechsteiner, Brandon	25	47	1.9
13	Young, Jaydon	23	37	1.6
11	Camden, John	12	26	2.2
5	Wessler, Patrick	11	10	0.9

Field Goal Percentage

##	Player	FG	Att	Pct
15	Kidd, Lynn	158	239	.661
34	Poteat, Mylyjael	80	124	.645
0	Cattoor, Hunter	124	264	.470
31	Beran, Robbie	69	150	.460
23	Nickel, Tyler	86	199	.432
3	Pedulla, Sean	153	362	.423
4	Long, Mekhi	26	62	.419
10	Rechsteiner, Brandon	16	43	.372
11	Camden, John	7	19	.368
2	Collins, MJ	74	221	.335
5	Wessler, Patrick	4	12	.333
13	Young, Jaydon	11	36	.306

3-Point FG Percentage

##	Player	3FG	Att	Pct
11	Camden, John	7	15	.467
0	Cattoor, Hunter	76	183	.415
23	Nickel, Tyler	54	137	.394
13	Young, Jaydon	11	28	.393
3	Pedulla, Sean	50	147	.340
31	Beran, Robbie	25	75	.333
10	Rechsteiner, Brandon	9	33	.273
2	Collins, MJ	26	96	.271

Scoring Average

##	Player	G	Pts	Pts/G
3	Pedulla, Sean	29	467	16.1
0	Cattoor, Hunter	30	411	13.7
15	Kidd, Lynn	30	393	13.1
23	Nickel, Tyler	30	265	8.8
2	Collins, MJ	29	203	7.0
34	Poteat, Mylyjael	31	207	6.7
31	Beran, Robbie	31	191	6.2
4	Long, Mekhi	18	67	3.7
11	Camden, John	12	26	2.2
10	Rechsteiner, Brandon	25	47	1.9
13	Young, Jaydon	23	37	1.6
5	Wessler, Patrick	11	10	0.9

Field Goal Attempts

##	Player	G	Att	Att/G
3	Pedulla, Sean	29	362	12.5
0	Cattoor, Hunter	30	264	8.8
15	Kidd, Lynn	30	239	8.0
2	Collins, MJ	29	221	7.6
23	Nickel, Tyler	30	199	6.6

Field Goals Made

##	Player	G	Made	Made/G
15	Kidd, Lynn	30	158	5.3
3	Pedulla, Sean	29	153	5.3
0	Cattoor, Hunter	30	124	4.1
23	Nickel, Tyler	30	86	2.9
34	Poteat, Mylyjael	31	80	2.6

3-Point FG Attempts

##	Player	G	Att	Att/G
0	Cattoor, Hunter	30	183	6.1
3	Pedulla, Sean	29	147	5.1
23	Nickel, Tyler	30	137	4.6
2	Collins, MJ	29	96	3.3
31	Beran, Robbie	31	75	2.4

3-Point FG Made

##	Player	G	Made	Made/G
0	Cattoor, Hunter	30	76	2.5
23	Nickel, Tyler	30	54	1.8
3	Pedulla, Sean	29	50	1.7
2	Collins, MJ	29	26	0.9
31	Beran, Robbie	31	25	0.8

TEAM CATEGORY LEADERS

Free Throw Percentage

##	Player	Made	Att	Pct
13	Young, Jaydon	4	4	1.000
0	Cattoor, Hunter	87	97	.897
2	Collins, MJ	29	33	.879
15	Kidd, Lynn	77	91	.846
23	Nickel, Tyler	39	48	.813
3	Pedulla, Sean	111	138	.804
31	Beran, Robbie	28	35	.800
10	Rechsteiner, Brandon	6	8	.750
11	Camden, John	5	7	.714
34	Poteat, Mylyjael	47	70	.671
4	Long, Mekhi	15	30	.500
5	Wessler, Patrick	2	4	.500

Rebounds

##	Player	G	Reb	Reb/G
15	Kidd, Lynn	30	199	6.6
3	Pedulla, Sean	29	126	4.3
31	Beran, Robbie	31	123	4.0
34	Poteat, Mylyjael	31	104	3.4
4	Long, Mekhi	18	88	4.9

Rebounds Average

	100000000000000000000000000000000000000			
##	Player	G	Reb	Reb/G
15	Kidd, Lynn	30	199	6.6
4	Long, Mekhi	18	88	4.9
3	Pedulla, Sean	29	126	4.3
31	Beran, Robbie	31	123	4.0
34	Poteat, Mylyjael	31	104	3.4

Offensive Rebounds

##	Player	G	OReb	OReb/G
15	Kidd, Lynn	30	47	1.6
34	Poteat, Mylyjael	31	43	1.4
31	Beran, Robbie	31	27	0.9
4	Long, Mekhi	18	22	1.2
3	Pedulla, Sean	29	19	0.7

Defensive Rebounds

##	Player	G	DReb	DReb/G
15	Kidd, Lynn	30	152	5.1
3	Pedulla, Sean	29	107	3.7
31	Beran, Robbie	31	96	3.1
0	Cattoor, Hunter	30	74	2.5
4	Long, Mekhi	18	66	3.7

Free Throw Attempts

##	Player	G	Att	Att/G
3	Pedulla, Sean	29	138	4.8
0	Cattoor, Hunter	30	97	3.2
15	Kidd, Lynn	30	91	3.0
34	Poteat, Mylyjael	31	70	2.3
23	Nickel, Tyler	30	48	1.6

Free Throws Made

##	Player	G	Made	Made/G
3	Pedulla, Sean	29	111	3.8
0	Cattoor, Hunter	30	87	2.9
15	Kidd, Lynn	30	77	2.6
34	Poteat, Mylyjael	31	47	1.5
23	Nickel, Tyler	30	39	1.3

Assists

##	Player	G	Ast	Ast/G
3	Pedulla, Sean	29	128	4.4
2	Collins, MJ	29	79	2.7
0	Cattoor, Hunter	30	57	1.9
23	Nickel, Tyler	30	42	1.4
15	Kidd, Lynn	30	36	1.2

Steals

##	Player	G	Stl	StI/G
3	Pedulla, Sean	29	33	1.1
0	Cattoor, Hunter	30	29	1.0
2	Collins, MJ	29	26	0.9
31	Beran, Robbie	31	18	0.6
15	Kidd, Lynn	30	16	0.5

Blocked Shots

##	Player	G	Blk	Blk/G
31	Beran, Robbie	31	29	0.9
15	Kidd, Lynn	30	13	0.4
23	Nickel, Tyler	30	8	0.3
34	Poteat, Mylyjael	31	7	0.2
4	Long, Mekhi	18	6	0.3

Minutes

##	Player	G	Min	Min/G
0	Cattoor, Hunter	30	983	32:47
3	Pedulla, Sean	29	919	31:41
2	Collins, MJ	29	844	29:07
23	Nickel, Tyler	30	740	24:40
31	Beran, Robbie	31	706	22:46

TEAM CATEGORY LEADERS

Fouls

· ou	13			
##	Player	G	PF	PF/G
31	Beran, Robbie	31	87	2.8
0	Cattoor, Hunter	30	64	2.1
3	Pedulla, Sean	29	61	2.1
15	Kidd, Lynn	30	59	2.0
34	Poteat, Mylyjael	31	58	1.9

Turnovers

##	Player	G	то	TO/G
3	Pedulla, Sean	29	95	3.3
15	Kidd, Lynn	30	38	1.3
2	Collins, MJ	29	34	1.2
0	Cattoor, Hunter	30	33	1.1
31	Beran, Robbie	31	32	1.0

Foul Outs

##	Player	G	FO
0	Cattoor, Hunter	30	2
31	Beran, Robbie	31	2
4	Long, Mekhi	18	2
3	Pedulla, Sean	29	1
34	Poteat, Mylyjael	31	1

TEAM GAME HIGHS

Virginia Tech - Game Highs

virginia Tech - Game Highs			-
POINTS	100		Coppin St. (11/06/2023)
	98		Wofford (11/19/2023)
	91		Georgia Tech (01/27/2024)
	87		Wake Forest (03/02/2024)
	87		Clemson (01/10/2024)
FIELD GOALS MADE	34		Wake Forest (03/02/2024)
	33		Wofford (11/19/2023)
FIELD GOAL ATTEMPTS	67		at North Carolina (02/17/2024)
	63		Notre Dame (03/09/2024)
	63		at Syracuse (02/27/2024)
FIELD GOAL PERCENTAGE	.640	(32-50)	American (12/21/2023)
	.596	(34-57)	Wake Forest (03/02/2024)
3 PT FG MADE	13		at Louisville (03/05/2024)
	13		Clemson (01/10/2024)
	13		Coppin St. (11/06/2023)
3 PT FG ATTEMPTS	33		Miami (FL) (01/13/2024)
	31		Coppin St. (11/06/2023)
3 PT FG PERCENTAGE	.542	(13-24)	Clemson (01/10/2024)
	.500	(10-20)	Wofford (11/19/2023)
FREE THROWS MADE	28		Florida St. (02/13/2024)
	23		at NC State (01/20/2024)
	23		at Auburn (11/29/2023)
	23		vs Boise St. (N) (11/23/2023)
	23		Coppin St. (11/06/2023)
FREE THROW ATTEMPTS	32		Florida St. (02/13/2024)
	31		at Auburn (11/29/2023)
FREE THROW PERCENTAGE	1.000	(16-16)	Boston College (01/23/2024)
	1.000	(4-4)	at Virginia (01/17/2024)
	1.000	(3-3)	at Syracuse (02/27/2024)
REBOUNDS	44		at Auburn (11/29/2023)
	43		Coppin St. (11/06/2023)
ASSISTS	29		Coppin St. (11/06/2023)
	23		Georgia Tech (01/27/2024)
	23		American (12/21/2023)
STEALS	10		at Louisville (03/05/2024)
	9		Coppin St. (11/06/2023)
BLOCKED SHOTS	6		Notre Dame (03/09/2024)
	5		Virginia (02/19/2024)
	5		Clemson (01/10/2024)
	5		American (12/21/2023)
TURNOVERS	21		at Auburn (11/29/2023)
	20		at NC State (01/20/2024)
	20		dt NC State (01/20/2024)
FOULS	25		at Auburn (11/29/2023)

OPPONENT GAME HIGHS

Opponent - Game Highs

Opponent - Game Highs			
POINTS	96		at North Carolina (02/17/2024)
	86		at Wake Forest (12/30/2023)
	84		at Syracuse (02/27/2024)
	84		vs Fla. Atlantic (N) (11/26/2023)
	82		at Miami (FL) (02/03/2024)
FIELD GOALS MADE	35		at North Carolina (02/17/2024)
	34		at Syracuse (02/27/2024)
FIELD GOAL ATTEMPTS	68		at North Carolina (02/17/2024)
	68		at Wake Forest (12/30/2023)
FIELD GOAL PERCENTAGE	.569	(33-58)	vs Fla. Atlantic (N) (11/26/2023)
	.567	(34-60)	at Syracuse (02/27/2024)
3 PT FG MADE	13		Wofford (11/19/2023)
	11		Wake Forest (03/02/2024)
3 PT FG ATTEMPTS	31		Wofford (11/19/2023)
	26		Clemson (01/10/2024)
3 PT FG PERCENTAGE	.533	(8-15)	American (12/21/2023)
	.529	(9-17)	Duke (01/29/2024)
FREE THROWS MADE	27		at Miami (FL) (02/03/2024)
	24		at Auburn (11/29/2023)
FREE THROW ATTEMPTS	36		at Auburn (11/29/2023)
	29		Florida St. (02/13/2024)
	29		at Miami (FL) (02/03/2024)
	29		at Florida St. (01/06/2024)
FREE THROW PERCENTAGE	1.000	(12-12)	at Syracuse (02/27/2024)
	.931	(27-29)	at Miami (FL) (02/03/2024)
REBOUNDS	43		at North Carolina (02/17/2024)
	42		at Pittsburgh (02/24/2024)
ASSISTS	19		Duke (01/29/2024)
	18		at Syracuse (02/27/2024)
	18		at North Carolina (02/17/2024)
	18		at Virginia (01/17/2024)
STEALS	14		at NC State (01/20/2024)
	11		at Auburn (11/29/2023)
BLOCKED SHOTS	7		at Pittsburgh (02/24/2024)
	7		at Auburn (11/29/2023)
TURNOVERS	19		Coppin St. (11/06/2023)
	18		at NC State (01/20/2024)
FOULS	26		Florida St. (02/13/2024)
	22		Notre Dame (03/09/2024)
	22		at NC State (01/20/2024)
	22		at Auburn (11/29/2023)

TEAM GAME LOWS

Virginia Tech - Game Lows

virginia Tech - Game Lows			
POINTS	50		vs Fla. Atlantic (N) (11/26/2023)
	57		at Virginia (01/17/2024)
	57		at Auburn (11/29/2023)
	60		Campbell (11/15/2023)
	63		at Wake Forest (12/30/2023)
FIELD GOALS MADE	14		at Auburn (11/29/2023)
	20		vs Fla. Atlantic (N) (11/26/2023)
	20		vs lowa St. (N) (11/24/2023)
FIELD GOAL ATTEMPTS	49		at NC State (01/20/2024)
	49		vs Iowa St. (N) (11/24/2023)
FIELD GOAL PERCENTAGE	.275	(14-51)	at Auburn (11/29/2023)
	.333	(20-60)	vs Fla. Atlantic (N) (11/26/2023)
3 PT FG MADE	2		vs Fla. Atlantic (N) (11/26/2023)
	3		at Pittsburgh (02/24/2024)
3 PT FG ATTEMPTS	16		at Wake Forest (12/30/2023)
	17		American (12/21/2023)
	17		vs Fla. Atlantic (N) (11/26/2023)
3 PT FG PERCENTAGE	.118	(2-17)	vs Fla. Atlantic (N) (11/26/2023)
	.150	(3-20)	at Pittsburgh (02/24/2024)
FREE THROWS MADE	3		at Syracuse (02/27/2024)
	4		at Virginia (01/17/2024)
FREE THROW ATTEMPTS	3		at Syracuse (02/27/2024)
	4		at Virginia (01/17/2024)
FREE THROW PERCENTAGE	.500	(7-14)	at Miami (FL) (02/03/2024)
	.615	(8-13)	vs Fla. Atlantic (N) (11/26/2023)
REBOUNDS	20		Duke (01/29/2024)
	22		Boston College (01/23/2024)
ASSISTS	7		at Auburn (11/29/2023)
	8		vs Fla. Atlantic (N) (11/26/2023)
STEALS	1		at Wake Forest (12/30/2023)
	2		Georgia Tech (01/27/2024)
	2		at Florida St. (01/06/2024)
BLOCKED SHOTS	0		at Notre Dame (02/10/2024)
	0		vs Fla. Atlantic (N) (11/26/2023)
TURNOVERS	4		Duke (01/29/2024)
	5		vs South Carolina (N) (11/10/2023)
FOULS	6		Virginia (02/19/2024)
	10		Duke (01/29/2024)
	10		Clemson (01/10/2024)
	10		Valparaiso (12/09/2023)
	10		vs Fla. Atlantic (N) (11/26/2023)

OPPONENT GAME LOWS

Opponent - Game Lows

Opponent - Game Lows			
POINTS	41		Virginia (02/19/2024)
	44		Campbell (11/15/2023)
	50		Valparaiso (12/09/2023)
	51		Vermont (12/16/2023)
	55		American (12/21/2023)
	55		Coppin St. (11/06/2023)
FIELD GOALS MADE	14		Campbell (11/15/2023)
	17		Virginia (02/19/2024)
FIELD GOAL ATTEMPTS	45		Florida St. (02/13/2024)
	50		vs Iowa St. (N) (11/24/2023)
FIELD GOAL PERCENTAGE	.275	(14-51)	
	.327	(17-52)	· ·
3 PT FG MADE	2	(=: ==)	Virginia (02/19/2024)
5111611A52	2		at Auburn (11/29/2023)
3 PT FG ATTEMPTS	12		Virginia (02/19/2024)
T. CATIENTO	13		at Syracuse (02/27/2024)
3 PT FG PERCENTAGE	.125	(3-24)	Valparaiso (12/09/2023)
311101 ERCENTAGE	.125	(2-16)	at Auburn (11/29/2023)
FREE THROWS MADE	5	(2 10)	at Louisville (03/05/2024)
TREE THROWS MADE	5		Virginia (02/19/2024)
	5		Boston College (01/23/2024)
	5		American (12/21/2023)
	5		Vermont (12/16/2023)
	5		Valparaiso (12/09/2023)
FREE THROW ATTEMPTS	7		Virginia (02/19/2024)
FREE IHROW ATTEMPTS	8		Clemson (01/10/2024)
	8		Valparaiso (12/09/2023)
	8		vs South Carolina (N) (11/10/2023)
FREE THROW PERCENTAGE	.455	(5-11)	
FREE INKOW PERCENTAGE	1		at Louisville (03/05/2024)
PEDOUNDS	.455	(5-11)	American (12/21/2023)
REBOUNDS	22		Valparaiso (12/09/2023)
ACCICTO	22		Coppin St. (11/06/2023)
ASSISTS	5		Coppin St. (11/06/2023)
	7		Virginia (02/19/2024)
OTTAL O	7		Vermont (12/16/2023)
STEALS	1		Duke (01/29/2024)
	2		Georgia Tech (01/27/2024)
	2		Vermont (12/16/2023)
	2		vs South Carolina (N) (11/10/2023)
BLOCKED SHOTS	0		at Louisville (03/05/2024)
	0		at Notre Dame (02/10/2024)
	0		American (12/21/2023)
TURNOVERS	5		Georgia Tech (01/27/2024)
	7		at Syracuse (02/27/2024)
	7		at Virginia (01/17/2024)
	7		at Wake Forest (12/30/2023)
FOULS	8		at Syracuse (02/27/2024)
	11		at Virginia (01/17/2024)

GAME 1: COPPIN STATE



Official Basketball Box Score - Final Coppin St. at Virginia Tech 11/06/23 Cassell Colseum, Blacksburg, Va. 2023-24 Men's Basketball

Game Time: 8:01 PM Game Duration: 1:53 Attendance: 8,925

Officials: Mark	Schnur, Isaac	Barnett,	Paul Tuomey

·	- 04 55		п-																in ocimia, istata		
opp	in St 55		He	FG	3P	FT	Re	ebou	nds	Fo	uls	ТР	AS	то	ет	Blo	cks	+/-	Shootii	ng By Pe	eriod
NO.	Name		Min	M-A	M-A	M-A	OR	DR	TOT	PF	FD	11-	AS	10	31	BS	BA	+/-	1st FG%	7-27	25.9%
4	Khali Horton	F	21:45	0-2	0-1	0-1	0	2	2	2	1	0	1	3	0	0	0	-19	3PT%	2-9	22.2%
35	Justin Winston	F	18:55	2-9	2-5	6-6	0	2	2	3	4	12	1	2	0	1	1	-19	FT%	3-6	50%
2	Zahree Harrison	G	25:15	1-4	0-2	0-0	0	2	2	3	1	2	1	3	1	0	0	-30	2 nd FG%	12-24	50.0%
13	Preist Ryan	G	23:11	5-12	1-2	1-1	0	2	2	0	1	12	0	0	0	0	2	-24	3PT%	3-8	37.5%
23	Camaren Sparrow	G	25:32	2-3	1-1	2-2	0	0	0	1	2	7	1	0	1	0	0	-20	FT%	9-12	75%
0	Malik Battle		16:46	1-4	1-3	0-2	0	1	1	3	2	3	1	2	0	0	1	-26	GM FG%	19-51	37.3%
5	Greg Spurlock		07:01	0-0	0-0	0-0	0	1	1	3	1	0	0	2	0	1	0	-10	3PT%	5-17	29.4%
20	Toto Fagbenle		21:20	4-6	0-0	2-2	1	4	5	2	1	10	0	2	3	1	0	-31	FT%	12-18	66.7%
10	Ryan Archey		19:13	4-10	0-2	0-2	1	0	1	3	1	8	0	0	0	0	0	-26	Dead	Ball Rebo	ounds: 4,
33	Luka Tekavcic		10:05	0-0	0-0	1-2	0	1	1	1	2	1	0	2	1	0	0	-8			
1	Daiquan Copeland		05:14	0-1	0-1	0-0	0	1	1	0	0	0	0	1	0	0	0	-9			
24	Ronnie Williams		01:17	0-0	0-0	0-0	0	0	0	0	0	0	0	0	0	0	0	-3			
11	Donald Ferguson		04:26	0-0	0-0	0-0	0	0	0	0	0	0	0	0	0	1	0	0			
Tea	n						2	2	4			0		2							
Tota	ls			19-51	5-17	12-18	4	18	22	21	16	55	5	19	6	4	4	-45			

		-NONE

/irgi	nia Tech - 100		Re	cord: 1	-0																
				FG	3P	FT	Re	bou	nds	Fo	uls	TP	AS	то	ст	Blo	cks	+/-	Shooti	ng By Pe	riod
NO.	Name		Min	M-A	M-A	M-A	OR	DR	тот	PF	FD	11-	AS	10	31	BS	BA	+/-	1 st FG%	13-30	43.3%
31	Robbie Beran	F	14:47	1-4	0-2	0-0	1	1	2	4	0	2	0	3	0	1	0	8	3PT%	4-13	30.8%
15	Lynn Kidd	С	22:53	6-6	0-0	2-5	3	8	11	1	4	14	0	3	0	1	0	25	FT%	15-19	78.9%
0	Hunter Cattoor	G	26:17	3-5	3-5	4-4	0	2	2	2	2	13	4	1	1	1	0	25	2 nd FG%	19-32	59.4%
2	MJ Collins	G	21:31	1-8	0-3	4-4	1	1	2	2	3	6	2	0	1	0	1	16	3PT%	9-18	50.0%
3	Sean Pedulla	G	26:16	5-11	3-7	2-2	1	3	4	2	4	15	10	2	2	0	0	24	FT%	8-10	80%
4	Mekhi Long		22:06	2-4	0-1	2-4	1	3	4	3	2	6	3	0	2	0	1	32	GM FG%	32-62	51.6%
23	Tyler Nickel		20:06	4-9	2-6	2-2	3	4	7	1	1	12	1	0	0	1	0	28	3PT%	13-31	41.9%
34	Mylyjael Poteat		15:25	4-5	0-0	1-2	1	2	3	1	1	9	1	0	0	0	1	21	FT%	23-29	79.3%
13	Jaydon Young		13:39	2-4	2-3	2-2	0	2	2	0	1	8	5	1	2	0	1	19	Dead	Ball Rebo	unds: 4,
10	Brandon Rechsteiner		11:24	3-4	2-3	4-4	1	1	2	0	3	12	3	0	1	0	0	18			
11	John Camden		05:36	1-2	1-1	0-0	0	2	2	0	0	3	0	1	0	0	0	9			
Tear	n						2	0	2			0		0							
Tota	nls			32-62	13-31	23-29	14	29	43	16	21	100	29	11	9	4	4	45			
													τ.			Eaul	N I/	ONE			

	FT%	23-29	79.3%
	3PT%	13-31	41.9%
	GM FG%	32-62	51.6%
	FT%	8-10	80%
	3PT%	9-18	50.0%
	2 nd FG%	19-32	59.4%
Ш	F1%	15-19	78.9%

	Eagles	Hokies	Points f
Biggest lead	1 (1 st 17:03)	47 (2 nd 1:21)	Turnove
Best Scoring Run	5(2 nd 6:26)	14(1 st 7:41)	Paint
Lead Changes		2	Second
Times Tied		0	Fast Bro
Time with Lead	00:27	38:43	Bench

Points from	Eagles	Hokies	Period by	by Period Scoring					
Turnovers	4	30				TOT			
Paint	18	36		19		55			
Second Chance	2	8	Eagles	19	36	55			
Fast Breaks	2	10	Hokies	ΔE	cc	100			
Bench	22	50	nokies	40	55	100			

GAME 2: SOUTH CAROLINA



Official Basketball Box Score - Final
Virginia Tech at South Carolina
11/10/23 Spectrum Center, Charlotte, N.C.
2023-24 Men's Basketbell

Officials: Tony Greene, Ted Valentine, KB Burdett

/irgi	nia Tech - 77		Re	cord: 1-	1																
				FG	3P	FT	Re	bou	nds	Fo	uls	TP	AS	Τ0	СТ	Blocks		+/-	Shooti	ing By Pe	riod
NO.	Name		Min	M-A	M-A	M-A	OR	DR	тот	PF	FD	IP	AS	10	31	BS	BA	+/-	1st FG%	11-30	36.7%
31	Robbie Beran	F	17:11	3-5	1-3	0-0	1	0	1	0	0	7	1	0	0	1	0	3	3PT%	2-14	14.3%
15	Lynn Kidd	С	26:28	5-7	0-0	2-2	1	5	6	2	2	12	2	2	2	0	0	4	FT%	7-8	87.5%
0	Hunter Cattoor	G	40:00	4-12	3-10	2-2	0	4	4	3	4	13	0	0	0	0	0	-2	2 nd FG%	15-22	68.2%
2	MJ Collins	G	17:51	1-3	0-0	0-0	0	0	0	1	0	2	2	0	2	0	1	2	3PT%	5-8	62.59
3	Sean Pedulla	G	38:29	7-13	3-6	9-11	1	8	9	1	5	26	5	2	1	0	1	-2	FT%	11-14	78.69
23	Tyler Nickel		22:09	0-3	0-2	2-2	0	0	0	0	1	2	1	0	0	0	0	-4	GM FG%	26-52	50.09
34	Mylyjael Poteat		13:30	3-3	0-0	3-4	1	0	1	2	3	9	0	1	1	0	0	-6	3PT%	7-22	31.89
4	Mekhi Long		22:51	3-5	0-0	0-1	1	0	1	3	1	6	2	0	2	0	0	-5	FT%	18-22	81.89
10	Brandon Rechsteiner		01:31	0-1	0-1	0-0	0	0	0	0	0	0	0	0	0	0	0	0	Dead	Ball Rebo	unds: 2,
Tear	n			-			1	0	1			0		0							
Tota	ıls			26-52	7-22	18-22	6	17	23	12	16	77	13	5	8	1	2	-2			
													Te	chn	ical	Foul	s::N	ONE			

1st FG%	11-30	36.7%
3PT%	2-14	14.3%
FT%	7-8	87.5%
2 nd FG%	15-22	68.2%
3PT%	5-8	62.5%
FT%	11-14	78.6%
GM FG%	26-52	50.0%
3PT%	7-22	31.8%
FT%	18-22	81.8%
Dead	Ball Rebo	ounds: 2, 0

South	Carolina - 79		Re	cord: 2-0)													
				FG	3P	FT	Re	bou	nds	Fo	uls	TP	• 6	то	ОТ.	Blo	cks	+/-
NO.	Name		Min	M-A	M-A	M-A	OR	DR	TOT	PF	FD	IP	AS	10	31	BS	ВА	+/-
2	B.J. Mack	F	25:46	9-16	1-4	0-1	1	5	6	3	3	19	1	1	0	0	0	-3
4	Stephen Clark	F	12:10	1-3	0-0	0-0	1	1	2	1	0	2	1	0	0	0	1	-5
10	Myles Stute	F	34:36	7-11	5-6	2-2	3	2	5	3	2	21	0	1	0	0	0	5
5	Meechie Johnson	G	28:40	4-8	1-4	2-2	0	4	4	1	1	11	5	4	0	0	0	-7
55	Ta'lon Cooper	G	31:16	5-8	2-4	0-0	0	2	2	2	1	12	7	0	0	0	0	0
1	Jacobi Wright		22:13	4-7	1-2	3-3	0	1	1	2	2	12	0	2	1	0	0	8
12	Zachary Davis		17:31	0-1	0-1	0-0	0	0	0	1	1	0	0	0	1	1	0	4
15	Morris Ugusuk		12:24	0-0	0-0	0-0	0	1	1	1	0	0	2	1	0	1	0	3
31	Benjamin Bosmans- Verdonk		15:24	1-1	0-0	0-0	3	4	7	2	2	2	0	1	0	0	0	5
Tear	n		0	2	2			0		0								
Tota	ls			31-55	10-21	7-8	8	22	30	16	12	79	16	10	2	2	1	2
													To	echn	ical	Foul	s::N	ONE

	Shooti	ng By Pe	riod
1 st	FG%	15-26	57.7%
	3PT%	6-11	54.5%
	FT%	2-2	100%
2 nd	FG%	16-29	55.2%
	3PT%	4-10	40.0%
	FT%	5-6	83.3%
GM	FG%	31-55	56.4%
	3PT%	10-21	47.6%
	FT%	7-8	87.5%

	VT	USC	
Biggest lead	5 (1 st 16:13)	10 (1 st 5:24)	Points from Turnovers
Best Scoring Run	5(1st 16:13)	12(1st 8:20)	Paint
Lead Changes		3	Second Chan
Times Tied	- 6	3	Fast Breaks
Time with Lead	06:16	30:33	Bench

Г	USC	Period	by Pe	eriod S	coring
ı	7			2nd	TOT
3	36	VT	31	46	7
	12	VI	31	46	77
	0	USC	20	41	79
7	14	030	30	41	19

GAME 3: CAMPBELL



Official Basketball Box Score - Final Campbell at Virginia Tech /15/23 Cassell Coliseum, Blackst 2023-24 Men's Basketball

	700II 111			00.0																	
				FG	3P	FT	Re	bou	nds	Fo	uls	ΤP	**	то	СТ	Blo	cks		Shooti	ng By Pe	riod
NO.	Name		Min	M-A	M-A	M-A	OR	DR	TOT	PF	FD	IP	AS	10	31	BS	BA	+/-	1st FG%	4-21	19.0%
22	Laurynas Vaistaras	F	16:07	0-6	0-3	3-4	1	4	5	3	2	3	1	1	0	0	1	-13	3PT%	1-8	12.5%
0	Gediminas Mokseckas	G	25:38	2-5	1-3	0-0	1	1	2	1	0	5	2	2	0	0	0	-20	FT%	7-8	87.5%
1	Tasos Cook	G	13:41	1-2	1-1	0-0	0	1	1	0	0	3	0	2	0	0	1	-12	2 nd FG%	10-30	33.3%
10	Mason Grant	G	18:54	0-4	0-0	0-0	1	2	3	3	0	0	0	1	0	2	0	-17	3PT%	4-11	36.4%
30	Anthony Dell'Orso	G	38:33	2-13	1-3	1-3	2	6	8	0	3	6	4	5	0	0	1	-14	FT%	4-8	50%
2	Colby Duggan		16:11	1-2	1-2	0-0	0	1	1	2	0	3	1	0	0	0	0	1	GM FG%	14-51	27.5%
13	Jasin Sinani		26:30	2-5	1-3	0-0	2	3	5	1	0	5	0	0	0	1	0	-6	3PT%	5-19	26.3%
35	Alex Kotov		23:53	2-6	0-1	5-6	1	3	4	1	3	9	2	2	3	0	0	-3	FT%	11-16	68.8%
5	Elijah Walsh		20:33	4-8	0-3	2-3	3	3	6	2	3	10	0	1	1	0	0	4	Dead	Ball Rebo	unds: 3, I
Tear	n						3	0	3			0		2							
Tota	ıls			14-51	5-19	11-16	14	24	38	13	11	44	10	16	4	3	3	-16			

0	18:54	0-4	0-0	0-0	1	2	3	3	0	0	0	1	0	2	0	-17	3PT%	4-11	36.49
0 0	38:33	2-13	1-3	1-3	2	6	8	0	3	6	4	5	0	0	1	-14	FT%	4-8	509
	16:11	1-2	1-2	0-0	0	1	1	2	0	3	1	0	0	0	0	1	GM FG%	14-51	27.59
	26:30	2-5	1-3	0-0	2	3	5	1	0	5	0	0	0	1	0	-6	3PT%	5-19	26.39
	23:53	2-6	0-1	5-6	1	3	4	1	3	9	2	2	3	0	0	-3	FT%	11-16	68.89
	20:33	4-8	0-3	2-3	3	3	6	2	3	10	0	1	1	0	0	4	Dead	Ball Rebo	unds: 3
					3	0	3			0		2							
		14-51	5-19	11-16	14	24	38	13	11	44	10	16	4	3	3	-16			
	Technical Fouls::NONE																		
	-																		

Virgii	nia Tech - 60		Re	cord: 2-	1													
				FG	3P	FT	Re	bou	ınds	Fo	uls	ΤP	40	то	ст	Blo	cks	+/-
NO.	Name		Min	M-A	M-A	M-A	OR	DR	TOT	PF	FD	11-	AS	10	31	BS	BA	+/-
31	Robbie Beran	F	27:49	2-5	0-2	2-2	0	3	3	1	1	6	1	0	2	2	1	15
15	Lynn Kidd	С	24:48	9-12	0-0	6-7	5	10	15	2	4	24	1	2	0	0	0	11
0	Hunter Cattoor	G	35:01	4-11	4-9	0-0	0	4	4	0	2	12	0	0	0	0	0	15
2	MJ Collins	G	32:44	2-10	0-3	0-0	0	3	3	0	0	4	4	1	2	1	0	17
3	Sean Pedulla	G	25:50	2-9	0-3	1-2	0	2	2	4	3	5	5	1	2	0	1	17
4	Mekhi Long		13:05	0-2	0-0	1-2	1	1	2	2	2	1	0	1	0	0	0	1
34	Mylyjael Poteat		14:18	3-4	0-0	2-2	2	1	3	1	1	8	0	1	0	0	1	5
13	Jaydon Young		12:15	0-4	0-2	0-0	0	0	0	0	0	0	1	0	0	0	0	0
10	Brandon Rechsteiner		14:10	0-1	0-0	0-0	0	0	0	1	0	0	2	0	0	0	0	-1
Tear	n						1	1	2			0		1				
Tota	le			22-58	4-19	12-15	q	25	34	11	13	60	14	7	6	3	3	16

;	.,		Shooti	ng By Pe	eriod
	+/-	1 st	FG%	10-28	35.7%
	15		3PT%	1-11	9.1%
	11		FT%	5-6	83.3%
	15	2 nd	FG%	12-30	40.0%
	17		3PT%	3-8	37.5%
	17		FT%	7-9	77.8%
	1	GM	FG%	22-58	37.9%
	5		3PT%	4-19	21.1%
	0	П	FT%	12-15	80.0%
	-1		Dead	Ball Rebo	unds: 6, 0

0	0	0	-1	Dead Ball Rebounds

CU	Hokies	Dainta frans	011					
et	nd		CU	nokies	Period by	y Per	iod S	coring
,	,	Turnovers	9	12		1st	2nd	TOT
7(2 nd 13:10)	10(1 st 13:45)	Paint	18	30				
	0	Second Chance	14	-11	CU	16	28	44
	1	Fast Breaks	4	6	Hakiaa	26	24	60
00:00	37:52	Bench	27	9	nokies	26	- 54	60
	0 (1 st 20:00) 7(2 nd 13:10)	0 (1 st 20:00) 19 (2 nd 15:05) 7(2 nd 13:10) 10(1 st 13:45) 0	0 (1 st 20:00) 19 (2 nd 15:05) Turnovers 7(2 nd 13:10) 10(1 st 13:45) Paint 0 Paint Second Chance 1 Fast Breaks	0 (1 st 20:00) 19 (2 nd 15:05) Turnovers 9 Paint 18 Second Chance 14 Fast Breaks 4	O (1st 20:00) 19 (2nd 15:05) Turnovers 9 12 7(2nd 13:10) 10(1st 13:45) Paint 18 30 0 1 1 Fast Breaks 4 6	0 (1 st 20:00) 19 (2 nd 15:05) Points from CU Hokkes) Prize of 15:05 Points from CU Hokkes Prize of 15:05 Points from CU	0 (1 ⁸¹ 20:00) 19 (2 nd 15:05) Points from CU Hokies Period by Per 7(2 nd 13:10) 10(1 ⁸¹ 13:45) Paint 18 30 CU 16 Second Chance 14 11 1 Fast Breaks 4 6 Hokies 26	O (1 st 20:00) 19 (2 rd 15:05) Points from CU Hokkes Points from CU Foints from CU Foint

GAME 4: WOFFORD



Official Basketball Box Score - Final Wofford at Virginia Tech 11/19/23 Cassel Colseum, Blacksburg, Vi 2023-24 Men's Basketball

Officials: Raymie Styons, Justin Porterfield, Chase Shav

offe	ord - 76	Re	cord: 2	-2																	
			FG	3P	FT	Re	bou	nds	Fo	uls	70	AS	τ0	СТ	Blo	cks			Shootii	ng By Pe	riod
10.	Name	Min	M-A	M-A	M-A	OR	DR	TOT	PF	FD	IP	AS	10	31	BS	BA	+/-	1 st	FG%	13-26	50.0%
14	Kyler Filewich C	22:48	2-5	0-0	4-7	6	4	10	2	5	8	1	3	0	0	0	-15		3PT%	6-14	42.9%
0	Jackson Sivills G	28:34	5-11	3-8	0-0	0	2	2	3	1	13	3	2	0	2	1	-22		FT%	1-1	100%
2	Dillon Bailey G	23:43	4-7	2-4	2-2	0	1	1	2	4	12	0	2	0	0	1	-15	2 ^{nc}	FG%	13-35	37.1%
5	Chase Martin G	18:27	0-3	0-1	0-0	0	3	3	2	1	0	1	2	0	0	0	-16		3PT%	7-17	41.2%
10	Corey Tripp G	27:44	5-12	3-8	1-2	1	4	5	3	3	14	2	3	0	0	0	-20		FT%	10-15	66.7%
11	Quentin Meza	21:21	2-5	2-4	2-2	0	0	0	0	3	8	1	1	0	0	0	-8	GN	IFG%	26-61	42.6%
32	Jeremy Lorenz	23:55	2-5	0-1	2-3	1	2	3	2	3	6	1	2	1	2	1	-10		3PT%	13-31	41.9%
1	Chase Cormier	18:18	4-7	3-4	0-0	0	1	1	1	0	11	2	0	2	0	0	-4		FT%	11-16	68.8%
24	Belal El Shakery	15:10	2-6	0-1	0-0	1	0	1	5	0	4	2	0	0	0	1	0	_	Dead	Ball Rebo	unds: 2, 0
ea	m	•	•	•	•	1	1	2			0		0		•						
ota	nls		26-61	13-31	11-16	10	18	28	20	20	76	13	15	3	4	4	-22				
												T	ochn	leai	Fou	le…N	ONE				

				FG	3P	FT	Re	bou	nds	Fo	uls	TD	AS	то	ст	Blo	cks	+/-
NO.	Name		Min	M-A	M-A	M-A	OR	DR	TOT	PF	FD	IP	AS	10	31	BS	BA	+/-
31	Robbie Beran	F	23:25	1-3	0-1	1-2	0	4	4	4	1	3	1	3	1	3	0	19
15	Lynn Kidd	С	20:55	6-8	0-0	8-8	2	5	7	1	5	20	3	0	0	1	0	16
0	Hunter Cattoor	G	28:48	5-8	4-7	3-3	0	2	2	2	3	17	3	2	1	0	0	25
2	MJ Collins	G	26:23	2-5	0-0	2-2	0	3	3	1	3	6	3	0	0	0	1	13
3	Sean Pedulla	G	23:01	9-16	0-0	1-2	1	4	5	2	2	19	2	1	0	0	3	16
4	Mekhi Long		18:08	2-5	0-2	2-2	0	3	3	5	1	6	1	2	1	0	0	8
34	Mylyjael Poteat		14:19	2-3	0-0	0-0	3	2	5	2	1	4	2	2	1	0	0	9
23	Tyler Nickel		22:19	3-3	3-3	5-7	1	0	1	2	4	14	2	0	2	0	0	4
10	Brandon Rechsteiner		15:32	2-4	2-4	0-0	0	1	1	0	0	6	2	0	0	0	0	14
13	Jaydon Young		03:57	0-1	0-1	0-0	0	1	1	1	0	0	1	0	0	0	0	-6
11	John Camden		03:13	1-2	1-2	0-0	0	1	1	0	0	3	0	0	0	0	0	-8
Tear	n						2	1	3			0		1				
Tota	1-			20 50	10.00	00.00	^	07	00	20	00	20	00	4.4	^	4	- 4	00

П		Shooti	ng By Pe	eriod
Ш	1 st	FG%	14-31	45.2%
Н		зрт%	6-11	54.5%
П		FT%	9-9	100%
Н	2 nd	FG%	19-27	70.4%
Ш		3PT%	4-9	44.4%
П		FT%	13-17	76.5%
Н	GM	FG%	33-58	56.9%
Н		зрт%	10-20	50.0%
Ш		FT%	22-26	84.6%
Ι.		Dead	Ball Rebo	unds: 2, 1

Totals			33-58	10-20	22-26	9	27	36	20	20	98	20	11	6	4 4	22	l
												Te	chn	ical F	ouls::N	IONE	
	WOF	Hokie	es	Points	from	ı	WOF	Hok	eeir	ь.			D		coring	1	
Biggest lead	0 (1 st 20:00)	31 (2 nd 3		Turnov		+	7	2		P	erio			2nd	TOT		
Best Scoring Run	9(2 nd 0:29)	12(2 nd 3	3:37)	Paint		+	24	4	4	H		$^{-}$		_			
Lead Changes	,	0		Second	d Chanc	e	14	- 18	8		WO	F	33	43	76		
Times Tied		0		Fast B	reaks	T	1	- 15	9	Τ.	loki		43	55	98		
Time with Lead	00:00	39:0	n .	Rench		Т	29	3	3		IOKI	98	43	22	96		

GAME 5: BOISE STATE



Official Basketball Box Score - Final Boise St. at Virginia Tech 3 State Farm Field House, Lake Buena V 2023-24 Men's Basketball

Game Time: 8:00 PM Game Duration: 2:00 Attendance: 2,458

Boise	St 75		Re	cord: 2-	2																
				FG	3P	FT	Re	eboι	ınds	Fo	uls	тп	40	то	ет	Blo	ocks	+/-	Shoo	ting By Pe	eriod
NO.	Name		Min	M-A	M-A	M-A	OR	DR	TOT	PF	FD	11-	AS	10	31	BS	BA	+/-	1st FG%	17-35	48.6%
2	Tyson Degenhart	F	36:26	5-7	0-1	8-9	3	5	8	2	10	18	2	0	0	2	0	-1	3PT%	5-12	41.7%
31	Cam Martin	F	27:13	2-6	0-1	4-4	1	3	4	2	4	8	1	3	1	0	1	-7	FT%	2-4	50%
11	Chibuzo Agbo	G	36:07	6-12	3-8	0-0	1	8	9	4	1	15	1	2	0	0	0	-2	2 nd FG%	10-22	45.5%
12	Max Rice	G	33:39	5-12	2-7	0-0	0	5	5	3	1	12	2	6	0	0	0	-3	3PT%	3-9	33.3%
15	Jace Whiting	G	19:16	2-4	0-0	0-0	0	1	1	1	0	4	0	1	2	0	1	-1	FT%	11-12	91.7%
0	Roddie Anderson III		13:08	1-5	1-2	0-0	0	1	1	3	0	3	2	1	0	0	1	-5	GM FG%	27-57	47.4%
1	O'Mar Stanley		25:34	5-9	2-2	1-3	1	2	3	2	3	13	2	1	0	0	1	-8	3PT%	8-21	38.1%
5	RJ Keene		06:08	1-2	0-0	0-0	1	1	2	2	0	2	0	0	0	1	0	-5	FT%	13-16	81.3%
3	Kobe Young		01:32	0-0	0-0	0-0	0	0	0	1	0	0	0	0	0	0	0	-1	Dea	d Ball Rebo	ounds: 1, 0
13	Andrew Meadow		00:57	0-0	0-0	0-0	0	1	1	0	0	0	0	0	0	0	0	-2			
Tear	n						1	0	1			0		2							
Tota	ls			27-57	8-21	13-16	8	27	35	21	19	75	10	16	3	3	4	-7			
																	-				

,,,	2	2))	-	•	L
T1				o	sh 181	4.40	

Virgi	nia Tech - 82		Re	cord: 4-	1													
				FG	3P	FT	Re	bou	ınds	Fo	uls	ΤP	40	то	ет	Blo	cks	+/-
NO.	Name		Min	M-A	M-A	M-A	OR	DR	TOT	PF	FD	11-	AS	10	31	BS	BA	+/-
31	Robbie Beran	F	28:22	1-3	0-0	2-2	0	3	3	4	1	4	1	1	1	2	1	-5
15	Lynn Kidd	С	28:52	6-8	0-0	7-7	1	5	6	2	6	19	1	1	1	0	0	11
0	Hunter Cattoor	G	36:51	5-11	5-10	4-5	0	1	1	3	4	19	1	1	1	0	0	13
2	MJ Collins	G	08:19	0-3	0-1	0-0	0	0	0	3	0	0	0	0	0	0	0	-4
3	Sean Pedulla	G	36:08	5-16	1-3	7-8	0	6	6	1	6	18	7	3	2	0	2	8
4	Mekhi Long		11:55	2-2	0-0	0-0	1	4	5	3	0	4	1	1	0	0	0	12
23	Tyler Nickel		31:41	5-10	1-4	3-5	1	3	4	0	3	14	2	1	1	1	0	11
34	Mylyjael Poteat		10:51	2-2	0-0	0-0	1	0	1	3	0	4	1	0	0	1	0	-4
10	Brandon Rechsteiner		03:52	0-0	0-0	0-0	0	1	1	0	0	0	0	0	0	0	0	-1
13	Jaydon Young		03:09	0-0	0-0	0-0	0	0	0	0	0	0	0	0	0	0	0	-6
Tear	n						0	1	1			0		1				
Tota	ls			26-55	7-18	23-27	4	24	28	19	20	82	14	9	6	4	3	7

4	9	6	4	3	7	l
_			_		21.5	

							Te	chnica	Fouls	::1
	BSU	VAT	Points from	RSII	VAT	n · ·				1
Biggest lead	12 (1st 16:29)	9 (2 nd 0:19)	Turnovers	11	27	Period	1st	2nd	TOT	1
Best Scoring Run	9(1 st 16:29)	14(1 st 2:26)		36	32		ist	zna	101	ł
Lead Changes	3	11(1 2:20)	Second Chance		2	BSU	41	34	75	
Times Tied	4		Fast Breaks	12	19	VAT				
Time with Lead	21:12	16:55	Bench	18	22	VAI	44	38	82	

GAME 6: IOWA STATE



Official Basketball Box Score - Final lowa St. at Virginia Tech 3 State Farm Field House, Lake Buena Vista, Fla. 2023-24 Men's Basketball

Game Time: 5:30 PM Game Duration: 2:01

owa:	St 62		Re	cord: 5-	1																
				FG	3P	FT	Re	bou	nds	Fo	uls	ΤP	40	то	ст	Blo	cks	+/-	Shootii	ng By Pe	eriod
NO.	Name		Min	M-A	M-A	M-A	OR	DR	TOT	PF	FD	11-	AS	10	31	BS	BA	+/-	1st FG%	11-27	40.7
0	Tre King	F	24:32	3-6	0-1	4-4	1	6	7	4	3	10	1	2	1	0	1	-9	3PT%	2-9	22.2
12	Robert Jones	F	23:14	2-3	0-0	1-2	3	4	7	1	1	5	0	1	0	1	0	1	FT%	6-9	66.7
22	Milan Momcilovic	F	35:19	7-10	3-5	4-5	1	1	2	4	4	21	0	2	2	0	0	-4	2 nd FG%	10-23	43.5
3	Tamin Lipsey	G	35:37	6-13	1-3	5-8	3	2	5	2	6	18	4	5	3	0	0	-12	3PT%	3-12	25.0
10	Keshon Gilbert	G	30:21	1-6	0-4	1-6	0	3	3	4	3	3	4	2	2	0	0	-4	FT%	9-17	52.9
5	Curtis Jones		25:49	1-8	1-7	0-0	0	2	2	2	0	3	2	0	1	0	0	-11	GM FG%	21-50	42.0
33	Omaha Biliew		04:22	0-0	0-0	0-0	0	1	1	0	0	0	0	1	0	0	0	-4	3PT%	5-21	23.8
4	Demarion Watson		07:29	0-0	0-0	0-0	0	1	1	1	0	0	0	0	0	0	0	-5	FT%	15-26	57.7
1	Jackson Paveletzke		13:18	1-4	0-1	0-1	0	1	1	1	1	2	1	0	0	0	0	3	Dead	Ball Rebo	unds: 4
Tear	n						1	0	-1			0		0							
Tota	ls			21-50	5-21	15-26	9	21	30	19	18	62	12	13	9	1	1	-9			
							_			_			Т	echr	ical	Fou	le::N	ONE			

/irgir	nia Tech - 71		Re	cord: 5-	1													
				FG	3P	FT	Re	bou	nds	Fo	uls	TP	AS	то	ęт	Blo	cks	+/-
NO.	Name		Min	M-A	M-A	M-A	OR	DR	TOT	PF	FD		73		٥.	BS	BA	Ψ/
31	Robbie Beran	F	15:54	1-4	0-2	2-2	1	1	2	4	2	4	0	0	0	0	0	0
15	Lynn Kidd	C	28:32	5-6	0-0	3-3	1	3	4	2	4	13	2	3	1	0	0	3
0	Hunter Cattoor	G	25:42	4-9	3-7	7-8	0	3	3	5	3	18	1	1	1	0	0	5
2	MJ Collins	G	27:46	1-8	0-3	2-2	1	4	5	1	1	4	3	2	4	0	0	9
3	Sean Pedulla	G	32:56	5-9	5-7	2-2	0	4	4	2	5	17	6	5	1	0	1	14
4	Mekhi Long		23:59	1-4	0-2	2-2	1	7	8	2	1	4	1	2	0	0	0	9
34	Mylyjael Poteat		10:57	0-1	0-0	1-2	2	0	2	0	1	1	1	0	0	1	0	6
23	Tyler Nickel		27:10	3-7	3-6	1-2	2	1	3	1	2	10	1	2	0	0	0	4
10	Brandon Rechsteiner		07:04	0-1	0-1	0-0	0	0	0	1	0	0	1	0	0	0	0	-5
Tear	n						0	4	4			0		0				
Tota	ls			20-49	11-28	20-23	8	27	35	18	19	71	16	15	7	1	1	9

Shooti	ng By Pe	riod
1 st FG%	13-28	46.4%
3PT%	8-18	44.4%
FT%	6-7	85.7%
2 nd FG%	7-21	33.3%
3PT%	3-10	30.0%
FT%	14-16	87.5%
GM FG%	20-49	40.8%
3PT%	11-28	39.3%
FT%	20-23	87.0%
Dead	Ball Rebo	unds: 3, 0

Technical Fouls::NONE

	ISU	VAT							
			Points from	ISU	VAT	Period	by P	eriod S	Scoring
Biggest lead	3 (1 st 18:05)	12 (1st 0:10)	Turnovers	12	7		1st	2nd	TOT
Best Scoring Run	9(2 nd 8:44)	9(1st 2:27)	Paint	26	16				
Lead Changes	8	3	Second Chance	8	10	ISU	30	32	62
Times Tied		7	Fast Breaks	8	5	VAT	40	31	71
Time with Lead	05:19	29:08	Bench	5	15	VAI	40	31	71

GAME 7: FLORIDA ATLANTIC



Official Basketball Box Score - Final Fla. Atlantic at Virginia Tech

Shooting By P

st FG% 10-28
3PT% 0-8
FT% 4-5
and FG% 10-32
3PT% 2-9
FT% 4-8
iM FG% 20-60
3PT% 2-17
FT% 8-13

35.7% 0.0% 80% 31.3% 22.2% 50% 33.3% 11.8% 61.5%

				FG	3P	FT	Re	bou	nds	Fo	uls					Blo	cks		Shootii	ng By Pe	riod
NO.	Name		Min	M-A	M-A	M-A	OR	DR	тот	PF	FD	TP	AS	то	ST	BS	ВА	+/-	1 st FG%	13-27	48.1%
50	Vladislav Goldin	F	21:52	7-7	0-0	0-0	1	3	4	3	0	14	0	1	0	3	0	19	3PT%	3-10	30.09
1	Johnell Davis	G	20:41	5-8	2-3	0-0	0	7	7	3	0	12	1	5	2	1	0	21	FT%	3-4	759
12	Jalen Gaffney	G	34:11	4-7	1-2	0-0	2	4	6	0	1	9	6	0	1	0	0	37	2 nd FG%	20-31	64.59
15	Alijah Martin	G	28:17	5-9	3-4	4-4	1	7	8	0	4	17	4	2	1	0	0	30	3PT%	6-12	50.09
23	Brandon Weatherspoon	G	29:18	2-8	2-8	0-0	0	2	2	1	0	6	0	2	1	0	0	28	FT%	6-7	85.79
4	Bryan Greenlee		23:43	4-6	1-2	1-1	0	5	5	3	1	10	4	2	3	0	0	16	GM FG%	33-58	56.99
0	Brenen Lorient		13:16	1-6	0-2	0-0	0	1	1	2	0	2	0	2	1	0	0	1	3PT%	9-22	40.99
3	Giancarlo Rosado		12:36	2-3	0-0	1-2	1	1	2	1	1	5	1	0	0	1	0	12	FT%	9-11	81.89
25	Tre Carroll		07:38	2-3	0-1	3-3	0	1	1	0	2	7	0	1	0	0	0	7	Dead	Ball Rebo	unds: 1,
5	Isaiah Gaines		04:29	1-1	0-0	0-1	0	2	2	2	1	2	0	0	1	0	0	0			
30	Leo Beath		02:36	0-0	0-0	0-0	0	1	1	0	0	0	0	0	0	0	0	0			
13	Jack Johnson		01:23	0-0	0-0	0-0	0	0	0	0	0	0	0	0	0	0	0	-1			
Tear	n						1	0	1			0		0							
Γota	ls			33-58	9-22	9-11	6	34	40	15	10	84	16	15	10	5	0	34			

				FG	3P	FT	Re	bou	ınds	Fo	uls	TP		то	~=	Blo	ocks	Ε,
NO.	Name		Min	M-A	M-A	M-A	OR	DR	TOT	PF	FD	IP	AS	10	SI	BS	BA	+/-
31	Robbie Beran	F	17:01	0-2	0-0	0-0	1	1	2	0	1	0	1	0	2	0	0	-22
15	Lynn Kidd	С	23:02	4-8	0-0	1-2	1	6	7	1	1	9	0	2	0	0	0	-36
0	Hunter Cattoor	G	30:55	4-13	0-8	3-3	0	0	0	2	2	11	0	2	0	0	1	-23
2	MJ Collins	G	18:24	1-6	0-1	0-0	0	0	0	0	2	2	0	2	3	0	1	-21
3	Sean Pedulla	G	27:02	5-16	0-4	1-1	0	1	1	2	1	11	1	2	0	0	2	-18
4	Mekhi Long		22:59	1-5	0-0	0-0	2	7	9	2	1	2	1	2	0	0	0	-12
23	Tyler Nickel		24:24	1-2	0-1	0-0	0	1	1	1	1	2	1	0	0	0	0	-31
34	Mylyjael Poteat		15:12	2-3	0-0	2-4	0	2	2	0	4	6	1	1	1	0	0	2
10	Brandon Rechsteiner		09:14	1-2	1-1	0-1	0	0	0	1	1	3	1	1	0	0	0	-6
13	Jaydon Young		05:32	0-1	0-1	0-0	0	0	0	1	0	0	1	1	0	0	1	-3
11	John Camden		04:29	1-2	1-1	0-0	0	0	0	0	0	3	0	1	0	0	0	0
5	Patrick Wessler		01:46	0-0	0-0	1-2	0	1	1	0	1	1	1	0	0	0	0	0

н)		,	,	_)
	Т	echr	nical	Fοι	ıls::N	ΟN

	FAU	VAT							
Biggest lead			Points from	FAU	VAT	Period	by Po	eriod S	coring
	38 (2 nd 0:51)	- (/	IUIIIOVEIS	23	11		1st	2nd	TOT
Best Scoring Run 1	19(2 nd 16:31)	7(2 nd 14:44)	Paint	48	32				-
Lead Changes	0		Second Chance	12	6	FAU	32	52	84
Times Tied	2		Fast Breaks	16	2	VAT	24	26	50
Time with Lead	37:51	00:00	Bench	26	17	VAI	24	20	50

GAME 8: AUBURN



Official Basketball Box Score - Final Virginia Tech at Auburn

/irgii	nia Tech - 57		Re	cord: 5-	3																
				FG	3P	FT	Re	bou	nds	Fo	uls	Ŧ	• 6	то	СТ	Blo	cks	+/-	Shooti	ing By Pe	eriod
NO.	Name		Min	M-A	M-A	M-A	OR	DR	TOT	PF	FD	IP	AS	10	31	BS	BA	+/-	1st FG%	7-21	33.39
23	Tyler Nickel	F	19:29	0-5	0-3	0-0	1	0	1	3	1	0	0	3	0	0	0	-24	3PT%	1-7	14.39
31	Robbie Beran	F	10:48	0-1	0-1	2-2	0	2	2	5	1	2	0	1	0	1	0	-5	FT%	9-14	64.39
15	Lynn Kidd	С	29:17	2-6	0-0	2-2	2	5	7	1	1	6	1	2	2	1	1	-7	2 nd FG%	7-30	23.39
0	Hunter Cattoor	G	31:57	4-11	1-6	7-9	1	5	6	3	5	16	1	3	0	0	2	-16	3PT%	5-13	38.59
3	Sean Pedulla	G	27:42	0-9	0-2	4-6	1	1	2	1	5	4	1	7	1	0	2	-20	FT%	14-17	82.4
4	Mekhi Long		18:23	1-2	0-0	3-5	3	4	7	5	4	5	0	2	0	0	0	-4	GM FG%	14-51	27.59
34	Mylyjael Poteat		09:11	1-4	0-0	2-2	1	1	2	2	2	4	0	0	0	0	2	-9	3PT%	6-20	30.09
13	Jaydon Young		24:22	3-6	3-4	0-0	0	1	1	1	0	9	1	1	1	0	0	-4	FT%	23-31	74.29
10	Brandon Rechsteiner		12:18	1-2	0-1	0-0	1	0	1	2	0	2	2	1	0	0	0	3	Dead	Ball Rebo	unds: 4
11	John Camden		15:01	2-4	2-3	3-5	2	4	6	2	2	9	1	1	1	0	0	2			
5	Patrick Wessler		01:32	0-1	0-0	0-0	0	1	1	0	0	0	0	0	0	0	0	-1			
Tear	n						5	3	8			0		0							
Tota	ls			14-51	6-20	23-31	17	27	44	25	21	57	7	21	5	2	7	-17			

													Te	echn	ical	Foul	s::N	ONE	
Aubu	rn - 74		Re	cord: 5-	1														
				FG	3P	FT	Re	bou	ınds	Fo	uls	TP	AS	τ0	от.	Blo	cks	+/-	Sh
NO.	Name		Min	M-A	M-A	M-A	OR	DR	TOT	PF	FD	IP	AS	10	31	BS	BA	+/-	1 st FG
2	Jaylin Williams	F	12:41	1-4	0-1	1-1	2	3	5	4	2	3	2	1	2	0	0	14	3P
4	Johni Broome	F	26:24	11-19	0-2	8-13	7	6	13	1	7	30	0	2	1	3	1	12	FT
5	Chris Moore	F	19:50	0-2	0-1	0-2	1	0	- 1	2	2	0	0	1	0	1	1	-2	2 nd FG
1	Aden Holloway	G	21:57	0-7	0-2	0-0	0	1	1	2	0	0	2	1	3	0	0	12	3P
12	Denver Jones	G	24:05	1-4	0-2	6-6	1	4	5	0	5	8	1	0	1	0	0	14	FT
10	Chad Baker-Mazara		23:16	5-10	0-3	5-5	2	2	4	3	3	15	3	0	2	1	0	17	GM FG
31	Chaney Johnson		17:54	1-4	1-1	0-0	1	2	3	3	1	3	1	2	0	2	0	4	3P
0	K.D. Johnson		12:19	1-6	0-3	0-0	0	2	2	6	0	2	0	1	1	0	0	10	FT
3	Tre Donaldson		18:23	4-6	1-1	0-0	2	0	2	0	0	9	3	0	1	0	0	0	
44	Dylan Cardwell		12:04	0-0	0-0	2-5	0	0	0	1	3	2	0	0	0	0	0	4	
24	Lior Berman		04:47	0-0	0-0	0-0	0	1	- 1	0	0	0	0	0	0	0	0	0	
20	Carter Sobera		01:38	0-0	0-0	0-0	0	0	0	0	0	0	0	0	0	0	0	-1	
21	Blake Muschalek		01:38	0-0	0-0	2-4	0	0	0	0	2	2	0	0	0	0	0	-1	
23	Addarin Scott		01:32	0-0	0-0	0-0	0	0	0	0	0	0	0	0	0	0	0	1	
55	Jalen Harper		01:32	0-0	0-0	0-0	0	0	0	0	0	0	0	0	0	0	0	1	
Tear	n						1	2	3			0		0					1
Tota	ls			24-62	2-16	24-36	17	23	40	22	25	74	12	8	11	7	2	17	

31100	ung by F	eriou
1st FG%	11-30	36.7%
3PT%	1-11	9.1%
FT%	10-15	66.7%
2 nd FG%	13-32	40.6%
3PT%	1-5	20.0%
FT%	14-21	66.7%
GM FG%	24-62	38.7%
3PT%	2-16	12.5%
FT%	24-36	66.7%
Dead	d Ball Rebo	ounds: 6, 1

poeting By Poriod

	VAT	AUB	Points from	VAT	AUB				Scorina
Biggest lead	0 (1 st 20:00)	21 (2 nd 5:42)			_	Perio	,,,		
	. (,	,	Turriovers	5	30		1st	2nd	TOT
Best Scoring Run	9(1st 4:23)	7(1 st 16:15)	Paint	14	42				
Lead Changes		0	Second Chance	14	26	VAT	24	33	57
Times Tied		0	Fast Breaks	3	13	AUB	33	41	74
Time with Lead	00.00	30-07	Rench	20	33	AUB	33	41	74

GAME 9: LOUISVILLE



Official Basketball Box Score - Final Louisville at Virginia Tech 12/03/23 Cassell Coliseum, Blacksb 2023-24 Men's Basketball

Shooting By Period

	*IIIC 00																	
				FG	3P	FT	Re	bou	ınds	Fo	uls	тр	AS	то	ет	Blo	cks	+/-
NO.	Name		Min	M-A	M-A	M-A	OR	DR	TOT	PF	FD		~5		٥.	BS	BA	T/-
0	Mike James	F	33:26	4-12	2-5	0-0	2	7	9	4	2	10	4	1	1	0	0	-8
5	Brandon Huntley-Hatfield	F	38:01	4-6	0-1	6-6	2	7	9	3	5	14	0	1	0	1	0	-1
12	JJ Traynor	F	27:36	3-7	1-2	1-2	2	3	5	2	1	8	0	0	0	2	0	3
22	Tre White	G	34:18	4-10	1-4	1-1	0	3	3	1	2	10	4	3	3	1	0	1
55	Skyy Clark	G	36:10	4-12	1-4	7-8	0	2	2	4	5	16	3	3	0	0	2	1
4	Ty-Laur Johnson		19:03	4-8	1-3	1-1	1	1	2	3	2	10	0	2	2	0	0	-10
1	Curtis Williams		05:35	0-2	0-0	0-0	0	0	0	0	0	0	0	0	0	0	0	-10
34	Emmanuel Okorafor		01:59	0-0	0-0	0-0	0	0	0	0	0	0	0	0	0	0	0	-6
10	Kaleb Glenn		03:52	0-0	0-0	0-0	0	0	0	4	0	0	0	1	0	0	0	-5
Tear	n				•		2	1	3			0		3				
Tota	ls			23-57	6-19	16-18	9	24	33	21	17	68	11	14	6	4	2	-7

11	14	6	4	2	-7
+			1		01:5

Virgi	nia Tech - 75		Re	cord: 6-	3 (1-0)													
				FG	3P	FT	Re	bοι	ınds	Fo	uls	тп	AS	то	ет	Blo	cks	+/-
NO.	Name		Min	M-A	M-A	M-A	OR	DR	TOT	PF	FD	11-	AS	10	31	BS	BA	+/-
23	Tyler Nickel	F	24:48	1-6	1-6	0-0	0	2	2	2	0	3	2	0	1	1	0	5
31	Robbie Beran	F	12:47	1-7	0-4	0-0	0	1	1	0	1	2	0	0	0	1	1	-12
15	Lynn Kidd	С	24:40	8-13	0-0	3-4	0	4	4	4	2	19	1	1	0	0	0	4
0	Hunter Cattoor	G	38:27	3-6	1-3	5-5	1	2	3	2	6	12	2	2	3	0	0	6
3	Sean Pedulla	G	26:19	2-6	0-3	4-6	1	4	5	4	4	8	4	4	0	0	0	-7
2	MJ Collins		23:49	5-10	3-3	7-7	2	2	4	3	5	20	4	1	0	0	2	9
4	Mekhi Long		27:20	1-3	0-1	2-4	2	6	8	0	2	4	1	1	2	0	0	19
34	Mylyjael Poteat		15:13	3-4	0-0	1-1	0	2	2	2	1	7	1	0	0	0	1	3
10	Brandon Rechsteiner		03:31	0-0	0-0	0-0	0	0	0	0	0	0	1	0	0	0	0	11
13	Jaydon Young		03:06	0-0	0-0	0-0	0	0	0	0	0	0	0	0	0	0	0	-3
Tear	n						2	1	3			0		1		•		
Tota	ls			24-55	5-20	22-27	8	24	32	17	21	75	16	10	6	2	4	7
													т.	aaba	iool	Ear	la :: N	ONE

•	10	٥	2	4	/	
г	ochn	ical	E0	le··N	ONE	

	Cards	Hokies							
			Points from	Cards	Hokies	Period by	/ Per	iod S	corina
Biggest lead	8 (1 st 16:32)	8 (2 nd 0:12)	Turnovers	17	17		1st	2nd	TOT
Best Scoring Run	7(1st 16:32)	11(2 nd 17:44)	Paint	26	36	t			
Lead Changes		9	Second Chance	5	10	Cards	31	37	68
Times Tied		2	Fast Breaks	12	5	Hokies	30	45	75
Time with Lead	19:45	18:32	Bench	10	31	nokies	30	45	/5

GAME 10: VALPARAISO



Official Basketball Box Score - Final Valparaiso at Virginia Tech 12/09/23 Cassell Colseum, Blacksburg, Va. 2023-24 Men's Basketball

Officials: Bert Smith, Tommy Morrissey, JW Lucas

				FG	3P	FT	Re	bou	nds	Fo	uls					Blo	cks		Shooti	ng By Pe	riod
NO.	Name		Min	M-A	M-A	M-A	OR	DR	тот	PF	FD	TP	AS	то	ST	BS	ВА	+/-	1 st FG%	9-27	33.39
1	Jerome Palm	F	13:16	0-3	0-0	0-0	0	0	0	2	0	0	0	1	0	0	0	-1	3PT%	2-14	14.39
13	Cooper Schwieger	F	26:00	1-4	0-3	0-0	0	2	2	3	1	2	0	2	1	0	0	-30	FT%	3-4	759
0	Jaxon Edwards	G	30:26	6-10	1-4	0-1	1	4	5	3	2	13	0	1	1	0	0	-24	2 nd FG%	12-25	48.09
6	Darius DeAveiro	G	38:24	2-6	1-4	2-2	1	3	4	3	3	7	6	4	0	0	0	-17	3PT%	1-10	10.0
19	Isaiah Stafford	G	32:01	5-15	1-8	3-5	0	3	3	0	3	14	4	4	4	2	1	-11	FT%	2-4	509
4	Sherman Weatherspoon		22:15	2-6	0-4	0-0	1	0	-1	2	1	4	0	1	1	0	0	-9	GM FG%	21-52	40.4
5	Ola Ajiboye		06:54	0-1	0-0	0-0	0	0	0	1	0	0	0	0	1	0	0	2	3PT%	3-24	12.5
21	Kaspar Sepp		29:08	5-7	0-1	0-0	1	4	5	1	0	10	0	1	1	0	0	-11	FT%	5-8	62.5
3	Anthony Sciarroni		01:36	0-0	0-0	0-0	0	0	0	0	0	0	0	0	0	0	0	-4	Dead	Ball Rebo	unds: 1
Tear	n						1	1	2			0		0							
Tota	ls			21-52	3-24	5-8	5	17	22	15	10	50	10	14	9	2	1	-21			

Virgi	nia Tech - 71		Re	cord: 7-	3																
				FG	3P	FT	Re	bou	nds	Fo	uls	TD	AS	т0	СТ	Blo	cks		Shooti	ng By Pe	eriod
NO.	Name		Min	M-A	M-A	M-A	OR	DR	тот	PF	FD	IP	AS	10	SI	BS	BA	+/-	1st FG%	12-21	57.1%
23	Tyler Nickel	F	25:43	4-7	4-7	0-0	0	2	2	1	0	12	3	0	1	0	0	18	3PT%	6-12	50.0%
15	Lynn Kidd	С	22:05	4-7	0-0	6-6	1	5	6	0	4	14	1	1	0	0	0	10	FT%	7-8	87.5%
0	Hunter Cattoor	G	33:26	5-9	3-6	6-6	0	3	3	1	4	19	3	2	1	0	0	26	2 nd FG%	11-32	34.4%
4	Mekhi Long	G	20:50	3-4	0-0	0-2	4	2	6	1	2	6	2	2	1	0	0	19	3PT%	4-15	26.7%
10	Brandon Rechsteiner	G	27:57	1-6	1-6	2-2	0	1	1	1	1	5	3	3	1	0	0	18	FT%	8-10	80%
31	Robbie Beran		21:13	3-6	2-4	1-2	1	3	4	1	2	9	3	3	0	1	1	7	GM FG%	23-53	43.4%
2	MJ Collins		18:13	0-4	0-2	0-0	0	1	1	1	0	0	1	2	0	0	1	0	3PT%	10-27	37.0%
34	Mylyjael Poteat		13:09	3-4	0-0	0-0	2	4	6	2	2	6	2	0	0	0	0	6	FT%	15-18	83.3%
13	Jaydon Young		11:17	0-2	0-1	0-0	0	3	3	1	0	0	0	1	1	0	0	-1	Dead	Ball Rebo	ounds: 2, 0
11	John Camden		02:32	0-2	0-1	0-0	2	0	2	1	0	0	0	0	0	0	0	4			
5	Patrick Wessler		01:51	0-1	0-0	0-0	1	1	2	0	0	0	0	0	0	0	0	2			
33	Michael Ward		00:52	0-0	0-0	0-0	0	0	0	0	0	0	0	0	0	0	0	-2			
55	Conner Venable		00:52	0-1	0-0	0-0	1	0	1	0	0	0	0	0	0	0	0	-2			

ŀ	st FG%	12-21	57.1%
ı	3PT%	6-12	50.0%
ı	FT%	7-8	87.5%
ŀ	2 nd FG%	11-32	34.4%
ı	3PT%	4-15	26.7%
ı	FT%	8-10	80%
k	GM FG%	23-53	43.4%
ı	3PT%	10-27	37.0%
	FT%	15-18	83.3%
	Dead	Ball Rebo	unds: 2, 0

							,,,,,,		
	Valpo	Hokies	Points from	Volno	Hokies		_		
Biggest lead	4 (48) 40 000	25 (2 nd 10:05)			HORIES	Period b	y Per	lod S	coring
Diggest leau	1 (15.19:28)	25 (2" 10:05)	Turnovers	14	17		1st	2nd	TOT
Best Scoring Run	7(2 nd 7:30)	9(2 nd 10:05)	Paint	24	22				
Lead Changes		2	Second Chance	3	11	Valpo	23	27	50
Times Tied		1	Fast Breaks	4	4	Hokies	0.7	34	74
Time with Lead	00:53	38:32	Bench	14	15	nokies	3/	34	/1

GAME 11: VERMONT



Official Basketball Box Score - Final Vermont at Virginia Tech 12/16/23 Cassell Coliseum Blacket '16/23 Cassell Coliseum, Blacksb 2023-24 Men's Basketball

Shooting By Period

1st FG% 13-28 46.4%
3PT% 8-17 47.1%
FT% 2-2 100%
2nd FG% 10-26 38.5%
3PT% 2-12 16.7%
FT% 15-21 71.4%
SM FG% 23-54 42.6%
MFG% 23-54 42.6%
FF% 17-23 73.9%
Dead Ball Rebounds: 6,0

																Offic	ials: E	ill Covin	gton Jr., Justin I	'orterheid,	Trey Styon
Verm	ont - 51		Red	ord: 8-4	ļ.																
				FG	3P	FT	Re	bou	ınds	Fo	uls	TP	• 6	то	СТ	Blo	cks		Shooti	ng By Pe	riod
NO.	Name		Min	M-A	M-A	M-A	OR	DR	TOT	PF	FD	IP	AS	10	31	BS	BA	+/-	1st FG%	7-27	25.9%
0	lleri Ayo-Faleye	F	17:32	1-4	0-0	0-0	1	1	2	3	0	2	0	1	0	2	0	-18	3PT%	2-12	16.7%
24	Matt Veretto	F	15:33	0-4	0-2	0-0	0	2	2	3	0	0	0	0	1	0	0	-1	FT%	1-3	33.3%
3	TJ Hurley	G	17:33	4-7	0-2	1-1	0	1	1	1	3	9	0	1	0	0	0	-24	2 nd FG%	14-30	46.7%
12	Shamir Bogues	G	12:08	0-1	0-0	1-2	0	3	3	0	1	1	0	2	1	0	1	-5	3PT%	2-8	25.0%
20	TJ Long	G	21:25	2-7	1-4	0-0	0	3	3	1	0	5	0	0	0	0	0	-6	FT%	4-6	66.7%
1	Aaron Deloney		18:30	1-3	0-2	0-0	0	1	1	1	0	2	4	1	0	0	0	-14	GM FG%	21-57	36.8%
32	Nick Fiorillo		23:26	5-10	1-4	2-3	0	2	2	2	5	13	0	1	0	0	1	-4	3PT%	4-20	20.0%
2	Sam Alamutu		14:50	2-3	0-1	0-0	1	2	3	1	0	4	2	0	0	0	0	-3	FT%	5-9	55.6%
5	Brenton Mills		23:05	2-7	0-1	1-3	0	2	2	1	3	5	1	0	0	0	0	-21	Dead	Ball Rebo	unds: 1, 2
21	Seth Joba		13:08	2-5	1-1	0-0	0	2	2	3	0	5	0	0	0	0	1	-14			
4	Jackson Skipper		15:47	2-5	1-3	0-0	1	2	3	3	2	5	0	2	0	0	0	-2			
13	Jace Roquemore		05:49	0-1	0-0	0-0	1	0	1	0	1	0	0	0	0	0	0	2			
25	Michel Ndayishimiye		01:15	0-0	0-0	0-0	0	0	0	0	0	0	0	1	0	0	0	0			
Tear	n						0	1	1			0		0							
Tota	ls			21-57	4-20	5-9	4	22	26	19	15	51	7	9	2	2	3	-22			
													1	echi	nical	Fou	ls::N	ONE			

9	nia Tech - 73			cord: 8-														
				FG	3P	FT	Re	bou	ınds	Fo	uls	тп	AS	то	ст	Blo	cks	+/
NO.	Name		Min	M-A	M-A	M-A	OR	DR	TOT	PF	FD	11-	АЗ	10	31	BS	BA	+/
23	Tyler Nickel	F	29:41	4-9	2-7	3-3	0	2	2	2	2	13	2	1	0	0	1	1:
15	Lynn Kidd	С	23:35	4-7	0-0	9-11	4	7	11	1	11	17	1	3	1	0	0	1
0	Hunter Cattoor	G	21:44	3-8	2-5	2-2	0	2	2	2	2	10	1	1	2	1	0	5
3	Sean Pedulla	G	16:21	2-5	1-4	2-2	0	2	2	1	1	7	1	0	0	0	0	1
4	Mekhi Long	G	15:45	1-5	0-1	0-0	1	6	7	4	0	2	1	0	0	0	1	5
10	Brandon Rechsteiner		23:39	2-4	1-3	0-0	0	2	2	2	0	5	3	0	1	0	0	
31	Robbie Beran		18:43	1-4	1-3	0-0	1	6	7	2	0	3	2	1	2	1	0	1
13	Jaydon Young		18:44	2-4	2-3	0-0	0	1	1	0	0	6	1	0	0	0	0	2
34	Mylyjael Poteat		10:37	2-3	0-0	0-0	0	1	1	1	1	4	1	0	0	0	0	1
11	John Camden		13:51	1-3	1-3	0-0	0	2	2	0	0	3	0	1	0	0	0	-3
5	Patrick Wessler		05:49	1-2	0-0	1-2	0	2	2	0	1	3	0	0	0	1	0	-3
55	Conner Venable		01:32	0-0	0-0	0-3	0	0	0	0	1	0	0	0	0	0	0	-
Tear	n						1	2	3			0		0				
Γota	is			23-54	10-29	17-23	7	35	42	15	19	73	13	7	6	3	2	2

	UVM	Hokies	Points from	U
Biggest lead	0 (1st 20:00)	27 (2 nd 7:12)	Turnovers	_
Best Scoring Run	5(1st 2:25)	18(1st 7:25)	Paint	2
Lead Changes		0	Second Chance	
Times Tied		0	Fast Breaks	
Time with Lead	00:00	37:47	Bench	*

UVM	Hokies	Period by	/ Per	iod S	coring
3	17		1st	2nd	TOT
26	24		4-		51
4	8	UVM	17	34	51
1	7	Hakiaa	20	27	73
34	24	nokies	30	3/	/3
	3 26 4 1	4 8	3 17 26 24 4 8 1 7 Hokies	3 17 1st 26 24 4 8 1 7 Hokies 36	3 17 26 24 4 8 1 7 Hoking 36 37

GAME 12: AMERICAN



Official Basketball Box Score - Final **American at Virginia Tech** 12/21/23 Cassell Colseum, Blacksburg, Vs 2023-24 Men's Basketbal

lmer	ican - 55	Re	cord: 5-	7																
			FG	3P	FT	Re	bou	nds	Fo	uls	ΤP	AS	τ0	ОТ.	Blo	cks		Shootii	ng By Pe	riod
NO.	Name	Min	M-A	M-A	M-A	OR	DR	TOT	PF	FD	IP	AS	10	31	BS	BA	+/-	1st FG%	12-24	50.0
33	Matt Mayock	22:11	3-3	3-3	0-0	0	4	4	1	1	9	1	0	1	0	0	-8	3PT%	5-7	71.4
22	Jermaine Ballisager Webb0	25:35	7-12	0-0	1-2	2	4	6	4	3	15	1	1	1	0	2	-5	FT%	0-2	0
1	Elijah Stephens 0	27:08	3-13	1-4	1-1	0	0	0	2	2	8	3	1	0	0	0	-22	2 nd FG%	9-30	30.0
4	Lincoln Ball (25:29	0-8	0-0	0-0	2	4	6	1	0	0	1	0	0	0	0	-20	3PT%	3-8	37.5
8	Lorenzo Donadio C	27:26	3-7	1-3	1-4	1	0	1	0	5	8	1	2	2	0	0	-17	FT%	5-9	55.6
3	Colin Smalls	20:50	2-2	1-1	1-2	0	0	0	1	1	6	3	0	1	0	0	-9	GM FG%	21-54	38.9
21	Noah Jones	13:08	0-2	0-0	0-0	2	0	2	4	1	0	1	0	0	0	1	-17	3PT%	8-15	53.3
12	Geoff Sprouse	25:03	2-5	2-4	1-2	0	1	1	0	1	7	2	2	0	0	1	-12	FT%	5-11	45.5
23	Greg Jones	11:53	1-1	0-0	0-0	0	0	0	0	0	2	0	1	1	0	0	0	Dead	Ball Rebo	unds: 6
14	Gibraltar Coleman	01:17	0-1	0-0	0-0	0	0	0	0	0	0	0	0	0	0	1	0			
Tear	n					1	2	3			0		2							
Tota	ls		21-54	8-15	5-11	8	15	23	13	14	55	13	9	6	0	5	-22			

														Cilli	ICai	· ou	3V	OIVL			
Virgir	nia Tech - 77		Re	ord: 9-3	3																
				FG	3P	FT	Re	bou	nds	Fo	uls	ΤP	•	то	СТ	Blo	cks	+/-	Shooti	ng By Pe	riod
NO.	Name		Min	M-A	M-A	M-A	OR	DR	TOT	PF	FD	IP	AS	10	31	BS	BA	+/-	1st FG%	16-26	61.5%
23	Tyler Nickel	F	29:03	2-7	1-4	0-0	0	0	0	2	0	5	0	1	0	0	0	20	3PT%	3-10	30.0%
15	Lynn Kidd	С	23:58	14-15	0-0	3-3	2	9	11	1	2	31	1	0	0	2	0	16	FT%	2-2	100%
0	Hunter Cattoor	G	27:26	3-6	2-5	1-2	0	2	2	3	2	9	2	1	2	1	0	14	2 nd FG%	16-24	66.7%
4	Mekhi Long	G	19:23	1-1	0-0	0-0	0	4	4	1	0	2	2	1	0	0	0	15	3PT%	2-7	28.6%
10	Brandon Rechsteiner	G	30:22	1-4	0-2	0-1	0	0	0	2	2	2	11	2	0	0	0	21	FT%	6-10	60%
34	Mylyjael Poteat		09:09	1-1	0-0	3-5	0	2	2	2	4	5	2	0	0	0	0	4	GM FG%	32-50	64.0%
11	John Camden		05:34	0-1	0-1	0-0	0	0	0	0	0	0	0	1	0	0	0	1	3PT%	5-17	29.4%
13	Jaydon Young		05:08	0-1	0-1	0-0	0	0	0	0	0	0	1	0	0	0	0	2	FT%	8-12	66.7%
31	Robbie Beran		20:37	3-3	1-1	0-0	1	3	4	2	0	7	2	0	2	1	0	7	Dead	Ball Rebo	unds: 2, 0
2	MJ Collins		22:02	5-8	1-3	1-1	1	2	3	0	1	12	2	1	0	0	0	8			
5	Patrick Wessler		06:53	2-3	0-0	0-0	1	1	2	1	2	4	0	0	0	1	0	2			
33	Michael Ward		00:13	0-0	0-0	0-0	0	0	0	0	0	0	0	0	0	0	0	0			
55	Conner Venable		00:13	0-0	0-0	0-0	0	0	0	0	0	0	0	0	0	0	0	0			
Tear	n						0	2	2			0		0							
Tota	ls			32-50	5-17	8-12	5	25	30	14	13	77	23	7	4	5	0	22			
													Te	echn	ical	Foul	s::N	ONE			

L	1 st FG%	16-26	61.5%
1	3PT%	3-10	30.0%
ı	FT%	2-2	100%
ı	2 nd FG%	16-24	66.7%
ı	3PT%	2-7	28.6%
ı	FT%	6-10	60%
ı	GM FG%	32-50	64.0%
ı	3PT%	5-17	29.4%
ı	FT%	8-12	66.7%
ı	Dead	Ball Rebo	ounds: 2, 0
ı			

	Eagles	Hokies	Points from	Englas	Hokies		_		
Biggest lead	0 (481 40.47)	25 (2 nd 2:38)				Period by	Per	lod S	
Diggest lead	2 (1119:17)	25 (2 2:36)	Turnovers	2	15		1st	2nd	TOT
Best Scoring Run	7(1st 12:25)	9(1st 13:54)	Paint	24	48				
Lead Changes		1	Second Chance	9	6	Eagles	29	26	55
Times Tied		0	Fast Breaks	0	4	Hokies	37	40	77
Time with Lead	00:24	38:53	Bench	15	28	nokies	3/	40	11
Time with Lead	00:24	38:53	Bench	15	28	Hokies	31	40	11

GAME 13: WAKE FOREST



Official Basketball Box Score - Final
Virginia Tech at Wake Forest
12/30/23 LJVM Coliseum, Winston-Salem

Shooting By Period
1st FG% 17-33 51.5%,
3PT% 2-4 50.0%,
FT% 8-9 88.9%,
apt GG 13-35 37.1%,
3PT% 5-15 33.3%,
FT% 11-12 91.7%,
GM FG% 30-68 44.1%,
3PT% 719 36.8%,
FT% 19-21 90.5%,

Virgi	nia Tech - 63		Re	cord: 9-	4 (1-1)																	
				FG	3P	FT Rebounds			Fo	uls	тр	AS	то	ет	Blo	cks	+/-		Shootii	ng By Pe	riod	
NO.	Name		Min	M-A	M-A	M-A	OR	DR	TOT	PF	FD	"	AS	10	31	BS	BA	+/-	1 st	FG%	9-24	37.5%
15	Lynn Kidd	С	29:20	7-15	0-0	0-0	1	4	5	3	4	14	3	3	0	0	0	-11		3PT%	0-5	0.0%
0	Hunter Cattoor	G	32:36	5-7	1-3	3-3	0	6	6	3	2	14	2	1	0	0	0	-19		FT%	6-7	85.7%
2	MJ Collins	G	19:33	0-3	0-0	0-0	0	2	2	0	0	0	0	1	0	0	0	-13	2 nd	FG%	15-28	53.6%
3	Sean Pedulla	G	19:26	2-8	1-4	0-0	0	2	2	2	1	5	2	6	0	0	2	-13		3PT%	5-11	45.5%
4	Mekhi Long	G	18:58	2-3	0-1	1-4	2	3	5	2	2	5	0	2	0	1	0	-23		FT%	4-7	57.1%
10	Brandon Rechsteiner		20:34	2-3	0-1	0-0	0	4	4	1	0	4	1	3	0	0	0	-10	GM	FG%	24-52	46.2%
31	Robbie Beran		16:42	3-6	2-4	0-0	0	2	2	4	1	8	2	2	0	2	0	0		3PT%	5-16	31.3%
34	Mylyjael Poteat		06:43	1-2	0-0	0-0	0	1	-1	1	0	2	0	0	0	0	-1	-11		FT%	10-14	71.4%
23	Tyler Nickel		28:31	2-4	1-2	6-7	0	2	2	1	5	11	1	0	1	0	0	-14	_	Dead	Ball Rebo	ounds: 2, 0
5	Patrick Wessler		03:57	0-1	0-1	0-0	0	0	0	1	0	0	0	0	0	1	0	-1				
13	Jaydon Young		03:40	0-0	0-0	0-0	0	1	1	0	0	0	1	0	0	0	0	0				
Tear	n						1	1	2			0		1								
Tota	ils			24-52	5-16	10-14	4	28	32	18	15	63	12	19	1	4	3	-23				
													-			-		ONE				

Technic	al Fouls	::NONE

Vake	Forest - 86		Re	cord: 9-	3 (1-0)													
				FG	3P	FT	Re	bou	nds	Fo	uls	ΤP	40	то	ет	Blo	cks	+/
NO.	Name		Min	M-A	M-A	M-A	OR	DR	TOT	PF	FD	11-	AS	10	31	BS	BA	+/
11	Andrew Carr	F	28:48	4-9	0-3	7-7	2	6	8	0	5	15	0	2	2	1	0	2
4	Efton Reid	С	19:49	5-9	1-1	2-2	2	6	8	4	1	13	2	1	2	0	1	10
0	Kevin Miller	G	31:16	4-14	0-1	6-6	0	2	2	2	5	14	2	3	1	0	1	18
2	Cameron Hildreth	G	30:06	5-12	2-2	2-2	0	2	2	4	2	14	1	0	1	0	0	18
23	Hunter Sallis	G	33:57	8-14	2-6	2-4	4	5	9	1	4	20	1	0	1	2	1	20
25	Zach Keller		20:11	1-3	0-1	0-0	0	1	1	1	1	2	2	0	2	0	1	13
20	Parker Friedrichsen		20:29	1-3	1-3	0-0	0	0	0	2	0	3	0	0	0	0	0	11
1	Marqus Marion		11:12	1-2	0-0	0-0	3	1	4	1	0	2	0	0	0	0	0	2
10	Abramo Canka		01:28	0-0	0-0	0-0	0	1	1	0	0	0	1	0	0	0	0	2
45	Vincent Ricchiuti		01:22	1-2	1-2	0-0	0	0	0	0	0	3	0	0	0	0	0	0
52	Will Underwood		01:22	0-0	0-0	0-0	0	0	0	0	0	0	0	0	0	0	0	0
Tean	n						0	2	2			0		1				
Tota	ls			30-68	7-19	19-21	11	26	37	15	18	86	9	7	9	3	4	23
													Τ.				A I/	~A

_	 		0.15

	VTECH	WAKE
Biggest lead	0 (1st 20:00)	28 (2 nd 15:01)
Best Scoring Run	5(2 nd 5:53)	11(2 nd 19:46)
Lead Changes		0
Times Tied		0
Time with Lead	00:00	38:21

oints from	VTECH	WAKE	I
urnovers	7	23	r
aint	30	36	r
econd Chance	0	18	
ast Breaks	5	0	
oneh	25	10	

Period by	Per	iod S	coring
	1st	2nd	TOT
VTECH	24	39	63
WAKE	44	42	86

GAME 14: FLORIDA STATE



Official Basketball Box Score - Final Virginia Tech at Florida State 01/06/24 Donald L. Tucker Center, Tallahasse 2023-24 Men's Basketball

Officials: Jamie Luckie, AJ Desai, Michael Roberts

/irgi	nia Tech - 74		Re	cord: 9	-5 (1-2)																
				FG	3P	FT	Re	bou	nds	Fo	uls	Ŧ	2	то	ОТ.	Blo	cks	+/-	Shooti	ng By Pe	riod
NO.	Name		Min	M-A	M-A	M-A	OR	DR	тот	PF	FD	IP	AS	10	31	BS	BA	+/-	1 st FG%	12-28	42.9%
23	Tyler Nickel	F	20:14	2-4	1-2	4-5	1	0	1	1	3	9	1	2	0	0	0	6	3PT%	5-14	35.7%
15	Lynn Kidd	С	25:17	1-5	0-0	0-0	3	5	8	4	1	2	3	3	0	1	1	-6	FT%	1-3	33.3%
0	Hunter Cattoor	G	37:42	6-8	5-6	2-2	1	4	5	1	3	19	1	2	1	0	0	-1	2 nd FG%	13-23	56.5%
3	Sean Pedulla	G	33:42	9-17	3-6	5-8	0	2	2	4	7	26	2	4	0	0	0	6	3PT%	6-9	66.7%
4	Mekhi Long	G	18:58	1-3	0-1	2-4	0	4	4	3	2	4	1	1	0	2	0	9	FT%	12-17	70.6%
31	Robbie Beran		25:14	1-3	0-2	0-0	0	3	3	4	2	2	0	2	0	1	0	-11	GM FG%	25-51	49.0%
2	MJ Collins		22:04	4-8	2-5	0-1	1	3	4	1	1	10	1	1	0	0	0	-11	3PT%	11-23	47.8%
10	Brandon Rechsteiner		06:18	0-1	0-1	0-0	0	0	0	1	0	0	0	1	1	0	0	-9	FT%	13-20	65.0%
34	Mylyjael Poteat		10:31	1-2	0-0	0-0	1	5	6	5	0	2	0	0	0	0	0	2	Dead	Ball Rebo	unds: 4, 0
Tear	n				•		0	2	2			0		0							
Tota	ls			25-51	11-23	13-20	7	28	35	24	19	74	9	16	2	4	1	-3			
													Te	echn	ical	Fou	ls::N	ONE			

.0110	la State - 77	_	ne	cord: 8-				_		_	_			_	_	_	_	_
				FG	3P	FT	Re	bou	ınds	Fo	uls	тр	AS	то	ςт	Blo	cks	+/
NO.	Name		Min	M-A	M-A	M-A	OR	DR	TOT	PF	FD		73		٠.	BS	BA	Τ,
2	Jamir Watkins	F	27:43	3-14	0-4	4-5	2	6	8	1	3	10	4	1	0	0	3	4
5	De'Ante Green	F	10:11	1-2	0-0	3-3	0	0	0	0	2	5	0	0	0	0	0	-5
11	Baba Miller	F	26:21	3-5	1-2	1-3	3	7	10	5	5	8	5	1	3	0	0	5
1	Jalen Warley	G	16:41	2-5	0-0	1-3	3	0	3	4	2	5	1	1	0	0	0	-4
22	Darin Green Jr.	G	31:28	4-7	2-4	0-0	0	1	1	2	0	10	2	1	3	0	0	6
3	Cameron Corhen		16:43	4-4	0-0	1-1	1	2	3	1	2	9	0	0	0	1	0	6
10	Taylor Bol Bowen		13:31	2-4	0-1	2-4	0	0	0	2	2	6	0	1	0	0	0	-1
23	Primo Spears		24:43	4-9	0-1	3-5	0	1	-1	2	5	11	2	3	1	0	0	0
0	Chandler Jackson		09:11	0-2	0-1	0-0	1	0	1	1	0	0	1	1	1	0	0	-4
20	Josh Nickelberry		09:31	0-2	0-2	2-2	0	0	0	0	1	2	0	0	0	0	0	-1
33	Jaylan Gainey		11:45	5-7	0-0	1-3	1	2	3	1	2	11	0	1	0	0	1	7
12	Tom House		02:12	0-0	0-0	0-0	0	0	0	0	0	0	0	0	0	0	0	2
Tear	n						0	2	2			0		0				
Tota	ls			28-61	3-15	18-29	11	21	32	19	24	77	15	10	8	1	4	3

Shooti	ng By Pe	eriod
1 st FG%	10-26	38.5%
3PT%	1-8	12.5%
FT%	6-7	85.7%
2 nd FG%	18-35	51.4%
3PT%	2-7	28.6%
FT%	12-22	54.5%
GM FG%	28-61	45.9%
3PT%	3-15	20.0%
FT%	18-29	62.1%
Dead	Ball Rebo	unds: 5, 1

Technical	Fouls::N	ONE

	VT	FSU							
n:			Points from	VT	FSU	Period	by P	eriod S	Scoring
Biggest lead	9 (2 ^{rid} 15:53)	10 (2 nd 2:19)	Turnovers	8	17		1st	2nd	TOT
Best Scoring Run	10(1st 5:55)	14(2 nd 8:33)	Paint	22	42				
Lead Changes		4	Second Chance	11	9	VT	30	44	74
Times Tied		6	Fast Breaks	2	4	FSU	27	50	77
Time with Lead	18:44	17:49	Bench	14	39	FSU	2/	50	//

GAME 15: CLEMSON



Official Basketball Box Score - Final Clemson at Virginia Tech 10/24 Cassell Coliseum, Blacksb 2023-24 Men's Basketball

Shooting By Pe st FG% 20-31 3PT% 9-14 FT% 4-5 nd FG% 11-26 3PT% 4-10 FT% 8-9 MFG% 31-57 3PT% 13-24 FT% 12-14

64.5% 64.3% 80% 42.3% 40.0% 88.9% 54.4% 54.2%

			FG	3P	FT	Re	bou	nds	Fo	uls		AS			Blo	cks	+/-	Shooti	ng By Pe	eriod
NO.	Name	Min	M-A	M-A	M-A	OR	DR	TOT	PF	FD	IP	AS	10	31	BS	BA	+/-	1st FG%	16-29	55.2%
4	Ian Schieffelin F	24:12	7-10	1-1	0-1	5	3	8	3	2	15	2	0	0	0	1	-11	3PT%	7-13	53.8%
21	Chauncey Wiggins F	22:02	5-7	2-4	0-0	1	2	3	0	0	12	0	0	0	1	0	-9	FT%	5-5	100%
24	PJ Hall F	30:00	4-13	3-8	0-0	1	3	4	3	3	11	0	1	0	1	1	-11	2 nd FG%	12-34	35.3%
1	Chase Hunter G	36:54	3-13	1-5	2-2	3	1	4	2	1	9	2	1	0	0	1	-10	3PT%	2-13	15.4%
11	Joseph Girard III	33:29	3-10	1-5	5-5	0	2	2	1	3	12	4	6	2	0	0	-14	FT%	2-3	66.7%
2	Dillon Hunter	20:40	2-4	1-3	0-0	0	0	0	0	0	5	2	0	1	0	1	-10	GM FG%	28-63	44.4%
10	RJ Godfrey	13:45	3-3	0-0	0-0	0	1	1	2	1	6	1	2	1	0	0	-5	3PT%	9-26	34.6%
33	Bas Leyte	03:45	0-0	0-0	0-0	0	0	0	3	0	0	0	0	0	1	0	-1	FT%	7-8	87.5%
0	Josh Beadle	15:13	1-3	0-0	0-0	0	3	3	0	0	2	2	1	0	0	1	-4	Dead	Ball Rebo	ounds: 0,
Tear	n			•	•	0	3	3			0		0							
Tota	ls		28-63	9-26	7-8	10	18	28	14	10	72	13	11	4	3	5	-15			
									_			Т	echr	nical	For	ls::N	ONE			

Virgi	nia Tech - 87		Re	cord: 10	1-5 (2-2)													
				FG	3P	FT	Re	bou	ınds	Fo	uls	TD	AS	то	ςт	Blo	cks	+/-
NO.	Name		Min	M-A	M-A	M-A	OR	DR	TOT	PF	FD				٥.	BS	BA	T /-
31	Robbie Beran	F	18:06	3-4	2-3	0-0	2	6	8	2	1	8	0	2	0	0	0	14
15	Lynn Kidd	С	23:23	3-6	0-0	0-0	0	2	2	2	0	6	1	0	1	2	0	1
0	Hunter Cattoor	G	13:52	0-0	0-0	0-0	0	0	0	1	0	0	1	1	1	0	0	8
2	MJ Collins	G	32:39	1-5	0-2	0-0	1	1	2	1	1	2	7	2	0	0	1	12
3	Sean Pedulla	G	34:33	9-16	6-10	8-8	0	4	4	0	6	32	7	2	4	0	1	12
4	Mekhi Long		20:29	4-9	0-1	0-0	3	4	7	1	0	8	0	2	0	2	1	5
34	Mylyjael Poteat		18:02	2-4	0-0	1-2	1	2	3	2	3	5	0	1	0	0	0	10
23	Tyler Nickel		27:59	8-11	5-7	3-4	0	4	4	1	3	24	1	1	1	1	0	12
10	Brandon Rechsteiner		05:27	1-2	0-1	0-0	0	1	1	0	0	2	0	0	0	0	0	3
13	Jaydon Young		05:30	0-0	0-0	0-0	0	1	-1	0	0	0	0	0	0	0	0	-2
Tear	n						2	1	3			0		0				
Tota	ls			31-57	13-24	12-14	9	26	35	10	14	87	17	11	7	5	3	15

Record: 11-4 (1-3)

						160	annic	ai Fu	uisivc
	Tigers	Hokies	Points from	Tiners	Hokies	Period by	. D		
Biggest lead	4 (1st 19:00)	15 (2 nd 0:42)	Turnovers	13	19	Period b		2nd	TOT
Best Scoring Run	7(2 nd 17:39)	8(1 st 14:48)	Paint	28	34	_			
Lead Changes		1	Second Chance	12	8	Tigers	44	28	72
Times Tied		1	Fast Breaks	2	6	Hokies	53	34	87
Time with I ead	05-06	36:57	Rench	13	39	HUKIES	33	34	07

GAME 16: MIAMI



Official Basketball Box Score - Final **Miami at Virginia Tech** 01/13/24 Cassell Colseum, Blacksburg, Vi 2023-24 Men's Basketball

Miam	i - 75	R	ecord: 12	2-4 (3-2)																
			FG	3P	FT	Re	ebou	ınds	Fo	uls	ΤP	40	то	ОТ.	Blo	cks	+/-		Shootir	ng By Pe	riod
NO.	Name	Min	M-A	M-A	M-A	OR	DR	TOT	PF	FD	IP	AS	10	31	BS	BA	+/-	1 st	FG%	12-34	35.3%
15	Norchad Omier	31:31	7-12	0-1	0-2	1	4	5	3	3	14	0	4	2	0	0	4		3PT%	3-15	20.0%
0	Matthew Cleveland (39:01	7-11	1-3	6-7	1	3	4	0	5	21	1	2	2	0	1	4		FT%	2-2	100%
4	Bensley Joseph (22:16	0-5	0-3	4-4	0	3	3	1	3	4	1	2	1	0	0	-9	2 nd	FG%	15-23	65.2%
5	Wooga Poplar (36:02	4-12	3-8	0-0	0	1	1	2	2	11	4	0	1	0	1	4		3PT%	6-10	60.0%
24	Nijel Pack (34:46	7-12	3-5	2-3	2	6	8	1	3	19	5	0	1	1	1	5		FT%	10-14	71.4%
23	AJ Casey	09:28	0-1	0-1	0-0	0	0	0	1	0	0	0	0	0	0	0	0	GM	FG%	27-57	47.4%
7	Kyshawn George	26:52	2-4	2-4	0-0	0	2	2	4	2	6	2	3	2	1	0	12		3PT%	9-25	36.0%
3	Christian Watson	00:02	0-0	0-0	0-0	0	0	0	0	0	0	0	0	0	0	0	0		FT%	12-16	75.0%
13	Jakai Robinson	00:02	0-0	0-0	0-0	0	0	0	0	0	0	0	0	0	0	0	0	_	Dead I	Ball Rebo	unds: 3, 1
Tear	n					0	1	-1			0		0		•						
Tota	ls		27-57	9-25	12-16	4	20	24	12	18	75	13	11	9	2	3	4				
			•									Te	echni	ical	Foul	s::N	ONE				

Virgir	nia Tech - 71		Red	cord: 10	-6 (2-3)														
				FG	3P	FT	Re	bou	nds	Fo	uls	TD	AS	то	ст	Blo	cks	+/-	lΓ
NO.	Name		Min	M-A	M-A	M-A	OR	DR	TOT	PF	FD	11-	AS	10	31	BS	BA	+/-	1
23	Tyler Nickel	F	37:17	2-10	2-8	0-0	0	1	1	2	1	6	4	2	1	0	0	-2	Н
31	Robbie Beran	F	24:58	3-7	2-5	0-0	2	3	5	5	1	8	0	1	1	0	1	2	Н
15	Lynn Kidd	С	24:30	8-8	0-0	0-0	1	3	4	4	1	16	2	0	1	0	0	-5	2
2	MJ Collins	G	34:17	1-6	1-5	3-4	1	6	7	1	2	6	1	1	0	0	0	1	Н
3	Sean Pedulla	G	38:30	13-23	5-13	2-2	3	7	10	3	6	33	4	6	1	0	1	-1	Ш
34	Mylyjael Poteat		15:03	1-2	0-0	0-0	1	2	3	1	0	2	0	0	0	2	0	-1	Ho
4	Mekhi Long		15:03	0-0	0-0	0-0	0	3	3	1	1	0	1	1	0	1	0	-6	Ш
10	Brandon Rechsteiner		03:56	0-0	0-0	0-0	0	0	0	1	0	0	0	2	0	0	0	-1	Ш
13	Jaydon Young		06:27	0-2	0-2	0-0	0	0	0	0	0	0	0	1	0	0	0	-7	١-
Tear	n						0	1	1			0		1					
Tota	ls			28-58	10-33	5-6	8	26	34	18	12	71	12	15	4	3	2	-4	l

Shooti	ng By Pe	eriod
1 st FG%	12-30	40.0%
3PT%	6-20	30.0%
FT%	0-0	0%
2 nd FG%	16-28	57.1%
3PT%	4-13	30.8%
FT%	5-6	83.3%
GM FG%	28-58	48.3%
3PT%	10-33	30.3%
FT%	5-6	83.3%
Dead	Ball Rebo	unds: 2, 1

	Canes	Hokies	Points from	^	Hokies				
Biggest lead	nd	et		Canes	nokies	Period by	y Per	iod S	coring
	7 (2 nd 16:26)	,	Turnovers	15	12		1st	2nd	TOT
Best Scoring Run	10(2 nd 19:37)	8(1 st 15:59)	Paint	36	32	-			
Lead Changes	10)	Second Chance	10	11	Canes	29	46	75
Times Tied	8		Fast Breaks	9	8	Hokies	30	41	71
Time with Lead	15:37	19:45	Bench	6	2	nokies	30	*1	/1

GAME 17: VIRGINIA



Virginia Tech at Virginia
7/24 John Paul Jones Arena Charlotter

Shooting By Period # FG% 10-30 33.3

FG% 10-30 33.3% 3PT% 4-10 40.0% FT% 1-2 50% 3PT% 0-4 0.0% FT% 10-14 71.4% 3M FG% 25-54 46.3% 3PT% 4-14 28.6% FT% 11-16 68.8%

27.3% 33.3% 100% 46.9% 38.9% 100% 21-54 11-30 38.9% 36.7%

33.39

	Virgini	a vs Vi	rgna	Lech	Men's	Bask	etbal	Comr	nonwe	ath Ci								
											Off	icials:	Bill Co	vingto	n, Jr., I	Brian O'Co	onnell, Ton	y Hender
10	7 (2-4)																	
	3P	FT	Re	bou	nds	Fo	uls	TP	•	то	СТ	Blo	cks	+/-		Shooti	ng By P	eriod
	M-A	M-A	OR	DR	TOT	PF	FD	IP	AS	10	31	BS	BA	+/-	1 st	FG%	6-22	27.39
	2-4	0-0	0	6	6	4	1	10	0	2	0	1	0	-3		3PT%	4-12	33.39
	0-0	0-0	0	2	2	0	0	2	2	1	0	0	0	-8		FT%	2-2	1009
)	2-5	0-0	0	4	4	4	3	12	3	1	2	0	0	-6	2 ^{ne}	FG%	15-32	46.99
	1-3	0-0	0	1	1	2	0	3	2	0	1	0	0	-3		3PT%	7-18	38.99
ò	4-9	2-2	1	5	6	2	2	18	5	7	0	0	2	-4		FT%	2-2	1009
	0-1	0-0	0	2	2	0	0	2	0	0	0	0	0	-3	GN	IFG%	21-54	38.99
	2-7	2-2	0	4	4	0	2	8	1	3	0	0	0	-6		3PT%	11-30	36.79
	0.0	0.0	3	2	5	2	3	2	1	1	Λ	0	0	-3		ETW.	4.4	100.00

				FG	3P	FT	Re	bou	nds	Fo	uls	TP	40	то	ст	Blo	cks	+/-	
NO.	Name		Min	M-A	M-A	M-A	OR	DR	TOT	PF	FD	11	АЗ	10	31	BS	BA	+/-	1
31	Robbie Beran	F	18:39	4-7	2-4	0-0	0	6	6	4	1	10	0	2	0	1	0	-3	
15	Lynn Kidd	С	16:13	1-3	0-0	0-0	0	2	2	0	0	2	2	1	0	0	0	-8	ı
0	Hunter Cattoor	G	38:23	5-10	2-5	0-0	0	4	4	4	3	12	3	1	2	0	0	-6	2
2	MJ Collins	G	33:59	1-3	1-3	0-0	0	1	1	2	0	3	2	0	1	0	0	-3	ı
3	Sean Pedulla	G	32:47	6-16	4-9	2-2	1	5	6	2	2	18	5	7	0	0	2	-4	ı
4	Mekhi Long		08:39	1-3	0-1	0-0	0	2	2	0	0	2	0	0	0	0	0	-3	d
23	Tyler Nickel		23:57	2-8	2-7	2-2	0	4	4	0	2	8	1	3	0	0	0	-6	ı
34	Mylyjael Poteat		20:10	1-3	0-0	0-0	3	2	5	2	3	2	1	1	0	0	0	-3	П
10	Brandon Rechsteiner		07:13	0-1	0-1	0-0	0	2	2	0	0	0	0	0	0	0	0	-4	-
Tean	n			-			0	0	0			0		0					
Tota	ls			21-54	11-30	4-4	4	28	32	14	11	57	14	15	3	1	2	-8	
													Te	echn	ical	Foul	s::N	ONE	
/irgin	ia - 65		Re	ord: 12	-5 (3-3)														

FG

Virgi	nia - 65		Re	cord: 12	-5 (3-3)												
				FG	3P	FT	Re	bou	ınds	Fo	uls	ΤP	AS	τ0	СТ	Blo	cks	. 1
NO.	Name		Min	M-A	M-A	M-A	OR	DR	TOT	PF	FD	IP	AS	10	31	BS	BA	+/-
22	Jordan Minor	F	26:29	5-8	0-0	6-8	2	3	5	3	4	16	2	1	2	0	1	4
2	Reece Beekman	G	37:48	6-13	2-3	2-3	0	4	4	0	3	16	4	4	4	0	0	3
4	Andrew Rohde	G	24:59	0-4	0-3	0-0	0	2	2	1	1	0	3	0	1	0	0	6
11	Isaac McKneely	G	34:21	3-8	0-2	2-2	0	2	2	1	1	8	3	1	1	0	0	7
13	Ryan Dunn	G	25:46	3-4	0-0	0-0	1	6	7	2	2	6	0	1	1	1	0	3
1	Dante Harris		16:57	2-5	0-2	1-3	0	2	2	3	2	5	5	0	1	1	0	5
0	Blake Buchanan		11:22	4-5	0-0	0-0	1	2	3	0	1	8	1	0	0	0	0	7
34	Jacob Groves		14:49	2-5	2-4	0-0	1	2	3	1	0	6	0	0	0	0	0	2
35	Leon Bond III		04:54	0-1	0-0	0-0	0	1	1	0	0	0	0	0	0	0	0	6
10	Taine Murray		02:34	0-1	0-0	0-0	0	0	0	0	0	0	0	0	0	0	0	-3
Tear	n						0	4	4			0		0				
Tota	ls			25-54	4-14	11-16	5	28	33	11	14	65	18	7	10	2	1	8
										•			Te	chn	ical	Foul	s::N	ONE

					Tecl	nnical	Fouls::	۷C
Points from	VAT	UVA	ĺ	Period	by P	eriod S	coring	ĺ
urnovers	6	6			1st	2nd	TOT	
Paint	20	36			40			
Second Chance	6	8		VAT	18	39	57	
ast Breaks	17	4		UVA	25	40	65	
Ponoh	12	10		UVA	25	40	65	

GAME 18: NC STATE



Official Basketball Box Score - Final
Virginia Tech at NC State 11/20/24 PNC Arena, I 2023-24 Men's Bask

Officials: Roger Ayers, Tommy Morrissey, Sean Hull

Shooting By Per 1st FG% 15-31 3PT% 2-7 FT% 0-0 2nd FG% 11-29 3PT% 4-11 FT% 20-24 GM FG% 26-60 3PT% 6-18 FT% 20-24

28.6% 0% 37.9% 36.4% 83.3% 43.3% 33.3% 83.3%

				FG	3P	FT	Re	bou	nds	Fo	uls					Blo	cks		Shooti	ng By Pe	riod
NO.	Name		Min	M-A	M-A	M-A					FD	TP	AS	то	ST	BS	BA	+/-	1st FG%	11-25	44.0%
31	Robbie Beran	F	24:44	3-4	1-1	4-4	0	3	3	3	2	11	0	1	2	1	0	7	3PT%	3-7	42.9%
15	Lynn Kidd	С	23:57	6-8	0-0	2-2	0	6	6	1	2	14	3	1	2	0	1	-2	FT%	8-9	88.9%
0	Hunter Cattoor	G	33:22	4-8	3-6	8-10	0	4	4	1	6	19	2	1	1	0	1	5	2 nd FG%	15-24	62.5%
2	MJ Collins	G	29:24	3-9	1-3	0-0	1	2	3	1	1	7	1	3	1	0	0	8	3PT%	6-12	50.0%
3	Sean Pedulla	G	36:11	5-10	1-3	2-3	0	2	2	3	5	13	9	7	0	0	1	8	FT%	15-19	78.9%
4	Mekhi Long		13:42	0-2	0-1	0-0	0	3	3	3	0	0	1	0	0	0	1	-2	GM FG%	26-49	53.1%
34	Mylyjael Poteat		15:04	1-2	0-0	6-8	1	1	2	2	4	8	0	0	1	0	0	8	3PT%	9-19	47.4%
10	Brandon Rechsteiner		02:24	0-0	0-0	0-0	0	1	1	0	0	0	0	4	0	0	0	-1	FT%	23-28	82.1%
23	Tyler Nickel		21:12	4-6	3-5	1-1	0	0	0	2	2	12	0	0	0	0	0	-1	Dead	Ball Rebo	unds: 4,
Tear	n		-	-		-	3	1	4			0		3							
Tota	ls			26-49	9-19	23-28	5	23	28	16	22	84	16	20	7	1	4	6			

			_			_											_	$\overline{}$
				FG	3P	FT	Re	bou	ınds	Fo	uls	тр	۸C	то	ςт	Blo	cks	+/-
NO.	Name		Min	M-A	M-A	M-A	OR	DR	TOT	PF	FD		73	.0	٥.	BS	BA	T/-
30	D.J. Burns Jr.	Ŧ	17:24	3-8	0-0	2-2	1	3	4	4	1	8	3	3	2	1	0	-8
0	DJ Horne	G	34:16	6-13	3-6	1-2	0	0	0	1	1	16	3	4	3	0	1	0
1	Jayden Taylor	G	29:49	4-12	0-4	7-8	0	5	5	5	4	15	1	2	3	0	0	-10
11	Dennis Parker, Jr.	G	17:21	1-3	0-1	1-2	2	0	2	1	1	3	1	0	0	0	0	-5
14	Casey Morsell	G	38:15	4-7	2-3	9-10	3	0	3	3	6	19	2	2	3	1	0	-3
23	Mohamed Diarra		21:19	3-6	0-1	0-0	3	5	8	5	3	6	0	2	1	0	0	1
34	Ben Middlebrooks		10:39	1-5	0-0	0-0	2	1	3	3	0	2	0	3	1	2	0	-4
12	Michael O'Connell		25:35	3-5	0-2	0-0	2	1	3	0	0	6	5	1	1	0	0	1
2	Kam Woods		03:33	0-0	0-0	0-0	0	0	0	0	0	0	0	0	0	0	0	-3
10	Breon Pass		01:50	1-1	1-1	0-0	0	0	0	0	0	3	0	0	0	0	0	1
Tear	n					•	0	4	4			0		1				
Tota	ls			26-60	6-18	20-24	13	19	32	22	16	78	15	18	14	4	1	-6

6-18	20-24	13	19	32	22	16	78	15	18	14	4	1	-6
								Т	echn	ical	Foul	s::N	IONE
Points	from		VT	S	Т	Pe	rio	d by I	Perio	d S	corin	q	
Turno	vers		22	2	5		П	1st	2nd	t	TOT	٦	
Paint			32	3	2	v	_	33	51		84	1	
Secon	d Char	nce	5	1	8	ľ	'	33	51		84		
Fast E	reaks		18	2	0	S		32	46	Т	78	7	
Rench	_		20	1	7	9	١	32	46		78		

GAME 19: BOSTON COLLEGE

VAT UVA

4 (1st 18:34) 13 (2nd 16:25)

Best Scoring Run 8(2nd 13:34) 9(2nd 16:25)



Biggest lead

Lead Changes Times Tied

Official Basketball Box Score - Final
Boston College at Virginia Tech

Shooting By Pe st FG% 17-28 3PT% 6-12 FT% 4-4 and FG% 9-25 3PT% 2-10 FT% 12-12 iM FG% 26-53 3PT% 8-22 FT% 16-16

60.7% 50.0% 100% 36.0% 20.0% 100% 49.1% 36.4% 100.0%

	ii oonege 71			ora. II																	
				FG	3P	FT	Re	bou	nds	Fo	uls	ТР	AS	то.	от	Blo	cks	+/-	Shoot	ing By Pe	riod
NO.	Name	- 10	Min	M-A	M-A	M-A	OR	DR	TOT	PF	FD	11-	AS	10	31	BS	BA	+/-	1st FG%	14-31	45.2%
10	Prince Aligbe	F 2	22:40	4-4	1-1	0-0	0	2	2	0	0	9	2	0	0	0	0	-7	3PT%	3-9	33.3%
12	Quinten Post	F 2	27:19	7-10	1-2	0-1	1	6	7	3	2	15	0	4	3	2	1	3	FT%	2-3	66.7%
21	Devin McGlockton	F 3	34:56	9-13	1-1	0-1	5	5	10	3	3	19	0	2	1	0	0	0	2 nd FG%	16-29	55.2%
00	Chas Kelley III	G 2	22:19	0-1	0-1	2-2	0	1	1	0	1	2	2	3	0	0	0	-4	3PT%	3-9	33.3%
3	Jaeden Zackery	G 3	36:01	3-8	0-1	0-0	2	2	4	3	3	6	7	3	1	0	1	-1	FT%	3-6	50%
15	Claudell Harris Jr.	2	25:29	5-16	3-9	1-2	0	4	4	1	2	14	2	2	1	0	2	-5	GM FG%	30-60	50.0%
45	Mason Madsen	1	3:05	0-2	0-1	0-0	0	1	1	0	0	0	0	0	0	0	0	-6	3PT%	6-18	33.3%
2	Armani Mighty	1	0:21	2-3	0-0	2-3	2	0	2	2	2	6	1	1	1	0	0	-3	FT%	5-9	55.6%
13	Donald Hand Jr.	0	7:50	0-3	0-2	0-0	0	1	1	1	1	0	0	0	0	0	0	-2	Dead	Ball Rebo	unds: 3,
Tear	n					•	3	0	3			0		0							
Tota	ls			30-60	6-18	5-9	13	22	35	13	14	71	14	15	7	2	4	-5			
													Т	echr	nical	Fou	ls::N	ONE			

				FG	3P	FT	Re	hou	nds	Fο	uls					Blo	rke	
NO.	Name		Min	M-A	M-A	M-A		DR	TOT			TP	AS	то	ST	BS	BA	+/
31	Robbie Beran	F	34:28	3-5	1-2	2-2	1	1	2	3	1	9	2	1	1	0	0	3
15	Lynn Kidd	С	24:59	4-9	0-0	2-2	0	5	5	2	2	10	0	1	2	1	0	1
0	Hunter Cattoor	G	35:32	4-6	3-5	6-6	0	3	3	1	5	17	3	2	3	1	0	1
2	MJ Collins	G	33:10	5-12	1-6	0-0	0	1	1	0	1	11	3	1	1	0	0	6
3	Sean Pedulla	G	36:48	5-13	2-7	4-4	0	6	6	5	3	16	4	6	1	1	1	4
34	Mylyjael Poteat		14:55	3-4	0-0	2-2	3	1	4	2	1	8	1	0	0	1	0	4
23	Tyler Nickel		20:08	2-4	1-2	0-0	0	0	0	1	0	5	3	0	0	0	1	6
Tean	n						1	0	1			0		0				
Tota	ls			26-53	8-22	16-16	5	17	22	14	13	76	16	11	8	4	2	5
													Te	chn	ical	Foul	s::N	n

	Eagles	Hokies	P
Biggest lead	3 (1 st 17:30)	13 (1st 3:25)	T
Best Scoring Run	5(1st 17:30)	8(1st 3:25)	Р
Lead Changes	- 2	2	S
Times Tied		3	Fa
Time with Lead	01:53	35:37	В

Points from	Eagles	Hokies	Period by	/ Per	iod S	coring
urnovers	10	19		1st	2nd	TOT
Paint	44	28		33	38	74
Second Chance	11	4	Eagles	33	38	71
ast Breaks	4	6	Hokies	44	32	76
Bench	20	13	nokies	44	32	10

GAME 20: GEORGIA TECH

14 (2nd 2:21) 6 (1st 17:23)

Best Scoring Run 8(1st 15:04) 8(2nd 1:37)

19:46



Biggest lead

Lead Changes

Biggest lead

Lead Changes Times Tied
Time with Lead

Official Basketball Box Score - Final Georgia Tech at Virginia Tech

Shooting By Period

1st FG% 17-33 51.5%
3PT% 5-14 35.7%
FT% 5-5 100%
2nd FG% 15-25 60.0%
3PT% 7-13 53.8%
FT% 10-12 83.3%
GM FG% 32-58 55.2%
3PT% 12-27 44.4%
FF% 15-17 88.2%
Deat Blackbourter 1.

seorg	gia Tech - 67		He	cord: 9-			-			-		_	_			ъ.	_	_			
				FG	3P	FT			nds			TP	AS	то	ST		cks	+/-		ng By Pe	
NO.	Name		Min	M-A	M-A	M-A	OR	DR	TOT	PF	FD		70	.0	٥.	BS	BA	T/-	1st FG%	10-34	29.4%
11	Baye Ndongo	F	28:39	7-13	0-0	2-5	5	4	9	2	4	16	0	1	0	2	0	-13	3PT%	5-13	38.5%
23	Ibrahima Sacko	F	06:38	0-0	0-0	0-0	0	0	0	0	0	0	0	0	0	0	0	-10	FT%	3-5	60%
2	Naithan George	G	32:13	3-10	1-2	0-0	2	0	2	1	1	7	8	1	0	0	0	-10	2 nd FG%	15-32	46.9%
13	Miles Kelly	G	26:10	4-9	1-3	2-2	0	3	3	2	4	11	1	0	1	1	0	-13	3PT%	3-9	33.3%
14	Kowacie Reeves Jr.	G	25:13	2-10	2-6	0-0	0	0	0	0	1	6	1	1	0	0	1	-25	FT%	6-9	66.7%
1	Kyle Sturdivant		17:48	3-10	1-4	2-2	1	2	3	2	1	9	3	1	1	0	0	-13	GM FG%	25-66	37.9%
3	Dallan "Deebo" Coleman		10:52	1-4	1-3	0-0	0	4	4	2	1	3	0	0	0	0	1	-3	3PT%	8-22	36.4%
5	Tafara Gapare		11:05	0-2	0-1	0-0	0	0	0	0	1	0	0	0	0	0	0	-14	FT%	9-14	64.3%
12	Tyzhaun Claude		23:33	3-3	0-0	2-3	3	0	3	4	3	8	0	1	0	2	0	-7	Dead	Ball Rebo	unds: 3,
24	Amaree Abram		06:46	0-1	0-0	1-2	0	0	0	0	1	1	0	0	0	0	0	-14			
4	Carter Murphy		11:03	2-4	2-3	0-0	0	1	1	3	0	6	1	0	0	0	1	2			
Tear	n						2	4	6			0		0							
Tota	ls			25-66	8-22	9-14	13	18	31	16	17	67	14	5	2	5	3	-24			
												Tech	nica	l Fo	uls:(Claud	de 2 ⁿ	d1:32			

												CIII	iicai	· ou	13.0	iauu		1.02
Virgi	nia Tech - 91		Re	cord: 13	3-7 (5-4)													
				FG	3P	FT	Re	bοι	ınds	Fo	uls	70	AS	τ0	СТ	Blo	cks	+/-
NO.	Name		Min	M-A	M-A	M-A	OR	DR	TOT	PF	FD	IP	AS	10	31	BS	BA	+/-
31	Robbie Beran	F	26:27	4-7	1-3	5-6	1	8	9	3	3	14	2	1	0	0	0	20
15	Lynn Kidd	С	15:32	7-9	0-0	4-4	3	1	4	4	3	18	1	1	0	0	1	4
0	Hunter Cattoor	G	38:07	4-7	3-6	0-1	0	4	4	3	3	11	5	1	1	0	0	21
2	MJ Collins	G	33:39	3-9	1-4	0-0	0	3	3	1	0	7	4	2	1	0	1	20
3	Sean Pedulla	G	35:25	3-8	3-6	0-0	0	2	2	1	3	9	5	1	0	0	0	18
34	Mylyjael Poteat		23:17	6-9	0-0	6-6	1	5	6	2	3	18	1	1	0	2	3	15
23	Tyler Nickel		22:07	4-7	3-6	0-0	1	2	3	2	0	11	3	0	0	1	0	6
10	Brandon Rechsteiner		01:32	0-1	0-1	0-0	0	0	0	0	0	0	0	0	0	0	0	3
13	Jaydon Young		01:32	0-0	0-0	0-0	0	1	1	1	0	0	1	0	0	0	0	3
5	Patrick Wessler		01:11	0-0	0-0	0-0	0	0	0	0	0	0	0	0	0	0	0	5
11	John Camden		01:11	1-1	1-1	0-0	0	1	1	0	0	3	1	0	0	0	0	5
Tear	n		•	•	•	•	2	2	4			0		0				
Tota	ls			32-58	12-27	15-17	8	29	37	17	15	91	23	7	2	3	5	24

GT Hokies 3 (1st 17:36) 24 (2nd 0:27)

36:42 Bench

Best Scoring Run 7(2nd 10:58) 11(2nd 4:34)

Time with Lead 00:44

	1-1	0-0	0	1	1	0	0	3	1	0	0	0	0	5
			2	2	4			0		0				
	12-27	15-17	8	29	37	17	15	91	23	7	2	3	5	24
									Τe	chn	ical F	oul	s::N	ONE
ı			_		1									
l	Points	from		GT	Hol	cles	P	erio	d by	Per	iod S	1006	ing	
l	Turnov	/ers		10	4	1	ΙF			1st	2nd	T	TC	
I	Paint		П	30	3	6	۱ħ					١,		
I	Secon	d Chanc	ce	14	9	9		GT	1	28	39	1 6	37	
I	Fast B	reaks		4	()	Г	Hoki		44	47		91	
	Bench			27	3	2	Ľ	HUKI	ยร	44	+	Ľ	71	

42

GAME 21: DUKE



Official Basketball Box Score - Final **Duke at Virginia Tech** 01/29/24 Cassel Colseum, Blacksburg, Va. 2023-24 Men's Basketball

51.7% 55.6% 0% 59.3% 50.0% 60% 55.4% 60.0%

Shooting By Period

Shooting By Pe st FG% 15-29 3PT% 5-9 FT% 0-0 nd FG% 16-27 3PT% 4-8 FT% 6-10 M FG% 31-56 3PT% 9-17 FT% 6-10

Duke	- 77		Red	cord: 16	-4 (7-2))												
				FG	3P	FT	Re	bou	ınds	Fo	uls	TP	40	то	ст	Blo	cks	+/-
NO.	Name		Min	M-A	M-A	M-A	OR	DR	TOT	PF	FD	11-	АЗ	10	31	BS	BA	+/-
25	Mark Mitchell	F	31:07	4-6	0-0	0-0	2	6	8	2	1	8	1	6	0	2	1	7
30	Kyle Filipowski	С	30:38	6-9	0-1	2-5	1	7	8	4	4	14	2	3	1	0	0	3
0	Jared McCain	G	38:28	3-10	1-6	2-2	1	9	10	2	1	9	3	0	0	0	1	7
1	Caleb Foster	G	14:50	3-6	2-2	0-0	0	0	0	2	1	8	2	1	0	0	0	3
5	Tyrese Proctor	G	37:37	5-8	2-3	0-0	0	3	3	1	0	12	5	2	0	0	0	8
3	Jeremy Roach		29:05	5-11	4-5	2-2	0	0	0	3	1	16	4	2	0	0	1	12
15	Ryan Young		14:30	5-6	0-0	0-1	3	2	5	4	2	10	2	0	0	1	0	9
13	Sean Stewart		03:45	0-0	0-0	0-0	1	0	1	0	0	0	0	0	0	0	0	1
Tear	n						2	1	3			0		0				
Tota	ls			31-56	9-17	6-10	10	28	38	18	10	77	19	14	1	3	3	10
													Te	echn	ical	Foul	s::N	ONE

Virgi	nia Tech - 67	Re	cord: 13	8-8 (5-5)																
			FG	3P	FT	Re	bou	ınds	Fo	uls	TD	AS	то.	от.	Blo	cks	.,		Shootii	ng By Pe	riod
NO.	Name	Min	M-A	M-A	M-A	OR	DR	TOT	PF	FD	IP	AS	10	31	BS	BA	+/-	15	t FG%	11-26	42.3
31	Robbie Beran F	31:34	3-7	1-5	0-0	0	2	2	3	1	7	3	0	1	1	1	-8		3PT%	3-11	27.3
15	Lynn Kidd C	22:50	5-9	0-0	2-2	0	4	4	2	2	12	1	0	0	1	0	1		FT%	4-4	100
0	Hunter Cattoor G	39:28	5-8	2-4	3-3	0	0	0	1	4	15	0	0	1	0	0	-11	2	nd FG%	15-32	46.9
2	MJ Collins G	33:57	7-13	3-6	0-0	0	2	2	0	1	17	3	1	0	1	0	-3		3PT%	3-11	27.3
3	Sean Pedulla G	38:28	4-15	0-6	4-5	0	3	3	2	7	12	6	1	1	0	0	-10		FT%	5-8	62.5
23	Tyler Nickel	16:33	0-1	0-1	0-0	0	2	2	0	0	0	1	0	1	0	0	-8	G	M FG%	26-58	44.8
34	Mylyjael Poteat	17:10	2-5	0-0	0-2	3	3	6	2	3	4	1	2	0	0	2	-11		3PT%	6-22	27.3
Tea	n		-			1	0	-1			0		0		•				FT%	9-12	75.0

Totals		2	26-58	6-22	9-12	4	16	20	10	18	67	15	4	4 3	3	-10
												To	echni	cal Fo	uls::N	ONE
	Devils	Hokies	s	Points	from		De	vile l	Hokie		D		D-	-:	coring	ſ
Biggest lead	14 (2 nd 1:21)	5 (1 st 15:	4-ml H	Turno			-	7	11	Ĭ	Per	10a t	1st	2nd	TOT	ŀ
Best Scoring Run	12(1st 9:42)	8(1st 0:5	i8)	Paint			4	2	36	1	H	_				
Lead Changes	1	I		Secon	d Cha	nce	- 1	5	8	٦	De	evils	35	42	77	
Times Tied	()		Fast B	reaks		,	5	2		ш,	kies	29	38	67	
Time with Lead	32:58	06:05		Bench			2	6	4	╝	no	ries	29	36	5	

GAME 22: MIAMI



Official Basketball Box Score - Final Virginia Tech at Miami (FL) 2203/24 Watsco Center, Coral Gables, Fla. 2023-24 Men's Basketball

Game Time: 12:00 PM Game Duration: 2:04 Attendance: 7,234

Officials: Raymie Styons, A.J. Desai, Sean Hull

/irgir	nia Tech - 74		Re	cord: 13	-9 (5-6)													
				FG	3P	FT	Re	bou	nds	Fo	uls	ΤP	40	то	ет	Blo	cks	
NO.	Name		Min	M-A	M-A	M-A	OR	DR	TOT	PF	FD	11-	AS	10	31	BS	BA	+/
31	Robbie Beran	F	29:33	4-5	1-2	1-2	2	1	3	2	2	10	3	0	0	1	0	4
15	Lynn Kidd	С	23:36	3-5	0-0	0-0	1	10	11	3	0	6	1	2	1	1	1	1
0	Hunter Cattoor	G	37:21	6-13	5-11	2-3	1	0	1	4	5	19	3	0	0	0	0	-7
2	MJ Collins	G	33:24	0-5	0-3	0-0	0	3	3	1	0	0	3	0	1	0	0	
3	Sean Pedulla	G	35:41	8-18	3-10	2-6	2	3	5	4	4	21	5	7	1	0	0	-1
34	Mylyjael Poteat		15:09	3-4	0-0	2-3	0	1	1	4	2	8	0	1	2	0	1	-
23	Tyler Nickel		23:16	4-8	2-4	0-0	1	1	2	4	1	10	0	1	2	0	1	-1
13	Jaydon Young		01:58	0-0	0-0	0-0	0	0	0	0	0	0	0	0	0	0	0	-
Tean	n				•		0	2	2			0		0				
Tota	ls			28-58	11-30	7-14	7	21	28	22	14	74	15	11	7	2	3	-5
							•			•			Te	chn	ical	Foul	s::N	AC

3	+/-		Shooti	ng By Pe	eriod
ı	+/-	1 st	FG%	14-30	46.7%
	-8		3PT%	5-14	35.7%
	1		FT%	2-4	50%
	-7	2 nd	FG%	14-28	50.0%
	-4		3PT%	6-16	37.5%
	-6		FT%	5-10	50%
	-7	GM	FG%	28-58	48.3%
	-6		3PT%	11-30	36.7%
	-3		FT%	7-14	50.0%
-	-8				
V			Dead	Ball Rebo	ounds: 3, (
V(-8 ONE		Dead Shooti		ounds: 3, (
V(-8 ONE +/-		Dead	Ball Rebo	eriod 34.6%
V(-8 ONE +/-		Shooti FG% 3PT%	ng By Pe 9-26 3-7	eriod 34.6% 42.9%
V(-8 ONE +/- 17 3	1 st	Shooti FG% 3PT% FT%	ng By Pe 9-26 3-7 5-6	eriod 34.6% 42.9% 83.3%
V(+/- 17 3 13	1 st	Shooti FG% 3PT% FT%	ng By Pe 9-26 3-7 5-6	eriod 34.6% 42.9% 83.3%
V(+/- 17 3 13	1 st	Shooti FG% 3PT% FT%	ng By Pe 9-26 3-7 5-6	eriod 34.6% 42.9% 83.3% 55.6%
V(+/- 17 3 13 10 -2	1 st	Shooti FG% 3PT% FT% FG% 3PT%	ng By Pe 9-26 3-7 5-6 15-27 4-9	ariod 34.6% 42.9% 83.3% 55.6%
V(+/- 17 3 13 10 -2 8	1 st 2 nd	Shooti FG% 3PT% FT% FG% 3PT% FT%	ng By Pe 9-26 3-7 5-6 15-27 4-9 22-23	ariod 34.6% 42.9% 83.3% 55.6% 44.4% 95.7%
V(+/- 17 3 13 10 -2 8 2	1 st 2 nd	Shooti FG% 3PT% FT% FG% 3PT% FT%	ng By Pe 9-26 3-7 5-6 15-27 4-9 22-23	eriod 34.6% 42.9% 83.3% 55.6% 44.4% 95.7% 45.3%
V(+/- 17 3 13 10 -2 8	1 st 2 nd	Shooti FG% 3PT% FT% 3PT% FT% FG% 3PT%	9-26 3-7 5-6 15-27 4-9 22-23 24-53	eriod 34.6% 42.9% 83.3% 55.6% 44.4% 95.7% 45.3% 43.8%

Miam	i (FL) - 82		Re	cord: 15	-7 (6-5)												
				FG	3P	FT	Re	bou	nds	Fo	uls	ΤP	40	то	ет	Blo	cks	+/-
NO.	Name		Min	M-A	M-A	M-A	OR	DR	TOT	PF	FD		73		٥.	BS	BA	T/-
15	Norchad Omier	F	26:17	5-7	0-0	6-6	0	7	7	5	4	16	1	3	1	1	0	17
0	Matthew Cleveland	G	32:44	4-9	1-2	6-6	5	8	13	3	4	15	0	3	0	0	0	3
5	Wooga Poplar	G	34:05	1-5	1-2	4-4	1	3	4	1	2	7	2	0	1	0	0	13
7	Kyshawn George	G	34:03	5-8	2-2	4-5	2	3	5	1	3	16	2	2	4	1	1	10
24	Nijel Pack	G	35:08	4-15	1-5	5-6	0	1	1	1	5	14	2	2	1	0	1	-2
4	Bensley Joseph		21:31	5-7	2-4	2-2	1	1	2	2	2	14	1	0	0	1	0	8
10	Paul Djobet		03:44	0-2	0-1	0-0	0	0	0	0	1	0	0	0	0	0	0	2
1	Michael Nwoko		05:10	0-0	0-0	0-0	0	0	0	1	1	0	0	0	0	0	0	-2
23	AJ Casey		07:18	0-0	0-0	0-0	0	1	1	0	0	0	0	1	0	0	0	-9
Tear	n			•			1	2	3			0		0				
Tota	ils			24-53	7-16	27-29	10	26	36	14	22	82	8	11	7	3	2	8
													Te	chn	ical	Foul	s::N	ONE

								ecnni	cai rouis
	VaT	MIA	Points from	VaT	MIA				
Biggest lead	10 (1st 0:37)	9 (2 nd 0:49)	Turnovers	13	14	Period	1st	2nd	Scoring TOT
Best Scoring Run	11(1st 0:37)	9(2 nd 6:47)		32	26	-			
Lead Changes	8	3	Second Chance	10	16	VaT	35	39	74
Times Tied		5	Fast Breaks	3	9	MIA	26	56	82
Time with Lead	21:09	16:17	Bench	18	14	IVIIA	20	30	02

GAME 23: NOTRE DAME



Official Basketball Box Score - Final Virginia Tech at Notre Dame

Shooting By Pe st FG% 14-31 3PT% 3-12 FT% 4-4 and FG% 13-24 3PT% 4-8 FT% 9-13 iM FG% 27-55 3PT% 7-20 FT% 13-17 Dead Ball Rebo

45.2% 25.0% 100% 54.2% 50.0% 69.2% 49.1% 35.0% 76.5%

riigi	nia Tech - 66		ne	cord: 13			_			-						ъ.				01	n . n .	
				FG	3P	FT	He	pou	nds	Fo	uls	TP	AS	TΩ	ST	BIC	cks	+/-		Snooti	ng By Pe	erioa
NO.	Name		Min	M-A	M-A	M-A	OR	DR	TOT	PF	FD		~~		٠.	BS	BA	•,	1 st	FG%	15-26	57.7%
31	Robbie Beran	F	32:21	3-6	1-2	1-2	1	12	13	4	3	8	1	1	0	0	0	7		3PT%	6-11	54.5%
15	Lynn Kidd	C	15:32	1-3	0-0	0-0	1	0	-1	3	1	2	0	0	0	0	0	-6		FT%	3-5	60%
0	Hunter Cattoor	G	35:07	7-16	4-11	0-0	0	2	2	1	2	18	2	1	1	0	0	-7	2 ^{no}	FG%	10-31	32.3%
2	MJ Collins	G	35:34	1-6	0-4	0-0	1	2	3	2	1	2	5	1	0	0	0	-13		3PT%	2-13	15.4%
3	Sean Pedulla	G	33:47	4-12	1-2	4-5	0	2	2	2	4	13	3	6	2	0	0	-3		FT%	5-6	83.3%
34	Mylyjael Poteat		18:32	6-8	0-0	2-3	3	2	5	2	2	14	1	2	0	0	0	-8	GN	IFG%	25-57	43.9%
23	Tyler Nickel		20:46	3-5	2-4	1-1	0	1	1	2	1	9	1	0	0	0	0	-4		3PT%	8-24	33.3%
13	Jaydon Young		02:08	0-0	0-0	0-0	0	0	0	0	0	0	0	0	0	0	0	-1		FT%	8-11	72.7%
10	Brandon Rechsteiner		06:13	0-1	0-1	0-0	0	0	0	0	0	0	0	0	0	0	0	-5		Dead	Ball Rebo	unds: 2, 0
Tear	n						1	0	1			0		0								
Tota	ls			25-57	8-24	8-11	7	21	28	16	14	66	13	11	3	0	0	-8				
													Т	echr	ical	Fou	ls::N	ONE				

				FG	3P	FT	Re	hou	nds	Fο	uls					Blo	rke	
NO.	Name		Min	M-A	M-A	M-A	OR		тот		FD	TP	AS	то	ST	BS	BA	+/
0	Carey Booth	F	24:26	3-5	0-2	2-2	0	2	2	0	1	8	1	0	0	0	0	14
13	Tae Davis	F	25:04	1-4	0-0	1-2	1	2	3	3	1	3	1	1	1	0	0	-6
14	Kebba Njie	F	25:19	4-7	0-0	3-3	3	3	6	3	5	11	1	2	0	0	0	9
3	Markus Burton	G	35:17	6-18	0-5	4-4	0	4	4	3	5	16	8	1	6	0	0	3
11	Braeden Shrewsberry	G	32:33	4-7	4-6	0-0	0	5	5	0	0	12	0	1	1	0	0	2
1	Julian Roper II		18:37	3-4	1-2	0-2	1	4	5	1	2	7	1	1	0	0	0	3
25	Matt Zona		10:11	2-3	1-2	0-0	2	0	2	2	0	5	0	0	0	0	0	7
20	J.R. Konieczny		11:15	2-5	0-2	0-0	0	1	1	0	0	4	0	0	0	0	0	-
2	Logan Imes		17:18	2-2	1-1	3-4	0	3	3	2	2	8	2	1	0	0	0	9
Tear	n						1	2	3			0		1				
Tota	ls			27-55	7-20	13-17	8	26	34	14	16	74	14	8	8	0	0	٤

							To	echnic	al Fouls:	::NC
	VT	ND	Points from	VT	ND	Perio	nd by F	Period	Scoring	1
Biggest lead	9 (1 st 1:58)	11 (2 nd 2:16)	Turnovers	5	12		1st	2nd	TOT	i
Best Scoring Run	11(1 st 1:58)	14(2 nd 17:33)	Paint	32	32	T	_			ł
Lead Changes		5	Second Chance	10	7	VT	39	27	66	
Times Tied		6	Fast Breaks	8	11	ND	35	39	74	1
Time with Lead	13:34	20:54	Bench	23	24	ND	35	39	/4	

GAME 24: FLORIDA STATE



Official Basketball Box Score - Final Florida State at Virginia Tech

lorio	da State - 75		Re	cord: 13	-11 (7-	6)															
				FG	3P	FT Rebounds		Fo	uls	7	AS	τ0	СТ	Blo	cks	+/-	Shooti	ng By Pe	riod		
NO.	Name		Min	M-A	M-A	M-A	OR	DR	тот	PF	FD	IP	AS	10	51	BS	BA	+/-	1st FG%	14-23	60.99
2	Jamir Watkins	F	30:02	7-9	3-3	9-11	2	4	6	4	7	26	4	3	2	3	0	-3	3PT%	4-8	50.09
5	De'Ante Green	F	08:15	1-2	0-0	0-0	0	2	2	1	0	2	0	1	0	1	0	1	FT%	7-11	63.69
11	Baba Miller	F	30:09	3-6	1-3	2-5	2	1	3	4	3	9	1	1	0	0	0	-6	2 nd FG%	10-22	45.59
1	Jalen Warley	G	21:39	0-3	0-0	2-4	0	1	1	4	3	2	2	0	3	0	1	-4	3PT%	4-10	40.09
22	Darin Green Jr.	G	26:26	4-8	3-6	3-3	0	2	2	4	2	14	1	1	1	0	0	-1	FT%	12-18	66.7
3	Cameron Corhen		23:12	4-5	0-0	0-1	1	1	2	2	2	8	1	2	1	0	0	-8	GM FG%	24-45	53.39
10	Taylor Bol Bowen		09:51	1-2	0-1	0-0	1	1	2	0	0	2	0	0	0	0	0	-2	3PT%	8-18	44.49
23	Primo Spears		19:49	2-6	1-4	1-2	0	2	2	5	2	6	2	3	2	0	0	-5	FT%	19-29	65.59
20	Josh Nickelberry		06:50	0-1	0-1	2-2	0	0	0	0	1	2	0	0	1	0	0	-5	Dead	Ball Rebo	unds: 3.
0	Chandler Jackson		15:14	1-2	0-0	0-0	0	1	1	1	0	2	2	0	0	0	0	-6			
33	Jaylan Gainey		08:33	1-1	0-0	0-1	0	1	1	1	1	2	0	1	0	0	0	-1			
Team							0	1	1			0		1							
Tota	ıls			24-45	8-18	19-29	6	17	23	26	21	75	13	13	10	4	1	-8			

		3P	FT	Re	bou	nds	Fo	uls		AS		~=	Blo	cks	Ε.			
NO.	Name		Min	M-A	M-A	M-A	OR	DR	тот	PF	FD	TP	AS	10	SI	BS	BA	+/
31	Robbie Beran	F	13:53	1-4	0-2	0-0	1	3	4	4	1	2	0	0	0	1	1	1
15	Lynn Kidd	С	28:40	4-9	0-0	4-6	6	9	15	0	6	12	1	1	0	0	1	4
0	Hunter Cattoor	G	38:36	6-12	4-6	4-4	1	3	4	1	5	20	3	0	0	0	2	2
2	MJ Collins	G	25:16	1-5	1-3	4-4	0	2	2	4	2	7	2	3	2	0	0	1
3	Sean Pedulla	G	29:30	2-9	1-3	14-16	2	2	4	4	11	19	4	4	1	0	0	1
34	Mylyjael Poteat		10:27	0-1	0-0	0-0	0	0	0	0	0	0	0	0	1	0	0	5
23	Tyler Nickel		29:12	6-9	3-4	0-0	1	2	3	2	0	15	0	1	2	0	0	8
13	Jaydon Young		11:43	1-2	1-2	0-0	0	1	1	1	0	3	0	0	0	0	0	2
10	Brandon Rechsteiner		08:47	1-2	1-2	0-0	0	0	0	3	0	3	2	1	0	0	0	
11	John Camden		03:56	0-1	0-1	2-2	0	0	0	2	1	2	0	1	0	0	0	-3
Tear	n						2	0	2			0		0				
Tota	ls			22-54	11-23	28-32	13	22	35	21	26	83	12	11	6	1	4	8

	Noles	Hokies	I=						
Biggest lead	4 (48t 47.04)	44 (ond 4 44)		Noles	Hokies	Period by	/ Per	iod S	coring
	,	11 (2 nd 1:11)	Turnovers	7	23		1st	2nd	TOT
Best Scoring Run	6(1st 17:24)	8(2 nd 16:29)	Paint	30	16				
Lead Changes		6	Second Chance	6	10	Noles	39	36	75
Times Tied		7	Fast Breaks	3	7	Hokies	39	44	83
Time with Lead	06:26	29:35	Bench	22	23	nokies	39	44	83
	•								

GAME 25: NORTH CAROLINA



Official Basketball Box Score - Final
Virginia Tech at North Carolina
02/17/24 Dean Smith Center, Chapel Hill

41.2% 42.9% 71.4% 42.4% 8.3% 100%

47.4% 25.0% 84.6%

84.6% 56.7% 44.4% 80% 51.5% 33.3% 82.6%

Shooting By Period

Shooting By Period

Virgir	iia Tech - 81		Re	cord: 14	-11 (6-	8)												
				FG	3P	FT	Re	bοι	ınds	Fo	uls	тп	AS	то	ст	Blo	cks	+/-
NO.	Name		Min	M-A	M-A	M-A	OR	DR	TOT	PF	FD	11-	AS	10	31	BS	BA	+/-
31	Robbie Beran	F	17:04	0-2	0-1	0-0	0	1	1	4	2	0	1	0	1	0	0	-10
15	Lynn Kidd	С	15:21	5-7	0-0	1-1	1	1	2	4	2	11	0	0	0	0	0	2
0	Hunter Cattoor	G	34:07	3-10	1-6	4-4	0	4	4	2	4	11	3	2	0	0	0	-6
2	MJ Collins	G	39:01	7-15	2-6	2-2	0	3	3	2	1	18	3	1	1	0	1	-13
3	Sean Pedulla	G	28:47	3-13	0-4	4-6	2	4	6	1	4	10	5	1	2	0	2	-5
34	Mylyjael Poteat		21:26	5-8	0-0	5-5	2	6	8	3	3	15	0	1	0	0	1	-6
23	Tyler Nickel		27:40	5-8	4-6	0-0	0	1	1	1	0	14	1	1	1	3	0	-12
13	Jaydon Young		11:21	0-2	0-2	2-2	1	1	2	1	2	2	0	0	0	0	0	-8
5	Patrick Wessler		03:13	0-1	0-0	0-0	1	1	2	1	0	0	0	0	0	0	1	-11
10	Brandon Rechsteiner		02:00	0-1	0-1	0-0	0	0	0	0	0	0	0	0	0	0	0	-6
Tean	n		1	1	2			0		0								
Tota	otals 28-67 7-26 18								31	19	18	81	13	6	5	3	5	-15

0	•)	0		
Techn		F	Laure N. L.	ONE	

North	Carolina - 96		Re	cord: 20	1-6 (12-	-3)														
				FG	3P	FT	Re	ebou	ınds	Fo	uls	ΤP	40	то	ст	Blo	cks	+/-	Shoo	oting By Per
NO.	. Name		Min	M-A	M-A	M-A	OR	DR	TOT	PF	FD	11	АЗ	10	31	BS	BA	+/-	1st FG%	18-38
5	Armando Bacot	F	30:24	11-16	0-0	3-3	4	8	12	3	4	25	1	1	1	1	0	13	3PT ⁹	6 3-12
55	Harrison Ingram	F	36:07	4-11	0-4	4-5	5	12	17	1	3	12	2	1	0	0	1	14	FT%	11-13
2	Elliot Cadeau	G	23:04	4-7	0-2	0-0	0	2	2	3	1	8	4	5	0	0	0	19	2 nd FG%	17-30
3	Cormac Ryan	G	31:50	4-11	4-7	4-4	1	1	2	3	2	16	2	0	1	1	0	15	3PT ^e	6 4-9
4	RJ Davis	G	35:35	6-13	3-8	5-6	1	1	2	3	6	20	5	2	0	1	1	5	FT%	8-10
7	Seth Trimble		21:16	1-2	0-0	2-2	0	1	1	2	1	4	4	0	0	0	1	12	GM FG%	35-68
24	Jae'Lyn Withers		08:44	2-4	0-0	0-1	1	1	2	1	1	4	0	0	2	1	0	-1	3PT	6 7-21
13	Jalen Washington		09:36	3-4	0-0	1-2	1	1	2	2	1	7	0	0	0	1	0	2	FT%	19-23
8	Paxson Wojcik		03:24	0-0	0-0	0-0	0	0	0	0	0	0	0	0	0	0	0	-4	Dea	ad Ball Rebou
Tear	m						1	2	3			0		0						
Tota	als			35-68	7-21	19-23	14	29	43	18	19	96	18	9	4	5	3	15		
Technical Fouls::NONE																				

	VT	UNC	Points f
Biggest lead	5 (1st 18:25)	16 (2 nd 18:26)	Turnov
Best Scoring Run	6(1 st 6:17)	11(2 nd 18:26)	Paint
Lead Changes		1	Second
Times Tied		1	Fast Br
Time with Lead	02:07	36:25	Bench

ints from	VT	UNC	Perio	od	by Pe	eriod S	coring
rnovers	20	13			1st	2nd	TOT
int	36	54	./.	VT		42	81
cond Chance	9	17	VT		39	42	61
st Breaks	2	8	UNC		50	46	96
nch	31	15			50	46	96

GAME 26: VIRGINIA



Official Basketball Box Score - Final Virginia at Virginia Tech 2/19/24 Cassell Coliseum, Blacksburg, Va. 2023-24 Men's Basketball

\$\text{Shooting By Pe}\$

\$\frac{1}{2} \text{FG\%} 8-25

\$\text{3PT\%} 0-5

\$\text{FT\%} 0-1

\$\text{pnd FG\%} 9-27

\$\text{3PT\%} 2-7

\$\text{3PT\%} 5-6

\$\text{GM FG\%} 17-52

\$\text{3PT\%} 2-12

\$\text{FT\%} 5-7

/irgir	nia - 41		Rec	ord: 20-	7 (11-5	5)												
				FG	3P	FT	Re	bou	nds	Fo	uls	ΤP	40	то	от.	Blo	cks	+/
NO.	Name		Min	M-A	M-A	M-A	OR	DR	TOT	PF	FD	IP	AS	10	31	BS	BA	+/-
22	Jordan Minor	F	13:47	1-4	0-0	3-5	1	0	1	2	3	5	0	1	0	0	2	-8
2	Reece Beekman	G	30:15	3-10	1-3	0-0	0	3	3	2	1	7	2	3	0	0	1	-30
4	Andrew Rohde	G	15:56	0-2	0-2	0-0	0	1	1	1	0	0	1	2	0	0	0	-18
11	Isaac McKneely	G	29:08	4-8	1-4	2-2	0	2	2	2	1	11	1	0	0	0	0	-25
13	Ryan Dunn	G	21:54	1-2	0-0	0-0	1	4	5	3	0	2	0	1	0	1	0	-18
0	Blake Buchanan		17:19	0-5	0-0	0-0	1	4	5	3	0	0	0	0	0	2	0	-19
1	Dante Harris		24:04	3-8	0-2	0-0	0	3	3	0	1	6	2	1	2	0	0	-16
10	Taine Murray		13:05	1-3	0-0	0-0	1	0	1	0	0	2	0	0	0	0	1	-9
34	Jacob Groves		17:14	1-1	0-0	0-0	1	3	4	1	0	2	0	1	1	0	0	-16
35	Leon Bond III		09:46	1-4	0-0	0-0	1	1	2	2	0	2	0	1	0	0	0	-7
12	Elijah Gertrude		07:32	2-5	0-1	0-0	0	0	0	0	0	4	1	0	1	0	1	-4
Tean	am						1	0	1			0		2				
Tota	tals 17-52 2-12						7	21	28	16	6	41	7	12	4	3	5	-34

l	12	4	3	5	Ŷ
	-				_

Virgi	rginia Tech - 75 Record: 15-11 (7-8)																
			FG	3P	FT	Re	ebou	nds	Fo	uls	ΤP	AS	то	ет	Blo	cks	+/-
NO.	Name	Min	M-A	M-A	M-A	OR	DR	TOT	PF	FD	115	AS	10	31	BS	BA	+/-
31	Robbie Beran F	28:06	4-4	2-2	3-3	1	3	4	0	1	13	0	1	0	3	0	33
15	Lynn Kidd C	18:25	5-5	0-0	4-4	1	6	7	1	6	14	0	0	1	1	0	24
0	Hunter Cattoor G	24:59	2-6	2-4	0-0	0	2	2	1	0	6	1	0	1	0	0	18
2	MJ Collins G	36:28	2-9	0-3	0-0	1	4	5	1	0	4	5	3	0	0	0	36
3	Sean Pedulla G	28:21	2-8	0-4	4-4	0	5	5	0	5	8	1	0	1	0	2	22
23	Tyler Nickel	26:29	5-9	2-5	1-2	0	4	4	1	1	13	6	1	0	0	0	31
34	Mylyjael Poteat	17:48	5-7	0-0	1-4	1	1	2	1	3	11	2	0	1	0	1	12
13	Jaydon Young	05:25	2-2	2-2	0-0	0	0	0	0	0	6	1	0	0	0	0	4
5	Patrick Wessler	03:47	0-0	0-0	0-0	0	0	0	1	0	0	0	0	0	1	0	-2
10	Brandon Rechsteiner	03:47	0-0	0-0	0-0	0	1	1	0	0	0	1	0	0	0	0	-2
11	John Camden	03:47	0-1	0-1	0-0	0	0	0	0	0	0	0	0	0	0	0	-2
33	Michael Ward	01:19	0-1	0-1	0-0	0	0	0	0	0	0	0	0	0	0	0	-2
55	Conner Venable	01:19	0-1	0-1	0-0	0	0	0	0	0	0	0	0	0	0	0	-2
Tear	am					1	1	2			0		2				
Tota	Totals 27-53 8-23				13-17	5	27	32	6	16	75	17	7	4	5	3	34

3110011	ing by re	iiiou
1st FG%	13-26	50.0%
3PT%	4-11	36.4%
FT%	6-9	66.7%
2 nd FG%	14-27	51.9%
3PT%	4-12	33.3%
FT%	7-8	87.5%
GM FG%	27-53	50.9%
3PT%	8-23	34.8%
FT%	13-17	76.5%
Dood	Pall Paha	undo: 4 C

Technical Fouls::NONE

41

75

	Cavs	Hokies							
				Cavs	Hokies	Period by	v Per	iod S	C
Biggest lead	1 (1 st 12:40)	36 (2 nd 4:02)	Turnovers	4	24		1st	2nd	Ē
Best Scoring Run	5(2 nd 16:57)	20(1st 1:02)	Paint	26	36	_			H
Lead Changes		2	Second Chance	3	6	Cavs	16	25	
Times Tied		3	Fast Breaks	4	4	Hokies	36	39	Г
Time with Lead	00:16	37:42	Bench	16	30	nokies	30	39	

GAME 27: PITT



Official Basketball Box Score - Final Virginia Tech at Pitt

Shooting By Pe
st FG% 12-25
3PT% 5-12
FT% 7-11
nd FG% 17-32
3PT% 4-9
FT% 5-7
MFG% 29-57
3PT% 9-21
FT% 12-18
Dead Ball Rebo

48.0% 41.7% 63.6% 53.1% 44.4% 71.4% 50.9% 42.9% 66.7%

Virgi	nia Tech - 64		Re	cord: 15	-12 (7-	9)															
				FG	3P	FT	Re	bou	nds	Fo	uls	тп	AS	то	ст	Blo	cks	+/-	Shooti	ng By Pe	riod
NO.	Name		Min	M-A	M-A	M-A	OR	DR	TOT	PF	FD	11-	AS	10	31	BS	BA	+/-	1st FG%	15-30	50.0%
31	Robbie Beran	Т	25:03	2-6	0-2	0-0	1	3	4	4	0	4	0	1	0	0	1	-14	3PT%	1-6	16.7%
15	Lynn Kidd	C	15:35	4-8	0-0	0-0	0	2	2	1	1	8	0	1	0	0	2	-7	FT%	5-7	71.4%
0	Hunter Cattoor	G	25:22	2-6	1-4	2-2	0	1	1	5	5	7	1	1	0	0	0	-5	2 nd FG%	9-29	31.0%
2	MJ Collins	G	35:51	4-10	1-5	0-0	0	2	2	1	1	9	4	0	1	2	0	-11	3PT%	2-14	14.3%
3	Sean Pedulla	G	33:53	7-14	1-4	11-13	0	8	8	3	11	26	7	1	1	0	2	-7	FT%	8-10	80%
34	Mylyjael Poteat		23:52	5-8	0-0	0-2	3	4	7	3	3	10	0	4	0	0	0	-7	GM FG%	24-59	40.7%
23	Tyler Nickel		31:14	0-6	0-4	0-0	0	1	1	1	0	0	1	0	1	0	2	-12	3PT%	3-20	15.0%
13	Jaydon Young		08:55	0-1	0-1	0-0	0	0	0	2	0	0	0	0	0	0	0	-12	FT%	13-17	76.5%
11	John Camden		00:15	0-0	0-0	0-0	0	0	0	0	0	0	0	0	0	0	0	0	Dead	Ball Rebo	unds: 0, 0
Tear	n						2	1	3			0		0							
Tota	ls			24-59	3-20	13-17	6	22	28	20	21	64	13	8	3	2	7	-15			

64	13	8	3	2	7	-15
	T	chn	ical	Foul	e··N	ONE

				FG	3P	FT	Re	bou	nds	Fo	uls	ΤP	40	то	ет	Blo	cks	+/-
NO.	Name		Min	M-A	M-A	M-A	OR	DR	TOT	PF	FD	11-	AS	10	31	BS	BA	+/*
2	Blake Hinson	F	40:00	6-15	3-8	7-10	0	3	3	3	6	22	2	2	0	0	1	15
55	Zack Austin	F	29:59	4-8	1-2	0-2	4	10	14	0	2	9	0	1	1	5	0	0
33	Federiko Federiko	С	20:34	1-1	0-0	0-0	3	3	6	3	0	2	2	2	0	0	0	7
7	Carlton Carrington	G	20:12	3-4	1-2	0-0	0	4	4	4	0	7	1	2	0	0	0	20
15	Jaland Lowe	G	36:45	6-13	1-3	5-6	0	4	4	4	6	18	6	2	2	1	1	15
5	Ishmael Leggett		32:10	6-12	1-3	0-0	2	4	6	3	4	13	2	1	1	0	0	11
25	Guillermo Diaz Graham		19:26	3-4	2-3	0-0	0	3	3	4	2	8	0	0	0	1	0	8
24	William Jeffress		00:54	0-0	0-0	0-0	0	0	0	0	0	0	0	0	0	0	0	-1
Tear	eam						0	2	2			0		0				
Tota	tals				9-21	12-18	9	33	42	21	20	79	13	10	4	7	2	15

•									Te	chn	leni	Foul	e N
29-57	9-21	12-18	9	33	42	21	20	79	13	10	4	/	2

							16	Cillica	rouis.
	VT	Pitt	Points from	VT	Pitt	Danie	J L P	:	^i
Biggest lead	2 (1 st 10:36)	20 (2 nd 3:30)		11	10	Perio	1st	2nd	TOT
Best Scoring Run	8(1st 13:33)	18(2 nd 11:51)	Paint	32	32				
Lead Changes		10	Second Chance	6	4	VT	36	28	64
Times Tied		6	Fast Breaks	11	6	Pitt	36	43	79
Time with Lead	02:10	33:20	Bench	10	21	PILL	30	42	79

GAME 28: SYRACUSE



Official Basketball Box Score - Final Virginia Tech at Syracuse 02/27/24 JMA Wireless Dome, Syracuse 2023-24 Men's Basketball

Officials: Teddy Valentine, Tommy Morrissey,

/irgir	nia Tech - 71	Rec	ord: 15	-13 (7-1	0)													
			FG	3P	FT	Re	bou	nds	Fo	uls	ΤP	AS	то	ет	Blo	cks	+/-	Shor
NO.	Name	Min	M-A	M-A	M-A	OR	DR	TOT	PF	FD	11	АЗ	10	31	BS	BA	+/-	1 st FG%
31	Robbie Beran F	18:46	3-8	0-1	0-0	2	0	2	1	0	6	3	1	0	0	1	-13	3PT ^c
15	Lynn Kidd C	28:20	8-9	0-0	0-0	3	5	8	1	0	16	1	2	0	0	0	-12	FT%
0	Hunter Cattoor G	38:24	5-10	2-6	0-0	0	1	1	4	3	12	4	0	2	1	1	-9	2 nd FG%
2	MJ Collins G	38:46	2-10	1-5	0-0	0	1	1	0	0	5	1	2	0	0	0	-9	3PT ^c
3	Sean Pedulla G	37:54	7-13	2-4	2-2	0	4	4	2	2	18	4	3	2	0	0	-10	FT%
34	Mylyjael Poteat	11:40	5-6	0-0	1-1	2	4	6	2	2	11	0	1	0	0	1	-1	GM FG%
23	Tyler Nickel	24:34	1-7	1-4	0-0	0	3	3	1	1	3	1	0	0	0	0	-7	3PT ^c
13	Jaydon Young	01:36	0-0	0-0	0-0	0	0	0	0	0	0	0	0	0	0	0	-4	FT%
Tear	n					0	2	2			0		1					Dea
Tota	ls		31-63	6-20	3-3	7	20	27	11	8	71	14	10	4	1	3	-13	

-12	FT%	3-3	100%
-9	2 nd FG%	20-35	57.1%
-9	3PT%	4-12	33.3%
-10	FT%	0-0	0%
-1	GM FG%	31-63	49.2%
-7	3PT%	6-20	30.0%
-4	FT%	3-3	100.0%
	Dead	Ball Reb	ounds: 0, 0
-13			

Technical Fouls::NONE

yrac	use - 84	Re	cord: 19	-10 (10)-8)												
			FG	3P	FT	Re	bou	nds	Fo	uls	ΤP	AS	τ0	ОТ.	Blo	cks	+/-
NO.	Name	Min	M-A	M-A	M-A	OR	DR	TOT	PF	FD	IP	AS	10	31	BS	BA	+/-
1	Maliq Brown F	35:38	6-7	0-0	0-0	2	6	8	2	0	12	2	2	2	0	0	4
4	Chris Bell F	28:24	3-10	1-8	0-0	0	1	1	0	1	7	1	0	0	2	0	-6
2	JJ Starling G	27:52	6-11	1-1	0-0	0	6	6	0	0	13	5	1	1	1	0	8
3	Judah Mintz G	39:33	10-17	1-3	8-8	0	3	3	1	5	29	6	2	3	0	0	15
5	Justin Taylor G	25:08	2-2	0-0	2-2	1	5	6	0	1	6	0	0	0	0	0	14
0	Kyle Cuffe, Jr.	15:54	2-3	1-1	0-0	1	1	2	3	0	5	0	1	1	0	1	8
23	Peter Carey	04:22	0-1	0-0	0-0	0	0	0	1	0	0	0	0	0	0	0	9
24	Quadir Copeland	23:09	5-9	0-0	2-2	1	1	2	1	4	12	4	1	1	0	0	13
Tear	n					1	2	3			0		0				
Γota	ls		34-60	4-13	12-12	6	25	31	8	11	84	18	7	8	3	1	13

1 st	FG%	19-31	61.3%
	3PT%	2-6	33.3%
	FT%	5-5	100%
2 nd	FG%	15-29	51.7%
	3PT%	2-7	28.6%
	FT%	7-7	100%
GM	FG%	34-60	56.7%
	3PT%	4-13	30.8%
L	FT%	12-12	100.0%
	Dead	Ball Reb	ounds: 0, 0

Technical Fouls::NONE

	VAT	SYR	Points from
		21 (2 nd 19:20)	Turnovers
Best Scoring Run	7(1st 13:36)	8(1 st 6:52)	Paint
Lead Changes		3	Second Chance
Times Tied		4	Fast Breaks
Time with Lead	03:17	34:09	Bench

ш								
ł	Points from	VAT	SYR		Period	by Pe	eriod S	coring
ļ	Turnovers	9	18			1st	2nd	TOT
ı	Paint	50	54		VAT	27		71
Ī	Second Chance	9	7	1	VAI	2/	44	/1
Ī	Fast Breaks	4	11	1	SYR	45	39	84
l	Bench	14	17		off	ç	3	04

GAME 29: WAKE FOREST



Official Basketball Box Score - Final Wake Forest at Virginia Tech 03/02/24 Cassell Coliseum, Blacksburg, Va. 2023-24 Men's Basketball

Shooting By Period

ke	Forest - 76	Re	cord: 18	-11 (10-	8)													
			FG	3P	FT	Re	bοι	ınds	Fo	uls	тп	AS	то	ст	Blo	cks	+/-	ıſ
٥.	. Name	Min	M-A	M-A	M-A	OR	DR	TOT	PF	FD	11	AS	10	31	BS	BA	+/-	ıŀ
1	Andrew Carr F	28:44	2-7	1-3	2-2	0	3	3	4	3	7	1	3	0	2	0	-2	П
ŀ	Efton Reid C	37:28	6-9	1-1	0-0	2	7	9	1	1	13	2	2	2	2	0	-13	П
)	Kevin Miller G	35:03	8-15	2-5	3-4	0	5	5	2	3	21	6	2	1	0	1	-5	1
2	Cameron Hildreth G	31:18	4-7	2-5	2-3	0	3	3	1	5	12	4	2	0	0	0	-6	Н
3	Hunter Sallis G	29:58	5-12	1-4	0-0	2	3	5	3	1	11	2	1	2	0	0	-19	Н
0	Parker Friedrichsen	26:18	4-8	4-7	0-0	1	0	1	1	0	12	1	0	1	0	0	-7	
3	Matthew Marsh	02:32	0-0	0-0	0-0	0	0	0	1	0	0	0	1	0	0	0	2	П
	Marqus Marion	08:39	0-0	0-0	0-2	0	1	1	1	1	0	0	0	0	0	0	-5	П
_	-					0	0	0			0		^					

Shooting By Pe
st FG% 16-28
3PT% 9-14
FT% 5-7
nd FG% 13-30
3PT% 2-11
FT% 2-4
iM FG% 29-58
3PT% 11-25
FT% 7-11 57.1% 64.3% 71.4% 43.3% 18.2% 50%

Virgi	nia Tech - 87		Re	cord: 16	-13 (8-	10)												
				FG	3P	FT	Re	bou	nds	Fo	uls	тр	AS	то	ст	Blo	cks	+/-
NO.	Name		Min	M-A	M-A	M-A	OR	DR	TOT	PF	FD	11-	АЗ	10	31	BS	BA	+/-
31	Robbie Beran	F	38:04	3-4	0-1	2-2	1	4	5	3	2	8	1	3	0	0	0	5
15	Lynn Kidd	С	25:57	9-11	0-0	3-4	1	8	9	3	4	21	3	1	0	1	0	17
0	Hunter Cattoor	G	37:28	9-15	5-10	3-4	0	3	3	0	1	26	2	0	1	0	0	13
2	MJ Collins	G	33:44	5-7	1-1	0-1	0	1	1	2	2	11	5	2	1	0	0	8
3	Sean Pedulla	G	35:29	6-12	3-5	0-0	2	2	4	2	2	15	6	1	3	0	2	13
34	Mylyjael Poteat		14:03	2-4	0-0	2-3	0	0	0	3	2	6	1	2	0	0	2	-6
23	Tyler Nickel		15:15	0-4	0-4	0-0	1	3	4	1	0	0	2	1	1	0	0	5
Tear	n						0	1	1			0		0				
Tota	le.			24 57	0.21	10.14	-	22	27	1.4	12	97	20	10	6	- 1	- 4	11

s	+/-	Ш	Shooti	ng By Pe	riod
Α	+/-	1	st FG%	15-27	55.6%
)	5	Ш	3PT%	4-10	40.0%
)	17	Ш	FT%	3-5	60%
)	13	2	nd FG%	19-30	63.3%
)	8	Ш	3PT%	5-11	45.5%
2	13	Ш	FT%	7-9	77.8%
2	-6	G	M FG%	34-57	59.6%
)	5	Ш	3PT%	9-21	42.9%
		Ш	FT%	10-14	71.4%
4	11	-	Dead	Ball Rebo	unds: 0, 2
:N	ONE				

	0					0		0			
9-21 10-14	5	22	27	14	13	87	20	10	6	1	4
							Te	chni	cal F	ouls:	:N
oints from		Wake	Нс	kie	s	Perio	nd hy	Per	iod S	corir	na
urnovers		13		16	l l		, u ,		2nd		
aint		34		42	ΙÌ			46		70	_
econd Char	nce	5		7]	Wa	ке	46	30	76	

| Lead Changes | Times Tied | 1 | Time with Lead | 23:50 | 15:18 |

Wake Hokies

15 (1st 6:22) 16 (2nd 4:30) Best Scoring Run 8(1st 15:45) 8(1st 1:52)

GAME 30: LOUISVILLE



Official Basketball Box Score - Final Virginia Tech at Louisville

Officials: Lee Cassell, Tony Henderson, Jeb Hartness

/irgir	ia Tech - 80		Re	cord: 17	7-13 (9-1	0)												
				FG	3P	FT	Re	bou	nds	Fo	uls	ΤP	40	то	ст	Blo	cks	+
NO.	Name		Min	M-A	M-A	M-A	OR	DR	TOT	PF	FD	11-	AS	10	31	BS	ВА	+
31	Robbie Beran	F	31:26	4-8	4-7	0-2	2	4	6	3	2	12	3	1	1	1	0	2
15	Lynn Kidd	С	18:23	4-7	0-0	3-6	2	7	9	3	4	11	0	1	1	0	0	9
0	Hunter Cattoor	G	32:08	2-5	1-3	2-2	0	3	3	0	2	7	0	1	2	0	0	2
2	MJ Collins	G	38:12	5-11	3-6	0-0	1	4	5	1	0	13	4	1	2	0	0	1
3	Sean Pedulla	G	34:06	4-6	1-3	6-7	0	5	5	0	6	15	7	2	2	0	0	2
34	Mylyjael Poteat		09:48	2-3	0-0	2-2	1	0	1	2	1	6	0	2	1	0	0	(
23	Tyler Nickel		18:43	5-11	3-8	0-0	0	2	2	3	0	13	0	0	0	0	0	
13	Jaydon Young		07:52	1-3	1-2	0-0	0	0	0	0	0	3	1	0	1	0	0	-
10	Brandon Rechsteiner		05:54	0-0	0-0	0-0	0	0	0	0	0	0	0	0	0	0	0	-
5	Patrick Wessler		02:53	0-2	0-0	0-0	1	1	2	1	0	0	0	0	0	0	0	-
11	John Camden		00:35	0-0	0-0	0-0	0	0	0	0	0	0	0	0	0	0	0	
Tean	n				•		0	1	1	0 0								
Tota	ls			27-56	13-29	13-19	7	27	34	13	15	80	15	8	10	1		
													Te	chni	cal I	Foul	s::N0	10

ш	Shootii	ng By Pe	riod
1	st FG%	17-32	53.1%
Ш	3PT%	8-16	50.0%
Ш	FT%	7-9	77.8%
2	nd FG%	10-24	41.7%
Ш	3PT%	5-13	38.5%
Ш	FT%	6-10	60%
G	iM FG%	27-56	48.2%
Ш	3PT%	13-29	44.8%
Ш	FT%	13-19	68.4%
-	Dead	Ball Rebo	unds: 4, 0

Louis	ville - 64	ouisville - 64 Record: 8-22 (3-16)																
				FG	3P	FT	Re	bou	ınds	Fo	uls	ΤP	ΛQ	то	ςт	Blo	cks	+/-
NO.	Name		Min	M-A	M-A	M-A	OR	DR	TOT	PF	FD				٥.	BS	BA	T/-
0	Mike James	F	34:09	6-13	3-7	1-1	1	3	4	3	1	16	1	1	1	0	0	-18
5	Brandon Huntley-Hatfield	F	30:08	8-13	1-1	2-5	3	2	5	1	5	19	1	3	0	0	0	-5
10	Kaleb Glenn	F	26:24	2-4	0-1	1-2	0	8	8	3	3	5	0	2	1	0	0	-22
22	Tre White	G	28:19	1-6	0-2	0-0	1	4	5	3	1	2	1	2	0	0	0	-13
55	Skyy Clark	G	12:24	0-2	0-1	0-0	0	0	0	3	0	0	2	2	1	0	1	-5
4	Ty-Laur Johnson		27:01	4-7	2-4	0-1	0	1	1	2	1	10	4	3	1	0	0	-11
1	Curtis Williams		07:48	1-6	1-4	0-0	0	0	0	0	0	3	0	0	0	0	0	-5
23	Alexander Payne		18:47	2-3	2-3	0-0	2	4	6	0	1	6	0	1	0	0	0	1
34	Emmanuel Okorafor		04:41	0-0	0-0	1-2	0	0	0	0	1	1	0	0	0	0	0	-6
13	Danilo Jovanovich		09:44	1-1	0-0	0-0	0	2	2	0	0	2	2	0	0	0	0	4
33	Aidan McCool		00:35	0-0	0-0	0-0	0	0	0	0	0	0	0	0	0	0	0	0
Tean	n		•			•	0	0	0			0		0				
Tota	ls			25-55	9-23	5-11	7	24	31	15	13	64	11	14	4	0	1	-16
													Т	echr	nical	Fou	ls::N	IONE

Shooti	ng By Pe	riod
1st FG%	12-26	46.2%
3PT%	4-12	33.3%
FT%	3-5	60%
2 nd FG%	13-29	44.8%
3PT%	5-11	45.5%
FT%	2-6	33.3%
GM FG%	25-55	45.5%
3PT%	9-23	39.1%
FT%	5-11	45.5%
Dead	Ball Rebo	unds: 2, 0

	VT	LOU							
L			Points from	VT	LOU	Period	by Pe	eriod S	corina
Biggest lead	23 (1 st 1:50)	0 (1 st 20:00)	Turnovers	15	14		1st	2nd	TOT
Best Scoring Run	8(1 st 4:05)	7(1st 12:51)	Paint	18	28				
Lead Changes	()	Second Chance	5	6	VT	49	31	80
Times Tied	()	Fast Breaks	4	0	LOU	31	33	64
Time with Lead	39:09	00:00	Bench	22	22	LUU	31	33	64

GAME 31: NOTRE DAME

Biggest lead 3 (1st 4:12) 10 (1st 10:52) Best Scoring Run 10(1st 8:43) 8(1st 10:52)

01:02

34:47

Lead Changes
Times Tied
Time with Lead



Biggest lead

Official Basketball Box Score - Final Notre Dame at Virginia Tech Cassell Coliseum, Blacksl 2023-24 Men's Basketball

Officials: Bill Covington Jr., Jerry He

Notre	Dame - 76		Re	cord: 12	-19 (7-	13)																
				FG	3P	FT	FT Rebounds Fo		Fo	uls	тп	۸.	то	ет	Blo	cks	+/-	Sho	oting	By Pe	riod	
NO.	Name		Min	M-A	M-A	M-A	OR	DR	TOT	PF	FD	11-	AS	10	31	BS	BA	+/-	1st FG9	6	13-25	52.0%
0	Carey Booth	F	26:25	2-6	2-5	2-2	0	5	5	4	1	8	0	2	0	1	0	7	3PT	%	6-12	50.0%
13	Tae Davis	F	32:52	4-8	0-1	5-5	3	3	6	2	5	13	3	0	1	0	2	-10	FT%	6	6-8	75%
14	Kebba Njie	F	18:01	2-2	0-0	0-0	1	4	5	2	0	4	2	0	1	0	0	-1	2 nd FG9	6	15-29	51.7%
3	Markus Burton	G	31:00	10-20	2-5	2-4	1	3	4	4	3	24	4	5	1	0	2	3	3РТ	%	1-5	20.0%
11	Braeden Shrewsberry	G	32:41	4-6	0-2	2-4	0	1	1	1	2	10	2	3	0	0	0	-13	FT%	6	7-11	63.6%
25	Matt Zona		08:47	1-1	0-0	1-2	0	0	0	3	1	3	0	0	1	0	0	-4	GM FG9	6 :	28-54	51.9%
2	Logan Imes		26:35	1-4	1-2	0-0	0	4	4	3	1	3	1	0	0	0	0	-6	3PT	%	7-17	41.2%
20	J.R. Konieczny		03:06	0-1	0-0	0-0	0	0	0	1	1	0	0	0	0	0	0	-6	FT%		13-19	68.4%
1	Julian Roper II		20:33	4-6	2-2	1-2	0	2	2	2	1	11	0	0	1	0	2	0	De	ad Ba	all Rebo	unds: 3, 0
Tear	n			-			0	1	1			0		0								
Tota	ls			28-54	7-17	13-19	5	23	28	22	15	76	12	10	5	1	6	-6				

100	IIS			26-54	7-17	13-19	n	23	28	2	15	76	12	Ü	ი		ь	-6	1
													Te	echn	ical	Foul	s::N	ONE	
Virgi	nia Tech - 82		Re	cord: 18	-13 (10)-10)													
		FG	3P	FT	Rebounds		Fouls		тв	AS	7	ет	Blocks		+/-	Sho			
NO.	Name		Min	M-A	M-A	M-A	OR	DR	TOT	PF	FD	115	AS	10	31	BS	BA	+/-	1 st FG9
31	Robbie Beran	T	22:09	1-6	0-3	0-0	3	3	6	4	1	2	3	0	1	3	1	11	3PT
34	Mylyjael Poteat	F	19:59	3-5	0-0	2-5	4	4	8	1	3	8	2	2	0	0	0	2	FT%
0	Hunter Cattoor	G	34:21	2-8	1-6	4-4	0	0	0	3	2	9	3	3	0	0	0	13	2 nd FG9
2	MJ Collins	G	38:22	4-10	3-7	4-5	2	6	8	2	3	15	4	0	2	0	0	3	3РТ
3	Sean Pedulla	G	35:41	12-21	0-5	4-5	2	4	6	1	8	28	0	3	2	2	0	3	FT%
5	Patrick Wessler		09:17	1-1	0-0	0-0	2	1	3	2	2	2	0	0	0	0	0	0	GM FG9
23	Tyler Nickel		28:35	4-9	2-5	5-5	1	3	4	2	3	15	0	0	0	0	0	-1	3РТ
10	Brandon Rechsteiner		02:09	1-2	1-2	0-0	0	1	1	0	0	3	0	0	0	0	0	1	FT%
13	Jaydon Young		09:28	0-1	0-1	0-0	0	2	2	0	0	0	0	0	0	1	0	-2	De
Team					1	0	1			0		0					ı		
Tota	ıls			28-63	7-29	19-24	15	24	39	15	22	82	12	8	5	6	1	6	ı

П	Shooting By Period								
	1 st FG	%	15-31	48.4%					
ı	3P	T%	6-18	33.3%					
	FT	%	7-10	70%					
	2 nd FG	%	13-32	40.6%					
L	3P	T%	1-11	9.1%					
ı	FT	%	12-14	85.7%					
ı	GM FG	%	28-63	44.4%					
ı	3P	T%	7-29	24.1%					
ı	FT	%	19-24	79.2%					

Points from	Irish	Hokies	Period by Period Scoring						
Turnovers	12	10		1st	2nd	TOT			
Paint	42	38				70			
Second Chance	8	17	Irish	38	38	76			
Fast Breaks	6	12	Haldaa	43	39	82			
Bench	17	20	Hokies	43	39	82			

GAME 32: FLORIDA STATE



HUNTER CATTOOR
GR. • G • 6-3 • 200
ORLANDO, FLA.
BISHOP MOORE



MJ COLLINS SO. • G • 6-4 • 195 CLOVER, S.C. COMBINE ACADEMY



SEAN PEDULLA JR. • G • 6-1 • 195 EDMOND, OKLA. EDMOND MEMORIAL



MEKHI LONG GR. • F • 6-7 • 200 BRYANS ROAD, MD. OLD DOMINION



PATRICK WESSLER
R-FR. • C • 7-0 • 255
MATTHEWS, N.C.
COMBINE ACADEMY



BRANDON RECHSTEINER
FR. • G • 6-1 • 185
ACWORTH, GA.
ETOWAH



JOHN CAMDEN
R-SO. • F • 6-8 • 220
DOWNINGTOWN, PA.
BREWSTER ACADEMY



JAYDON YOUNG
FR. • G • 6-4 • 205
GOLDSBORO, N.C.
GREENSBORO DAY SCHOOL



LYNN KIDD SR. • C • 6-10 • 235 GAINESVILLE, FLA. CLEMSON



TYLER NICKEL SO. • G/F • 6-7 • 220 HARRISONBURG, VA. NORTH CAROLINA



ROBBIE BERAN GR. • F • 6-9 • 215 RICHMOND, VA. NORTHWESTERN



MICHAEL WARD SO. • G • 6-2 • 175 BETHESDA, MD. WALT WHITMAN



MYLYJAEL POTEAT SR. • F • 6-9 • 265 REIDSVILLE, N.C. RICE



CONNER VENABLI FR. • G • 6-3 • 190 WASHINGTON, D.C. THE HEIGHTS SCHOOL



MIKE YOUNG
HEAD COACH
5TH SEASON



J.D. BYERS
ASSISTANT COACH
1ST SEASON



KEVIN GILTNER
ASSISTANT COACH
5TH SEASON



CHRISTIAN WEBSTER
ASSISTANT COACH
8TH SEASON