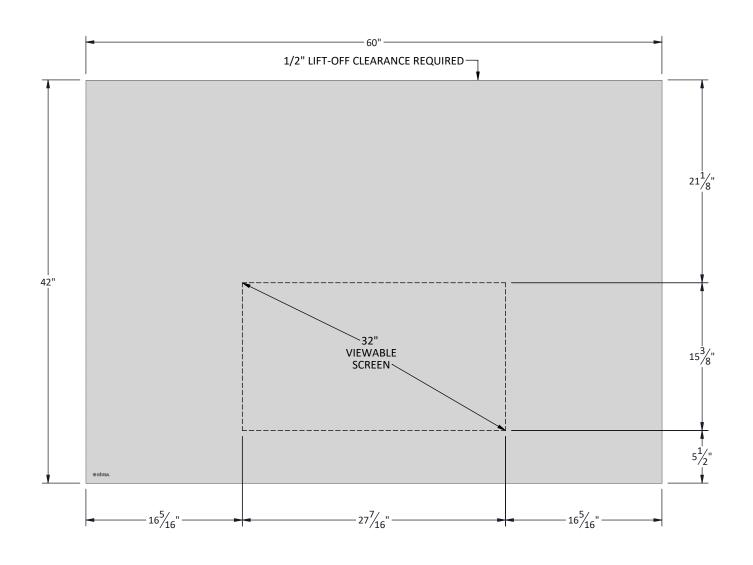
Reseller

Drawing ID Number

**Date Created** 31 MAY 2024 **Revised Date** 

Item and Description

VTY-32A-6000x4200-RE-V2-NR-SB-PK2 Séura Custom Vanity TV Mirror, 32" Smart TV, 60"(W) x 42" (H) mirror, recessed mount, vanishing vanity glass, safety backing, tray packaging





## **SIGNATURE:**

NOTE: PLEASE SIGN AND DATE THIS PAGE BEFORE RETURNING TO SEURA, SIGNIFYING YOU AGREE TO ALL SPECIFICATIONS SHOWN ON ALL DRAWING SHEETS. THE BUILD PROCESS WILL NOT BEGIN WITHOUT AN AUTHORIZED SIGNATURE. FOR DRAWINGS THAT REQUIRE REVISIONS, SEND THE REVISIONS TO SEURA NOTED ON THE ORIGINAL DRAWINGS. A REVISED DRAWING PACKAGE WILL BE RE-SENT FOR SIGNATURE.

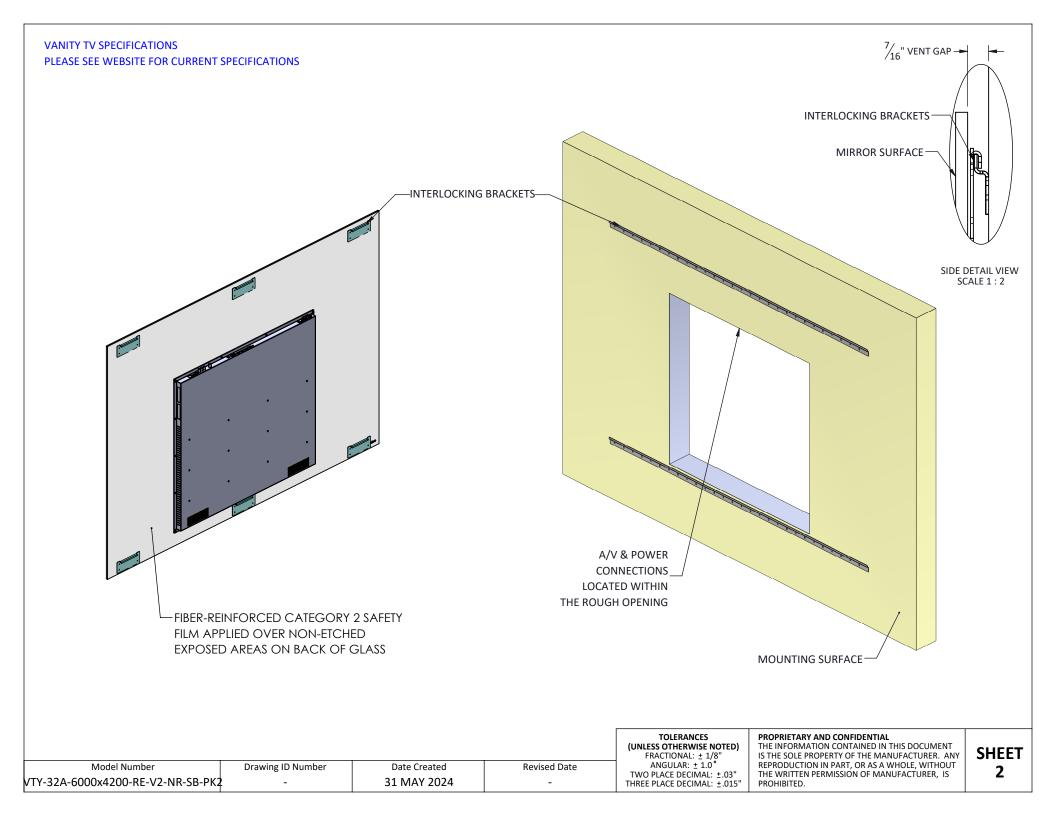
## **DATE:**

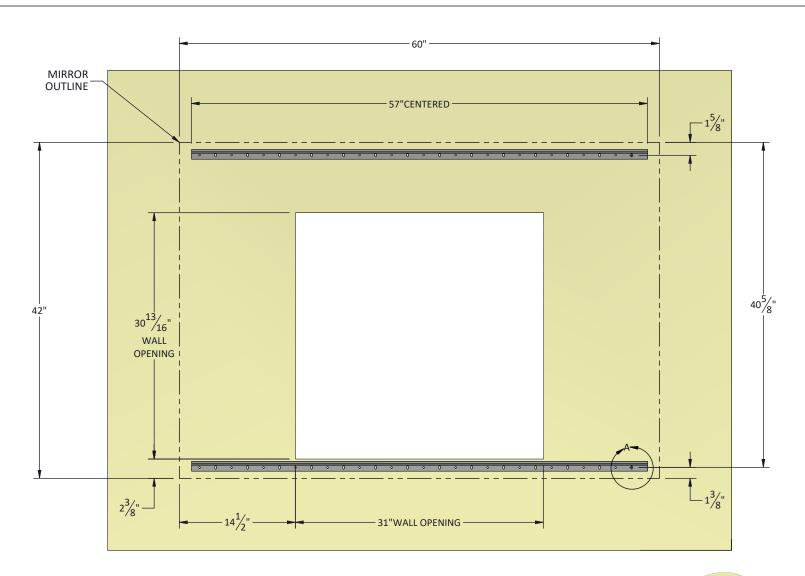
**TOLERANCES** (UNLESS OTHERWISE NOTED) FRACTIONAL: ± 1/8" ANGULAR: ± 1.0° TWO PLACE DECIMAL: ±.03'

THREE PLACE DECIMAL: ±.015"

PROPRIETARY AND CONFIDENTIAL THE INFORMATION CONTAINED IN THIS DOCUMENT IS THE SOLE PROPERTY OF THE MANUFACTURER. ANY REPRODUCTION IN PART, OR AS A WHOLE, WITHOUT THE WRITTEN PERMISSION OF MANUFACTURER, IS

PROHIBITED.

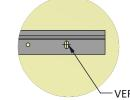




## **INSTALLATION INSTRUCTIONS:**

- Reference the dimensions on this sheet to properly locate the wall brackets on the mounting surface locate within 0.05 ° of levelness or +-1/32"
- Wall brackets must have mounting screws in both end slots.
- If it is not possible to mount to the wall framing members, use the supplied toggle bolts into minimum ½-inch thick drywall. Toggle bolt instructions are included in the fastener packet.
- Hold mirror assembly close to wall, connect A/V and power, and verify functionality.
- Hang mirror assembly. Ensure the brackets are interlocked and mirror is secure.

Model Number	Drawing ID Number	Date Created	Revised Date
VTY-32A-6000x4200-RE-V2-NR-SB-PK2	=	31 MAY 2024	-



DETAIL A CENTER OF MOUNTING SLOTS

SCALE 1:5

## PROPRIETARY AND CONFIDENTIAL

**TOLERANCES** 

(UNLESS OTHERWISE NOTED)

FRACTIONAL: ± 1/8" ANGULAR: ± 1.0°

TWO PLACE DECIMAL: ±.03"

THREE PLACE DECIMAL: ±.015'

THE INFORMATION CONTAINED IN THIS DOCUMENT IS THE SOLE PROPERTY OF THE MANUFACTURER. ANY REPRODUCTION IN PART, OR AS A WHOLE, WITHOUT THE WRITTEN PERMISSION OF MANUFACTURER, IS PROHIBITED.

QTY ITEM **PART NUMBER DESCRIPTION INITIALS & DATE GLASS PAINT** VTY-32A-6000x4200-RE-V2-NR-SB-PK2-006 GEN 2 VANISHING VANITY GLASS 19.25 GLASS CUT BY: SEURA STANDARD LOGO 35-063001 1 GLASS PAINTED BY: GLASS ETCHED BY: NOTES: - MIRROR SHOWN FROM REAR - PAINTED GLASS 42" 32" TV SCREEN 15/8" **APERTURE** 1 16/16" PROPRIETARY AND CONFIDENTIAL
THE INFORMATION CONTAINED IN THIS DOCUMENT
IS THE SOLE PROPERTY OF THE MANUFACTURER. ANY
REPRODUCTION IN PART, OR AS A WHOLE, WITHOUT
THE WRITTEN PERMISSION OF MANUFACTURER, IS **SHEET** Model Number Date Created Sales Order **Revised Date** Drawn By 4 VTY-32A-6000x4200-RE-V2-NR-SB-PK2 31 MAY 2024 **NEILSOFT** PROHIBITED.

**INITIALS & DATE** 

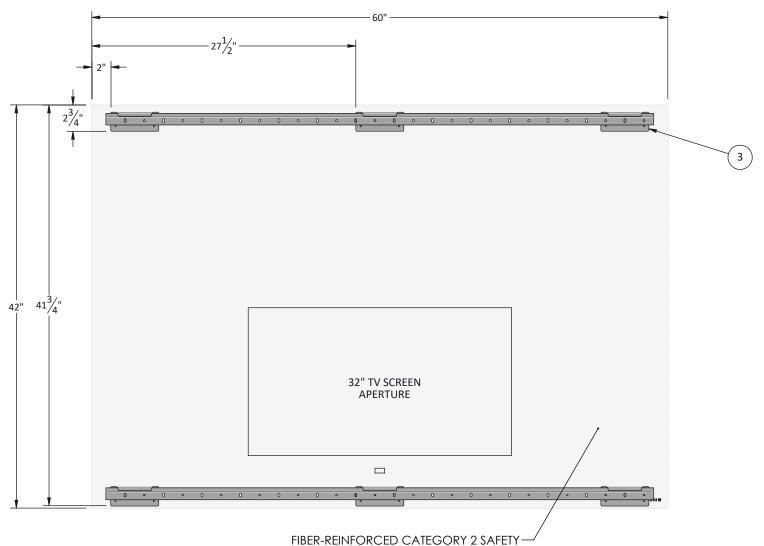
**GLASS ADHESION** 

 ITEM
 PART NUMBER
 DESCRIPTION
 QTY.

 3
 MV70140
 BRACKET; RECESSED; .4212
 6

GLASS QC BY: NOTES:

- MIRROR SHOWN FROM REAR
- ADHERE MOUNTING BRACKETS TO MIRROR USING 3M POLYURETHANE ADHESIVE 590



FILM APPLIED OVER NON-ETCHED
EXPOSED AREAS ON BACK OF GLASS

Model NumberSales OrderDate CreatedRevised DateDrawn ByVTY-32A-6000x4200-RE-V2-NR-SB-PK2-31 MAY 2024-NEILSOFT

PROPRIETARY AND CONFIDENTIAL
THE INFORMATION CONTAINED IN THIS DOCUMENT
IS THE SOLE PROPERTY OF THE MANUFACTURER. ANY
REPRODUCTION IN PART, OR AS A WHOLE, WITHOUT
THE WRITTEN PERMISSION OF MANUFACTURER, IS
PROHIBITED.

INITIALS & DATE

**GLASS ASSEMBLY** 

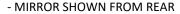
 ITEM
 PART NUMBER
 DESCRIPTION
 QTY

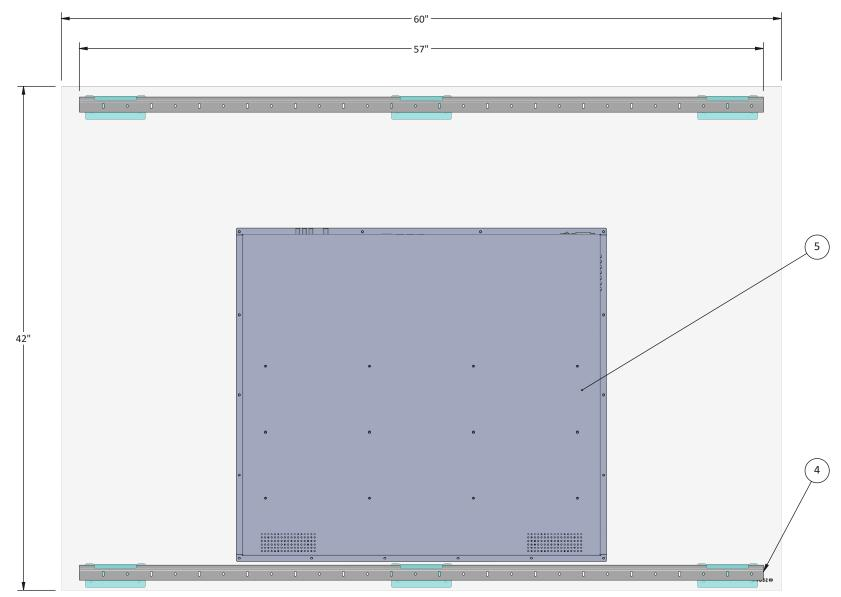
 4
 MV70139-001
 BRACKET; WALL; CUT TO LENGTH
 9.5

 5
 46-089019
 32" Version A Vanity TV 1200 nits
 1

NOTES:

ASSEMBLED BY:





REF THE

PROPRIETARY AND CONFIDENTIAL
THE INFORMATION CONTAINED IN THIS DOCUMENT
IS THE SOLE PROPERTY OF THE MANUFACTURER. ANY
REPRODUCTION IN PART, OR AS A WHOLE, WITHOUT
THE WRITTEN PERMISSION OF MANUFACTURER, IS
PROHIBITED.