TECHNICAL SPECIFICATIONS CENTRE HEIGHTS

TECHNICAL SPECIFICATIONS FOR CENTRE HEIGHTS – 18-11-14

KITCHENS

- CABINETS HIGH QUALITY ITALIAN BRAND LAMINATE
- WORKTOPS AND UPSTANDS CORIAN WHITE OR GRANITE OR SILES STONE BLANCO ZEUS
- ELECTROLUX STAINLESS STEEL SINGLE OVEN + ELECTOLUX MICRO WAVE
- ELECTROLUX FULL INT. CHIMNEY
- ELECTROLUX FRIDGE/FREEZER
- ELECTROLUX WASHER/DRYER
- 1 BOWL SINK CORIAN OR S.STEEL 50CM
- BIANCO CULINA S MINI KITCHEN TAP BM 519844 S.STEEL

BATHROOMS AND EN SUITES

- IDEAL STANDARD 'CONCEPT' WC BACK TO WALL E7916
- CORIAN WHITE OR PORCELAN BASIN
- SHOWER TRAY CORIAN OR ACRYLIC SHOWER TRAY
- BASIN MIXER HANSGROHE LOGIS CHROME 71220000
- SHOWER MIXER HANSGROHE ECOSTAT S1575800 + RAIN SHOWER RAINDANCE SELECT 26469000 + RAINDANCE SELECT 150 3JET HAND SHOWER
- HEATED TOWEL RAIL
- BATH SCREEN FRAMELESS CLEAR TEMPERED GLASS

FINISHES

- WALLS IN EMULSION OFF WHITE
- GYPSUM BOARD CEILINGS OFF WHITE
- SKIRTINGS AS ENG FLOORING

HEATING & LIGHTING

- UNDERFLOOR HEATING
- PROGRAMMABLE THERMOSTAT TO INDIVIDUAL APARTMENTS
- PELMET LIGHTING FOR KITCHEN CABINETS
- DOWN LIGHTS SPOT LED
- ENERGY EFFICIENT LIGHTING

WINDOWS & DOORS

- MAT WHITE INTERNAL DOORS
- DOUBLE GLAZED WINDOWS WITH CHROME IRONMONGERY
- BALCONY/PATIO DOORS TO MATCH WINDOWS
- FLEXIBLE BESPOKE FURNITURE AND FITTINGS (SLIDING FOLDING DOORS TO OPEN-UP BEDROOMS)
- ALUMINIUM: COLOURED DOUBLE GLAZED

SECURITY

- SPY HOLE VIEWER TO FRONT DOOR
- VIDEO ENTRY PHONE
- ON SITE PROPERTY MANAGEMENT AND SECURITY

WARDROBE

HIGH QUALITY ITALIAN BRAND

HOME ENTERTAINMENT / COMMUNICATIONS

- TERRESTRIAL TV/FM SOCKET TO LIVING ROOM AND BEDROOM(S)
- SKY + TV MASTER SOCKET IN LIVING ROOM

FLOORING

- LIVING ROOM, KITCHEN, BEDROOMS ENG WOOD PARADOR —BASIC 11-5 OAK TABACCO BLOCK 3 PLANK RUSTICAL LAQUERD FINISH WITH ACUSTIC PROTECT 200 UNDERLAY
- WC RECTIFATE CERAMIC TILES ABK ROCKWAY STONE FLOOR 60X60 WILLS 15X60

INTERNAL COMMUNAL AREAS

- MARBLE AND WOOD PANEL WALLS AND FLOORING TO COMMUNAL ENTRANCE FOYER,
 MARBLE EMPERADOR DARK AND STAIR CASE KOHARA MARBLE OR SIMULAR
- BALUSTER WITH OAK CAP AND CLEAR GLASS LAMINATE 15MM
- EIGHT PERSON PASSENGER LIFT TO SELECTED STAIR CORES
- FIRE ALARM SYSTEM PROTECTION OF COMMON AREAS
- BICYCLE STORAGE WILL BE PROVIDED OUTSIDE

WARRANTY

TEN YEAR PREMIER BUILDING WARRANTY

WASHING MACHINE / DRYER



FRIDGE



ELECTROLUX FULL INT CHIMNEY



HOBS



ELECTROLUX MICRO WAVE



ELECTROLUX S.STEEL SINGLE OVEN



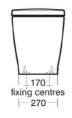
Article Number: E7916

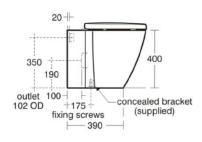
CONCEPT Back to Wall WC











Back to Wall WC

Concept back to wall WC pan with horizontal outlet

Standards

Vitreous china to BS 3402. WC pan to BS EN 997 & BS EN 33 $\,$

Finishes*

01

Required

TOILET SEAT AND COVER E7918

TOILET SEAT AND COVER, SLOW CLOSE E7917

UNIVERSAL HEIGHT, TOP INLET CISTERN - S3624

UNIVERSAL HEIGHT, TOP INLET CISTERN - PNEUMATIC DUAL FLUSH VALVE - NO FLUSHPLATE...

*Finishes: 01 = White

Logis

Single lever basin mixer for concealed installation with spout 195 mm wall-mounted



Surfaces: chrome Art. no.: 71220000

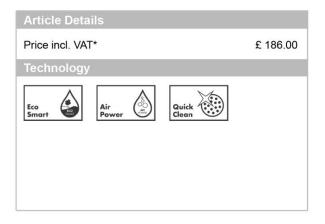
Description

product features

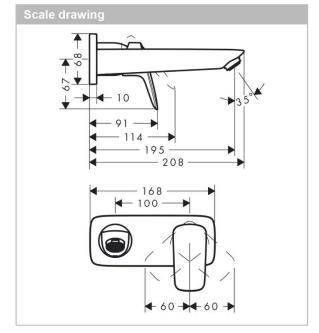
- handle can be positioned on the right or left, depends on the basic set installation
- · spout 195 mm long
- · normal spray
- · flow rate: 5 l/min
- · flush grated waste water flow cannot be stopped
- · QuickClean system for easy limescale removal

Mandatory Accessories

 Basic set for single lever basin mixer for concealed installation (#13622XXX)







Raindance

Raindance Select 150 3jet hand shower

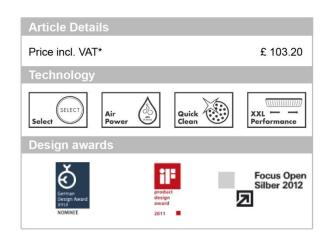
Surfaces: white/chrome Art. no.: 28587400



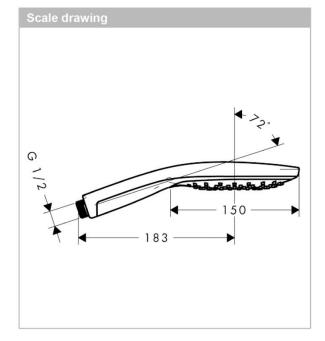
Description

product features

- · shower head size: 150 mm
- Select button to comfortably switch between spray modes
- spray type: RainAir (rain jet enriched with air), CaresseAir, Mix
- · maximum flow rate (at 3 bar): 16 l/min
- · operating pressure: min. 1.5 bar / max. 6 bar
- · easy to clean, white spray face







Ecostat S

Ecostat S thermostatic mixer for concealed installation with integrated shut off/diverter valve Surfaces: chrome Art. no.: 15758000



Description

product features

- · designed to run 2 outlets
- · safety stop at 40°C
- · flow rate: 26 l/min
- · wall-mounted

Mandatory Accessories

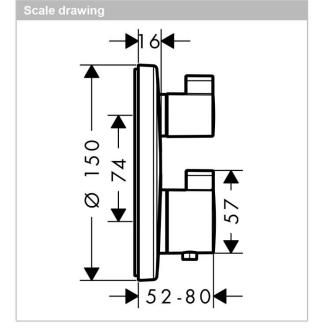
· iBox universal basic set 1/2 and 3/4 (#01800XXX)

Optional Accessories

- Extension Set 150mm (#13597XXX)
- Extension 25mm for iBox universal (#13595XXX)







Raindance Select

Raindance Select S 240 2jet EcoSmart overhead shower with ceiling connector

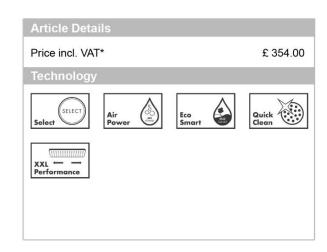
Surfaces: chrome Art. no.: 26469000



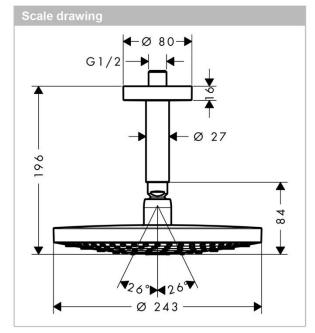
Description

product features


- · shower head size: 240 mm
- spray type: RainAir (rain jet enriched with air), Rain
- · flow rate Rain (at 3 bar): 9 l/min
- · flow rate RainAir (at 3 bar): 9 I/min
- · spray type selection: Select button on overhead shower
- · spray face surface in two variants: chrome or white
- · material spray face: metal
- · spray disc removeable for cleaning
- · Ceiling connection length: 100 mm
- · installation type: ceiling











ROCKWAY 01



CARATTERISTICHE TECNICHE / TECHNICAL CHARACTERISTIC

CLASSIFICAZIONE SECONDO NORME UNI EN 14411 (ISO 13006) ALLEGATO G-Gruppo Bía GL CLASSIFICATION IN ACCORDANCE WITH UNI EN 14411 (ISO 13006) ANNEX G-Group Bía GL

CLASSII MATIONINA ACCONDANCE, VIITTI ONI EN 17441 T (ISC 15000) AVANEA GRAICUJO DIA GE			
NORMA NORM	VALORE PRESCRITTO DALLE NORME VALUE PRESCRIBED FROM THE NORMS	VALORE ABK ABK VALUE satine	VALORE ABK ABK VALUE stone
UNI EN ISO	± 0,5%	CONFORME	CONFORME
10545/2		ACCORDING	ACCORDING
UNI EN ISO	± 5%	CONFORME	CONFORME
10545/2		ACCORDING	ACCORDING
UNI EN ISO	± 0,5%	CONFORME	CONFORME
10545/2		ACCORDING	ACCORDING
UNI EN ISO	± 0,6%	CONFORME	CONFORME
10545/2		ACCORDING	ACCORDING
UNI EN ISO	± 0,5%	CONFORME	CONFORME
10545/2		ACCORDING	ACCORDING
UNI EN ISO	≤ 0,5%	CONFORME	CONFORME
10545/3		ACCORDING	ACCORDING
UNI EN ISO	≥ 35 N/mm²	CONFORME	CONFORME
10545/4		ACCORDING	ACCORDING
UNI EN ISO	≥ 1300 N	CONFORME	CONFORME
10545/4		ACCORDING	ACCORDING
UNI EN ISO	RICHIESTA	RESISTE	RESISTE
10545/9	REQUIRED	RESISTS	RESISTS
UNI EN ISO	RICHIESTA	INGELIVO	INGELIVO
10545/12	REQUIRED	FROST PROOF	FROST PROOF
UNI EN ISO		RESISTE	RESISTE
10545/13		RESISTS	RESISTS
UNI EN ISO	GL ≥ MINIMO CLASSE 3	RESISTE	RESISTE
10545/14		RESISTS	RESISTS
B.C.R.A. C.A.	μ 0,19 SCNOLOSITÀ PERICOLOSA - DANGEROUSLY SLIPPERY 0,20 < μ < 0,39 SCNOLOSITÀ ECCESSIVA - EXCESSIVELY SLIPPERY 0,40 < μ < 0,74 ATTRITO SODDISFACENTE - SATISFACTORY GRIP μ 0,75 ATTRITO ECCELLENTE - EXCELLENT GRIP	> 0,40	> 0,40
B.C.R.A. G.B.		> 0,40	> 0,40
ASTM C 1028	SLIP RESISTANT (> 0,60)	> 0,60 DRY	> 0,60 DRY
(S.C.O.F.)		> 0,60 WET	> 0,60 WET
DIN 51130	IN FUNZIONE DELL'AMBIENTE O DELLA ZONA DI LAVORO BASING ON THE ENVIRONMENT OR THE WORKING AREA	R10	R11
DIN 51097	-	А	A+B
	NORM UNI EN ISO 10545/2 UNI EN ISO 10545/3 UNI EN ISO 10545/4 UNI EN ISO 10545/4 UNI EN ISO 10545/4 UNI EN ISO 10545/9 UNI EN ISO 10545/12 UNI EN ISO 10545/12 UNI EN ISO 10545/12 UNI EN ISO 10545/12 UNI EN ISO 10545/14 B.C.R.A. C.A. B.C.R.A. C.A. B.C.R.A. G.B. ASTM C 1028 (S.C.O.F.)	VALUE PRESCRIBED FROM THE NORMS	NORM VALUE PRESCRIBED FROM THE NORMS ABK VALUE Satine

VARIAZIONE CROMATICA SHADE VARIATION













