Item#	
Project:	
Qty:	

Glass Door Reach-In Freezer





GF-12 12 cu. ft. Freezer *GF-16*



GF-23 Single Door Freezer



GF-35 Double Door Freezer



GF-48 Double Door Freezer



Features

- Electronic Thermostat and Digital LED Temperature Display
- High Efficiency CFC Free and Insulation
- Self-Closing Door
- Low-e Triple Pane Glass Doors Remain Open Past 90°
- Epoxy Coated Shelves
- INTERIOR: White Powder-Coated Steel
- EXTERIOR: White Powder-Coated Steel
- LED Internal Lamp
- Top Illuminated Top Panel

Serv-Ware GF Series Freezers are UL Safety and UL Sanitation Approved.

Featured with white powder coated steel interior and exterior, triple pane glass, self-closing lockable door, digital controls with a LED readout and foamed in place polyurethane cell insulation. Unit is shipped with wheels installed.

The bottom mounted compressor designed to hold temperatures between -10°F and 0°F.

Conforms to UL471, CSA C22.2 and NSF 7 Standards.

Two Year - Parts & Labor on entire unit. Valid in United States Three Year - Additional Compressor, Part Only



Serv-Ware www.servware.com

Revised 2/17








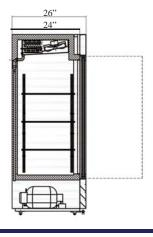
Phone: (800). 768. 5953

Fax:(800).976.1299

Glass Door Reach-In Freezer

GF-12 (A) & GF-16 (B) Single Door





Dimensions

(A) GF-12 25" W x 26" D x 61.8" H 12 cu. ft. 276 lbs.

(B) GF-16 25" x W x 26" D x 74.8" H 16 cu. ft.

Construction

Exterior Material Interior Material Insulation Material Shelf Material Powder Coated White Steel Powder Coated White Steel CFC Free Foam 3 Epoxy Coated Wire

Cooling

Temperature Range Refrigerant Defrosting H/P -10°F - 0°F R404A Every 6 Hours GF-12 - ³/₈ GF-16 - ⁵/₈

Electrical

 Voltage
 115

 Amps
 6

 Hz
 60

 Phase
 1

Dimensions

Exterior Dimensions Net Volume Net Weight

Construction

Exterior Material Interior Material Insulation Material Shelf Material

Cooling

Temperature Range Refrigerant Defrosting H/P

Electrical

 Voltage
 115

 Amps
 11

 Hz
 60

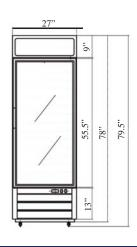
 Phase
 1

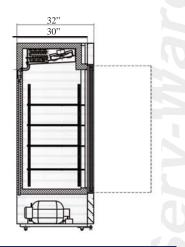
27" W x 32" D x 79.5" H 23 cu. ft. 352 lbs

Powder Coated White Steel Powder Coated White Steel CFC Free Foam 4 Epoxy Coated Wire

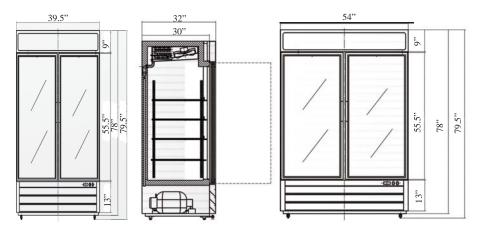
-10° – 0°F R404A Every 6 Hours

GF-23 Single Door





GF-35 (A) & GF-48 (B) Double Door



Dimensions

GF-4539.5" W x 32" D x 79.5" H
54" x W x 32" D x 79.5" H
35 cu. ft.
49 cu. ft.
493 lbs.
569 lbs.

Construction

Exterior Material Powder Coated White Steel Powder Coated White Steel Powder Coated White Steel CFC Free Foam 8 Epoxy Coated Wire (4 Per Door)

Cooling

 Temperature Range
 -10° - 0°F

 Refrigerant
 R404A

 Defrosting
 Every 6 Hours

 H/P
 1

Electrical

 Voltage
 115

 Amps
 12

 Hz
 60

 Phase
 1



Serv-Ware www.servware.com

Revised 2/17





