# **PIAA District 10**

Crawford, Erie, Forest, Mercer, Venango, and Warren Counties

### PENNSYLVANIA INTERSCHOLASTIC ATHLETIC ASSOCIATION

# TEAM SPORTS BRACKETING RULES 2017-2018 BRACKETS

## **PIAA District 10**

## Team Sports Bracketing Rules (applies to Football, Girls Volleyball, Soccer, Basketball, Softball, Baseball, Boys Volleyball)

Team listed on top of the pairing is the designated home team for the purpose of uniform color only Bracket Pairings are developed with a Modified Regional Crossover Scheduling

Each team sport is a representative tournament, which in most cases is "open" and/or "near open" formats.

District 10 team tournaments are representative tournaments where each Region in a given sport and classification are given a specific number of entries.

#### **General Rules**

1. Break all region ties to determine a definitive order of finish. (See appendix 1)

#### 2. All bracket pairings are pre-determined based on standing in Region subject to the following:

- A. A region's top two teams cannot be bracketed in the same half of the brackets. The top two teams from the same region can only meet in the finals.
  - B. Cross bracket where possible so no two teams from the same region play in an opening round.
  - C. Pairings: higher placing team from a Region standing against a lower placing team from another Region.
  - D. Brackets will be rotated in the 2<sup>nd</sup> year of the cycle.
- 3. The bracketed position for teams is fixed based on the standings of a particular Region team.
- 4. In the case where a team opts outs, the position in the pairing will be left blank and the remaining team in the pairing will have a bye.

The District 10 Power Ranking Index may be important in resolving ties within a Region, failure to complete the on line form by the deadlines indicated may result in team being placed in a lower position among tied teams or be totally eliminated from the tournament.

Schools that play out of state teams must call that school to verify enrollment for grades 9, 10 and 11 and CONVERT to the proper PIAA Classification.

#### **Playoff Sites:**

- 1. In the round of 16 the team at the top of the pairing may host the game.
- 2. The games in the round of 16 are District playoff games.
- 3. Quarter Final, semi-final and finals will be at a neutral place, except for volleyball. Neutral is defined as a place that is not a home site to participating teams.
- 4. Placement in the brackets may not play a major role in the determination of the game sites in the Quarter Finals, Semi-Finals and Finals.
- 5. Schools may opt out of hosting in the round of 16 by notifying the Tournament Director by the DATE indicated in the Tournament Packet. In the event a school opts out of hosting the remaining team in the pairing will be given the opportunity to host. In the event both schools in a pairing opt out of hosting, both schools will share the cost of playing at a site determined by the Tournament Director.

Additional Site Selection Factors for Quarter, Semi and Final Rounds

Availability of Game Sites

Past Experience and Practice

Seating capacity

Intention to play games as part of double headers (or more)

Quality of facility

Rental charges and other related costs

<sup>\*\*</sup> For round of 16, Games at a home school site for Softball, Baseball, Soccer, Basketball and Volleyball: All expenses (Administrative, PIAA site insurance fee of \$100.00 for basketball payable to District 10, and Officials fees) will be incurred by home school and admission charge is optional. Charge may not exceed the District 10 playoff rate. Any receipts in excess of expenses will be retained by the hosting school.

<sup>\*\*</sup>May not apply to all sports.

#### Appendix 1

#### From the District 10 Handbook Article XIV: Tie Breakers for Region Standing

Section 1. Region Tiebreaker

A. The best record from Region games will identify Region standing. Tied teams at the top will be declared co-champions, but must go through the tiebreaker determination for Region Standing for playoff bracketing.

Best record to be defined as the best winning percentage in Region play (number of wins divided by total number of games played). In those sports where ties are possible, any tie is to be counted as a half win.

B. Tiebreaker determination, if necessary, to determine Region Standing\*

Each point is separate and distinct, meaning that the calculation of the first point could end the tie and going forward is not necessary. Following point 1 if teams remain tied go on to point 2. If a team or teams standing is determined under point 1 and there remains two or more teams still tied repeat point 1 for remaining tied teams minus the determined team(s).

- 1. Best record head to head played among tied teams: If still tied,
- 2. In Mixed classification Regions: a, b and c below applies. In pure classification Regions b and c below applies.
  - a. Record against teams of similar classification in region: If still tied,
  - b. Best won/loss record against teams above in their order of finish. If still tied...
  - c. Best won/loss record against teams below in their order of finish. If still tied go to point 3
- 3. Ranking Index point system (does not apply to all team sports)

When teams are tied in a Region, the team with the most points using the point system will determine Region Standing. If after the point totals are computed there are two or more teams tied with the most points, the remaining team(s) not tied with the most points is determined to have finished below the remaining teams. In the case of the two or more teams are tied with the most points, return to point 1.

Coin toss.

RANKING INDEX POINT SYSTEM FOR ALL GAMES THROUGH THE LAST PLAY DATE OR THE DATE ESTABLISHED BY THE TOURNAMENT DIRECTOR IN CASES WHERE THE TOTAL SEASON GAMES CANNOT BE COMPLETED. The Ranking index form MUST be completed by each school. The form is to be completed on-line.

The District 10 Power Ranking Index may be important in resolving ties within a Region, failure to complete the on line Form by the deadlines indicated may result in team being placed in a lower position among tied teams or be totally eliminated from the tournament. Schools that play out of state teams must call that school to verify enrollment for grades 9, 10 and 11 and CONVERT to the proper PIAA Classification.

#### **Power Points Ranking System**

2 points for win against a 1A

3 points for win against a 2A

4 points for win against a 3A

5 points for win against a 4A

6 points for win against a 5A

7 points for win against a 6A

1 points for playing a 1A

2 points for playing a 2A

3 points for playing a 3A

4 points for playing a 4A

5 points for playing a 5A

6 points for playing a 6A

-1 point for each loss

In sports where a tie is possible zero points for a tie will be awarded.

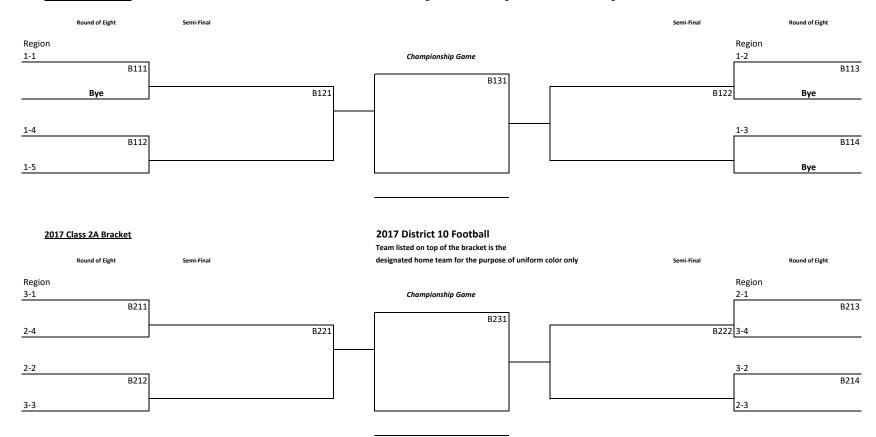
NOTE: In the event tied teams have an unequal number of games the points earned shall be divided by the number of games through the LAST play date.

#### 2017 District 10 Football

Team listed on top of the bracket is the

designated home team for the purpose of uniform color only

#### 2017 Class1 A Bracket



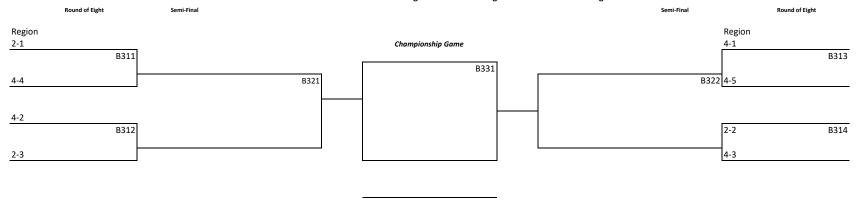
#### 2017 District 10 Football

#### 2017 Class 3A Bracket

Team listed on top of the bracket is the

designated home team for the purpose of uniform color only

Football Bracket Pairings with Modified Regional Crossover Scheduling



#### 2017 Class 4A Bracket

#### 2017 District 10 Football

Team listed on top of the bracket is the designated home team for the purpose of uniform color only

Championship Game

Region 6-1



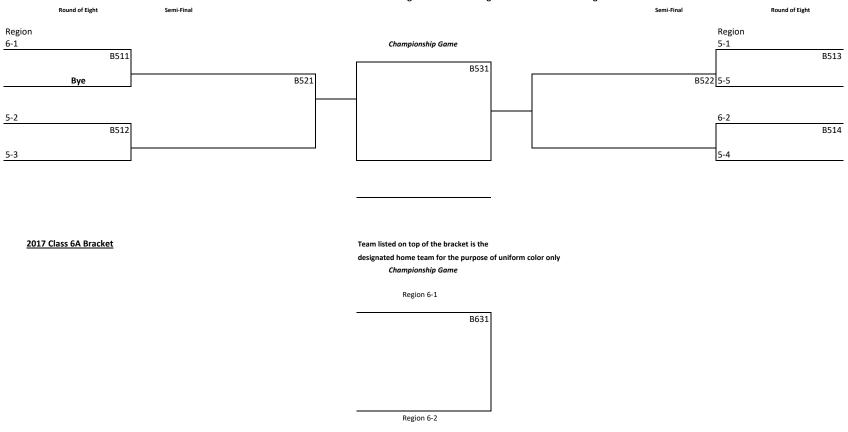
#### 2017 District 10 Football

2017 Class 5A Bracket

Team listed on top of the bracket is the

designated home team for the purpose of uniform color only

#### Football Bracket Pairings with Modified Regional Crossover Scheduling



winner goes to Sub-Regional with D6 and D8

#### 2017 District 10 Volleyball

Determination of Qualifiers for AA Total Qualifiers-16

#### AA Girls Volleyball Qualifiers: number in Region divided by total number of AA's

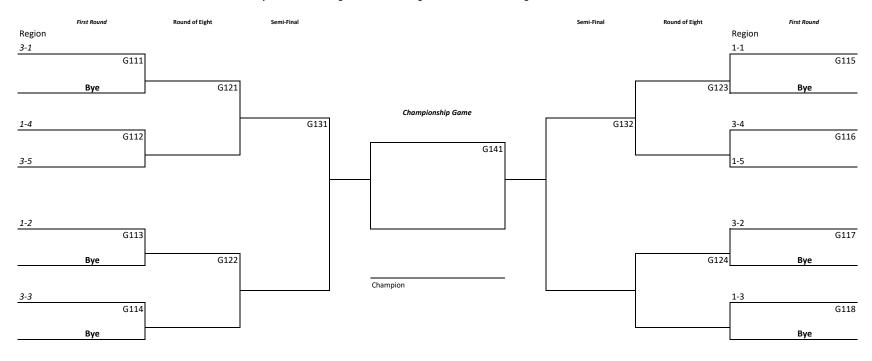
Percentage of 16 total qualifiers

Number	Percentage	
of Teams	of Teams	
3 of 24	12.50%	
	2	12.5% times 16
7 of 24	29.17%	
	4.7	29.17% times 16
3 of 24	12.50%	
	2	12.5% times 16
3 of 24	12.50%	
	2	12.5% times 16
8 of 24	33.33%	
	5.3	33.3% times 16
	7 of 24 3 of 24 3 of 24 3 of 24	of Teams of Teams 3 of 24 12.50% 2 7 of 24 29.17% 4.7 3 of 24 12.50% 2 3 of 24 12.50% 2 8 of 24 33.33%

"1A" GIRLS

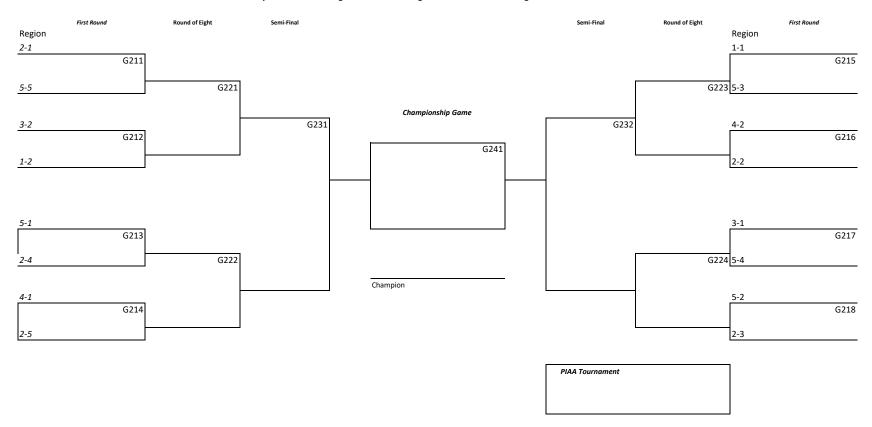
2017 District 10 Volleyball

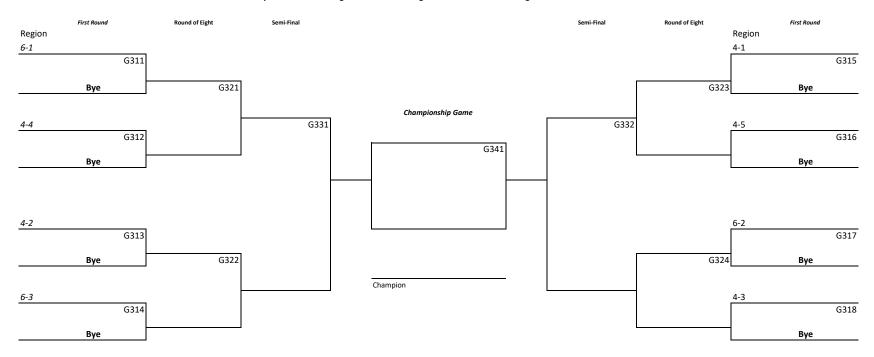
#### **Volleyball Bracket Pairings with Modified Regional Crossover Scheduling**



PIAA Tournament

#### 2017 District 10 Volleyball





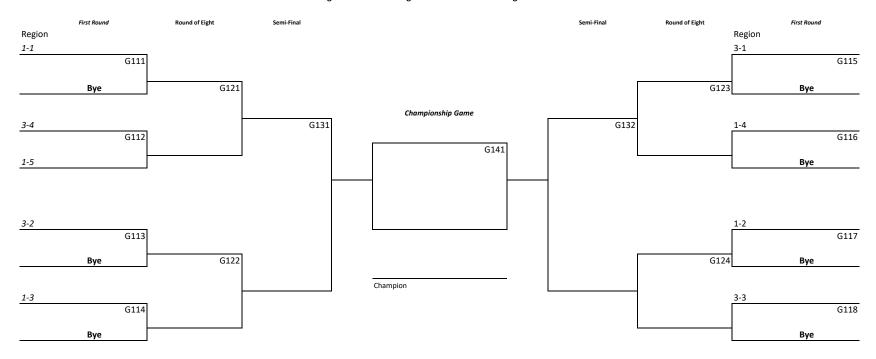
PIAA Tournament	

First Round	Round of Eight	Semi-Final			Semi-Final	Round of Eight	First Round
			<b>Championship Game</b> Region 6-1				
			Region 6-2	G441			
			Champion				
				F			
					PIAA Tournament		

"1A" GIRLS

#### 2017 District 10 Soccer

Team listed on top of the bracket is the designated home team for the purpose of uniform color only

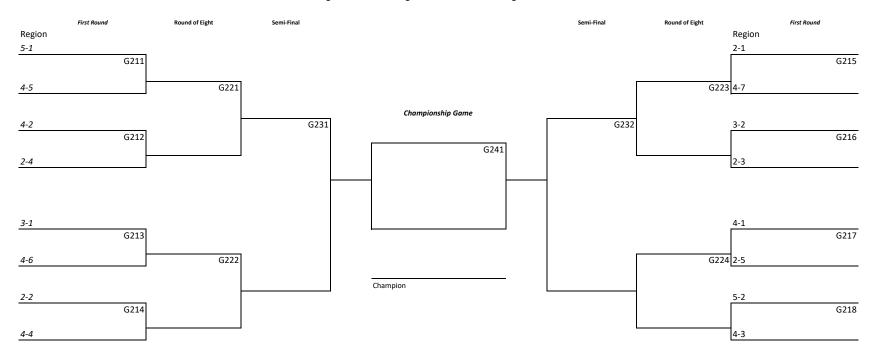


PIAA Tournament	

"2A" GIRLS

#### 2017 District 10 Soccer

Team listed on top of the bracket is the designated home team for the purpose of uniform color only Soccer Bracket Pairings with Modified Regional Crossover Scheduling



PIAA Tournament	

First Round

#### 2017 District 10 Soccer

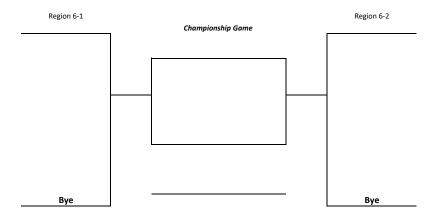
Team listed on top of the bracket is the designated home team for the purpose of uniform color only Soccer Bracket Pairings with Modified Regional Crossover Scheduling

Round of Eight Semi-Final Semi-Final Round of Eight First Round Region 6-1 Region 5-1 G321 G323 Championship Game G331 G332 G341 Bye Bye Region 5-2 Region 6-2 G322 G324 Champion Bye

PIAA Tournament

Region 5-3

Team listed on top of the bracket is the designated home team for the purpose of uniform color only



PIAA Tournament		

#### 2017 District 10 Soccer

Team listed on top of the bracket is the designated home team for the purpose of uniform color only Soccer Bracket Pairings with Modified Regional Crossover Scheduling

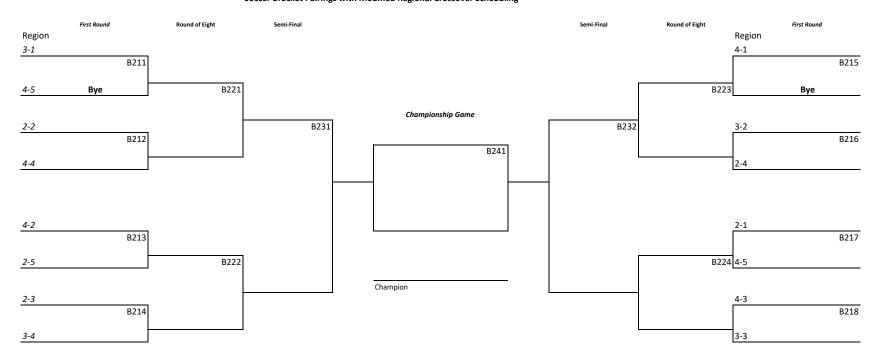
Semi-Final First Round Round of Eight Semi-Final Round of Eight First Round Region 3-1 Region 1-1 B121 B123 Championship Game B131 B132 B141 Bye Bye Region 1-2 Region 1-3 B122 B124 Champion Bye

PIAA Tournament

Region 1-4

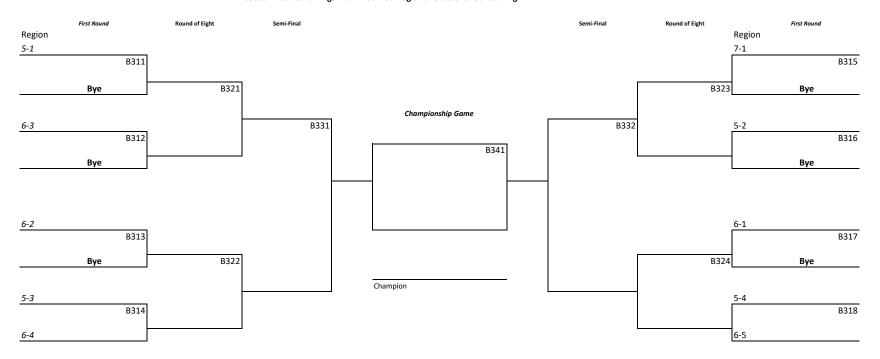
"2A" BOYS 2017 District 10 Soccer

Team listed on top of the bracket is the designated home team for the purpose of uniform color only Soccer Bracket Pairings with Modified Regional Crossover Scheduling



PIAA Tournament	

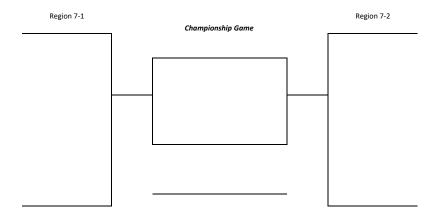
Team listed on top of the bracket is the designated home team for the purpose of uniform color only Soccer Bracket Pairings with Modified Regional Crossover Scheduling



**Sub Regional** 

#### 2017 District 10 Soccer

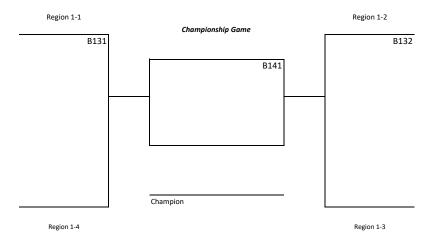
Team listed on top of the bracket is the designated home team for the purpose of uniform color only



PIAA To	urnamer	nt		

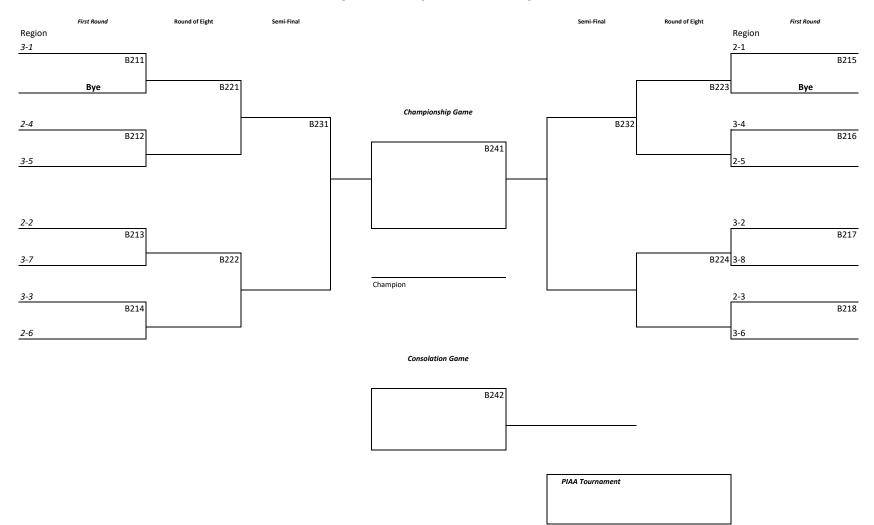
Team listed on top of the bracket is the designated home team for the purpose of uniform color only Basketball Bracket Pairings with Modified Regional Crossover Scheduling

First Round Round of Eight Semi-Final Semi-Final Round of Eight First Round

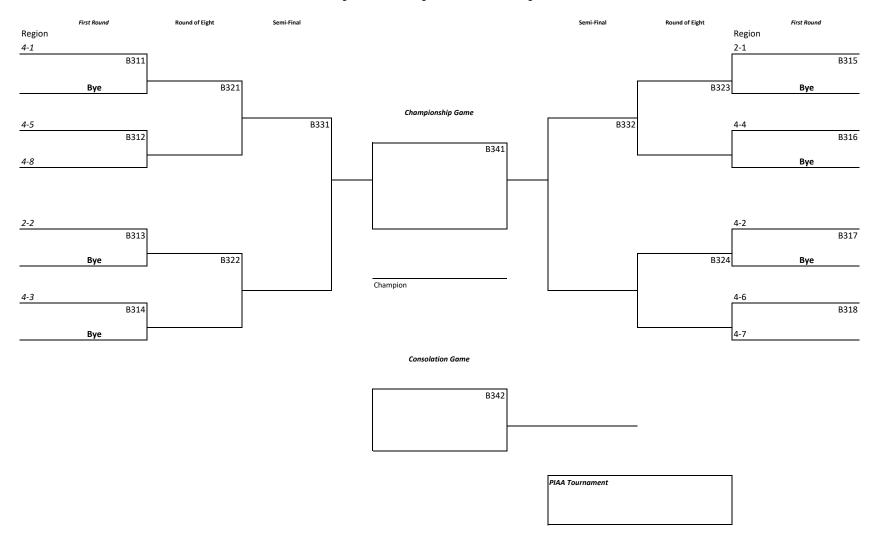


PIAA Tournament

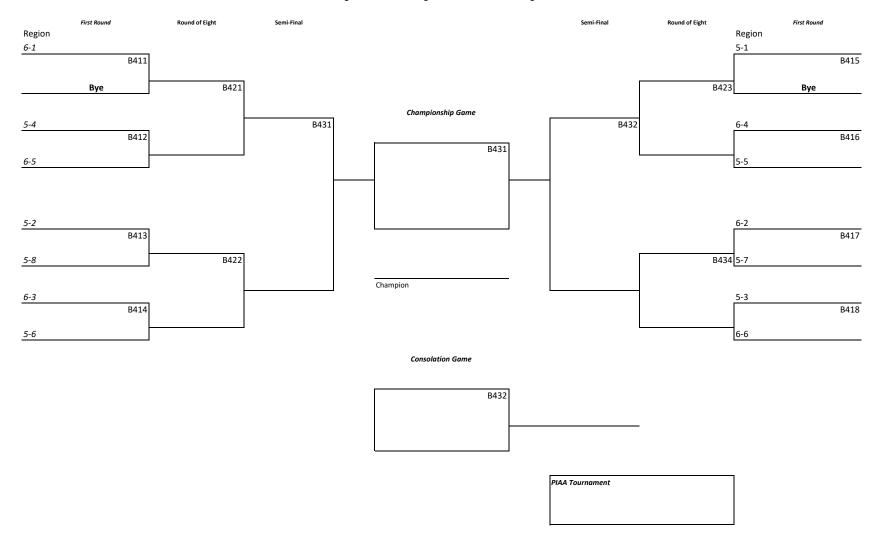
Team listed on top of the bracket is the



Team listed on top of the bracket is the



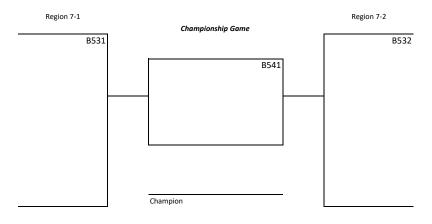
Team listed on top of the bracket is the



Team listed on top of the bracket is the

designated home team for the purpose of uniform color only
Basketball Bracket Pairings with Modified Regional Crossover Scheduling

First Round Round of Eight Semi-Final Semi-Final Round of Eight First Round

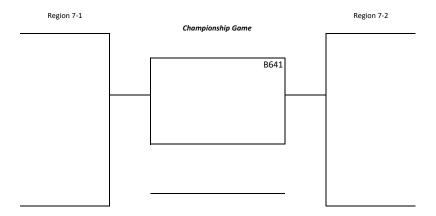


PIAA Tournament

Sub regional

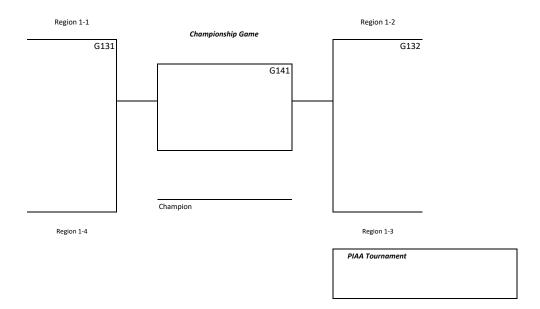
#### 2018 District 10 Basketball

Team listed on top of the bracket is the designated home team for the purpose of uniform color only

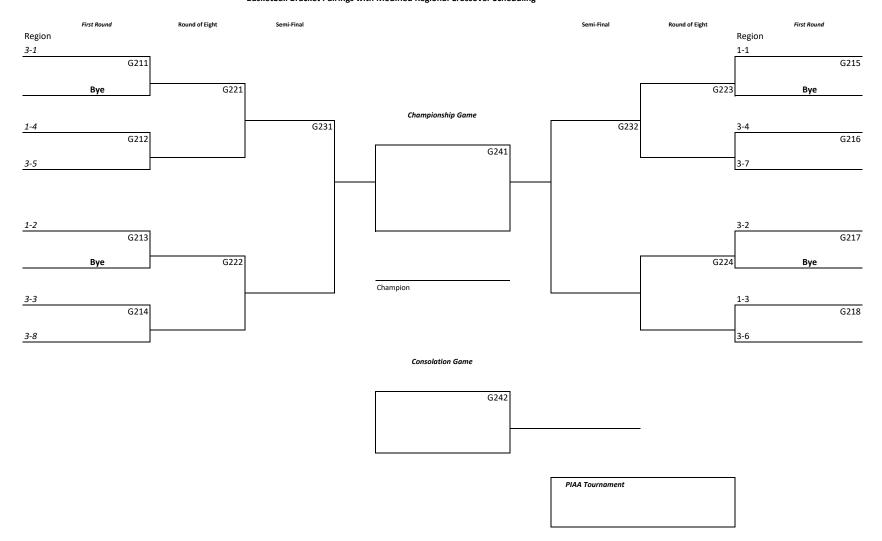


Team listed on top of the bracket is the designated home team for the purpose of uniform color only Basketball Bracket Pairings with Modified Regional Crossover Scheduling

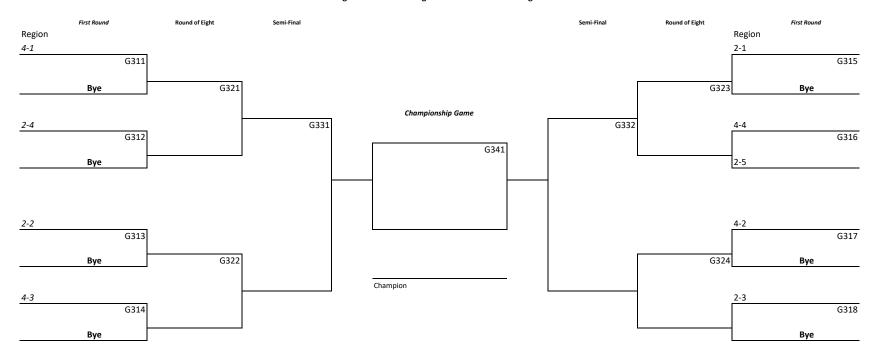
First Round Round of Eight Semi-Final Semi-Final Round of Eight First Round



Team listed on top of the bracket is the designated home team for the purpose of uniform color only Basketball Bracket Pairings with Modified Regional Crossover Scheduling



Team listed on top of the bracket is the



PIAA Tournament	

Team listed on top of the bracket is the designated home team for the purpose of uniform color only Basketball Bracket Pairings with Modified Regional Crossover Scheduling

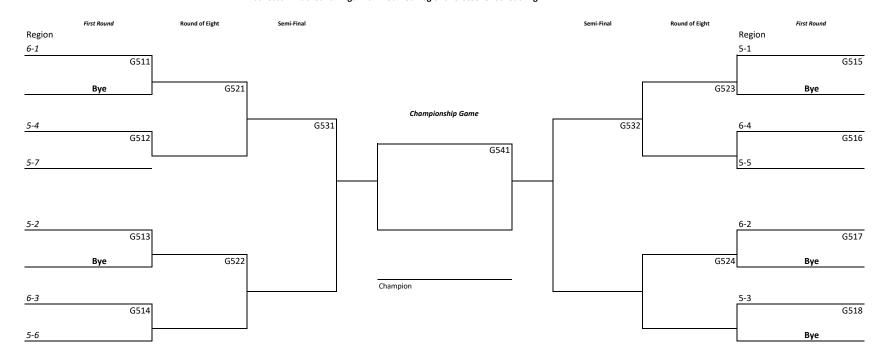
First Round Round of Eight Semi-Final Semi-Final Round of Eight First Round Region 4-1 Region 2-1 G421 G423 Championship Game G431 G432 Bye G441 Bye Region 2-2 Region 4-2 G422 G424 Champion Bye

Region 2-3

PIAA Tournament

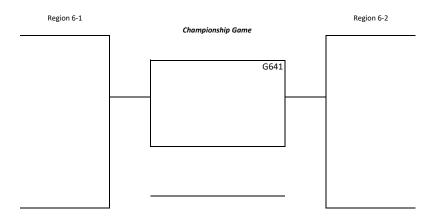
Open tournament

Team listed on top of the bracket is the designated home team for the purpose of uniform color only Basketball Bracket Pairings with Modified Regional Crossover Scheduling

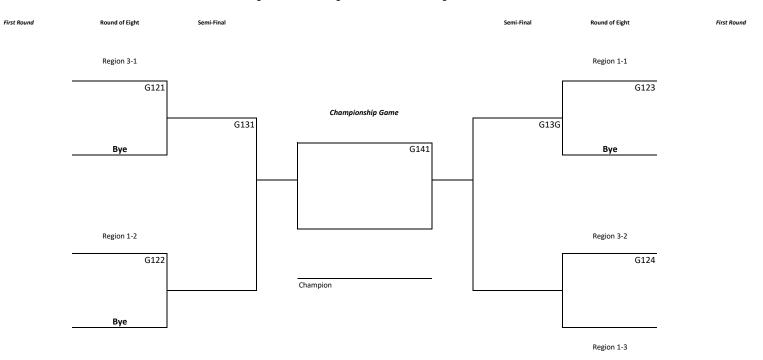


PIAA Tournament		

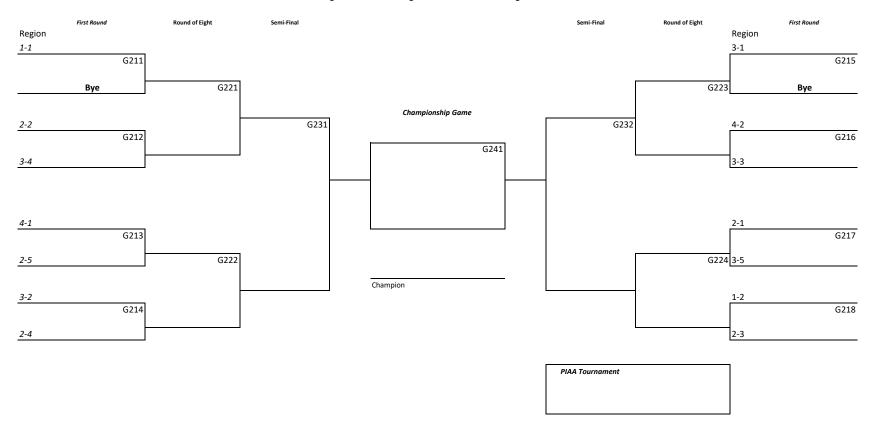
Team listed on top of the bracket is the designated home team for the purpose of uniform color only

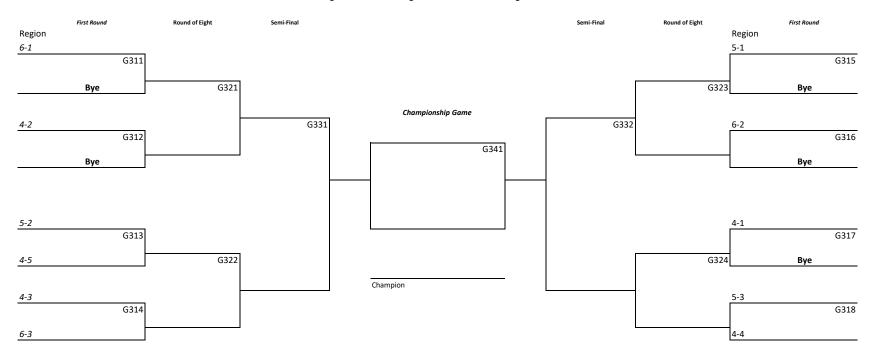


#### Softball Bracket Pairings with Modified Regional Crossover Scheduling

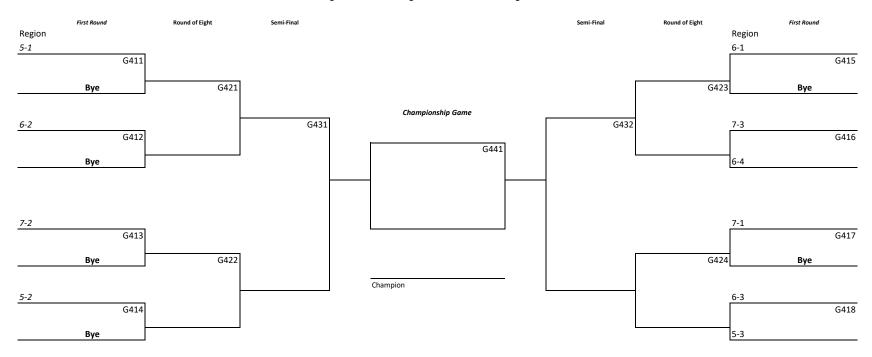


PIAA Tournament



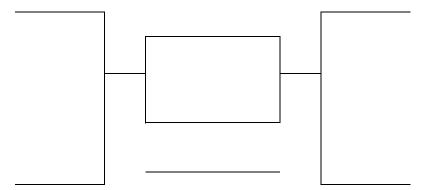


PIAA Tournament	



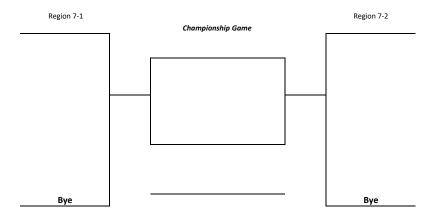
PIAA Tournament	

Softball Bracket Pairings with Modified Regional Crossover Scheduling



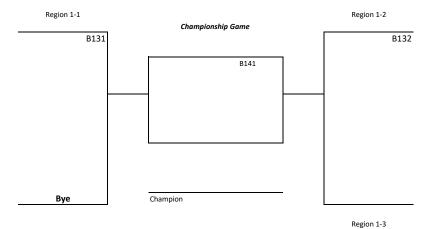
PIAA Tournament

Team listed on top of the bracket is the designated home team for the purpose of uniform color only

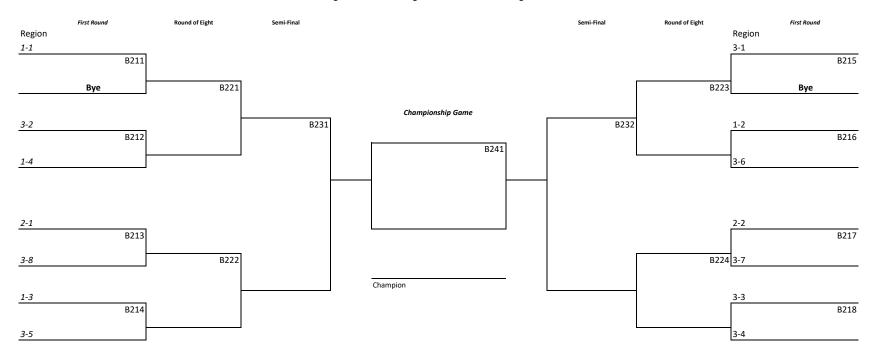


#### **Baseball Bracket Pairings with Modified Regional Crossover Scheduling**

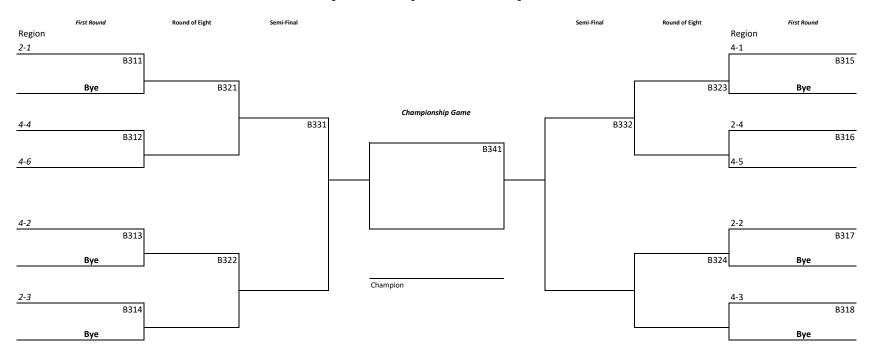
First Round Round of Eight Semi-Final Semi-Final Round of Eight First Round



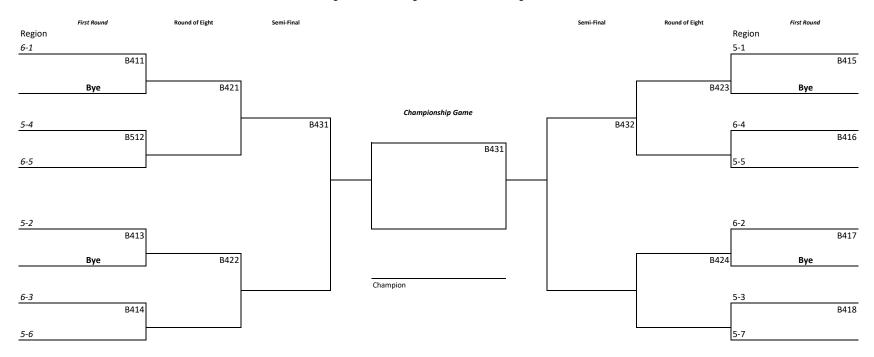
PIAA Tournament



PIAA Tournament	



PIAA Tournament		



PIAA Tournament		

First Round	Round of Eight	Semi-Final		Semi-Final	Round of Eight	First Round
			1			
			 _			
			PI	AA Tournament		

Team listed on top of the bracket is the designated home team for the purpose of uniform color only

